2010 Oakland A's



Expanded Game Notes

includes: Traditional Game Notes Full Upcoming Probable Pitchers Page A's Roster A's Supplemental Bios Expanded Game Notes with Clips

Please consider the environment before printing this document. To print traditional Game Notes, print from page 2 to roughly page 10 (may vary by one page from game to game)



OAKLAND ATHLETICS Game Information

Oakland Athletics Baseball Company • 7000 Coliseum Way • Oakland, CA 94621 510-638-4900 • Public Relations Facsimile 510-562-1633 • www.oaklandathletics.com

A's AT A GLANCE

| Same Total HR of Opp. 0-0 Starter Pitches 7 or More 0-0 Starter Pitches Less Than 7 0-0 When Scoring 4 or More 0-0 When Scoring Less Than 4 0-0 Last At Bat 0-0 Different Lineups 00 | Season High Season Low April May June July August September Home Series Road Series Series Sweeps First Game of Series Last Game of Series Leading After 7 th Leading After 7 th Tied After 7 th Tied After 7 th Trailing After 8 th Trailing After 8 th Commit No Errors Commit 1 or More Errors More HR Than Opp. Fewer HR Than Opp. | 0-0 () 0-0 () 0-0 0-0 0-0 0-0 0-0 0-0 0-0 0-0 0-0 |
|--|--|---|
| Fewer HR Than Opp.0-0Same Total HR of Opp.0-0Starter Pitches 7 or More0-0Starter Pitches Less Than 70-0When Scoring 4 or More0-0When Scoring Less Than 40-0Last At Bat0-0 | | |
| Starter Pitches 7 or More 0-0 Starter Pitches Less Than 7 0-0 When Scoring 4 or More 0-0 When Scoring Less Than 4 0-0 Last At Bat 0-0 | Fewer HR Than Opp. | 0-0 |
| When Scoring 4 or More0-0When Scoring Less Than 40-0Last At Bat0-0 | | |
| When Scoring Less Than 40-0Last At Bat0-0 | | |
| Last At Bat 0-0 | | |
| | When Scoring Less Than | 4 0-0 |
| Different Lineups 00 | Last At Bat | 0-0 |
| | Different Lineups | 00 |

A's vs. MARINERS

The A's lost the season series last year 14-5, their second season series loss in the last three years...the 14 losses equal the A's most ever against Seattle, matching the total from 2007...went 4-6 in Oakland last year and 1-8 in Seattle...the A's have now lost 17 of their last 22 games to the Mariners and are 20-37 (.351) against Seattle since 2007...that is the **lowest winning percentage** by any American League team over that span...alltime, the A's are 270-201 (.573) against Seattle, which is **tied with Boston for the best record** by an AL team against the Mariners...are 151-86 in Oakland and 119-115 in Seattle.

TODAY'S TIDBITS

Andrew Bailey has converted each of his last 21 save opportunities, which is tied for the second longest streak in Oakland history...his last blown save came June 16, 2009 at Los Angeles (NL).

Daric Barton led the majors with 22 walks this spring...those are the most walks by an Athletic during the spring since starts are first available in 1991.

Eric Chavez is in his 13th season in an A's uniform...that is second most in Oakland history to Rickey Henderson (14)...has 720 career runs and needs two more to tie Bert Campaneris for fifth place on the Oakland career list.

Kevin Kouzmanoff tied for second in the Cactus League in doubles this spring (8) and tied for eighth in RBI (16).

THIS DATE IN A'S HISTORY

In **1993** Eric Fox hits the first Opening Day grand slam in Oakland history as the A's defeat the Detroit Tigers, 9-4...in **1994** Terry Steinbach hits the second Opening Day grand slam in Oakland history, but the A's lose 11-7 at Milwaukee.

OAKLAND ATHLETICS (0-0) VS. SEATTLE MARINERS (0-0) MONDAY, APRIL 4, 2009 – OAKLAND-ALAMEDA COUNTY COLISEUM – 7:05 P.M. PDT RHP BEN SHEETS (DNP IN 2009) VS. RHP FELIX HERNANDEZ (19-5, 2.49 IN 2009) CSNCA – A'S RADIO NETWORK (XTRA SPORTS 860 AM) – ESPAÑOL (KDIA 1640 AM/KDYA 1190 AM)

ABOUT THE A's

ABOUT THE A'S: The A's open their 43rd season in Oakland where they have won 14 American League West titles, one AL Wild Card, six AL pennants and four World Championships...only Atlanta (16) and the Yankees (16) have more division titles than the A's...since the A's moved to Oakland in 1968, only the Yankees have more league (11) and world (7) championships...the A's have a 3474-3199 (.521) record over the previous 42 seasons in Oakland...only four teams have won more games over that span (New York, Boston, Los Angeles Dodgers, St. Louis)...the A's went 75-87 last year, their third consecutive seasons since 1993-98 when they had six straight...this is the Athletics franchise 110th season in the American League...since 1901, the A's have 14 AL West titles plus 15 AL pennants and nine World Championships...only the Yankees (27) and Cardinals (10) have won more World Championships...the A's are 8189-8671 (.486) in their previous 109 seasons...that includes a 3886-4248 record from 1901-54 in Philadelphia and 829-1224 from 1955-67 in Kansas City.

DURING THE SPRING: The A's finished the spring with a 12-17-3 (.422) record, their second consecutive spring with a losing record (went 17-18-2 last year)...the .422 winning percentage was the A's lowest during the spring since 1990 when they went 6-10 (.375)...had the 12th best record in the 15-team Cactus League but it was the second best mark among the American League West teams...the three tie games were the A's most since moving to Arizona in 1969...grounded into the fewest doubles in the majors (16) and hit .259, which tied Cincinnati for second lowest in the majors (Washington, .247)...ranked second in the Cactus League in walks (131), tied for second in hit by pitches (17) and third in home runs (29) and most errors (34)...the pitching staff had third highest ERA in the majors (5.66), the third most hits (335) and the fourth most walks (123).

FOR OPENERS: The A's have lost each of the last five openers and have not won on Opening Day since a 5-4 win over Texas on April 5, 2004...the five-game Opening Day losing streak is **tied for the longest in Athletics history** (since 1901)...also lost five straight from 1994-98...it is the longest active Opening Day losing streak in the majors and the longest since Texas also lost five straight from 2004-08...the last team to lose more than five straight openers is the Philadelphia Phillies, who lost eight straight from 1985-92...the last American League team to lose more than five straight openers is the Vashington Senators, who lost eight straight from 1985-92...the last straight from 1963-70...the A's have lost 12 of their last 16 openers...this marks just the second time in the last six years the A's have opened the season in Oakland...the other time was April 3, 2006 against New York, a 15-2 loss...this marks the seventh time Oakland has opened the season with the Mariners, the firs time since April 2, 2007 at Seattle, a 4-0 loss...last opened against the Mariners in Oakland April 1, 2003, a 5-0 win...are 3-3 against the Mariners in openers, with all three wins coming in Oakland and all three losses at Seattle...since moving to Oakland in 1968, the A's are 20-22 on Opening Day, including 16-9 in Oakland, 4-11 on the road, 0-1 in Tokyo and 0-1 in Las Vegas.

OPENING DAY STARTING LINEUPS: Four players return from last year's Opening Day starting lineup (Chavez, Ellis, Suzuki, Sweeney)...Eric Chavez is scheduled to make his 11th O.D. start, which ties Jimmy Dykes for second most in Athletics franchise history...only Rickey Henderson has more (12)...Chavez becomes the A's sixth different O.D. DH in the last six years...Mark Ellis is scheduled to start at second base for the sixth consecutive season and seventh time in the last eight years...the seven starts are an Oakland record for a second baseman, topping the previous mark of six by Dick Green...they are tied for 10th most by any player...Travis Buck will become the A's 11th different O.D. starter in left field in the last 11 years and Ben Sheets will be the A's fifth different starting pitcher in the last five years.

ROSTER NOTES: The A's open the season with 12 pitchers and 13 position players for the fourth time in the last five years...11 players return from last years Opening Day roster (Anderson, Bailey, Blevins, Braden, Buck, Chavez, Davis, Ellis, Suzuki, Sweeney, Ziegler)...Eric Chavez is on his 11th O.D. roster in the last 12 years and Mark Ellis is on his seventh in the last eight years...five other players on the roster played for the A's at some point last year (Barton, Breslow, Gonzalez, Patterson, Pennington), one was in the A's farm system (Ross), three signed with the A's as free agents (Gaudin, Gross, Sheets), four were acquired in a trade (Fox, Kouzmanoff, Ramirez, Rosales) and one spent the entire season on the DL (Duchscherer).

ROOKIE AND VETERANS: The A's have one rookie on the Opening Day Roster (Ross), their fewest since 2006 when they had zero...four players have six or more years of service: Eric Chavez (11 years, 20 days), Ben Sheets (8 years), Justin Duchscherer (6 years, 51 days) and Mark Ellis (7 years, 136 days).

THE YOUNG AND THE OLD: The average age on the A's Opening Day roster is 27.16 years, which is the youngest average age since A's Opening Day Rosters are first available in 1992...the previous youngest was 27.40 in 2008...according to Stats, Inc., it's the youngest Opening Day roster in the majors this year...the A's roster features four players under the age of 25...Brett Anderson is the youngest at 22 years, 63 days and Tyson Ross is 22 years, 348 days)...the A's are one of three Major League teams (Arizona and Texas) with two players under the age of 23 on their O.D. roster...there are six players that are at least 30 years old...Mark Ellis is the oldest at 32 years, 303 days...this is the first time since 1992, the year Opening Day rosters are first available, that the A's have not had a player over the age of 33 on the roster...the previous "youngest oldest" player was Jim Corsi in 1996 (34 years, 206 days)...Ellis is followed by Justin Duchscherer (32 years, 137 days), Eric Chavez (32 years, 119 days) and Ben Sheets (31 years, 261 days).

NUMBER CHANGES: Gabe Gross will switch to #18 and Cliff Pennington switches to #2.

THE DISABLED LIST: The A's begin the season with six players on the disabled list (Cahill, Crisp, Devine, Meloan, Outman, Wuertz), their most since 1998 when they also had six...Devine and Outman are recovering from "Tommy John" surgery in 2009, Meloan underwent "Tommy John" surgery March 30, Wuertz was placed on the DL retroactive to March 26 with right shoulder tendinitis, Crisp was added Saturday with a fractured left pinky finger and Cahill was placed on the DL effective Sunday with a left scapula stress reaction...the A's used the DL 17 times last year and have now used the DL 70 times since the start of the 2007 season...have not had fewer than three players on the DL since the end of the 2006 season, when they had just one.

PITCHING PROBABLES

A's loseTue., April 5 vs. SEALHP Dallas Braden (8-9, 3.89 in '09) vs. RHP Ian Snell (5-2, 4.20 in '09)7:05 CSNCAWed., April 6 vs. SEARHP Justin Duchscherer (DNP in '09) vs. LHP Ryan Rowland-Smith (5-4, 3.74 in '09)7:05 CSNCAThu., April 8 vs. SEALHP Brett Anderson (11-1, 4.06 in '09) vs. RHP Doug Fister (3-4, 4.13 in '09)12:35 MLB Net

Expanded game notes with roster, supplemental bios and player features are available at http://pressbox.oaklandathletics.com

World Champions...1910 • 1911 • 1913 • 1929 • 1930 • 1972 • 1973 • 1974 • 1989

American League Champions...1902 • 1905 • 1910 • 1911 • 1913 • 1914 • 1929 • 1930 • 1931 • 1972 • 1973 • 1974 • 1988 • 1989 • 1990

TODAY'S STARTING PITCHER: Ben Sheets (Did not pitch in 2009)

| SHEE | TSE | 3Y ⁻ | THE | NUN | /BER | S |
|----------|-----|-----------------|------|-----|--------|-----|
| | W | L | ERA | G | IP | ER |
| 2010 | 0 | 0 | | 0 | 0.0 | 0 |
| 2009 | 0 | 0 | | 0 | 0.0 | 0 |
| Career | 86 | 83 | 3.72 | 221 | 1428.0 | 591 |
| Home | 0 | 0 | | 0 | 0.0 | 0 |
| Road | 0 | 0 | | 0 | 0.0 | Ō |
| Day | 0 | 0 | | 0 | 0.0 | 0 |
| Night | 0 | 0 | | 0 | 0.0 | 0 |
| Pre-ASB | 0 | 0 | | 0 | 0.0 | 0 |
| Post-ASB | 0 | 0 | | 0 | 0.0 | 0 |
| | | А | VG. | | AB | н |
| vs. LHH | | | | | 0 | 0 |
| vs. RHH | | | | | 0 | 0 |

RUN SUPPORT Sheets Runs Scored Times 0 0 0 0 0 5 0 0 0 0 0 Run Support Avg.

SHEETS vs. SEATTLE

| | W | L | ERA | G | IP | ER |
|--------|---|---|-----|---|-----|----|
| 2009 | 0 | 0 | | 0 | 0.0 | 0 |
| 2008 | 0 | 0 | | 0 | 0.0 | 0 |
| Career | 0 | 0 | | 0 | 0.0 | 0 |

Sheet's Starts vs. Seattle

DATE H/A DEC IP H R ER BB SO Has never faced the Mariners

Seattle Career Batting vs. Sheets

| | AVG. | AB | Н | HR | BB | S0 |
|-------------|-------|----|----|----|----|----|
| Alfonzo | .667 | 3 | 2 | 0 | 0 | 0 |
| Bard | .000 | 2 | 0 | 0 | 1 | 0 |
| Bradley | .500 | 6 | 3 | 1 | 0 | 2 |
| Figgins | .000 | 4 | 0 | 0 | 0 | 0 |
| Griffey | .211 | 19 | 4 | 3 | 0 | 4 |
| Kotchman | .167 | 6 | 1 | 0 | 0 | 0 |
| Langerhans | .125 | 8 | 1 | 0 | 0 | 3 |
| Snell | .000 | 5 | 0 | 0 | 0 | 3 |
| Wilson, Ja. | .323 | 62 | 20 | 0 | 0 | 8 |
| Woodward | 1.000 | 1 | 1 | 0 | 0 | 0 |
| | | | | | | |

| SHEETS' | CAREER HIGHS |
|--------------------|-----------------------------------|
| Low Hit CG: | 2, 4/2/07 vs. LAD |
| IP: 9.0 | (17 times), last: 9/6/08 vs. SD |
| Fewest IP, GS: 1.0 | 0 (3 times), last: 9/18/07 at HOU |
| H: | 13, 8/15/05 at COL |
| R: 10 (three | ee times), last: 8/15/05 at COL |
| ER: | 10, 8/15/05 at COL |
| BB: | 7, 4/29/08 at CHI (NL) |
| SO: | 18, 5/16/04 vs. ATL |
| HR: 3 (fiv | e times), last: 5/15/08 vs. LAD |
| Win Streak: | 6 (twice), last: 5/29/07-6/30/07 |
| Loss Streak: | 6, 7/4/01-10/2/01 |
| Scoreless Streak | :: 22.0, 5/29/07-6/14/07 |
| Complete Games | s: 18, last: 9/6/08 vs. SD |
| Shutouts: | 4, last: 9/6/08 vs. SD |

FOR STARTERS: Is scheduled to make the seventh Opening Day start of his career...is 3-0 with a 2.45 ERA (10 er in 36.2 ip) in his previous six starts...it will be his first Opening Day start as an Athletic and he becomes the A's fifth different Opening Day starter in the last five years (Braden, Blanton, Haren, Zito)...the Brewers were 18-13 (.581) in his 31 starting assignments in 2008 and were

| SHEETS CAREER OPENING DAT STARTS | | | | | | | | | | | |
|----------------------------------|-------|-----|------|------|----|----|----|----|----|----|------|
| Date Opponent | Score | Dec | ERA | IP | Н | R | ER | BB | SO | HR | #PIT |
| 4/2/2002 at HOU | 9-3 | W | | 6.0 | 9 | 2 | 2 | 0 | 8 | 1 | 105 |
| 3/31/2003 at STL | 9-11 | - | | 5.0 | 5 | 3 | 2 | 3 | 2 | 1 | 94 |
| 4/5/2004 at STL | 8-6 | - | | 3.1 | 5 | 4 | 3 | 3 | 3 | 0 | 80 |
| 4/4/2005 at PIT | 9-2 | W | | 7.0 | 8 | 2 | 2 | 0 | 6 | 0 | 109 |
| 4/2/2007 LAD | 7-1 | W | | 9.0 | 2 | 1 | 1 | 0 | 3 | 1 | 104 |
| 3/31/2008 at CHI (NL) | 4-3 | - | | 6.1 | 2 | 0 | 0 | 2 | 7 | 0 | 99 |
| Totals (6 GS) | | 3-0 | 2.45 | 36.2 | 31 | 12 | 10 | 8 | 29 | 3 | |
| | | | | | | | | | | | |

SHEETS' CAREER ORENING DAV STARTS

109-112 (.493) in his 221 career starts...tossed seven or more innings 11 times in 2008, allowed two runs or fewer 15 times and walked two batters or fewer 26 times.

THIS SPRING: Was 1-3 with an 11.20 ERA (13.2 ip, 23 h, 20 r, 17 er, 10 bb, 10 so, 1 hr) in five games, all starts...allowed a .354 (23 for 65) opponents batting average...struck out nine batters in his last two starts (9.1 ip) after fanning just one over his first three (4.1 ip)... did not retire a batter in his third start March 15 at Cincinnati as he faced 10 batters in the first inning with all 10 scoring...allowed six

| SHEETS' 2010 SPRING TRAINING APPEARANCES | | | | | | | | | | | |
|--|-------------|-------|-----|-------|------|----|----|----|----|----|----|
| Date | Opponent | Score | Dec | ERA | IP | Н | R | ER | BB | SO | HR |
| Mar. 5 | MIL | 8-7 | | 5.40 | 1.2 | 4 | 2 | 1 | 0 | 1 | 0 |
| Mar. 10 | CWS | 5-9 | L | 12.46 | 2.2 | 5 | 6 | 5 | 1 | 0 | 0 |
| Mar. 15 | at CIN | 5-13 | L | 31.15 | 0.0 | 8 | 10 | 9 | 1 | 0 | 1 |
| Mar. 20 | CHI (NL) | 7-4 | W | 17.28 | 4.0 | 3 | 1 | 1 | 3 | 4 | 0 |
| Mar. 30 | at CWS | 0-2 | L | 11.20 | 5.1 | 3 | 1 | 1 | 5 | 5 | 0 |
| Totals (5 | games, 5 st | arts) | 1-3 | 11.20 | 13.2 | 23 | 20 | 17 | 10 | 10 | 1 |

MOST OPENING DAY

STARTS, ACTIVE PITCHERS

(through 2009)

Mark Buehrle

Roy Halladay

Kevin Millwood

start

made

his

last

Roy Oswalt

CC Sabathia

Ben Sheets

night...Buehrle, Halladay and

Oswalt are scheduled to start

today ... Millwood is scheduled

Sabathia

Livan Hernandez

8

7

7

6

6

6

Note:

seventh

to start tomorrow.

runs in the White Sox seven-run third inning in his second start, March 10...also pitched in a minor league game March 25.

SHEETS vs. SEATTLE: Is making his first career appearance...the Mariners are one of five teams he has never faced (Boston, Kansas City, Milwaukee, Tampa Bay).

LAST START: His last start came on September 27, 2008 against the Chicago Cubs and he was the losing pitcher in the Brewers 7-3 loss (2.1 ip, 5 h, 4 r, 3 er, 2 bb, 1 so, 1 hr)...allowed a two-run home run to Ward in the first inning and was relieved after allowing a two-run single to Fontenot with one out in the third inning...lasted just 2.0 innings in his start before that, September 17 at Chicago.

LAST WIN: His last win was also his last complete game and shutout...it came on September 6, 2008 against San Diego...tossed a five-hit shutout in the Brewers 1-0 win...walked one and struck out seven

2009 RECAP: Became a free agent following the 2008 season with Milwaukee but did not sign with another team...missed the entire 2009 season after undergoing surgery on his right elbow in February.

CAREER HIGHLIGHTS: The four-time National League All-Star signed a oneyear contract with the A's after missing the entire 2009 season after undergoing elbow surgery...spent the first eight years of his career with Milwaukee and is the Brewers all-time leader in strikeouts (1206)...also ranks fifth in wins (86) and sixth in ERA (3.72)...has made 221 career appearances, all starts...his

1206 strikeouts from 2001-08 were fourth most in the NL over that span and his 18 complete games tied for second most...started for the NL in the 2008 All-Star Game...was also an All-Star in 2001, 2004 and 2007...set a Milwaukee franchise record with 264 strikeouts in 2004, including a franchise-record 18 strikeouts in a 4-1 win, May 16 at Atlanta...was a member of the 2000 United States Olympic team and tossed a three-hit shutout against Cuba to earn the Gold Medal for Team USA.

2008 RECAP: Went 13-9 with a 3.09 ERA in 31 starts...the Brewers were 18-13 in his starts...his 13 wins led the team and marked the most of his career...ranked among the National League leaders in shutouts (t-1st, 3), complete games (2nd, 5) and ERA (5th, 3.09)...was selected to his fourth All-Star Game...became the first pitcher in Brewers history to start the game, which was played at Yankee Stadium (2.0 ip, 1 h, 2 bb, so)...was named Milwaukee Pitcher of the Month for April (4-0, 1.64 ERA) and May (2-1, 3.53 ERA)...began the year with 15.1 consecutive scoreless innings, the sixth-longest streak to start a season in team history...made his sixth Opening Day start March 31 at Chicago (NL) and received a no decision in the Brewers 4-3, 10-inning win (6.1 ip, 2 h, 2 bb, 7 so)...his first victory of the year was a five-hit shutout in a 7-0 win, April 6 at San Francisco (0 bb, 8 so)...tossed another five-hit shutout in a 6-0 win, Aug. 9 against Washington (0 bb, 6 so)...fired his third five-hit shutout in a 1-0 win against San Diego, Sept. 6 (1 bb, 7 so)...it was the first 1-0 shutout by a Brewer since Jaime Navarro did it against Boston. Aug. 16. 1992...retired 18 consecutive batters from the second through eighth innings, April 12 at New York (NL)...it marked the fifth straight season he had starts in which he retired 18 in a row...recorded a career high seven walks in 5.0 innings April 29 at Chicago (NL) but still posted a 10-7 win...struck out Albert Pujols May 10 against St. Louis for career strikeout number 1082...that broke the previous Milwaukee career record of 1081 by Teddy Higuera...in a 4-1 win May 21 at Pittsburgh, he became the third pitcher in franchise history to throw a complete game in which he allowed one run or less and 11 hits or more...joined Marty Pattin (1971) and Bill Wegman (1992)...retired the last 16 batters in a 4-1, complete game victory at Atlanta, June 23...tossed 20.0 consecutive scoreless innings from Aug. 26 to Sept. 6...left three starts early due to injuries: April 18 at Cincinnati (5.0 ip, tightness in right triceps muscle), Sept. 1 vs. New York (NL) (5.0 ip, tightness in left groin) and Sept. 17 at Chicago (NL) (2.0 ip, tightness in right forearm).

TOMORROW'S PROBABLE STARTING PITCHER

LHP Dallas Braden (8-9, 3.89 ERA in 2009): Is scheduled to make his first start of the season...went 0-1 with a 5.91 ERA in five starts during the spring...is 1-1 with a 6.75 ERA (17.1 ip, 27 h, 16 r, 13 er, 5 bb, 5 so, 2 hr) in four career appearances, three starts, against Seattle...picked up the win in his only start last year, a 4-3 A's win in Oakland May 26 (7.0 ip, 9 h, 3 r, 3 er, 1 bb, 1 so)...was the A's Opening Day starter in 2009 and went 8-9 with a 3.89 ERA in 22 starts before a rash led to nerve damage in his left foot, ending his season in August...his wins, ERA, opponents batting average (.268), starts, innings pitched (136.2) and strikeouts (81) were the best of his three seasons in the majors...allowed just nine home runs in 136.2 innings, an average of 0.59 per nine innings...that was the fourth lowest mark in the American League among pitchers with 100 or more innings pitched.

ATHLETICS BULLPEN BRIEFS

 O-0, 0.00 ERA (0.0 ip, 0 h, 0 r, 0 er, 0 bb, 0 so, 0 hr)
 Save/Save Opportunities: 0/0 (0.0%)

 The A's bullpen compiled a 3.46 ERA last year, which was the lowest in the American League and second lowest in the majors (Los Angeles, 3.12)...it marked the first time the A's bullpen led the league in ERA since 1990...also led the AL and ranked second in the majors with an Oakland

 record 514 strikeouts...it was the third highest strikeout total by a bullpen in AL history...converted 38 of 50 (76.0%) save opportunities, which was the third best percentage in the AL...the 12 blown saves matched Cincinnati for the fewest in the majors...the 50 save opportunities were the fewest by an A's team in a non-strike season since the 1982 club had 41...led the majors in opponents on-base percentage (.307) and topped the AL in innings pitched (559.1), fewest home runs (42) and opponents slugging percentage (.361)...ranked second in the AL in opponents batting average (.242)...had the best strikeout-to-walk ratio in the majors and in Oakland history (2.65)

| 40 RHP ANDREW BAILEY | Save/Opportunities: 0-0 | Last Outing: 4/3 vs. San Franci | sco (ND, 0.1 ip, 0 h, 0 r, 0 er, 0 bb, 0 so) |
|---------------------------------------|-----------------------------------|---------------------------------|--|
| Inherited Runners/Scored: 0/0 | | | First Hitters: 0-0 (0 bb) |
| • Was 1-1 with a 1.42 ERA and .250 o | pponents batting average in seve | en outings this springwent 14 | OAKLAND A's |
| days from March 15 to 28 without pitc | hing due to a right elbow injury. | | MOST CONSECUTIVE SAVES |

MOST CONSECUTIVE SAVES

Street, July 19, 2005-April 15, 2006

Eckersley, Sept. 28, 1989-June 10, 1990

21

21

21

- His last blown save came June 16, 2009 at Los Angeles (NL) and he has converted each of his last Eckersley, Sept. 15, 1991-Aug. 7, 1992 Bailey, June 17, 2009-present 21 save opportunities, which is tied for the second longest streak in Oakland history. 40
- Finished the 2009 season with a 10-game, 10.0-inning scoreless streak (2 h, 2 bb, 14 so).
- Posted a 1.15 ERA (2 er in 15.2 ip) in 11 appearances in April last year.
- Had a win and converted each of his three save opportunities in seven appearances against Seattle last year (8.2 ip, 8 h, 3 r, 3 er, 1 bb, 9 so).
- 21 Grant, May 1-August 14, 1970 Made the jump from Double-A to the majors in 2009 and was named American League Rookie of the Year by the BBWAA...set an Oakland rookie record with 26 saves, which tied for the sixth highest save total by a rookie in AL history...ranked third among AL relievers in ERA (1.84).

13 LHP JERRY BLEVINS Save/Opportunities: 0-0 Last Outing: 4/1 at San Francisco (ND, 1.0 ip, 1 h, 0 r, 0 er, 0 bb, 0 so) Inherited Runners/Scored: 0/0 First Hitters: 0-0 (0 bb) Posted a 4.63 ERA and yielded a .209 batting average in nine Spring Training appearances. Did not allow a run in two outings against Seattle last year (1.1 ip, 1 bb, 2 so) but has a 6.23 ERA (6 er in 8.2 ip) in 10 career appearances against the Mariners. Made the A's Opening Day roster for the first time last year and had three stints with Oakland, compiling a 4.84 ERA in 20 relief appearances...opponents hit .229...also went 5-3 with two saves and a 3.84 ERA in 45 relief appearances at Triple-A Sacramento.

Allowed 2 of 9 (22.2%) inherited runners to score and first batters faced were 4 for 18 (.222) with a pair of walks.

56 LHP CRAIG BRESLOW Save/Opportunities: 0-0 Last Outing: 4/3 vs. San Francisco (ND, 0.1 ip, 0 h, 0 r, 0 er, 0 bb, 0 so) Inherited Runners/Scored: 0/0 First Hitters: 0-0 (0 bb)

- Had a save and a 1.50 ERA in seven games this spring...opponents batted .227...went 14 days without pitching from March 15 to 28 due to a left elbow injury.
- Had a loss in eight outings against Seattle last year (7.0 ip, 4 h, 4 r, 3 er, 2 bb, 8 so, 3.86 ERA).
- Began the 2009 season with Minnesota and had a 6.28 ERA in 17 appearances when he was claimed off waivers by the A's May 20...went 7-5 with a 2.60 ERA in 60 games with Oakland and combined for an 8-7 record and a 3.36 ERA in 77 appearances overall.
- His 77 games pitched last year were a career high and second most in the American League...tied for the lead among AL relievers in losses (7), ranked second in wins (8) and tied for 10th in opponents batting average (.197).

| 33 RHP JOEY DEVINE | Save/Opportunities: 0-0 | Last Outing: 9/28/08 at Seattle (ND, 1.0 ip, 1 h, 0 r, 0 er, 2 bb, 0 so) |
|--|---------------------------------|--|
| Inherited Runners/Scored: 0/0 | | First Hitters: 0-0 (0 bb) |
| • Was placed on the 15-day disabled list S | aturday retroactive to March | 26 as he continues to recover from April 2009 "Tommy John" surgery on |
| his right elbowdid not pitch in a game th | iis spring. | |
| Missed the setting 0000 second states in the | - I 's the second second second | |

- Missed the entire 2009 season...last pitched in the majors in 2008 when he posted a 0.59 ERA in 42 relief appearances with the A's.
- **57 RHP CHAD GAUDIN** Save/Opportunities: 0-0 Last Outing: 4/2 at San Francisco (ND, 1.0 ip, 2 h, 1 r, 1 er, 0 bb, 0 so) Inherited Runners/Scored: 0/0 First Hitters: 0-0 (0 bb)
- This is his eighth season in the majors, but just his third Opening Day roster (2004, 2007).
- Began the spring in the New York Yankees organization and was 0-3 with an 8.68 ERA and .356 opponents batting average in four games, two starts, before he was released March 25...signed with the A's March 29 and had a 4.50 ERA in two outings with Oakland...combined for a 7.94 ERA and .358 opponents batting average.
- Has a 2.50 ERA (21 er in 75.2 ip) in 21 career appearances in the month of April, his lowest mark for any month of the season.
- Was 1-1 with a 4.40 ERA (14.1 ip, 14 h, 8 r, 7 er, 3 bb, 20 so) in three games, two starts, against Seattle last year
- Combined for a 6-10 record and a 4.64 ERA in 31 games, 25 starts, with the Yankees and San Diego Padres in 2009...was 5-10 with a 4.76 ERA in his 25 starts and 1-0 with a 3.46 ERA in six relief appearances.
- Spent three seasons with Oakland from 2006 to 2008 and was 20-18 with a 4.00 ERA in 115 games, 40 starts.

Last Outing: 4/2 at San Francisco (ND, 1.0 ip, 0 h, 0 r, 0 er, 0 bb, 0 so) **59 RHP EDWAR RAMIREZ** Save/Opportunities: 0-0 Inherited Runners/Scored: 0/0 First Hitters: 0-0 (0 bb) Began the spring in the Yankees organization but was designated for assignment March 1 before spring games began...traded to Texas for cash considerations March 9 and made one appearance with the Rangers before he was traded to the A's March 24 for minor league infielder Gregorio Petit...posted a 3.18 ERA in four outings with Oakland and compiled a 3.86 ERA in .286 opponents average in five appearances overall. Begins his fourth Major League season and is on his second consecutive Opening Day roster.

Last faced the Mariners on May 25, 2008 (1.2 ip, 2 h, 2 so) and has not allowed a run in four career appearances against Seattle (4.2 ip, 2 h, 4 bb, 6 so).

Made 20 relief appearances with the New York Yankees in 2009, posting no decisions and a 5.73 ERA over two stints...opponents batted .281, including .302 (16 for 53) by left-handed hitters and .250 (9 for 36) by right-handers...13 of his 20 appearances were scoreless.

66 RHP TYSON ROSS Save/Opportunities: 0-0 Last Outing: 4/1 at San Francisco (ND, 1.0 ip, 0 h, 0 r, 0 er, 0 bb, 0 so) Inherited Runners/Scored: 0/0 First Hitters: 0-0 (0 bb) Is the only non-roster invitee to make the A's Opening Day roster and he will be making his Major League debut in his third professional

season...will turn 23 on April 22. Was 1-0 with a 2.79 ERA and .268 opponents batting average in five outings this spring...walked just two and struck out 12 in 9.2 innings

Was the A's second round selection in the 2008 draft and is the first A's selection from that draft to reach the majors...compiled a 10-11 record and a 4.16 ERA in 33 games. 31 starts, over his first two professional seasons...his highest level was nine starts at Double-A Midland last year.

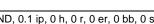
Combined for a 10-10 record and a 4.09 ERA in 27 games, all starts, at Single-A Stockton and Double-A Midland last year...allowed a .233 opponents batting average, including .224 against right0handed hitters and .245 against left-handers...opponents hit .216 with RISP.

| 48 RHP MICHAEL WUERTZ | Save/Opportunities: 0-0 | Last Outing: 3/25 at San Francisco (ND, 1.0 ip, 1 h, 0 r, 0 er, 0 bb, 1 so) |
|-------------------------------|-------------------------|---|
| Inherited Runners/Scored: 0/0 | | First Hitters: 0-0 (0 bb) |
| | | |

Was placed on the 15-day disabled list Saturday retroactive to March 26 with right shoulder tendinitis...this is his first career stint on the DL.

Appeared in just two games during the spring (March 21 and 25) and had a loss and a 4.50 ERA.

Went 6-1 with four saves and a 2.63 ERA in a team-leading 74 appearances for the A's last year...the games pitched tied for eighth most in Oakland history...led American League relievers and tied for second in the majors with a career-high 102 strikeouts.



• Compiled a 5.59 ERA and .350 opponents batting average in 10 Spring Training appearances and did not allow a home run in 9.2 innings

• Has a 1.74 ERA (2 er in 10.1 ip) in eight career appearances in April.

• Had a blown save in six outings against Seattle last year (6.1 ip, 5 h, 2 r, 2 er, 2 bb, 4 so)...owns a 1.76 ERA (3 er in 15.1 ip) in 13 career appearances against the Mariners.

• Was 2-4 with seven saves and a 3.07 ERA in 69 relief appearances last year...allowed two home runs in 73.1 innings for an average of 0.25 per nine innings, the third lowest mark among American League relievers...led AL relievers and ranked second in the majors in GIDP (14).

ATHLETICS BATTING NOTES

10 DARIC BARTON Seattle Series: 0-0

6 TRAVIS BUCK

Career vs. Hernandez (.333, 5-15, 0 HR, 1 BB, 4 SO)

Current Streak: 0 for 0 Homestand: 0-0

Current Streak: 0 for 0

12

11

10

10

10

Rickey Henderson

Jimmy Dykes

Eric Chavez

Harry Davis

Bert Campaneris

Batted .265 in 21 games this spring but led the majors with 22 walks...those are the most walks by an Athletic during the spring since stats are first available in 1991...the previous best was 17 by Mark McGwire in 1991...also ranked third in the Cactus League in on-base percentage (.493).

• Is in his fourth season with the A's and is on his second Opening Day roster...was the A's O.D. starter at first base in 2008.

- Is a .337 (31 for 92) career hitter against Seattle, which is his best mark against any team.
- Split the 2009 season between Triple-A Sacramento and Oakland...hit .261 with nine home runs and 48 RBI in 70 games with the River Cats and .269 with three home runs and 24 RBI in 54 games with the A's...batted .302 in 37 games after returning from the DL August 21.

Career vs. Hernandez (.211, 4-19, 1 HR, 0 BB, 7 SO)

Seattle Series: 0-0 Homestand: 0-0 Is on the A's Opening Day roster for the fourth consecutive season but has played in just 156 games over the previous three seasons. LONGEST ERRORLESS STREAK, OAKLAND OUTFIELDER Is scheduled to become the A's 11th different Opening Day starter in left field in the last 11 years...made Opening Day starts in right field in 2007 and 2008. Jermaine Dye, Sept. 25, 2002-August 6, 2004 165 Stan Javier, June 26, 1994-October 1, 1995 Travis Buck, April 2, 2007-present Batted .265 with eight RBI and a team leading four home runs in 23 games this spring...tied 162 for the team lead with 12 runs scored and tied for eighth in the Cactus League in home runs. Has a .195 (30 for 154) career average in April, his lowest for any month of the 149 Johnny Damon, May 4, 2001-October 7, 2001 126 120 Dave Henderson, May 16, 1991-Sept. 29, 1992 season...however, has 20 RBI, his most for any month. Has not committed an error in his career and has a 149-game errorless streak, which is third longest in Oakland history by an outfielder. Hit .219 with three home runs and 10 RBI in 36 games over three stints with the A's last year...made 24 starts in right field and three in left field...26 of his 27 starts came against right-handed pitchers...also hit .272 with five home runs and 29 RBI in 62 games at Triple-A Sacramento. **3 ERIC CHAVEZ** Career vs. Hernandez (.176, 3-17, 0 HR, 1 BB, 5 SO) Current Streak: 0 for 0 Seattle Series: 0-0 Homestand: 0-0 Is on the A's Opening Day roster for the 11th time in the last 12 years...is scheduled to make his 11th Opening Day start, MOST OPENING DAY which ties Jimmy Dykes for second most in Athletics franchise history...Rickey Henderson has the most with 12...starts STARTS at designated hitter tonight after making an Oakland record 10 starts at third base... is the A's sixth different O.D. DH in ATHLETICS HISTORY

- the last six years.
 The 2010 season marks his 13th in an A's uniform...that is second most in Oakland history to Rickey Henderson (14).
 Batted .234 with two home runs and five RBI in 16 games this spring...appeared in 13 games at first base, two at designated hitter and split one game between third base and shortstop...has just one regular season appearances at first here (4) and the second state of the second shortstop...that is conditioned and appearances at first base.
- first base (August 21, 2001 vs. Cleveland) and five at shortstop (last: August 1, 2001 at Cleveland).
 Has a .283 (145 for 512) career average against the Mariners with 29 home runs and 84 RBI in 142 games...the home runs are his most against any team and the only team he has more RBI against is Texas (88).
- runs are his most against any team and the only team he has more RBI against is Texas (88).
 Had season-ending surgery for the third consecutive season in 2009, appearing in just eight games before having microdiscectomy surgery on his back June 23...went 3 for 30 (.100) in eight games and finished on an 0 for 15 streak...it was his fifth surgery since Sept. 5, 2007, the second on his back...has also had three shoulder surgeries.

• Appeared in just 23 games in 2008 and 90 in 2007 for a total of 121 games from 2007 to 2009...has a .233 batting average, 17 home runs and 61 RBI over that span.

| OT INDI OVEL UI | ut opun. | | | | | | | | | |
|----------------------------|----------|---------------|------|--------------|------|--------------|------|-----------------------------|-----|--|
| OAKLAND A'S CAREER LEADERS | | | | | | | | | | |
| RUNS | | HITS | | DOUBLES | | HOME RUNS | | RBI | | |
| 1. Henderson | 1270 | 1. Henderson | 1768 | 1. Henderson | 289 | 1. McGwire | 363 | 1. McGwire | 941 | |
| 2. McGwire | 773 | 2. Campaneris | 1355 | 2. Chavez | 274 | 2. Jackson | 268 | 2. Canseco | 793 | |
| 3. Jackson | 743 | 3. Lansford | 1317 | 3. Giambi | 241 | 3. Canseco | 254 | 3. Bando | 789 | |
| 4. Bando | 725 | 4. Bando | 1279 | 4. Jackson | 230 | 4. Chavez | 229 | 4. Chavez | 777 | |
| 5. Campaneris | 722 | 5. Chavez | 1250 | 5. Rudi | 214 | 5. Giambi | 198 | 5. Jackson | 770 | |
| 6. Chavez | 720 | | | | | | | | | |
| GAMES | | AT BATS | | WALKS | | TOTAL BASES | | EXTRA BASE HITS | | |
| 1. Henderson | 1704 | 1. Henderson | 6140 | 1. Henderson | 1227 | 1. Henderson | 2640 | 1. McGwire | 563 | |
| 2. Bando | 1410 | 2. Campaneris | 5159 | 2. McGwire | 847 | 2. McGwire | 2451 | 2. Chavez | 523 | |
| 3. McGwire | 1329 | 3. Bando | 4991 | 3. Bando | 775 | 3. Jackson | 2287 | 3. Jackson | 521 | |
| 4. Jackson | 1311 | 4. Chavez | 4672 | 4. Murphy | 693 | 4. Chavez | 2251 | Henderson | 497 | |
| 5. Campaneris | 1295 | 5. Lansford | 4568 | 5. Giambi | 636 | 5. Bando | 2107 | 5. Canseco | 448 | |
| 6. Chavez | 1287 | Jackson | 4568 | 6. Jackson | 623 | | | | | |
| | | | | 7. Chavez | 557 | | | | | |

4 COCO CRISP Seattle Series: 0-0

Current Streak: 0 for 0 Homestand: 0-0

• Was placed on the disabled list Saturday with a fractured left pinky, an injury suffered in the third inning Friday night at San Francisco in a caught stealing at second base...this is his fourth career stint on the disabled list.

• Batted .228 with 29 walks and 13 stolen bases in 49 games in his first season with Kansas City last year in a season that ended in mid-June due to injuries...was placed on the 15-day disabled list June 14 with a right rotator cuff strain and ended up have surgeries on both of his shoulders.

11 RAJAI DAVIS Seattle Series: 0-0 Career vs. Hernandez (.000, 0-3, 0 HR, 1 BB, 0 SO) Current Streak: 0 for 0 Homestand: 0-0 • Hit .217 and stole five bases in 18 games this spring...missed eight days from March 16 to 23 with an abdominal strain and was 8 for 39 (.205) in nine games following his return...appeared in 11 games in left field and nine in center field...batted leadoff 11 times and second in the seven games he and Crisp were both in the starting lineup

Began the 2009 season as the A's fourth outfielder but played himself into a starting role in center field and ended up hitting .305 in 125 games...hit .324 from June 1 through the end of the season, which was the fourth best mark in the American League.

• Ranked fifth in the AL with a career high 41 stolen bases...became the ninth player (24th time), in Oakland history to steal 40 bases in a season...is the first to do it since Rickey Henderson had 66 in 1998.

| 14 MARK ELLIS Seattle Series: 0-0 | Career vs. Hernandez (.324, 11-34, 0 HR, 1 BB, 7 SO) | Curre | ent Streak: 0 for 0 Homestand: 0-0 |
|--|--|-------------------|---|
| seven starts are an Oakland rec Athletic history, only Dick Green (10 | secutive Opening Day start at second base, his seventh in the last eight yearsthe ord for a second baseman, topping the previous best of six by Dick Greenin)) and Max Bishop (9) have more. yent 1 for 6 over his first three games, 14 for 33 (.424) over his next 11 and 2 for 15 | ST/ | OST OPENING DAY ARTS, ATHLETICS COND BASEMAN |
| (.133) over his final fiveBatted .263 with 10 home runs and | 61 RBI in 105 games in 2009missed 55 games while on the DL from April 29 to e 105 games were his fewest since 2002 but his 61 RBI were the second best total | 10 9 7 7 | Dick Green Max Bishop Eddie Collins Pete Suder |
| | 990 fielding percentageenters the 2010 season with a .98938 career fielding ajor League history among second basemen with 750 or more games played. | 6 6 | Danny Murphy Mark Ellis |
| 50 JAKE FOX Seattle Series: 0-0 | Career vs. Hernandez (, 0-0, 0 HR, 0 BB, 0 SO) | Curre | ent Streak: 0 for 0 Homestand: 0-0 |

- Was acquired by the A's with Aaron Miles and cash from the Chicago Cubs, December 3, 2009 and is on an Opening Day roster for the first time in his three big league seasons.
- Batted .151 with three home runs and nine RBI in 25 games this spring...went 5 for 15 (.333) over his final seven games after going 3 for 38 (.079) over his first 18 contests...appeared in 12 games at third base, 12 at catcher, seven in left field, one in right field and one at first base.
- (.079) over nis first 18 contests...appeared in 12 games at third base, 12 at catcher, seven in left field, one in right field and one at first base.
 Hit .259 with 11 home runs and 44 RBI in 82 games over two stints with the Cubs last year...also batted .409 with 17 home runs and 53 RBI in 45 games with Triple-A lowa...led lowa in home runs despite his final promotion to Chicago June 16.

18 GABE GROSS Seattle Series: 0-0 Career vs. Hernandez (---, 0-0, 0 HR, 0 BB, 0 SO) Current Streak: 0 for 0 Homestand: 0-0 • Is on his sixth consecutive Opening Day roster, his first with the A's...was signed by the A's as a free agent, February 1. Homestand: 0-0

- Hit .278 with 12 RBI and 11 runs scored in 24 games this spring.
- Batted .227 with six home runs and 36 RBI in 115 games with Tampa Bay last year...started 71 games (67 in right field, four at designated hitter) and also went 2 for 27 (.074) as a pinch hitter...his pinch average was second lowest in the majors (min. 20 at bats)
- Finished the 2009 season with a career long 0 for 18 streak.

 5 KEVIN KOUZMANOFF Seattle Series: 0-0
 Career vs. Hernandez (.300, 3-10, 0 HR, 1 BB, 5 SO)
 Current Streak: 0 for 0 Homestand: 0-0

 • Was acquired from the San Diego Padres with Eric Sogard for Scott Hairston and Aaron Cunningham, January 16, and is on his fourth straight

- Was acquired from the San Diego Padres with Eric Sogard for Scott Hairston and Aaron Cunningham, January 16, and is on his fourth straight Opening Day roster...the last three were with the Padres and he was the O.D. starter in all three seasons at third base.
 Batted .288 with three home runs in 21 spring games and led the A's in doubles (8) and RBI (16)...tied for second in the Cactus League in
- Dated .200 with three none runs in 21 spring games and red the As in doubles (o) and RDI (10)...tied for second in the Cactus League in doubles and tied for eighth in RBI...all 21 games came at third base and he hit clean-up 20 times.
 Homered twice in six interleague games against the Marinere last year and is a 200 (20 for 67) ecrear bitter against Caettle with two homes are at the Marinere last year and is a 200 (20 for 67) ecrear bitter against Caettle with two homes are at the Marinere last year and is a 200 (20 for 67) ecrear bitter against Caettle with two homes are at the Marinere last year and is a 200 (20 for 67) ecrear bitter against Caettle with two homes are at the Marinere last year and is a 200 (20 for 67) ecrear bitter against the Marinere last year and is a 200 (20 for 67) ecrear bitter against the Marinere last year and is a 200 (20 for 67) ecrear bitter against the Marinere last year and is a 200 (20 for 67) ecrear bitter against the Marinere last year and is a 200 (20 for 67) ecrear bitter against the Marinere last year and is a 200 (20 for 67) ecrear bitter against the Marinere last year and is a 200 (20 for 67) ecrear bitter against the Marinere last year and is a 200 (20 for 67) ecrear bitter against the Marinere last year and is a 200 (20 for 67) ecrear bitter against the Marinere last year and is a 200 (20 for 67) ecrear bitter against the Marinere last year and is a 200 (20 for 67) ecrear bitter against the Marinere last year and is a 200 (20 for 67) ecrear bitter against the Marinere last year and is a 200 (20 for 67) ecrear bitter against the Marinere last year and is a 200 (20 for 67) ecrear bitter against the Marinere last year and is a 200 (20 for 67) ecrear bitter against the Marinere last year against the Marin
- Homered twice in six interleague games against the Mariners last year and is a .299 (20 for 67) career hitter against Seattle with two home runs and nine RBI in 18 games.
- Is a .216 (59 for 273) career hitter in April, his lowest mark for any month of the season...his four home runs and 20 RBI are also monthly lows.
 Hit .255 with 18 doubles and 88 RBI in 141 games in his third and final season with San Diego last year...the RBI were a career high and he matched his best with 31 doubles...set the National League record for fielding percentage by a third baseman (.990), making just three errors...finished the 2009 season with a 53-game errorless streak.

| 1 ERIC PATTERSON Seattle Series: 0-0 | Career vs. Hernandez (.600, 3-5, 0 HR, 2 BB, 0 SO) | Current Streak: 0 for 0 Homestand: 0-0 |
|---|--|---|
| - In in his fourth appear in the major le | eagues but is on his first career Opening Day roster | |

Is in his fourth season in the major leagues but is on his first career Opening Day roster.
 Batted 284 with four doubles and two triples in a team leading 27 genes this arrive.

- Batted .284 with four doubles and two triples in a team leading 27 games this spring...went 14 for 42 (.333) over his final 17 games after going 5 for 25 (.200) over his first 10 contests...appeared in 17 games in center field, 10 at second base and four in left field.
- Spent most of the 2009 season at Triple-A Sacramento and batted .307 with 91 runs, 29 doubles, 11 triples, 12 home runs, 56 RBI, 52 walks and 43 stolen bases in 110 games...also hit .287 with a home run and 11 RBI in 39 games over three stints with Oakland.
- Ranked second in the Pacific Coast League last year in triples and steals and fourth in runs...set a River Cats record for steals.

| 2 CLIFF PENNINGTON | Career vs. Hernandez (.125, 1-8, 0 HR, 0 BB, 3 SO) | Current Streak: 0 for 0 |
|---|---|-------------------------------------|
| Seattle Series: 0-0 | | Homestand: 0-0 |
| Hit 302 with 12 walks (424 or | -base percentage) in 21 games this spring tied for third in the Cactus League | ue in walks and tied for seventh in |

- Hit .302 with 12 walks (.424 on-base percentage) in 21 games this spring...tied for third in the Cactus League in walks and tied for seventh in stolen bases (6)...led the A's in steals and tied for the team lead in runs (12).
- Has appeared in 96 games with the A's over the last two years but is on his first Opening Day roster.
- Began the 2009 season at Triple-A Sacramento but was promoted to Oakland July 31 following the Orlando Cabrera trade...started 60 of the A's final 61 games at shortstop and hit .279 with four home runs, 21 RBI and seven stolen bases in 60 games...hit .264 with three home runs, 40 RBI and 27 steals in 99 games with the River Cats.

| 7 ADAM ROSALES Seattle Series: 0-0 | Career vs. Hernandez (, 0-0, 0 HR, 0 BB, 0 SO) | Current Streak: 0 for 0 Homestand: 0-0 |
|--|---|---|
| This is his third season in the major | s and he is on an Opening Day roster for the first time. | |
| Was acquired from the Cincinnati R | eds with Willy Taveras for Aaron Miles and PTBNL or cash, February 1. | |

- Batted .281 in 23 games this spring...appeared in 17 games at shortstop, six at second base, five at third base, one in left field and one in right field.
- Batted .213 with four home runs and 19 RBI in 87 games over two stints with Cincinnati last year...appeared in at least four games at all four infield positions...also hit.349 with five home runs and 20 RBI in 30 games with Triple-A Louisville.

| 8 KURT SUZUKI Seattle Series: 0-0 | Career vs. Hernandez (.333, 3-9, 0 HR, 0 BB, 0 SO) | Current Streak: 0 for 0 Homestand: 0-0 |
|--|--|---|
| Is scheduled to make his third straig Hernandez (4) have made more star | ht Opening Day start at catcherin Oakland history, only Terry Steps. | einbach (9), Mike Heath (4) and Ramon |

- Batted .208 with three home runs and 10 RBI in 19 games during Spring Training...batted fifth in each of his last seven games...also hit third 11 times and clean-up once.
- Hit .343 in April last year and is a .308 (48 for 156) career hitter in the month.
- Led AL catchers in games started for the second consecutive season last year (132) and had career-highs in runs (74), hits (156), doubles (37), home runs (15), RBI (88), steals (8) and slugging (.421)...became just the second catcher in Athletics history to lead the club in RBI.
- Has started 324 of the A's 393 (82.4%) games behind the plate since Jason Kendall was traded July 16, 2007.

21 RYAN SWEENEY
Seattle Series: 0-0Career vs. Hernandez (.118, 2-17, 0 HR, 0 BB, 4 SO)Current Streak: 0 for 0
Homestand: 0-0

• Is scheduled to make his third consecutive Opening Day start for the A's...the previous two were in center field.

- Hit .313 with a team-leading 20 hits in 21 games this spring.
 - Has a .197 (23 for 117) career average against Seattle, his lowest mark against any American League team.

• Batted a team-leading .293 with 53 RBI in 134 games in his second full season last year...the batting average was fifth best in Oakland history by a player younger than 25 years of age...led the A's in batting and finished second in doubles (31) but had just six home runs.

A's vs. SEATTLE

PITCHING

| 2010 | | | | | CAREER | | | | | | 2010 | | | | | | | CAREER | | | | | | | |
|-------|----|---|----|-----|------------|------|-----|-----|----|-----|------|---|----|---|-------|-----|----|-------------|---|---|----|----|------|------|----|
| AVG. | AB | Н | HR | RBI | PLAYER | AVG. | AB | Н | HR | RBI | W | L | SV | G | ERA | IP | ER | PITCHER | W | L | S٧ | G | ERA | IP | ER |
| #### | 0 | 0 | 0 | 0 | Barton | .337 | 92 | 31 | 2 | 13 | 0 | 0 | 0 | 0 | #### | 0.0 | 0 | Anderson | 2 | 2 | 0 | 5 | 3.41 | 29.0 | 11 |
| #### | 0 | 0 | 0 | 0 | Buck | .181 | 72 | 13 | 4 | 8 | 0 | 0 | 0 | 0 | #### | 0.0 | 0 | Bailey | 1 | 0 | 3 | 7 | 3.12 | 8.7 | 3 |
| #### | 0 | 0 | 0 | 0 | Chavez | .283 | 512 | 145 | 29 | 84 | 0 | 0 | 0 | 0 | #### | 0.0 | 0 | Blevins | 0 | 1 | 0 | 10 | 6.23 | 8.7 | 6 |
| #### | 0 | 0 | 0 | 0 | Davis | .254 | 63 | 16 | 1 | 1 | 0 | 0 | 0 | 0 | #### | 0.0 | 0 | Braden | 1 | 1 | 0 | 4 | 6.75 | 17.3 | 13 |
| #### | 0 | 0 | 0 | 0 | Ellis | .261 | 352 | 92 | 6 | 42 | 0 | 0 | 0 | 0 | #### | 0.0 | 0 | Breslow | 0 | 1 | 0 | 13 | 5.06 | 10.7 | 6 |
| #### | 0 | 0 | 0 | 0 | Fox | #### | 0 | 0 | 0 | 0 | 0 | 0 | 0 | 0 | #### | 0.0 | 0 | Duchscherer | 1 | 5 | 2 | 31 | 3.48 | 54.3 | 21 |
| #### | 0 | 0 | 0 | 0 | Gross | .222 | 27 | 6 | 1 | 5 | 0 | 0 | 0 | 0 | #### | 0.0 | 0 | Gaudin | 3 | 3 | 0 | 15 | 4.82 | 52.3 | 28 |
| #### | 0 | 0 | 0 | 0 | Kouzmanoff | .299 | 67 | 20 | 2 | 9 | 0 | 0 | 0 | 0 | #### | 0.0 | 0 | Gonzalez | 1 | 1 | 0 | 5 | 3.96 | 25.0 | 11 |
| #### | 0 | 0 | 0 | 0 | Patterson | .200 | 30 | 6 | 0 | 1 | 0 | 0 | 0 | 0 | #### | 0.0 | 0 | Ramirez | 1 | 0 | 0 | 4 | 0.00 | 4.7 | 0 |
| #### | 0 | 0 | 0 | 0 | Pennington | .197 | 61 | 12 | 1 | 5 | 0 | 0 | 0 | 0 | #### | 0.0 | 0 | Ross | 0 | 0 | 0 | 0 | #### | 0.0 | 0 |
| #### | 0 | 0 | 0 | 0 | Rosales | #### | 0 | 0 | 0 | 0 | 0 | 0 | 0 | 0 | #### | 0.0 | 0 | Sheets | 0 | 0 | 0 | 0 | #### | 0.0 | 0 |
| #### | 0 | 0 | 0 | 0 | Suzuki | .232 | 155 | 36 | 3 | 19 | 0 | 0 | 0 | 0 | #### | 0.0 | 0 | Ziegler | 1 | 0 | 3 | 13 | 1.76 | 15.3 | 3 |
| #### | 0 | 0 | 0 | 0 | Sweeney | .197 | 117 | 23 | 0 | 6 | 0 | 0 | 0 | 0 | ##### | 0.0 | 0 | TOTALS | | | | | | | |
| ##### | 0 | 0 | 0 | 0 | TOTALS | | | | | | | | | | | | | | | | | | | | |

HOME RUN BREAKDOWN

| REGU | LAR SEA | SON F | IOME F | RUNS | | LAST | REGULAR SEA | Grand Slams (0) | | |
|------------|---------|-------|--------|------|------|----------------|----------------|-----------------|----------|-------------------------------|
| Player | Solo | 2R | 3R | GS | Tot. | Date | Opponent | Pitcher | GP Since | None |
| Barton | 0 | 0 | 0 | 0 | 0 | Sept. 11, 2009 | at Minnesota | Mahay | 20 | Pinch Hit Home Runs (0) |
| Buck | 0 | 0 | 0 | 0 | 0 | May 29, 2009 | at Texas | Hunter | 8 | None |
| Chavez | 0 | 0 | 0 | 0 | 0 | June 17, 2008 | at Arizona | Webb | 16 | Lead Off Home Runs (0) |
| Davis | 0 | 0 | 0 | 0 | 0 | Sept. 1, 2009 | Kansas City | Davies | 30 | None |
| Ellis | 0 | 0 | 0 | 0 | 0 | Sept. 26, 2009 | at Los Angeles | Palmer | 7 | Back-To-Back Home Runs (0) |
| Fox | 0 | 0 | 0 | 0 | 0 | Sept. 20, 2009 | at St. Louis | Boggs | 8 | None |
| Gross | 0 | 0 | 0 | 0 | 0 | Aug. 18, 2009 | Baltimore | Berken | 29 | Inside-The-Park Home Runs (0) |
| Kouzmanoff | 0 | 0 | 0 | 0 | 0 | Sept. 30, 2009 | Los Angeles | Garland | 2 | None |
| Patterson | 0 | 0 | 0 | 0 | 0 | Sept. 23, 2009 | Texas | Hunter | 10 | Walk-Off Wins (0) |
| Pennington | 0 | 0 | 0 | 0 | 0 | Sept. 11, 2009 | at Minnesota | Blackburn | 22 | None |
| Rosales | 0 | 0 | 0 | 0 | 0 | Aug. 9, 2009 | at San Fran. | Cain | 29 | |
| Suzuki | 0 | 0 | 0 | 0 | 0 | Sept. 26, 2009 | at Los Angeles | Lackey | 7 | |
| Sweeney | 0 | 0 | 0 | 0 | 0 | Aug. 27, 2009 | at Los Angeles | Santana | 26 | |
| Team | 0 | 0 | 0 | 0 | 0 | - | Ū | | | |

MILESTONES

| Player | Category | No. | Needs | Player | Category | No. | Needs |
|---------|-----------------|------|--|-------------|--------------|--------|--|
| Bailey | Games | 68 | 32 for 100 | Crisp | Runs | 463 | 37 for 500 |
| , | Saves | 26 | 8 for 34 (ties Lindblad for 10th in Athletics | I | Hits | 860 | 140 for 1000 |
| | | | history) | | Doubles | 166 | 34 for 200 |
| Blevins | Games | 62 | 38 for 100 | Davis | Stolen Bases | 93 | 7 for 100 |
| Breslow | Games | 153 | 47 for 200 | Devine | Games | 67 | 33 for 100 |
| Chavez | Games | 1287 | 8 for 1295 (ties Campaneris for 5th in Oakland | Duchscherer | Innings | 426.2 | 73.1 for 500 |
| | | | history) | Ellis | Games | 870 | 130 for 1000 |
| | At Bats | 4672 | 90 for 4762 (ties Miller for 10th in Athletics | | Games as 2B | 846 | 150 for 996 (ties Collins for 3rd in Athletics |
| | | | history) | | | | history |
| | Runs | 720 | 2 for 722 (ties Campaneris for 5th in Oakland | | Runs | 467 | 33 for 500 |
| | | | history) | | Hits | 841 | 159 for 1000 |
| | Hits | 1250 | 29 for 1279 (ties Bando for 4th in Oakland | | Doubles | 169 | 22 for 191 (ties Tejada for 10th in Oakland |
| | | | history) | | | | history) |
| | Doubles | 274 | 1 for 275 (passes Moses to tie Da.Murphy for 7th | | Triples | 21 | 1 for 22 (ties Bando for 8th in Oakland history) |
| | | | in Athletics history) | | Home Runs | 80 | 20 for 100 |
| | Triples | 20 | 1 for 21 (ties Ellis, Monday and Page for 9th in | Gaudin | Strikeouts | 465 | 35 for 500 |
| | - | | Oakland history) | Kouzmanoff | Games | 456 | 44 for 500 |
| | Home Runs | 229 | 21 for 250 | | Hits | 442 | 58 for 500 |
| | Coliseum HRs | 115 | 7 for 122 (ties Canseco for 3rd in Coliseum | | Doubles | 94 | 6 for 100 |
| | | | history) | Ramirez | Games | 96 | 4 for 100 |
| | Runs Batted In | 777 | 12 for 789 (ties Bando for 3 rd in Oakland history) | Sheets | Wins | 86 | 14 for 100 |
| | Walks | 557 | 66 for 623 (ties Jackson for 6th in Oakland | | Innings | 1428.0 | 72 for 1500 |
| | | | history) | Suzuki | Games | 363 | 137 for 500 |
| | Strikeouts | 891 | 24 for 915 (ties Henderson for 4th in Oakland | | Games as C | 342 | 26 for 368 (ties Kendall for 7th in Oakland |
| | | | history and 5th in Athletics history) | | | | history) |
| | Total Bases | 2251 | 36 for 2287 (ties Jackson for 3rd in Oakland | | Hits | 357 | 143 for 500 |
| | | | history) | | Doubles | 75 | 25 for 100 |
| | Extra Base Hits | 523 | 2 for 525 (ties Dykes for 6th in Athletics history) | Wuertz | Games | 339 | 61 for 400 |
| | | | | | | | |

DISABLED LIST

| Player | Injury | Dates | Games Misse | d | Player | Injury | Dates | Games Missed |
|--------|-------------------------------|------------------------------|-------------|---|--------|-----------------------------|----------------------------|--------------|
| Cahill | Stress reaction, left scapula | April 4-present (eligible Ap | ril 19) | 0 | Meloan | Right elbow surgery | March 29-present | 0 |
| Crisp | Fractured left pinky | April 3-present (eligible Ap | ril 18) | 0 | Outman | Left elbow surgery recovery | March 26-present | 0 |
| Devine | Right elbow surgery recovery | March 26-present | · | 0 | Wuertz | Right shoulder tendinitis | March 26-present (eligible | April 10) 0 |

The A's have placed six players on the disabled list this season...placed 17 players on the disabled list in 2009.

RECENT TRANSACTIONS

Feb. 11 Gregorio Petit outrighted to Sacramento

- March 10 Jay Marshall waiver claim (Jan. 8) voided, Marshall returned to A's and released March 15 Clayton Mortensen optioned to Sacramento; Pedro Figueroa and Fautino
- De Los Santos optioned to Midland; Bobby Cassevah returned to the Los Angeles Angels (Rule 5) Justin Souza optioned to Midland March 18
- March 24 Edwar Ramirez acquired from the Texas Rangers for minor leaguer Gregorio Petit
- March 27
- Chris Carter and Vin Mazzaro optioned to Sacramento Free agent Chad Gaudin agrees to terms on one-year contract; John March 29 Meloan placed on 60-day disabled list (right elbow surgery)

March 30 Steve Tolleson optioned to Sacramento

Brad Kilby, Landon Powell and Henry Rodriguez optioned to Sacramento; Tyson Ross selected from Midland; Jack Cust designated for assignment; Trevor Cahill placed on 15-day disabled list effective April 4 (left scapula April 3 stress reaction); Coco Crisp placed on 15-day disabled list (fractured left pinky); Joey Devine placed on 15-day disabled list (ratched let retr pinky); Joey Devine placed on 15-day disabled list retroactive to March 26 (right elbow surgery recovery); Josh Outman placed on 15-day disabled retroactive to March 26 (left elbow surgery recovery); Michael Wuertz placed on 15-day disabled list retroactive to March 26 (right shoulder teadlette) tendinitis)

OAKLAND ATHLETICS OPENING DAY INFORMATION

| | WON-LOSS RECORD |
|--|---|
| Hom Roa | rall: |
| Balti Bost Chic Clev Detr Kans Los Milw Minr New Seat Toro Was Con Con | Opponent more 0-2 ago 2-0 eland 0-2 oit 1-1 sas City 2-0 Angeles 2-2 aukee 1-1 resota 5-5 York 1-1 as 3-3 as 3-0 hington 0-1 secutive Wins: 6 (1988-93) secutive Losses: 5 (1994-98 and 2005-present) secutive Openers at Home: 6 (1988-93) |
| Con | secutive Openers on Road:2 (1970-71) 2 (1994-95) |
| | CAREER LEADERS |
| Hits 14 10 9 9 8 8 8 8 8 8 8 8 8 8 8 8 8 8 8 8 8 | Rickey Henderson Terry Steinbach Sal Bando Reggie Jackson Carney Lansford Tony Armas Jason Giambi Mark McGwire Dwayne Murphy Joe Rudi te Runs Dave Henderson Terry Steinbach Geronimo Berroa |
| 2 2 2 2 1 | Jason Giambi Rickey Henderson Reggie Jackson Troy Neel Armas, Bando, Baylor, Canseco, Chavez , Duncan, Durazo, Ellis, Fox, Green, Griffin, Hannahan, Heath, Justice, Lopes, McGwire, Menechino, Mincher, Moore, Murphy, Phillips, Stairs, Thomas, E.Williams, Young |
| RBI 9 8 7 6 6 5 5 5 4 4 4 4 4 4 | Terry Steinbach Dave Henderson Mark McGwire Dick Green Dwayne Murphy Erubiel Durazo Jason Giambi Rickey Henderson Tony Armas Geronimo Berroa Eric Fox Joe Rudi Ruben Sierra |

- Wins 4 Dave Stewart
- John Odom Mike Torrez
- 4 2 2 1 Blue, Bradford, Burgmeier, Honeycutt, Hudson, Hunter, Jones, Locker, Mathews, Mulder, Norris, Welch

Saves

- Dennis Eckersley 4 3
- **Rollie Fingers**
- Rick Honeycutt Arthur Rhodes 1 1

Strikeouts

- 15 12 11 10 Dave Stewart Tim Hudson
- **Rollie Fingers**
- Curt Young
- Vida Blue John Odom 9 9 8 8 7 7
- Carlos Reyes Rick Langford Mark Mulder Kevin Appier Jim Hunter


| SINGLE GAME RECORDS Team, Batting |
|---|
| Team, balling |
| At Bats |
| Runs |
| Hits |
| Doubles |
| Triples |
| Home Runs |
| Extra Base Hits |
| RBI |
| Walks |
| Strikeouts |
| Hit By Pitch |
| Sacrifice Hits |
| GIDP |
| Stolen Bases |
| Caught Stealing2 (1977 |
| |
| Team, Pitching |
| Innings |
| Runs |
| Earned Runs14 (2006 |
| Walks10 (2001 |
| Strikeouts |
| Home Runs |
| Hit Batters |
| Balks |
| |
| Team, General |
| Margin of Victory |
| Margin of Defeat |
| Double Plays |
| Left On Base |
| Extra Inning Games5 (1972, 1980, 1982, 1987, 2008 |
| Shutouts by Oakland |
| Shutouts by Opponents |
| Attendance, Road |
| |
| Individual, Batting |
| At Bats |
| Runs S (three times, last by Lance Biankenship, 1993 |
| Hits 4 (Reggie Jackson 1974 |
| Hits4 (Reggie Jackson, 1974 Doubles |
| Doubles |
| Doubles 2 (four times, last by Scott Spiezio, 1997 Triples 1 (five times, last by Scott Brosius, 1997 Home Runs 2 (Jason Giambi, 2000 Grand Slams Terry Steinbach, 199 Pinch Hit Home Runs Eric Fox, 1993 Leadoff Home Runs non- Game Ending Home Runs non- |
| Doubles 2 (four times, last by Scott Spiezio, 1997 Triples 1 (five times, last by Scott Brosius, 1997 Home Runs 2 (Jason Giambi, 2000 Grand Slams Terry Steinbach, 199 Pinch Hit Home Runs Eric Fox, 1993 Leadoff Home Runs non Game Ending Home Runs non Total Bases 9 (Reggie Jackson, 1974) |
| Doubles 2 (four times, last by Scott Spiezio, 1997 Triples 1 (five times, last by Scott Brosius, 1997 Home Runs 2 (Jason Giambi, 2000 Grand Slams Terry Steinbach, 199 Pinch Hit Home Runs Eric Fox, 1993 Leadoff Home Runs non- Game Ending Home Runs non- Total Bases 9 (Reggie Jackson, 1974 Extra Base Hits 3 (Reggie Jackson, 1974) |
| Doubles 2 (four times, last by Scott Spiezio, 1997 Triples 1 (five times, last by Scott Brosius, 1997 Home Runs 2 (Jason Giambi, 2000 Grand Slams Terry Steinbach, 199 Pinch Hit Home Runs non- Leadoff Home Runs non- Total Bases 9 (Reggie Jackson, 1974 Extra Base Hits 3 (Reggie Jackson, 1974 RBI 5 (Erubiel Durazo, 2003) |
| Doubles 2 (four times, last by Scott Spiezio, 1997 Triples 1 (five times, last by Scott Brosius, 1997 Home Runs 2 (Jason Giambi, 2000 Grand Slams Terry Steinbach, 199 Pinch Hit Home Runs none Leadoff Home Runs none Total Bases 9 (Reggie Jackson, 1974 Extra Base Hits 3 (Reggie Jackson, 1974 RBI 5 (Erubiel Durazo, 2003) Walks 3 (Sal Bando, 1975 and Daric Barton, 2008) |
| Doubles 2 (four times, last by Scott Spiezio, 1997 Triples 1 (five times, last by Scott Brosius, 1997 Home Runs 2 (Jason Giambi, 2000 Grand Slams Terry Steinbach, 199 Pinch Hit Home Runs non- Leadoff Home Runs non- Total Bases 9 (Reggie Jackson, 1974 Extra Base Hits 3 (Reggie Jackson, 1974 RBI 5 (Erubiel Durazo, 2003 Walks 3 (Sal Bando, 1975 and Daric Barton, 2008 Strikeouts 4 (Jack Cust, 2008 |
| Doubles 2 (four times, last by Scott Spiezio, 1997 Triples 1 (five times, last by Scott Brosius, 1997 Home Runs 2 (Jason Giambi, 2000 Grand Slams Terry Steinbach, 199 Pinch Hit Home Runs non- Leadoff Home Runs non- Game Ending Home Runs non- Total Bases 9 (Reggie Jackson, 1974 Extra Base Hits 3 (Reggie Jackson, 1974 RBI 5 (Erubiel Durazo, 2003) Walks 3 (Sal Bando, 1975 and Daric Barton, 2008) Strikeouts 4 (Jack Cust, 2008) Hit By Pitch 1 (eight times, last by Jason Giambi, 2009) Sacrifice Hits 1 (11 times, last by Mark Ellis, 2007) |
| Doubles 2 (four times, last by Scott Spiezio, 1997 Triples 1 (five times, last by Scott Brosius, 1997 Home Runs 2 (Jason Giambi, 2000 Grand Slams Terry Steinbach, 199 Pinch Hit Home Runs non- Leadoff Home Runs non- Game Ending Home Runs non- Total Bases 9 (Reggie Jackson, 1974 Extra Base Hits 3 (Reggie Jackson, 1974 RBI 5 (Erubiel Durazo, 2003) Walks 3 (Sal Bando, 1975 and Daric Barton, 2008 Strikeouts 4 (Jack Cust, 2008 Hit By Pitch 1 (eight times, last by Jason Giambi, 2009 Sacrifice Hits 2 (Ruben Sierra, 1994 |
| Doubles 2 (four times, last by Scott Spiezio, 1997 Triples 1 (five times, last by Scott Brosius, 1997 Home Runs 2 (Jason Giambi, 2000 Grand Slams Terry Steinbach, 199 Pinch Hit Home Runs Eric Fox, 1993 Pinch Hit Home Runs non- Game Ending Home Runs non- Total Bases 9 (Reggie Jackson, 1974 Extra Base Hits 3 (Reggie Jackson, 1974 RBI 5 (Erubiel Durazo, 2003) Walks 3 (Sal Bando, 1975 and Daric Barton, 2008) Strikeouts 4 (Jack Cust, 2008) Hit By Pitch 1 (eight times, last by Jason Giambi, 2007) Sacrifice Hits 2 (Ruben Sierra, 1994) GIDP 2 (Scott Hatteberg, 2002) |
| Doubles 2 (four times, last by Scott Spiezio, 1997 Triples 1 (five times, last by Scott Brosius, 1997 Home Runs 2 (Jason Giambi, 2000 Grand Slams Terry Steinbach, 199 Pinch Hit Home Runs Eric Fox, 1993 Pinch Hit Home Runs non- Game Ending Home Runs non- Total Bases 9 (Reggie Jackson, 1974 Extra Base Hits 3 (Reggie Jackson, 1974 RBI 5 (Erubiel Durazo, 2003) Walks 3 (Sal Bando, 1975 and Daric Barton, 2008 Strikeouts 4 (Jack Cust, 2008) Hit By Pitch 1 (eight times, last by Jason Giambi, 2009 Sacrifice Hits 2 (Ruben Sierra, 1994) GIDP 2 (Scott Hatteberg, 2002) Stolen Bases 2 (three times, last by Rickey Henderson, 1995) |
| Doubles 2 (four times, last by Scott Spiezio, 1997 Triples 1 (five times, last by Scott Brosius, 1997 Home Runs 2 (Jason Giambi, 2000 Grand Slams Terry Steinbach, 199 Pinch Hit Home Runs Eric Fox, 1993 Pinch Hit Home Runs non- Game Ending Home Runs non- Total Bases 9 (Reggie Jackson, 1974 Extra Base Hits 3 (Reggie Jackson, 1974 RBI 5 (Erubiel Durazo, 2003) Walks 3 (Sal Bando, 1975 and Daric Barton, 2008) Strikeouts 4 (Jack Cust, 2008) Hit By Pitch 1 (eight times, last by Jason Giambi, 2007) Sacrifice Hits 2 (Ruben Sierra, 1994) GIDP 2 (Scott Hatteberg, 2002) |
| Doubles 2 (four times, last by Scott Spiezio, 1997 Triples 1 (five times, last by Scott Brosius, 1997 Home Runs 2 (Jason Giambi, 2000 Grand Slams Terry Steinbach, 199 Pinch Hit Home Runs non- Leadoff Home Runs non- Game Ending Home Runs non- Total Bases 9 (Reggie Jackson, 1974 RBI 5 (Erubiel Durazo, 2003) Walks 3 (Sal Bando, 1975 and Daric Barton, 2008) Strikeouts 4 (Jack Cust, 2008) Hit By Pitch 1 (eight times, last by Jason Giambi, 2009) Sacrifice Hits 2 (Ruben Sierra, 1994) GIDP 2 (Scott Hatteberg, 2002) Stolen Bases 2 (three times, last by Rickey Henderson, 1995) Caught Stealing 1 (11 times, last by Mark Ellis, 2009) Individual, Pitching 1 (11 times, last by Mark Ellis, 2009) |
| Doubles 2 (four times, last by Scott Spiezio, 1997 Triples 1 (five times, last by Scott Brosius, 1997 Home Runs 2 (Jason Giambi, 2000 Grand Slams Terry Steinbach, 199 Pinch Hit Home Runs non- Leadoff Home Runs non- Game Ending Home Runs non- Total Bases 9 (Reggie Jackson, 1974 RBI 5 (Erubiel Durazo, 2003) Walks 3 (Sal Bando, 1975 and Daric Barton, 2008) Strikeouts 4 (Jack Cust, 2008) Hit By Pitch 1 (eight times, last by Jason Giambi, 2009) Sacrifice Hits 2 (Ruben Sierra, 1994) GIDP 2 (Scott Hatteberg, 2002) Stolen Bases 2 (three times, last by Rickey Henderson, 1995) Caught Stealing 1 (11 times, last by Mark Ellis, 2009) Individual, Pitching 1 (11 times, last by Mark Ellis, 2009) Complete Games Mike Norris (1981) |
| Doubles 2 (four times, last by Scott Spiezio, 1997 Triples 1 (five times, last by Scott Brosius, 1997 Home Runs 2 (Jason Giambi, 2000 Grand Slams Terry Steinbach, 199 Pinch Hit Home Runs non- Leadoff Home Runs non- Game Ending Home Runs non- Total Bases 9 (Reggie Jackson, 1974 RBI 5 (Erubiel Durazo, 2003) Walks 3 (Sal Bando, 1975 and Daric Barton, 2008) Strikeouts 4 (Jack Cust, 2008) Hit By Pitch 1 (eight times, last by Jason Giambi, 2009) Sacrifice Hits 2 (Ruben Sierra, 1994) GIDP 2 (Scott Hatteberg, 2002) Stolen Bases 2 (three times, last by Rickey Henderson, 1995) Caught Stealing 1 (11 times, last by Mark Ellis, 2009) Individual, Pitching 1 (11 times, last by Mark Ellis, 2009) Individual, Pitching Mike Norris (1981) Complete Games Mike Norris (1977) |
| Doubles 2 (four times, last by Scott Spiezio, 1997 Triples 1 (five times, last by Scott Brosius, 1997 Home Runs 2 (Jason Giambi, 2000 Grand Slams Terry Steinbach, 199 Pinch Hit Home Runs Eric Fox, 1993 Pinch Hit Home Runs non- Game Ending Home Runs non- Total Bases 9 (Reggie Jackson, 1974 Extra Base Hits 3 (Reggie Jackson, 1974 RBI 5 (Erubiel Durazo, 2003 Walks 3 (Sal Bando, 1975 and Daric Barton, 2008 Strikeouts 4 (Jack Cust, 2008 Hit By Pitch 1 (eight times, last by Jason Giambi, 2009 Sacrifice Flies 2 (Ruben Sierra, 1994 GIDP 2 (Scott Hatteberg, 2002 Stolen Bases 2 (three times, last by Rickey Henderson, 1995 Caught Stealing 1 (11 times, last by Mark Ellis, 2009 Individual, Pitching 1 (11 times, last by Mark Ellis, 2009 Complete Games Mike Norris (1981 Mike Torrez (1977 John Odom (1966) |
| Doubles 2 (four times, last by Scott Spiezio, 1997 Triples 1 (five times, last by Scott Brosius, 1997 Home Runs 2 (Jason Giambi, 2000 Grand Slams Terry Steinbach, 199 Pinch Hit Home Runs non- Leadoff Home Runs non- Game Ending Home Runs non- Total Bases 9 (Reggie Jackson, 1974 Extra Base Hits 3 (Reggie Jackson, 1974 RBI 5 (Erubiel Durazo, 2003 Walks 3 (Sal Bando, 1975 and Daric Barton, 2008 Strikeouts 4 (Jack Cust, 2008 Hit By Pitch 1 (eight times, last by Jason Giambi, 2009 Sacrifice Hits 1 (11 times, last by Mark Ellis, 2007 Sacrifice Flies 2 (Ruben Sierra, 1994 GIDP 2 (Scott Hatteberg, 2002 Stolen Bases 2 (three times, last by Rickey Henderson, 1995 Caught Stealing 1 (11 times, last by Mark Ellis, 2009 Individual, Pitching Mike Norris (1981 Complete Games 9.0 (three times, last by Mike Norris, 1981 |
| Doubles 2 (four times, last by Scott Spiezio, 1997 Triples 1 (five times, last by Scott Brosius, 1997 Home Runs 2 (Jason Giambi, 2000 Grand Slams Terry Steinbach, 199 Pinch Hit Home Runs non- Leadoff Home Runs non- Game Ending Home Runs non- Total Bases 9 (Reggie Jackson, 1974 Extra Base Hits 3 (Reggie Jackson, 1974 RBI 5 (Erubiel Durazo, 2003) Walks 3 (Sal Bando, 1975 and Daric Barton, 2008 Strikeouts 4 (Jack Cust, 2008) Hit By Pitch 1 (eight times, last by Jason Giambi, 2009) Sacrifice Hits 2 (Ruben Sierra, 1994) GIDP 2 (Scott Hatteberg, 2002) Stolen Bases 2 (three times, last by Rickey Henderson, 1995) Caught Stealing 1 (11 times, last by Mark Ellis, 2009) Individual, Pitching 1 (11 times, last by Mark Ellis, 2009) Individual, Pitching Mike Norris (1981) Complete Games Mike Norris (1981) Mits 9.0 (three times, last by Mike Norris, 1985) Hits 12 (Chris Codiroli, 1985) |
| Doubles 2 (four times, last by Scott Spiezio, 1997 Triples 1 (five times, last by Scott Brosius, 1997 Home Runs 2 (Jason Giambi, 2000 Grand Slams Terry Steinbach, 199 Pinch Hit Home Runs non- Leadoff Home Runs non- Game Ending Home Runs non- Total Bases 9 (Reggie Jackson, 1974 Extra Base Hits 3 (Reggie Jackson, 1974 RBI 5 (Erubiel Durazo, 2003) Walks 3 (Sal Bando, 1975 and Daric Barton, 2008 Strikeouts 4 (Jack Cust, 2008 Hit By Pitch 1 (eight times, last by Mark Ellis, 2007 Sacrifice Hits 2 (Ruben Sierra, 1994 GIDP 2 (Scott Hatteberg, 2002 Stolen Bases 2 (three times, last by Mark Ellis, 2009 Individual, Pitching 1 (11 times, last by Mark Ellis, 2009 Complete Games 1 (11 times, last by Mark Ellis, 2009 Innings 9.0 (three times, last by Mike Norris (1981 Mike Torrez (1977 John Odom (1969) Innings 9.0 (three times, last by Mike Norris, 1981 Hits 12 (Chris Codiroli, 1885 Runs 9 (Dave Stewart, 1995 |
| Doubles 2 (four times, last by Scott Spiezio, 1997 Triples 1 (five times, last by Scott Brosius, 1997 Home Runs 2 (Jason Giambi, 2000 Grand Slams Terry Steinbach, 199 Pinch Hit Home Runs non- Leadoff Home Runs non- Game Ending Home Runs non- Game Ending Home Runs non- Total Bases 9 (Reggie Jackson, 1974 Extra Base Hits 3 (Reggie Jackson, 1974 RBI 5 (Erubiel Durazo, 2003 Walks 3 (Sal Bando, 1975 and Daric Barton, 2008 Strikeouts 4 (Jack Cust, 2008 Hit By Pitch 1 (eight times, last by Jason Giambi, 2009 Sacrifice Hits 1 (11 times, last by Mark Ellis, 2007 Sacrifice Flies 2 (Ruben Sierra, 1994 GIDP 2 (Scott Hatteberg, 2002 Stolen Bases 2 (three times, last by Mark Ellis, 2009 Individual, Pitching 1 (11 times, last by Mark Ellis, 2009 Complete Games Mike Norris (1981 Mike Torrez (1977 John Odom (1969 Innings 9.0 (three times, last by Mike Norris, 1981 Hits 12 (Chris Codiroli, 1985 <t< td=""></t<> |
| Doubles 2 (four times, last by Scott Spiezio, 1997 Triples 1 (five times, last by Scott Brosius, 1997 Home Runs 2 (Jason Giambi, 2000 Grand Slams Terry Steinbach, 199 Pinch Hit Home Runs non- Leadoff Home Runs non- Game Ending Home Runs non- Game Ending Home Runs 9 (Reggie Jackson, 1974 Extra Base 9 (Reggie Jackson, 1974 RBI 5 (Erubiel Durazo, 2003) Walks 3 (Sal Bando, 1975 and Daric Barton, 2008 Strikeouts 4 (Jack Cust, 2008) Hit By Pitch 1 (eight times, last by Jason Giambi, 2009 Sacrifice Hits 1 (11 times, last by Mark Ellis, 2007 Sacrifice Flies 2 (Ruben Sierra, 1994 GIDP 2 (Scott Hatteberg, 2002 Stolen Bases 2 (three times, last by Mark Ellis, 2009 Individual, Pitching 1 (11 times, last by Mark Ellis, 2009 Complete Games Mike Norris (1981 Mits 12 (Chris Codiroli, 1985 Runs 9 (Dave Stewart, 1995 Runs 9 (Dave Stewart, 1995 Kuns 9 (Dave Stewart, 1995 Runs 6 (|
| Doubles 2 (four times, last by Scott Spiezio, 1997 Triples 1 (five times, last by Scott Brosius, 1997 Home Runs 2 (Jason Giambi, 2000 Grand Slams Terry Steinbach, 199 Pinch Hit Home Runs non- Leadoff Home Runs non- Game Ending Home Runs non- Game Ending Home Runs non- Total Bases 9 (Reggie Jackson, 1974 Rks 3 (Sal Bando, 1975 and Daric Barton, 2008 Strikeouts 4 (Jack Cust, 2008 Hit By Pitch 1 (eight times, last by Jason Giambi, 2009 Sacrifice Hits 1 (11 times, last by Mark Ellis, 2007 Stolen Bases 2 (three times, last by Mark Ellis, 2009 Individual, Pitching Mike Torrez (1977 Complete Games Mike Norris (1981 Mike Suris (1982 Mike Torrez (1977 John Odom (1969 Innings Innings 9.0 (three times, last by Mike Norris, 1981 |
| Doubles 2 (four times, last by Scott Spiezio, 1997 Triples 1 (five times, last by Scott Brosius, 1997 Home Runs 2 (Jason Giambi, 2000 Grand Slams Terry Steinbach, 199 Pinch Hit Home Runs non- Leadoff Home Runs non- Total Bases 9 (Reggie Jackson, 1974 Extra Base Hits 3 (Reggie Jackson, 1974 RBI 5 (Erubiel Durazo, 2003 Walks 3 (Sal Bando, 1975 and Daric Barton, 2008 Strikeouts 4 (Jack Cust, 2008 Hit By Pitch 1 (eight times, last by Mark Ellis, 2007 Sacrifice Hits 2 (Ruben Sierra, 1994 GIDP 2 (Scott Hatteberg, 2002 Stolen Bases 2 (three times, last by Mark Ellis, 2007 Sacrifice Flies 1 (11 times, last by Mark Ellis, 2009 Individual, Pitching 1 (11 times, last by Mark Ellis, 2009 Complete Games 1 (11 times, last by Mark Ellis, 2007 John Odom (1969 1 Innings 9.0 (three times, last by Mike Norris, 1981 Hits 12 (Chris Codiroli, 1985 Runs 9 (Dave Stewart, 1995 Gunde Games 7 (Dave Stewart, 1995 and Barry Zito, 2006 |
| Doubles 2 (four times, last by Scott Spiezio, 1997 Triples 1 (five times, last by Scott Brosius, 1997 Home Runs 2 (Jason Giambi, 2000 Grand Slams Terry Steinbach, 1994 Pinch Hit Home Runs non- Leadoff Home Runs non- Game Ending Home Runs non- Total Bases 9 (Reggie Jackson, 1974 RBI 5 (Erubiel Durazo, 2003 Walks 3 (Sal Bando, 1975 and Daric Barton, 2008 Strikeouts 4 (Jack Cust, 2008 Hit By Pitch 1 (eight times, last by Jason Giambi, 2009 Sacrifice Hits 2 (Ruben Sierra, 1994 GIDP 2 (Scott Hatteberg, 2002 Stolen Bases 2 (three times, last by Mark Ellis, 2007 Gaupht Stealing 1 (11 times, last by Mark Ellis, 2009 Individual, Pitching 1 (11 times, last by Mark Ellis, 2009 Complete Games Mike Norris (1981 Hits 12 (Chris Codiroli, 1985 Runs 9 (Dave Stewart, 1995 Runs 9 (Dave Stewart, 1995 Hits 10 (Curt Young, 1987 Home Runs 10 (Curt Young, 1987 Home Runs 3 (Carlos Reye |
| Doubles 2 (four times, last by Scott Spiezio, 1997 Triples 1 (five times, last by Scott Brosius, 1997 Home Runs 2 (Jason Giambi, 2000 Grand Slams 2 (Jason Giambi, 2000 Grand Slams 2 (Jason Giambi, 2000 Grand Slams Terry Steinbach, 199 Pinch Hit Home Runs non- Game Ending Home Runs non- Total Bases 9 (Reggie Jackson, 1974 Extra Base Hits 3 (Reggie Jackson, 1974 RBI 5 (Erubiel Durazo, 2003 Walks 3 (Sal Bando, 1975 and Daric Barton, 2008 Strikeouts 4 (Jack Cust, 2008 Hit By Pitch 1 (eight times, last by Jason Giambi, 2009 Sacrifice Flies 2 (Ruben Sierra, 1994 GIDP 2 (Scott Hatteberg, 2002 Stolen Bases 2 (three times, last by Mark Ellis, 2007 Sacrifice Flies 1 (11 times, last by Mark Ellis, 2009 Individual, Pitching 1 (11 times, last by Mark Ellis, 2009 Complete Games Mike Norris (1981 Mike Torrez (1977 John Odom (1969 Innings 9.0 (three times, last by Mike Norris, 1981 Hits 12 (Chris Codiroli, 1985 |
| Doubles 2 (four times, last by Scott Spiezio, 1997 Triples 1 (five times, last by Scott Brosius, 1997 Home Runs 2 (Jason Giambi, 2000 Grand Slams Terry Steinbach, 1999 Pinch Hit Home Runs non- Game Ending Home Runs non- Game Ending Home Runs non- Total Bases 9 (Reggie Jackson, 1974 Extra Base Hits 3 (Reggie Jackson, 1974 RBI 5 (Erubiel Durazo, 2003 Walks 3 (Sal Bando, 1975 and Daric Barton, 2008 Strikeouts 4 (Jack Cust, 2008 Hit By Pitch 1 (eight times, last by Jason Giambi, 2009 Sacrifice Hits 1 (11 times, last by Mark Ellis, 2007 Sacrifice Files 2 (Ruben Sierra, 1994 GIDP 2 (Scott Hatteberg, 2002 Stolen Bases 2 (three times, last by Mark Ellis, 2009 Individual, Pitching 1 (11 times, last by Mark Ellis, 2009 Complete Games Mike Norris (1981 Miks 9.0 (three times, last by Mike Norris, 1981 Hits 12 (Chris Codiroli, 1985 Runs 9 (Dave Stewart, 1995 Earned Runs 6 (twice, last by Tim Hudson, 2001 |
| Doubles 2 (four times, last by Scott Spiezio, 1997 Triples 1 (five times, last by Scott Brosius, 1997 Home Runs 2 (Jason Giambi, 2000 Grand Slams 2 (Jason Giambi, 2000 Grand Slams 2 (Jason Giambi, 2000 Grand Slams Terry Steinbach, 199 Pinch Hit Home Runs non- Game Ending Home Runs non- Total Bases 9 (Reggie Jackson, 1974 Extra Base Hits 3 (Reggie Jackson, 1974 RBI 5 (Erubiel Durazo, 2003 Walks 3 (Sal Bando, 1975 and Daric Barton, 2008 Strikeouts 4 (Jack Cust, 2008 Hit By Pitch 1 (eight times, last by Mark Ellis, 2007 Sacrifice Flies 2 (Ruben Sierra, 1994 GIDP 2 (Scott Hatteberg, 2002 Stolen Bases 2 (three times, last by Mark Ellis, 2009 Individual, Pitching Mike Norris (1981 Complete Games 9 (Dave Stewart, 1995 Innings 9.0 (three times, last by Mirk Norris, 1981 Hits 12 (Chris Codiroli, 1985 Runs 9 (Dave Stewart, 1995 Earned Runs 7 (Dave Stewart, 1995 and Barry Zito, 2006 Wal |

| Year Date Opponent W-L Score Winner Loser Atte | |
|--|------------|
| | |
| 1968 April 10 at Baltimore L 1-3 Phoebus Hunter 22, | 050 |
| | 610 |
| | 127 |
| 1971 April 5 at Washington L 0-8 Bosman Blue 45, | |
| 1972 April 15 Minnesota W 4-3 (11) Locker LaRoche 9, | 912 |
| | 972 |
| 1974 April 4 at Texas W 7-2 Hunter Bibby 21, | 907 |
| 1975 April 8 Chicago W 3-2 Blue Wood 17, | 474 |
| 1976 April 9 at California W 5-2 Torrez Tanana 30, | 094 |
| | 562 |
| | 194 |
| | 387 |
| | 415 |
| | 658 |
| | 348 |
| 1983 April 4 Cleveland L 5-8 Sutcliffe Langford 34, | |
| | 398 |
| | 161 |
| | 726 |
| | 548 |
| | 333 |
| | 163 |
| | 207 |
| | 373 |
| | 078 |
| | 370 |
| | 012 |
| | 426 |
| | 292 |
| 0 1 | 332 |
| | 915 |
| | 380 |
| 2000April 3DetroitL4-7NomoAppier53,2001April 2at SeattleL4-5RhodesMecir45, | 498 |
| | 908 |
| · · · · · · · · · · · · · · · · · · · | 908 723 |
| | 122 |
| 2004 April 5 Texas VV 54 Diadicid Veison 43, 2005 April 4 at Baltimore L 0-4 Lopez Zito 48, | |
| | 077 |
| | 003 |
| | 628 |
| | 220 |
| *Las Vegas, NV | -20 |
| ^Tokyo, Japan | |

| ΟΔΚΙ | AND A's OPENING | | | | | | | | | |
|---|---|---|--|--|--|--|--|--|--|--|
| Most Starts | | | | | | | | | | |
| | lenderson | | | | | | | | | |
| 10 Eric Cha 9 Sal Band | | | | | | | | | | |
| | Reggie Jackson Carney Lansford | | | | | | | | | |
| 9 Mark Mc | Mark McGwire | | | | | | | | | |
| | Terry Steinbach Bert Campaneris | | | | | | | | | |
| 8 Dwayne | Dwayne Murphy | | | | | | | | | |
| 7 Jose Canseco7 Jason Giambi | | | | | | | | | | |
| Most Starts b | v Position | | | | | | | | | |
| Pitcher | Stewart 6, Langfo | rd 5, Hunter 3, | | | | | | | | |
| Catcher | Hudson 3 Steinbach 9, Heat | th 4, Hernandez 4 | | | | | | | | |
| First Base Second Base | McGwire 9, Giam | bi 4, six with 2 Phillips 4, Gallego 3 | | | | | | | | |
| Third Base | Chavez 10, Band | o 9, Lansford 9 | | | | | | | | |
| Shortstop | Campaneris 8, Bo Tejada 5 | ordick 5, Crosby 5, | | | | | | | | |
| Left Field Center Field | Henderson 12, Ru Murphy 8, North 5 | | | | | | | | | |
| Right Field | Jackson 8, Armas | | | | | | | | | |
| DH | Davis 5 Berroa 3, Durazo | 3. five with 2 | | | | | | | | |
| Consecutive | | -, | | | | | | | | |
| Pitcher | 5 Dave Stewart (1 | | | | | | | | | |
| Catcher First Base | 9 Terry Steinbach 8 Mark McGwire (| | | | | | | | | |
| Second Base | 6 Dick Green (196 | 69-74) | | | | | | | | |
| Third Base | 9 Sal Bando (196 9 Eric Chavez (19 | 8-76) 999-2007) | | | | | | | | |
| Shortstop | 5 Bert Campaneri 5 Mike Bordick (1 | s (1968-72) | | | | | | | | |
| | 5 Miguel Tejada (| 1999-03) | | | | | | | | |
| Left Field | 5 Bobby Crosby (6 Rickey Henders | | | | | | | | | |
| Center Field | 8 Dywane Murphy | (1980-87) | | | | | | | | |
| Right Field DH | 8 Reggie Jackson 3 Geronimo Berro | i (1968-75) ba (1995-97) | | | | | | | | |
| | 3 Erubiel Durazo | (2003-05) | | | | | | | | |
| Youngest Op | ening Day Starter | s | | | | | | | | |
| | nington, LF (1975) rson, LF (1980) | 20 years, 220 days 21 years, 106 days | | | | | | | | |
| Eric Chavez, | 3B (1999) | 21 years, 119 days | | | | | | | | |
| Vida Blue, P (| nington, RF (1976) 1971) | 21 years, 221 days 21 years, 251 days | | | | | | | | |
| Jose Canseco Reggie Jacks | o, LF (1986) | 21 years, 280 days 21 years, 327 days | | | | | | | | |
| Ben Grieve, R | | 21 years, 332 days | | | | | | | | |
| Youngest Pla | yers on Opening | Day Roster | | | | | | | | |
| Mike Norris (1 | | 20 years, 20 days 20 years, 220 days | | | | | | | | |
| Mike Davis (1 | 980) | 20 years, 304 days | | | | | | | | |
| Jose Rijo (198 Mike Norris (1 | | 20 years, 330 days 21 years, 21 days | | | | | | | | |
| Trevor Cahill | (2009) | 21 years, 36 days | | | | | | | | |
| Brett Anders Rickey Hende | erson (1980) | 21 years, 64 days 21 years, 106 days | | | | | | | | |
| Eric Chavez (Alan Wirth (19 | | 21 years, 119 days 21 years, 120 days | | | | | | | | |
| | | | | | | | | | | |
| Reggie Jacks | i ng Day Starters on, DH (1987) | 40 years, 324 days | | | | | | | | |
| Tom Candiott Joe Morgan, 2 | | 40 years, 213 days 40 years, 196 days | | | | | | | | |
| Tony Phillips, | 2B (1999) | 39 years, 344 days | | | | | | | | |
| Randy Velard Rickey Hende | e, 2B (2002) rson, LF (1998) | 39 years, 128 days 39 years, 97 days | | | | | | | | |
| Don Baylor, D | H (1988) | 38 years, 281 days | | | | | | | | |
| Mike Piazza, Dave Stewart | | 38 years, 209 days 38 years, 66 days | | | | | | | | |
| Davey Lopes, | | 37 years, 336 days | | | | | | | | |
| | rs on Opening Day | | | | | | | | | |
| Doug Jones (Rich Gossage | (1993) (1993) | 41 years, 285 days 41 years, 274 days | | | | | | | | |
| Tom Candiott Reggie Jacks | (1999) | 41 years, 217 days 40 years, 324 days | | | | | | | | |
| Rick Honeycu | tt (1995) | 40 years, 301 days | | | | | | | | |
| Rich Gossage Tom Burgmei | | 40 years, 276 days 40 years, 245 days | | | | | | | | |
| Tom Candiott | (1998) | 40 years, 213 days | | | | | | | | |
| Dennis Eckers Joe Morgan (* | | 40 years, 205 days 40 years, 196 days | | | | | | | | |
| | | | | | | | | | | |
| | | | | | | | | | | |
| | | | | | | | | | | |
| | | | | | | | | | | |

TUESDAY'S STARTING PITCHER: Dallas Braden (8-9, 3.89 ERA in 2009)

| BRAD | EN | BY | THE | NUN | IBER | S |
|----------|----|----|------|-----|-------|-----|
| | W | L | ERA | G | IP | ER |
| 2010 | 0 | 0 | | 0 | 0.0 | 0 |
| 2009 | 8 | 9 | 3.89 | 22 | 136.2 | 59 |
| Career | 14 | 21 | 4.68 | 61 | 280.2 | 146 |
| Home | 0 | 0 | | 0 | 0.0 | 0 |
| Road | 0 | 0 | | 0 | 0.0 | 0 |
| Day | 0 | 0 | | 0 | 0.0 | 0 |
| Night | 0 | 0 | | 0 | 0.0 | 0 |
| Pre-ASB | 0 | 0 | | 0 | 0.0 | 0 |
| Post-ASB | 0 | 0 | | 0 | 0.0 | 0 |
| | | A | VG. | A | В | Н |
| vs. LHH | | | | | 0 | 0 |
| vs. RHH | | | | | 0 | 0 |



| BR | ADEN | vs. | SEA | TTL | E | | | | | | |
|-----------|-----------------------------|------|-----|-------|------|----|--|--|--|--|--|
| | W L | ER | A | G | IP | ER | | | | | |
| 2009 | 1 0 | 3.8 | 6 | 1 | 7.0 | 3 | | | | | |
| 2008 | 0 0 | 9.0 | 0 | 1 | 2.0 | 2 | | | | | |
| Career | 1 1 | 6.7 | 5 | 4 | 17.1 | 13 | | | | | |
| Brad | Braden's Starts vs. Seattle | | | | | | | | | | |
| DATE H/A | A DEC | IP | н | R EF | r BB | SO | | | | | |
| 7/27/07 A | L | 4.0 | 7 | 7 4 | 42 | 3 | | | | | |
| 9/11/07 A | - | 4.1 | 8 | 4 4 | 4 0 | 1 | | | | | |
| 5/26/09 H | W | 7.0 | 9 | 3 | 31 | 1 | | | | | |
| Seattle | Career | Batt | ing | vs. B | rade | en | | | | | |
| | AVG. | AB | н | HR | BB | SO | | | | | |
| Figgins | .538 | 13 | 7 | 0 | 2 | 2 | | | | | |
| Griffey | .000 | 2 | 0 | 0 | 0 | 0 | | | | | |
| Gutierrez | .400 | 5 | 2 | 0 | 1 | 1 | | | | | |
| Johnson | .333 | 3 | 1 | 0 | 0 | 0 | | | | | |
| Kotchman | 1.000 | 2 | 2 | 0 | 0 | 0 | | | | | |
| Lopez | .143 | 7 | 1 | 0 | 0 | 0 | | | | | |
| Quiroz | .000 | 1 | 0 | 0 | 1 | 1 | | | | | |
| Suzuki | .300 | 10 | 3 | 0 | 1 | 0 | | | | | |
| Sweeney | .750 | 4 | 3 | 0 | 0 | 0 | | | | | |

| BRADE | 'S CAREER HIGHS |
|--|---|
| Low Hit CG: IP: Fewest IP, GS: | None 7.1, 4/19/09 at TOR 1.2, 8/12/07 at DET |
| H: R: ER: BB: SO: 7 HR: | 10 (twice), last: 7/26/09 at NYY 8, 8/12/07 at DET 8, 8/12/07 at DET 6, 7/26/09 at NYY (five times), last: 6/5/09 vs. BAL 3, 4/29/07 vs. TB (5 times), last: 7/1/09 to 7/11/09 8, 4/29/07 to 9/23/07 |
| Complete Gam Shutouts: | nes: None None |

FOR STARTERS: Is scheduled to make his first start of the season...the A's were 9-13 (.409) in his starting assignments last year and are 20-26 (.435) in his 46 career starts...tossed six or more innings in 16 of his 22 starts in 2009, allowed two runs or fewer 12 times and walked two batters or fewer 17 times.

THIS SPRING: Was 0-1 with a 5.95 ERA (21.1 ip, 30 h, 15 r, 14 er, 4 bb, 12 so, 5 hr) in five games, all starts...allowed a .333 opponents batting average (30 for 90)...posted a 3.94 ERA over his first four starts but then allowed seven runs on 12 hits in 5.1 innings in his final start last Wednesday...also faced A's minor leaguers March 16, a scheduled off day.

| BRADEN'S | S 201 | 0 SP | RING | TR/ | AINI | NG | ST/ | ART | S | |
|-----------------------|--------|------|------|------|------|----|-----|-----|----|----|
| Date Opponent | Score | Dec | ERA | IP | Н | R | ER | BB | SO | HR |
| March 6 LAA | 4-2 | - | 4.50 | 2.0 | 2 | 1 | 1 | 1 | 1 | 0 |
| March 11 at MIL | 7-3 | - | 5.40 | 3.0 | 3 | 2 | 2 | 0 | 3 | 1 |
| March 21 CIN | 3-4 | - | 4.50 | 5.0 | 8 | 3 | 2 | 0 | 6 | 1 |
| March 26 at CHI (NL) | 5-2 | - | 3.94 | 6.0 | 5 | 2 | 2 | 2 | 0 | 1 |
| March 31 CIN | 3-8 | L | 5.91 | 5.1 | 12 | 7 | 7 | 1 | 2 | 2 |
| Totals (5 games, 5 st | arts) | 0-1 | 5.95 | 21.1 | 30 | 15 | 14 | 4 | 12 | 5 |
| 10tai3 (5 games, 5 3t | ui (3) | 0-1 | 5.75 | 21.1 | 50 | 15 | 17 | т | 12 | |

BRADEN vs. SEATTLE: Is 1-1 with a 6.75 ERA (17.1 ip, 27 h, 16 r, 13 er, 5 bb, 5 so, 2 hr) in four career appearances, three starts...picked up the win in his only start last year, a 4-3 A's win in Oakland May 26...allowed two runs in the first inning on a RBI double by Sweeney and a RBI single by Branyan...shutout the Mariners on three hits over the next five innings before allowing a RBI single to Suzuki in the seventh...that gave the Mariners a 3-0 lead, but the A's scored four times in the bottom of the seventh for the win...the relief appearance came in his only outing in 2008 on April 26 at Seattle (2.0 ip, 3 h, 2 r, 2 er, 2 bb)...tossed the final two innings of the A's 5-3 loss...his other two appearances were starts in 2007, both at Seattle...took the loss in the A's 7-1 decision on July 27...the A's scored a run in the first and he retired eight of the first nine hitters before allowing a three-run double to Beltre in the third...allowed four more runs in the fourth on a Suzuki RBI single, a Vidro RBI single and a Guillen two-run homer...then had a no decision in a 7-4 win on September 11...had a 4-1 lead when he allowed three runs in the fifth inning on RBI singles by Ibanez and Johjima...was relieved by Lugo who allowed an inherited runner to score to tie the game.

2009 RECAP: Was the A's Opening Day starter and went 8-9 with a 3.89 ERA in 22 starts before a rash led to nerve damage in his left foot, ending his season in August...his wins, ERA, opponents batting average (.268), starts, innings pitched (136.2) and strikeouts (81) were the best of his three seasons in the majors...allowed just nine home runs in 136.2 innings, an average of 0.59 per nine innings...that was the fourth lowest mark in the American League among pitchers with 100 or more innings pitched...was 7-7 with a 3.12 ERA and .255 opponents batting average in 18 starts before the All-Star Break and had the seventh lowest ERA in the AL...then went 1-2 with a 7.40 ERA and .324 opponents batting average in four starts after the break before he was placed on the 15-day disabled list Aug. 8 retroactive to Aug. 1 with a rash on his left foot...the rash led to nerve damage and he was transferred to the 60-day DL Sept. 11...had a roller coaster season with his ERA as he posted a 2.10 ERA in April, 4.86 in May, 2.51 in June and 5.54 in July.

OPPONENTS BATTING: His opponents batting average included a .203 (27 for 133) mark against lefthanded hitters and .290 (117 for 404) against right-handers...now has a .236 (61 for 258) career mark against lefties and .295 (251 for 850) against righties...his opponents average increased to .306 with runners in scoring position and he has allowed a .315 (85 for 270) average with RISP in his career...allowed a .227 average to batters leading off an inning...opponents batted .240 with three home runs in 325 at bats over his first 60 pitches in a game and .311 with six home runs in 212 at bats after that...allowed a .323 batting average to the first three hitters in the order and .236 to the four through nine hitters.

RUN SUPPORT: Received run support of one run or less in 10 of his 22 starts...his season run support of 3.95 was fifth lowest among AL pitchers with 100 or more innings...was 1-8 in his 10 starts with run support of one run or less and 7-1 in his other 12 starts...is now 1-17 in 22 career starts with zero or one run of support and 12-4 in 24 starts with run support of two or more...has career run support of 3.64 (104 rs in 257.1 ip) as a starter...has received 19 runs of support in his 21 career losses (108.2 ip, 1.57 RSA).

STOLEN BASES: Did not allow a stolen base and his 136.2 innings pitched were the most in the majors among pitchers who did not allow a steal...has not allowed a stolen base since Aug. 20, 2008 against Minnesota (Punto)...opponents have been successful in just 3 of 8 (37.5%) career stolen base attempts and he has nine career pickoffs...was named as having the third best pickoff move in the AL in *Baseball America*'s best tools survey.

COMPLETE GAMES: Has made 46 starts in his career and has yet to toss a complete game...that is the third longest streak of consecutive starts without a complete game to start a career in Oakland history... it is the longest since Rich Harden had a 48-game streak from July 21, 2003-April 26, 2005...the record is 51 by Todd Van Poppel from Sept. 11, 1991-Sept. 12, 1995.

THIS AND THAT: Compiled a 3.18 ERA in nine starts during the day compared to 4.39 in 13 starts at night...went 6-4 in 12 starts in Oakland and 2-5 in 10 starts on the road...his career numbers entering the season were 1-7 at home and 5-5 on the road...went 0-2 in three interleague starts despite a 2.95 ERA and .211 opponents batting average...committed three errors, which led the A's pitching staff and tied for fifth in the AL.

MORE 2009: Made his first career Opening Day start April 6 at Los Angeles and was the losing pitcher in the A's 3-0 loss...he was the A's fourth different Opening Day Starter in the last four years (Blanton, Haren, Zito)...tossed a career-high 7.1 innings April 19 at Toronto and allowed just one run but took the loss in a 1-0 decision...was hit on the left hand and throat by a Vernon Wells line drive in the first inning May 10 against Toronto but remained in the game and tossed 6.0 innings in a 5-0 loss...the A's were shutout in three of his first seven starts...had an eight-start stretch from May 31 to July 11 where he allowed two earned runs or less in each start...that was the longest such streak by a left-handed pitcher in Oakland history, topping the mark of seven by Vida Blue (1970-71), Dave Hamilton (1974) and Barry Zito (2001)...however, was just 3-2 over that stretch despite a 2.45 ERA and .216 opponents batting average...left with the lead in two of his no decisions only to have the bullpen blow the save...struck out a career-high tying seven batters June 5 against Baltimore and did not issue a walk in 7.0 innings...allowed one run in 7.0 innings July 1 against Detroit for his sixth win of the season but missed his next scheduled start July 7 at Boston as he was placed on the bereavement list July 6...reinstated from the BL July 11 and allowed two runs in 6.0 innings for his seventh win...that gave him a career-high tying two-game winning streak for the fifth time in his career...issued a career high six walks and yielded a career-high tying 10 hits in 5.2 innings in a 7-5 loss at New York July 26... picked up the win in his final start July 31 against Toronto despite allowing five runs in 6.2 innings.

WEDNESDAY'S STARTING PITCHER: Justin Duchscherer (Did not pitch in 2009)

| DUCHSCHERER BY THE NUMBERS | | | | | | | | |
|-------------------------------|----|----|------|-----|-------|-----|--|--|
| | W | L | ERA | G | IP | ER | | |
| 2010 | 0 | 0 | | 0 | 0.0 | 0 | | |
| 2009 | 0 | 0 | | 0 | 0.0 | 0 | | |
| Career | 31 | 24 | 3.14 | 219 | 426.2 | 149 | | |
| | | | | | | | | |
| Home | 0 | 0 | | 0 | 0.0 | 0 | | |
| Road | 0 | 0 | | 0 | 0.0 | 0 | | |
| Day | 0 | 0 | | 0 | 0.0 | 0 | | |
| Night | 0 | 0 | | 0 | 0.0 | 0 | | |
| Pre-ASB | 0 | 0 | | 0 | 0.0 | 0 | | |
| Post-ASB | 0 | 0 | | 0 | 0.0 | 0 | | |
| | | | | | | | | |
| | | A | VG. | P | B | Н | | |
| vs. LHH | | | | | 0 | 0 | | |
| vs. RHH | | | | | 0 | 0 | | |

DUCHSCHERER SEATTLE L ERA G IP ER W 0 0 2009 0 0.0 0 2 1.29 2008 14.0 5 3.48 31 54.1 21 Career Duchscherer's Starts vs. Seattle DATE H/A DEC IP н R ER BB SO 3.2 4.0 9/25/01 H H 6 3 6 3 1 1 L 9/20/03 6 4/26/08 5.0 6 2 2 2 0 2 4 A 7/8/08 Н W 9.0 0 0 0 Seattle Career Batting vs. Duchscherer AVG. AB H HR BB SO Bradlev 0 0 .000 2 0

| Byrnes | .000 | 1 | 0 | 0 | 0 | 0 | |
|-------------|-------|----|---|---|---|----|--|
| Figgins | .150 | 20 | 3 | 0 | 1 | 8 | |
| Griffey | 1.000 | 1 | 1 | 0 | 0 | 0 | |
| Gutierrez | .000 | 6 | 0 | 0 | 0 | 2 | |
| Kotchman | .182 | 11 | 2 | 1 | 0 | 2 | |
| Langerhans | 1.000 | 2 | 2 | 0 | 0 | 0 | |
| Lopez | .182 | 11 | 2 | 0 | 0 | 0 | |
| Quiroz | .000 | 4 | 0 | 0 | 0 | 0 | |
| Suzuki | .290 | 31 | 9 | 0 | 0 | 12 | |
| Sweeney | .250 | 4 | 1 | 1 | 0 | 1 | |
| Wilson, Ja. | 1.000 | 2 | 2 | 0 | 0 | 0 | |

DUCHSCHERER'S CAREER HIGHS

| Low Hit CG: IP: | 2, 7/8/08 vs. SEA 9.0, 7/8/08 vs. SEA |
|----------------------------|--|
| Fewest IP, GS: | 2.2, 8/18/08 at MIN |
| H: | 9, 7/26/08 vs. TEX |
| R: | 8, 7/26/08 vs. TEX |
| ER: | 8, 7/26/08 vs. TEX |
| BB: | 5, 6/4/08 vs. DET |
| SO: | 8, 8/13/08 vs. TB |
| HR: 2 (nine time: | s), last: 8/13/08 vs. TB |
| Win Streak: 4 (3 times), | |
| Loss Streak: 3 (twice), la | |
| | 18.0, 7/3/08 to 7/13/08 |
| Complete Games: | 1, 7/8/08 vs. SEA |
| Shutouts: | 1, 7/8/08 vs. SEA |

FOR STARTERS: Is scheduled to make his first start of the season...it will be his first Major League appearance since August 18, 2008 as he missed the end of the 2008 season with a hip injury and the entire 2009 season following elbow surgery and clinical depression...the A's were 11-11 (.500) in his starting assignments in 2008 and are 13-12 (.520) in his career...his teams are 14-13 (.519) in his career starting assignments...tossed at least seven innings in 10 of his 22 starts in 2008, allowed two runs or fewer 17 times and walked two batters or fewer 19 times.

THIS SPRING: Was 2-0 with a 5.54 ERA (13.0 ip, 16 h, 11 r, 8 er, 3 bb, 8 so, 1 hr) in three game, all starts...allowed a ..308 (16 for 52) opponents batting average...did not allow a run in two of his three starts, but allowed 11 runs on nine hits in 3.0 innings in his other start.

| DUCH | ISCHER | ER'S | 2010 |) SPF | RING | TR/ | ١N | NG | ST/ | ART | S |
|-----------|-------------|-------|------|-------|------|-----|----|----|-----|-----|----|
| Date | Opponent | Score | Dec | ERA | IP | Н | R | ER | BB | SO | HR |
| March 22 | at SEA | 7-2 | W | 0.00 | 4.0 | 4 | 0 | 0 | 1 | 1 | 0 |
| March 27 | at KC | 12-14 | - | 10.29 | 3.0 | 9 | 11 | 8 | 0 | 1 | 1 |
| April 1 | at SF | 9-0 | W | 5.54 | 6.0 | 3 | 0 | 0 | 2 | 6 | 0 |
| Totals (3 | games, 3 st | arts) | 2-0 | 5.54 | 13.0 | 16 | 11 | 8 | 3 | 8 | 1 |

DUCHSCHERER vs. SEATTLE: Is 1-5 with a 3.48 ERA (54.1 ip, 50 h, 21 r, 21 er, 9 bb, 44 so, 2 hr) in 31 career appearances, four starts...the losses are his most against any team...is 0-3 with a 4.21 ERA (12 er in 25.2 ip) in 17 appearances, one start, at Safeco Field and 1-2 with a 4.12 ERA (9 er in 28.2 ip) in 14 appearances, three starts, in his home ballparks...is 1-3 with a 4.57 ERA (11 er in 21.2 ip) in his four starting assignments...last faced the Mariners in 2008 and went 1-1 with a 1.29 ERA (14.0 ip, 8 h, 2 r, 2 er, 6 so) in two starts...took the loss in the A's 5-3 loss at Seattle on April 26...allowed a RBI single to Suzuki in the third and a RBI single to Wilkerson in the fourth...left after five innings with the A's trailing 2-0...Bedard tossed 6.2 shutout innings for Seattle...then tossed his first career complete game and shutout, a two-hitter in the A's 2-0 win in Oakland on July 8...the only hits came on a two-out double by Sexson in the fifth and a Cairo leadoff single in the sixth...retired each of the final 12 batters that he faced.

LAST MAJOR LEAGUE START: He had a no decision in the A's 3-2 win at Minnesota on August 18, 2008...left after 2.2 innings with a strained hip...it was the shortest outing of his career as a starter...retired 8 of the 11 hitters he faced and had a 1-0 lead when he was relieved by Kirk Saarloos.

LAST MAJOR LEAGUE WIN: His last win came on July 8, 2008 against Seattle, a two-hit shutout in the A's 2-0 win...is 0-3 with a 4.43 ERA (20 er in 40.2 ip) in seven starts since then and the three-game losing streak matches his career high...also lost three straight from July 12-August 12, 2004.

2009 RECAP: Missed the entire 2009 season...arrived at Spring Training recovering from 2008 hip surgery, but did not pitch in a Major League spring game because of elbow problems...Dr. Lewis Yocum performed arthroscopic surgery on his right elbow March 31 and he was placed on the 15-day disabled list retroactive to March 27 to start the season...it was his fifth stint on the DL over the last four years...was transferred to the 60-day DL April 29 but his comeback from the elbow surgery was delayed by back issues...began a rehab assignment with Single-A Stockton July 26 at San Jose and retired all six batters he faced (2.0 ip, 2 so)...made his second rehab start at Triple-A Sacramento Aug. 9 against New Orleans and tossed 4.0 scoreless inpings (2 h 1 bh 3 so) his final start came Aug 13 in the

| | OAKLAND A's CAF ERA LEADERS nin. 400 innings pi | S |
|-----------------------|---|--|
| 2. 3. 4. | Dennis Eckersley Diego Segui Justin Duchscher Rollie Fingers Ken Holtzman | 2.74 2.78 er 2.82 2.91 2.92 |

4.0 scoreless innings (2 h, 1 bb, 3 so)...his final start came Aug. 13 in the Arizona Rookie League against San Francisco and he tossed 5.0 shutout innings (4 h, 3 so)...did not yield a run in 11.0 innings in three rehab starts and allowed a .162 (6 for 37) opponents batting average...issued just one walk and struck out eight...on Aug. 21, it was announced that he would not pitch the rest of the season after being diagnosed with clinical depression.

CAREER HIGHLIGHTS: After pitching exclusively out of the bullpen from 2004-07, the two-time American League All-Star (2005, 08) was converted to a starting pitcher in 2008 and went 10-8 with a 2.54 ERA in 22 starts...did not pitch with Oakland in 2009 as his rehab from elbow surgery was halted after being diagnosed with clinical depression...has a 2.82 ERA in 214 career appearances with Oakland, which is third lowest in Oakland history...has made 219 career appearances in seven Major League seasons, including six with the A's...missed the final month and a half of 2008 and the final four months of 2007 with hip problems that led to surgeries both times...saved nine games in 2006 during a stint as the closer while Huston Street was on the disabled list....was named Pacific Coast League Pitcher of the Year in 2003 after leading the league with 14 wins...made his A's debut on Sept. 9 of that year, the same day his first child was born...was originally drafted by Boston in the 8th round in 1996 and was traded to Texas in 2001 where he made his ML debut...was traded to the A's during the spring of 2002.


2008 RECAP: Was named to the American League All-Star team for the second time but two stints on the disabled list limited him to 22 starts...was 10-8 with a 2.54 ERA and .210 opponents batting average...despite his limited action, he led the A's in wins...his 10 victories were the fewest by an A's team leader since Aaron Small had nine in 1997...was converted to a starter in 2008 after appearing in 188 games over the previous four seasons, all in relief...had career bests in nearly every category including wins, starts, strikeouts (95), opponents batting average and innings pitched.

HOME AND AWAY: Had a 7-3 record in 11 starts in Oakland in 2008 and was 3-5 in 11 starts on the road...now has a career record of 20-9 in Oakland and his .690 winning percentage is fifth best in Coliseum history (min. 25 decisions).

| HIGHEST COLISEUM WINNING PERCENTAGE (min. 25 decisions) | | | | | | | |
|--|--|--|--|--|--|--|--|
| Kenny Rogers Mark Mulder Tim Hudson Paul Lindblad Justin Duchscherer | .862 (25-4) .754 (43-14) .754 (46-15) .744 (29-10) .690 (20-9) | | | | | | |

THURSDAY'S STARTING PITCHER: Brett Anderson (11-11, 4.06 ERA)

| ANDER | SON | N BY | / THE | E NU | JMBE | RS |
|----------|-----|------|-------|------|-------|----|
| | W | L | ERA | G | IP | ER |
| 2010 | 0 | 0 | | 0 | 0.0 | 0 |
| 2009 | 11 | 11 | 4.06 | 30 | 175.1 | 79 |
| Career | 11 | 11 | 4.06 | 30 | 175.1 | 79 |
| Home | 0 | 0 | | 0 | 0.0 | 0 |
| Road | 0 | 0 | | 0 | 0.0 | 0 |
| Day | 0 | 0 | | 0 | 0.0 | 0 |
| Night | 0 | 0 | | 0 | 0.0 | 0 |
| Pre-ASB | 0 | 0 | | 0 | 0.0 | 0 |
| Post-ASB | 0 | 0 | | 0 | 0.0 | 0 |
| | | A | VG. | A | В | н |
| vs. LHH | | | | | 0 | 0 |
| vs. RHH | | | | | 0 | 0 |



| ANDE | RSON | VS. | SE | ΑΤΤ | ΊLΕ | |
|--|--|--|--|---|--|--|
| 2009 2008 Career | W L 2 2 0 0 2 2 | ERA 3.41 3.41 | . G | ; ; ; | IP 29.0 0.0 29.0 | ER 11 0 11 |
| Anders | son's S | tarts | s vs. | Sea | ttle | |
| DATEH/A4/10/09H5/25/09H8/25/09A9/5/09H10/1/09A | w w | IP 6.0 6.0 7.0 5.0 5.0 | 7 6 6 7 | R ER 5 5 1 1 1 1 3 3 4 1 | 2 2 1 2 | SO 2 4 8 6 5 |
| Seattle Ca | reer Ba | atting | g vs. | . An | ders | on |
| Alfonzo Figgins Griffey Gutierrez Hannahan Johnson Lopez Moore Suzuki Sweeney Tuiasosopo Wilson, Ja. Wilson, Jo. | AVG. .000 .375 .000 .231 .333 .250 .200 .500 .667 .467 .000 .400 .000 | AB 2 8 3 13 3 4 15 2 9 15 2 5 3 | H 0 3 0 3 1 1 3 1 6 7 0 2 0 | HR 0 0 0 0 0 0 0 0 0 0 0 1 0 0 0 0 0 | BB 0 1 3 1 0 0 0 0 0 0 0 0 0 0 0 1 | SO 0 0 1 0 0 1 1 1 1 2 2 |

| ANDERSON | 'S CAREER HIGHS |
|-------------------|-------------------------------|
| Low Hit CG: | 2. 7/6/09 at BOS |
| IP: | 9.0, 7/6/09 at BOS |
| Fewest IP, GS: | 3.1, 5/15/09 at DET |
| H: | 10, 6/9/09 vs. MIN |
| R: | 9, 5/15/09 at DET |
| ER: | 7, 8/14/09 vs. CWS |
| BB: 4 | (twice), last: 7/29/09 at BOS |
| SO: | 10, 9/18/09 vs. CLE |
| HR: | 3, 4/22/09 at NYY |
| Win Streak: | 4, 9/5/09 to 9/24/09 |
| Loss Streak: | 4, 4/10/09 to 5/15/09 |
| Scoreless Streak: | 23.0, 7/6/09 to 7/24/09 |
| Complete Games: | 1, 7/6/09 at BOS |
| Shutouts: | 1, 7/6/09 at BOS |

FOR STARTERS: Is scheduled to make his first start of the season...the A's were 14-16 (.467) in his starting assignments last year...tossed six or more innings 16 times, allowed two runs or fewer 11 times and walked two batters or fewer 25 times

THIS SPRING: Was 0-1 with a 4.42 ERA (18.1 ip, 18 h, 9 r, 9 er, 6 bb, 16 so, 2 hr) in five games, all starts...allowed a .254 (18 for 79) opponents batting average...did not allow a run in three of his five starts...also pitched in a simulated game against minor leaguers March 23.

| AN | DERSON | ľS 20 | 10 S | PRIN | IG TF | RAIN | IIN(| g s' | TAR | TS | |
|-----------|-------------|-------|------|------|-------|------|------|------|-----|----|----|
| Date | Opponent | Score | Dec | ERA | IP | Н | R | ER | BB | SO | HR |
| March 8 | CHI (NL) | 3-10 | - | 0.00 | 1.2 | 1 | 0 | 0 | 2 | 3 | 0 |
| March 12 | at ARI | 1-10 | L | 6.23 | 2.2 | 4 | 3 | 3 | 1 | 1 | 1 |
| March 17 | SF | 1-6 | - | 3.24 | 4.0 | 2 | 0 | 0 | 0 | 1 | 0 |
| March 28 | COL | 6-6 | - | 6.08 | 5.0 | 8 | 6 | 6 | 3 | 7 | 1 |
| April 2 | at SF | 1-2 | - | 4.42 | 5.0 | 3 | 0 | 0 | 0 | 4 | 0 |
| Totals (5 | games, 5 st | arts) | 0-1 | 4.42 | 18.1 | 18 | 9 | 9 | 6 | 16 | 2 |

ANDERSON vs. SEATTLE: Is 2-2 with a 3.41 ERA (29.0 ip, 34 h, 14 r, 11 er, 8 bb, 25 so, 4 hr) in five career starts, all last year...took the loss in his first appearance, his Major League debut on April 10 in a 5-4 A's loss in Oakland...allowed five runs in 6.0 innings and all five runs came in the second inning when he allowed five straight hits...then picked up the win in a 6-1 A's victory on May 25 in Oakland...allowed his only run on a solo home run to Johjima in the second...then had a no decision in the A's 4-2, 10-inning loss at Seattle on August 25...allowed just one run on a Branyan home run in the second and left after seven innings with a 2-1 lead...Wuertz allowed a run in the eighth for the blown save and a Breslow allowed a walk-off home run to Langerhans for the loss...was the winning pitcher in the A's 9-5 win over Seattle on September 5 in Oakland...allowed three runs in the second inning on a solo home run by Sweeney and a two-run single by Johnson...lost his final start October 1 at Seattle, a 4-2 decision...allowed a Beltre homer in the second and three unearned runs in the fifth.

2009 RECAP: Was one of two 21-year olds to spend the season in the A's starting rotation...set an Oakland rookie record with 150 strikeouts...led the A's pitching staff in strikeouts and wins (11) and finished second in starts (30)...compiled an 11-11 record and 4.06 ERA...led all Major League rookies in strikeouts...tied for third among American League rookies in games started, ranked fourth in innings pitched (175.1) and tied for fourth in wins...had one of five shutouts by an AL rookie and one of 11 complete games...his strikeouts broke the previous Oakland rookie record of 141 set by Rick Langford in 1977...fell one short of the Oakland rookie record of 12 wins set by Chris Codiroli in 1983 and matched by Joe Blanton in 2005...became the eighth Oakland rookie to make 30 or more starts...is one of four 21-year olds in Oakland history to win 10 or more games and his 30 starts tied for fifth most in Athletics history by a pitcher under the age of 22...fellow 21-year old Trevor Cahill had 10 wins in 32 starts, making the A's the 13th team since 1900 to have two pitchers under the age of 22 win 10 or more games (last: Kansas City, 1984, with Mark Gubicza and Bret Saberhagen) and the fourth with 30 or more starts (last: Chicago-AL, 1980).

FINISHING STRONG: Was 3-7 with a 5.74 ERA, .304 opponents batting average and 13 home runs allowed over his first 13 starts...then went 8-4 with a 2.96 ERA, .237 opponents batting average and seven home runs over his final 17 starts, beginning June 29...his ERA from June 29 through the end of the season was fourth best in the AL behind Lester (2.35), Greinke (2.37) and Hernandez (2.44).

AMONG THE LEADERS: Was charged with 15 unearned runs, which tied for the most in the AL (Hernandez, SEA)...also ranked tied for fifth in grounded into double plays (24), tied for seventh in shutouts (1) and pickoffs (4), eighth in walks per nine innings (2.31) and strikeout to walk ratio (3.33), and 10th in strikeouts per nine innings (7.70)...received run support of one run or less in 12 of his 30 starts and his season run support of 4.62 was eighth lowest in the AL...was 11-2 in 18 starts with run support of two more...did not have a wild pitch and his 175.1 innings were the most in the majors among pitchers with no wild pitches...they were third most in Oakland history behind Catfish Hunter (234.0 ip in 1968) and Steve McCatty (185.2 ip in 1981).

OPPONENTS BATTING: Allowed a .265 opponents batting average, which included a .247 (123 for 497) mark against right-handed hitters and .313 (57 for 182) against left-handers...yielded a .314 average with runners in scoring position, which was fifth highest in the AL...however, that marked dropped to .239 from June 29 through the end of the season...opponents were 7 for 13 (.538) with a grand slam and 15 RBI with the bases loaded.

THIS AND THAT: Compiled a 7-4 record and 3.14 ERA in 17 starts on five or more days rest and was 4-7 with a 5.19 ERA in 13 starts on four days rest...was 5-3 with a 3.27 ERA in 11 starts during the day and 6-8 with a 4.53 ERA in 19 starts at night...did not commit an error in 29 total chances, all assists...since 1954, the only other pitchers to make at least 30 starts in a season without recording a putout are Randy Johnson (SEA, 1991) and Bob Veale (PIT, 1970)...tied for the lead among AL pitchers in double plays (5) and tied for fourth in assists...was ranked number 7 on *Baseball America*'s Top 100 Prospects lists entering the season.

MORE 2009: Made the A's Opening Day roster at the age of 21 years and 64 days, making him the seventh youngest player on an Opening Day roster in Oakland history...lost each of his first four decisions and had a career-opening stretch of six consecutive starts in team losses...the only longer such streak in Oakland history was by Mike Morgan, who went 0-9 over his first nine career starts from June 11, 1978 to July 24, 1979...was 0-4 with a 6.03 ERA over the first six starts of his career before recording his first Major League win May 20 at Tampa Bay...at the age of 21 years, 108 days, he became the sixth youngest pitcher in Oakland history to record his first ML win...tossed a complete game two-hit shutout in the A's 6-0 win at Boston July 6 (2 bb, 9 so)...allowed just three base runners to advance into scoring position...at the age of 21 years, 155 days he became the fifth youngest pitcher in Oakland history to toss a shutout and the youngest since Mike Norris July 4, 1976 against Kansas City at the age of 21 years, 107 days...did not allow a run over his next two starts, including July 19 against Los Angeles when he retired each of the first 20 batters he faced before Bobby Abreu singled with two outs in the seventh inning to break up the perfect game...had a career-high 23.0-inning scoreless streak from July 6 to 24, which was the fourth longest scoreless streak by a rookie in Oakland history...was named American League Rookie of the Month for September after going 4-0 with a 2.28 ERA in four starts...tied for second among all AL pitchers in wins in September... struck out a career-high 10 batters and tossed 6.0 shutout innings in a 2-1 win over Cleveland Sept. 18.



JAKLAND ATHLETICS Opening Day Roster (as of April 3, 2010)

Oakland Athletics Baseball Company • 7000 Coliseum Way • Oakland, CA 94621 510-638-4900 • Public Relations Facsimile 510-562-1633 • www.oaklandathletics.com

| 49Brett AndersonLL6.42332-1-88Midland, TXStillwater, OK1Eric Patterson, IF/OF40Andrew BaileyRR 6.3 240 $5-31-84$ Voorhees, NJMedford, NJ2Cliff Pennington, IF13Jerry BlevinsLL $6.6-1$ 185 $8-13-83$ Phoenix, AZStockton, CA2Cliff Pennington, IF51Dallas BradenLL $6-1$ 185 $8-13-83$ Phoenix, AZStockton, CA35Eric Chavez, 3B55Craig BreslowLL $5-11$ 190 $8-8-80$ New Haven, CTTrumbull, CT6Travis Buck, OF7Chad GaudinRR $5-10$ 190 $3-24-83$ River Ridge, LAHarahan, LA86Travis Buck, OF7Chad GaudinRR $6-3$ 167 $3-28-81$ El Cerdado, Dom. Rep.El Cerdado, Dom. Rep.10Darie Barton, 1B7Ben SheetsRR $6-3$ 204 $9-19-85$ Hialeah, FLHialeah, CA11Rajai Davis, OF15Ben SheetsRR $6-3$ 207 $7-18-78$ Baton Rouge, LAMonroe, LA11Rajai Davis, OF14Mark EllisRR $5-10$ 10 $10-4-83$ Wailuku, H1Redondo Beach, CA14Mark Ellis, 2BNOINFIELDERS (7)BTHTWTBORNBIRTHPLACERESIDENCE21Raja Barde, RHP <t< th=""></t<> |
|--|
| 13Jerry BlevinsLLL6-61759-6-83Johnson City, TNSwanton, OH3Eric Chavez, 3B51Dallas BradenLL6-1185 $8-13.83$ Phoenix, AZStockton, CA3Stic Chavez, 3B56Craig BreslowLL5-11190 $8-8.80$ New Haven, CTTrumbull, CTT58Justin DuchschererRR $6-3$ 16611-19-77Aberdeen, SDChandler, AZAdam Rosales, IF47Gio GonzalezRL6-0206 $9-19-85$ Hialeah, FLHialeah, FL10Daric Barton, 1B59Edwar RamirezRR $6-0$ 221 $7-18-78$ Baton Rouge, LAMonroe, LA11Rajai Davis, OF31Brad ZieglerRR $6-0$ 221 $7-18-78$ Baton Rouge, LAMonroe, LA13Jerry Blevins, LHP31Brad ZieglerR $6-0$ 204 $8-16-85$ Springfield, MO14Mark Ellis, 2B15Ben Sheets, RHP8Kurt SuzukiR $8-5-10$ 19 $7-25-81$ No angeles, CAParadise Valley, AZ13Brad Ziegler, RHP10Daric BartonLR $6-1$ 210 $7-25-81$ Newport Beach, CAParadise Valley, AZ14Marke Blis, CF5Jake FoxR $6-1$ 210 $7-25-81$ Newport Beach, CAParadise Valley, AZ14Balas Brade, LHP5Gir GhavezR |
| 13Jerry BlevinsLLL6-61759-6-83Johnson City, TNSwanton, OH3Eric Chavez, 3B51Dallas BradenLL6-11858-13-83Phoenix, AZStockton, CA5Kevin Kouzmanoff, 3B56Craig BreslowL5-111908-880New Haven, CTTrumbull, CT67 ravis Buck, OF7Chad GaudinRR6-319611-19-77Aberdeen, SDChandler, AZ7Adam Rosales, IF77Chad GaudinRR5-101903-24-83River Ridge, LAHarahan, LA67 ravis Buck, OF77Gio GonzalezRL6-02069-19-85Hialeah, FLHialeah, FL10Daric Barton, 1B66Tyson RossRR6-62304-22-87Berkeley, CAOakland, CA11Rajai Davis, OF15Ben SheetsRR6-02217-18-78Baton Rouge, LAMonroe, LA11Rajai Davis, OF8Kurt SuzukiRR5-1119610-4-83Wailuku, HIRedondo Beach, CA13Jery Blevins, LHP16Daric BartonLR6-121112-7.77Los Angeles, CAParadise Valley, AZ14Mark Ellis, 2B10Daric BartonLR6-121112-7.77Los Angeles, CAParadise Valley, AZ14Markeellis, 2B14Mark Ellis< |
| 51Dallas BradenLL6-1185 $8-13-83$ Phoenix, AZStockton, CA5Kevin Kouzmanoff, 3B56Craig BreslowLL5-11190 $8-8-80$ New Haven, CTTrumbull, CT6Travis Buck, OF7Chad GaudinRR $6-3$ 196 $11-19-77$ Aberdeen, SDChandler, AZ7Adam Rosales, IF47Gio GonzalezRL $6-0$ 206 $9-19-85$ Hialeah, FLHialeah, FL88866Tyson RossRR $6-0$ 201 $7-18-78$ Betreley, CAOakland, CA10Daric Barton, 1B31Brad ZieglerRR $6-0$ 201 $7-18-78$ Baton Rouge, LAMonroe, LA13Jerry Blevins, LHP31Brad ZieglerRR $6-1$ 201 $10-4-83$ Wailuku, HIRedondo Beach, CA14Mark Ellis, 2B8Kurt SuzukiRR $5-10$ 10 $10-4-83$ Wailuku, HIRedondo Beach, CA18Gabe Gross, OF10Daric BartonLR $6-1$ 211 $12-777$ Los Angeles, CAParadise Valley, AZ40Andrew Bailey, RHP3Eric ChavezLR $6-1$ 210 $7-20-82$ Beech Grove, INGilbert, AZ40Andrew Bailey, RHP4Mark EllisR $8-1-1$ 210 $7-20-82$ Beech Grove, INGilbert, AZ40Andrew Bailey, RHP5Kevin Kou |
| 56Craig BreslowLL5-111908-8-80New Haven, CTTrumbull, CT6Travis Buck, OF58Justin DuchschererRR $6-3$ 19611-19-77Aberdeen, SDChandler, AZ7Adam Rosales, IF57Chad GaudinRR $5-10$ 190 $3-24-83$ River Ridge, LAHarahan, LAHarahan, LA8Kurt Suzuki, C7Adam Rosales, IF59Edwar RamirezRR $6-3$ 167 $3-28-81$ El Cerdado, Dom. Rep.El Cerdado, Dom. Rep.10Darie Barton, 1B66Tyson RossRR $6-6$ 230 $4-22-87$ Berkeley, CAOakland, CA11Rajai Davis, OF15Ben SheetsRR $6-6$ 230 $4-22-87$ Berkeley, CAOakland, CA13Jerry Blevins, LHP31Brad ZieglerRR $6-4$ 20710-10-79Pratt, KSSpringfield, MO14Mark Ellis, 2BNOCATCHERS (1)BTHTWTBORNBIRTHPLACERESIDENCE15Ben Sheets, RHP8Kurt SuzukiR $8-5-11$ 19610-4-83Wailuku, HIRedondo Beach, CA18Gabe Gross, OF10Darie BartonLR $6-1$ 21112-777Los Angeles, CAParadise Valley, AZ31Brad Ziegler, RHP3Bark FoxLR $6-1$ 210 $7-20-82$ Beech Grove, INGilbert, AZ40Andr |
| 58Justin DuchschererRR $6 - 6 - 196$ $11 - 19 - 7/$ Aberdeen, SDChandler, AZ7Adam Rosales, IF57Chad GaudinRR $5 - 10$ 190 $3 - 24 - 83$ River Ridge, LAHarahan, LAHarahan, LA7 8 Kurt Suzuki, C59Edwar RamirezRR $6 - 0$ 206 $9 - 19 + 85$ Hialeah, FLHialeah, FL10Daric Barton, 1B66Tyson RossRR $6 - 0$ 221 $7 - 18 - 78$ Berkeley, CAOakland, CA11Rajai Davis, OF15Ben SheetsRR $6 - 0$ 221 $7 - 18 - 78$ Baton Rouge, LAMonroe, LA13Jerry Blevins, LHP31Brad ZieglerRR $6 - 0$ 221 $7 - 18 - 78$ Baton Rouge, LAMonroe, LA13Jerry Blevins, LHP31Brad ZieglerRR $6 - 0$ 221 $7 - 18 - 78$ Baton Rouge, LAMonroe, LA13Jerry Blevins, LHP8Kurt SuzukiRR $5 - 11$ 196 $10 - 4 - 83$ Wailuku, HIRedondo Beach, CA14Mark Ellis, 2BHB10Daric BartonLR $6 - 0$ 204 $8 - 16 - 85$ Springfield, VTCorona, CA18Gabe Gross, OF10Daric BartonLR $6 - 1$ 219 $7 - 2 - 82$ Beech Grove, INGilbert, AZ40Andrew Bailey, RHP14Mark EllisRR $6 - 1$ 210 |
| 57 Chad Galdmin R R 5-10 190 3-24-83 River Ridge, LA Haranan, LA 47 Gio Gonzalez R L 6-0 206 9-19-85 Hialeah, FL Hialeah, FL 10 Daric Barton, 1B 59 Edwar Ramirez R R 6-3 167 3-22-87 Berkeley, CA Oakland, CA 10 Daric Barton, 1B 15 Ben Sheets R R 6-0 221 7-18-78 Baton Rouge, LA Monroe, LA 13 Jerry Blevins, LHP 31 Brad Ziegler R R 6-4 207 10-10-79 Pratt, KS Springfield, MO 14 Mark Ellis, 2B 8 Kurt Suzuki R R 5-11 196 10-4-83 Wailuku, HI Redondo Beach, CA 18 Gabe Gross, OF 10 Daric Barton L R 6-6-1 211 12-7.77 Los Angeles, CA Paradise Valley, AZ 40 Andrew Bailey, RHP 14 Mark Ellis R S -10 185 6-6-77 Rapid City, SD Scottsdale, AZ 47 </td |
| 47Olo GolzalezRRL 60^{-1} 200 $9^{-1}9^{-3}$ 3Initiatian, FLInitiatian, FLInitiatian, FL59Edwar RamirezRR $6-3$ 16^{-3} $3-28 \cdot 81$ El Cerdado, Dom. Rep.El Cerdado, Dom. Rep.10Daric Barton, 1B15Ben SheetsRR $6-6$ 221 $7-18 \cdot 78$ Berkeley, CAOakland, CA13Jerry Blevins, LHP31Brad ZieglerRR $6-4$ 207 $10-10-79$ Pratt, KSSpringfield, MO14Mark Ellis, 2BNOCATCHERS (1)BTHTWTBORNBIRTHPLACERESIDENCE15Ben Sheets, RHP8Kurt SuzukiRR $5-11$ 196 $10-4-83$ Wailuku, HIRedondo Beach, CA18Gabe Gross, OF10Daric BartonLR $6-0$ 204 $8-16-85$ Springfield, VTCorona, CA18Gabe Gross, OF10Daric BartonLR $6-1$ 211 $12-7-77$ Los Angeles, CAParadise Valley, AZ31Brad Ziegler, RHP14Mark EllisRR $5-10$ 219 $7-20-82$ Beech Grove, INGilbert, AZ40Andrew Bailey, RHP14Mark SouzmanoffRR $6-1$ 210 $7-25-81$ Newport Beach, CAEvergreen, CO49Brett Anderson, LHP5Kevin KouzmanoffRR $6-1$ 213 $6-15-84$ Corpus Christi, TX50Jake |
| 11Rajai Davis, OF11Rajai Davis11Rajai Davis12R13Brad Ziegler14R15Ber15Ber16CATCHERS (1)17B18T1910-10-7910Pratt, KS11Redondo Beach, CA11Redondo Beach, CA11Rajai Davis11Rajai Davis12R13Bard Ziegler14Mark Ellis15B16T17WT18BORN19BIRTHPLACE10Daric Barton11R11R12R13Bart Second14Mark Ellis15B16T17WT18191910101111121213141515161617171819 <t< td=""></t<> |
| 15Ben SheetsRR $6-0$ 221 $7-18-78$ Baton Rouge, LAMonroe, LA15Ben SheetsRR $6-4$ 207 $10-10-79$ Pratt, KSSpringfield, MO16Brad ZieglerRR $6-4$ 207 $10-10-79$ Pratt, KSSpringfield, MO17NOCATCHERS (1)BTHTWTBORNBIRTHPLACERESIDENCE10No in FIELDERS (7)BTHTWTBORNBIRTHPLACERESIDENCE10Daric BartonLR $6-1$ 211 $12-7-77$ Los Angeles, CAParadise Valley, AZ14Mark EllisRR $5-10$ 185 $6-6-77$ Rapid City, SDScottsdale, AZ14Mark EllisRR $5-10$ 185 $6-6-77$ Rapid City, SDScottsdale, AZ14Mark EllisRR $5-10$ 215 $7-25-81$ Newport Beach, CAEvergreen, CO2Cliff PenningtonSR $5-10$ 213 $6-15-84$ Corpus Christi, TXCorpus Christi, TX7Adam RosalesRR $6-1$ 195 $5-20-83$ Chicago, ILPark Ridge, ILNOOUTFIELDERS (5)BTHTWTBORNBIRTHPLACERESIDENCE6Travis BuckLR $6-2$ 230 $11-18-83$ Richland, WAChandler, AZ11Raja DavisRS-10 200 $10-19-80$ N |
| 31Brad ZieglerRR6-420710-10-79Pratt, KSSpringfield, MONOCATCHERS (1)BTHTWTBORNBIRTHPLACERESIDENCE8Kurt SuzukiRR5-1119610-4-83Wailuku, HIRedondo Beach, CANOINFIELDERS (7)BTHTWTBORNBIRTHPLACERESIDENCE10Daric BartonLR6-02048-16-85Springfield, VTCorona, CA3Eric ChavezLR6-121112-7-77Los Angeles, CAParadise Valley, AZ144Mark EllisRR5-101856-6-77Rapid City, SDScottsdale, AZ4050Jake FoxRR5-102197-20-82Beech Grove, INGilbert, AZ405Kevin KouzmanoffRR6-12107-25-81Newport Beach, CAEvergreen, CO492Cliff PenningtonSR5-102136-15-84Corpus Christi, TXCorpus Christi, TX517Adam RosalesRR6-11955-20-83Chicago, ILPark Ridge, IL51Dallas Braden, LHP6Travis BuckLR6-223011-18-83Richland, WAChandler, AZ57Chad Gaudin, RHP11Rajai DavisRS-1020010-19-80Norwich, CTWaterford, CT58Justin Duchscherer, RHE </td |
| NOCATCHERS (1)BTHTWTBORNBIRTHPLACERESIDENCE15Ben Sheets, RHP8Kurt SuzukiRR5-1119610-4-83Wailuku, HIRedondo Beach, CA18Gabe Gross, OFNOINFIELDERS (7)BTHTWTBORNBIRTHPLACERESIDENCE21Radondo Beach, CA10Daric BartonLR6-02048-16-85Springfield, VTCorona, CA31Brad Ziegler, RHP3Eric ChavezLR6-121112-7-77Los Angeles, CAParadise Valley, AZ40Andrew Bailey, RHP14Mark EllisRR5-101856-6-77Rapid City, SDScottsdale, AZ40Andrew Bailey, RHP50Jake FoxRR5-102197-20-82Beech Grove, INGilbert, AZ47Gio Gonzalez, LHP5Kevin KouzmanoffRR6-12107-25-81Newport Beach, CAEvergreen, CO50Jake Fox, C/IF7Adam RosalesRR6-11955-20-83Chicago, ILPark Ridge, IL51Dallas Braden, LHP6Travis BuckLR6-223011-18-83Richland, WAChandler, AZ57Chad Gaudin, RHP11Rajai DavisRS-1020010-19-80Norwich, CTWaterford, CT58Justin Duchscherer, RHF |
| 8Kurt SuzukiRR5-1119610-4-83Wailuku, HIRedondo Beach, CA18Gabe Gross, OFNOINFIELDERS (7)BTHTWTBORNBIRTHPLACERESIDENCE21Ryan Sweeney, OF10Daric BartonLR6-02048-16-85Springfield, VTCorona, CA31Brad Ziegler, RHP3Eric ChavezLR6-121112-7-77Los Angeles, CAParadise Valley, AZ40Andrew Bailey, RHP14Mark EllisRR5-101856-6-77Rapid City, SDScottsdale, AZ47Gio Gonzalez, LHP50Jake FoxRR5-102197-20-82Beech Grove, INGilbert, AZ49Brett Anderson, LHP5Kevin KouzmanoffRR6-12107-25-81Newport Beach, CAEvergreen, CO50Jake Fox, C/IF7Adam RosalesRR6-11955-20-83Chicago, ILPark Ridge, IL51Dallas Braden, LHP6Travis BuckLR6-223011-18-83Richland, WAChandler, AZ57Chad Gaudin, RHP11Rajai DavisRS-1020010-19-80Norwich, CTWaterford, CT58Justin Duchscherer, RHP |
| NOINFIELDERS (7)BTHTWTBORNBIRTHPLACERESIDENCE21Ryan Sweeney, OF10Daric BartonLR6-02048-16-85Springfield, VTCorona, CA31Brad Ziegler, RHP3Eric ChavezLR6-121112-7-77Los Angeles, CAParadise Valley, AZ40Andrew Bailey, RHP14Mark EllisRR5-101856-6-77Rapid City, SDScottsdale, AZ47Gio Gonzalez, LHP50Jake FoxRR5-102197-20-82Beech Grove, INGilbert, AZ49Brett Anderson, LHP5Kevin KouzmanoffRR6-12107-25-81Newport Beach, CAEvergreen, CO50Jake Fox, C/IF2Cliff PenningtonSR5-102136-15-84Corpus Christi, TXCorpus Christi, TX50Jake Fox, C/IF7Adam RosalesRR6-11955-20-83Chicago, ILPark Ridge, IL51Dallas Braden, LHP6Travis BuckLR6-223011-18-83Richland, WAChandler, AZ57Chad Gaudin, RHP11Raja DavisRS-1020010-19-80Norwich, CTWaterford, CT58Justin Duchscherer, RHF |
| 10Daric BartonLR6-02048-16-85Springfield, VTCorona, CA3Eric ChavezLR6-121112-7-77Los Angeles, CAParadise Valley, AZ14Mark EllisRR5-101856-6-77Rapid City, SDScottsdale, AZ40Andrew Bailey, RHP50Jake FoxRR5-102197-20-82Beech Grove, INGilbert, AZ47Gio Gonzalez, LHP5Kevin KouzmanoffRR6-12107-25-81Newport Beach, CAEvergreen, CO49Brett Anderson, LHP2Cliff PenningtonSR5-102136-15-84Corpus Christi, TXCorpus Christi, TX50Jake Fox, C/IF7Adam RosalesRR6-11955-20-83Chicago, ILPark Ridge, IL51Dallas Braden, LHP6Travis BuckLR6-223011-18-83Richland, WAChandler, AZ57Chad Gaudin, RHP11Rajai DavisRS-1020010-19-80Norwich, CTWaterford, CT58Justin Duchscherer, RHF |
| 3Eric ChavezLR6-121112-7-77Los Angeles, CAParadise Valley, AZ51Diate Englet, RH14Mark EllisRR5-101856-6-77Rapid City, SDScottsdale, AZ40Andrew Bailey, RHP50Jake FoxRR5-102197-20-82Beech Grove, INGilbert, AZ47Gio Gonzalez, LHP5Kevin KouzmanoffRR6-12107-25-81Newport Beach, CAEvergreen, CO49Brett Anderson, LHP2Cliff PenningtonSR5-102136-15-84Corpus Christi, TXCorpus Christi, TX50Jake Fox, C/IF7Adam RosalesRR6-11955-20-83Chicago, ILPark Ridge, IL51Dallas Braden, LHP6Travis BuckLR6-223011-18-83Richland, WAChandler, AZ57Chad Gaudin, RHP11Rajai DavisRS-1020010-19-80Norwich, CTWaterford, CT58Justin Duchscherer, RHF |
| 14Mark EllisRR5-101856-6-77Rapid City, SDScottsdale, AZ40Andrew Dancy, RH50Jake FoxRR5-102197-20-82Beech Grove, INGilbert, AZ47Gio onzalez, LHP5Kevin KouzmanoffRR6-12107-25-81Newport Beach, CAEvergreen, CO49Brett Anderson, LHP2Cliff PenningtonSR5-102136-15-84Corpus Christi, TXCorpus Christi, TX50Jake Fox, C/IF7Adam RosalesRR6-11955-20-83Chicago, ILPark Ridge, IL51Dallas Braden, LHP6Travis BuckLR6-223011-18-83Richland, WAChandler, AZ57Chad Gaudin, RHP11Rajai DavisRS 5-1020010-19-80Norwich, CTWaterford, CT58Justin Duchscherer, RHF |
| 14Mark EllisRR5-101856-6-77Rapid City, SDScottsdale, AZ47Gio Gonzalez, LHP50Jake FoxRR5-102197-20-82Beech Grove, INGilbert, AZ49Brett Anderson, LHP5Kevin KouzmanoffRR6-12107-25-81Newport Beach, CAEvergreen, CO50Jake Fox, C/IF2Cliff PenningtonSR5-102136-15-84Corpus Christi, TXCorpus Christi, TX50Jake Fox, C/IF7Adam RosalesRR6-11955-20-83Chicago, ILPark Ridge, IL51Dallas Braden, LHP6Travis BuckLR6-223011-18-83Richland, WAChandler, AZ56Craig Breslow, LHP11Rajai DavisRS 5-1020010-19-80Norwich, CTWaterford, CT58Justin Duchscherer, RHF |
| 50Jake FoxRR5-102197-20-82Beech Grove, INGilbert, AZ49Brett Anderson, LHP5Kevin KouzmanoffRR6-12107-25-81Newport Beach, CAEvergreen, CO50Jake Fox, C/IF2Cliff PenningtonSR5-102136-15-84Corpus Christi, TXCorpus Christi, TXFor park Ridge, IL50Jake Fox, C/IF7Adam RosalesRR6-11955-20-83Chicago, ILPark Ridge, IL51Dallas Braden, LHP6Travis BuckLR6-223011-18-83Richland, WAChandler, AZ56Craig Breslow, LHP11Rajai DavisRR5-1020010-19-80Norwich, CTWaterford, CT58Justin Duchscherer, RHF |
| 5Kevin KouzmanoffRR6-12107-25-81Newport Beach, CAEvergreen, CO2Cliff PenningtonSR5-102136-15-84Corpus Christi, TXCorpus Christi, TX50Jake Fox, C/IF7Adam RosalesRR6-11955-20-83Chicago, ILPark Ridge, IL51Dallas Braden, LHPNOOUTFIELDERS (5)BTHTWTBORNBIRTHPLACERESIDENCE56Craig Breslow, LHP6Travis BuckLR6-223011-18-83Richland, WAChandler, AZ57Chad Gaudin, RHP11Rajai DavisRR5-1020010-19-80Norwich, CTWaterford, CT58Justin Duchscherer, RHF |
| 2Child PenningtonSR5-102136-15-84Corpus Christi, 1XCorpus Christi, 1X51Dallas Braden, LHP7Adam RosalesRR6-11955-20-83Chicago, ILPark Ridge, IL56Craig Breslow, LHP6Travis BuckLR6-223011-18-83Richland, WAChandler, AZ57Chad Gaudin, RHP11Rajai DavisRR5-1020010-19-80Norwich, CTWaterford, CT58Justin Duchscherer, RHP |
| NOOUTFIELDERS (5)BTHTWTBORNBIRTHPLACERESIDENCE56Craig Breslow, LHP6Travis BuckLR6-223011-18-83Richland, WAChandler, AZ57Chad Gaudin, RHP11Rajai DavisRR5-1020010-19-80Norwich, CTWaterford, CT58Justin Duchscherer, RHF |
| 6Travis BuckLR6-223011-18-83Richland, WAChandler, AZ57Chad Gaudin, RHP11Rajai DavisRR5-1020010-19-80Norwich, CTWaterford, CT58Justin Duchscherer, RHF |
| 11 Rajai DavisR5-1020010-19-80Norwich, CTWaterford, CT58Justin Duchscherer, RHF |
| |
| |
| 18 Gabe GrossLR6-321010-21-79Baltimore, MDAuburn, AL59Edwar Ramirez, RHP |
| 1 Eric Patterson L R 6-0 172 4-8-83 Tallahassee, FL Kennesaw, GA 66 Tyson Ross, RHP |
| 21 Ryan Sweeney L L 6-4 224 2-20-85 Cedar Rapids, IA Cedar Rapids, IA |
| NO DISABLED LIST (6) B T HT WT BORN BIRTHPLACE RESIDENCE ALPHABETICAL ROSTER |
| 53 Trevor Cahill R R 6-4 226 3-1-88 Oceanside, CA Oceanside, CA 49 Brett Anderson, LHP |
| 4 Coco Crisp S R 5-10 185 11-1-79 Los Angeles, CA Desert Hot Springs, CA 40 Andrew Bailey, RHP |
| 33 Joey Devine R R 6-0 235 9-19-83 Junction City, KS Roswell, GA 10 Daric Barton, 1B |
| 44 *John Meloan R R 6-3 231 7-11-84 Houston, TX Lenexa, KS 55 Leck Outward L L (1 185 0 14 84 St Levis MO |
| 55 Josh Outman L L 6-1 185 9-14-84 St. Louis, MO St. Louis, MO L L 1 Delles Deciden LUD |
| 46 Michael Wuenz R R 0-5 212 12-15-76 Austin, Min Scousdale, AZ |
| * <i>indicates 60-day disabled list</i> 6 Travis Buck, OF |
| |
| |
| |
| |
| |
| |
| |
| |
| 62 Honry Podriguoz P. P. 6.1. 220, 2.25.97 Sonta Parbara Vanazuala Santa Parbara Vanazuala |
| A Listin Source D D C 1 200 10 22.85 Steelten CA Colt CA |
| 30 Steve Tolleson R R 5-11 100 11-1-83 Spartanburg SC Spartanburg SC |
| 2 Cliff Pennington, IF |
| 59 Edwar Ramirez, RHP |
| MANAGER: 17 Bob Geren. COACHES: 12 Mike Gallego (Third Base), 37 Ron Romanick (Bullpen), 20 Jim Skaalen (Hitting), 38 Todd |
| Steverson (First Base), 46 Tye Waller (Bench), 41 Curt Young (Pitching). |
| BULLPEN CATCHER: 99 Casey Chavez. TRAINERS: Steve Sayles, Walt Horn. STRENGTH & CONDI- 15 Ben Sheets, RHP |
| TIONING: Bob Alejo. MASSAGE THERAPIST: Ozzie Lyles. EQUIPMENT MANAGER: Steve Vucinich. 8 Kurt Suzuki, C |

TIONING: Bob Alejo. MASSAGE THERAPIST: Ozzie Lyles. EQUIPMENT MANAGER: Steve Vucinich. TRAVELING SECRETARY: Mickey Morabito. VIDEO COORDINATOR: Adam Rhoden.

8 Kurt Suzuki, C 21 Ryan Sweeney, OF 31 Brad Ziegler, RHP

2010 Oakland A's



Supplemental Bios

includes bios for: Chad Gaudin and Edwar Ramirez

The entire A's Media Guide, including these bios, is available at http://pressbox.oaklandathletics.com

CHAD GAUDIN

57

RIGHT-HANDED PITCHER

Height/Weight: 5-10 / 190Bats/Throws: Right / RightBirthdate: March 24, 1983Opening Day Age: 27Birthplace/Resides: River Ridge, Louisiana / Harahan, LouisianaMajor League Service: 4 years, 163 daysObtained: Signed as a free agent, March 29, 2010Contract Status: First year of a one-year contract through 2010.

CAREER HIGHLIGHTS

The 27-year old right-hander has spent seven seasons in the Majors and is 34-35 with a 4.50 ERA in 216 games, including 75 starts...is 21-28 with a 4.72 ERA (215 er in 409.2 ip) in 75 career starts and 13-7 with a 4.00 ERA (83 er in 186.2 ip) in 141 relief appearances...spent three seasons with the A's from 2006-08 and was 20-18 with a 4.00 ERA in 115 games, 40 starts...was dealt to the Chicago Cubs in the Rich Harden trade July 8, 2008 and pitched for San Diego and New York (AL) last year...was on the Yankees roster for all three postseason series but pitched just once in Game 4 of the ALCS...had a career best 20.2 inning scoreless streak as a reliever from July 13 to September 9, 2006...made his Major League debut on August 1, 2003 at the age of 20 years, 130 days...tossed a perfect game for Double-A Orlando on July 15, 2003 against Jacksonville

2009 HIGHLIGHTS

Combined to go 6-10 with a 4.64 ERA in 31 appearances, 25 starts, with the Yankees and Padres... opponents batted .258, including .296 (80 for 270) by left-handed hitters and .224 (66 for 295) by right-handers... allowed just four home runs in 270 at bats to left-handed hitters...went 77.1 innings without surrendering a homer to a left-handed batter between June 12 and Sept. 22...went 5-10 with a 4.76 ERA as a starter and also made six relief appearances, going 1-0 with a 3.46 ERA and 14 strikeouts in 13.0 innings...allowed 3 of 4 inherited runners to score...retired 4 of 6 first batters faced (66.7%)...each relief appearance lasted more than 1.0 inning...averaged 8.49 strikeouts per nine innings, ranking him 15th among Major League pitchers with 100.0 or more innings pitched... received just 3.60 runs per nine innings of support...did not record a win in a career-long 12 straight starts from July 3 to Sept. 22, going 0-4 with a 4.58 ERA.

SAN DIEGO: Began the season with the Padres, going 4-10 with a 5.13 ERA in 20 games, 19 starts... allowed a career-high-tying eight runs – and a career-high eight earned runs – in a June 12 loss at Los Angeles-AL (3.0 ip, 10 h, 1 so, 2 hr)...earned National League "co-Player of the Week" honors (with Florida's Hanley Ramirez) for the period ending June 28, going 2-0 with a 1.20 ERA (15.0 ip, 20 so)... matched his career high with 11 strikeouts in a June 23 win at Seattle...tossed 8.0 shutout innings in a June 28 win at Texas, limiting the Rangers to one hit and two walks with nine strikeouts...signed a minor league contract with the Chicago Cubs Dec. 12, 2008 and attended spring training...was released April 8...signed with San Diego April 12 and made two starts with Triple-A Portland (0-0, 8.2 ip, 4 h, 0 r, 2 bb, 10 so).

NEW YORK: Was acquired by the Yankees from the San Diego Padres Aug. 6 in exchange for a player to be named later or cash considerations...was added to the Yankees' 25-man roster prior to the Aug. 9 win vs. Boston...was 2-0 with a 3.43 ERA in 11 appearances, six starts, with the Yankees, who were 8-3 in his appearances (6-0 in his starts)...opponents batted .252...held his opponent to three earned runs or less in each of his six starts with the Yankees, allowing just 11 earned runs in 31.0 innings (3.19 ERA)... earned the win in his Yankees debut Aug. 12 vs. Toronto, tossing 2.0 scoreless innings of relief (1 h, 1bb , 3 so)...did not record a decision in his first five starts with the Yankees, allowing just nine earned runs in 24.1 innings (3.33 ERA)...snapped the stretch with his win Sept. 28 vs. Kansas City...according to the Elias Sports Bureau, he became the first pitcher in Yankees franchise history to record a no-decision in each of his first five starts with the club winning each game...appeared on the Yankees' postseason roster in all three rounds of the 2009 playoffs...made one appearance in Game 4 of the ALCS at Los Angeles, tossing 1.0 scoreless inning in the Yankees victory.

CAREER

2008—Combined to go 9-5 with a 4.40 ERA in 50 games, six starts, between Oakland and Chicago (NL)...began the season on the disabled list, recovering from offseason hip surgery...joined the A's April 8 and made six starts (3-2, 3.75 ERA) before transferring to the bullpen...held opponents scoreless in 14 of his 20 relief appearances...went 5-3 with a 3.59 ERA with the A's before being acquired by the Cubs July 8 along with right-handed pitcher Rich Harden in a six-player deal...went 4-2 with a 6.26 ERA in 24 games with the Cubs, striking out 27 batters in 27.1 innings...posted a 2-1 record and a 1.93 ERA in 13 July outings between the A's and Cubs...allowed a career-high (as a reliever) six earned runs in 2.0 innings, Aug. 22 vs. Washington.

2007—Was placed in the A's starting rotation when Esteban Loaiza went on the disabled list to start the season and pitched exclusively as a starter for the first time in his career...was 11-13 with a 4.42 ERA in 34 starts...his statistics before and after the All-Star Break told his story in 2007 as he was 8-3 with a 2.88 ERA, .246 opponents batting average and five home runs allowed in 18 starts before the break and 3-10 with a 6.30 ERA, .290 opponents batting average and 16 home runs allowed in 16 starts after the break...ranked fourth in the American League in ERA at the break and then led the Majors in losses after the break and compiled the highest ERA in the AL...led the A's in losses, runs (108), walks (100) and hit batters (8) and tied for the team lead in games started...tied for the AL lead in games started, was second in walks, third in intentional walks (8), tied for sixth in runs, seventh in grounded into double plays (26), tied for eighth in losses, tied for ninth in earned runs (98) and tied for 10th in hit batters... struck out 154 for a strikeout to walk ratio of 1.54, which was second lowest in the AL...had the fourth highest opponents on-base percentage in the AL (.354)...allowed a league leading eight triples...15 of the 21 home runs he allowed came with the bases empty...allowed a .267 opponents batting average, which included a .250 mark against right-handed hitters and .282 against left-handers...had 32 walks and 105 strikeouts against right-handers and 68 walks and 49 strikeouts against left-handers...his opponents average dropped to .256 with runners in scoring position, including .192 with RISP and two outs and .115 with the bases loaded...allowed a .295 opponents batting average the first time through the lineup, .219 the second time through and .290 after that...opponents were successful in 12 of 13 (92.3%) stolen base attempts with him on the mound, which was third highest in the AL...was 2-1 with a 3.56 ERA in seven starts during the day compared to 9-12 with a 4.66 ERA in 27 starts at night...the A's were 18-16 in his starting assignments, which included 11-3 over his first 14 starts and 7-13 over his final 20 assignments...left with the lead in five of his no decisions in which he pitched at least five innings only to have the bullpen blown the save...allowed two home runs in his first start on April 5 at Los Angeles but then had a 10-start, 67.0-inning, 284-batter homerless streak that ended when Jason Kubel homered in the sixth inning on June 3 against Minnesota...picked up his first win of the season on April 17 against Los Angeles to give him a career high five-game winning streak dating back to July 4, 2006...went 4-0 with a 2.15 ERA in six starts in May...tied for second in the AL in May wins and ranked fifth in ERA... won his first start in June, giving him a career high tying five-game winning streak from May 8 to June 3 (2.15 ERA)...was 6-1 with a 2.43 ERA, a .242 opponents batting average and three home runs allowed in 13 starts entering play on June 14...then went 5-12 with a 5.70 ERA, a .282 opponents batting average and 18 home runs allowed over his last 21 starts...the 12 losses were the most in the Majors from June 14 until the end of the season...had a career high tying five-game losing streak from July 12 to August 7 (8.54 ERA)...included in that stretch was his first career complete game, a four-hitter in the A's 4-3 loss at Seattle on July 28...had his first career 10 strikeout game on August 23 at Tampa Bay...struck out a career and A's season high 11 batters in his next and final start on September 30 against Los Angeles... went 1-4 with a 6.46 ERA in six starts in September...had surgery to repair a torn labrum in his left hip and a sesamoidectomy on his right foot on December 18.

2006—Posted a 3.09 ERA and allowed a .222 opponents batting average while compiling a 4-2 record and two saves in 55 appearances, all in relief...pitched exclusively in relief for the first time at the Major League level...allowed a .160 batting average against first batters faced, which ranked eighth lowest in the American League...allowed just 7 of 35 (20.0%) inherited runners to score, which was fourth lowest in the AL...however, walked 42 and struck out just 36 in 64.0 innings...his walk total tied for second highest among AL relievers...had career highs in games and saves and his ERA and opponents batting average were the lowest of his career...had a lower opponents slugging percentage (.330) than on-base percentage (.341)...had a 3.97 ERA before the All-Star Break and allowed at least one run in 12 of his 25 outings...then compiled a 2.10 ERA after the break and did not allow a run in 25 of his 30 outings... however, allowed just 1 of 18 inherited runners to score before the break and 6 of 17 after the break...

did not allow a run in his first 20 outings after the break and had a career best 20.2 inning scoreless streak from July 13 to September 9...his .222 opponents batting average broke down to .201 against right-handers and .253 against left-handers...his opponents average dropped to .176 with runners in scoring position...compiled a 1.23 ERA in 16 outings on no days rest and a 3.65 ERA in his other 39 outings...allowed three home runs, all at home, all solo shots and all before the All-Star Break...finished the season with a 30-game, 30.0-inning, 127-batter homerless streak...began the season at Triple-A Sacramento and had two stints with the River Cats before returning to Oakland for good in mid-May...was called up for the first time on April 21 and allowed at least one run in three of his first four outings (4.70 ERA)...recorded his first Major League save May 4 against Cleveland when he allowed three runs in a season-high 4.0 innings in the A's 12-4 win...was optioned to Sacramento the next day but returned on May 13 and spent the remainder of the season with Oakland...took the loss on May 26 at Texas, extending his career high losing streak to five games dating back to June 5, 2005...recorded his second save on June 29 at San Diego, pitching the final inning of the A's 6-5, 14-inning win...his outing Sept. 30 at Los Angeles was the 100th appearance of his career...made three postseason appearances, all in the ALCS against Detroit and did not allow a run (3.1 ip)...was used as a starter at Sacramento and was 3-0 with a 0.37 ERA in four starts with the River Cats...walked eight and struck out 26 in 24.1 innings and did not allow a home run...allowed a .173 opponents batting average.

2005—Was 1-3 with a 13.15 ERA in five appearances, three starts, with Toronto...was recalled from Triple-A Syracuse of the International League May 29...after making three starts, he was optioned back to Syracuse June 16...was recalled again July 15...made two relief appearances, then was optioned back to Syracuse July 26...opponents batted .470, including .481 by left-handed hitters and .462 by right-handers...was 1-2 with a 12.19 ERA in his three starts...made his Blue Jays debut May 31 at Seattle and won 9-7...became the eighth starter in team history to win their Blue Jays debut...was 0-1 with a 16.88 ERA in two relief appearances...for Syracuse he was 9-8 with a 3.35 ERA, which ranked fourth in the International League...was one of two IL pitchers to throw a pair of shutout...allowed a .251 opponents batting average...was named the International League Pitcher of the Week for the period from May 16-22...went 2-0 with a 1.20 ERA during the week...threw a one-hit shutout vs. Columbus on May 16 and won 3-0...retired the first 24 batters before his perfect game was broken up by a single to start the inith...hurled a four-hit shutout on June 25 against Ottawa...struck out a season high 11 batters in a July 10 loss to Pawtucket...was a two-time selection as a Blue Jays Minor League Star of the Month, being honored in both April and May...pitched for Magallanes in the Venzuelan Winter League and was 4-3 with a 2.97 ERA in 11 starts...ranked sixth in the VWL in ERA and was third in strikeouts (53).

2004—Was 1-2 with a 4.85 ERA in 26 games, four starts, with Tampa Bay...made the Opening Day roster and appeared in 14 games in relief...posted a 3.00 ERA before being optioned to Triple-A Durham on May 19...was the seventh-youngest player in the majors...was recalled June 11 and inserted into the starting rotation where he was 1-1 with a 5.87 ERA in four starts before returning to Durham on June 28...earned his first career win as a starter June 17 at San Diego in his second start of the season (5.0 ip, 7 h, 1 r, 1 er, 1 bb, 4 so)...the club was 3-1 in his four starts...recalled September 1 and made eight relief appearances, posting a 5.84 ERA...overall, stranded 19 of 26 inherited runners...opponents hit .337... right-handed hitters hit .301 with four homers while lefties hit .403 with no home runs...split his time at Durham between the rotation and the bullpen, going 1-3 with a pair of saves and a 4.72 ERA in 17 games, seven starts...from August 6-30, he was 0-1 with two saves and allowed runs in just two of his nine relief appearances (4 er, 12.0 ip)...held right-handers to a .192 mark.

2003—Split the season between Single-A Bakersfield, Double-A Orlando and Tampa Bay...made his Major League debut Aug. 1 in relief at Kansas City and allowed one earned run over 2.1 innings...in doing so became the youngest Ray in club history at 20 years, 4 months...earned his first ML win after tossing 2.0 shutout innings Aug. 7 vs. Kansas City in his third ML appearance...made four relief appearances before making his first start Aug. 16 at Cleveland, a no-decision in a 5-3 win (3.2 ip, 6 h, 3 er, 1 hr)...in the minors combined to go 7-3 with a 1.81 ERA in 17 starts for Bakersfield and Orlando...the ERA was an organizational record...held opponents to a .199 batting average...tossed a perfect game on July 15 for Orlando vs. Jacksonville in game one of a doubleheader...it was his first start since 1970...struck out nine in 7.0 innings in a 1-0 victory...opened the season at Bakersfield and went 5-3 with a 2.13 ERA in 14 starts before being promoted to Orlando July 12...despite making just 14 starts, he was named Bakersfield Pitcher of the Year...selected to play on the California League All-Star team

but did not play due to his promotion...named Rays Minor League pitcher-of-the-month for July, going 2-0 with a 0.47 ERA with Orlando...pitched 2.0 scoreless innings for the Rays in the Hall of Fame Game on June 16 at Cooperstown against the Phillies (1 h, 1 bb, 3 so).

2002—Was 4-6 in 26 games, 17 starts for Charleston and recorded 106 strikeouts in 119.1 innings…led the Tampa Bay organization with a 2.26 ERA which ranked second in the South Atlantic League and 10th in all of minor league baseball...struck out 12 batters in a 1-0 victory at Asheville on July 18, his final win of the season (7.0 ip, 2 h).

2001—Drafted by Tampa Bay in the 34th round of the June draft but did not sign until August 23...did not pitch during the Minor League season...pitched for the Rays' Instructional League team in September and did not allow an earned run in 38.0 innings.

PERSONAL/MISCELLANEOUS

Chad Edward Gaudin...pronounced GO-dan...attended Crescent City High School in Metairie, Louisiana...selected by Baseball America as a third-team All-American and earned All-State and district MVP in his junior and senior years.

| Year | Club | w | L | ERA | G | GS | CG | SHO | sv | IP | н | R | ER | HR | HB | BB | IBB | SO | WP | BK |
|-------|---------------|-----|----|-------|-----|----|----|-----|----|-------|-----|-----|-----|----|----|-----|-----|-----|----|----|
| 2002 | Charleston-SC | 4 | 6 | 2.26 | 26 | 17 | 0 | 0 | 1 | 119.1 | 106 | 43 | 30 | 5 | 11 | 37 | 0 | 106 | 4 | 3 |
| 2003 | Bakersfield | 5 | 3 | 2.13 | 14 | 14 | 1 | 0 | 0 | 80.1 | 63 | 23 | 19 | 2 | 1 | 23 | 0 | 70 | 0 | 2 |
| | Orlando | 2 | 0 | 0.47 | 3 | 3 | 1 | 1 | 0 | 19.0 | 8 | 1 | 1 | 0 | 0 | 3 | 0 | 23 | 0 | 0 |
| | TAMPA BAY | 2 | 0 | 3.60 | 15 | 3 | 0 | 0 | 0 | 40.0 | 37 | 18 | 16 | 4 | 1 | 16 | 0 | 23 | 1 | 0 |
| 2004 | Durham | 1 | 3 | 4.72 | 17 | 7 | 0 | 0 | 2 | 47.2 | 48 | 26 | 25 | 8 | 2 | 17 | 0 | 52 | 0 | 1 |
| | TAMPA BAY | 1 | 2 | 4.85 | 26 | 4 | 0 | 0 | 0 | 42.2 | 59 | 27 | 23 | 4 | 4 | 16 | 4 | 30 | 0 | 0 |
| 2005 | Syracuse | 9 | 8 | 3.35 | 23 | 23 | 2 | 2 | 0 | 150.1 | 140 | 61 | 56 | 12 | 8 | 35 | 0 | 113 | 5 | 2 |
| | TORONTO | 1 | 3 | 13.15 | 5 | 3 | 0 | 0 | 0 | 13.0 | 31 | 19 | 19 | 6 | 1 | 6 | 0 | 12 | 0 | 0 |
| 2006 | Sacramento | 3 | 0 | 0.37 | 4 | 4 | 0 | 0 | 0 | 24.1 | 14 | 6 | 1 | 0 | 0 | 8 | 0 | 26 | 0 | 0 |
| | OAKLAND | 4 | 2 | 3.09 | 55 | 0 | 0 | 0 | 2 | 64.0 | 51 | 24 | 22 | 3 | 1 | 42 | 2 | 36 | 2 | 2 |
| 2007 | OAKLAND | 11 | 13 | 4.42 | 34 | 34 | 1 | 0 | 0 | 199.1 | 205 | 108 | 98 | 21 | 8 | 100 | 8 | 154 | 3 | 1 |
| 2008 | OAKLAND | 5 | 3 | 3.59 | 26 | 6 | 0 | 0 | 0 | 62.2 | 63 | 29 | 25 | 6 | 3 | 17 | 1 | 44 | 2 | 1 |
| | CHICAGO (NL) | 4 | 2 | 6.26 | 24 | 0 | 0 | 0 | 0 | 27.1 | 29 | 21 | 19 | 5 | 0 | 10 | 2 | 27 | 0 | 1 |
| 2009 | Portland-d | 0 | 0 | 0.00 | 2 | 2 | 0 | 0 | 0 | 8.2 | 4 | 0 | 0 | 0 | 0 | 2 | 0 | 10 | 1 | 0 |
| | SAN DIEGO | 4 | 10 | 5.13 | 20 | 19 | 0 | 0 | 0 | 105.1 | 105 | 69 | 60 | 7 | 5 | 56 | 3 | 105 | 4 | 1 |
| | NEW YORK (AI | L)2 | 0 | 3.43 | 11 | 6 | 0 | 0 | 0 | 42.0 | 41 | 16 | 16 | 7 | 3 | 20 | 1 | 34 | 3 | 0 |
| AL To | tals | 26 | 23 | 4.33 | 172 | 56 | 1 | 0 | 2 | 463.2 | 487 | 241 | 219 | 51 | 21 | 217 | 16 | 333 | 11 | 4 |
| NL To | tals | 8 | 12 | 5.36 | 44 | 19 | 0 | 0 | 0 | 132.2 | 134 | 90 | 79 | 12 | 5 | 66 | 5 | 132 | 4 | 2 |
| ML To | tals | 34 | 35 | 4.50 | 216 | 75 | 1 | 0 | 2 | 596.1 | 621 | 331 | 298 | 63 | 26 | 283 | 21 | 465 | 15 | 6 |

CAREER TRANSACTIONS

2001— Selected by the Tampa Bay Devil Rays organization in the 34th round of the June draft. **2004**— Traded to the Toronto Blue Jays for catcher Kevin Cash, December 12. **2005**— Traded to the Oakland Athletics for a player to be named later (outfielder Dustin Majewski on December 8), December 5. **2008**— On disabled list, March 19 to April 7; included rehabilitation assignment to Sacramento, April 3 to 7. Traded to the Chicago Cubs with pitcher Rich Harden for pitcher Sean Gallagher, catcher Josh Donaldson, infielder Eric Patterson and outfielder Mutton, July 8. **2009**— Released, April 5; signed by the San Diego Padres to a minor league contract, April 16. Claimed off waivers by the New York Yankees, August 6. **2010**— Released, March 25; signed by the Oakland Athletics, March 29.

| | DIVISION SERIES RECORD | | | | | | | | | | | | | | | | | | |
|------|---------------------------------|---|---|-----|---|----|--------|--------|----------|---|---|----|----|----|----|-----|----|----|----|
| Year | Club/Opp. | w | L | ERA | G | GS | CG SHO | sv | IP | н | R | ER | HR | HB | BB | IBB | so | WP | BK |
| 2006 | OAK vs. MIN | | | | | | (| Did no | t pitch) | | | | | | | | | | |
| 2009 | 009 NYY vs. MIN (Did not pitch) | | | | | | | | | | | | | | | | | | |

| | LEAGUE CHAMPIONSHIP SERIES RECORD | | | | | | | | | | | | | | | | | | |
|------------------|-----------------------------------|---|------|---|----|----|-----|----|-----|---|---|----|----|----|----|-----|----|----|----|
| Year Club/Opp. | W | L | ERA | G | GS | CG | SHO | sv | IP | н | R | ER | HR | HB | BB | IBB | so | WP | BK |
| 2006 OAK vs. DET | 0 | 0 | 0.00 | 3 | 0 | 0 | 0 | 0 | 3.1 | 2 | 0 | 0 | 0 | 0 | 3 | 1 | 1 | 0 | 0 |
| 2009 NYY vs. LAA | 0 | 0 | 0.00 | 1 | 0 | 0 | 0 | 0 | 1.0 | 0 | 0 | 0 | 0 | 0 | 0 | 0 | 0 | 0 | 0 |
| Totals | 0 | 0 | 0.00 | 4 | 0 | 0 | 0 | 0 | 4.1 | 2 | 0 | 0 | 0 | 0 | 3 | 1 | 1 | 0 | 0 |

WORLD SERIES RECORD W L ERA G GS CG SHO SV H R ER HR HB BB IBB SO WP BK Year Club/Opp. IP 2009 NYY vs. PHI (Did not pitch)

| | | | ν | 'S. | TH | ΕA | MERICAN | N LE/ | ٩G | U | | | |
|-------|---|---|---|-----|------|----|-------------|-------|----|---|---|----|---------|
| 2009 | | | | | | | CAREER | | | | | | |
| ERA | W | L | S | G | IP | ER | vs. TEAM | ERA | W | L | S | G | IP ER |
| - | 0 | 0 | 0 | 0 | 0.0 | 0 | Baltimore | 4.97 | 0 | 1 | 0 | 5 | 12.2 7 |
| _ | 0 | 0 | 0 | 0 | 0.0 | 0 | Boston | 2.64 | 1 | 1 | 0 | 15 | 30.2 9 |
| 0.00 | 0 | 0 | 0 | 1 | 2.2 | 0 | Chicago | 1.27 | 1 | 0 | 0 | 8 | 21.1 3 |
| _ | 0 | 0 | 0 | 0 | 0.0 | 0 | Cleveland | 5.12 | 2 | 2 | 1 | 11 | 31.2 18 |
| _ | 0 | 0 | 0 | 0 | 0.0 | 0 | Detroit | 1.72 | 3 | 0 | 0 | 7 | 15.2 3 |
| 2.70 | 1 | 0 | 0 | 1 | 6.2 | 2 | Kansas City | 2.86 | 4 | 2 | 0 | 12 | 44.0 14 |
| 11.74 | 0 | 1 | 0 | 2 | 7.2 | 10 | Los Angeles | 5.40 | 3 | 3 | 0 | 19 | 58.1 35 |
| - | 0 | 0 | 0 | 0 | 0.0 | 0 | Minnesota | 4.08 | 2 | 1 | 0 | 5 | 17.2 8 |
| _ | 0 | 0 | 0 | 0 | 0.0 | 0 | New York | 1.96 | 1 | 0 | 0 | 10 | 18.1 4 |
| 0.00 | 0 | 0 | 0 | 1 | 4.1 | 0 | Oakland | 9.45 | 0 | 1 | 0 | 4 | 6.2 7 |
| 4.40 | 1 | 1 | 0 | 3 | 14.1 | 7 | Seattle | 4.82 | 3 | 3 | 0 | 15 | 52.1 28 |
| 1.23 | 0 | 0 | 0 | 2 | 7.1 | 1 | Tampa Bay | 3.43 | 1 | 2 | 0 | 6 | 21.0 8 |
| 2.31 | 1 | 0 | 0 | 2 | 11.2 | 3 | Texas | 5.37 | 4 | 6 | 0 | 21 | 62.0 37 |
| 4.76 | 1 | 0 | 0 | 3 | 11.1 | 6 | Toronto | 4.22 | 1 | 0 | 0 | 14 | 32.0 15 |

| | | | \ | <u>/S</u> | TH | E١ | NATIONAI | L LE/ | ٩G | UE | | | | |
|-------|---|---|---|-----------|------|----|---------------|-------|----|----|---|----|------|----|
| 2009 | | | | | | | CAREER | | | | | | | |
| ERA | W | L | S | G | IP | ER | vs. TEAM | ERA | W | L | S | G | IP | ER |
| 6.16 | 0 | 1 | 0 | 4 | 19.0 | 13 | Arizona | 6.75 | 0 | 1 | 0 | 6 | 21.1 | 16 |
| 16.20 | 0 | 1 | 0 | 1 | 3.1 | 6 | Atlanta | 8.53 | 0 | 1 | 0 | 3 | 6.1 | 6 |
| 8.31 | 0 | 1 | 0 | 1 | 4.1 | 4 | Chicago | 8.31 | 0 | 1 | 0 | 1 | 4.1 | 4 |
| _ | 0 | 0 | 0 | 0 | 0.0 | 0 | Cincinnati | 5.19 | 0 | 1 | 0 | 2 | 8.2 | 5 |
| 1.10 | 1 | 1 | 0 | 3 | 16.1 | 2 | Colorado | 1.93 | 1 | 1 | 0 | 5 | 23.1 | 5 |
| 4.50 | 0 | 1 | 0 | 1 | 6.0 | 3 | Florida | 5.19 | 2 | 3 | 0 | 8 | 17.1 | 10 |
| 2.57 | 0 | 1 | 0 | 1 | 7.0 | 2 | Houston | 4.20 | 0 | 1 | 0 | 4 | 15.0 | 7 |
| 10.13 | 0 | 2 | 0 | 2 | 10.2 | 12 | Los Angeles | 10.03 | 0 | 2 | 0 | 3 | 11.2 | 13 |
| 16.20 | 0 | 0 | 0 | 1 | 1.2 | 3 | Milwaukee | 8.44 | 1 | 0 | 0 | 5 | 5.1 | 5 |
| _ | 0 | 0 | 0 | 0 | 0.0 | 0 | New York | 33.75 | 0 | 1 | 0 | 2 | 1.1 | 5 |
| _ | 0 | 0 | 0 | 0 | 0.0 | 0 | Philadelphia | 0.00 | 0 | 0 | 0 | 2 | 2.1 | 0 |
| _ | 0 | 0 | 0 | 0 | 0.0 | 0 | Pittsburgh | 5.40 | 1 | 0 | 0 | 3 | 1.2 | 1 |
| _ | 0 | 0 | 0 | 0 | 0.0 | 0 | San Diego | 1.17 | 1 | 0 | 1 | 4 | 7.2 | 1 |
| 1.50 | 1 | 0 | 0 | 1 | 6.0 | 1 | San Francisco | 2.76 | 2 | 0 | 0 | 11 | 29.1 | 9 |
| _ | 0 | 0 | 0 | 0 | 0.0 | 0 | St. Louis | 9.82 | 0 | 1 | 0 | 3 | 7.1 | 8 |
| 1.29 | 0 | 0 | 0 | 1 | 7.0 | 1 | Washington | 7.00 | 0 | 0 | 0 | 2 | 9.0 | 7 |

| | MONTHLY BREAKDOWN | | | | | | | | | | | | | |
|------|-------------------|---|---|---|------|----|-----------|------|---|---|---|----|-------|----|
| 2009 | | | | | | | CAREER | | | | | | | |
| ERA | W | L | S | G | IP | ER | by MONTH | ERA | W | L | S | G | IP | ER |
| _ | 0 | 0 | 0 | 0 | 0.0 | 0 | March | 0.00 | 0 | 0 | 0 | 1 | 0.1 | 0 |
| 0.00 | 0 | 0 | 0 | 1 | 5.0 | 0 | April | 2.50 | 4 | 4 | 0 | 21 | 75.2 | 21 |
| 5.45 | 2 | 3 | 0 | 6 | 34.2 | 21 | May | 4.06 | 7 | 6 | 1 | 32 | 113.0 | 51 |
| 5.23 | 2 | 3 | 0 | 6 | 31.0 | 18 | June | 5.29 | 7 | 8 | 1 | 41 | 114.0 | 67 |
| 4.31 | 0 | 3 | 0 | 6 | 31.1 | 15 | July | 4.53 | 4 | 8 | 0 | 37 | 89.1 | 45 |
| 5.71 | 1 | 1 | 0 | 6 | 17.1 | 11 | August | 4.72 | 6 | 4 | 0 | 39 | 101.0 | 53 |
| 3.71 | 1 | 0 | 0 | 5 | 26.2 | 11 | September | 5.47 | 5 | 5 | 0 | 42 | 98.2 | 60 |
| 0.00 | 0 | 0 | 0 | 1 | 1.1 | 0 | October | 2.08 | 1 | 0 | 0 | 3 | 4.1 | 1 |

PITCHING BREAKDOWN

| 2009 | | | | | | | CAREER | | | | | | |
|------|---|----|---|----|-------|----|---------------|------|----|----|---|-----|-----------|
| ERA | W | L | S | G | IP | ER | by CATEGORY | ERA | W | L | S | G | IP EF |
| 5.00 | 3 | 6 | 0 | 15 | 66.2 | 37 | Home | 4.18 | 19 | 17 | 1 | 102 | 288.1 134 |
| 4.35 | 3 | 4 | 0 | 16 | 80.2 | 39 | Road | 4.79 | 15 | 18 | 1 | 114 | 308.0 164 |
| 5.40 | 2 | 3 | 0 | 11 | 46.2 | 28 | Day | 4.74 | 10 | 9 | 2 | 69 | 167.0 88 |
| 4.29 | 4 | 7 | 0 | 20 | 100.2 | 48 | Night | 4.40 | 24 | 26 | 0 | 147 | 429.1 210 |
| 5.03 | 4 | 7 | 0 | 15 | 82.1 | 46 | Pre-All Star | 4.07 | 20 | 19 | 2 | 108 | 333.2 151 |
| 4.15 | 2 | 3 | 0 | 16 | 65.0 | 30 | Post-All Star | 5.04 | 14 | 16 | 0 | 108 | 262.2 147 |
| 4.76 | 5 | 10 | 0 | 25 | 134.1 | 71 | Starter | 4.72 | 21 | 28 | 0 | 75 | 409.2 215 |
| 3.46 | 1 | 0 | 0 | 6 | 13.0 | 5 | Reliever | 4.00 | 13 | 7 | 2 | 141 | 186.2 83 |
| | | | | | | | | | | | | | |

| | Angel Stadium 7.67 2 2 0 12 31.2 27 | | | | | | | | | | | | | |
|---|-------------------------------------|--|--|--|--|--|--|--|--|--|--|--|--|--|
| AT&T Park 5.06 0 0 5 10 Camden Yards 4.05 0 1 0 2 6 Chase Field 6.91 0 0 4 14. Coliseum 3.61 12 9 1 59 169. Comerica Park 2.31 1 0 0 4 11 Coors Field 0.66 1 0 3 13 Dodger Stadium 9.53 0 1 0 1 55 Fenway Park 4.12 0 1 0 9 19 Kauffman Stadium 2.35 1 1 0 6 15 Land Shark Stadium 0.00 1 0 2 5 Miller Park 4.91 1 0 4 3 Minute Maid Park 4.85 0 1 0 3 13 |) 27 | | | | | | | | | | | | | |
| Camden Yards 4.05 0 1 0 2 6. Chase Field 6.91 0 0 4 14. Coliseum 3.61 12 9 1 59 169. Comerica Park 2.31 1 0 0 4 11. Coors Field 0.66 1 0 3 13. Dodger Statium 9.53 0 1 0 1 5. Fenway Park 4.12 0 1 0 9 19. Kauffman Stadium 2.35 1 1 0 6 15. Land Shark Stadium 0.00 1 0 1 2.5. Miller Park 4.91 1 0 0 1 2.5. Miller Park 4.91 1 0 4 3. 3. 3.3. 3.3. 3.3. 3.3. 3.3. 3.4. 3.4. 3.4. 3.5. 3.3. 3.5. 3.3. 3.3. 3.3. 3.3. 3.3. 3.3. 3.3. 3.3. < | - 41 | | | | | | | | | | | | | |
| Chase Field 6.91 0 0 4 14. Coliseum 3.61 12 9 1 59 169. Comerica Park 2.31 1 0 0 4 14. Coors Field 0.66 1 0 0 3 13. Dodger Stadium 9.53 0 1 0 9 192. Kauffman Stadium 2.35 1 1 0 6 15. Land Shark Stadium 0.00 1 0 0 1 2 5. Milter Park 4.12 0 1 0 1 2 5. Milter Park 4.91 1 0 0 1 2 5. Milter Park 4.91 1 0 4 3. 3. 3. 3. 3. 3. 3. 3. 3. 3. 3. 3. 3. 3. 3. 3. 3. 3. <td< td=""><td>26</td></td<> | 26 | | | | | | | | | | | | | |
| Coliseum 3.61 12 9 1 59 169. Comerica Park 2.31 1 0 0 4 11 Coors Field 0.66 1 0 0 3 13 Dodger Stadium 9.53 0 1 0 1 5 Fenway Park 4.12 0 1 0 9 19 Kauffman Stadium 2.35 1 1 0 6 15 Land Shark Stadium 0.00 1 0 1 2.5 Miller Park 4.91 1 0 0 4 5 Minute Maid Park 4.91 1 0 0 4 3 Nationals Park 1.29 0 0 1 7 | 23 | | | | | | | | | | | | | |
| Comerica Park 2.31 1 0 0 4 11 Coors Field 0.66 1 0 0 3 13 Dodger Stadium 9.53 0 1 0 1 5 Fenway Park 4.12 0 1 0 9 19 Kauffman Stadium 2.35 1 1 0 6 15 Land Shark Stadium 0.00 1 0 0 1 2 Miller Park 4.91 1 0 0 4 5 Minute Maid Park 4.85 0 1 0 3 13 | 1 11 | | | | | | | | | | | | | |
| Coors Field 0.66 1 0 0 3 1 Dodger Stadium 9.53 0 1 0 1 5 Fenway Park 4.12 0 1 0 9 19: Kauffman Stadium 2.35 1 1 0 6 15 Land Shark Stadium 0.00 1 0 1 2.5 Miller Park 4.91 1 0 0 4 3.2 Miluter Maid Park 4.85 0 1 0 3 13. Nationals Park 1.29 0 0 1 7.7 | 1 68 | | | | | | | | | | | | | |
| Dodger Stadium 9.53 0 1 0 1 5. Fernway Park 4.12 0 1 0 9 19.: Kauffman Stadium 2.35 1 1 0 6 15. Land Shark Stadium 0.00 1 0 1 2.5 Metrodome 10.80 0 1 0 2 5.1 Miller Park 4.91 1 0 4 3.: Minute Maid Park 4.85 0 1 3 13. Nationals Park 1.29 0 0 1 7 7 | 23 | | | | | | | | | | | | | |
| Ferway Park 4.12 0 1 0 9 19:: Kauffman Stadium 2.35 1 1 0 6 15. Land Shark Stadium 0.00 1 0 0 1 2.5 Metrodome 10.80 0 1 0 2 5.1 Miller Park 4.91 1 0 0 4 3.2 Minute Maid Park 4.85 0 1 0 3 13.3 Nationals Park 1.29 0 0 1 7 | 21 | | | | | | | | | | | | | |
| Kauffman Stadium 2.35 1 1 0 6 15. Land Shark Stadium 0.00 1 0 0 1 2.35 Metrodome 10.80 0 1 0 2 5.1 Miller Park 4.91 1 0 0 4 3.2 Minute Maid Park 4.85 0 1 0 3 13.1 Nationals Park 1.29 0 0 1 7.1 | 26 | | | | | | | | | | | | | |
| Land Shark Stadium 0.00 1 0 0 1 2 Metrodome 10.80 0 1 0 2 5. Miller Park 4.91 1 0 0 4 3. Minute Maid Park 4.85 0 1 0 3 13. Nationals Park 1.29 0 0 1 7.5 | 29 | | | | | | | | | | | | | |
| Metrodome 10.80 0 1 0 2 5. Miller Park 4.91 1 0 0 4 3. Minute Maid Park 4.85 0 1 0 3 13. Nationals Park 1.29 0 0 1 7.5 | 14 | | | | | | | | | | | | | |
| Miller Park 4.91 1 0 0 4 3.3 Minute Maid Park 4.85 0 1 0 3 13.1 Nationals Park 1.29 0 0 1 7.1 | | | | | | | | | | | | | | |
| Minute Maid Park 4.85 0 1 0 3 13.1 Nationals Park 1.29 0 0 1 7.1 | | | | | | | | | | | | | | |
| Nationals Park 1.29 0 0 0 1 7. | 22 | | | | | | | | | | | | | |
| |) 7 | | | | | | | | | | | | | |
| Original Yankee Stadium 2 57 1 0 0 6 14 |) 1 | | | | | | | | | | | | | |
| |) 4 | | | | | | | | | | | | | |
| PETCO Park 5.48 2 6 1 13 47.1 | 2 29 | | | | | | | | | | | | | |
| PNC Park 0.00 0 0 0 1 0.1 | 20 | | | | | | | | | | | | | |
| Progressive Field 4.05 0 2 0 6 20.1 |) 9 | | | | | | | | | | | | | |
| Rangers Ballpark 6.03 2 4 0 12 31. | 1 21 | | | | | | | | | | | | | |
| Rogers Centre 9.53 0 1 0 9 17. |) 18 | | | | | | | | | | | | | |
| Safeco Field 4.23 2 1 0 6 27.1 | 2 13 | | | | | | | | | | | | | |
| Shea Stadium 33.75 0 1 0 2 1. | 15 | | | | | | | | | | | | | |
| Tokyo Dome 0.00 0 0 0 1 0. | 10 | | | | | | | | | | | | | |
| Tropicana Field 3.63 3 1 0 18 44.1 | 2 18 | | | | | | | | | | | | | |
| Turner Field 0.00 0 0 2 3. |) () | | | | | | | | | | | | | |
| U.S. Cellular Field 1.54 1 0 0 4 11.1 | 2 2 | | | | | | | | | | | | | |
| Wrigley Field 6.86 2 2 0 14 21. | | | | | | | | | | | | | | |
| Yankee Stadium 3.04 2 0 0 6 26. | 29 | | | | | | | | | | | | | |

FIELDING STATISTICS

| Pitcher | | | | | | | |
|---------|-------|-----|----|----|----|-----|----|
| Year | Pct. | G | PO | Α | Е | TC | DP |
| 2003 | 1.000 | 15 | 4 | 2 | 0 | 6 | 0 |
| 2004 | .857 | 26 | 1 | 5 | 1 | 7 | 0 |
| 2005 | 1.000 | 5 | 0 | 4 | 0 | 4 | 0 |
| 2006 | .875 | 55 | 4 | 3 | 1 | 8 | 1 |
| 2007 | .977 | 34 | 22 | 20 | 1 | 43 | 1 |
| 2008 | .773 | 50 | 7 | 10 | 5 | 22 | 0 |
| 2009 | .943 | 31 | 12 | 21 | 2 | 35 | 2 |
| Totals | .920 | 216 | 50 | 65 | 10 | 125 | 4 |

GAUDIN'S CAREER HIGHS

Low Hit Complete Game: 4, July 28, 2007 at Seattle

Innings Pitched: 8.0 (four times), last: June 28, 2009 at Texas. As reliever: 5.0, September 18, 2003 at Boston

Strikeouts: 11, June 23, 2009 at Seattle; 11, September 30, 2007 vs. Los Angeles; 10, August 23, 2007 at Tampa Bay. As reliever: 4 (three), last: August 29, 2009 vs. Chicago

Longest Winning Streak: 5 (twice), last: May 8 to June 2, 2007

Longest Losing Streak: 5 (twice), July 12 to August 7.2007

Longest Scoreless Streak: 20.2, July 13 to September 9, 2006

EDWAR RAMIREZ

RIGHT-HANDED PITCHER

Height/Weight: 6-3 / 167 Bats/Throws: Right / Right Birthdate: March 28, 1981 **Opening Day Age: 29** Birthplace/Resides: El Cerdado, Dominican Republic / El Cerdado, Dominican Republic Major League Service: 1 year, 130 days Obtained: Acquired from the Texas Rangers for minor league infielder Gregorio Petit, March 24, 2010 Contract Status: First year of a one-year contract through 2010.

CAREER HIGHLIGHTS

Has spent parts of each of the last three seasons with the New York Yankees and is 6-2 with two saves and a 5.22 ERA in 96 career appearances...tabbed by Baseball America as the top relief pitcher on their All-Minor League All-Star team in 2007 and also as having the Yankees organization's "Best Changeup"...was originally signed by the Angels as a non-drafted free agent, Feb. 6, 2001 and pitched for two seasons in their farm system before being released in the Spring of 2004...did not pitch that year and spent parts of the 2005 and 2006 seasons pitching in independent leagues...made 25 appearances with Edinburg of the Independent United League in 2006 and led the league with 16 saves.

59

2009 HIGHLIGHTS

Made 20 relief appearances with the Yankees, posting a 5.73 ERA with no decisions over two stints (April 6-May 19, Sept. 1-Oct. 4)...opponents batted .281, including .302 (16 for 53) by left-handed hitters and .250 (9 for 36) by right-handers...13 of his 20 appearances were scoreless...stranded 14 of 21 inherited runners (66.7%)...retired 11 of 20 first batters faced (55.0%)...appeared in consecutive games once and three straight games once (May 4-6)...nine of his 15 runs allowed came via the home run... appeared on his first career Opening Day roster made his season debut in an April 8 loss at Baltimore, tossing 1.1 scoreless inning...recorded his 100th career strikeout (Shin-Soo Choo) in fourth inning of an April 18 loss vs. Cleveland...tossed a career-high 3.1 innings in a May 9 loss at Baltimore (4 h, 3 er, 2 so, 2 hr)...was optioned to Triple-A Scranton/Wilkes-Barre May 19 when Brian Bruney was reinstated from the 15-day disabled list...recalled from Scranton/WB on Sept. 1 and held opponents scoreless in three of his five September outings...in 29 overall relief appearances with Scranton/WB, was 1-5 with four saves and a 3.18 ERA...pitched at least 2.0 innings in 16 of his outings...following the All-Star break, went 1-1 with one save and a 1.57 ERA in 14 appearances with only six walks and 26 strikeouts... made three regular season appearances with Licev in the Dominican Winter League following the season, allowing one earned run in 2.2 innings with no decisions...also made three relief appearance in the DWL playoffs, allowing three earned runs in 2.1IP with four strikeouts and no walks.

CAREER

2008—Was 5-1 with one save and a 3.90 ERA in a career-high 55 relief appearances over two stints with the Yankees (April 18-19 and April 29-Sept. 28)...opponents batted .215, including .229 by lefthanded hitters and .195 by right-handers...retired 40 of 54 first batters faced (72.2%)...stranded 26 of 40 inherited runners (65.0%)...averaged 10.25 strikeouts per nine innings, leading Yankees relievers and ranking seventh among AL relievers...posted a 1.33 ERA when working on one or no days' rest...owned a 6.35 ERA when receiving two or more days of rest...made two appearances in which he allowed four earned runs without retiring a batter each time (June 3 vs. Toronto and Aug. 9 at Los Angeles-AL)...in his 53 other appearances, combined for a 2.60 ERA...pitched to a 59.40 ERA (11 er in 1.2 ip) against the Angels and a 2.18 ERA against all other Major League teams...was recalled from Triple-A Scranton/Wilkes-Barre April 18 and made his first appearance of the season that night at Baltimore, tossing 2.1 scoreless innings...was optioned back the next day and then recalled a second time April 29...did not allow a run in his first 21 relief appearances of the season with the Yankees and Triple-A Scranton/Wilkes-Barre...in his first 13 appearances with the Yankees, allowed 10 hits and six walks in 14.2 innings (15 so)...did not allow a run in eight appearances with Scranton/WB, going 1-0 and holding opponents to a .069 average over 9.0 innings...allowed his first run of the season (minors and Majors) May 31 at Minnesota, giving up a seventh-inning solo home run to record his first blown save of the season...was ejected by home plate umpire Mark Wegner July 30 vs. Baltimore after entering

the game and throwing one pitch to Kevin Millar...it marked his first career ejection...appealed a threegame suspension given by Major League Baseball July 31 and served a reduced two-game suspension from Sept. 15-16...had 12 consecutive scoreless outings from June 29-July 30, going 1-0 and allowing just one hit (13.1 ip, 3 bb, 17 so)...did not allow a run in 10 July appearances (11.1 ip)...held opponents hitless for 37 consecutive at-bats from July 3-Aug. 3...had the hitless streak snapped Aug. 3 vs. Los Angeles (AL)...surrendered a Mark Teixeira grand slam that tied the game but came away with the win after the Yankees scored six runs in the bottom of the frame... according to the Elias Sports Bureau, he became first Yankee in franchise history to be credited with a win while being charged with at least four runs with no more than 1.0 inning pitched...recorded his only loss Aug. 9 at Los Angeles (AL), allowing a career-high five runs without retiring any of the five batters he faced in the eighth.

2007—Was 1-1 with one save and an 8.14 ERA in 21 relief appearances over two stints with the Yankees (July 1-21; Aug. 15-Sept. 30)...opponents batted .286, including .342 against left-handed hitters and .239 against right-handed hitters...retired 12 of 20 first batters faced (60.0%) and prevented 10 of 19 inherited runners from scoring (53.6%)...struck out 31 batters in 21.0 innings and his strikeout per nine inning ratio of 13.3 was the best among all Major League pitchers with a minimum of 20 appearances... had his contract purchased from Triple-A Scranton/Wilkes-Barre on July 1...made his Major League debut July 3 vs. Minnesota, striking out the side in a perfect ninth inning...according to the Elias Sports Bureau, became the first Yankee to strike out each of the first three batters faced in his first Major League inning since Stan Bahnsen on Sept. 9, 1966 vs. Boston...earned his first Major League win July 6 vs. Los Angeles (AL), allowing two hits and one earned run in 1.1 innings (1 bb, 1 so)...suffered his first career blown save in the game...recorded his first Major League save Aug. 19 vs. Detroit, tossing 2.0 perfect innings (3 so)...struck out a career-high five batters Sept. 11 at Toronto...was on the Yankees' Division Series roster vs. Cleveland but did not make an appearance...was 4-0 with seven saves and a 0.70 ERA in 34 combined minor league relief appearances at Double-A Trenton and Scranton/WB... struck out 102 batters in 56.2 innings and allowed only one home run, averaging a minor league-best 16.2 strikeouts per nine innings (min: 50.0 ip)...tabbed by Baseball America as the top relief pitcher on their All-Minor League All-Star team...was 1-0 with six saves and a 0.90 ERA in 25 relief appearances over two stints for Scranton/WB, compiling a 19.1-inning scoreless stretch with 38 strikeouts over 13 outings from June 8-Aug. 2 (7 h, 1 bb)...pitched with the Tigres del Licey in the Dominican Winter League, appearing in three games without recording a decision (6.75 ERA)...following the season, was tabbed by Baseball America as having the organization's "Best Changeup".

2006—Began the season in the Angels organization, but was released March 31...made 25 appearances with Edinburg of the Independent United League, leading the league with 16 saves while posting a 1-1 record and a 1.07 ERA...recorded 46 strikeouts in 25.1 innings...ranked second in the league with 24 games finished...had his contract purchased by the Yankees July 9 and was added to the Single-A Tampa roster... in 19 relief appearances for Tampa, he went 4-1 with a 1.17 ERA and 47 strikeouts in 30.2 innings...limited opponents to a .133 batting average with no home runs and held right-handers to just .118...did not allow an earned run over his final 11 appearances, striking out 29 and walking only two in 18.1 innings...pitched with Tigres del Licey in the Dominican Winter League, allowing a 4.57 ERA without a decision.

2005—Posted a 2-2 record and 1.45 ERA in 43 relief appearances with Pensacola of the Independent Central League...recorded 93 strikeouts while walking only 15 batters in 62.0 innings...had his contract purchased by the Angels Sept. 1 and made one appearance for Triple-A Salt Lake (2.0 ip, 0 er).

2004—Did not play during the season after being released by the Angels March 31.

2003—Combined to post a 1-3 record with a 5.40 ERA in 10 games, five starts, with Single-A Rancho Cucamonga and Single-A Cedar Rapids in the Angels organization...began the season with Rancho and was 0-2 with an 8.10 ERA in four starts...was transferred to Cedar Rapids and made six appearances from Aug. 12-Sept. 1, going 1-1 with a 3.32 ERA.

2002—Made his professional debut with the Angels' rookie-league Arizona club, posting a 2-5 record with a 3.69 ERA in 13 games, seven starts...struck out 45 in 46.1 innings...made two appearances with Provo and allowed 10 er in 9.2 ip...was originally signed by the Angels as a non-drafted free agent on Feb. 6, 2001.

PERSONAL/MISCELLANEOUS

Edwar Ramirez...originally signed by Angels scout Leo Perez...attended Prof. Luis Guarionex Landestoy High School in the Dominican Republic...participated in the Yankees' donation of \$25,000 in cash, food and supplies to aid in hurricane relief in the Dominican Republic in Nov. 2007...was joined by Yankees Latin prospects and staff to distribute an additional \$10,000 donation in food and supplies to help rebuild a local school ravaged by the storm in Ramirez' hometown.

| | | | | | L | IFE | ТІМЕ | PI' | ГСН | ING F | RECO | ORD | 1 | | | | | | | |
|-------|------------------|---|---|------|----|-----|------|-----|-----|-----------|-------|-----|----|----|----|----|-----|-----|----|----|
| Year | Club | W | L | ERA | G | GS | CG S | вно | sv | IP | н | R | ER | HR | HB | BB | IBB | so | WP | BK |
| 2002 | AZL Angels | 2 | 5 | 3.69 | 13 | 7 | 0 | 0 | 0 | 46.1 | 47 | 22 | 19 | 1 | 4 | 13 | 0 | 45 | 1 | 0 |
| | Provo | 1 | 0 | 9.31 | 2 | 1 | 0 | 0 | 0 | 9.2 | 14 | 10 | 10 | 0 | 3 | 4 | 0 | 4 | 2 | 0 |
| 2003 | Rancho Cucamonga | 0 | 2 | 8.1 | 4 | 4 | 0 | 0 | 0 | 16.2 | 29 | 16 | 15 | 5 | 0 | 7 | 0 | 9 | 1 | 0 |
| | Cedar Rapids | 1 | 1 | 3.32 | 6 | 1 | 0 | 0 | 0 | 19.0 | 17 | 7 | 7 | 2 | 1 | 8 | 0 | 15 | 1 | 0 |
| 2004 | | | | | | | | | ([| Did not p | itch) | | | | | | | | | |
| 2005 | Pensacola (IND) | 2 | 2 | 1.45 | 43 | 0 | 0 | 0 | 11 | 62.0 | 37 | 12 | 10 | 4 | 8 | 15 | 2 | 93 | 4 | 1 |
| | Salt Lake | 0 | 0 | 0.00 | 1 | 0 | 0 | 0 | 0 | 2.0 | 0 | 0 | 0 | 0 | 0 | 0 | 0 | 2 | 0 | 0 |
| 2006 | Edinburg (IND) | 1 | 1 | 1.07 | 25 | 0 | 0 | 0 | 16 | 25.1 | 14 | 6 | 3 | 2 | 1 | 10 | - | 46 | 4 | 0 |
| | Tampa | 4 | 1 | 1.17 | 19 | 0 | 0 | 0 | 3 | 30.2 | 14 | 4 | 4 | 0 | 1 | 6 | 0 | 47 | 2 | 0 |
| 2007 | Trenton | 3 | 0 | 0.54 | 9 | 0 | 0 | 0 | 1 | 16.2 | 6 | 1 | 1 | 1 | 1 | 8 | 1 | 33 | 1 | 0 |
| | Scranton/WB | 1 | 0 | 0.90 | 25 | 0 | 0 | 0 | 6 | 40.0 | 20 | 4 | 4 | 0 | 3 | 14 | 0 | 69 | 3 | 1 |
| | NEW YORK (AL) | 1 | 1 | 8.14 | 21 | 0 | 0 | 0 | 1 | 21.0 | 24 | 19 | 19 | 6 | 3 | 14 | 2 | 31 | 4 | 0 |
| 2008 | Scranton/WB | 1 | 0 | 0.00 | 8 | 0 | 0 | 0 | 0 | 9.0 | 2 | 0 | 0 | 0 | 1 | 1 | 0 | 13 | 1 | 0 |
| | NEW YORK (AL) | 5 | 1 | 3.90 | 55 | 0 | 0 | 0 | 1 | 55.1 | 44 | 25 | 24 | 7 | 3 | 24 | 2 | 63 | 3 | 0 |
| 2009 | Scranton/WB | 1 | 5 | 3.18 | 29 | 0 | 0 | 0 | 4 | 51.0 | 39 | 19 | 18 | 3 | 0 | 16 | 0 | 62 | 8 | 0 |
| | NEW YORK (AL) | 0 | 0 | 5.73 | 20 | 0 | 0 | 0 | 0 | 22.0 | 25 | 15 | 14 | 6 | 0 | 18 | 0 | 22 | 1 | 0 |
| ML To | otals | 6 | 2 | 5.22 | 96 | 0 | 0 | 0 | 2 | 98.1 | 93 | 59 | 57 | 19 | 6 | 56 | 4 | 116 | 8 | 0 |

CAREER TRANSACTIONS

2001 — Signed by the Anaheim Angels organization as a non-drafted free agent, February 6. 2004 — Released, March 31. 2005 — Signed by the Los Angeles Angels to a minor league contract, September 1. 2006 — Released, March 31. Signed by the New York Yankees to a minor league contract, July 9. 2008 — On suspended list, September 15 to 16. 2010 — Traded to the Texas Rangers for cash, March 9. Traded to the Oakland Athletics for minor league infielder Gregorio Petit, March 25.

| | | | | | | DIV | ISION S | ERI | ES RE | COF | RD | | | | | | | | |
|------|-------------|---|---|-----|---|-----|---------|-----|------------|------|----|----|----|----|----|-----|----|----|----|
| Year | Club/Opp. | W | L | ERA | G | GS | CG SHO | sv | IP | Н | R | ER | HR | HB | BB | IBB | so | WP | BK |
| 2007 | NYY vs. CLE | | | | | | | (| Did not pi | tch) | | | | | | | | | |

| | | | ν | S. | ΤН | ΕA | MERICA | N LE | AG | UE | | | | |
|-------------|---|---|---|----|-----|----|--------------------|-------|----|----|---|----|------|----|
| 2009 ERA | w | | s | G | IP | ER | CAREER vs. TEAM | ERA | w | | s | G | IP | ER |
| 9.53 | 0 | 0 | 0 | 4 | 5.2 | 6 | Baltimore | 4.58 | 1 | 1 | 0 | 14 | 17.2 | 9 |
| 6.75 | 0 | 0 | 0 | 3 | 1.1 | 1 | Boston | 2.16 | 0 | 0 | 0 | 9 | 8.1 | 2 |
| 18.00 | 0 | 0 | 0 | 2 | 2.0 | 4 | Cleveland | 18.00 | 0 | 0 | 0 | 2 | 2.0 | 4 |
| _ | 0 | 0 | 0 | 0 | 0.0 | 0 | Chicago | 0.00 | 0 | 0 | 0 | 1 | 1.0 | 0 |
| 0.00 | 0 | 0 | 0 | 1 | 1.0 | 0 | Detroit | 2.89 | 0 | 0 | 1 | 8 | 9.1 | 3 |
| - | 0 | 0 | 0 | 0 | 0.0 | 0 | Kansas City | 0.00 | 0 | 0 | 0 | 4 | 3.2 | 0 |
| 0.00 | 0 | 0 | 0 | 1 | 1.2 | 0 | Los Angeles | 18.90 | 2 | 1 | 0 | 6 | 6.2 | 14 |
| 3.86 | 0 | 0 | 0 | 3 | 2.1 | 1 | Minnesota | 2.57 | 0 | 0 | 1 | 9 | 7.0 | 2 |
| _ | 0 | 0 | 0 | 0 | 0.0 | 0 | New York | - | 0 | 0 | 0 | 0 | 0.0 | 0 |
| 0.00 | 0 | 0 | 0 | 1 | 1.1 | 0 | Oakland | 0.00 | 0 | 0 | 0 | 4 | 5.1 | 0 |
| - | 0 | 0 | 0 | 0 | 0.0 | 0 | Seattle | 0.00 | 1 | 0 | 0 | 4 | 4.2 | 0 |
| 2.25 | 0 | 0 | 0 | 3 | 4.0 | 1 | Tampa Bay | 9.64 | 1 | 0 | 0 | 11 | 9.1 | 10 |
| - | 0 | 0 | 0 | 0 | 0.0 | 0 | Texas | 0.00 | 1 | 0 | 0 | 4 | 5.1 | 0 |
| 3.38 | 0 | 0 | 0 | 2 | 2.2 | 1 | Toronto | 8.00 | 0 | 0 | 0 | 12 | 9.0 | 8 |

| BALLPAR | RK B | RE. | AK | DC | W | N | |
|-------------------------|-------|-----|----|----|----|------|----|
| | ERA | W | L | S | G | IP | ER |
| Angel Stadium | 30.38 | 0 | 1 | 0 | 3 | 2.2 | ç |
| Camden Yards | 3.97 | 1 | 1 | 0 | 7 | 11.1 | Ę |
| Coliseum | 0.00 | 0 | 0 | 0 | 1 | 1.0 | (|
| Comerica Park | 5.06 | 0 | 0 | 0 | 5 | 5.1 | 3 |
| Fenway Park | 6.75 | 0 | 0 | 0 | 3 | 2.2 | 2 |
| Kauffman Stadium | 0.00 | 0 | 0 | 0 | 1 | 0.2 | (|
| Metrodome | 2.70 | 0 | 0 | 1 | 4 | 3.1 | |
| Minute Maid Park | 0.00 | 0 | 0 | 0 | 2 | 2.0 | (|
| Original Yankee Stadium | 4.85 | 4 | 0 | 1 | 41 | 42.2 | 23 |
| PNC Park | 27.00 | 0 | 0 | 0 | 1 | 0.1 | 1 |
| Rangers Ballpark | 0.00 | 0 | 0 | 0 | 2 | 2.1 | (|
| Rogers Centre | 0.00 | 0 | 0 | 0 | 6 | 6.0 | (|
| Shea Stadium | 0.00 | 0 | 0 | 0 | 1 | 1.0 | (|
| Tropicana Field | 7.71 | 1 | 0 | 0 | 5 | 4.2 | 4 |
| Yankee Stadium | 6.57 | 0 | 0 | 0 | 14 | 12.1 | ç |

VS. THE NATIONAL LEAGUE

| 2009 ERA | w | L | s | G | IP | FR | CAREER vs. TEAM | ERA | w | L | s | G | IP | ER |
|-------------|---|---|---|---|-----|----|--------------------|-------|---|---|---|---|-----|----|
| _ | | 0 | 0 | 0 | 0.0 | | Cincinnati | 0.00 | 0 | 0 | 0 | 1 | 1.0 | 0 |
| _ | 0 | 0 | 0 | 0 | 0.0 | 0 | Houston | 0.00 | 0 | 0 | 0 | 2 | 2.0 | 0 |
| _ | 0 | 0 | 0 | 0 | 0.0 | 0 | New York | 4.91 | 0 | 0 | 0 | 3 | 3.2 | 2 |
| _ | 0 | 0 | 0 | 0 | 0.0 | 0 | Pittsburgh | 27.00 | 0 | 0 | 0 | 1 | 0.1 | 1 |
| - | 0 | 0 | 0 | 0 | 0.0 | 0 | San Diego | 9.00 | 0 | 0 | 0 | 1 | 2.0 | 2 |

| | | | | Μ | ON | TH | ILY BREA | AKDO | w | N | | | | |
|-------------|---|---|---|---|-----|----|--------------------|------|---|---|---|----|------|----|
| 2009 ERA | W | L | s | G | IP | ER | CAREER by MONTH | ERA | w | L | s | G | IP | ER |
| 6.48 | 0 | 0 | 0 | 7 | 8.1 | 6 | April | 4.26 | 0 | 0 | 0 | 10 | 12.2 | 6 |
| 4.00 | 0 | 0 | 0 | 8 | 9.0 | 4 | May | 2.18 | 1 | 0 | 0 | 19 | 20.2 | 5 |
| _ | 0 | 0 | 0 | 0 | 0.0 | 0 | June | 7.36 | 0 | 0 | 0 | 11 | 11.0 | 9 |
| _ | 0 | 0 | 0 | 0 | 0.0 | 0 | July | 2.63 | 2 | 0 | 0 | 13 | 13.2 | 4 |
| - | 0 | 0 | 0 | 0 | 0.0 | 0 | August | 5.23 | 2 | 1 | 2 | 20 | 20.2 | 12 |
| 7.71 | 0 | 0 | 0 | 5 | 4.2 | 4 | September | 9.61 | 1 | 1 | 0 | 23 | 19.2 | 21 |

| | | | | P | ITC | HI | NG BREA | (DO | W | N | | | |
|-------------|---|---|---|----|------|----|-----------------------|------|---|---|---|----|---------|
| 2009 ERA | W | L | s | G | IP | ER | CAREER by CATEGORY | ERA | W | L | s | G | IP ER |
| 6.57 | 0 | 0 | 0 | 14 | 12.1 | 9 | Home | 5.24 | 4 | 0 | 1 | 55 | 55.0 32 |
| 4.66 | 0 | 0 | 0 | 6 | 9.2 | 5 | Road | 5.19 | 2 | 2 | 1 | 41 | 43.1 25 |
| 9.64 | 0 | 0 | 0 | 6 | 4.2 | 5 | Day | 6.21 | 3 | 1 | 1 | 32 | 33.1 23 |
| 4.67 | 0 | 0 | 0 | 14 | 17.1 | 9 | Night | 4.71 | 3 | 1 | 1 | 64 | 65.0 34 |
| 5.19 | 0 | 0 | 0 | 15 | 17.1 | 10 | Pre-ASG | 3.59 | 3 | 0 | 0 | 46 | 52.2 21 |
| 7.71 | 0 | 0 | 0 | 5 | 4.2 | 4 | Post-ASG | 7.09 | 3 | 2 | 2 | 50 | 45.2 36 |
| _ | 0 | 0 | 0 | 0 | 0.0 | 0 | Starter | _ | 0 | 0 | 0 | 0 | 0.0 0 |
| 5.73 | 0 | 0 | 0 | 20 | 22.0 | 14 | Reliever | 5.22 | 6 | 2 | 2 | 96 | 98.1 57 |

FIELDING STATISTICS

| Pitcher | | | | | | | |
|---------|-------|----|----|---|---|----|----|
| Year | Pct. | G | PO | Α | Е | тс | DP |
| 2007 | 1.000 | 21 | 2 | 2 | 0 | 4 | 0 |
| 2008 | 1.000 | 55 | 4 | 3 | 0 | 7 | 0 |
| 2009 | 1.000 | 20 | 1 | 2 | 0 | 3 | 0 |
| Totals | 1.000 | 96 | 7 | 7 | 0 | 14 | 0 |

RAMIREZ' CAREER BESTS

Low Hit Complete Game: None

Innings Pitched: 3.1, May 9, 2009 at Baltimore Strikeouts: 5, September 11, 2007 at Toronto Longest Winning Streak: 3, May 25 to Aug. 3, 2008

Longest Losing Streak: 1 (twice), August 9, 2008 Longest Scoreless Streak: 16.1, September 29, 2007 to May 31, 2008

BRETT ANDERSON

LEFT-HANDED PITCHER

 Height/Weight: 6-4 / 233
 Bats/Throws: Left / Left

 Birthdate: February 1, 1988
 Opening Day Age: 22

 Birthplace/Resides: Midland, Texas / Stillwater, Oklahoma

 Major League Service: 1 year

Obtained: Acquired from the Arizona Diamondbacks with pitchers Dana Eveland and Greg Smith, infielder Chris Carter and outfielders Aaron Cunningham and Carlos Gonzalez for pitchers Dan Haren and Connor Robertson, December 14, 2007

Contract Status: First year of a one-year contract through 2010.

CAREER HIGHLIGHTS

Was one of six players acquired from the Arizona Diamondbacks in the Dan Haren trade following the 2007 season and made his Major League debut with the A's in 2009 at the age of 21...set an Oakland rookie record and led ML rookies with 150 strikeouts...was named American League Rookie of the Month in September, 2009...pitched in the 2008 All-Star Futures Game and for Team USA in the Summer Olympics in Beijing, China...was tabbed as the A's number one prospect by *Baseball America* following the 2008 season...was originally drafted by Arizona in the 2nd round of the 2006 draft but did not sign until September...made his professional debut in 2007 and ranked third in the Diamondbacks farm system in wins and ERA.

2009 HIGHLIGHTS

Was one of two 21-year olds to spend the season in the A's starting rotation...set an Oakland rookie record with 150 strikeouts...led the A's pitching staff in strikeouts and wins (11) and finished second in starts (30)...compiled an 11-11 record and 4.06 ERA...led all Major League rookies in strikeouts... tied for third among American League rookies in games started, ranked fourth in innings pitched (175.1) and tied for fourth in wins...his strikeouts broke the previous Oakland rookie record of 141 set by Rick Langford in 1977...is one of four 21-year olds in Oakland history to win 10 or more games...was 3-7 with a 5.74 ERA, .304 opponents batting average and 13 home runs allowed over his first 13 starts... then went 8-4 with a 2.96 ERA, .237 opponents batting average and seven home runs over his final 17 starts, beginning June 29...his ERA from June 29 through the end of the season was fourth best in the AL.

| | | | | | L | IFE | TIME | E Pl' | ГСН | ING F | RECO | ORD | 1 | | | | | | | |
|-------|------------|----|----|------|----|-----|------|-------|-----|-------|------|-----|----|----|----|----|-----|-----|----|----|
| Year | Club | w | L | ERA | G | GS | CGS | SHO | sv | IP | н | R | ER | HR | HB | BB | IBB | SO | WP | BK |
| 2007 | South Bend | 8 | 4 | 2.21 | 14 | 14 | 0 | 0 | 0 | 81.1 | 76 | 26 | 20 | 3 | 2 | 10 | 0 | 85 | 6 | 0 |
| | Visalia | 3 | 3 | 4.85 | 9 | 9 | 0 | 0 | 0 | 39.0 | 50 | 23 | 21 | 6 | 1 | 11 | 0 | 40 | 1 | 2 |
| 2008 | Stockton | 9 | 4 | 4.14 | 14 | 13 | 0 | 0 | 0 | 74.0 | 68 | 35 | 34 | 5 | 4 | 18 | 0 | 80 | 5 | 1 |
| | Midland | 2 | 1 | 2.61 | 6 | 6 | 0 | 0 | 0 | 31.0 | 27 | 10 | 9 | 3 | 1 | 9 | 0 | 38 | 0 | 1 |
| 2009 | OAKLAND | 11 | 11 | 4.06 | 30 | 30 | 1 | 1 | 0 | 175.1 | 180 | 94 | 79 | 20 | 3 | 45 | 1 | 150 | 0 | 1 |
| ML To | otals | 11 | 11 | 4.06 | 30 | 30 | 1 | 1 | 0 | 175.1 | 180 | 94 | 79 | 20 | 3 | 45 | 1 | 150 | 0 | 1 |
| | | | | | | | | | | | | | | | | | | | | |

2006 — Selected by the Arizona Diamondbacks organization in the 2nd round of the First-Year Player Draft. **2007** — Traded to the Oakland Athletics with pitchers Dana Eveland and Greg Smith, infielder Chris Carter and outfielders Aaron Cunningham and Carlos Gonzalez for pitchers Dan Haren and Connor Robertson, December 14.

CAREER TRANSACTIONS

2010 CLIPS

Quirky game-day rituals work for A's left-hander Brett Anderson

By Joe Stiglich, Oakland Tribune, 2/26/2010

Call Brett Anderson superstitious or ritualistic or a plain old creature of habit.

Whatever the label, the A's left-hander won't dispute he's one of the major leagues' quirkiest characters.

Consider the pattern of behavior that marks every Anderson outing.

He tosses the ball in his left hand a certain number of times before every pitch. While sitting in the dugout between innings, he drinks water from the same part of the cup with every sip, then makes sure the cup is placed in its proper spot next to him.

When Anderson leaves the clubhouse before a start, the label on the lip balm in his locker has to be facing out. He recently found out that Blistex stopped making the brand he likes, but that's a problem for another day.

"I've been doing this ever since high school," Anderson said. "It's evolved to different things. One thing I think will work, but one thing will go by the wayside. It's been ever-changing. But it's been ever since I started pitching competitively."

Then he smiles, clearly in tune with how amusing it all sounds.

"I'm a weird guy."

But baseball is a game marked by habitual behavior.

Many players avoid touching the baseline as they come on and off the field. Nomar Garciaparra, a teammate of Anderson's last season, rapidly readjusts his batting gloves after every pitch.

Anderson's teammates respect his idiosyncrasies but also find the humor in them.

"Sometimes it takes him a while in between innings to get out there," right-hander Trevor Cahill said. "I think he's got to realize he's making the umpires mad. I'll be sitting next to him on the bench, and I always think they're looking at me. They're trying to get his attention to get out there. But I don't want to interrupt his routine."

Whatever works.

Anderson, who turned 22 this month, led major league rookies last season with 150 strikeouts, an Oakland rookie record. He threw a two-hit shutout in his first start at Fenway Park and took a perfect game into the seventh inning against the Los Angeles Angels.

He said he strayed from his game-day routine for one start last season and promptly gave up seven runs in five innings against the Chicago White Sox. Anderson went back to it for his next outing and threw seven solid innings against the New York Yankees.

"Obviously you've gotta go with what's working," he said.

The apple didn't fall far from the tree in the Anderson family.

Brett's father, Frank, says he had his own habits as a player.

Frank Anderson, the Oklahoma State baseball coach, recalls attending a basketball camp in high school and listening to legendary coach Al McGuire talk about the importance of finding a routine at the free-throw line.

Frank applied the same philosophy to baseball.

"I wanted to get in the batter's box the same way every time," he said. "You don't worry about the crowd, you focus on (yourself)."

The elder Anderson stopped short of calling Brett's behavior superstitious.

"In baseball, you have to repeat an action so many times," Frank Anderson said. "The more times you can do it, the ball is going to come off your hand right, or come off the bat right. We're creatures of habit. Baseball kind of lends itself to that."

But even he concedes his son's behavior might be a little out there.

"He is left-handed, I'll give you that."

ANDREW BAILEY

RIGHT-HANDED PITCHER

 Height/Weight: 6-3 / 240
 Bats/Throws: Right / Right

 Birthdate: May 31, 1984
 Opening Day Age: 25

 Birthplace/Resides: Voorhees, New Jersey / Medford, New Jersey

 Major League Service: 1 year

 Obtained: Selected in the 6th round of the 2006 First-Year Player Draft

 Contract Status: First year of a one-year contract through 2010.

CAREER HIGHLIGHTS

Was invited to the A's 2009 Spring Training as a non-roster invitee, made the club, took over as closer by the end of May and was named American League Rookie of the Year by the BBWAA...began his professional career as a starter and compiled a 8-21 record and a 3.89 ERA in 51 games, 47 starts over his first two and one-half seasons...was converted to a reliever at the 2008 All-Star Break at Double-A Midland and went 4-1 with a 0.92 ERA and .207 opponents average in 22 relief appearances after the break... set an Oakland rookie with 26 saves in 2009 and was selected to the American League All-Star team, the only rookie named to either team...was named AL Rookie of the Month in August...was originally drafted by Oakland in the sixth round of the 2006 draft...led the A's farm system with 150 strikeouts in 2007...played for Phoenix in the Arizona Fall League following the 2008 season.

2009 HIGHLIGHTS

Made the jump from Double-A to the majors in 2009 and was named American League Rookie of the Year by the BBWAA...became the eighth Athletic to win Rookie of the Year honors, the third in the last six years (Bobby Crosby, 2004 and Huston Street, 2005)...assumed the A's closer duties by the end of May and set an Oakland rookie record with 26 saves, breaking the previous mark of 23 set by Street in 2005...it tied for the sixth highest save total by a rookie in AL history...his last blown save came June 16 at Los Angeles (NL) and he converted each of his final 21 saves opportunities...was named to the AL All-Star team, the only rookie named to either team...led AL relievers and ranked second in the majors with a .167 opponents batting average...ranked second among AL relievers and eighth among all AL rookies with 91 strikeouts...ranked third among AL relievers with a 1.84 ERA.

| | | | | | L | IFE | TIME | E Pl' | ГСН | IING F | RECO | ORD | 1 | | | | | | | |
|-------|-------------|---|---|------|----|-----|------|-------|-----|--------|------|-----|----|----|----|----|-----|-----|----|----|
| Year | Club | w | L | ERA | G | GS | CG | SHO | sv | IP | н | R | ER | HR | HB | BB | IBB | so | WP | BK |
| 2006 | Vancouver | 2 | 5 | 2.02 | 13 | 10 | 0 | 0 | 0 | 58.0 | 39 | 20 | 13 | 2 | 3 | 20 | 0 | 53 | 2 | 0 |
| 2007 | Kane County | 1 | 4 | 3.35 | 11 | 10 | 1 | 0 | 0 | 51.0 | 42 | 25 | 19 | 6 | 3 | 22 | 1 | 74 | 2 | 0 |
| | Stockton | 3 | 4 | 3.82 | 11 | 11 | 0 | 0 | 0 | 66.0 | 56 | 31 | 28 | 8 | 9 | 31 | 0 | 72 | 0 | 0 |
| | Sacramento | 1 | 0 | 1.13 | 1 | 1 | 0 | 0 | 0 | 8.0 | 3 | 1 | 1 | 0 | 0 | 1 | 0 | 4 | 0 | 0 |
| 2008 | Midland | 5 | 9 | 4.32 | 37 | 15 | 0 | 0 | 0 | 110.1 | 99 | 63 | 53 | 13 | 6 | 56 | 1 | 110 | 6 | 0 |
| 2009 | OAKLAND | 6 | 3 | 1.84 | 68 | 0 | 0 | 0 | 26 | 83.1 | 49 | 17 | 17 | 5 | 0 | 24 | 3 | 91 | 6 | 0 |
| ML To | otals | 6 | 3 | 1.84 | 68 | 0 | 0 | 0 | 26 | 83.1 | 49 | 17 | 17 | 5 | 0 | 24 | 3 | 91 | 6 | 0 |

CAREER TRANSACTIONS

2005 — Selected by the Milwaukee Brewers organization in the 16th round of the First-Year Player Draft, did not sign.
 2006 — Selected by the Oakland Athletics organization in the 6th round of the First-Year Player Draft.



DARIC BARTON

INFIELDER

Height/Weight: 6-0 / 204 Birthdate: August 16, 1985

Bats/Throws: Left / Right **Opening Day Age: 24** Birthplace/Resides: Springfield, Vermont / Corona, California Major League Service: 1 year, 119 days Obtained: Acquired from the St. Louis Cardinals with pitchers Kiko Calero and Dan Haren for pitcher Mark Mulder, December 18, 2004

Contract Status: First year of a one-year contract through 2010.

CAREER HIGHLIGHTS

Has spent parts of each of the last three seasons with Oakland and is a .249 career hitter in 212 games entering the 2010 season...batted .347 in 18 games with the A's in his Major League debut in 2007 but then hit .226 in 140 games in his first full season in 2008...set an Oakland record by reaching base safely via hit or walk in each of the first 20 games of his career ... split his 2009 campaign between Oakland and Triple-A Sacramento...enters the 2010 season with a .293 batting average and a .408 on-base percentage in 545 career minor league games...was originally a first round draft pick of St. Louis in 2003 and spent two seasons in the Cardinals farm system as a catcher ... was named to the Midwest League Postseason All-Star team at Single-A Peoria in 2004...was traded to the Oakland organization following the 2004 season in the Mark Mulder deal and was converted to first base...played for the United States team in the Futures Game July 10, 2005 at Comerica Park...missed most of the 2006 season after fracturing the radial head of his left elbow in a game against Iowa May 23.

2009 HIGHLIGHTS

After spending the entire 2008 season with the A's, Barton split 2009 between Triple-A Sacramento and Oakland ... hit 261 with nine home runs and 48 RBI in 70 games with the River Cats and 269 with three home runs and 24 RBI in 54 games with the A's...was batting .147 with a home run and three RBI with Oakland when he was placed on the 15-day disabled list July 28 retroactive to July 27 with a strained left hamstring...hit .302 with two home runs and 21 RBI in 37 games following his return.

| | | | | | LI | FET | IME | PL/ | AYIN | IG R | ECO | ORD |) | | | | | | | |
|-------|--------------|------|-----|-----|-----|-----|-----|-----|------|------|-----|-----|----|-----|-----|----|----|------|------|----|
| Year | Club | AVG. | G | AB | R | Н | 2B | 3B | HR | RBI | SH | SF | HP | BB | SO | SB | CS | SLG | OBP | Е |
| 2003 | Johnson City | .294 | 54 | 170 | 29 | 50 | 10 | 0 | 4 | 29 | 0 | 3 | 2 | 37 | 48 | 0 | 3 | .424 | .420 | 4 |
| 2004 | Peoria | .313 | 90 | 313 | 63 | 98 | 23 | 0 | 13 | 77 | 0 | 3 | 8 | 69 | 44 | 4 | 4 | .511 | .445 | 11 |
| 2005 | Stockton | .318 | 79 | 292 | 60 | 93 | 16 | 2 | 8 | 52 | 0 | 4 | 3 | 62 | 49 | 0 | 1 | .469 | .438 | 9 |
| | Midland | .316 | 56 | 212 | 38 | 67 | 20 | 1 | 5 | 37 | 0 | 2 | 0 | 35 | 30 | 1 | 1 | .491 | .410 | 5 |
| 2006 | Sacramento | .259 | 43 | 147 | 25 | 38 | 6 | 4 | 2 | 22 | 0 | 1 | 0 | 32 | 26 | 1 | 0 | .395 | .389 | 7 |
| | Arizona A's | .200 | 2 | 5 | 1 | 1 | 1 | 0 | 0 | 2 | 0 | 0 | 0 | 0 | 0 | 0 | 0 | .400 | .200 | 0 |
| 2007 | Sacramento | .293 | 136 | 516 | 84 | 151 | 38 | 5 | 9 | 70 | 0 | 4 | 6 | 78 | 69 | 3 | 4 | .438 | .389 | 17 |
| | OAKLAND | .347 | 18 | 72 | 16 | 25 | 9 | 0 | 4 | 8 | 0 | 1 | 1 | 10 | 11 | 1 | 0 | .639 | .429 | 0 |
| 2008 | OAKLAND | .226 | 140 | 446 | 59 | 101 | 17 | 5 | 9 | 47 | 6 | 3 | 3 | 65 | 99 | 2 | 1 | .348 | .327 | 13 |
| | Sacramento | .194 | 8 | 31 | 4 | 6 | 0 | 0 | 1 | 3 | 0 | 0 | 0 | 2 | 0 | 0 | 0 | .290 | .242 | 0 |
| 2009 | Sacramento | .261 | 70 | 253 | 48 | 66 | 21 | 1 | 9 | 48 | 2 | 4 | 9 | 45 | 43 | 1 | 0 | .458 | .386 | 4 |
| | OAKLAND | .269 | 54 | 160 | 31 | 43 | 12 | 1 | 3 | 24 | 1 | 3 | 2 | 26 | 25 | 0 | 2 | .413 | .372 | 1 |
| | Arizona A's | .278 | 6 | 18 | 3 | 5 | 1 | 0 | 1 | 3 | 0 | 0 | 0 | 6 | 4 | 0 | 0 | .500 | .458 | 0 |
| | Stockton | .000 | 1 | 4 | 0 | 0 | 0 | 0 | 0 | 0 | 0 | 0 | 0 | 0 | 0 | 0 | 0 | .000 | .000 | 0 |
| ML To | otals | .249 | 212 | 678 | 106 | 169 | 38 | 6 | 16 | 79 | 7 | 7 | 6 | 101 | 135 | 3 | 3 | .394 | .348 | 14 |
| | | | | | (| CAR | EER | | AN | SAC | TIO | NS | | | | | | | | |

2003 — Selected by the St. Louis Cardinals organization in the 1st round (28th selection overall) of the First-Year Player Draft. **2004** — Traded to the Oakland Athletics with pitchers Kiko Calero and Dan Haren for pitcher Mark Mulder, December 18. **2008** — On disabled list, July 14 to 31; included rehabilitation assignment to Sacramento, July 24 to 31. **2009** — On disabled list, July 27 to August 20; included rehabilitation assignment to the Arizona A's, August 13 to 19, and Stockton, August 20

JERRY BLEVINS

LEFT-HANDED PITCHER

 Height/Weight: 6-6 / 175
 Bats/Throws: Left / Left

 Birthdate: September 6, 1983
 Opening Day Age: 26

 Birthplace/Resides: Johnson City, Tennessee / Swanton, Ohio
 Major League Service: 162 days

 Obtained: Acquired from the Chicago Cubs with Rob Bowen in
 Obtained: Acquired from the Chicago Cubs with Rob Bowen in

Obtained: Acquired from the Chicago Cubs with Rob Bowen in exchange for Jason Kendall and cash, July 16, 2007

Contract Status: First year of a one-year contract through 2010.

CAREER HIGHLIGHTS

Was originally drafted by the Cubs in the 17th round of the 2004 draft, but has appeared in 62 games with Oakland over the last three years...made his Major League debut with six games in 2007, pitched in 36 games over the final three months of 2008 and had 20 outings over three stints in 2009...was traded to the A's organization mid-way through the 2007 season as part of the Jason Kendall trade...enters the 2010 season with 374 strikeouts in 322.1 career minor league innings (10.44 per nine innings)...was named to the Northwest League postseason All-Star team in his first professional season in 2004 while pitching for Boise.

2009 HIGHLIGHTS

Made the A's Opening Day roster for the first time and had three stints with Oakland, compiling a 4.84 ERA in 20 relief appearances...posted a 12.46 ERA in five relief appearances over his first two stints but returned when rosters expanded in September to compile a 3.00 ERA in 15 appearances...allowed a .229 batting average overall, which was the lowest mark of his three seasons in the majors...was 5-3 with two saves and a 3.84 ERA in 45 relief appearances with Sacramento...walked just 18 while striking out 62 in 63.1 innings...yielded just five home runs.

| | | | | | L | IFE | TIME | E Pl' | гсн | ING F | RECO | ORD | | | | | | | | |
|--|------------|---|---|------|----|-----|------|-------|-----|-------|------|-----|----|----|----|----|-----|----|----|----|
| Year | Club | W | L | ERA | G | GS | CG | SHO | sv | IP | н | R | ER | HR | HB | BB | IBB | SO | WP | BK |
| 2004 | Boise | 6 | 1 | 1.62 | 23 | 0 | 0 | 0 | 5 | 33.1 | 17 | 7 | 6 | 1 | 3 | 21 | 1 | 42 | 2 | 0 |
| 2005 | Peoria | 3 | 7 | 5.54 | 48 | 2 | 0 | 0 | 14 | 76.1 | 75 | 51 | 47 | 6 | 5 | 38 | 0 | 96 | 5 | 0 |
| 2006 | Daytona | 0 | 1 | 9.00 | 8 | 0 | 0 | 0 | 1 | 11.0 | 18 | 12 | 11 | 0 | 1 | 4 | 0 | 9 | 0 | 1 |
| | Boise | 1 | 2 | 6.04 | 16 | 0 | 0 | 0 | 0 | 22.1 | 27 | 22 | 15 | 3 | 3 | 8 | 0 | 19 | 1 | 0 |
| | West Tenn | 0 | 0 | 1.42 | 5 | 0 | 0 | 0 | 1 | 6.1 | 5 | 1 | 1 | 0 | 1 | 1 | 0 | 8 | 0 | 0 |
| 2007 Daytona 1 0 0.38 15 0 0 0 6 23.2 13 1 | | | | | | | | | | | | | | 0 | 1 | 5 | 2 | 32 | 0 | 0 |
| | Tennessee | 2 | 2 | 1.53 | 23 | 0 | 0 | 0 | 3 | 29.1 | 23 | 5 | 5 | 1 | 1 | 8 | 1 | 37 | 1 | 0 |
| | Midland | 1 | 3 | 3.32 | 17 | 0 | 0 | 0 | 1 | 21.2 | 18 | 10 | 8 | 2 | 0 | 5 | 1 | 29 | 2 | 0 |
| | Sacramento | 1 | 0 | 0.00 | 1 | 0 | 0 | 0 | 0 | 2.2 | 1 | 0 | 0 | 0 | 0 | 0 | 0 | 4 | 0 | 0 |
| | OAKLAND | 0 | 1 | 9.64 | 6 | 0 | 0 | 0 | 0 | 4.2 | 8 | 6 | 5 | 1 | 0 | 2 | 0 | 3 | 0 | 0 |
| 2008 | Sacramento | 2 | 2 | 2.78 | 28 | 0 | 0 | 0 | 10 | 32.1 | 31 | 16 | 10 | 3 | 2 | 6 | 1 | 36 | 2 | 0 |
| | OAKLAND | 1 | 3 | 3.11 | 36 | 0 | 0 | 0 | 0 | 37.2 | 32 | 14 | 13 | 2 | 3 | 13 | 2 | 35 | 0 | 0 |
| 2009 | Sacramento | 5 | 3 | 3.84 | 45 | 0 | 0 | 0 | 2 | 63.1 | 65 | 28 | 27 | 5 | 4 | 18 | 4 | 62 | 3 | 0 |
| | OAKLAND | 0 | 0 | 4.84 | 20 | 0 | 0 | 0 | 0 | 22.1 | 19 | 12 | 12 | 2 | 0 | 6 | 1 | 23 | 0 | 0 |
| ML To | otals | 1 | 4 | 4.18 | 62 | 0 | 0 | 0 | 0 | 64.2 | 59 | 32 | 30 | 5 | 3 | 21 | 3 | 61 | 0 | 0 |
| | | | | | | CA | REF | RТ | RAN | ISAC | | 19 | | | | | | | | |

CAREER TRANSACTIONS

2004 — Selected by the Chicago Cubs organization in the 17th round of the First-Year Player Draft. **2007** — Traded to the Oakland Athletics with catcher Rob Bowen in exchange for Jason Kendall and cash, July 16.

DALLAS BRADEN

LEFT-HANDED PITCHER

Height/Weight: 6-1 / 185 Bats/Throws: Left / Left Birthdate: August 13, 1983 **Opening Day Age: 26** Birthplace/Resides: Phoenix, Arizona / Stockton, California Major League Service: 2 years, 39 days Obtained: Selected in the 24th round of the 2004 First-Year Player Draft Contract Status: First year of a one-year contract through 2010.

CAREER HIGHLIGHTS

Enteres the 2010 season with a 14-21 record and a 4.68 ERA in 61 career appearances, including 46 starts, in three seasons with the A's...spent the entire 2009 season in Oakland and was 8-9 with a 3.89 ERA in 22 starts before missing the final two months of the season with an injury...made his Major League debut with Oakland in 2007 and, after picking up the win in his debut, lost each of his final eight decisions...his debut came after appearing in just 10 games in 2006 because of a humoral defect in his left shoulder...was originally drafted by the A's in the 24th round of the 2004 draft...was named the A's Organizational Pitcher of the Year in 2005 after going 15-5 with a 3.52 ERA in 23 starts with Single-A Stockton and Double-A Midland.

2009 HIGHLIGHTS

Was the A's Opening Day starter and went 8-9 with a 3.89 ERA in 22 starts before a rash led to nerve damage in his left foot, ending his season in August...his wins, ERA, opponents batting average (.268), starts, innings pitched (136.2) and strikeouts (81) were the best of his three seasons in the majors...allowed just nine home runs in 136.2 innings, an average of 0.59 per nine innings...was 7-7 with a 3.12 ERA and .255 opponents batting average in 18 starts before the All-Star Break and had the seventh lowest ERA in the AL...then went 1-2 with a 7.40 ERA and .324 opponents batting average in four starts after the break before he was placed on the 15-day disabled list Aug. 8 retroactive to Aug. 1 with a rash on his left foot...the rash led to nerve damage and he was transferred to the 60-day DL Sept. 11...did not allow a stolen base and his 136.2 innings pitched were the most in the majors among pitchers who did not allow a steal...has not allowed a stolen base since Aug. 20, 2008 against Minnesota (Punto).

| | | | | | L | IFE | TIME | E Pl' | ГСН | ING F | REC | ORD |) | | | | | | | |
|-------|-------------|----|----|-------|----|-----|------|-------|-----|-------|-----|-----|-----|----|----|----|-----|-----|----|----|
| Year | Club | W | L | ERA | G | GS | CG S | вно | sv | IP | н | R | ER | HR | HB | BB | IBB | SO | WP | BK |
| 2004 | Vancouver | 2 | 0 | 2.76 | 7 | 0 | 0 | 0 | 2 | 16.1 | 15 | 7 | 5 | 1 | 0 | 3 | 0 | 30 | 0 | 0 |
| | Kane County | 2 | 1 | 4.70 | 5 | 5 | 0 | 0 | 0 | 23.0 | 22 | 13 | 12 | 2 | 0 | 6 | 1 | 33 | 1 | 1 |
| 2005 | Stockton | 6 | 0 | 2.68 | 7 | 7 | 1 | 0 | 0 | 43.2 | 31 | 14 | 13 | 4 | 3 | 11 | 0 | 64 | 4 | 2 |
| | Midland | 9 | 5 | 3.90 | 16 | 16 | 0 | 0 | 0 | 97.0 | 104 | 43 | 42 | 5 | 1 | 32 | 1 | 71 | 8 | 3 |
| 2006 | Arizona A's | 2 | 0 | 0.86 | 6 | 6 | 0 | 0 | 0 | 21.0 | 12 | 2 | 2 | 0 | 0 | 3 | 0 | 36 | 1 | 0 |
| | Stockton | 2 | 0 | 6.23 | 3 | 3 | 0 | 0 | 0 | 13.0 | 12 | 9 | 9 | 3 | 2 | 5 | 0 | 17 | 0 | 0 |
| | Midland | 0 | 0 | 16.20 | 1 | 1 | 0 | 0 | 0 | 3.1 | 9 | 6 | 6 | 1 | 0 | 0 | 0 | 2 | 0 | 0 |
| 2007 | Midland | 1 | 0 | 2.25 | 2 | 2 | 0 | 0 | 0 | 12.0 | 5 | 3 | 3 | 2 | 0 | 3 | 0 | 13 | 0 | 0 |
| | Sacramento | 2 | 3 | 2.95 | 11 | 11 | 2 | 1 | 0 | 64.0 | 51 | 22 | 21 | 4 | 2 | 18 | 1 | 74 | 2 | 2 |
| | OAKLAND | 1 | 8 | 6.72 | 20 | 14 | 0 | 0 | 0 | 72.1 | 91 | 59 | 54 | 9 | 2 | 26 | 1 | 55 | 6 | 1 |
| 2008 | Sacramento | 3 | 1 | 2.36 | 11 | 9 | 1 | 0 | 0 | 53.1 | 49 | 19 | 14 | 7 | 0 | 11 | 0 | 54 | 1 | 0 |
| | OAKLAND | 5 | 4 | 4.14 | 19 | 10 | 0 | 0 | 0 | 71.2 | 77 | 36 | 33 | 8 | 2 | 25 | 2 | 41 | 0 | 1 |
| 2009 | OAKLAND | 8 | 9 | 3.89 | 22 | 22 | 0 | 0 | 0 | 136.2 | 144 | 63 | 59 | 9 | 2 | 42 | 2 | 81 | 1 | 0 |
| ML To | otals | 14 | 21 | 4.68 | 61 | 46 | 0 | 0 | 0 | 280.2 | 312 | 158 | 146 | 26 | 6 | 93 | 5 | 177 | 7 | 2 |
| | | | | | | | | | | | | | | | | | | | | |

CAREER TRANSACTIONS

2001 Selected by the Atlanta Braves organization in the 46th round of the First-Year Player Draft, did not sign. 2004. Selected by the Oakland Athletics organization in the 24th round of the First-Year Player Draft. 2009 - $-\Omega n$ disabled list, August 1 to November 3.

2010 CLIPS

Braden becomes both student and teacher

A's lefty moonlights as pitching mentor for college team By Jane Lee / MLB.com / 02-22-2010

PHOENIX -- When it came time for Ed Sprague to decide on a rotation for his team's season-opening series this weekend, the University of Pacific baseball coach called up a good friend for some advice

Dallas Braden happened to be on the other end of that phone conversation. Sprague listened carefully to a pal 16 years his junior.

'I asked him who he likes of our guys, and we were pretty much on the same page," Sprague said. "We were pretty close, and I ended up going with the guys he chose.

Turns out the kid knows his stuff, as the Tigers enjoyed a 2-1 weekend against the University of San Francisco in their first regular-season games since being under the tutorage of Braden, who still makes his home in the university's location of Stockton, Calif.

Both Braden and Sprague went to high school in Stockton. Both have played for the A's -- Sprague in 1998 during a 11-year professional career. Yet neither knew of the other until 2006 when Braden asked Sprague if he could practice on the university's fields during the offseason.

In four short years, the 26-year-old A's left-hander has since transformed from an average Minor League pitcher bouncing back and forth from the bullpen to the rotation into a bona fide big league starter. Oh, and don't forget the college interim pitching coach stint on his resume, which Sprague proudly endorses.

"It seems like just yesterday he started asking if he could come out and play catch at our field," the Tigers coach said. "Ever since, he's come out every offseason to work out. This year he came out more, and our guys started watching him play catch and asking him questions.

"He ended up staying three or four hours and would watch them in the bullpen. It was great.

For Braden, making friends comes as easily as throwing strikes thanks to a contagiously inviting and witty personality, so before long, the A's pitcher was welcoming the college players into his home.

"I took some guys under my wing and had them come over to the house," he said. "They were asking me how to prepare, and I have DVDs in my office of all the games I've thrown, so I showed them and talked about approach. It was fun because I feel like the more you talk about that stuff the more you can actually learn.

Braden can only hope he can act out his own lessons this year as he returns from a season in which he was shut down after only 22 starts. His bizarre injuries coincidentally match his quirky personality for no rhyme or reason, other than maybe to allow the baseball gods to hear Braden interactively tell tales of his wacky body.

Take his deviated septum, for instance. Braden underwent a nasal endoscopy in December because of the resulting breathing and sleeping problems -- an operation that led to what he described as a "waterfall" of blood over his grandma's sink when he attempted to remove a cotton ball just days later.

"I was steadily flowing blood out of my face for the first few days," he said in a humorous nonchalant manner. "I can now breathe -- figuratively and literally."

On top of that, Braden still feels lingering effects from the nerve irritation that developed last year in his foot and has no feeling in two of his toes. The foot issues began midseason when his ankle suffered an allergic reaction to a neoprene brace he'd been wearing, which subsequently led to inflammation in the area where his foot meets his ankle. "I don't know if it affects me," Braden said of the numb toes. "Sometimes I'll get a little too far on

the back side of my foot and I'm not really sure how far I'm back there just because sensory isn't there.



Dallas Braden, continued

There's no motor sensory damage, which means my muscles are firing and I can feel that, which is awesome. But just to touch it, there's not much going on there.

"They said it could take six months, six years, or it could never come back. We just don't know."

Braden does know, though, that he's "right where I need to be" on the Spring Training schedule "I've thrown some bullpens and have no limitations really," said the southpaw, who is scheduled to

throw a bullpen session Monday. "I'm running and doing everything that's required of a guy in camp. "I was ready for this Aug. 5, which was about two days after I realized I wasn't going to pitch again. I even called [pitching coach] Curt Young and told him after the first day I threw a baseball I almost cried because I was just so excited that I could actually throw a baseball and I was ready to go. I started playing catch in late November or early December because I wanted that feeling. I wanted to know I was still a baseball player.'

No matter where Braden's health leads him this year or the next, Sprague believes the A's pitcher will be a mainstay in the game thanks to a maturity the coach has watched progress during Braden's time in Stockton

'I think he's definitely got a gift for coaching," Sprague said. "He did a very good job of relaying stuff on the coaching level. I definitely think he'll have a long career in baseball, especially after he's done playing."

For now, though, Braden hopes to stay busy on the mound in an effort to turn some of the Giants fans present on Pacific's baseball team into followers of the green and gold. "I don't know if we've converted all of them," said Sprague, "but we've certainly turned them all into

Dallas Braden fans.

CRAIG BRESLOW

LEFT-HANDED PITCHER

 Height/Weight: 5-11 / 190
 Bats/Throws: Left / Left

 Birthdate: August 8, 1980
 Opening Day Age: 29

 Birthplace/Resides: New Haven, Connecticut / Trumbull, Connecticut
 Major League Service: 2 years, 88 days

 Obtained: Claimed off waivers from the Minnesota Twins, May 20, 2009
 Contract Status: First year of a one-year contract through 2010.

CAREER HIGHLIGHTS

Has pitched for five teams in four seasons in the majors...combined with the A's and Twins to pitch in a career high 77 games in 2009, which was second most in the American League...was claimed by the Twins off waivers from Cleveland during the 2008 season and appeared in 49 games with both clubs that year...spent the entire 2007 season at Triple-A Pawtucket but was claimed off waivers by Cleveland at the end of spring training in 2008...made his debut with San Diego in 2005, appearing in 14 games, and also pitched in 13 games for Boston in 2006...was named to the International League mid-season All-Star team in 2006 and 2007...was named Most Valuable Pitcher at Pawtucket in 2006.

56

2009 HIGHLIGHTS

Began the season with Minnesota and had a 6.28 ERA in 17 appearances when he was claimed off waivers by the A's May 20...went 7-5 with a 2.60 ERA in 60 games with Oakland and combined for an 8-7 record and a 3.36 ERA in 77 appearances overall...the games pitched were a career high and second most in the American League...his losses tied for the lead among AL relievers but he ranked second in wins...his .197 opponents batting average tied for 10th lowest...allowed 12 of 50 (24.0%) inherited runners to score, which was 10th lowest in the AL...was 1-4 with a 4.46 ERA in 44 appearances before the All-Star Break but then went 7-3 with a 2.29 ERA in 33 games after the break.

| | | | | | L | IFE | TIM | e pi | ГСН | ING F | RECO | ORD | | | | | | | | |
|-------|--|-----|----|------|-----|-----|-----|------|-----|-------|------|-----|----|----|----|----|-----|-----|----|----|
| Year | Club | W | L | ERA | G | GS | CG | SHO | sv | IP | Н | R | ER | HR | HB | BB | IBB | SO | WP | BK |
| 2002 | Ogden | 6 | 2 | 1.82 | 23 | 0 | 0 | 0 | 2 | 54.1 | 42 | 15 | 11 | 2 | 1 | 24 | 0 | 56 | 7 | 0 |
| 2003 | Beloit | 3 | 4 | 5.12 | 33 | 0 | 0 | 0 | 2 | 65.0 | 64 | 43 | 37 | 4 | 1 | 27 | 0 | 80 | 1 | 0 |
| 2004 | High Desert | 1 | 3 | 7.19 | 23 | 0 | 0 | 0 | 0 | 41.1 | 54 | 39 | 33 | 5 | 2 | 24 | 0 | 41 | 4 | 0 |
| | New Jersey (IND |) 3 | 1 | 4.10 | 19 | 0 | 0 | 0 | 1 | 26.1 | 19 | 13 | 12 | 2 | 0 | 13 | 1 | 37 | 3 | 0 |
| 2005 | Mobile | 2 | 1 | 2.75 | 40 | 0 | 0 | 0 | 0 | 52.1 | 38 | 16 | 16 | 3 | 1 | 17 | 2 | 47 | 2 | 0 |
| | SAN DIEGO 0 0 2.20 14 0 0 0 0 16.1 15 6 4 1 1 13 0 14 1 0 Dectarda 0 1 400 7 0 0 0 0 0 11 4 4 1 0 1 0 0 0 0 | | | | | | | | | | | | | | | | | | | |
| | Portland | 0 | 1 | 4.00 | 7 | 0 | 0 | 0 | 0 | 9.0 | 11 | 4 | 4 | 1 | 0 | 1 | 0 | 9 | 0 | 0 |
| 2006 | Pawtucket | 7 | 1 | 2.69 | 39 | 0 | 0 | 0 | 7 | 67.0 | 49 | 21 | 20 | 3 | 4 | 24 | 0 | 77 | 6 | 1 |
| | BOSTON | 0 | 2 | 3.75 | 13 | 0 | 0 | 0 | 0 | 12.0 | 12 | 5 | 5 | 0 | 1 | 6 | 1 | 12 | 2 | 1 |
| 2007 | Pawtucket | 2 | 3 | 4.06 | 49 | 1 | 0 | 0 | 1 | 68.2 | 70 | 38 | 31 | 6 | 2 | 25 | 0 | 73 | 8 | 0 |
| 2008 | CLEVELAND | 0 | 0 | 3.24 | 7 | 0 | 0 | 0 | 0 | 8.1 | 10 | 3 | 3 | 1 | 0 | 5 | 0 | 7 | 0 | 0 |
| | MINNESOTA | 0 | 2 | 1.63 | 42 | 0 | 0 | 0 | 1 | 38.2 | 24 | 9 | 7 | 0 | 0 | 14 | 2 | 32 | 4 | 1 |
| 2009 | MINNESOTA | 1 | 2 | 6.28 | 17 | 0 | 0 | 0 | 0 | 14.1 | 11 | 11 | 10 | 3 | 1 | 11 | 0 | 11 | 3 | 0 |
| | OAKLAND | 7 | 5 | 2.60 | 60 | 0 | 0 | 0 | 0 | 55.1 | 37 | 20 | 16 | 5 | 2 | 18 | 0 | 44 | 0 | 1 |
| AL To | tals | 8 | 11 | 2.87 | 139 | 0 | 0 | 0 | 1 | 128.2 | 94 | 48 | 41 | 9 | 4 | 54 | 3 | 106 | 9 | 3 |
| NL To | otals | 0 | 0 | 2.20 | 14 | 0 | 0 | 0 | 0 | 16.1 | 15 | 6 | 4 | 1 | 1 | 13 | 0 | 14 | 1 | 0 |
| ML To | otals | 8 | 11 | 2.79 | 153 | 0 | 0 | 0 | 1 | 145.0 | 109 | 54 | 45 | 10 | 5 | 67 | 3 | 120 | 10 | 3 |
| | | | | | | CA | REE | ER T | RAI | NSAC | TION | NS | | | | | | | | |

2002 — Selected by the Milwaukee Brewers organization in the 26th round of the First-Year Player Draft. **2004** — Released, July 6; signed by New Jersey of the independent Northeast League. **2005** — Signed by the San Diego Padres to a minor league contract, March 6. Elected free agency, December 21 (contract non-tender). **2006** — Signed by the Boston Red Sox to a minor league contract, January 4. **2008** — Claimed off waivers by the Cleveland Indians, March 23. Claimed off waivers by the Minnesota Twins, May 29. **2009** — Claimed off waivers by the Oakland Athletics, May 20.

2010 CLIPS

Thinking Man's Game

Courtesy of New England Baseball Journal 3/4/2010 Story by Douglas Flynn

The Wall Street Journal once labeled him "the smartest man in baseball, if not the entire world," and the presence of a degree in molecular biophysics and biochemistry from Yale University would appear to support the claim.

Craig Breslow chuckles at the moniker that has stuck with him through eight seasons of professional baseball. But the Trumbull, Conn., native certainly was smart enough to realize his future on the diamond was in serious question when the Milwaukee Brewers, who had picked him in the 26th round of the 2002 draft, unceremoniously released him two years later during the 2004 season.

"When you're released as a 23-year-old after being a 26th-round draft pick, you'd have to be pretty foolish if you didn't have some serious doubts [about making it]," Breslow said. "I was really close to giving up on baseball. I felt like toiling in the minors for years when I had this great educational back-ground wouldn't have made much sense."

For once, Breslow went with his heart instead of his brain. Rather than returning to school to pursue the medical degree that always has been his goal, Breslow gave baseball one more shot. He hooked on with the New Jersey Jackals in the independent Northeast League for the rest of 2004, then was signed by San Diego out of a tryout camp the following year.

His major league debut came with the Padres on July 23, 2005, and while there's been some more bumps along the way as he was non-tendered by San Diego and waived by three other teams, he enters the 2010 season having established himself as one of the top left-handed relievers in the majors.

"Going into this year, hopefully I have established a role for myself now," Breslow, now 29, said. "I'll never be complacent, but I think I've proven myself a bit now."

Breslow had some success in his various stops. He had a 3.75 ERA and 12 strikeouts in 12 innings with the Red Sox in 2006 and a 1.91 ERA in 47 innings split between Cleveland and Minnesota in 2008. But it wasn't until he was claimed off waivers by Oakland on May 20, 2009, that everything really came together for him.

Breslow finished the year second in the American League in appearances with 77, including 60 with the A's. He went 7-5 in Oakland with a 2.60 ERA and 44 K's against just 18 walks in 55^{1/2} innings. Long considered a lefty specialist, Breslow finally was given a chance to get hitters from both sides of the plate out, and actually had more success against righties (.191 opponents' average) than lefties (.204) last year.

"I like to think I can do more than just get lefties out," Breslow said. "I think if you look at my splits I've had pretty similar numbers against righties as I have against lefties."

The A's certainly are glad Breslow put off med school and stuck with baseball. So are a lot of people away from the diamond.

As much as he has contributed on the field, Breslow has proven even more valuable off it with his tireless charity work for pediatric cancer research and treatment. Breslow has a very personal reason for such efforts, as his older sister Lesley was diagnosed with pediatric thyroid cancer when she was 13 and Breslow was 11. Lesley Breslow has been in remission for over 15 years, but that harrowing experience was enough to make Breslow want to do everything in his power to prevent any other families from going through the same ordeal.

"That had a dramatic impact on my life," Breslow said. "A couple of years ago, I was playing for the

Craig Breslow, continued

Red Sox at the time, and I felt it was as good a time as ever to do something."

For many players, "doing something" would mean donating some money and maybe making a few appearances to raise more funds. That wasn't enough for Breslow, who instead chose to launch his own organization, The Strike 3 Foundation (www.strike3foundation.org).

"The control freak I am, I knew I had to do my own thing and not just be a spokesman for an existing charity and show up at a few events," Breslow said. "I like the autonomy of being able to allocate the revenue where I see fit. ... I think there's some value in being more than just some athlete or celebrity lending their name to some cause."

Breslow's work, which includes an annual gala each November (this past year's featured Nomar Garciaparra as a speaker and a performance by reggae star Shaggy, while NHL star and fellow Trumbull native Chris Drury of the New York Rangers has helped out at other events), already has raised \$215,000 and distributed more than \$160,000 in its first 2¹/₂ years despite the rough economic times.

"If you told me two years ago that the economy was going to be in its biggest downtown in 80 years, I probably would have said this isn't a good time to be asking for charity dollars," said Breslow, who spent nights during a past spring training filling out paperwork to register the foundation as a charity with the IRS.

While many charities raise money for support services for cancer patients and their families, Breslow's focus strictly is on research and treatment.

"I figure if you eliminate the disease, you eliminate the need for counseling for family members and all of those type of support services," Breslow explained. "If you have no cancer, then you don't have to find a way to ever tell a kid that he has cancer. That's my goal."

Breslow may have an even more direct impact on cancer treatment in the future, as he hasn't ruled out going back to med school after baseball. He just hopes that won't be a decision he has to make for quite some time.

"It's definitely something I think about," Breslow said. "I'm enjoying what I'm doing now. I'd love to be doing this for another 12 years, so I don't know where that would leave me, but I definitely think about it."

In the meantime, he'll have to satisfy his intellectual itch in other ways — such as settling bets for old teammates. One such occasion came in 2007, when he was called upon to solve a pressing issue in the Red Sox clubhouse. Somehow, Josh Beckett and Doug Mirabelli got caught up in a debate over how many times a ball thrown at 95 mph would make a full revolution between the mound and the plate. Naturally, the only person they knew who could solve the problem was Breslow.

"I was in Pawtucket and Josh left me an urgent message that I had to help him out," Breslow recalled. "I think it ended up being about 12.4 [rotations]. I'm not sure who won the bet, but I did my part."

Maybe solving that dilemma is why Breslow received a World Series ring in 2007 despite not facing a single batter with the big club. He was called up on Sept. 1 but sent back to Pawtucket the next day without having pitched in Boston.

He's done a lot more in Oakland, but his reputation as an Ivy League science wiz still precedes him.

"Breslow knows everything," A's starter Dallas Braden told MLB.com last year. "I seriously want to be Craig Breslow when I grow up. He knows things most baseball players wouldn't even try to think about.... I'm not saying we're all a bunch of rockheads, but if we were, he'd know how to build some kind of laser to break up the rocks and turn them into something way cooler."

Thus, Breslow's claim as baseball's smartest man lives on, much to his amusement.

"I take my share of ribbing for it, players give me a hard time," Breslow said. "But when I think about the nicknames that are out there, being called the world's smartest man, I'll gladly take that.

"I'm regarded as an expert no matter what the subject is," Breslow added. "Even if I don't know anything about it, whatever I say is treated like gospel, which is pretty amusing to me."

TRAVIS BUCK

OUTFIELDER

 Height/Weight: 6-2 / 230
 Bats/Throws: Left / Right

 Birthdate: November 18, 1983
 Opening Day Age: 26

 Birthplace/Resides: Richland, Washington / Chandler, Arizona

 Major League Service: 1 year, 170 days

 Obtained: Selected as a compensation pick following the first round of the 2005 First-Year Player Draft

Contract Status: First year of a one-year contract through 2010.

CAREER HIGHLIGHTS

Has made the A's Opening Day roster in each of the previous three seasons, but four stints on the disabled list and options to Sacramento in each of the previous two years have limited him to just 156 games in three seasons at the Major League level through 2009...was drafted by the A's as a compensation pick for the loss of free agent Damian Miller in 2005 and, after just two seasons in the minors, he was on the A's Opening Day roster in 2007...had appeared in just 125 games in his first two seasons in the minors, including just 50 at Midland before making the jump from Double-A to the Majors...hit .300 or better at all four of his minor league stops before joining the A's and is a .312 (287 for 920) career hitter with a .389 on-base percentage and .475 slugging percentage in 238 career games in the minors entering the 2010 season...played for the United States team in the 2006 All-Star Futures game.

2009 HIGHLIGHTS

Was on the A's Opening Day roster for the third consecutive season but hit .219 with three home runs and 10 RBI in just 36 games over three stints...did not commit an error in 32 games in the outfield and has not committed an error in 149 career games, which is the third longest errorless streak by an outfielder in Oakland history...made 26 of his 27 starts against right-handed pitching...batted .272 with five home runs and 29 RBI in 62 games with the River Cats.

| | | | | | LI | FET | IME | PL/ | AYIN | IG F | ECO | ORD |) | | | | | | | |
|-------|-------------|------|-----|-----|----|-----|-----|-----|------|------|-----|-----|----|----|-----|----|----|-------|------|---|
| Year | Club | AVG. | G | AB | R | Н | 2B | 3B | HR | RBI | SH | SF | HP | BB | SO | SB | CS | SLG | OBP | Е |
| 2005 | Vancouver | .361 | 9 | 36 | 7 | 13 | 1 | 0 | 2 | 9 | 0 | 0 | 0 | 5 | 8 | 1 | 1 | .556 | .439 | 2 |
| | Kane County | .341 | 32 | 123 | 17 | 42 | 13 | 0 | 1 | 22 | 1 | 1 | 0 | 19 | 19 | 3 | 1 | .472 | .427 | 1 |
| 2006 | Stockton | .349 | 34 | 126 | 24 | 44 | 17 | 3 | 3 | 26 | 0 | 5 | 0 | 14 | 18 | 2 | 1 | .603 | .400 | 1 |
| | Midland | .302 | 50 | 212 | 32 | 64 | 22 | 1 | 4 | 22 | 1 | 0 | 3 | 22 | 39 | 9 | 1 | .472 | .376 | 0 |
| 2007 | OAKLAND | .288 | 82 | 285 | 41 | 82 | 22 | 5 | 7 | 34 | 2 | 4 | 4 | 39 | 66 | 4 | 1 | .474 | .377 | 0 |
| | Sacramento | .143 | 2 | 7 | 0 | 1 | 0 | 1 | 0 | 1 | 0 | 0 | 0 | 2 | 2 | 0 | 0 | .429 | .333 | 0 |
| 2008 | OAKLAND | .226 | 38 | 155 | 16 | 35 | 9 | 1 | 7 | 25 | 0 | 2 | 4 | 11 | 38 | 1 | 0 | .432 | .291 | 0 |
| | Sacramento | .296 | 45 | 169 | 28 | 50 | 8 | 2 | 2 | 17 | 0 | 0 | 3 | 25 | 34 | 4 | 1 | .402 | .396 | 1 |
| | Arizona A's | .667 | 4 | 15 | 4 | 10 | 2 | 0 | 1 | 6 | 0 | 0 | 0 | 1 | 3 | 0 | 0 | 1.000 | .688 | 1 |
| 2009 | OAKLAND | .219 | 36 | 105 | 11 | 23 | 3 | 0 | 3 | 10 | 0 | 0 | 0 | 10 | 20 | 1 | 1 | .333 | .287 | 0 |
| | Sacramento | .272 | 62 | 232 | 37 | 63 | 13 | 3 | 5 | 29 | 2 | 4 | 5 | 23 | 44 | 3 | 1 | .418 | .345 | 0 |
| ML To | otals | .257 | 156 | 545 | 68 | 140 | 34 | 6 | 17 | 69 | 2 | 6 | 8 | 60 | 124 | 6 | 2 | .435 | .336 | 0 |
| | | | | | | | | | | | | | | | | | | | | |

CAREER TRANSACTIONS

2002 — Selected by the Seattle Mariners organization in the 23rd round of the First-Year Player Draft; did not sign. **2005** — Selected by the Oakland Athletics organization as a compensation pick following the 1st round of the First-Year Player Draft. **2007** — On disabled list, June 28 to July 13; included rehabilitation assignment to Sacramento, July 12 to 13. On disabled list, August 18 to end of season. **2008** — On disabled list, April 19 to May 9; included rehabilitation assignment to Sacramento, May 3 to 9. **2009** — On disabled list, May 30 to June 13; included rehabilitation assignment to Sacramento, June 8 to 13.

6

TREVOR CAHILL

RIGHT-HANDED PITCHER

 Height/Weight: 6-4 / 226
 Bats/Throws: Right / Right

 Birthdate: March 1, 1988
 Opening Day Age: 22

 Birthplace/Resides: Oceanside, California / Oceanside, California

 Major League Service: 1 year

 Obtained: Selected in the 2nd round of the 2006 First-Year Player Draft

 Contract Status: First year of a one-year contract through 2010.

CAREER HIGHLIGHTS

Was drafted by the A's in the second round of the 2006 draft and made his Major League debut in 2009 at the age of 21...led ML rookies with 32 games started...was named the A's Organizational Pitcher of the Year in 2007 and 2008...ranked second in the A's farm system in ERA (2.73) and tied for second in wins (11) in 2007 and had the lowest ERA in 2008 (2.61) while ranking second in strikeouts (136) and tied for second in wins (11)...also pitched in the All-Star Futures Game and the Summer Olympics in Beijing, China in 2008...was ranked number 11 on *Baseball America*'s Top 100 Prospects lists entering the 2009 season.

2009 HIGHLIGHTS

Was one of two 21-year olds to spend the season in the A's starting rotation and led the Oakland pitching staff in starts (32), innings pitched (178.2) and losses (13)...was 10-13 with a 4.63 ERA...led Major League rookies in games started...ranked second among American League Rookies in innings pitched, tied for seventh in wins and ninth in strikeouts (90)...set an Oakland rookie record by allowing 27 home runs, breaking the previous mark of 24 by John Wasdin in 1996...is one of four 21-year olds in Oakland history to win 10 or more games...was a streaky pitcher in 2009 as he went 2-3 with a 5.01 ERA and .289 opponents batting average over his first eight starts through May 17, 3-2 with a 2.44 ERA and .218 average over next seven starts through June 22, 1-7 with a 7.55 ERA and .328 average over a nine-start stretch from June 27 to Aug. 11 and 4-1 with a 3.38 ERA and .234 average over his final eight starts.

| | LIFETIME PITCHING RECORD | | | | | | | | | | | | | | | | | | | |
|-------|--------------------------|----|----|------|----|----|----|-----|----|-------|-----|----|----|----|----|----|-----|-----|----|----|
| Year | Club | W | L | ERA | G | GS | CG | SHO | sv | IP | н | R | ER | HR | HB | BB | IBB | so | WP | BK |
| 2006 | AZL A's | 0 | 0 | 3.00 | 4 | 4 | 0 | 0 | 0 | 9.0 | 2 | 4 | 3 | 0 | 0 | 7 | 0 | 11 | 3 | 0 |
| 2007 | Kane County | 11 | 4 | 2.73 | 20 | 19 | 0 | 0 | 0 | 105.1 | 85 | 38 | 32 | 3 | 9 | 40 | 1 | 117 | 8 | 0 |
| 2008 | Stockton | 5 | 4 | 2.78 | 14 | 13 | 0 | 0 | 0 | 87.1 | 52 | 29 | 27 | 3 | 8 | 31 | 0 | 103 | 9 | 0 |
| | Midland | 6 | 1 | 2.19 | 7 | 6 | 0 | 0 | 0 | 37.0 | 24 | 15 | 9 | 2 | 3 | 19 | 0 | 33 | 3 | 0 |
| 2009 | OAKLAND | 10 | 13 | 4.63 | 32 | 32 | 0 | 0 | 0 | 178.2 | 185 | 99 | 92 | 27 | 4 | 72 | 1 | 90 | 5 | 0 |
| ML To | otals | 10 | 13 | 4.63 | 32 | 32 | 0 | 0 | 0 | 178.2 | 185 | 99 | 92 | 27 | 4 | 72 | 1 | 90 | 5 | 0 |

CAREER TRANSACTIONS

2006 — Selected by the Oakland Athletics organization in the 2nd round of the First-Year Player Draft.

ERIC CHAVEZ

THIRD BASE

Height/Weight: 6-1 / 211 Bats/Throws: Left / Right Birthdate: December 7, 1977 **Opening Day Age: 32** Birthplace/Resides: Los Angeles, California / Paradise Valley, Arizona Major League Service: 11 years, 20 days

Obtained: Selected in the 1st round (10th selection overall) of the June, 1996 draft

Contract Status: Sixth year of a six-year contract extension through 2010 with a club option for 2011.

CAREER HIGHLIGHTS

Completed his 12th season as an Athletic in 2009, which is tied with Mark McGwire for second most seasons in an Oakland uniform ... only Rickey Henderson, with 14 years, has more ... ranks among the top 10 in nearly every category on the Oakland career lists...enters the 2010 season ranked second in doubles (274) and extra base hits (523), fourth in home runs (229), RBI (777), total bases (2251) and at bats (4672), fifth in hits (1250) and strikeouts (891), sixth in games played (1287) and runs (720) and seventh in walks (557) and slugging percentage (.482)...is sixth in Athletics history in home runs and strikeouts, seventh in RBI and extra base hits, ninth in total bases and doubles and 10th in slugging...has 115 career home runs in Oakland, which is tied for fourth on the all-time Coliseum list...has 223 career home runs as a third baseman, which is an Athletics franchise record...has 1233 career games at third base, which is second most in A's history to Sal Bando who played 1395 games at third in an Oakland uniform and 1446 total as an Athletic. won six consecutive American League Gold Glove awards at third base from 2001-06...only Brooks Robinson, with 16, has more AL Gold Gloves at third base...has started all 27 games at third base for the A's in their five postseason series since 2000...set an Oakland record for fielding percentage by a third baseman with a .987 mark in 2006...led AL third baseman in fielding in 2001 and 2006...led the AL with 95 walks in 2004...was named to The Sporting News American League All-Star team as the third baseman and also received the AL Silver Slugger award for third basemen in 2002 when he had a career high 34 home runs to go along with 109 RBI...was named AL Player of the Month in September of 2001...had the first cycle in Coliseum history June 21, 2000 against Baltimore...was named Minor League Player of the Year by Baseball America and also received the J.G. Taylor Spink Award as the Topps/NAPBL Minor League Player of the Year in 1998.

2009 HIGHLIGHTS

Had season-ending surgery for the third consecutive season, appearing in just eight games before having microdiscectomy surgery on his back June 23...it was his fifth surgery since Sept. 5, 2007, the second on his back (Oct. 9, 2007)... has also had three shoulder surgeries (Aug. 13, 2008; Nov. 16, 2007; Sept. 5, 2007)...appeared in just 23 games in 2008 and 90 in 2007 for a total of 121 games over the last three years...has a .233 batting average, 17 home runs and 61 RBI over that span...went 3 for 30 (.100) with one RBI in eight games in 2009.

| | | | | | LIF | ETIN | IE P | LA' | YINO | g Re | co | RD | | | | | | | | |
|-------|------------|------|------|------|-----|------|------|-------------|------|------|-----|----|----|-----|-----|----|----|------|------|-----|
| Year | Club | AVG. | G | AB | R | н | 2B | 3B | HR | RBI | SH | SF | HP | BB | SO | SB | cs | SLG | OBP | Е |
| 1997 | Visalia | .271 | 134 | 520 | 67 | 141 | 30 | 3 | 18 | 100 | 3 | 2 | 2 | 37 | 91 | 13 | 7 | .444 | .321 | 32 |
| 1998 | Huntsville | .328 | 88 | 335 | 66 | 110 | 27 | 1 | 22 | 86 | 3 | 3 | 1 | 42 | 61 | 12 | 4 | .612 | .402 | 14 |
| | Edmonton | .325 | 47 | 194 | 38 | 63 | 18 | 0 | 11 | 40 | 0 | 2 | 1 | 12 | 32 | 2 | 3 | .588 | .364 | 7 |
| | OAKLAND | .311 | 16 | 45 | 6 | 14 | 4 | 1 | 0 | 6 | 0 | 0 | 0 | 3 | 5 | 1 | 1 | .444 | .354 | 0 |
| 1999 | OAKLAND | .247 | 115 | 356 | 47 | 88 | 21 | 2 | 13 | 50 | 0 | 0 | 0 | 46 | 56 | 1 | 1 | .427 | .333 | 9 |
| 2000 | OAKLAND | .277 | 153 | 501 | 89 | 139 | 23 | 4 | 26 | 86 | 0 | 5 | 1 | 62 | 94 | 2 | 2 | .495 | .355 | 18 |
| 2001 | OAKLAND | .288 | 151 | 552 | 91 | 159 | 43 | 0 | 32 | 114 | 0 | 7 | 4 | 41 | 99 | 8 | 2 | .540 | .338 | 12 |
| 2002 | | | | | | | | | | | | | | | | | | | | |
| 2003 | OAKLAND | .282 | 156 | 588 | 94 | 166 | 39 | 5 | 29 | 101 | 0 | 3 | 1 | 62 | 89 | 8 | 3 | .514 | .350 | 14 |
| 2004 | OAKLAND | .276 | 125 | 475 | 87 | 131 | 20 | 0 | 29 | 77 | 0 | 4 | 3 | 95 | 99 | 6 | 3 | .501 | .397 | 13 |
| | Sacramento | .308 | 3 | 13 | 2 | 4 | 1 | 0 | 0 | 0 | 0 | 0 | 0 | 1 | 2 | 0 | 0 | .385 | .357 | 0 |
| 2005 | OAKLAND | .269 | 160 | 625 | 92 | 168 | 40 | 1 | 27 | 101 | 0 | 9 | 2 | 58 | 129 | 6 | 0 | .466 | .329 | 15 |
| 2006 | OAKLAND | .241 | 137 | 485 | 74 | 117 | 24 | 2 | 22 | 72 | 0 | 6 | 1 | 84 | 100 | 3 | 0 | .435 | .351 | 5 |
| 2007 | OAKLAND | .240 | 90 | 341 | 43 | 82 | 21 | 2 | 15 | 46 | 0 | 4 | 0 | 34 | 76 | 4 | 2 | .446 | .306 | 6 |
| 2008 | Sacramento | .367 | 9 | 30 | 7 | 11 | 3 | 0 | 2 | 3 | 0 | 0 | 0 | 3 | 7 | 0 | 0 | .667 | .424 | 0 |
| | OAKLAND | .247 | 23 | 89 | 10 | 22 | 7 | 0 | 2 | 14 | 0 | 0 | 0 | 6 | 18 | 0 | 0 | .393 | .295 | 1 |
| 2009 | OAKLAND | .100 | 8 | 30 | 0 | 3 | 1 | 0 | 0 | 1 | 0 | 0 | 0 | 1 | 7 | 0 | 0 | .133 | .129 | 0 |
| ML To | otals | .268 | 1287 | 4672 | 720 | 1250 | 274 | 20 | 229 | 777 | 0 | 40 | 13 | 557 | 891 | 47 | 17 | .482 | .345 | 110 |
| | | | | | С | ARE | ER 1 | FR A | NS. | АСТ | ION | S | | | | | | | | |

- Selected by the Oakland Athletics organization in the 1st round (10th selection overall) of the free agent 1996 draft. June 2. 1999 -- On disabled list, August 21 to September 19; included rehabilitation assignment to Vancouver, September 14 to 19. **2004** — On disabled list, June 2 to July 9; included rehabilitation assignment to Sacramento, July 5 to 9. **2007** — On disabled list, July 27 to end of season. **2008** — On disabled list, March 19 to May 28; included - On disabled list, March 19 to May 28; included rehabilitation assignment to Sacramento, May 15 to 28. On disabled list, July 2 to November 13. 2009 On disabled list. April 25 to November 5.

2010 CLIPS

Chavez doesn't just swing bats, he makes them

Susan Slusser, Chronicle Staff Writer. 3/14/2010

Phoenix - -- Eric Chavez always takes a keen interest in bats. The A's infielder likes to design his own, choosing the wood, the handle, providing all the specifics. He enjoys watching the manufacturing process, too. "I love it," he said. "It's the coolest thing."

Now, Chavez can head to his own bat company to see his bats produced. He is a primary investor in a venture called Diego Bats, after Chavez's oldest son, and it's the real deal. The company is churning out major-league certified bats used by Oakland's Mark Ellis and Kurt Suzuki, among others.

"It's good, because it's Eric's company, so I can always tell him what's going on - and I know since he's here, it's always going to be the best stuff," Suzuki said. "He sent me some this offseason, I tried them and I like them - the quality I'm looking for is there.'

Chavez is working with a friend, Andy Goulder, who is managing the enterprise. Goulder is also involved with Diablo Bats, which is not major-league certified but produces lumber used in wood-bat leagues and by many junior college programs.

Jermaine Dye and Eric Munson - friends and former teammates of Chavez's - are also investors. They helped Diego Bats gain certification, an expensive process that includes \$10,000 in fees and \$10 million worth of liability insurance

"It's not something I'm doing to make money," said Chavez, who is in the final year of a six-year, \$66 million contract. "It's not a real moneymaker. But it's fun to have my son's name on a bat, and we'll see how it goes.

Chavez has found that his new sidelight comes with challenges, some of them less than appealing, Just three days after the decision to call the company Diego Bats, someone purchased the domain name diegobats.com and has tried to get Chavez to pony up for the site.

Chavez, whose company can be found at diegobats.us, said he had no interest in buying the name, and the domain owner constructed what appears to be (but is not) a "Diego Bats" company site. The site features some scantily clad women and some comments that are in questionable taste.

"It's pretty bad," Chavez said. "But my lawyers have looked at it and said there's nothing we can do about it."

"I wish I knew who it was," Goulder said. "It's just not fair to Eric."

Otherwise, the project is a blast, and the company is looking to expand its client base; it might have

Eric Chavez, continued

one in Arizona pitcher Dan Haren, another former A's player, who said Friday in Tucson that he's planning to order some bats from Chavez.

Ellis is providing some good free advertising. He's 6-for-13 this spring, and he's pounding out those hits with Diego Bats.

"That's what I'm swinging," he said with a grin. "They're doing a good job."

Chavez would take a close interest in bat trends, anyway, but now that it's his business, he's paying even more attention. When there were renewed calls to look at banning or restricting the use of maple bats in the major leagues again this week, Chavez decided he'd move back toward using ash bats - and he suggested that Diego Bats follow suit. (They presently craft yellow birch, maple and ash bats.)

"I told Andy to make sure there is a good amount of ash, because I don't know what baseball is going to do," Chavez said. "Maple bats are breaking like crazy." Chavez gets a kick out of designing his own bats "to a T," he said, but the personal connection is what's

Chavez gets a kick out of designing his own bats "to a T," he said, but the personal connection is what's most important to him. His bat model is DDC - Diego, Dolce, Cruz, the names of his three children.

What does Diego, 4, think of having his name affixed to a bat company? "He doesn't really know," Chavez said with a laugh. "He's so spoiled, he doesn't know the difference. But maybe one day he can look back and say, 'That's pretty cool.'"

COCO CRISP

OUTFIELDER

 Height/Weight: 5-10 / 185
 Bats/Throws: Switch / Left

 Birthdate: November 1, 1979
 Opening Day Age: 30

 Birthplace/Resides: Los Angeles, California / Desert Hot Springs, California

 Major League Service: 6 years, 158 days

 Obtained: Signed as a free agent, December 23, 2009

 Contract Status: First year of a one-year contract through 2010 with a club option for 2011.

CAREER HIGHLIGHTS

Has played for three different teams in his previous eight Major League seasons and is a .277 career hitter with Cleveland (2002-05), Boston (2006-08) and Kansas City (2009)...has 137 career stolen bases and has stolen no fewer than 13 bases in each of his last seven seasons...stole a career high 28 bases with Boston in 2007 to help the Red Sox to the World Championship and hit .281 (16 for 57) in 20 games over two postseasons with Boston (2007-08)...went 153 games and 429 total chances between errors from July 21, 2006 at Seattle to Aug. 7, 2007 at Los Angeles to established a Boston record for consecutive errorless chances by an outfielder...posted career highs in nearly every offensive category in 2005 with Cleveland, including batting (.300), doubles (42) and home runs (16)...earned St. Louis Cardinals Minor League Player of the Year honors and was a Carolina League All-Star with Single-A Potomac in 2001.

2009 HIGHLIGHTS

Batted .228 with 29 walks and 13 stolen bases in 49 games in his first season with Kansas City in a season that ended in mid-June due to injuries...was tied for the Major League lead with five triples and tied for seventh in the American League in stolen bases when he was placed on the 15-day disabled list June 14...made all 49 of his starts with the Royals in center field...hit leadoff 47 times...had surgery to repair a torn labrum in his right shoulder June 24...was transferred to the 60-day DL July 2 and had surgery on his left shoulder later that month...missed the remainder of the season.

| | | | | | LI | FET | IME | PL/ | AYIN | IG R | ECO | ORD |) | | | | | | | |
|-------|--------------|------|-----|------|-----|-----|-----|-----|------|------|-----|-----|----|-----|-----|-----|----|------|------|----|
| Year | Club | AVG. | G | AB | R | Н | 2B | 3B | HR | RBI | SH | SF | HP | BB | SO | SB | CS | SLG | OBP | Е |
| 1999 | Johnson City | .258 | 65 | 229 | 55 | 59 | 5 | 4 | 3 | 22 | 8 | 2 | 2 | 44 | 41 | 27 | 5 | .354 | .379 | 24 |
| 2000 | New Jersey | .239 | 36 | 134 | 18 | 32 | 5 | 0 | 0 | 14 | 5 | 0 | 1 | 11 | 22 | 25 | 3 | .276 | .301 | 2 |
| | Peoria | .276 | 27 | 98 | 14 | 27 | 9 | 0 | 0 | 7 | 4 | 0 | 0 | 16 | 15 | 7 | 3 | .367 | .377 | 0 |
| 2001 | Potomac | .306 | 139 | 530 | 80 | 162 | 23 | 3 | 11 | 47 | 7 | 1 | 1 | 52 | 64 | 39 | 21 | .423 | .368 | 6 |
| 2002 | New Haven | .301 | 89 | 355 | 61 | 107 | 16 | 1 | 9 | 47 | 5 | 1 | 0 | 36 | 56 | 26 | 10 | .428 | .365 | 3 |
| | Akron | .406 | 7 | 32 | 9 | 13 | 1 | 0 | 1 | 4 | 1 | 0 | 0 | 3 | 3 | 4 | 0 | .531 | .457 | 0 |
| | CLEVELAND | .260 | 32 | 127 | 16 | 33 | 9 | 2 | 1 | 9 | 3 | 2 | 0 | 11 | 19 | 4 | 1 | .386 | .314 | 1 |
| | Buffalo | .238 | 4 | 21 | 3 | 5 | 1 | 0 | 0 | 2 | 0 | 0 | 0 | 0 | 2 | 1 | 0 | .286 | .238 | 0 |
| 2003 | Buffalo | .360 | 56 | 225 | 42 | 81 | 19 | 6 | 1 | 24 | 9 | 2 | 5 | 26 | 24 | 20 | 8 | .511 | .434 | 3 |
| | CLEVELAND | .266 | 99 | 414 | 55 | 110 | 15 | 6 | 3 | 27 | 7 | 3 | 0 | 23 | 51 | 15 | 9 | .353 | .302 | 1 |
| 2004 | CLEVELAND | .297 | 139 | 491 | 78 | 146 | 24 | 2 | 15 | 71 | 9 | 2 | 0 | 36 | 69 | 20 | 13 | .446 | .344 | 4 |
| 2005 | CLEVELAND | .300 | 145 | 594 | 86 | 178 | 42 | 4 | 16 | 69 | 13 | 5 | 0 | 44 | 81 | 15 | 6 | .465 | .345 | 5 |
| 2006 | BOSTON | .264 | 105 | 413 | 58 | 109 | 22 | 2 | 8 | 36 | 7 | 0 | 1 | 31 | 67 | 22 | 4 | .385 | .317 | 1 |
| | Pawtucket | .333 | 1 | 3 | 0 | 1 | 0 | 0 | 0 | 2 | 0 | 0 | 0 | 1 | 0 | 0 | 0 | .333 | .500 | 0 |
| 2007 | BOSTON | .268 | 145 | 526 | 85 | 141 | 28 | 7 | 6 | 60 | 9 | 5 | 1 | 50 | 84 | 28 | 6 | .382 | .330 | 1 |
| 2008 | BOSTON | .283 | 118 | 361 | 55 | 102 | 18 | 3 | 7 | 41 | 8 | 4 | 1 | 35 | 59 | 20 | 7 | .407 | .344 | 2 |
| 2009 | KANSAS CITY | .228 | 49 | 180 | 30 | 41 | 8 | 5 | 3 | 14 | 4 | 1 | 1 | 29 | 23 | 13 | 2 | .378 | .336 | 3 |
| ML To | otals | .277 | 832 | 3106 | 463 | 860 | 166 | 31 | 59 | 327 | 60 | 22 | 4 | 259 | 453 | 137 | 48 | .407 | .331 | 18 |
| | | | | | | | | | | | | | | | | | | | | |

CAREER TRANSACTIONS

1999 — Selected by the St. Louis Cardinals organization in the 7th round of the free agent draft. **2002** — Traded to the Cleveland Indians as the player to be named later in the July 19 trade in which Cleveland traded pitcher Chuck Finley for outfielder Luis Garcia, August 5. **2005** — On disabled list, May 18 to June 1. **2006** — Traded to the Boston Red Sox with pitcher David Riske and eatcher Josh Bard for pitcher Guillermo Mota, infielder Andy Marte, catcher Kelly Shoppach, cash considerations and a player to be named later, January 27. On disabled list, April 9 to May 27; included rehabilitation assignment to Pawtucket, May 27. **2008** — On suspended list, June 28 to July 2. Traded to the Kansas City Royals for pitcher Ramon Ramirez, November 19. **2009** — On disabled list, June 13 to end of season. Elected free agency, November 9; signed by the Oakland Athletics, December 23.

4

RAJAI DAVIS

OUTFIELDER

Height/Weight: 5-10 / 200Bats/Throws: Right / RightBirthdate: October 19, 1980Opening Day Age: 29Birthplace/Resides: Norwich, Connecticut / Waterford, ConnecticutMajor League Service: 2 years, 167 daysObtained: Claimed off waivers from San Francisco, April 23, 2008Contract Status: First year of a one-year contract through 2010.

CAREER HIGHLIGHTS

Has spent four seasons in the majors with three different teams...for the first time in his career, he saw extended action in a starting role with the A's in 2009...responded with a .305 batting average and a career high 41 stolen bases in 125 games...surpassed the 40-steal mark four times during his minor league career...enters the 2010 season with 93 stolen bases in 333 career games after stealing 251 bases over parts of seven seasons in the minors...was claimed off waivers by the A's early in 2008 and combined to steal 29 bases with the A's and Giants...was originally a 38th round draft pick by Pittsburgh in 2001 and made his Major League debut with the Pirates in 2006...began the 2007 season with Pittsburgh before being dealt to San Francisco at the trading deadline in 2007...was originally signed as a second baseman...began his career as a switch hitter, but became a full-time right-handed hitter prior to the 2004 season.

2009 HIGHLIGHTS

Began the season as the A's fourth outfielder but played himself into a starting role in center field and ended up hitting .305 in 125 games...started 11 of the A's 48 games through May 31 and hit .146 with no extra base hits and no RBI in 25 games over that span...then started 86 of the final 114 games and batted .324 with 27 doubles, five triples, three home runs and 48 RBI in 100 games over that stretch... had the fourth best batting average in the American League from June 1 through the end of the season... overall, he ranked fifth in the AL with a career-high 41 stolen bases...became the ninth player (24th time) in Oakland history steal 40 bases in a season...hit .325 after the All-Star Break and tied for the Major League lead with 30 stolen bases...had a .338 batting average when leading off an inning, .324 with runners in scoring position, .316 against left-handed pitching, .316 at home and .306 at night.

| | | | | | LI | FET | IME | PL/ | AYIN | IG R | ECO | ORD |) | | | | | | | |
|-------|---------------|-------|-----|-----|-----|-----|-----|-----|------|------|-----|-----|----|----|-----|----|----|------|------|----|
| Year | Club | AVG. | G | AB | R | Н | 2B | 3B | HR | RBI | SH | SF | HP | BB | SO | SB | CS | SLG | OBP | Е |
| 2001 | Williamsport | .083 | 6 | 12 | 1 | 1 | 0 | 0 | 0 | 0 | 0 | 0 | 0 | 2 | 4 | 0 | 1 | .083 | .214 | 0 |
| | GCL Pirates | .262 | 26 | 84 | 19 | 22 | 1 | 0 | 0 | 4 | 3 | 1 | 1 | 13 | 26 | 11 | 3 | .274 | .364 | 1 |
| 2002 | GCL Pirates | .384 | 48 | 224 | 38 | 86 | 16 | 5 | 4 | 35 | 0 | 3 | 3 | 20 | 25 | 24 | 6 | .554 | .436 | 3 |
| | Williamsport | .000 | 1 | 4 | 0 | 0 | 0 | 0 | 0 | 0 | 0 | 0 | 0 | 0 | 1 | 0 | 0 | .000 | .000 | 0 |
| | Hickory | .429 | 6 | 14 | 4 | 6 | 0 | 0 | 0 | 3 | 1 | 0 | 1 | 6 | 2 | 2 | 2 | .429 | .619 | 0 |
| 2003 | Hickory | .305 | 125 | 478 | 84 | 146 | 21 | 7 | 6 | 54 | 8 | 2 | 6 | 55 | 65 | 40 | 13 | .416 | .383 | 7 |
| 2004 | Lynchburg | .314 | 127 | 509 | 91 | 160 | 27 | 7 | 5 | 38 | 4 | 0 | 2 | 59 | 60 | 57 | 15 | .424 | .388 | 9 |
| 2005 | Altoona | .281 | 123 | 499 | 82 | 140 | 22 | 5 | 4 | 34 | 6 | 1 | 12 | 43 | 76 | 45 | 9 | .369 | .351 | 10 |
| 2006 | Indianapolis | .283 | 100 | 385 | 53 | 109 | 17 | 1 | 2 | 21 | 2 | 0 | 3 | 27 | 59 | 45 | 13 | .348 | .335 | 2 |
| | PITTSBURGH | .143 | 20 | 14 | 1 | 2 | 1 | 0 | 0 | 0 | 1 | 0 | 0 | 2 | 3 | 1 | 3 | .214 | .250 | 0 |
| 2007 | Indianapolis | .318 | 53 | 211 | 31 | 67 | 12 | 4 | 4 | 30 | 2 | 2 | 3 | 21 | 25 | 27 | 9 | .469 | .384 | 3 |
| | PITTSBURGH | .271 | 24 | 48 | 6 | 13 | 2 | 1 | 0 | 2 | 1 | 1 | 0 | 7 | 3 | 5 | 2 | .354 | .357 | 0 |
| | SAN FRANCISCO | D.282 | 51 | 142 | 26 | 40 | 9 | 1 | 1 | 7 | 2 | 0 | 4 | 14 | 25 | 17 | 4 | .380 | .363 | 0 |
| 2008 | SAN FRANCISCO | 0.056 | 12 | 18 | 2 | 1 | 0 | 0 | 0 | 0 | 0 | 0 | 0 | 1 | 6 | 4 | 0 | .056 | .105 | 0 |
| | OAKLAND | .260 | 101 | 196 | 28 | 51 | 5 | 4 | 3 | 19 | 2 | 1 | 1 | 7 | 34 | 25 | 6 | .372 | .288 | 1 |
| 2009 | OAKLAND | .305 | 125 | 390 | 65 | 119 | 27 | 5 | 3 | 48 | 2 | 4 | 7 | 29 | 70 | 41 | 12 | .423 | .360 | 4 |
| AL To | tals | .290 | 226 | 586 | 93 | 170 | 32 | 9 | 6 | 67 | 4 | 5 | 8 | 36 | 104 | 66 | 18 | .406 | .337 | 5 |
| NL To | IL Totals | | 107 | 222 | 35 | 56 | 12 | 2 | 1 | 9 | 4 | 1 | 4 | 24 | 37 | 27 | 9 | .338 | .335 | 0 |
| ML To | IL Totals | | 333 | 808 | 128 | 226 | 44 | 11 | 7 | 76 | 8 | 6 | 12 | 60 | 141 | 93 | 27 | .387 | .336 | 5 |
| | | | | | | | | | | | | | | | | | | | | |

CAREER TRANSACTIONS

2001 — Selected by the Pittsburgh Pirates organization in the 38th round of the First-Year Player Draft. **2007** — Traded with a player to be named later (pitcher Stephen Macfarland Aug. 27) to the San Francisco Giants in exchange for pitcher Matt Morris, July 31. **2008** — Claimed off waivers by Oakland, April 23.

11

JOEY DEVINE

RIGHT-HANDED PITCHER

 Height/Weight: 6-0 / 235
 Bats/Throws: Right / Right

 Birthdate: September 19, 1983
 Opening Day Age: 26

 Birthplace/Resides: Junction City, Kansas / Roswell, Georgia
 Major League Service: 2 years, 171 days

 Obtained: Acquired from the Atlanta Braves with Jamie Richmond for Mark Kotsay and cash considerations, January 14, 2008

Contract Status: First year of a one-year contract through 2010.

CAREER HIGHLIGHTS

Missed the entire 2009 season after undergoing "Tommy John" surgery...was acquired by the A's from Atlanta prior to the 2008 season in the Mark Kotsay trade and posted a 0.59 ERA in 42 appearances with Oakland...since the earned run became an official stat, his ERA was the lowest in Major League history among pitchers with 25 or more innings pitched...was Atlanta's first round selection in the 2005 draft and spent parts of each of his three professional seasons in the majors with the Braves, compiling a 6.86 ERA in 25 appearances...made his Major League debut Aug. 20, 2005, less than three months after being drafted...also pitched in the NLDS that year against Houston...made 97 career minor league appearances, including four starts, and was 9-9 with 26 saves, a 2.86 ERA and a .202 opponents batting average...had 170 strikeouts in 116.1 innings, an average of 13.16 per nine innings.

2009 HIGHLIGHTS

Had "Tommy John" surgery on his right elbow and missed the entire season...made two Spring Training appearances on Feb. 26 and March 4 before he was sidelined with right elbow inflammation...returned to make one final spring outing March 27 but began the season on the 60-day disabled list...Dr. James Andrews performed reconstructive surgery on the ulnar collateral ligament in his right elbow April 21.

| | | | | | L | IFE | TIMI | E Pl' | ГСН | ING F | RECO | ORD | | | | | | | | |
|-------|--------------|---|---|-------|----|-----|------|-------|--------|---------|---------|-----|----|----|----|----|-----|----|----|----|
| Year | Club | w | L | ERA | G | GS | CG | SHO | sv | IP | н | R | ER | HR | HB | BB | IBB | SO | WP | BK |
| 2005 | Myrtle Beach | 0 | 0 | 0.00 | 4 | 0 | 0 | 0 | 1 | 5.0 | 0 | 0 | 0 | 0 | 1 | 3 | 0 | 7 | 0 | 0 |
| | Mississippi | 1 | 1 | 2.70 | 18 | 0 | 0 | 0 | 5 | 20.0 | 19 | 13 | 6 | 2 | 5 | 12 | 0 | 28 | 1 | 0 |
| | ATLANTA | 0 | 1 | 12.60 | 5 | 0 | 0 | 0 | 0 | 5.0 | 6 | 7 | 7 | 2 | 0 | 5 | 1 | 3 | 0 | 0 |
| | Richmond | 0 | 0 | 18.00 | 1 | 0 | 0 | 0 | 0 | 1.0 | 3 | 2 | 2 | 0 | 0 | 1 | 0 | 1 | 0 | 0 |
| 2006 | ATLANTA | 0 | 0 | 9.95 | 10 | 0 | 0 | 0 | 0 | 6.1 | 8 | 7 | 7 | 1 | 1 | 9 | 1 | 10 | 4 | 1 |
| | Richmond | 0 | 0 | 0.00 | 1 | 0 | 0 | 0 | 0 | 0.0 | 1 | 1 | 1 | 0 | 0 | 1 | 0 | 0 | 0 | 0 |
| | Myrtle Beach | 1 | 3 | 5.89 | 13 | 2 | 0 | 0 | 0 | 18.1 | 13 | 12 | 12 | 1 | 1 | 11 | 0 | 28 | 4 | 0 |
| | Mississippi | 2 | 0 | 0.82 | 6 | 0 | 0 | 0 | 0 | 11.0 | 2 | 1 | 1 | 1 | 0 | 4 | 0 | 20 | 0 | 0 |
| 2007 | Mississippi | 2 | 4 | 2.06 | 33 | 0 | 0 | 0 | 16 | 35.0 | 26 | 9 | 8 | 1 | 4 | 13 | 0 | 51 | 4 | 0 |
| | ATLANTA | 1 | 0 | 1.08 | 10 | 0 | 0 | 0 | 0 | 8.1 | 7 | 1 | 1 | 0 | 0 | 8 | 2 | 7 | 1 | 0 |
| | Richmond | 3 | 0 | 1.64 | 17 | 0 | 0 | 0 | 4 | 22.0 | 15 | 5 | 4 | 1 | 0 | 6 | 0 | 27 | 0 | 0 |
| 2008 | Sacramento | 0 | 1 | 6.75 | 4 | 2 | 0 | 0 | 0 | 4.0 | 4 | 4 | 3 | 1 | 0 | 1 | 0 | 8 | 0 | 0 |
| | OAKLAND | 6 | 1 | 0.59 | 42 | 0 | 0 | 0 | 1 | 45.2 | 23 | 7 | 3 | 0 | 0 | 15 | 2 | 49 | 0 | 0 |
| 2009 | OAKLAND | | | | | | | (| njured | d — did | not pit | ch) | | | | | | | | |
| AL To | tals | 6 | 1 | 0.59 | 42 | 0 | 0 | 0 | 1 | 45.2 | 23 | 7 | 3 | 0 | 0 | 15 | 2 | 49 | 0 | 0 |
| NL To | tals | 1 | 1 | 6.86 | 25 | 0 | 0 | 0 | 0 | 19.2 | 21 | 15 | 15 | 3 | 1 | 22 | 4 | 20 | 5 | 1 |
| ML To | otals | 7 | 2 | 2.48 | 67 | 0 | 0 | 0 | 1 | 65.1 | 44 | 22 | 18 | 3 | 1 | 37 | 6 | 69 | 5 | 1 |
| | | | | | | CA | REE | ER T | RAN | ISAC | TION | ١S | | | | | | | | |

2005 — Selected by the Atlanta Braves in the 1st round (27th selection overall) of the First-Year Player Draft. **2008** — Traded to the Oakland Athletics with pitcher Jamie Richmond for outfielder Mark Kotsay and cash, January 14. On disabled list, May 26 to August 1; included rehabilitation assignment to Sacramento, July 28 to August 1. **2009** — On disabled list, April 4 to November 4.

JUSTIN DUCHSCHERER

RIGHT-HANDED PITCHER

 Height/Weight: 6-3 / 196
 Bats/Throws: Right / Right

 Birthdate: November 19, 1977
 Opening Day Age: 32

 Birthplace/Resides: Aberdeen, South Dakota / Chandler, Arizona

 Major League Service: 6 years, 51 days

 Obtained: Acquired from the Texas Rangers for Luis Vizcaino, March 18, 2002

 Contract Status: First year of a one-year contract through 2010.

CAREER HIGHLIGHTS

After pitching exclusively out of the bullpen from 2004-07, the two-time American League All-Star (2005, 08) was converted to a starting pitcher in 2008 and went 10-8 with a 2.54 ERA in 22 starts...did not pitch with Oakland in 2009 as his rehab from elbow surgery was halted after being diagnosed with clinical depression...enters the 2010 season with a 2.82 ERA in 214 career appearances with Oakland, which is third lowest in Oakland history...has made 219 career appearances in seven Major League seasons, including six with the A's...missed the final month and a half of 2008 and the final four months of 2007 with hip problems that led to surgeries both times...saved nine games in 2006 during a stint as the closer while Huston Street was on the disabled list....was named Pacific Coast League Pitcher of the Year in 2003 after leading the league with 14 wins...made his A's debut on Sept. 9 of that year, the same day his first child was born...was originally drafted by Boston in the 8th round in 1996 and was traded to Texas in 2001 where he made his ML debut...was traded to the A's during the spring of 2002.

2009 HIGHLIGHTS

Missed the entire 2009 season...arrived at Spring Training recovering from 2008 hip surgery, but did not pitch in a Major League spring game because of elbow problems...Dr. Lewis Yocum performed arthroscopic surgery on his right elbow March 31 and he was placed on the 15-day disabled list to start the season...it was his fifth stint on the DL over the last four years...his comeback from the elbow surgery was delayed by back issues...began a rehab assignment with Single-A Stockton July 26 and did not yield a run in 11.0 innings in three rehab starts...on Aug. 21, it was announced that he would not pitch the rest of the season after being diagnosed with clinical depression.

| | | | | | L | IFE | ТІМ | E Pl' | тсн | IING F | REC | ORD |) | | | | | | | |
|-------|-------------|----|----|-------|-----|-----|-----|-------|-----|--------|-----|-----|-----|----|----|-----|-----|-----|----|----|
| Year | Club | w | L | ERA | G | GS | CG | SHO | sv | IP | Н | R | ER | HR | HB | BB | IBB | SO | WP | BK |
| 1996 | GCL Red Sox | 0 | 2 | 3.13 | 13 | 8 | 0 | 0 | 1 | 54.2 | 52 | 26 | 19 | 0 | 3 | 14 | 0 | 45 | 4 | 6 |
| 1997 | GCL Red Sox | 2 | 3 | 1.81 | 10 | 8 | 0 | 0 | 0 | 44.2 | 34 | 18 | 9 | 0 | 3 | 17 | 0 | 59 | 5 | 4 |
| | Michigan | 1 | 1 | 5.63 | 4 | 4 | 0 | 0 | 0 | 24.0 | 26 | 17 | 15 | 1 | 3 | 10 | 0 | 19 | 0 | 0 |
| 1998 | Michigan | 7 | 12 | 4.79 | 30 | 26 | 0 | 0 | 0 | 142.2 | 166 | 87 | 76 | 9 | 13 | 47 | 3 | 106 | 7 | 1 |
| 1999 | Augusta | 4 | 0 | 0.22 | 6 | 6 | 0 | 0 | 0 | 41.0 | 21 | 1 | 1 | 0 | 0 | 8 | 0 | 39 | 1 | 0 |
| | Sarasota | 7 | 7 | 4.49 | 20 | 18 | 0 | 0 | 0 | 112.1 | 101 | 62 | 56 | 14 | 12 | 30 | 0 | 105 | 5 | 0 |
| 2000 | Trenton | 7 | 9 | 3.39 | 24 | 24 | 2 | 2 | 0 | 143.1 | 134 | 59 | 54 | 7 | 6 | 35 | 1 | 126 | 6 | 1 |
| 2001 | Trenton | 6 | 3 | 2.44 | 12 | 12 | 1 | 1 | 0 | 73.2 | 49 | 25 | 20 | 6 | 5 | 14 | 1 | 69 | 0 | 0 |
| | Tulsa | 4 | 0 | 2.08 | 6 | 6 | 1 | 0 | 0 | 43.1 | 39 | 14 | 10 | 3 | 2 | 10 | 0 | 55 | 0 | 0 |
| | TEXAS | 1 | 1 | 12.27 | 5 | 2 | 0 | 0 | 0 | 14.2 | 24 | 20 | 20 | 5 | 4 | 4 | 0 | 11 | 1 | 0 |
| | Oklahoma | 3 | 3 | 2.84 | 7 | 7 | 1 | 1 | 0 | 50.2 | 48 | 20 | 16 | 6 | 4 | 10 | 0 | 52 | 0 | 0 |
| 2002 | Sacramento | 2 | 4 | 5.57 | 14 | 11 | 0 | 0 | 0 | 63.0 | 73 | 45 | 39 | 7 | 2 | 17 | 0 | 52 | 1 | 0 |
| 2003 | Sacramento | 14 | 2 | 3.25 | 24 | 23 | 0 | 0 | 0 | 155.0 | 151 | 59 | 56 | 12 | 2 | 18 | 0 | 117 | 2 | 0 |
| | OAKLAND | 1 | 1 | 3.31 | 4 | 3 | 0 | 0 | 0 | 16.1 | 17 | 7 | 6 | 1 | 2 | 3 | 0 | 15 | 0 | 0 |
| 2004 | OAKLAND | 7 | 6 | 3.27 | 53 | 0 | 0 | 0 | 0 | 96.1 | 85 | 37 | 35 | 13 | 5 | 32 | 6 | 59 | 1 | 1 |
| 2005 | OAKLAND | 7 | 4 | 2.21 | 65 | 0 | 0 | 0 | 5 | 85.2 | 67 | 25 | 21 | 7 | 2 | 19 | 3 | 85 | 2 | 0 |
| 2006 | OAKLAND | 2 | 1 | 2.91 | 53 | 0 | 0 | 0 | 9 | 55.2 | 52 | 18 | 18 | 4 | 1 | 9 | 0 | 51 | 3 | 0 |
| | Sacramento | 0 | 0 | 0.00 | 2 | 1 | 0 | 0 | 0 | 2.0 | 2 | 0 | 0 | 0 | 0 | 0 | 0 | 1 | 0 | 0 |
| 2007 | OAKLAND | 3 | 3 | 4.96 | 17 | 0 | 0 | 0 | 0 | 16.1 | 18 | 9 | 9 | 3 | 0 | 8 | 3 | 13 | 0 | 0 |
| | Stockton | 0 | 0 | 0.00 | 1 | 1 | 0 | 0 | 0 | 1.0 | 0 | 0 | 0 | 0 | 0 | 0 | 0 | 1 | 0 | 0 |
| 2008 | OAKLAND | 10 | 8 | 2.54 | 22 | 22 | 1 | 1 | 0 | 141.2 | 107 | 45 | 40 | 11 | 8 | 34 | 2 | 95 | 1 | 0 |
| | Sacramento | 0 | 1 | 6.75 | 1 | 1 | 0 | 0 | 0 | 2.2 | 5 | 2 | 2 | 0 | 1 | 0 | 0 | 1 | 0 | 0 |
| 2009 | Stockton | 0 | 0 | 0.00 | 1 | 1 | 0 | 0 | 0 | 2.0 | 0 | 0 | 0 | 0 | 0 | 0 | 0 | 2 | 0 | 0 |
| | Sacramento | 0 | 0 | 0.00 | 1 | 1 | 0 | 0 | 0 | 4.0 | 2 | 0 | 0 | 0 | 0 | 1 | 0 | 3 | 0 | 0 |
| | Arizona A's | 0 | 0 | 0.00 | 1 | 1 | 0 | 0 | 0 | 5.0 | 4 | 0 | 0 | 0 | 0 | 0 | 0 | 3 | 0 | 0 |
| ML To | otals | 31 | 24 | 3.14 | 219 | 27 | 1 | 1 | 14 | 426.2 | 370 | 161 | 149 | 44 | 22 | 109 | 14 | 329 | 8 | 1 |

CAREER TRANSACTIONS

1996 — Selected by the Boston Red Sox organization in the 8th round of the free agent draft, June 4. **2001** — Traded to the Texas Rangers organization for catcher Doug Mirabelli, June 12. **2002** — Traded to the Oakland Athletics for Luis Vizcaino, March 18. **2006** — On disabled list, May 7 to June 23; included rehabilitation assignment to Sacramento, June 19 to 23. **2007** — On disabled list, May 15 to end of season; included rehabilitation assignment to Stockton, May 28 to 29. **2008** — On disabled list, April 5 to 25; included rehabilitation assignment to Sacramento, April 21 to 23. On disabled list, August 19 to October 3. **2009** — On disabled list, March 27 to November 3; included rehabilitation assignments to Stockton, July 26 to August 8, Sacramento, August 9 to 12, and Arizona A's, August 13 to 19.

MARK ELLIS

SECOND BASEMAN

Height/Weight: 5-10 / 185 Birthdate: June 6, 1977 Birthplace/Resides: Rapid City, South Dakota / Scottsdale, Arizona

Major League Service: 7 years, 136 days

Obtained: Acquired from Kansas City with Johnny Damon and cash as part of a three-team, seven-player deal, January 8, 2001. The A's traded Ben Grieve and cash to Tampa Bay and A.J. Hinch, Angel Berroa and cash to Kansas City. Tampa Bay traded Roberto Hernandez to Kansas City and Cory Lidle to Oakland. Contract Status: Second year of a two-year contract through 2010 with a club option for 2011.

Bats/Throws: Right / Right

Opening Day Age: 32

14

CAREER HIGHLIGHTS

Completed his seventh season with the A's in 2009 and holds the Oakland record for games played (846) as a second baseman...is the Athletics franchise leader for home runs as a second baseman (78). has led Major League second basemen in fielding twice in the last four years and has a .989 career fielding percentage, which is third best in ML history among second basemen with 750 or more games...has yet to win a Gold Glove...has 21 career triples, which is tied for ninth in Oakland history...hit the fifth walk-off grand slam in Oakland history June 8, 2008 against Los Angeles...set an Athletics franchise record for second basemen with a 102-game errorless streak from May 14 to Sept. 10, 2007...set what was then a Major League record for fielding percentage by a second baseman in 2006 with a mark of .997...hit a career high .316 in 2005 after missing the entire 2004 season with a torn labrum in his right shoulder...was named to the Topps Major League Rookie All-Star Team as the second baseman in 2002...was acquired by the A's from Kansas City prior to the 2001 season in the trade that also netted the A's Johnny Damon and Cory Lidle.

2009 HIGHLIGHTS

Batted .263 with 10 home runs and 61 RBI in 105 games in 2009...missed 55 games while on the disabled list from April 29 to June 27 with a strained left calf...the 105 games were his fewest since appearing in 98 games during his rookie season of 2002, but his 61 RBI were the second best total of his career. appeared in 105 games at second base and made five errors for a .990 fielding percentage...fell three games short of qualifying for the league leaders in fielding but he had the fourth best fielding percentage among American League second basemen with 100 or more games...now has a .98938 career fielding percentage, which is third best in Major League history among second basemen with 750 or more games played...batted .337 with runners in scoring position...hit .219 over his first 43 games through July 27, .344 over a 42-game stretch from July 28 to Sept. 12 and .182 over his final 20 games.

| Year | Club | AVG. | G | AB | R | Н | 2B | 3B | HR | RBI | SH | SF | HP | BB | SO | SB | cs | SLG | OBP | Ε |
|-------|------------|------|-----|------|-----|-----|-----|-------|-------|--------|---------|----|----|-----|-----|----|----|------|------|----|
| 1999 | Spokane | .327 | 71 | 281 | 67 | 92 | 14 | 0 | 7 | 47 | 5 | 4 | 3 | 47 | 40 | 21 | 7 | .452 | .424 | 16 |
| 2000 | Wilmington | .302 | 132 | 484 | 83 | 146 | 27 | 4 | 6 | 62 | 4 | 3 | 7 | 78 | 72 | 25 | 7 | .411 | .404 | 31 |
| | Wichita | .318 | 7 | 22 | 4 | 7 | 1 | 0 | 0 | 4 | 0 | 0 | 0 | 5 | 5 | 1 | 0 | .364 | .444 | 0 |
| 2001 | Sacramento | .273 | 132 | 472 | 71 | 129 | 38 | 0 | 10 | 53 | 5 | 5 | 5 | 54 | 78 | 21 | 7 | .417 | .351 | 19 |
| 2002 | Sacramento | .298 | 21 | 84 | 14 | 25 | 10 | 1 | 0 | 5 | 0 | 0 | 4 | 6 | 13 | 4 | 0 | .440 | .372 | 3 |
| | OAKLAND | .272 | 98 | 345 | 58 | 94 | 16 | 4 | 6 | 35 | 8 | 3 | 4 | 44 | 54 | 4 | 2 | .394 | .359 | 11 |
| 2003 | OAKLAND | .248 | 154 | 553 | 78 | 137 | 31 | 5 | 9 | 52 | 9 | 5 | 7 | 48 | 94 | 6 | 2 | .371 | .313 | 14 |
| 2004 | OAKLAND | | | | | | (| njure | d — C | Did no | t play) | | | | | | | | | |
| 2005 | OAKLAND | .316 | 122 | 434 | 76 | 137 | 21 | 5 | 13 | 52 | 4 | 0 | 4 | 44 | 51 | 1 | 3 | .477 | .384 | 6 |
| 2006 | OAKLAND | .249 | 124 | 441 | 64 | 110 | 25 | 1 | 11 | 52 | 4 | 7 | 8 | 40 | 76 | 4 | 0 | .385 | .319 | 2 |
| | Sacramento | .167 | 4 | 12 | 1 | 2 | 0 | 0 | 0 | 2 | 0 | 0 | 0 | 4 | 2 | 0 | 0 | .167 | .375 | 0 |
| 2007 | OAKLAND | .276 | 150 | 583 | 84 | 161 | 33 | 3 | 19 | 76 | 2 | 3 | 10 | 44 | 94 | 9 | 4 | .441 | .336 | 5 |
| 2008 | OAKLAND | .233 | 117 | 442 | 55 | 103 | 20 | 3 | 12 | 41 | 5 | 2 | 5 | 53 | 65 | 14 | 2 | .373 | .321 | 4 |
| 2009 | OAKLAND | .263 | 105 | 377 | 52 | 99 | 23 | 0 | 10 | 61 | 3 | 5 | 2 | 23 | 54 | 10 | 3 | .403 | .305 | 5 |
| | Stockton | .000 | 2 | 4 | 0 | 0 | 0 | 0 | 0 | 0 | 0 | 0 | 0 | 1 | 1 | 0 | 0 | .000 | .200 | 0 |
| | Sacramento | .182 | 8 | 33 | 2 | 6 | 1 | 0 | 0 | 3 | 0 | 0 | 0 | 0 | 2 | 0 | 0 | .212 | .182 | 0 |
| ML To | otals | .265 | 870 | 3175 | 467 | 841 | 169 | 21 | 80 | 369 | 35 | 25 | 40 | 296 | 488 | 48 | 16 | .407 | .333 | 47 |
| | | | | | | | | | | | | | | | | | | | | |

CAREER TRANSACTIONS

1999 · - Selected by the Kansas City Royals organization in the 9th round of the free agent draft, June 2. 2001 Traded to Oakland with Johnny Damon and cash as part of a three-team seven-player deal in which the A's traded Ben Grieve and cash to Tampa Bay and A.J. Hinch, Angel Berroa and cash to Kansas City; Tampa Bay traded Roberto Hernandez to Kansas City and Cory Lidle to Oakland, January 8. **2004** — On disabled list, March 26 to October 20. 2006 — On disabled list, May 31 to June 30; included rehabilitation assignment to Sacramento, June 26 to 30. 2008 — On disabled list, September 21 to November 14. 2009 — On disabled list, April 29 to June 27; included rehabilitation assignment to Stockton, June 15 to 17, and Sacramento, June 18 to 27

2010 CLIPS

Ellis remains constant amid A's changes

Veteran second baseman embracing role as club leader

By Jane Lee / MLB.com / 03-16-2010

PHOENIX -- Mark Ellis still sports the same boyish look he brought with him to the A's clubhouse upon his arrival in 2002.

It was that same year during which the 25-year-old kid, traded along with Johnny Damon from Kansas City a year before, made his Major League debut. It was also that same year former Oakland outfielder David Justice lent him a warning.

"My first week in the big leagues, he told me, 'One day you're going to look up and 12 years will have gone by," Ellis recalled. "It hasn't been 12, but it's been close, and it's all gone by so fast."

Also gone are plenty of teammates who have walked through Oakland's revolving door. Yet Ellis, aside from the often-injured Eric Chavez, has remained the team's lone steady presence through it all. An average career batting mark, a top-notch glove and decent power have made for quite the bargain for the A's, who are paying Ellis \$5.5 million -- the most he's ever made -- this season.

He's been on first-place teams, last-place teams and every team in between. He's racked up the most games played by an Oakland second baseman (846) and has led the American League in fielding more than once.

However, you won't see Ellis' name on a Gold Glove Award. Perhaps it is East Coast bias and batting average theories that have left the A's second baseman in the dust every season. Anyone in the A's clubhouse will say he is one of the most underrated defensive players in the game, but they'll also say he's one of the most respected.

That, said A's bench coach Tve Waller, comes from Ellis' ability to be a student, teacher, teammate and friend all at once.

"Back when I came up," said Waller, "you were always being tutored by the leaders on the club. Now guys come and go every one or two years, but because Mark has been here so long and has had the success he's had with the A's, the others can look up to him as a guy who knows what it takes to be successful here. He has the respect of everyone on this club.

Said reverence comes with time. And Ellis knows he's put in that time. In fact, the A's veteran currently represents the team's oldest player at the ripe age of 32. "When you think about it," said a smiling Chavez," that doesn't just make him the oldest player here,

but that makes him the oldest player in the organization.

"I don't want that title. I'm glad he has it."

Ellis wears the title well, though. And he can't help but laugh when thinking of how many times

Mark Ellis, continued

Chavez -- who is just six months younger -- has reminded him of it.

Only Chavez, who made his debut for the A's in 1998, has been with the team longer than Ellis. But the six-time Gold Glove third baseman has played in only 121 games during the past three seasons while Ellis has appeared in 372.

His presence at second base, which was missing during the 2004 season due to a dislocated right shoulder, has now become one of the only sure things in Oakland, where players are constantly on the move. On Monday, he noticed former A's shortstop Orlando Cabrera's name in the Reds lineup and on Wednesday, he'll face former teammate Barry Zito before catching up with ex-A's pitcher Dan Haren when the Diamondbacks come to town Thursday.

Call it the norm, he says.

"It's nice to be able to still see all these guys," Ellis said, "but it's a little strange. There's times when it's really tough, because you've been with these guys and they're not only teammates but friends. At the same time, you get to meet new people and build new relationships pretty easily here.

"I think in a perfect world everyone would have their nine guys out there who they'd like to play with every year, but that's just how baseball is. It's how it is throughout the league and probably a little more here, but it's the way it goes."

Ellis is in the final year of a two-year contract but has a club option for 2011. And even though everyone around him in Oakland is seemingly getting younger, he wouldn't mind getting older while playing alongside them. He became a free agent following the 2008 season but never really bothered looking elsewhere.

"I love it here," Ellis said. "I obviously went through the same deal with my contract a couple years ago and chose to stay here. We're very comfortable here. It's a great place, and the team is moving in the right direction. That's ideal for me."

An extension is also ideal for his family. Young kids Briggs and Adelaide have only ever known the Bay Area, and Ellis and his wife, Sarah, relish the opportunity to visit the same doctors and grocery stores while also staying connected to the same neighbors and friends. "I try not to think about it too much," Ellis said. "But if that time to leave here ever comes, whether

"I try not to think about it too much," Ellis said. "But if that time to leave here ever comes, whether through retirement or going to a different team, that's going to be tough."

The boyish look may gradually disappear in the coming years, but Ellis insists that no matter his age or location, his constant love and dedication for the game will always join him for the ride.

"I just want to stay on the field and play as many games as I can and win as many games as I can," he said. "Nothing in this game is guaranteed."

Nothing, says Waller, except Ellis' daily work ethic.

"Mark, from Day 1, has brought a sense of professionalism," he said. "The way he goes about his work, how he interacts with the team, it's a special thing. He pours so much into his teammates, and he's always there with that leadership that can bring these guys to another level."

JAKE FOX

INFIELDER

Height/Weight: 5-10 / 219 Birthdate: July 20, 1982 Birthplace/Resides: Beech Grove, Indiana / Gilbert, Arizona Major League Service: 145 days

Bats/Throws: Right / Right **Opening Day Age: 27**

50

Obtained: Acquired from the Chicago Cubs with Aaron Miles and cash considerations for Jeff Gray, Ronny Morla and Matt Spencer, December 3, 2009

Contract Status: First year of a one-year contract through 2010.

CAREER HIGHLIGHTS

Was acquired from the Chicago Cubs following the 2009 season...made his Major League debut with the Cubs in 2007, appearing in seven games, and also batted .259 with 11 home runs and 44 RBI in 82 games with Chicago last year...enters the 2010 season a .252 career hitter with 11 home runs and 45 RBI in just 89 games...was originally drafted by the Cubs in the third round of the 2003 draft and has a .293 (691 for 2355) career average in the minors with 167 doubles, 10 triples, 122 home runs and 436 RBI in 640 games over seven professional seasons...converted from a catcher to an infielder/outfielder during the 2007 campaign...was named to the Southern League Postseason All-Star Team in 2008 as a designated hitter after leading the league with a .580 slugging percentage and ranking second with 25 home runs.

2009 HIGHLIGHTS

Saw big league action for the first time since 2007, posting a .259 batting average with 11 homers and 44 RBI for Chicago...had two stints with the big league club from May 27-June 9, and June 16 through the end of the season ... batted .263 with 10 homers and 33 RBI against right-handed pitchers compared to a .250 average with one homer and 11 RBI off southpaws...appeared in 27 games (23 starts) at third base, seven games (five starts) at first base, three games (two starts) in right field, 23 games (15 starts) in left field, three games as designated hitter and three games as catcher...in 45 games with Triple-A Iowa, owned a .409 batting average with 17 homers and 53 RBI.

| | | | | | LI | FET | IME | PL/ | AYIN | IG R | ECO | ORD |) | | | | | | | |
|-------|---|------|-----|-----|----|-----|-----|-----|-------------|------|-----|-----|----|----|----|----|----|------|------|---|
| Year | Club | AVG. | G | AB | R | Н | 2B | 3B | HR | RBI | SH | SF | HP | BB | SO | SB | CS | SLG | OBP | E |
| 2003 | AZL Cubs | .240 | 15 | 50 | 4 | 12 | 5 | 0 | 1 | 6 | 0 | 0 | 1 | 5 | 14 | 0 | 1 | .400 | .321 | 5 |
| | Lansing | .260 | 29 | 100 | 13 | 26 | 8 | 0 | 5 | 12 | 0 | 1 | 3 | 8 | 19 | 0 | 0 | .490 | .330 | 3 |
| 2004 | | | | | | | | | | | | | | | | 13 | | | | |
| 2005 | | | | | | | | | | | | | | | | | | | | |
| 2006 | 2006 Daytona .313 66 249 45 78 15 1 16 61 1 8 6 27 49 4 1 .574 .383 5 | | | | | | | | | | | | | | | | | | | |
| | West Tenn .269 55 193 20 52 17 0 5 25 0 1 1 9 44 0 0 .435 .304 3 | | | | | | | | | | | | | | | 3 | | | | |
| 2007 | | | | | | | | | | | | | | | | 6 | | | | |
| | CHICAGO (NL) | .143 | 7 | 14 | 3 | 2 | 2 | 0 | 0 | 1 | 0 | 0 | 0 | 1 | 2 | 0 | 0 | .286 | .200 | 0 |
| | lowa | .283 | 25 | 99 | 18 | 28 | 7 | 0 | 6 | 19 | 0 | 0 | 4 | 5 | 23 | 2 | 0 | .535 | .343 | 1 |
| 2008 | lowa | .222 | 29 | 117 | 17 | 26 | 10 | 1 | 6 | 26 | 0 | 0 | 1 | 2 | 31 | 3 | 0 | .479 | .242 | 3 |
| | Tennessee | .307 | 105 | 388 | 76 | 119 | 29 | 1 | 25 | 79 | 0 | 8 | 17 | 46 | 73 | 4 | 2 | .580 | .397 | 5 |
| 2009 | lowa | .409 | 45 | 164 | 44 | 67 | 14 | 3 | 17 | 53 | 0 | 1 | 8 | 21 | 31 | 2 | 1 | .841 | .495 | 3 |
| | CHICAGO (NL) | .259 | 82 | 216 | 23 | 56 | 12 | 0 | 11 | 44 | 0 | 6 | 5 | 14 | 47 | 0 | 0 | .468 | .311 | 7 |
| ML To | otals | .252 | 89 | 230 | 26 | 58 | 14 | 0 | 11 | 45 | 0 | 6 | 5 | 15 | 49 | 0 | 0 | .457 | .305 | 7 |
| | | | | | | | | | | | | | | | | | | | | |
| | | | | | (| CAR | EER | RTR | AN | SAC | TIO | NS | | | | | | | | |

- Selected by the Chicago Cubs organization in the 3rd round of the First-Year Player Draft. 2009 -2003 -- Traded to the Oakland Athletics with infielder Aaron Miles and cash considerations for pitcher Jeff Gray, minor league pitcher Ronny Morla and minor league outfielder Matt Spencer, December 3.

CHAD GAUDIN

RIGHT-HANDED PITCHER

Height/Weight: 5-10 / 190Bats/Throws: Right / RightBirthdate: March 24, 1983Opening Day Age: 27Birthplace/Resides: River Ridge, Louisiana / Harahan, LouisianaMajor League Service: 4 years, 163 daysObtained: Signed as a free agent, March 29, 2010Contract Status: First year of a one-year contract through 2010.

CAREER HIGHLIGHTS

The 27-year old right-hander has spent seven seasons in the Majors and is 34-35 with a 4.50 ERA in 216 games, including 75 starts...enters the 2010 season with a 21-28 record and a 4.72 ERA (215 er in 409.2 ip) in 75 career starts and 13-7 with a 4.00 ERA (83 er in 186.2 ip) in 141 relief appearances... spent three seasons with the A's from 2006-08 and was 20-18 with a 4.00 ERA in 115 games, 40 starts... was dealt to the Chicago Cubs in the Rich Harden trade July 8, 2008 and pitched for San Diego and New York (AL) last year...was on the Yankees roster for all three postseason series but pitched just once in Game 4 of the ALCS...had a career best 20.2 inning scoreless streak as a reliever from July 13 to September 9, 2006...made his Major League debut on August 1, 2003 at the age of 20 years, 130 days... tossed a perfect game for Double-A Orlando on July 15, 2003 against Jacksonville

57

2009 HIGHLIGHTS

Combined to go 6-10 with a 4.64 ERA in 31 appearances, 25 starts, with the Yankees and Padres... opponents batted .258, including .296 (80 for 270) by left-handed hitters and .224 (66 for 295) by right-handers... allowed just four home runs in 270 at bats to left-handed hitters...went 77.1 innings without surrendering a homer to a left-handed batter between June 12 and Sept. 22...went 5-10 with a 4.76 ERA as a starter and also made six relief appearances, going 1-0 with a 3.46 ERA and 14 strikeouts in 13.0 innings...allowed 3 of 4 inherited runners to score...retired 4 of 6 first batters faced (66.7%)...each relief appearance lasted more than 1.0 inning...averaged 8.49 strikeouts per nine innings, ranking him 15th among Major League pitchers with 100.0 or more innings pitched.

| | | | | | L | IFE | TIM | E PI | тсн | IING F | REC | ORD |) | | | | | | | |
|-------|---------------|-----|----|-------|-----|-----|-----|------|-----|--------|-----|-----|-----|----|----|-----|-----|-----|----|----|
| Year | Club | w | L | ERA | G | GS | CG | SHO | sv | IP | Н | R | ER | HR | HB | BB | IBB | SO | WP | BK |
| 2002 | Charleston-SC | 4 | 6 | 2.26 | 26 | 17 | 0 | 0 | 1 | 119.1 | 106 | 43 | 30 | 5 | 11 | 37 | 0 | 106 | 4 | 3 |
| 2003 | Bakersfield | 5 | 3 | 2.13 | 14 | 14 | 1 | 0 | 0 | 80.1 | 63 | 23 | 19 | 2 | 1 | 23 | 0 | 70 | 0 | 2 |
| | Orlando | 2 | 0 | 0.47 | 3 | 3 | 1 | 1 | 0 | 19.0 | 8 | 1 | 1 | 0 | 0 | 3 | 0 | 23 | 0 | 0 |
| | TAMPA BAY | 2 | 0 | 3.60 | 15 | 3 | 0 | 0 | 0 | 40.0 | 37 | 18 | 16 | 4 | 1 | 16 | 0 | 23 | 1 | 0 |
| 2004 | Durham | 1 | 3 | 4.72 | 17 | 7 | 0 | 0 | 2 | 47.2 | 48 | 26 | 25 | 8 | 2 | 17 | 0 | 52 | 0 | 1 |
| | TAMPA BAY | 1 | 2 | 4.85 | 26 | 4 | 0 | 0 | 0 | 42.2 | 59 | 27 | 23 | 4 | 4 | 16 | 4 | 30 | 0 | 0 |
| 2005 | Syracuse | 9 | 8 | 3.35 | 23 | 23 | 2 | 2 | 0 | 150.1 | 140 | 61 | 56 | 12 | 8 | 35 | 0 | 113 | 5 | 2 |
| | TORONTO | 1 | 3 | 13.15 | 5 | 3 | 0 | 0 | 0 | 13.0 | 31 | 19 | 19 | 6 | 1 | 6 | 0 | 12 | 0 | 0 |
| 2006 | Sacramento | 3 | 0 | 0.37 | 4 | 4 | 0 | 0 | 0 | 24.1 | 14 | 6 | 1 | 0 | 0 | 8 | 0 | 26 | 0 | 0 |
| | OAKLAND | 4 | 2 | 3.09 | 55 | 0 | 0 | 0 | 2 | 64.0 | 51 | 24 | 22 | 3 | 1 | 42 | 2 | 36 | 2 | 2 |
| 2007 | OAKLAND | 11 | 13 | 4.42 | 34 | 34 | 1 | 0 | 0 | 199.1 | 205 | 108 | 98 | 21 | 8 | 100 | 8 | 154 | 3 | 1 |
| 2008 | OAKLAND | 5 | 3 | 3.59 | 26 | 6 | 0 | 0 | 0 | 62.2 | 63 | 29 | 25 | 6 | 3 | 17 | 1 | 44 | 2 | 1 |
| | CHICAGO (NL) |) 4 | 2 | 6.26 | 24 | 0 | 0 | 0 | 0 | 27.1 | 29 | 21 | 19 | 5 | 0 | 10 | 2 | 27 | 0 | 1 |
| 2009 | Portland-d | 0 | 0 | 0.00 | 2 | 2 | 0 | 0 | 0 | 8.2 | 4 | 0 | 0 | 0 | 0 | 2 | 0 | 10 | 1 | 0 |
| | SAN DIEGO | 4 | 10 | 5.13 | 20 | 19 | 0 | 0 | 0 | 105.1 | 105 | 69 | 60 | 7 | 5 | 56 | 3 | 105 | 4 | 1 |
| | NEW YORK (A | L)2 | 0 | 3.43 | 11 | 6 | 0 | 0 | 0 | 42.0 | 41 | 16 | 16 | 7 | 3 | 20 | 1 | 34 | 3 | 0 |
| AL To | otals | 26 | 23 | 4.33 | 172 | 56 | 1 | 0 | 2 | 463.2 | 487 | 241 | 219 | 51 | 21 | 217 | 16 | 333 | 11 | 4 |
| NL To | otals | 8 | 12 | 5.36 | 44 | 19 | 0 | 0 | 0 | 132.2 | 134 | 90 | 79 | 12 | 5 | 66 | 5 | 132 | 4 | 2 |
| ML To | otals | 34 | 35 | 4.50 | 216 | 75 | 1 | 0 | 2 | 596.1 | 621 | 331 | 298 | 63 | 26 | 283 | 21 | 465 | 15 | 6 |
| | | | | | | | | | | | | | | | | | | | | |

CAREER TRANSACTIONS

2001 — Selected by the Tampa Bay Devil Rays organization in the 34th round of the June draft. 2004 — Traded to the Toronto Blue Jays for catcher Kevin Cash, December 12. 2005 — Traded to the Oakland Athletics for a player to be named later (outfielder Dustin Majewski on December 8), December 5. 2008 — On disabled list, March 19 to April 7; included rehabilitation assignment to Sacramento, April 3 to 7. Traded to the Chicago Cubs with pitcher Rich Harden for pitcher Sean Gallagher, catcher Josh Donaldson, infielder Eric Patterson and outfielder Matt Murton, July 8. 2009 — Released, April 5; signed by the San Diego Padres to a minor league contract, April 16. Claimed off waivers by the New York Yankees, August 6. 2010 — Released, March 25; signed by the Oakland Athletics, March 29.

GIO GONZALEZ

LEFT-HANDED PITCHER

 Height/Weight: 6-0 / 206
 Bats/Throws: Right / Left

 Birthdate: September 19, 1985
 Opening Day Age: 24

 Birthplace/Resides: Hialeah, Florida / Hialeah, Florida
 Hialeah, Florida

 Major League Service: 162 days
 162 days

Obtained: Acquired from the Chicago White Sox with Fautino De Los Santos and Ryan Sweeney in exchange for Nick Swisher, January 3, 2008.

Contract Status: First year of a one-year contract through 2010.

CAREER HIGHLIGHTS

Made his Major League debut with Oakland in 2008 and has spent parts of each of the last two seasons with the A's, compiling a 7-11 record and a 6.24 ERA in 30 games, 24 starts...has 143 strikeouts in 132.2 innings, an average of 9.70 per nine innings...enters the 2010 season with a 43-36 record and a 3.54 ERA (266 er in 676.1 ip) in 126 appearances, 123 starts, in six minor league seasons...struck out 776 in 676.1 innings (10.33 per nine innings) and held minor league opponents to a .221 (548 for 2482) batting average...ranked fifth among American League rookies with 109 strikeouts in 2009...was named to the Pacific Coast League Postseason All-Star Team in 2008...was a Southern League Postseason All-Star in 2007 after leading all of minor league baseball with 185 strikeouts...participated in the 2006 All-Star Futures Game at PNC Park in Pittsburgh...has been traded three times in his career... was originally drafted by the Chicago White Sox as a compensation pick following the first round of the 2004 draft and was dealt to Philadelphia in the Jim Thome trade following the 2005 season...was reacquired by the White Sox following the 2006 season and was dealt to Oakland in the Nick Swisher trade in January, 2008.

2009 HIGHLIGHTS

Began the season at Triple-A Sacramento and had two one-game stints with Oakland before returning for a third time June 24...spent the remainder of the season in the starting rotation and was 6-7 with a 5.75 ERA in 20 games, 17 starts, overall...had 109 strikeouts, which ranked fifth among American League rookies and was the seventh-best total by a rookie in Oakland history...now has 143 strikeouts and 81 walks in 132.2 career innings for an average of 9.70 strikeouts and 5.49 walks per nine innings... went 4-1 with a 2.51 ERA in 12 games, all starts, with the River Cats...held the opposition to a .194 batting average, including .160 with runners in scoring position...struck out 71 in 61.0 innings, an average of 10.48 per nine innings...also issued 34 walks (5.02 per nine innings).

| | LIFETIME PITCHING RECORD | | | | | | | | | | | | | | | | | | | |
|-------|--|---|----|------|----|----|----|-----|----|-------|-----|-----|----|----|----|----|-----|-----|----|----|
| Year | Club | w | L | ERA | G | GS | CG | SHO | sv | IP | н | R | ER | HR | HB | BB | IBB | SO | WP | BK |
| 2004 | Bristol | 1 | 2 | 2.25 | 7 | 6 | 0 | 0 | 0 | 24.0 | 17 | 8 | 6 | 0 | 0 | 8 | 0 | 36 | 4 | 1 |
| | Kannapolis 1 1 3.03 6 6 0 0 32.2 30 13 11 1 0 13 0 27 1 05 Kannapolis 5 3 1.87 11 10 0 0 57.2 36 16 12 3 2 22 0 84 2 | | | | | | | | | | | | | | | 1 | | | | |
| 2005 | 05 Kannapolis 5 3 1.87 11 10 0 0 0 57.2 36 16 12 3 2 22 0 84 2 3 | | | | | | | | | | | | | | | 3 | | | | |
| | Winston-Salem 8 3 3.56 13 13 0 0 73.1 61 33 29 5 1 25 0 79 2 | | | | | | | | | | | | | | | 3 | | | | |
| 2006 | Reading | 7 | 12 | 4.66 | 27 | 27 | 0 | 0 | 0 | 154.2 | 140 | 88 | 80 | 24 | 8 | 81 | 0 | 166 | 9 | 2 |
| 2007 | Birmingham | 9 | 7 | 3.18 | 27 | 27 | 0 | 0 | 0 | 150.0 | 116 | 57 | 53 | 10 | 2 | 57 | 1 | 185 | 5 | 2 |
| 2008 | Sacramento | 8 | 7 | 4.24 | 23 | 22 | 1 | 0 | 0 | 123.0 | 106 | 65 | 58 | 12 | 2 | 61 | 1 | 128 | 5 | 0 |
| | OAKLAND | 1 | 4 | 7.68 | 10 | 7 | 0 | 0 | 0 | 34.0 | 32 | 34 | 29 | 9 | 3 | 25 | 1 | 34 | 1 | 0 |
| 2009 | Sacramento | 4 | 1 | 2.51 | 12 | 12 | 0 | 0 | 0 | 61.0 | 42 | 21 | 17 | 5 | 3 | 34 | 2 | 71 | 6 | 0 |
| | OAKLAND | 6 | 7 | 5.75 | 20 | 17 | 0 | 0 | 0 | 98.2 | 113 | 68 | 63 | 14 | 1 | 56 | 2 | 109 | 2 | 0 |
| ML To | tals | 7 | 11 | 6.24 | 30 | 24 | 0 | 0 | 0 | 132.2 | 145 | 102 | 92 | 23 | 4 | 81 | 3 | 143 | 3 | 0 |
| | | | | | | | | | | | | | | | | | | | | |

CAREER TRANSACTIONS

2004 — Selected by the Chicago White Sox organization as a compensation pick following the 1st round (38th selection overall) of the First-Year Player Draft. **2005** — Traded with outfielder Aaron Rowand and pitcher Daniel Haigwood to the Philadelphia Phillies for first baseman Jim Thome and cash, November 25. **2006** — Traded with pitcher Gavin Floyd to the Chicago White Sox for pitcher Freddy Garcia, December 7. **2008** — Traded with pitcher Fautino De Los Santos and outfielder Ryan Sweeney to the Oakland Athletics for first baseman/outfielder Nick Swisher, January 3.



GABE GROSS

OUTFIELDER

Height/Weight: 6-3 / 210 Bats/Throws: Left / Right Birthdate: October 21, 1979 **Opening Day Age: 30** Birthplace/Resides: Baltimore, Maryland / Auburn, Alabama Major League Service: 4 years, 114 days Obtained: Signed as a free agent, February 1, 2010 Contract Status: First year of a one-year contract through 2010.

CAREER HIGHLIGHTS

Has played for three teams in six seasons in the majors, including stops in Toronto (2004-05), Milwaukee (2006-08) and Tampa Bay (2008-90)...has a .152 (23 for 151) career average against left-handed pitching and .251 (273 for 1088) against right-handers...has hit 36 of his 39 career home runs off righties...connected for three pinch hit home runs over a 12-game stretch, April 4 to 18, 2006.

2009 HIGHLIGHTS

Started 71 games (67 in right field, four at designated hitter)...the Rays were 41-26 when he started in right...platooned with Gabe Kapler in right for much of the season...had only three starts vs. lefthanders...batted .172 (5 for 29) against lefties and has .152 (23 for 151) career average vs. southpaws. batted .233 (59 for 253) vs. righties giving him a .251 (273 for 1088) career mark...was 2 for 27 (.074) as a pinch-hitter...among the 57 players with 20 or more pinch-hit at bats in 2009, only the Mets Gary Sheffield had a lower average (1 for 24, .042).

| | | | | | LI | FET | IME | PL/ | AYIN | IG R | RECO | ORD |) | | | | | | | |
|-------|-----------|------|-----|------|-----|-----|-----|-----|------|------|------|-----|----|-----|-----|----|----|------|------|----|
| Year | Club | AVG. | G | AB | R | н | 2B | 3B | HR | RBI | SH | SF | HP | BB | SO | SB | CS | SLG | OBP | E |
| 2001 | Dunedin | .302 | 35 | 126 | 23 | 38 | 9 | 2 | 4 | 15 | 0 | 1 | 2 | 26 | 29 | 4 | 2 | .500 | .426 | 5 |
| | Tennessee | .244 | 11 | 41 | 8 | 10 | 1 | 0 | 3 | 11 | 0 | 1 | 3 | 6 | 12 | 0 | 1 | .488 | .373 | 0 |
| 2002 | Tennessee | .238 | 112 | 403 | 57 | 96 | 17 | 5 | 10 | 54 | 2 | 2 | 5 | 53 | 71 | 8 | 2 | .380 | .333 | 2 |
| 2003 | New Haven | .319 | 84 | 310 | 52 | 99 | 23 | 3 | 7 | 51 | 2 | 2 | 5 | 52 | 53 | 3 | 2 | .481 | .423 | 3 |
| | Syracuse | .264 | 53 | 182 | 22 | 48 | 16 | 2 | 5 | 23 | 0 | 0 | 3 | 31 | 56 | 1 | 1 | .456 | .380 | 2 |
| 2004 | Syracuse | .294 | 103 | 377 | 52 | 111 | 29 | 2 | 9 | 54 | 0 | 2 | 1 | 53 | 81 | 4 | 5 | .454 | .381 | 3 |
| | TORONTO | .209 | 44 | 129 | 18 | 27 | 4 | 0 | 3 | 16 | 0 | 0 | 0 | 19 | 31 | 2 | 2 | .310 | .311 | 0 |
| 2005 | TORONTO | .250 | 40 | 92 | 11 | 23 | 4 | 1 | 1 | 7 | 0 | 0 | 0 | 10 | 21 | 1 | 1 | .348 | .324 | 1 |
| | Syracuse | .297 | 102 | 390 | 64 | 116 | 29 | 4 | 6 | 46 | 2 | 3 | 2 | 52 | 83 | 14 | 2 | .438 | .380 | 4 |
| 2006 | MILWAUKEE | .274 | 117 | 208 | 42 | 57 | 15 | 0 | 9 | 38 | 3 | 3 | 2 | 36 | 60 | 1 | 0 | .476 | .382 | 2 |
| 2007 | MILWAUKEE | .235 | 93 | 183 | 28 | 43 | 12 | 2 | 7 | 24 | 0 | 1 | 1 | 25 | 37 | 3 | 1 | .437 | .329 | 2 |
| | Nashville | .355 | 20 | 76 | 13 | 27 | 3 | 2 | 4 | 10 | 0 | 0 | 0 | 14 | 14 | 2 | 0 | .605 | .456 | 3 |
| 2008 | MILWAUKEE | .209 | 16 | 43 | 6 | 9 | 3 | 0 | 0 | 2 | 0 | 1 | 0 | 10 | 7 | 2 | 0 | .279 | .352 | 1 |
| | TAMPA BAY | .242 | 127 | 302 | 40 | 73 | 13 | 3 | 13 | 38 | 0 | 1 | 2 | 40 | 75 | 2 | 2 | .434 | .333 | 1 |
| 2009 | TAMPA BAY | .227 | 115 | 282 | 31 | 64 | 16 | 1 | 6 | 36 | 1 | 1 | 0 | 42 | 79 | 6 | 3 | .355 | .326 | 3 |
| AL To | tals | .232 | 326 | 805 | 100 | 187 | 37 | 5 | 23 | 97 | 1 | 2 | 2 | 111 | 206 | 11 | 8 | .376 | .326 | 5 |
| NL To | tals | .251 | 226 | 434 | 76 | 109 | 30 | 2 | 16 | 64 | 3 | 5 | 3 | 71 | 104 | 6 | 1 | .440 | .357 | 5 |
| ML To | otals | .239 | 552 | 1239 | 176 | 296 | 67 | 7 | 39 | 161 | 4 | 7 | 5 | 182 | 310 | 17 | 9 | .399 | .337 | 10 |
| | | | | | | | | | | | | | | | | | | | | |

CAREER TRANSACTIONS

- Selected by the Toronto Blue Jays organization in the 1st round (15th selection overall) of the June Draft. 2005 2001 -— Traded to the Milwaukee Brewers with pitcher Dave Bush and a player to be named later (pitcher Zach Jackson) for first baseman Lyle Overbay and a PTBNL (pitcher Ty Taubenheim), December 7. **2008** — Traded to the Tampa Bay Rays for pitcher Josh Butler, April 22. **2009** Signed by the Oakland Athletics, February 1. - Elected free agency (contract non-tender), December 13. 2010

2010 CLIPS

Gross' goal: Produce fully in limited time Susan Slusser, Chronicle Staff Writer, 3/23/2010

Sometimes. Gabe Gross wonders how he might have fared if he'd stuck with football.

The onetime Auburn quarterback gave up that sport in his sophomore season to concentrate on baseball, and he doesn't second-guess the decision - how could he? He has a career in major-league baseball. He does think, however, about what type of quarterback he might have been with another year or two of experience.

"I came in as a true freshman and played two thirds of that season, and I did a lot of the stupid things true freshmen do, made a lot of mistakes - I didn't have a clue what I was doing," said Gross, who went from a simple high-school offense to a complex Terry Bowden offense. "Then I hung football up my sophomore year; I wasn't starting and I had to make a decision about which sport to focus on.

I don't regret it at all, but I'd love to see where I would have been as a junior or senior if I'd stayed and learned some things. I do think about that once in a while.'

On the baseball field, Gross might have similar questions: What type of player might he be with regular playing time?

The A's new outfielder hasn't been an everyday player, really. Sure, now and then he gets a stretch of extended time when a starting outfielder goes down, but really, Gross, 30, has been a bench player in the big leagues.

That's fairly unusual, because reserves tend to be older players on the down side of their careers; young players often don't handle part-time play well. Yet, since he came to the majors at the age of 24, Gross has not had more than 345 at-bats in a season; in fact, it's usually more like 200 at-bats.

'When you have to do something, you find a way; it's sink or swim in that role," said Gross, who cited Tampa Bay coach George Hendrick as a major help in learning to succeed as a part-timer.

"I've had some success coming off the bench, but I always feel like I could have done a lot better. I haven't been satisfied at all with the way I've produced in the at-bats I've had. Some of that is me, and some of that is never getting regular at-bats."

Throughout his career, Gross has had a big leg kick as part of his swing. Any exaggerated motions or extra moving parts are hard to keep fine-tuned without regular at-bats, and Gross was finding it ever more difficult to be consistent with his timing device sometimes on, sometimes off.

'It was kind of self-defeating," he said. "I fought it for several years, I tried to keep with it, because when things went well with the leg kick, they went really well. But when they went bad, they went really, really bad. It hit me straight in the face that I needed to change. Being really stubborn, it took me four years to do it."

So this offseason, Gross began to try to minimize the kick. Now, it's more like a small step instead of a big kick, and his swing is simpler.

"No matter what you do to load (the swing), if you're not getting consistent at-bats, it's hard to maintain," said A's hitting coach Jim Skaalen, who also worked with Gross in Milwaukee. "Smaller movements are easier to maintain, and he's adding some rhythm to his stride."

It appears to be working. Gross is 13-for-36 (.361), and he has a team-high 11 RBIs while playing all over the outfield.

A knack for driving in runs should assure Gross of plenty of at-bats, but he'd still like to be in the lineup on a regular basis, even if he realizes that the starting outfield of Coco Crisp, Rajai Davis and Ryan Sweeney might make that difficult.

I hold out hope that in some way, shape or form, I'll get everyday play sometime," Gross said. "But as long as this is my role, I'll embrace it.

KEVIN KOUZMANOFF

THIRD BASEMAN

Height/Weight: 6-1 / 210 Birthdate: July 25, 1981

Bats/Throws: Right / Right Opening Day Age: 28

Birthplace/Resides: Newport Beach, California / Evergreen, Colorado

Major League Service: 3 years, 30 days Obtained: Acquired from the San Diego Padres with infielder Eric Sogard for outfielders Scott Hairston and Aaron Cunningham, January 16, 2010

Contract Status: First year of a one-year contract through 2010.

CAREER HIGHLIGHTS

Was acquired from San Diego prior to the 2010 season after collecting at least 30 doubles, 18 home runs and 74 RBI in each of the last three seasons with the Padres...set the National League record for fielding percentage by a third baseman with a .990 mark in 2009...set a Padres single season record with 15 hit by pitches in 2008...tied the San Diego rookie record with 18 home runs in 2007...was originally drafted by Cleveland in the sixth round of the 2003 draft and made his Major League debut with the Indians in 2006...became the first player in ML history to hit a grand slam on the first pitch of his first career plate appearance, Sept. 2, 2006 at Texas.

2009 HIGHLIGHTS

Played in 141 games for the Padres, including 134 starts at third base...matched his career high with 31 doubles while tallying a career-best 88 RBI...set the National League record for fielding percentage by a third baseman with a .990 mark...made just three errors in 311 total chances...previous record was .987 by Vinny Castilla in 2004...committed his first error of the season May 29 at Colorado, snapping a 72-game errorless streak dating back to Aug. 30, 2008...his final error came July 16 and he finished the season with a 53-game errorless streak...hit .274 after the All-Star break after hitting .244 over the first half...went 47 for 155 (.303) with runners in scoring position.

| Year | Club | AVG. | G | AB | R | Н | 2B | 3B | HR | RBI | SH | SF | HP | BB | SO | SB | CS | SLG | OBP | Е |
|-------|----------------|-------|-----|------|-----|-----|----|----|----|-----|----|----|----|----|-----|----|----|------|------|----|
| 2003 | Mahoning Valle | y.272 | 54 | 206 | 31 | 56 | 8 | 1 | 8 | 33 | 0 | 4 | 3 | 21 | 36 | 2 | 1 | .437 | .342 | 6 |
| 2004 | Lake County | .330 | 123 | 473 | 74 | 156 | 35 | 5 | 16 | 87 | 0 | 5 | 9 | 44 | 75 | 5 | 4 | .526 | .394 | 14 |
| | Akron | .208 | 7 | 24 | 3 | 5 | 1 | 1 | 1 | 6 | 0 | 1 | 0 | 2 | 5 | 0 | 0 | .458 | .259 | 3 |
| 2005 | Kinston | .339 | 68 | 254 | 47 | 86 | 20 | 4 | 12 | 58 | 0 | 4 | 5 | 24 | 51 | 3 | 1 | .591 | .401 | 12 |
| | Mahoning Valle | y.143 | 3 | 7 | 0 | 1 | 0 | 0 | 0 | 0 | 0 | 0 | 0 | 1 | 2 | 0 | 0 | .143 | .250 | 2 |
| 2006 | Akron | .389 | 67 | 244 | 46 | 95 | 19 | 1 | 15 | 55 | 0 | 3 | 6 | 23 | 34 | 2 | 3 | .660 | .449 | 10 |
| | Buffalo | .353 | 27 | 102 | 22 | 36 | 9 | 0 | 7 | 20 | 0 | 2 | 1 | 10 | 12 | 2 | 1 | .647 | .409 | 5 |
| | CLEVELAND | .214 | 16 | 56 | 4 | 12 | 2 | 0 | 3 | 11 | 0 | 0 | 0 | 5 | 12 | 0 | 0 | .411 | .279 | 1 |
| 2007 | SAN DIEGO | .275 | 145 | 484 | 57 | 133 | 30 | 2 | 18 | 74 | 2 | 6 | 10 | 32 | 94 | 1 | 0 | .457 | .329 | 22 |
| 2008 | SAN DIEGO | .260 | 154 | 624 | 71 | 162 | 31 | 4 | 23 | 84 | 0 | 6 | 15 | 23 | 139 | 0 | 0 | .433 | .299 | 11 |
| 2009 | SAN DIEGO | .255 | 141 | 529 | 50 | 135 | 31 | 1 | 18 | 88 | 0 | 6 | 11 | 27 | 106 | 1 | 0 | .420 | .302 | 3 |
| AL To | tals | .214 | 16 | 56 | 4 | 12 | 2 | 0 | 3 | 11 | 0 | 0 | 0 | 5 | 12 | 0 | 0 | .411 | .279 | 1 |
| NL To | tals | .263 | 440 | 1637 | 178 | 430 | 92 | 7 | 59 | 246 | 2 | 18 | 36 | 82 | 339 | 2 | 0 | .436 | .309 | 36 |
| ML To | otals | .261 | 456 | 1693 | 182 | 442 | 94 | 7 | 62 | 257 | 2 | 18 | 36 | 87 | 351 | 2 | 0 | .435 | .308 | 37 |
| | | | | | | | | | | | | | | | | | | | | |

CAREER TRANSACTIONS

2003 — Selected by the Cleveland Indians organization in the sixth round of the First-Year Player Draft. **2006** — Traded to the San Diego Padres with pitcher Andrew Brown for infielder Josh Barfield, November 8. **2010** — Traded to the Oakland Athletics with infielder Eric Sogard for outfielders Scott Hairston and Aaron Cunningham, January 16.

2010 CLIPS

Persistence has paid off for Kouzmanoff

By Joe Stiglich/Bay Area News Group. 3/7/10

PHOENIX — To understand Kevin Kouzmanoff's blue-collar approach to baseball, you must understand the unlikely path he blazed to the major leagues.

The A's new third baseman hardly was a can't-miss prospect coming out of Evergreen (Colo.) High School. He held no aspirations of playing after high school until a summer league coach offered a late invitation to join his team.

Then he bounced around three colleges before the Cleveland Indians drafted him in the sixth round in 2003.

"He was never the best player on his team," Kouzmanoff's father, Marc, said. "He was never that stud that anyone looked at and said he's a future major league baseball player. But he was persistent."

Now that Kouzmanoff, 28, has established himself in the big leagues, there's hardly anything "big league" about him. He returns to Evergreen every winter to work with his hitting guru, a friend who's a carpenter by trade and has no formal background in coaching. And, as his name swirled in trade rumors this winter, Kouzmanoff escaped by working in an auto shop surrounded by mechanics who had no idea he was a ballplayer until he told them.

Kouzmanoff has brought that workmanlike manner to the A's since being obtained in a Jan. 16 trade from the San Diego Padres. Kouzmanoff has called on infield coach Mike Gallego frequently because he loves taking extra grounders.

"If it takes staying late or coming in early, I'm all about it because I have to take enough reps to feel like I'm prepared to play the game," Kouzmanoff said.

That dedication was apparent at an early age, Marc Kouzmanoff said. But Kevin didn't generate much buzz as a high school player. While playing on the summer league team after graduation, he caught the attention of the coaching staff at Cochise College, a junior college located in Douglas, Ariz.

He played two years at Cochise and earned a scholarship to Arkansas-Little Rock. Realizing that scouts weren't flocking to games there, Kouzmanoff was granted a release from his scholarship and transferred to Nevada. There, he blossomed into the Western Athletic Conference Player of the Year in 2003.

But even while he starred at Nevada, major league scouts were skeptical.

"There are certain players you see right away that excite you with their tools package," said Indians scout Don Lyle, who signed Kouzmanoff. "Guys like Kouzmanoff are subtle and have to come to you eventually. The more you watch him, the more you see things that you like."

Kouzmanoff's arrival in the major leagues with Cleveland in 2006 wasn't subtle. He hit a grand slam off Texas' Edinson Volquez on the first pitch of his first at-bat — the first player ever to do so. "Our whole family was on SportsCenter for a week," Marc Kouzmanoff said.

Kouzmanoff was traded to San Diego before the 2007 season and averaged 20 homers and 82 RBI over the past three seasons.

No one knows Kouzmanoff's swing better than Troy Slinkard, his unofficial hitting coach since Kouzmanoff was 19. Slinkard is a carpenter whose hobby is studying baseball swings. Marc Kouzmanoff estimates Slinkard owns video footage of 500-600 major leaguers and has had Kouzmanoff watch film of himself to compare it to some of the game's top hitters.

"We just started hitting baseballs in his driveway," Kouzmanoff said. "It's not rocket science. He's just a coach. We're on the same page and same level. I understand him and he understands me."

Kouzmanoff is expected to provide middle-of-the-order pop for a team that hit the fewest homers (135) in the American League in 2009.

"I was surprised to come over to Oakland just because I didn't hear that they were one of the teams

5

Kevin Kouzmanoff, continued

interested," Kouzmanoff said. "They're a West Coast team, a good young team. So I was excited to come here."

JOHN MELOAN

RIGHT-HANDED PITCHER

 Height/Weight: 6-3 / 231
 Bats/Throws: Right / Right

 Birthdate: July 11, 1984
 Opening Day Age: 25

 Birthplace/Resides: Houston, Texas / Lenexa, Kansas

 Major League Service: 73 days

 Obtained: Claimed off waivers from Pittsburgh, September 2, 2009

 Contract Status: First vear of a one-vear contract through 2010.

2010 HIGHLIGHTS

Posted a 10.80 ERA in two relief appearances during Spring Training before he was sidelined with a sprained ulnar collateral ligament in his right elbow...was placed on the 60-day disabled list March 29 and had "Tommy John" surgery on the elbow the next day...the surgery was performed by Dr. James Andrews...is the fourth A's pitcher to undergo that surgery in the last two years (Devine, Giese and Outman).

CAREER HIGHLIGHTS

Has pitched for five different organizations in five professionals seasons...was originally a fifth round pick of Los Angeles (NL) in the 2005 draft and made his Major League debut with the Dodgers in 2007...compiled an 11.05 ERA in five relief appearances and was dealt to Cleveland near the trading deadline in 2008...did not allow a run with two relief outings with Cleveland in 2008 and pitched for four different organizations in 2009 (Cleveland, Tampa Bay, Pittsburgh Oakland)...returned to the majors with the A's in September and did not yield an earned run in six outings...was named to the Southern League Midseason All-Star Team in 2007 after saving 19 games for Jacksonville...has struck out 408 in 345.1 career minor league innings, an average of 10.6 per nine innings.

2009 HIGHLIGHTS

Pitched for four different organizations in 2009 but his only Major League action came with Oakland in September...did not allow an earned run in six games and 8.1 innings with the A's...struck out 11 of the 29 batters he faced for an average of 11.88 strikeouts per nine innings...allowed a .111 opponents batting average and no extra base hits...combined for a 0-0 record and a 4.37 ERA in 44 games, two starts, with Columbus, Durham, Indianapolis and Sacramento, all Triple-A affiliates...opponents batted .257, which dropped to .184 with runners in scoring position.

| | LIFETIME PITCHING RECORD | | | | | | | | | | | | | | | | | | | |
|-------|--------------------------|------|----|-------|----|----|----|-----|----|-------|-----|----|----|----|----|----|-----|----|----|----|
| Year | Club | w | L | ERA | G | GS | CG | SHO | sv | IP | н | R | ER | HR | HB | BB | IBB | so | WP | BK |
| 2005 | Ogden | 0 | 2 | 3.69 | 16 | 6 | 0 | 0 | 1 | 39.0 | 30 | 16 | 16 | 4 | 2 | 18 | 0 | 54 | 6 | 1 |
| 2006 | Columbus | 1 | 1 | 1.54 | 12 | 0 | 0 | 0 | 1 | 23.1 | 9 | 5 | 4 | 2 | 0 | 7 | 0 | 41 | 0 | 0 |
| | Vero Beach | 1 | 0 | 2.50 | 4 | 3 | 0 | 0 | 0 | 18.0 | 15 | 6 | 5 | 2 | 1 | 4 | 0 | 27 | 2 | 0 |
| | Jacksonville | 1 | 0 | 1.69 | 5 | 0 | 0 | 0 | 0 | 10.2 | 3 | 2 | 2 | 1 | 0 | 5 | 0 | 23 | 0 | 0 |
| 2007 | Jacksonville | 5 | 2 | 2.18 | 35 | 0 | 0 | 0 | 19 | 45.1 | 24 | 13 | 11 | 3 | 2 | 18 | 0 | 70 | 3 | 0 |
| | Las Vegas | 2 | 0 | 1.69 | 14 | 0 | 0 | 0 | 1 | 21.1 | 12 | 5 | 4 | 2 | 1 | 9 | 0 | 21 | 1 | 0 |
| | LOS ANGELES (N | L) 0 | 0 | 11.05 | 5 | 0 | 0 | 0 | 0 | 7.1 | 8 | 9 | 9 | 1 | 1 | 8 | 0 | 7 | 0 | 0 |
| 2008 | Las Vegas | 5 | 10 | 4.97 | 21 | 20 | 0 | 0 | 0 | 105.0 | 119 | 72 | 58 | 7 | 9 | 60 | 1 | 99 | 2 | 2 |
| | Buffalo | 0 | 1 | 4.30 | 12 | 0 | 0 | 0 | 0 | 14.2 | 12 | 8 | 7 | 1 | 1 | 9 | 0 | 12 | 0 | 0 |
| | CLEVELAND | 0 | 0 | 0.00 | 2 | 0 | 0 | 0 | 0 | 2.0 | 0 | 0 | 0 | 0 | 0 | 1 | 0 | 2 | 0 | 0 |
| 2009 | Columbus | 0 | 0 | 5.52 | 25 | 2 | 0 | 0 | 0 | 44.0 | 52 | 27 | 27 | 6 | 1 | 17 | 0 | 37 | 1 | 0 |
| | Durham | 0 | 0 | 3.38 | 10 | 0 | 0 | 0 | 0 | 13.1 | 13 | 5 | 5 | 2 | 1 | 10 | 1 | 15 | 1 | 0 |
| | Indianapolis | 0 | 0 | 1.17 | 6 | 0 | 0 | 0 | 0 | 7.2 | 3 | 1 | 1 | 1 | 0 | 1 | 0 | 8 | 0 | 0 |
| | Sacramento | 0 | 0 | 0.00 | 3 | 0 | 0 | 0 | 0 | 3.0 | 0 | 0 | 0 | 0 | 0 | 2 | 0 | 1 | 0 | 0 |
| | OAKLAND | 0 | 0 | 0.00 | 6 | 0 | 0 | 0 | 0 | 8.1 | 3 | 1 | 0 | 0 | 0 | 2 | 0 | 11 | 0 | 0 |
| AL To | otals | 0 | 0 | 0.00 | 8 | 0 | 0 | 0 | 0 | 10.1 | 3 | 1 | 0 | 0 | 0 | 3 | 0 | 13 | 0 | 0 |
| NL To | otals | 0 | 0 | 11.05 | 5 | 0 | 0 | 0 | 0 | 7.1 | 8 | 9 | 9 | 1 | 1 | 8 | 0 | 7 | 0 | 0 |
| ML To | otals | 0 | 0 | 4.58 | 13 | 0 | 0 | 0 | 0 | 17.2 | 11 | 10 | 9 | 1 | 1 | 11 | 0 | 20 | 0 | 0 |
| | | | | | | | | | | | | | | | | | | | | |

CAREER TRANSACTIONS

2005 — Selected by the Los Angeles Dodgers organization in the 5th round of the First-Year Player Draft. **2008** — Traded to the Cleveland Indians with Carlos Santana for Casey Blake and cash considerations, July 26. **2009** — Traded to the Tampa Bay Rays organization for Winston Abreu, July 2. Claimed off waivers by the Pittsburgh Pirates, August 12. Claimed off waivers by the Oakland Athletics, September 2.

44

JOSH OUTMAN

LEFT-HANDED PITCHER

 Height/Weight: 6-1 / 185
 Bats/Throws: Left / Left

 Birthdate: September 14, 1984
 Opening Day Age: 25

 Birthplace/Resides: St. Louis, Missouri / St. Louis, Missouri
 Major League Service: 1 year, 27 days

 Obtained: Acquired from the Philadelphia Phillies with Adrian Cardenas and Matt Spencer for pitcher

 Joe Blanton, July 17, 2008

55

Contract Status: First year of a one-year contract through 2010.

CAREER HIGHLIGHTS

Made his Major League debut with Oakland in 2008 as a September call-up and then went 4-1 with a 3.48 ERA in 14 games, 12 starts, in 2009 before undergoing "Tommy John" surgery in June...compiled a 35-18 record and a 2.99 ERA (147 er in 442.1 ip) in 107 career appearances, including 67 starts, in his first four seasons in the minor leagues...allowed a .228 (374 for 1637) opponents batting average... was originally drafted by Philadelphia in the 10th round of the 2005 draft and was dealt to the A's in the Joe Blanton trade in July of 2008...led all Philadelphia minor leaguers with 151 strikeouts in 2007 and ranked second with a 2.99 ERA...led the Florida State League in ERA in 2007 (2.45)...was rated the sixth best prospect in the Phillies' minor league system following the 2006 season.

2009 HIGHLIGHTS

Began the season as the A's fifth starter but the rookie left-hander solidified his spot in the rotation by May and was 4-1 with a 3.48 ERA in 14 games, 12 starts, before an elbow injury in mid-June led to season-ending "Tommy John" surgery June 30...held the opposition to a .212 batting average, including .123 (7 for 57) against left-handed hitters and .238 (46 for 193) against right-handers...allowed a .188 average to batters leading off an inning and .211 with runners in scoring position...opponents hit .270 with seven home runs over his first 45 pitches in a game and .153 with two home runs after that...held the opponents three and four hitters to a .180 batting average.

| | | | | | L | IFE | ТІМІ | E Pl' | тсн | ING F | RECO | ORD | 1 | | | | | | | |
|-------|--|----|---|------|----|-----|------|-------|-----|-------|------|-----|----|----|----|----|-----|-----|----|----|
| Year | Club | w | L | ERA | G | GS | CG | SHO | sv | IP | н | R | ER | HR | HB | BB | IBB | SO | WP | BK |
| 2005 | Batavia | 2 | 1 | 2.76 | 11 | 4 | 0 | 0 | 0 | 29.1 | 23 | 14 | 9 | 1 | 2 | 14 | 0 | 31 | 3 | 0 |
| 2006 | Lakewood | 14 | 6 | 2.95 | 27 | 27 | 1 | 1 | 0 | 155.1 | 119 | 61 | 51 | 5 | 8 | 75 | 0 | 161 | 12 | 1 |
| 2007 | D07 Clearwater 10 4 2.45 20 18 0 0 117.1 104 35 32 7 5 54 0 117 4 0 Reading 2 3 4.50 7 7 1 0 42.0 38 25 21 5 1 23 1 34 2 0 | | | | | | | | | | | | | | | | | | | |
| | Reading 2 3 4.50 7 7 1 1 0 42.0 38 25 21 5 1 23 1 34 2 0 | | | | | | | | | | | | | | | | | | | |
| 2008 | 08 Reading 5 4 3.20 33 5 0 0 1 70.1 68 27 25 3 2 37 0 66 3 0 | | | | | | | | | | | | | | | | | | | |
| | 008 Reading 5 4 3.20 33 5 0 0 1 70.1 68 27 25 3 2 37 0 66 3 0 Midland 1 0 4.26 4 4 0 0 0 12.2 13 7 6 1 0 3 0 5 1 0 | | | | | | | | | | | | | | | 0 | | | | |
| | Sacramento | 1 | 0 | 1.76 | 5 | 2 | 0 | 0 | 0 | 15.1 | 9 | 3 | 3 | 1 | 0 | 5 | 1 | 15 | 2 | 0 |
| | OAKLAND | 1 | 2 | 4.56 | 6 | 4 | 0 | 0 | 0 | 25.2 | 34 | 14 | 13 | 1 | 2 | 8 | 1 | 19 | 1 | 0 |
| 2009 | OAKLAND | 4 | 1 | 3.48 | 14 | 12 | 0 | 0 | 0 | 67.1 | 53 | 30 | 26 | 9 | 0 | 25 | 0 | 53 | 1 | 0 |
| ML To | otals | 5 | 3 | 3.77 | 20 | 16 | 0 | 0 | 0 | 93.0 | 87 | 44 | 39 | 10 | 2 | 33 | 1 | 72 | 2 | 0 |
| | | | | | | | | | | | | | | | | | | | | |
| | | | | | | CA | REE | R T | RAI | NSAC | TION | NS | | | | | | | | |

2005 — Selected by the Philadelphia Phillies organization in the 10th round of the First-Year Player Draft. **2008** — Traded with Adrian Cardenas and Matt Spencer to the Oakland Athletics for pitcher Joe Blanton, July 17. **2009** — On disabled list, June 20 to November 3.

ERIC PATTERSON

INFIELDER/OUTFIELDER

Height/Weight: 6-0 / 172 Birthdate: April 8, 1983

Bats/Throws: Left / Right **Opening Day Age: 26** Birthplace/Resides: Tallahassee, Florida / Kennesaw, Georgia

Maior League Service: 144 days Obtained: Acquired from the Chicago Cubs with pitcher Sean Gallagher, catcher Josh Donaldson and outfielder Matt Murton for pitchers Rich Harden and Chad Gaudin, July 8, 2008 Contract Status: First year of a one-year contract through 2010.

1

CAREER HIGHLIGHTS

Made his Major League debut with Chicago (NL) in 2007 and hit .239 in 20 games over two seasons before he was dealt to Oakland in the Rich Harden trade in the middle of the 2008 season...has a .231 average in 69 games with the A's over the last two seasons...was originally drafted by the Cubs in the eighth round of the 2004 draft and enters 2010 with a .303 (687 for 2264) career average, a .368 on-base percentage and .478 slugging percentage in 572 games over five minor league seasons...also has 132 doubles, 43 triples, 59 home runs, 301 RBI and 175 stolen bases...set a Sacramento club record with 43 stolen bases in 2009...was named to the Pacific Coast League postseason All-Star team in 2007 and 2008...won the Midwest League batting title in his first professional campaign after hitting .333 for Peoria in 2005... named to the Midwest League postseason All-Star team, was awarded the team's Most Valuable Player award and was named the Cubs Minor League Player of the Year.

2009 HIGHLIGHTS

Spent most of the season at Triple-A Sacramento and batted .307 with 91 runs scored, 29 doubles, 11 triples, 12 home runs, 56 RBI, 52 walks and 43 stolen bases in 110 games...ranked second in the Pacific Coast League in triples and stolen bases and fourth in runs...the steals and triples were the most in the A's farm system...also hit .287 with a home run and 11 RBI in 39 games over three stints with Oakland...added 14 walks for a .373 on-base percentage...went 5 for 30 (.167) with no walks and one stolen base in 12 games over his first two stints and then batted .344 with 14 walks (.456 on-base percentage) and five stolen bases in 27 games during his final stint that ran from Aug. 28 through the end of the season...started games at four different positions, including 20 in left field, four in center field, three at second base an one in right field.

| | LIFETIME PLAYING RECORD | | | | | | | | | | | | | | | | | | | |
|-------|-------------------------|------|-----|-----|----|-----|----|----|----|-----|----|----|----|----|----|----|----|------|------|----|
| YEAR | TEAM | AVG | G | AB | R | н | 2B | 3B | HR | RBI | SH | SF | HP | BB | SO | SB | CS | SLG | OBP | Е |
| 2005 | Peoria | .333 | 110 | 432 | 90 | 144 | 26 | 11 | 13 | 71 | 4 | 7 | 4 | 53 | 94 | 40 | 11 | .535 | .405 | 9 |
| | West Tenn | .200 | 9 | 30 | 5 | 6 | 2 | 0 | 0 | 2 | 0 | 1 | 0 | 6 | 7 | 3 | 2 | .267 | .324 | 1 |
| 2006 | West Tenn | .263 | 121 | 441 | 66 | 116 | 22 | 9 | 8 | 48 | 7 | 6 | 1 | 46 | 89 | 38 | 12 | .408 | .330 | 14 |
| | lowa | .358 | 17 | 67 | 14 | 24 | 1 | 1 | 2 | 12 | 0 | 3 | 0 | 6 | 9 | 8 | 0 | .493 | .395 | 2 |
| 2007 | lowa | .297 | 128 | 516 | 94 | 153 | 28 | 6 | 14 | 65 | 4 | 6 | 2 | 54 | 85 | 24 | 9 | .455 | .362 | 12 |
| | CHICAGO (NL) | .250 | 7 | 8 | 0 | 2 | 1 | 0 | 0 | 0 | 1 | 0 | 0 | 0 | 3 | 0 | 0 | .375 | .250 | 0 |
| 2008 | lowa | .320 | 52 | 203 | 33 | 65 | 16 | 3 | 6 | 28 | 2 | 2 | 1 | 12 | 45 | 11 | 0 | .517 | .358 | 6 |
| | CHICAGO (NL) | .237 | 13 | 38 | 5 | 9 | 1 | 0 | 1 | 7 | 0 | 1 | 0 | 5 | 12 | 2 | 1 | .342 | .318 | 3 |
| | Sacramento | .330 | 25 | 109 | 18 | 36 | 8 | 2 | 4 | 19 | 3 | 2 | 1 | 9 | 28 | 8 | 2 | .550 | .380 | 2 |
| | OAKLAND | .174 | 30 | 92 | 11 | 16 | 3 | 0 | 0 | 8 | 0 | 0 | 0 | 12 | 24 | 8 | 0 | .207 | .269 | 5 |
| 2009 | Sacramento | .307 | 110 | 466 | 91 | 143 | 29 | 11 | 12 | 56 | 6 | 4 | 2 | 52 | 81 | 43 | 6 | .494 | .376 | 9 |
| | OAKLAND | .287 | 39 | 94 | 15 | 27 | 5 | 1 | 1 | 11 | 0 | 2 | 0 | 14 | 25 | 6 | 1 | .394 | .373 | 2 |
| AL To | tals | .231 | 69 | 186 | 26 | 43 | 8 | 1 | 1 | 19 | 0 | 2 | 0 | 26 | 49 | 14 | 1 | .301 | .322 | 7 |
| NL To | tals | .239 | 20 | 46 | 5 | 11 | 2 | 0 | 1 | 7 | 1 | 1 | 0 | 5 | 15 | 2 | 1 | .348 | .308 | 3 |
| ML To | tals | .233 | 89 | 232 | 31 | 54 | 10 | 1 | 2 | 26 | 1 | 3 | 0 | 31 | 64 | 16 | 2 | .310 | .320 | 10 |
| | | | | | | | | | | | | | | | | | | | | |

CAREER TRANSACTIONS

- Selected by the Pittsburgh Pirates organization in the 8th round of the First-Year Player Draft, did not sign. 2001 2004 — Selected by the Chicago Cubs organization in the 8th round of the First-Year Player Draft, 2008 — Traded with pitcher Sean Gallagher, catcher Josh Donaldson and outfielder Matt Murton to the Oakland Athletics for pitchers Rich Harden and Chad Gaudin, July 8.

2010 CLIPS

Patterson trying to latch on with A's

Utility man, who is out of options, looking to prove his worth

By Jane Lee / MLB.com / 3-24-2010

PHOENIX -- Eric Patterson likes to separate himself from all things baseball once the offseason begins.

His brother, not so much.

So when the A's were bringing in utility guys left and right over the winter, including the likes of Adam Rosales and Gabe Gross, Patterson stayed away from the news.

His brother, not so much.

"My brother probably gives me more updates than I need," Patterson said, "but I try during the offsea son to step away from the game a little bit. I'll check what's up every now and then, but I don't really look into it.'

His elder sibling, 30-year-old Corey, just happens to be upholding big brother duties. He also happens to be a Major League player himself, having spent 10 years and counting with six different teams. But even Corey can't let the younger Patterson get too worked up about signings that could affect his brother's playing time.

In fact, Eric Patterson felt more comfortable coming into camp this year than in seasons past, even though he's well aware he's out of options and not guaranteed a roster spot come Opening Day.

"Last year, I got a lot of playing time, and for me, it's all I really wanted -- just an opportunity to get out there every day and be able to relax and show what I can bring to the team," Patterson said. "Coming into Spring Training, having finished the year on a good note, it's been easy for me to relax. I don't have to prove anything anymore. I just need to go out and continue to get work in everywhere.

In years past, I haven't really felt good as far as coming in here and feeling comfortable. I never felt great at the plate and every at-bat I felt different, whether it was a different stance or something. So I just really think the way I finished last year has helped the comfort level and allowed me to relax.

Since coming over in the 2008 trade that sent Rich Harden to the Cubs, the 26-year-old Patterson has seen five stints in Oakland, the most recent being his most productive. After posting a .167 average in 12 games over his first two stints last year, he boasted a .344 mark with 14 walks and five stolen bases in his final one -- which began Aug. 28 and took him to the end of the season.

Patterson knows things have changed since then, though. The A's have a solid backup infielder in Rosales, along with several fourth-outfield choices, making his role very much unknown at the moment.

"I've always been a firm believer that if you can play at this level, you're going to play," he said. "I'd love to be here with this club, but if I don't fit in with what they're trying to do here, I certainly understand that.

In 16 games this spring, Patterson has compiled a respectable .289 average with 13 hits and seven RBIs while being his aggressive defensive self in stints at second base, center field and left field. He's also reached base safely in each of his past six games, giving the A's much to think about in the next week.

"The biggest thing for me is getting the opportunity to play and show guys I can have good [at-bats] here and have an impact on this baseball team while showing some versatility," Patterson said. "That

Eric Patterson, continued

way, if it doesn't work here, I can latch on somewhere else."

Patterson joins Jake Fox as the two A's players out of options, yet he's found an upside to what many consider an unfortunate situation.

"The good thing about the whole out of options thing is that you kind of understand where you lie when all is said and done, how your team needs you, how other teams need you," Patterson said. "But all I can do right now is get my work in because whatever happens, happens."

Patterson is one of seven players competing for what appears to be three bench spots, one of which is presumably a lock for Eric Chavez if he stays healthy. The final two, though, are up for grabs between Patterson, Fox, Gross, Rosales and Steve Tolleson.

According to assistant general manager David Forst, the club will definitely "take into account" Pat-

"You have to," Forst said. "We've got 10 more days, so a decision probably won't be made until we absolutely have to."

Until then, Patterson plans on putting in as much work on the field as he's allowed, no matter the position. If you had asked the utility guy two years ago if he preferred the outfield or infield, he would have chosen the latter within seconds. Now, he says "it doesn't matter." "As long as I'm on the field, I'm happy," Patterson said. "I need to get work in at all places, so what-

ever gets me in the lineup every day is fine with me."

CLIFF PENNINGTON

INFIELDER

Height/Weight: 5-10 / 213 Birthdate: June 15, 1984

Bats/Throws: Switch / Right **Opening Day Age: 25** Birthplace/Resides: Corpus Christi, Texas / Corpus Christi, Texas

Major League Service: 114 days Obtained: Selected in the 1st round (21st selection overall) of the 2005 First-Year Player Draft Contract Status: First year of a one-year contract through 2010.

CAREER HIGHLIGHTS

Has finished each of the last two seasons in Oakland...made his Major League debut in 2008 and hit .242 in 36 games...improved to .279 in 60 games in 2009 and finished the season as the A's starting shortstop following the Orlando Cabrera trade...was originally drafted by the A's in the first round of the 2005 draft...has a .263 (488 for 1852) average and 107 stolen bases in 476 games in five seasons in the minors through 2009...tied for fourth in all of minor league baseball with 93 walks in 2008...played for Team USA in the 2008 Futures Game at Yankee Stadium...led the A's farm system in runs (91) in 2007 and played for Phoenix in the Arizona Fall League following the season...missed most of the 2006 season with a hamstring injury...was named the third best prospect in the A's farm system following the 2005 season.

2009 HIGHLIGHTS

Began the season at Triple-A Sacramento but was promoted to Oakland July 31 following the Orlando Cabrera trade...started 60 of the A's final 61 games at shortstop...was hitting .264 with three home runs, 40 RBI and 27 stolen bases in 99 games with Sacramento when the A's called and went on to bat .279 with four home runs, 21 RBI and seven stolen bases in 60 games with Oakland...the switch hitter batted .307 (47 for 153) against right-handed pitching and .200 (11 for 55) against left-handers...did not commit an error in his first 32 games at shortstop, giving him a 35-game errorless streak dating back to 2008...that equaled the fifth longest errorless streak by a shortstop in Oakland history...then made eight errors over his final 28 games and finished with a .971 fielding percentage.

| | LIFETIME PLAYING RECORD | | | | | | | | | | | | | | | | | | | |
|-------|-------------------------|------|----|-----|----|----|----|----|----|-----|----|----|----|----|----|----|----|------|------|----|
| YEAR | TEAM | AVG | G | AB | R | Н | 2B | 3B | HR | RBI | SH | SF | HP | BB | SO | SB | CS | SLG | OBP | Е |
| 2005 | Kane County | .276 | 69 | 290 | 49 | 80 | 15 | 0 | 3 | 29 | 2 | 1 | 2 | 39 | 47 | 25 | 6 | .359 | .364 | 13 |
| 2006 | Stockton | .203 | 46 | 177 | 36 | 36 | 7 | 0 | 2 | 21 | 0 | 0 | 1 | 24 | 35 | 7 | 1 | .277 | .302 | 10 |
| | AZL A's | .464 | 9 | 28 | 3 | 13 | 3 | 1 | 0 | 6 | 0 | 0 | 0 | 4 | 2 | 0 | 0 | .643 | .531 | 2 |
| 2007 | Stockton | .255 | 68 | 286 | 50 | 73 | 17 | 3 | 6 | 36 | 0 | 4 | 0 | 43 | 54 | 9 | 2 | .399 | .348 | 14 |
| | Midland | .251 | 70 | 271 | 41 | 68 | 13 | 2 | 2 | 21 | 2 | 2 | 1 | 38 | 35 | 8 | 2 | .336 | .343 | 14 |
| 2008 | Midland | .260 | 50 | 204 | 42 | 53 | 7 | 2 | 0 | 18 | 1 | 0 | 0 | 39 | 36 | 20 | 1 | .314 | .379 | 11 |
| | Sacramento | .297 | 65 | 236 | 47 | 70 | 9 | 3 | 2 | 16 | 3 | 1 | 0 | 54 | 34 | 11 | 5 | .386 | .426 | 13 |
| | OAKLAND | .242 | 36 | 99 | 14 | 24 | 5 | 0 | 0 | 9 | 2 | 1 | 2 | 13 | 18 | 4 | 1 | .293 | .339 | 5 |
| 2009 | Sacramento | .264 | 99 | 360 | 48 | 95 | 22 | 3 | 3 | 40 | 6 | 4 | 2 | 45 | 54 | 27 | 4 | .367 | .345 | 19 |
| | OAKLAND | .279 | 60 | 208 | 27 | 58 | 11 | 3 | 4 | 21 | 1 | 0 | 1 | 19 | 46 | 7 | 5 | .418 | .342 | 8 |
| ML To | otals | .267 | 96 | 307 | 41 | 82 | 16 | 3 | 4 | 30 | 3 | 1 | 3 | 32 | 64 | 11 | 6 | .378 | .341 | 13 |
| | | | | | | | | | | | | | | | | | | | | |

CAREER TRANSACTIONS

- Selected by the Oakland Athletics organization in the 1st round (21st selection overall) of the First-Year Player 2005 -Draft, June 7.

EDWAR RAMIREZ

RIGHT-HANDED PITCHER

Height/Weight: 6-3 / 167Bats/Throws: Right / RightBirthdate: March 28, 1981Opening Day Age: 29

Birthdate: March 28, 1981 Opening Day Age: 29 Birthplace/Resides: El Cerdado, Dominican Republic / El Cerdado, Dominican Republic

Major League Service: 1 year, 130 days Obtained: Acquired from the Texas Rangers for minor league infielder Gregorio Petit, March 24, 2010

Contract Status: First year of a one-year contract through 2010.

CAREER HIGHLIGHTS

Spent parts of each of the previous three seasons with the New York Yankees and is 6-2 with two saves and a 5.22 ERA in 96 career appearances...tabbed by *Baseball America* as the top relief pitcher on their All-Minor League All-Star team in 2007 and also as having the Yankees organization's "Best Changeup"...was originally signed by the Angels as a non-drafted free agent, Feb. 6, 2001 and pitched for two seasons in their farm system before being released in the Spring of 2004...did not pitch that year and spent parts of the 2005 and 2006 seasons pitching in independent leagues...made 25 appearances with Edinburg of the Independent United League in 2006 and led the league with 16 saves.

2009 HIGHLIGHTS

Made 20 relief appearances with the Yankees, posting a 5.73 ERA with no decisions over two stints (April 6-May 19, Sept. 1-Oct. 4)...opponents batted .281, including .302 (16 for 53) by left-handed hitters and .250 (9 for 36) by right-handers...13 of his 20 appearances were scoreless...stranded 14 of 21 inherited runners (66.7%)...retired 11 of 20 first batters faced (55.0%)...appeared on his first career Opening Day roster made his season debut in an April 8 loss at Baltimore, tossing 1.1 scoreless inning... in 29 overall relief appearances with Triple-A Scranton/WB, was 1-5 with four saves and a 3.18 ERA.

| | | | | | L | IFE | ТІМІ | E Pl' | гсн | ING F | RECO | ORD | | | | | | | | |
|-------|---|---|---|------|----|-----|------|-------|-----|-------|------|-----|----|----|----|----|-----|-----|----|----|
| Year | Club | W | L | ERA | G | GS | CG | SHO | sv | IP | н | R | ER | HR | HB | BB | IBB | SO | WP | BK |
| 2002 | AZL Angels | 2 | 5 | 3.69 | 13 | 7 | 0 | 0 | 0 | 46.1 | 47 | 22 | 19 | 1 | 4 | 13 | 0 | 45 | 1 | 0 |
| | Provo | 1 | 0 | 9.31 | 2 | 1 | 0 | 0 | 0 | 9.2 | 14 | 10 | 10 | 0 | 3 | 4 | 0 | 4 | 2 | 0 |
| 2003 | Rancho Cucamonga | 0 | 2 | 8.1 | 4 | 4 | 0 | 0 | 0 | 16.2 | 29 | 16 | 15 | 5 | 0 | 7 | 0 | 9 | 1 | 0 |
| | Cedar Rapids | 1 | 1 | 3.32 | 6 | 1 | 0 | 0 | 0 | 19.0 | 17 | 7 | 7 | 2 | 1 | 8 | 0 | 15 | 1 | 0 |
| 2004 | (Did not pitch) | | | | | | | | | | | | | | | | | | | |
| 2005 | | | | | | | | | | | | | | | | | | | | |
| | Salt Lake 0 0 0.00 1 0 0 0 2.0 0 0 0 0 0 0 0 2 0 0 | | | | | | | | | | | | | | | 0 | | | | |
| 2006 | Salt Lake 0 0 0 0 0 2.0 0 0 0 0 2 0 006 Edinburg (IND) 1 1 1.07 25 0 0 16 25.1 14 6 3 2 1 10 - 46 4 | | | | | | | | | | | | | | | 0 | | | | |
| | Tampa | 4 | 1 | 1.17 | 19 | 0 | 0 | 0 | 3 | 30.2 | 14 | 4 | 4 | 0 | 1 | 6 | 0 | 47 | 2 | 0 |
| 2007 | Trenton | 3 | 0 | 0.54 | 9 | 0 | 0 | 0 | 1 | 16.2 | 6 | 1 | 1 | 1 | 1 | 8 | 1 | 33 | 1 | 0 |
| | Scranton/WB | 1 | 0 | 0.90 | 25 | 0 | 0 | 0 | 6 | 40.0 | 20 | 4 | 4 | 0 | 3 | 14 | 0 | 69 | 3 | 1 |
| | NEW YORK (AL) | 1 | 1 | 8.14 | 21 | 0 | 0 | 0 | 1 | 21.0 | 24 | 19 | 19 | 6 | 3 | 14 | 2 | 31 | 4 | 0 |
| 2008 | Scranton/WB | 1 | 0 | 0.00 | 8 | 0 | 0 | 0 | 0 | 9.0 | 2 | 0 | 0 | 0 | 1 | 1 | 0 | 13 | 1 | 0 |
| | NEW YORK (AL) | 5 | 1 | 3.90 | 55 | 0 | 0 | 0 | 1 | 55.1 | 44 | 25 | 24 | 7 | 3 | 24 | 2 | 63 | 3 | 0 |
| 2009 | Scranton/WB | 1 | 5 | 3.18 | 29 | 0 | 0 | 0 | 4 | 51.0 | 39 | 19 | 18 | 3 | 0 | 16 | 0 | 62 | 8 | 0 |
| | NEW YORK (AL) | 0 | 0 | 5.73 | 20 | 0 | Ō | 0 | 0 | 22.0 | 25 | 15 | 14 | 6 | Ō | 18 | 0 | 22 | 1 | 0 |
| ML To | | 6 | 2 | 5.22 | 96 | 0 | 0 | 0 | 2 | 98.1 | 93 | 59 | 57 | 19 | 6 | 56 | 4 | 116 | 8 | 0 |
| | | | | | | | | | | | | | | | | | | | | |
| | | | | | | C 4 | DEE | ът | | IGAC | TION | 10 | | | | | | | | |

CAREER TRANSACTIONS

2001 — Signed by the Anaheim Angels organization as a non-drafted free agent, February 6. 2004 — Released, March 31. 2005 — Signed by the Los Angeles Angels to a minor league contract, September 1. 2006 — Released, March 31. Signed by the New York Yankees to a minor league contract, July 9. 2008 — On suspended list, September 15 to 16. 2010 — Traded to the Texas Rangers for cash, March 9. Traded to the Oakland Athletics for minor league infielder Gregorio Petit, March 25.

ADAM ROSALES

INFIELDER

 Height/Weight: 6-1 / 195
 Bats/Throws: Right / Right

 Birthdate: May 20, 1983
 Opening Day Age: 26

 Birthplace/Resides: Chicago, Illinois / Park Ridge, Illinois
 Major League Service: 1 year, 25 days

Obtained: Acquired from the Cincinnati Reds with Willy Taveras for Aaron Miles and a player to be named later, February 1, 2010

Contract Status: First year of a one-year contract through 2010.

CAREER HIGHLIGHTS

Made his Major League debut with Cincinnati in 2008 and hit .212 in 105 games with the Reds over the last two seasons...appeared at first base, second base, third base and shortstop with the Reds, with most of his action coming as a third baseman (61 games)...saw most of his minor league action at shortstop (169 games)...has a .289 (481 for 1662) career average, 56 home runs and 246 RBI in 438 minor league games through 2009...was the Reds' Minor League Hitter of the Year and a Florida State League Midseason All-Star in 2007 when he ranked eighth among all minor league players with 70 extra-base hits.

2009 HIGHLIGHTS

Batted .213 with four home runs and 19 RBI in 87 games over two stints with Cincinnati...also hit .349 with five home runs and 20 RBI in 30 games with Triple-A Louisville...for the Reds, appeared in 57 games (44 starts) at third base, 11 games (seven starts) at first base, six games (four starts) at shortstop and four games (one start) at second base...began the season with Louisville and was hitting .431 in 17 games before he was promoted to Cincinnati April 28...returned to Louisville June 27 and rejoined the Reds July 12...spent the rest of the season in Cincinnati and appeared in 45 games.

| | LIFETIME PLAYING RECORD | | | | | | | | | | | | | | | | | | | |
|-------|-------------------------|------|-----|-----|----|-----|----|----|----|-----|----|----|----|----|----|----|----|------|------|----|
| YEAR | TEAM | AVG | G | AB | R | Н | 2B | 3B | HR | RBI | SH | SF | HP | BB | SO | SB | CS | SLG | OBP | Е |
| 2005 | Billings | .321 | 34 | 140 | 29 | 45 | 14 | 0 | 5 | 25 | 0 | 1 | 5 | 13 | 37 | 2 | 2 | .529 | .396 | 3 |
| | Dayton | .328 | 32 | 134 | 24 | 44 | 8 | 0 | 9 | 21 | 0 | 2 | 2 | 10 | 24 | 3 | 1 | .590 | .378 | 6 |
| 2006 | Sarasota | .213 | 34 | 122 | 15 | 26 | 8 | 2 | 2 | 14 | 1 | 2 | 2 | 20 | 27 | 3 | 3 | .361 | .329 | 5 |
| | Dayton | .270 | 55 | 222 | 36 | 60 | 9 | 3 | 6 | 29 | 0 | 2 | 5 | 15 | 40 | 5 | 1 | .419 | .328 | 11 |
| 2007 | Sarasota | .294 | 69 | 248 | 47 | 73 | 23 | 5 | 5 | 48 | 2 | 6 | 13 | 31 | 46 | 9 | 2 | .488 | .393 | 4 |
| | Chattanooga | .278 | 67 | 255 | 51 | 71 | 18 | 6 | 13 | 31 | 2 | 3 | 5 | 37 | 66 | 4 | 4 | .549 | .377 | 6 |
| 2008 | Louisville | .287 | 117 | 432 | 70 | 124 | 29 | 7 | 11 | 58 | 1 | 4 | 14 | 22 | 82 | 7 | 1 | .463 | .339 | 12 |
| | CINCINNATI | .207 | 18 | 29 | 0 | 6 | 1 | 0 | 0 | 2 | 0 | 0 | 0 | 1 | 4 | 1 | 0 | .241 | .233 | 0 |
| 2009 | Louisville | .349 | 30 | 109 | 27 | 38 | 8 | 2 | 5 | 20 | 0 | 3 | 1 | 12 | 15 | 4 | 0 | .596 | .408 | 3 |
| | CINCINNATI | .213 | 87 | 230 | 23 | 49 | 10 | 1 | 4 | 19 | 2 | 3 | 5 | 26 | 46 | 1 | 2 | .317 | .303 | 7 |
| ML To | otals | .212 | 105 | 259 | 23 | 55 | 11 | 1 | 4 | 21 | 2 | 3 | 5 | 27 | 50 | 2 | 2 | .309 | .296 | 7 |
| | | | | | | | | | | | | | | | | | | | | |

CAREER TRANSACTIONS

2005 — Selected by the Cincinnati Reds organization in the 12th round of the First-Year Player Draft. **2010** — Traded to the Oakland Athletics with outfielder Willy Taveras for infielder Aaron Miles and a player to be named later, February 1.

2010 CLIPS

Infielder Adam Rosales is making serious run for roster spot with A's

By Joe Stiglich, Oakland Tribune, 3/23/2010

Adam Rosales didn't wear a Cincinnati Reds uniform very long, but his all-out style of play earned him a pretty nice comparison.

The infielder became known in Cincinnati as "Pete Rosales," a reference to Pete Rose, a rather famous ex-Red who also gained attention for his hustle.

Rosales has impressed the A's with more than his attitude since coming over in a Feb. 1 trade. He's played well enough this spring to put heat on Cliff Pennington in the battle for the starting shortstop job.

Despite the competition, Rosales goes about his business like a man who understands he's getting paid to play a kid's game.

"I've just kind of always listened to what the coaches said," Rosales, 26, said. "One thing that was always constant was work hard, play hard, be smart. You should always enjoy the game."

The A's knew they were getting a high-energy player when they acquired Rosales for infielder Aaron Miles and a player to be named (the A's also got outfielder Willy Taveras in the deal but released him immediately).

They like the results they've seen, as well.

Rosales has hit .333 in 14 Cactus League games, seeing action at second base and third base as well as shortstop.

He hit just .213 in 87 games last season with Cincinnati, but his versatility attracted the A's. He played all four infield spots last season.

But the first thing usually mentioned about Rosales is his hustle, not surprising for a player who hardly took the express route to the major leagues. Cincinnati drafted him in the 12th round out of Western Michigan in 2005, and he made his big league

debut in 2008 at age 25.

Rosales drew the spotlight last season by sprinting around the bases after each of his four homers. It wasn't a ploy for attention — Rosales said he's done the same thing since he was 12.

"The first time I hit one out of the park, I jogged around the bases and it felt really awkward," he said. "It felt like it took too much time."

Reds right-hander Jared Burton said he recalls his former teammate taking a bat and hitting baseballs into the corners of the outfield, then running to retrieve them. That's one way Rosales got his conditioning in.

"He's one of those guys, if he plays the game for 15 years, he'll still be like a kid," Burton said. "He appreciates every chance he gets out there."

Sometimes Rosales' up-tempo style gets the best of him. "The biggest thing with Adam is he gets out of control at times," A's second baseman Mark Ellis said. "But he's gotten so much better since camp started. He plays very hard. He doesn't say a whole lot. He's just going about his business."

He could start the season in the minor leagues if he doesn't beat out Pennington at shortstop. Jake Fox and Eric Patterson are also fighting to make the team as utility men, and both are out of options.

"Once you start worrying about (making the team), you start pressing," Rosales said. "You've just got to keep the fun in it or else you're going to get yourself in trouble."

7

TYSON ROSS

RIGHT-HANDED PITCHER

Height/Weight: 6-6 / 230Bats/Throws: Right / RightBirthdate: April 22, 1987Opening Day Age: 22Birthplace/Resides: Berkeley, California / Oakland, CaliforniaMajor League Service: NoneObtained: Selected in the 2nd round of the 2008 First-Year Player DraftContract Status: First year of a one-year contract through 2010.

CAREER HIGHLIGHTS

Was the A's second round selection in the 2008 draft and compiled a 10-11 record and a 4.16 ERA (72 er in 155.2 ip) in 33 games, 31 starts, in his first two professional seasons... was named as the A's number six prospect by *Baseball America* following the 2009 season and was also tabbed as having the Best Slider.

66

2009 HIGHLIGHTS

Began his first full professional season at Single-A Stockton but earned a late season promotion to Double-A Midland and combined for a 10-10 record and a 4.09 ERA in 27 games, all starts...tied for fifth in the A's farm system in wins (10) and ranked seventh in ERA (4.09), strikeouts (113) and innings (136.1)...allowed a .233 opponents batting average, including .224 (66 for 295) against right-handed hitters and .245 (52 for 212) against left-handers...opponents hit .216 with runners in scoring position and were 10 for 59 (.169) with RISP and two outs.

| | LIFETIME PITCHING RECORD | | | | | | | | | | | | | | | | | | | |
|------|--------------------------|---|---|------|----|----|------|-----|----|------|----|----|----|----|----|----|-----|----|----|----|
| Year | Club | W | L | ERA | G | GS | CG S | вно | sv | IP | н | R | ER | HR | HB | BB | IBB | so | WP | BK |
| 2008 | Kane County | 0 | 1 | 4.66 | 6 | 4 | 0 | 0 | 0 | 19.1 | 16 | 11 | 10 | 1 | 2 | 5 | 0 | 16 | 1 | 0 |
| 2009 | Stockton | 5 | 6 | 4.17 | 18 | 18 | 0 | 0 | 0 | 86.1 | 78 | 49 | 40 | 10 | 8 | 33 | 1 | 82 | 5 | 0 |
| | Midland | 5 | 4 | 3.96 | 9 | 9 | 1 | 0 | 0 | 50.0 | 40 | 22 | 22 | 3 | 1 | 20 | 0 | 31 | 4 | 0 |

CAREER TRANSACTIONS

2008 — Selected by the Oakland Athletics organization in the 2nd round of the First-Year Player Draft.

BEN SHEETS

RIGHT-HANDED PITCHER

 Height/Weight: 6-0 / 221
 Bats/Throws: Right / Right

 Birthdate: July 18, 1978
 Opening Day Age: 31

 Birthplace/Resides: Baton Rouge, Louisiana / Monroe, Louisiana
 Major League Service: 8 years

 Obtained: Signed as a free agent, January 26, 2010
 Contract Status: First year of a one-year contract through 2010.

CAREER HIGHLIGHTS

The four-time National League All-Star signed a one-year contract with the A's after missing the entire 2009 season after undergoing elbow surgery...spent the first eight years of his career with Milwaukee and is the Brewers all-time leader in strikeouts (1206)...also ranks fifth in wins (86) and sixth in ERA (3.72)...has made 221 career appearances, all starts...his 1206 strikeouts from 2001-08 were fourth most in the NL over that span and his 18 complete games tied for second most...started for the NL in the 2008 All-Star Game...was also an All-Star in 2001, 2004 and 2007...set a Milwaukee franchise record with 264 strikeouts in 2004, including a franchise-record 18 strikeouts in a 4-1 win, May 16 at Atlanta... was a member of the 2000 United States Olympic team and tossed a three-hit shutout against Cuba to earn the Gold Medal for Team USA.

2009 HIGHLIGHTS

Became a free agent following the 2008 season with Milwaukee but did not sign with another team... missed the entire 2009 season after undergoing surgery on his right elbow in February.

| | LIFETIME PITCHING RECORD | | | | | | | | | | | | | | | | | | | |
|---|--------------------------|----|----|-------|----|----|----|------|-----|-------|---------|--------|---------|--------|----|----|-----|-----|----|----|
| Year | Club | W | L | ERA | G | GS | CG | SHO | sv | IP | н | R | ER | HR | HB | BB | IBB | SO | WP | BK |
| 1999 | Ogden | 0 | 1 | 5.63 | 2 | 2 | 0 | 0 | 0 | 8.0 | 8 | 5 | 5 | 2 | 1 | 2 | 0 | 12 | 0 | 0 |
| | Stockton | 1 | 0 | 3.58 | 5 | 5 | 0 | 0 | 0 | 27.2 | 23 | 11 | 11 | 1 | 1 | 14 | 0 | 28 | 1 | 0 |
| 2000 | Huntsville | 5 | 3 | 1.88 | 13 | 13 | 0 | 0 | 0 | 72.0 | 55 | 17 | 15 | 4 | 2 | 25 | 0 | 60 | 2 | 0 |
| | Indianapolis | 3 | 5 | 2.87 | 14 | 13 | 1 | 0 | 0 | 81.2 | 77 | 31 | 26 | 4 | 4 | 31 | 0 | 59 | 3 | 1 |
| 2001 MILWAUKEE 11 10 4.76 25 25 1 1 0 151.1 166 89 80 23 5 48 6 94 | | | | | | | | | | | | | | 3 | 0 | | | | | |
| Indianapolis 1 1 3.38 2 2 0 0 0 10.2 14 5 4 0 0 3 0 6 | | | | | | | | | | | | | | | 0 | 0 | | | | |
| 2002 | MILWAUKEE | 11 | 16 | 4.15 | 34 | 34 | 1 | 0 | 0 | 216.2 | 237 | 105 | 100 | 21 | 10 | 70 | 10 | 170 | 9 | 0 |
| 2003 | MILWAUKEE | 11 | 13 | 4.45 | 34 | 34 | 1 | 0 | 0 | 220.2 | 232 | 122 | 109 | 29 | 6 | 43 | 2 | 157 | 7 | 0 |
| 2004 | MILWAUKEE | 12 | 14 | 2.70 | 34 | 34 | 5 | 0 | 0 | 237.0 | 201 | 85 | 71 | 25 | 4 | 32 | 1 | 264 | 8 | 1 |
| 2005 | MILWAUKEE | 10 | 9 | 3.33 | 22 | 22 | 3 | 0 | 0 | 156.2 | 142 | 66 | 58 | 19 | 2 | 25 | 1 | 141 | 7 | 0 |
| 2006 | Huntsville | 0 | 0 | 3.38 | 1 | 1 | 0 | 0 | 0 | 2.2 | 4 | 2 | 1 | 0 | 0 | 0 | 0 | 5 | 1 | 0 |
| | Nashville | 2 | 1 | 2.40 | 3 | 3 | 0 | 0 | 0 | 15.0 | 9 | 4 | 4 | 1 | 0 | 5 | 0 | 15 | 3 | 0 |
| | AZL Brewers | 0 | 0 | 10.38 | 1 | 1 | 0 | 0 | 0 | 4.1 | 5 | 5 | 5 | 0 | 0 | 2 | 0 | 8 | 2 | 0 |
| | MILWAUKEE | 6 | 7 | 3.82 | 17 | 17 | 0 | 0 | 0 | 106.0 | 105 | 47 | 45 | 9 | 2 | 11 | 1 | 116 | 3 | 0 |
| 2007 | MILWAUKEE | 12 | 5 | 3.82 | 24 | 24 | 2 | 0 | 0 | 141.1 | 138 | 62 | 60 | 17 | 1 | 37 | 2 | 106 | 4 | 0 |
| 2008 | MILWAUKEE | 13 | 9 | 3.09 | 31 | 31 | 5 | 3 | 0 | 198.1 | 181 | 74 | 68 | 17 | 1 | 47 | 2 | 158 | 8 | 0 |
| 2009 | | | | | | | | | | (| Injured | l — di | d not p | oitch) | | | | | | |
| ML Totals 86 83 3.72 221 221 18 4 0 1428.0 1402 650 591 160 31 313 25 1206 49 | | | | | | | | | | | | 1 | | | | | | | | |
| | | | | | | | | | | | | | | | | | | | | |
| | | | | | | CA | RE | ER T | RAI | NSAC | TIO | NS | | | | | | | | |

1999 — Selected by the Milwaukee Brewers organization in the first round (10th selection overall) of the June draft. **2001** — On disabled list, August 6 to September 20. **2005** — On disabled list, April 21 to May 27. On disabled list, August 27 to October 9. **2006** — On disabled list, March 24 to April 15; included rehabilitation assignments to Huntsville, April 6 to 10, and Nashville, April 11 to 15. On disabled list, May 3 to July 24; included rehabilitation assignments to Nashville, July 9 to 13 and 19 to 24, and to the Arizona Brewers, July 14 to 18. **2007** — On disabled list, July 15 to August 28. **2008** — Elected free agency, October 30. **2010** — Signed by the Oakland Athletics, January 26.

KURT SUZUKI

CATCHER

Height/Weight: 5-11 / 196Bats/Throws: Right / RightBirthdate: October 4, 1983Opening Day Age: 26Birthplace/Resides: Wailuku, Hawaii / Redondo Beach, CaliforniaMajor League Service: 2 years, 113 daysObtained: Selected in the 2nd round of the 2004 First-Year Player DraftContract Status: First year of a one-year contract through 2010.

CAREER HIGHLIGHTS

Has led American League catchers in games started in each of the last two seasons and is a .276 hitter in 295 games over that span...made his Major League debut in 2007 and hit .249 in 68 games...entering the 2010 season, has started 324 of the A's 393 (82.4%) games behind the plate since Jason Kendall was traded July 16, 2007...had a team-leading 88 RBI in 2009 to become just the second catcher in Athletics history to lead the club in RBI...had two pinch homers in 2008 and is 7 for 14 (.500) with a double, two home runs, six RBI, two walks and a hit by pitch in his career in the pinch, through 2009...named to the Texas League All-Star team in 2006 at Midland...played for United States in the All-Star Futures Game that year at Pittsburgh...was originally drafted by the A's in the second round of the 2004 draft... is the fourth Hawaiian born player to play for the Athletics, joining Shane Komine (2006), Ron Darling (1991-95) and Lenn Sakata (1986).

2009 HIGHLIGHTS

Led American League catchers in games started for the second consecutive season (132) and continued to improve offensively...had career-highs in runs (74), hits (156), doubles (37), home runs (15), RBI (88), stolen bases (8) and slugging percentage (.421)...led the A's in hits, doubles, RBI, slugging, hit by pitches (8), sacrifice flies (7), multiple RBI games (20) and go-ahead RBI (18)...became just the second catcher in Athletics history to lead the club in RBI...the other was Frankie Hayes, who had 78 RBI for Philadelphia in 1944...led the A's in hits for the second consecutive season but his slugging percentage was the lowest ever by an Oakland team leader...struck out 59 times for an average of 10.41 plate appearances per strikeout...that was the sixth best ratio in the American League...led AL catchers in doubles (34), RBI (83) and stolen bases (8), ranked second in runs (71) and third in hits (144).

| | | | | | LI | FET | IME | PL/ | AYIN | IG R | ECO | ORD |) | | | | | | | |
|-------|------------|------|-----|------|-----|-----|-----|-----|------|------|-----|-----|----|----|-----|----|----|------|------|----|
| Year | Club | AVG. | G | AB | R | н | 2B | 3B | HR | RBI | SH | SF | HP | BB | SO | SB | cs | SLG | OBP | Е |
| 2004 | Vancouver | .297 | 46 | 175 | 27 | 52 | 10 | 3 | 3 | 31 | 3 | 3 | 12 | 18 | 26 | 0 | 1 | .440 | .394 | 1 |
| 2005 | Stockton | .277 | 114 | 441 | 85 | 122 | 26 | 5 | 12 | 65 | 2 | 5 | 12 | 63 | 61 | 5 | 3 | .440 | .378 | 15 |
| 2006 | Midland | .285 | 99 | 376 | 64 | 107 | 26 | 1 | 7 | 55 | 0 | 1 | 9 | 58 | 50 | 5 | 3 | .415 | .392 | 2 |
| 2007 | Sacramento | .280 | 55 | 211 | 32 | 59 | 9 | 0 | 3 | 27 | 1 | 3 | 4 | 21 | 41 | 0 | 0 | .365 | .351 | 3 |
| | OAKLAND | .249 | 68 | 213 | 27 | 53 | 13 | 0 | 7 | 39 | 3 | 5 | 3 | 24 | 39 | 0 | 0 | .408 | .327 | 2 |
| 2008 | OAKLAND | .279 | 148 | 530 | 54 | 148 | 25 | 1 | 7 | 42 | 2 | 1 | 11 | 44 | 69 | 2 | 3 | .370 | .346 | 6 |
| 2009 | OAKLAND | .274 | 147 | 570 | 74 | 156 | 37 | 1 | 15 | 88 | 1 | 7 | 8 | 28 | 59 | 8 | 2 | .421 | .313 | 5 |
| ML To | otals | .272 | 363 | 1313 | 155 | 357 | 75 | 2 | 29 | 169 | 6 | 13 | 22 | 96 | 167 | 10 | 5 | .398 | .329 | 13 |
| | | | | | | | | | | | | | | | | | | | | |

CAREER TRANSACTIONS

2004 — Selected by the Oakland Athletics organization in the 2nd round of the First-Year Player Draft.

RYAN SWEENEY

OUTFIELDER

Height/Weight: 6-4 / 224Bats/Throws: Left / LeftBirthdate: February 20, 1985Opening Day Age: 25Birthplace/Resides: Cedar Rapids, Iowa / Cedar Rapids, IowaMajor League Service: 2 years, 53 days

Obtained: Acquired from the Chicago White Sox with Gio Gonzalez and Fautino De Los Santos in exchange for Nick Swisher, January 3, 2008

Contract Status: First year of a one-year contract through 2010.

CAREER HIGHLIGHTS

Batted a team-leading .293 in 134 games with Oakland in 2009 and now has a .290 average in 249 games with the A's over the previous two seasons...made his Major League debut with Chicago (AL) in 2006 and hit .213 in 33 games over two seasons with the White Sox...had an Oakland record-tying three doubles on Sept. 4, 2008 and Sept. 14, 2009...was ranked by *Baseball America* as the No. 1 Prospect in the Sox organization entering the 2007 season, the No. 3 Prospect prior to 2006, the No. 2 Prospect in 2005 and the No. 4 Prospect in 2004...was originally a second round pick out of high school by the White Sox in the 2003 draft...was named Louisville Slugger National Player of the Year at Xavier High School in Cedar Rapids, Iowa.

2009 HIGHLIGHTS

The 24-year old outfielder batted a team-leading .293 with 53 RBI in 134 games in his second full season...the batting average is fifth best in Oakland history by a player younger than 25 years of age and it marks the second consecutive season a 24-year old has led the A's in batting (Suzuki, .279)...hit .326 with 23 of his 31 doubles on the road...had the sixth best road batting average in the AL and tied for fifth in doubles...batted .319 with 20 doubles after the All-Star Break...had the 10th best batting average in the AL after the break and tied for eighth in doubles...started a team-leading 63 games in right field but also made 53 starts in center field and five in left field for a team-leading 121 starts in the outfield overall...had 11 assists, which tied for fourth among AL outfielders.

| | | | | | LI | FET | IME | PL/ | AYIN | IG R | ECO | ORD |) | | | | | | | |
|-------|---------------|------|-----|-----|-----|-----|-----|-----|------|------|-----|-----|----|----|-----|----|----|------|------|---|
| Year | Club | AVG. | G | AB | R | Н | 2B | 3B | HR | RBI | SH | SF | HP | BB | SO | SB | CS | SLG | OBP | Е |
| 2003 | Bristol | .313 | 19 | 67 | 11 | 21 | 3 | 0 | 2 | 5 | 1 | 0 | 1 | 7 | 10 | 3 | 0 | .448 | .387 | 4 |
| | Great Falls | .353 | 10 | 34 | 0 | 12 | 2 | 0 | 0 | 4 | 0 | 0 | 0 | 2 | 3 | 0 | 2 | .412 | .389 | 1 |
| 2004 | Winston-Salem | .283 | 134 | 515 | 71 | 146 | 22 | 3 | 7 | 66 | 3 | 2 | 7 | 40 | 65 | 8 | 6 | .379 | .342 | 7 |
| 2005 | Birmingham | .298 | 113 | 429 | 64 | 128 | 22 | 3 | 1 | 47 | 7 | 5 | 7 | 35 | 53 | 6 | 6 | .371 | .357 | 3 |
| 2006 | Charlotte | .296 | 118 | 449 | 64 | 133 | 25 | 3 | 13 | 70 | 3 | 2 | 3 | 35 | 73 | 7 | 7 | .452 | .350 | 3 |
| | CHICAGO (AL) | .229 | 18 | 35 | 1 | 8 | 0 | 0 | 0 | 5 | 0 | 0 | 0 | 0 | 7 | 0 | 0 | .229 | .229 | 0 |
| 2007 | Charlotte | .270 | 105 | 397 | 50 | 107 | 17 | 2 | 10 | 47 | 2 | 2 | 1 | 48 | 71 | 8 | 5 | .398 | .348 | 0 |
| | CHICAGO (AL) | .200 | 15 | 45 | 5 | 9 | 3 | 0 | 1 | 5 | 0 | 0 | 0 | 4 | 5 | 0 | 1 | .333 | .265 | 0 |
| 2008 | OAKLAND | .286 | 115 | 384 | 53 | 110 | 18 | 2 | 5 | 45 | 2 | 6 | 3 | 38 | 67 | 9 | 1 | .383 | .350 | 1 |
| | Sacramento | .412 | 8 | 34 | 5 | 14 | 4 | 0 | 1 | 5 | 0 | 0 | 0 | 3 | 4 | 0 | 0 | .618 | .459 | 0 |
| | AZL A's | .000 | 1 | 3 | 0 | 0 | 0 | 0 | 0 | 0 | 0 | 0 | 0 | 2 | 0 | 0 | 0 | .000 | .400 | 0 |
| 2009 | OAKLAND | .293 | 134 | 484 | 68 | 142 | 31 | 3 | 6 | 53 | 2 | 5 | 3 | 40 | 67 | 6 | 5 | .407 | .348 | 3 |
| ML To | otals | .284 | 282 | 948 | 127 | 269 | 52 | 5 | 12 | 108 | 4 | 11 | 6 | 82 | 146 | 15 | 7 | .387 | .341 | 4 |
| | | | | | | | | | | | | | | | | | | | | |

CAREER TRANSACTIONS

2003 — Selected by the Chicago White Sox organization in the 2nd round of the First-Year Player Draft. **2008** — Traded to the Oakland Athletics with pitchers Fautino De Los Santos and Gio Gonzalez for Nick Swisher, January 3. On disabled list, May 29 to June 12; included rehabilitation assignment to Sacramento, June 5 to 12. On disabled list, August 13 to 27, included rehabilitation assignment to Arizona (Rookie), August 27 to 28. **2009** — On disabled list, June 3 to 17.

MICHAEL WUERTZ

RIGHT-HANDED PITCHER

 Height/Weight: 6-3 / 212
 Bats/Throws: Right / Right

 Birthdate: December 15, 1978
 Opening Day Age: 31

 Birthplace/Resides: Austin, Minnesota / Scottsdale, Arizona
 Major League Service: 4 years, 139 days

 Obtained: Acquired from the Chicago Cubs for outfielder Richie Robnett and infielder Justin Sellers, February 2, 2009

Contract Status: First year of a two-year contract through 2011 with a club option for 2012.

CAREER HIGHLIGHTS

Spent the first 11 seasons of his professional career with the Chicago Cubs organization before he was dealt to Oakland prior to the start of Spring Training in 2009...led American League relievers and tied for second in the majors with a career-high 102 strikeouts in his first season with the A's...enters 2010 with 372 strikeouts in 341.0 career innings, an average of 9.82 per nine innings...made his major league debut with Chicago in 2004 and spent all or parts of five seasons from 2004-08 in the Cubs bullpen...his 265 relief appearances for Chicago ranked eighth-most in franchise history prior to the trade...allowed just five of 38 inherited runners to score in 2007, the second-best rate of success in the National League (13.2%)...appeared in a team-leading 75 games with the Cubs in 2005.

2009 HIGHLIGHTS

Was one of the top set-up men in the American League as he went 6-1 with four saves and a 2.63 ERA in a team-leading 74 appearances for the A's...the games pitched tied for eighth most in Oakland history...led American League relievers and tied for second in the majors with a career-high 102 strikeouts (Broxton, LAD 114)...that was the sixth-highest strikeout total by a reliever in Oakland history...tossed 78.2 innings for an average of 11.67 strikeouts per nine innings...that was the second-highest mark by a reliever in Oakland history to Octavio Dotel...his ERA and .188 opponents batting average were career lows...tied for fourth among AL relievers in games, ranked fifth in opponents batting average and sixth in percent of inherited runners scored (20.0%) and opponents average against first batters faced (.145).

| | | | | | L | IFE | TIME | PI | ГСН | ING F | REC | ORD |) | | | | | | | |
|-------|--------------|-----|----|------|-----|-----|-------|-----------|-----|-------|-----|-----|-----|----|----|-----|-----|-----|----|----|
| Year | Club | W | L | ERA | G | GS | CG SI | ю | sv | IP | н | R | ER | HR | HB | BB | IBB | SO | WP | BK |
| 1998 | Williamsport | 7 | 5 | 3.44 | 14 | 14 | 1 | 0 | 0 | 86.1 | 79 | 36 | 33 | 4 | 0 | 19 | 0 | 59 | 1 | 2 |
| 1999 | Lansing | 11 | 12 | 4.80 | 28 | 28 | 1 | 0 | 0 | 161.1 | 191 | 104 | 86 | 11 | 1 | 44 | 0 | 127 | 11 | 0 |
| 2000 | Daytona | 12 | 7 | 3.78 | 28 | 28 | 3 | 2 | 0 | 171.1 | 166 | 79 | 72 | 15 | 3 | 64 | 1 | 142 | 7 | 1 |
| 2001 | West Tenn | 4 | 9 | 3.99 | 27 | 27 | 1 | 1 | 0 | 160.0 | 160 | 80 | 71 | 20 | 6 | 58 | 2 | 135 | 10 | 0 |
| 2002 | lowa | 9 | 5 | 5.55 | 28 | 27 | 0 | 0 | 0 | 154.0 | 185 | 109 | 95 | 24 | 4 | 69 | 3 | 131 | 11 | 0 |
| 2003 | lowa | 3 | 9 | 4.57 | 43 | 16 | 0 | 0 | 1 | 124.0 | 140 | 70 | 63 | 16 | 5 | 35 | 8 | 92 | 2 | 0 |
| 2004 | CHICAGO (NL) |) 1 | 0 | 4.34 | 31 | 0 | 0 | 0 | 1 | 29.0 | 22 | 14 | 14 | 4 | 0 | 17 | 1 | 30 | 2 | 1 |
| | lowa | 1 | 1 | 2.42 | 37 | 0 | 0 | 0 | 19 | 44.2 | 30 | 13 | 12 | 4 | 0 | 15 | 2 | 59 | 0 | 0 |
| 2005 | CHICAGO (NL) |) 6 | 2 | 3.81 | 75 | 0 | 0 | 0 | 0 | 75.2 | 60 | 36 | 32 | 6 | 0 | 40 | 7 | 89 | 7 | 0 |
| 2006 | CHICAGO (NL) |) 3 | 1 | 2.66 | 41 | 0 | 0 | 0 | 0 | 40.2 | 35 | 14 | 12 | 5 | 1 | 16 | 2 | 42 | 1 | 0 |
| | lowa | 6 | 0 | 1.73 | 30 | 0 | 0 | 0 | 10 | 41.2 | 30 | 10 | 8 | 2 | 1 | 9 | 0 | 67 | 3 | 0 |
| 2007 | CHICAGO (NL) |) 2 | 3 | 3.48 | 73 | 0 | 0 | 0 | 0 | 72.1 | 64 | 30 | 28 | 8 | 0 | 35 | 6 | 79 | 6 | 0 |
| 2008 | CHICAGO (NL) |) 1 | 1 | 3.63 | 45 | 0 | 0 | 0 | 0 | 44.2 | 44 | 23 | 18 | 4 | 0 | 20 | 2 | 30 | 2 | 0 |
| | lowa | 0 | 1 | 3.60 | 17 | 0 | 0 | 0 | 4 | 20.0 | 13 | 8 | 8 | 2 | 0 | 14 | 2 | 29 | 4 | 0 |
| 2009 | OAKLAND | 6 | 1 | 2.63 | 74 | 0 | 0 | 0 | 4 | 78.2 | 52 | 25 | 23 | 6 | 0 | 23 | 1 | 102 | 6 | 0 |
| AL To | otals | 6 | 1 | 2.63 | 74 | 0 | 0 | 0 | 4 | 78.2 | 52 | 25 | 23 | 6 | 0 | 23 | 1 | 102 | 6 | 0 |
| NL To | otals | 13 | 7 | 3.57 | 265 | 0 | 0 | 0 | 1 | 262.1 | 225 | 117 | 104 | 27 | 1 | 128 | 18 | 270 | 18 | 1 |
| ML To | otals | 19 | 8 | 3.35 | 339 | 0 | 0 | 0 | 5 | 341.0 | 277 | 142 | 127 | 33 | 1 | 151 | 19 | 372 | 24 | 1 |
| | | | | | | | | | | | | | | | | | | | | |

CAREER TRANSACTIONS

1997 — Selected by the Chicago Cubs organization in the 11th round of the June draft. **2009** — Traded to the Oakland Athletics for outfielder Richie Robnett and infielder Justin Sellers, February 2.

BRAD ZIEGLER

RIGHT-HANDED PITCHER

 Height/Weight: 6-4 / 207
 Bats/Throws: Right / Right

 Birthdate: October 10, 1979
 Opening Day Age: 30

 Birthplace/Resides: Pratt, Kansas / Springfield, Missouri

 Major League Service: 1 year, 122 days

 Obtained: Signed as a free agent to a minor league contract, June 18, 2004

 Contract Status: First year of a one-year contract through 2010.

CAREER HIGHLIGHTS

Has a 2.17 ERA and 18 saves in 116 relief appearances in his first two seasons with the A's...pitched for the United States in the 2009 World Baseball Classic...made his Major League debut in 2008 and started his career with a 39.0 inning scoreless streak, which was a modern ML record to start a career, an American League rookie record and the Oakland record...was named to the Topps Major League All-Rookie team and the *Baseball Digest* Major League Rookie All-Star team in 2008...has been the epitome of perseverance during his six-year professional career, overcoming two skull fractures (2004, 2008) and an arm injury, and undergoing a transformation to submariner...began his career as a starter and was 33-17 with a 4.05 ERA in 78 games, 73 starts, over his first four years as a professional...converted to reliever in 2007 and was 14-3 with 10 saves and a 1.93 ERA in 69 minor league appearances from 2007-08...was originally drafted by Philadelphia in the 20th round of the 2003 draft but was released prior to the 2004 season and pitched in an independent league before signing with the A's organization June 18, 2004...led the A's farm system with 164 strikeouts in 2005....was named to the Texas League Postseason All-Star team in 2006 after ranking second in the TL in ERA (3.37).

2009 HIGHLIGHTS

Was 2-4 with seven saves and a 3.07 ERA in 69 relief appearances...allowed two home runs in 73.1 innings for an average of 0.25 per nine innings, the third lowest mark among American League relievers...led AL relievers and ranked second in the majors with 14 grounded into double plays (Affeldt, SF 18)...ranked third among AL relievers in most hits allowed (82) and had a .293 opponents batting average...that included a .265 (45 for 170) mark against right-handed hitters and .336 (37 for 110) against left-handers...opponents hit .384 with runners in scoring position after allowing a .116 average in that situation in 2008.

| | | | | | L | IFE | ТІМІ | e pi | ГСН | IING F | RECO | ORD |) | | | | | | | |
|-------|-----------------|------|---|------|-----|-----|------|------|-----|--------|------|-----|----|----|----|----|-----|-----|----|----|
| Year | Club | W | L | ERA | G | GS | CG | SHO | sv | IP | Н | R | ER | HR | HB | BB | IBB | SO | WP | BK |
| 2003 | Batavia | 1 | 0 | 1.50 | 3 | 0 | 0 | 0 | 0 | 6.0 | 5 | 1 | 1 | 0 | 0 | 1 | 0 | 6 | 0 | 0 |
| 2004 | Schaumburg (Ind | .) 3 | 0 | 1.50 | 4 | 4 | 1 | 0 | 0 | 24.0 | 12 | 5 | 4 | 0 | 2 | 1 | 0 | 26 | 0 | 0 |
| | Modesto | 9 | 2 | 3.90 | 16 | 15 | 0 | 0 | 0 | 92.1 | 94 | 51 | 40 | 11 | 2 | 22 | 0 | 77 | 0 | 1 |
| 2005 | Stockton | 9 | 7 | 4.66 | 24 | 24 | 0 | 0 | 0 | 141.0 | 166 | 84 | 73 | 13 | 6 | 20 | 0 | 144 | 4 | 0 |
| | Midland | 2 | 1 | 6.86 | 4 | 4 | 0 | 0 | 0 | 21.0 | 27 | 16 | 16 | 1 | 3 | 4 | 0 | 20 | 1 | 0 |
| 2006 | Midland | 9 | 6 | 3.37 | 23 | 22 | 1 | 0 | 0 | 141.2 | 151 | 60 | 53 | 17 | 7 | 37 | 0 | 88 | 3 | 1 |
| | Sacramento | 0 | 1 | 6.00 | 4 | 4 | 0 | 0 | 0 | 21.0 | 32 | 17 | 14 | 3 | 1 | 5 | 0 | 11 | 1 | 0 |
| 2007 | Midland | 4 | 0 | 1.14 | 15 | 0 | 0 | 0 | 1 | 23.2 | 19 | 6 | 3 | 0 | 0 | 4 | 0 | 18 | 0 | 0 |
| | Sacramento | 8 | 3 | 2.96 | 35 | 0 | 0 | 0 | 1 | 54.2 | 46 | 20 | 18 | 0 | 2 | 14 | 0 | 44 | 0 | 1 |
| 2008 | Sacramento | 2 | 0 | 0.37 | 19 | 0 | 0 | 0 | 8 | 24.1 | 15 | 2 | 1 | 0 | 0 | 4 | 1 | 20 | 0 | 0 |
| | OAKLAND | 3 | 0 | 1.06 | 47 | 0 | 0 | 0 | 11 | 59.2 | 47 | 8 | 7 | 2 | 1 | 22 | 3 | 30 | 0 | 0 |
| 2009 | OAKLAND | 2 | 4 | 3.07 | 69 | 0 | 0 | 0 | 7 | 73.1 | 82 | 27 | 25 | 2 | 1 | 28 | 4 | 54 | 0 | 0 |
| ML To | ML Totals | | | 2.17 | 116 | 0 | 0 | 0 | 18 | 133.0 | 129 | 35 | 32 | 4 | 2 | 50 | 7 | 84 | 0 | 0 |
| | | | | | | | | | | | | | | | | | | | | |

CAREER TRANSACTIONS

2000 — Selected by the Oakland Athletics organization in the 31st round of the First-Year Player Draft, did not sign.
2003 — Selected by the Philadelphia Phillies organization in the 20th round of the First-Year Player Draft. 2004 — Released, March 28; signed with Schaumburg (Independent). Signed by the Oakland Athletics to a minor league contract, June 18.

Add Ramirez and Gaudin