2012 Oakland A's



Expanded Game Notes

includes:

Traditional Game Notes Full Upcoming Probable Pitcher Pages Roster Supplemental Bios Expanded Game Notes Transactions Spring Training Statistics Monthly Statistics

Please consider the environment before printing this document. To print traditional Game Notes, print from page 2 to 12.



OAKLAND ATHLETICS
Game Information

Oakland Athletics Baseball Company • 7000 Coliseum Way • Oakland, CA 94621 510-638-4900 • Public Relations Facsimile 510-562-1633 • www.oaklandathletics.com

A's AT A GLANCE	
Season High 84-61 (Se Season Low 26-35 (Ju	ne 10)
April	10-12
May	11-16
June	15-13
July	19-5
August	18-10
September	10-4
	13-7-5
	12-8-3
Series Sweeps	9-5
First Game of Series	25-23
A's Score First	28-19 57-16
	27-45
Opponent Scores First Leading After 7 th	27-45 65-6
Leading After 8 th	70-5
Tied After 7 th	12-5
Tied After 8 th	9-3
Trailing After 7 th	7-50
Trailing After 8 th	5-53
Commit No Errors	51-25
Commit 1 or More Errors	33-36
More HR Than Opp.	46-16
Fewer HR Than Opp.	10-26
Same Total HR of Opp.	28-19
Starter Pitches 7 or More	38-13
Starter Pitches Less Than 7	46-48
When Scoring 4 or More	66-11
When Scoring Less Than 4	18-50
Last At Bat	20-11
Different Lineups	130

A's vs. ORIOLES

The A's have won the season series for the fifth consecutive season as they lead 5-4 entering the final game...have won the first two games in Oakland after nai y games in six splitting dames in Baltimore...have won 27 of their last 38 games against the Orioles, including 16 of the last 18 in Oakland...have not lost a season series to Baltimore since 1998 ...are 82-38 (.683) against Baltimore since the start of the 1999 season which is the best vinning percentage against the Orioles by an American League team over that span...since moving to Oakland in 1968, the A's are 249-244 against the Orioles...that breaks down to 124-125 in Oakland and 125-119 in Baltimore...all-time, the A's are 985-924 against the Orioles/Browns/Brewers...of the other seven original AL franchis the Orioles are the only team the A's have a winning record against.

TODAY'S TIDBITS

The A's currently have 14 rookies on the roster...have used 18 rookies overall, which is second most in the majors to the Cubs (20)...11 of the 18 have been pitchers and they have combined for an Oakland record 244 games pitched...have 42 wins, which is two short of the record of 44 set in 2009)...have 520 strikeouts, which is second best to the record of 618 in 2009...have 634.2 innings, which is third best behind 780.2 innings in 2009 and 736.2 innings in 1983.

The A's have drawn 1,511,635 fans this year, the third consecutive season attendance has increased...it is the A's highest attendance total since 2008 when they drew 1,665,256...the A's average of 20,428 is 3^{rd} lowest in the majors.

THIS DATE IN A'S HISTORY

In **1980** Mike Norris goes the distance in the A's 4-2, 11 inning win at Texas...Oakland scores two in the ninth and two in the 11th as Norris wins his 20th game of the season.

OAKLAND ATHLETICS (84-61) VS. BALTIMORE ORIOLES (81-64) SUNDAY, SEPTEMBER 16, 2012 – OAKLAND-ALAMEDA COUNTY COLISEUM – 1:05 P.M. PDT RHP DAN STRAILY (2-0, 3.42) VS. LHP RANDY WOLF (2-0, 5.68) CSNCA – A'S RADIO NETWORK (95.7 FM THE GAME) – EN ESPAÑOL (KIQI 1010 AM)

ABOUT THE A's

ABOUT THE A'S: Have won eight of the last nine games, 17 of the last 21 and 23 of the last 29 to improve to a season high 23 games over .500...it is the first time the A's have been at least 23 games over .500 since they finished the 2006 season 24 games over (93-69)...the win last night moved the A's to within two games of Texas in the American League West for the first time since April 13, the A's eighth game of the season...have not been one game out since April 6, the third game of the season...the A's 84-61 (.579) record is second best in the AL and fourth best in the majors...it is the A's best record after 145 games since 2004 when they were also 84-61 (won game 146)...have clinched a winning record for the first time since 2006 (93-69)...the 84 wins are 10 more than last year, which is the A's biggest improvement since 2000-01 when they went from 91 wins to 102...are in first place in the AL Wild Card, three games ahead of second place Baltimore and 5½ game ahead of third place Los Angeles...the 5½ game lead is the A's largest of the season...have held at least a share of a playoff spot each of the last 25 days (since August 22) and 45 of the last 57 (since July 21)...have the **best record in the majors** since June 2 (62-31), the date the A's snapped their season-high nine game losing streak...in the West, have spent one day tied for first this year, 76 days in second, 11 days tied for second, 54 days in third, eight days tied for third and 11 days in fourth.

DON'T WALK: A's starting pitchers have walked three batters or fewer in each of the last 44 games, which is the longest streak by an A's team since at least 1921...the previous high was 41 from July 16-August 28, 2001...have walked 47 batters in 267.1 innings during this stretch (1.58 per nine innings), which includes 12 games without a walk and 19 games with just one...have issued just 218 walks for the season, which is the fewest in the American League...are averaging 2.23 walks per nine innings (878.1 ip), which is the lowest mark by A's starters since at least 1921 (2.36 in 1974).

THE LONG BALL: Yoenis Céspedes hit his 19th home run of the season Friday night, which is second most on the A's to Josh Reddick (28)...the A's have not had two players hit 20 or more home runs since 2007 (Cust and Swisher)...have 86 home runs since the All-Star Break, which is second most in the majors (CWS, 87)...have 169 home runs overall, which ranks seventh in the American League but is ninth in the majors...it is a 48.2% increase over last years total of 114...the A's are 70-33 (.680) when they homer, including 36-10 (.783) with two or more homers.

PITCHING: The A's have allowed two runs or fewer in seven of the last nine games and have a 2.14 ERA (19 er in 80.0 ip) over that span...have a 3.38 ERA for the season, which ranks second in the American League...the last time the A's finished the season with an ERA under 3.56 was in 1990 (3.18)...have allowed the fewest home runs in the AL (124), rank second in opponents batting average (.243), on-base percentage (.303), slugging percentage (.370) and pickoffs (20) and third in shutouts (13)...A's starting pitchers have recorded the decision in each of the last 20 games, which is the second longest streak by an A's team since 1991...had a 26-game streak from August 22-September 19, 2010...are 16-4 with a 2.79 ERA (38 er in 122.2 ip) over this current 20-game streak...have a 3.67 ERA (358 er in 878.1 ip) for the season, which is second lowest in the AL..starters have allowed the fewest home runs in the AL (87).

STRIKEOUTS: The A's struck out nine times last night and now have 1220 for the season...that is six short of the Athletics franchise record of 1226 set in 2008...it is also the 11th highest single season total in American League history...the AL record is 1324 by Tampa Bay in 2007...rank second in the majors in strikeouts (Houston, 1221).

OFFENSE: The A's rank third in the American League with 296 runs scored since the All-Star Break (59 games, 5.02 per game)...were last in the AL in runs before the break (319, 3.71 per game)...have been shut out 16 times, which is the most in the majors...it is also the third highest total in Oakland history and the most since 1979 (17)...the record is 19 in 1978...are batting .250 (512 for 2052) since the All-Star Break after hitting a Major League low .225 before the break...are batting .235 overall, which is second lowest in the AL...the lowest batting average in Oakland history is .236 in 1982...have the third lowest on-base percentage in the AL (.307) but are fourth in walks (484)...lead the majors in pitches per plate appearance (3.98)...A's pinch hitters are batting an AL leading .296 (21 for 71)...pinch hitters also lead the AL in doubles (7), walks (12), on-base percentage (.388) and slugging percentage (.479) and rank third in RBI (15).

HOME AND AWAY: The A's are 2-0 on this brief three-game homestand against Baltimore...went 3-3 on the last homestand against Boston (3-0) and Los Angeles (0-3) and are 44-30 (.589) at home...that is the third best home record in the AL and the second best home record by an A's team over the last six years (47-34 in 2010)...have clinched a winning record at home for the third consecutive season...went 6-1 on the last road trip to Seattle (3-0) and Los Angeles (3-1)...it marked the A's second consecutive 6-1 trip, which ties for the sixth best road trip in Oakland history...are 40-31 (.563) on the road, which is the best road record in the AL...need one more win on the road to clinch a winning record on the road for the first time since 2006 (44-37)...had their **Oakland-record tying** 12-game road winning streak snapped Thursday...begin the final road trip of the season Tuesday, a 10-game trip to Detroit (three games), New York (three games) and Texas (four games).

CLOSE CALLS: The A's 3-2 win Friday night was their 14th win in their last 17 one-run games...are 22-15 (.595) in one-run decisions overall, which is the third best record in the American League...have a **Major League leading** 13 "walk-off" wins...are 20-11 in games decided in the last at bat...the 20 wins are second most in the American League to Baltimore (21)...are 26-23 in games decided in the seventh inning or later...are 9-3 (.750) in extra inning games...have the second most extra inning wins and second best record in the American League...11 of the A's 12 extra inning games have lasted more than 10 innings.

SIX SERIES IN SIX CITIES: The A's are 8-1 during this 20-game stretch where they will play 17 of 20 games on the road...two of the six teams the A's will face over this stretch are currently in first place in their division (New York, Texas), one has the second wild card spot (Baltimore), one is within 2½ games in the Wild Card race (Los Angeles) and another is one game out in its division (Detroit)...the stretch began with a seven-game trip to Seattle and Los Angeles, continues with this three-game series against Baltimore and concludes with a 10-game road trip to Detroit, New York and Texas.

PITCHING PROBABLES

 Tue., Sept. 18 at DET
 RHP A.J. Griffin (6-0, 1.94) vs. RHP Max Scherzer (16-6, 3.77)
 4:05
 CSNCA

 Wed., Sept. 19 at DET
 LHP Brett Anderson (4-1, 1.93) vs. RHP Justin Verlander (14-8, 2.82)
 4:05
 CSNCA

 Thu., Sept. 20 at DET
 LHP Tommy Milone (13-10, 3.81) vs. RHP Anibal Sanchez (3-5, 4.19)
 10:05

Get the latest A's notes, full stat packets, clips, press releases, roster, updated media guide and more at http://pressbox.oaklandathletics.com

World Champions...1910 • 1911 • 1913 • 1929 • 1930 • 1972 • 1973 • 1974 • 1989

American League Champions...1902 • 1905 • 1910 • 1911 • 1913 • 1914 • 1929 • 1930 • 1931 • 1972 • 1973 • 1974 • 1988 • 1989 • 1990

TODAY'S STARTING PITCHER: Dan Straily (2-0, 3.42 ERA)

STRA	LYE	3Y '	THE	NUN	IBER	S
	w	L	ERA	G	IP	ER
2012	2	0	3.42	4	23.2	9
2011	0	0		0	0.0	0
Career	2	0	3.42	4	23.2	9
Home	0	0	5.06	2	10.2	6
Road	2	0	2.08	2	13.0	3
Day	0	0	9.64	1	4.2	5
Night	2	0	1.89	3	19.0	4
Pre-ASB	0	0		0	0.0	0
Post-ASB	2	0	3.42	4	23.2	9
		A	VG.	А	В	Н
vs. LHH			.250	3	6	9
vs. RHH			.250	5	6	14

RUN SUPPORT

Straily		
Runs Scored	Times	
0	0	
1	0	
2	1	
3	0	
4	3	
5	0	
6	0	
7	0	
8	0	
9	0	
10	0	
Run Support Avg.	5.32	

STRAILY vs. BALTIMORE L ERA 0 ----

ER

0

0

0

	W	L	ERA	G	IP	E
012	0	0		0	0.0	
011	0	0		0	0.0	
areer	0	0		0	0.0	

Straily's Starts vs. Baltimore

DATE H/A DEC IP H R ER BB SO Has never started against Baltimore

Baltimore Career Batting vs. Straily

AVG. AB H HR BB SO Has no matchups

2012

С

STRAILY'S CAREER HIGHS

Low Hit CG:	None
IP:	6.2, 9/11/12 at LAA
Fewest IP, GS:	4.2, 8/8/12 vs. LAA
H:	8, 8/8/12 vs. LAA
R:	5, 8/8/12 vs. LAA
ER:	5, 8/8/12 vs. LAA
BB:	2, 8/16/12 at KC
SO:	8, 9/11/12 at LAA
HR:	4, 8/8/12 vs. LAA
Win Streak:	2, 8/16/12 to present
Loss Streak:	None
Scoreless Streak:	7.1, 8/16/12 to 9/11/12
Complete Games:	None
Shutouts:	None

FOR STARTERS: Is scheduled to make his fifth start of the season and his career, his second since being recalled September 7...the A's have won all four of his starting assignments...has tossed six or more innings in three of this starts, allowed one run or fewer twice and walked two batters or fewer in all four starts.

STRAILY'S 2012 STARTS WITH OAKLAND												
Date	Opponent	Score	Dec	ERA	IP	Н	R	ER	BB	S0	HR #P	PIT
Aug. 3	TOR	5-4 (15)		1.50	6.0	5	1	1	1	5	0 1	02
Aug. 8	LAA	9-8		5.06	4.2	8	5	5	1	5	4 1	03
Aug. 16	at KC	3-0	W	3.18	6.1	3	0	0	2	2	0	99
August 1	otals (3 G, 3	3 GS)	1-0	3.18	17.0	16	6	6	4	12	4	
Sept. 11	at LAA	6-5	W	3.42	6.2	7	3	3	1	8	2 1	04

BRIEFLY: Was originally selected from Triple-A Sacramento August 3 and went 1-0 with a 3.18 ERA in three starts before he was optioned back to Sacramento August 20 when Brett Anderson was reinstated from the DL...returned September 7 and is 1-0 with a 4.05 ERA (3 er in 6.2 ip) in one start since his return.

ROOKIE STARTERS: Is one of four rookies currently in the starting rotation (Griffin, Milone, Parker)...this is the second time this year the A's have four rookies in the rotation (August 3-6)...prior to that, the last time the A's had at least four rookies in the rotation was in 2009 when they did it from June 2 through the end of the season...is scheduled to make the 74th start by a rookie this year, which is the fourth most games started by rookie pitchers in Oakland history (116 in 2009, 93 in 1983, 82 in 1978)...rookies have 42 of the A's wins, which is second most in Oakland history...the record is 44 by the 2009 club.

OPPONENTS BATTING: Has a .283 (17 for 60) average with the bases empty compared to .188 (6 for 32) with runners on...including .063 (1 for 16) with runners in scoring position...has not allowed a hit to the opponents number three hitter (0 for 12)...opponents are 5 for 24 (.208) with one walk (.240 on-base percentage) when leading off an inning...has issued all five of his walks to left-handed hitters...has allowed six home runs in his first four starts, all in his two starts against Los Angeles.

FIRST START: He had a no decision in his Major League debut, a 5-4 A's win in 15 innings over Toronto August 3 in Oakland...became the 44th pitcher in Oakland history to start in his debut, the second this year (Griffin, June 24 vs. San Francisco)...tossed 6.0 innings and allowed just one run on a Davis sacrifice fly in the fourth inning...left with a 4-1 lead but Cook allowed a three-run home run to Mathis in the ninth inning for the blown save...Crisp had a walk-off sacrifice fly in the 15th inning for the win.

SECOND START: Had his second consecutive no decision in an A's win, a 9-8 A's victory over Los Angeles August 8 in Oakland...surrendered four home runs...allowed a solo home run to Morales in the second inning but the A's came back with four runs in the bottom of the second...allowed a leadoff home run to Aybar in the third and then yielded two more runs in the fifth inning on a solo home run by Hunter and a two-run home run by Morales...left after 4.2 innings trailing 5-4 but the A's scored five times in the sixth for the win.

THIRD START: He combined with Doolittle, Blevins, Cook and Balfour on a six-hit, 3-0 shutout at Kansas City August 16 for his first Major League win...tossed 6.1 innings and allowed three of the hits...loaded the bases on a hit and two walks in the second inning but got Getz to ground out to end the threat...faced the minimum over the next four innings...was relieved by Doolittle with one out and a runner on first in the seventh inning with the A's leading 2-0.

LAST START: He was the winning pitcher in the A's 6-5 win at Los Angeles last Tuesday...the A's scored a run in the second but he allowed a two-run home run to Wells in the bottom of the second...blanked the Angels on one hit and one walk over the next four innings and had retired nine consecutive batters when he allowed a two-out home run to Hunter in the seventh...was relieved by Neshek with a 4-3 lead...Blevins recorded the save, escaping a no-out, first and third situation with a one run lead...

STRAILY vs. BALTIMORE: Is making his first career appearance and start.

MINORS: Combined for a 9-7 record and a 2.78 ERA in 25 starts with Double-A Midland and Triple-A Sacramento...struck out 190 batters in 152.0 innings, an average of 11.25 per nine innings...led all Baseball Minor League strikeouts...the strikeout total was fourth best by a minor leaguer in Oakland history and the most since 1971 when Chris Floethe had 225 for Double-A Birmingham and Glenn Abbott had 195 for Single-A Burlington...the record is 231 by Vida Blue at Burlington in 1968 ... ranked 11th among full season minor leaguers with a .202 opponents batting average...issued 42 walks (2.49 per nine innings) for a strikeout to walk ratio of 4.52...was 2-4 with a 4.20 ERA and .245 opponents batting average in 11 starts in April and May and 6-2 with a 1.22 ERA and .151 opponents batting average in 11 starts in June and July...then went 1-1 with a 4.61 ERA in three starts following his August 20 option...tossed six or more innings in 18 of his 25 starts...allowed one run or fewer 14 times, walked two batters or fewer 18 times and had more strikeouts than innings pitched 16 times...his teams were 15-10 (.600) in his starting assignments.

	STRAIL	Y'S 2	012	MIN	or L	EAG	ΰUΕ	ST.	ART	ſS		
Date	Opponent	Score	Dec	ERA	IP	Н	R	ER	BB	SO	HR	#PIT
with Midland												
April 6	at Arkansas	4-0		0.00	4.2	3	0	0	1	7	0	93
April 12	Arkansas	8-4		1.86	5.0	3	2	2	0	6	1	68
April 17	Springfield	1-2	L	1.65	6.2	3	2	1	3	10	0	97
April 23	at Corpus Christi		L	1.99	6.1	7	5	2	2	8	0	104
April 28	San Antonio	6-9		3.21	5.1	8	5	5	3	4	0	99
May 3	Corpus Christ		W	2.83	7.0	3	1	1	2	11	0	108
May 8	at Frisco	3-9	L	3.57	5.1	7	5	5	1	6	0	91
May 13	at San Antonio	o 4-7	L	4.37	5.0	8	6	6	4	2	2	91
May 18	Corpus Christ			3.96	7.0	3	1	1	1	15	0	108
May 24	at NW Arkansas	5 11-3	W	3.86	6.0	6	2	2	3	6	0	95
May 30	NW Arkansas	7-6 (11)		4.20	6.0	8	5	5	2	4	1	88
June 4	Tulsa	9-0	W	3.79	7.0	4	0	0	1	11	0	93
June 10	at Frisco	5-4		3.61	6.0	6	1	1	0	9	1	105
June 15	San Antonio	2-6		3.38	8.0	1	1	1	0	9	1	96
Midland	Totals (14 G,	14 GS)	3-4	3.38	85.1	70	36	32	23	108	6	
					rament							
June 21	Fresno	6-0	W	0.00	7.0	3	0	0	3	8	0	94
June 26	at Las Vegas		L	1.38	6.0	5	2	2	2	8	1	99
July 1	Col. Springs	8-2	W	1.42	6.0	3	1	1	3	10	0	98
July 6	at Fresno	12-0	W	1.04	7.0	3	0	0	1	7	0	89
July 13	Las Vegas	0-1	L	1.09	7.0	1	1	1	2	13	1	104
July 18	at Tacoma 1	I-2 (18)		1.10	8.0	2	1	1	2	8	0	104
July 23	Tucson	6-0	W	0.96	6.0	3	0	0	1	9	0	93
July 28	at Reno	13-4	W	1.36	6.0	7	3	3	0	4	1	89
Aug. 23	Salt Lake	6-3		1.40	5.0	3	1	1	3	4	0	82
Aug. 28	at Col. Springs	6-14	L	2.23	2.2	8	6	6	1	2	0	58
Sept. 2	at Salt Lake	6-1	W	2.03	6.0	2	0	0	1	9	0	83
	als (11 G, 11 (6-3	2.03	66.2	40	15	15	19	82	3	
MINORS	(22 G, 22 GS))	9-7	2.78	152.0	117	51	47	42	190	9	

MORE 2012: Had not pitched above

Single-A in his career prior to starting the season at Double-A Midland...went 3-4 with a 3.38 ERA in 14 starts for the RockHounds...was leading the Texas League with 108 strikeouts when he was promoted to Sacramento June 17 and finished the season ranked sixth...went 6-3 with a 2.03 ERA in 11 starts with Triple-A Sacramento...struck out 82 in 66.2 innings (11.1 per nine innings)...allowed a .172 opponents batting average, including .110 against right-handed hitters and .130 with runners in scoring position

MINOR LEAGUE CAREER: Is 35-26 with a 3.71 ERA (214 er in 519.2 ip) in 97 games, 90 starts, over four professional seasons...has 559 strikeouts in 519.2 innings, an average of 9.68 per nine innings...ranked third among A's minor leaguers in strikeouts last year at Single-A Stockton (154) and second in 2010 at Single-A Kane County (149)...was originally drafted by the A's in the 24th round of the 2009 First-Year Player Draft...is the first A's signing from that draft to reach the majors.

TUESDAY'S PROBABLE STARTING PITCHER

RHP A.J. Griffin (6-0, 1.94 ERA): Is scheduled to make his 12th start of the season and his career...is 6-0 with a 1.94 ERA over his first 11 starts...according to the Elias Sports Bureau, since earned runs became an official stat (1912 in NL, 1913 in AL), he is just the second pitcher to be undefeated in at least his first 11 Major League appearances, all starts, while maintaining an ERA under 2.00 (Jered Weaver, 9-0 with a 1.95 ERA over his first 12 starts in 2006)...Griffin is the first pitcher in Oakland history to start his career 6-0...is the only Major League pitcher since at least 1918 to allow three runs or fewer and walk two batters or fewer in each of his first 11 career starts...was the winning pitcher in his last start, a 4-1 A's win at Los Angeles last Wednesday (8.0 ip, 6 h, 6 so)...has never faced the Tigers in his career.

HLETICS BULLPEN BRIEFS

2.79 ERA (435.2 ip, 322 h, 149 r, 135 er, 181 bb, 397 so, 37 hr)

24-11, 2.79 EKA (435.2 ip, 322 ii, 149 i, 135 ei, 101 bb, 357 50, 51 iii, The A's bullpen is 2-0 with 14 saves, no blown saves, a 2.16 ERA (83.1 ip, 52 h, 26 r, 20 er, 30 bb, 74 so, 4 hr) and .177 (52 for 294) opponents batting average over its past 31 games (since August 14)...leads the American League and ranks second in the majors with a 2.79 ERA overall (Cincinnati, 2.61)...the last time the bullpen had an ERA under 3.00 was in 1990 (2.35)...has the lowest opponents batting average in the majors (.205) and second lowest on-base percentage (.292) and slugging percentage (.326)...ranks second in the AL in wins (24), has issued the second most walks (181) and allowed the third highest percentage of inherited runners to score (33.3%, 58 of 174)

50 RHP GRANT BALFOUR Save/Opportunities: 19-21 Last Outing: 9/15 vs. Baltimore (ND, 1.0 ip, 1 h, 0 r, 0 er, 1 bb, 0 so) Inherited Runners/Scored: 21/10 First Hitters: 16-57 (9 bb, 1 hbp)

- Is a perfect 12 for 12 in save opportunities in 15 games since returning to the closer role August 11 (12.2 ip, 8 h, 5 r, 5 er, 6 bb, 14 so, 3.55 ERA).
- Has a 6.75 ERA (4 er in 5.1 ip) and .333 (7 for 21) opponents batting average in seven outings in September...logged a 4.50 ERA and .233 opponents average over his first 21 appearances and then had a 1.56 ERA and .119 opponents average over a 39-game stretch from May 20 to August 27.
- Ranks fifth among American League relievers in opponents batting average (.175), is tied for fifth in games (67), tied for seventh in innings pitched (65.2) and is eighth in slugging percentage (.279)...the innings pitched are 1.2 innings short of his career high of 67.1 in 2009.
- Has a 1.21 ERA (5 er in 37.1 ip) in 36 appearances at home compared to a 5.27 ERA (14 er in 27.1 ip) in 31 outings on the road. Has a loss, three saves and blown save in five games against the Orioles this season (3.2 ip, 4 h, 3 r, 3 er, 6 bb, 3 so, 1 hr)...is 2-1 with five saves, two blown saves and a 3.09 ERA in 31 appearances in his career against Baltimore (32.0 ip, 18 h, 11 r, 11 er, 15 bb, 31 so, 1 hr).
- Has 29 career saves, which is the most in Major League history by an Australian-born pitcher. Was used mostly as a setup man with Oakland last year, posting a 5-2 record with two saves, a 2.47 ERA and .199 opponents average in 62 appearances...tied for eighth among AL relievers in grounded into double plays (8) and ranked 10th in opponents on-base percentage (.266).

54 LHP TRAVIS BLACKLEY	Save/Opportunities: 0-0	Last Outing: 9/5 vs. Los Angeles (ND, 3.0 ip, 1 h, 0 r, 0 er, 2 bb, 2 so)
Inherited Runners/Scored: 4/1		First Hitters: 2-11 (0 bb)
Has made four relief appearances and tw	o starts since the beginning of	August and is 2-0 with a 4.07 ERA (11 er in 24.1 ip) and .213 (19 for 89)

- opponents batting average over that span.
- Overall, is 1-0 with a 2.93 ERA (9 er in 27.2 ip) in 12 relief appearances and 4-3 with a 3.97 ERA in 12 starts. Ranks second in the American League in pickoffs (7) and is tied for second balks (2).
- Has allowed six home runs in his last eight games (36.1 ip) after surrendering just one home run over his first 16 contests (61.2 ip).
- Has issued 23 of his 26 walks to right-handed hitters...including each of his first 20 before walking Adam Dunn August 11 at Chicago
- Was charged with the loss in his only career appearance against Baltimore, a start on July 29 of this year (5.0 ip, 6 h, 5 r, 5 er, 4 bb, 1 so, 1 hr).
- Began the season at Triple-A Fresno before he was selected by San Francisco May 1...posted a 9.00 ERA in four relief appearances with the Giants before he was designated for assignment May 13...was claimed off waivers by the A's May 15.
- Pitched for the KIA Tigers of the Korean Baseball Organization last year...appeared in 25 games with the Tigers, including 22 starts, and posted a 7-5 record with a 3.48 ERA.

13 LHP JERRY BLEVINS	Save/Opportuniti	es: 1-1	Last O	uting: 9/11 at Los	s Angeles (S, 1.0	ip, 0 h, 0 r, 0 er,	0 bb, 1 so)
Inherited Runners/Scored: 39/12					First Hitte	rs: 13-50 (2 bb,	1 sf, 1 hbp)
Recorded his first save of the season	Tuesday night, escapi	ng a first an	nd third, no	o-out situation wit	th a one-run lead	Iit was his sec	cond career

- save (August 19, 2010 vs. Tampa Bay).
- Has not allowed a run in four appearances in September (3.1 ip, 1 h, 1 bb, 2 so) after posting a 5.00 ERA in 11 games in August. Has allowed 6 of 25 (24.0%) inherited runners to score over his last 27 games after allowing 6 of 14 (42.9%) to score over his first 27 contests.
- Is tied for the second most first batter home runs in the American League (5)...has the third highest first batter slugging percentage (.600).

Has recorded four wins, 50 strikeouts and has tossed 57.1 innings, each of which is an on-going career-high.

- Has a win in two games against the Orioles this year (2.0 ip, 3 h, 3 so)... is 2-0 with a 1.00 ERA in eight career outings (9.0 ip, 8 h, 1 r, 1 er, 12 so)...the ERA is his third lowest against any AL team.
- Was on the A's Opening Day roster last year but had six stints with Oakland...had a 2.86 ERA and .235 opponents average in 26 games...the ERA was the lowest of his career but he allowed 8 of 14 (57.1%) inherited runners to score, which was the highest percentage of his career.

60 RHP JESSE CHAVEZ Inherited Runners/Scored: 8/7	Save/Opportunities: 0-0	Last Outing: 9/13 at Los Angeles (ND, 0.1 ip, 2 h, 1 r, 1 er, 1 bb, 0 so) First Hitters: 7-7 (1 bb)
 Was recalled from Triple-A Sacramen 	to Monday for his first stint with th	e A's this year and has appeared in one game since then (0.1 ip. 2 h. 1 r.

- 1 er, 1 bb).
- Was acquired from the Toronto Blue Jays August 24 for cash considerations and optioned to Sacramento August 26.

Is 1-0 with a 7.62 ERA (11 er in 13.0 ip) in eight relief appearances overall and 0-1 with a 10.38 ERA in two starts, the first starts of his career.

- Has allowed a .293 batting average, including .250 (14 for 56) against right-handed hitters compared to .361 (13 for 36) against left-handers.
- Has faced Baltimore once in his career, a relief appearance on August 1, 2010 (1.0 ip, 2 h, 1 r, 1 er, 1 so, 1 hr).
- Combined for a .242 opponents batting average with Las Vegas and Sacramento...including .220 against right-handed hitters and .265 against left-handers...started Game 2 of the first round of the Pacific Coast League playoffs September 6 against Reno and was the winning pitcher in Sacramento's 1-0 victory (8.0 ip, 4 h, 1 bb, 10 so)...his complete 2012 statistics:

	Ŵ	L	ERA	G	GS	CG	SHO	SV	IP	н	R	ER	BB	SO
Las Vegas (AAA)	8	5	3.98	19	17	1	0	1	95.0	90	45	42	20	86
TORONTO	1	1	8.44	9	2	0	0	0	21.1	25	22	20	10	27
Sacramento (AAA)	0	0	1.80	2	1	0	0	1	10.0	8	2	2	2	9
 Appeared in four names with 	Kansas	City in	2011 and	nosted	a 10 57	FRA sr	ent most (of the se	ason at Tr	inle-A ()maha y	where he	was 2-4	l with

16 saves and a 3.75 ERA in 45 relief appearances...combined for eight saves and a 0.92 ERA in June and July.

48 RHP RYAN COOK	Save/Opportunities: 14-21	Last Outing: 9/14 vs. Baltimore (ND, 1.0 ip, 0 h, 0 r, 0 er, 0 bb, 2 so)				
Inherited Runners/Scored: 20/8		First Hitters: 9-56 (6 bb)				
Recorded his 14 th save of the season Wednesday night, which ranks second among American League rookies and third in Oakland history by a						

rookie (Bailey, 26 in 2009; Street, 23 in 2005).

Also ranks second among AL rookies in games pitched (62)... is the sixth rookie in Oakland history to pitch in 60 or more games.

- Has not allowed a run in 13 of his last 14 outings (since August 11) and has two wins and two saves over that span (14.1 ip, 9 h, 3 r, 2 er, 4 bb, 18 so. 1.26 ERA).
- Is tied for third among AL relievers in opponents batting average (.167), tied for fourth in wins (6) and is fifth in slugging percentage (.269)...however, has the second most blown saves (7) and his save percentage of 66.7% is the lowest in the majors.

Has a 0.85 ERA (3 er in 31.2 ip) in 31 outings on the road compared to a 4.06 ERA (14 er in 31.0 ip) in 31 appearances in Oakland.

Has allowed six runs, five earned, in 52.1 innings (0.86 ERA) in 50 appearances on one or more days rest...has allowed 12 runs in 10.1 innings (10.45 ERA) in 12 games with no rest.

- Has a blown save in three games against the Orioles (2.1 ip, 3 h, 1 r, 1 er, 6 so).
- Was the A's representative to the AL All-Star team and pitched a perfect seventh inning, striking out Harper and Wright.
- Made his Major League debut with Arizona in 2011, posting a 7.04 ERA and .333 opponents batting average in 12 relief appearances over three stints...led the Diamondbacks farm system with 19 saves after being used exclusively as a starter over his first three professional seasons.

Save/Save Opportunities: 42/57 (73.7%)

			e (ND, 1.0 ip, 0 h, 0 r, 0 er, 0 bb, 1 so) First Hitters: 11-35 (0 bb)
 Has not allowed an earned run in 14 of games and then allowed seven runs over 			posted a 1.86 ERA over his first 15
 Has struck out 51 in 37.2 innings, an ave Has stranded 13 of his last 14 inherited rule 	rage of 12.19 per nine innings.	o ()	-walk ratio of 6.38.
• Has allowed a .243 opponents batting av	erageright-handed hitters are		
Allowed his first career home run WednesHas faced Baltimore twice this year (2.0 i	p, 1 h, 2 r, 2 er, 1 bb, 3 so).		
 Was recalled from Triple-A Sacramento Midland and Triple-A Sacramentoallow 			
 Missed nearly the entire 2011 season as pitchermade his professional debut as 	he continued to recover from s	surgery on a torn left patellawhile	on the DL, he began to work out as a
· · ·	•		· · · ·
65 LHP PEDRO FIGUEROA Inherited Runners/Scored: 7/2	Save/Opportunities: 0-0	Last Outing: 9/3 vs. Los Angele	s (ND, 0.2 ip, 1 h, 3 r, 2 er, 2 bb, 0 so) First Hitters: 2-12 (1 bb)
 Was recalled from Triple-A Sacramento A ip, 2 h, 3 r, 2 er, 3 bb, 1 hr). 	August 31 for his fifth stint with	the A's this season and has appear	red in two games since his return (2.1
 Has allowed a .182 opponents batting av Appeared in his only game against the O 			e 8 for 36 (.222).
Posted a 2.00 ERA in eight appearances	during his first stint from April	21 to May 21 but walked nine batte	
debutdid not pitch during his third stintLogged a 2.45 ERA in seven relief appear	arances with Sacramento follow	ving his August 7 optionopponent	ts batted .212 against him at Triple-A,
including .190 by left-handed hitterssur WL		44.2 innings…his complete 2012 st G SHO SV IP	atistics: H R ER BB SO
Sacramento (AAA) 0 2 • Missed nearly the entire 2011 season as	2.62 32 0 s he continued his recovery fro	0 0 1 44.2 m June 2010 "Tommy John" surge	35 17 13 18 40 ry on his left elbowmade two starts
with the A's affiliate in the Arizona Rookie			
53 RHP JIM MILLER Inherited Runners/Scored: 17/8	Save/Opportunities: 0-0	Last Outing: 9/5 vs. Los Angele	s (ND, 0.2 ip, 0 h, 0 r, 0 er, 0 bb, 1 so) First Hitters: 7-21 (6 bb)
Was recalled from Triple-A Sacramento	September 4 for his fourth stin	t with the A's this season and has	
(1.1 ip, 2 r, 1 er, 2 bb, 1 so).Has allowed a .203 opponents batting avoid			
 Has appeared in two games against Balt was 0-2 with a save and 1.17 ERA in eigl 		, 2 er, 5 so)made his Major Leag	ue debut with the Orioles in 2008 and
 Logged a 1.93 ERA in six games during 2)pitched just once during his third stini 			ring his second stay (May 20-August
 Did not appear in a game with Stockto including a .125 mark against right-hander 	n following his option August	31allowed a .208 batting average	ge in 16 games with the River Cats,
Sacramento (AAA) 0 3		S. CG SHO SV IP 0 0 6 19.1	H R ER BB SO 15 6 6 4 21
• Spent the entire 2011 season with Triple	-A Colorado Springs before he	was selected by Colorado Sept. 6.	appeared in six games, compiling a
2.57 ERA and .130 opponents batting ave	eragewent 8-5 with 24 saves	and a 5.25 ERA in 65 relief appear	ances with Colorado Springs.
40 RHP PAT NESHEK Inherited Runners/Scored: 7/0	Save/Opportunities: 0-0	Last Outing: 9/14 vs. Baltimore	e (ND, 0.2 ip, 0 h, 0 r, 0 er, 1 bb, 0 so) First Hitters: 2-14 (2 bb, 1 hbp)
Was acquired from the Baltimore Orioles appearances including each of his last 1		nange for cash considerations and	
appearances, including each of his last 1.Has allowed a .122 opponents batting average of the second sec	2 (10.0 ip, 5 h, 4 bb, 7 so). erage…right-handers hitters ard	e 3 for 39 (.077) and lefties are 3 for	has not allowed a run in 16 of his 17
 appearances, including each of his last 1. Has allowed a .122 opponents batting av Opponents are 1 for 21 (.048) with runne Has a win in six appearances in his caree 	2 (10.0 ip, 5 h, 4 bb, 7 so). erage…right-handers hitters are rs on base and he has stranded er against Baltimore (4.0 ip, 1 b	e 3 for 39 (.077) and lefties are 3 for d all seven of his inherited runners. b, 2 so).	has not allowed a run in 16 of his 17 r 10 (.300).
 appearances, including each of his last 1. Has allowed a .122 opponents batting av Opponents are 1 for 21 (.048) with runne Has a win in six appearances in his caree Spent the entire season at Triple-A Norfo 	2 (10.0 ip, 5 h, 4 bb, 7 so). erage…right-handers hitters are rs on base and he has stranded er against Baltimore (4.0 ip, 1 b Ilk in the Orioles organization p	e 3 for 39 (.077) and lefties are 3 for d all seven of his inherited runners. b, 2 so). rior to being acquired by the A's…w	has not allowed a run in 16 of his 17 r 10 (.300). <i>v</i> as 3-2 with 11 saves and a 2.66 ERA
 appearances, including each of his last 1. Has allowed a .122 opponents batting av Opponents are 1 for 21 (.048) with runne Has a win in six appearances in his caree Spent the entire season at Triple-A Norfo in 35 relief appearancesallowed only or Was 1-1 with a 4.01 ERA in 25 relief appearance 	2 (10.0 ip, 5 h, 4 bb, 7 so). erageright-handers hitters are rs on base and he has stranded er against Baltimore (4.0 ip, 1 b Ilk in the Orioles organization p ne home run in 44.0 inningsh ppearances over four stints wi	e 3 for 39 (.077) and lefties are 3 for d all seven of his inherited runners. b, 2 so). rior to being acquired by the A'sw leld right-handed hitters to a .202 ba th San Diego last yearspent the	has not allowed a run in 16 of his 17 r 10 (.300). vas 3-2 with 11 saves and a 2.66 ERA atting average while lefties hit .324. b balance of the season with Triple-A
 appearances, including each of his last 1: Has allowed a .122 opponents batting av Opponents are 1 for 21 (.048) with runne Has a win in six appearances in his caree Spent the entire season at Triple-A Norfo in 35 relief appearancesallowed only or Was 1-1 with a 4.01 ERA in 25 relief a Tucson and was 1-2 with three saves a 4 	2 (10.0 ip, 5 h, 4 bb, 7 so). erageright-handers hitters are rs on base and he has stranded er against Baltimore (4.0 ip, 1 b ilk in the Orioles organization p ne home run in 44.0 inningsh ppearances over four stints wi .10 ERA in 24 relief appearanc	e 3 for 39 (.077) and lefties are 3 for d all seven of his inherited runners. b, 2 so). rior to being acquired by the A'sw reld right-handed hitters to a .202 ba th San Diego last yearspent the essigned with Baltimore as a min	has not allowed a run in 16 of his 17 r 10 (.300). vas 3-2 with 11 saves and a 2.66 ERA atting average while lefties hit .324. b balance of the season with Triple-A or league free agent, Jan. 30, 2012.
 appearances, including each of his last 1: Has allowed a .122 opponents batting av Opponents are 1 for 21 (.048) with runne Has a win in six appearances in his caree Spent the entire season at Triple-A Norfo in 35 relief appearancesallowed only or Was 1-1 with a 4.01 ERA in 25 relief ar Tucson and was 1-2 with three saves a 4 	2 (10.0 ip, 5 h, 4 bb, 7 so). erageright-handers hitters are rs on base and he has stranded er against Baltimore (4.0 ip, 1 b ilk in the Orioles organization p ne home run in 44.0 inningsh ppearances over four stints wi .10 ERA in 24 relief appearanc Save/Opportunities: 1-3	e 3 for 39 (.077) and lefties are 3 for d all seven of his inherited runners. b, 2 so). rior to being acquired by the A'sw reld right-handed hitters to a .202 ba th San Diego last yearspent the essigned with Baltimore as a min Last Outing: 8/17 vs. Clevelar	has not allowed a run in 16 of his 17 r 10 (.300). vas 3-2 with 11 saves and a 2.66 ERA atting average while lefties hit .324. b balance of the season with Triple-A or league free agent, Jan. 30, 2012. nd (W, 1.2 ip, 0 h, 0 r, 0 er, 0 bb, 2 so) First Hitters: 6-37 (2 bb)
 appearances, including each of his last 1: Has allowed a .122 opponents batting av Opponents are 1 for 21 (.048) with runne Has a win in six appearances in his caree Spent the entire season at Triple-A Norfo in 35 relief appearancesallowed only or Was 1-1 with a 4.01 ERA in 25 relief ar Tucson and was 1-2 with three saves a 4 	2 (10.0 ip, 5 h, 4 bb, 7 so). erageright-handers hitters are rs on base and he has stranded er against Baltimore (4.0 ip, 1 b ilk in the Orioles organization p ne home run in 44.0 inningsh ppearances over four stints wi .10 ERA in 24 relief appearanc Save/Opportunities: 1-3 August 21 retroactive to Augu	e 3 for 39 (.077) and lefties are 3 for d all seven of his inherited runners. b, 2 so). rior to being acquired by the A'sw reld right-handed hitters to a .202 ba th San Diego last yearspent the essigned with Baltimore as a min Last Outing: 8/17 vs. Clevelar ust 18 with left shoulder tendinitis.	has not allowed a run in 16 of his 17 r 10 (.300). vas 3-2 with 11 saves and a 2.66 ERA atting average while lefties hit .324. b balance of the season with Triple-A or league free agent, Jan. 30, 2012. nd (W, 1.2 ip, 0 h, 0 r, 0 er, 0 bb, 2 so) First Hitters: 6-37 (2 bb)
 appearances, including each of his last 11. Has allowed a .122 opponents batting average of the entire season at Triple-A Norfor in 35 relief appearancesallowed only of Was 1-1 with a 4.01 ERA in 25 relief at Tucson and was 1-2 with three saves a 4 77 LHP JORDAN NORBERTO Inherited Runners/Scored: 24/4 Was placed on the 15-day disabled list season as he was also out from May 31 t Posted a 1.69 ERA in 18 appearances af 	2 (10.0 ip, 5 h, 4 bb, 7 so). erageright-handers hitters are rs on base and he has stranded er against Baltimore (4.0 ip, 1 b lk in the Orioles organization p ne home run in 44.0 inningsh ppearances over four stints wi .10 ERA in 24 relief appearanc Save/Opportunities: 1-3 August 21 retroactive to Augu o June 20 with a strained left sl ter he was reinstated from the l	e 3 for 39 (.077) and lefties are 3 for d all seven of his inherited runners. b, 2 so). rior to being acquired by the A'sw reld right-handed hitters to a .202 ba th San Diego last yearspent the essigned with Baltimore as a min Last Outing: 8/17 vs. Clevelar ust 18 with left shoulder tendinitis houlder. DL June 21.	has not allowed a run in 16 of his 17 r 10 (.300). was 3-2 with 11 saves and a 2.66 ERA atting average while lefties hit .324. balance of the season with Triple-A or league free agent, Jan. 30, 2012. hd (W, 1.2 ip, 0 h, 0 r, 0 er, 0 bb, 2 so) First Hitters: 6-37 (2 bb) it is his second stint on the DL this
 appearances, including each of his last 1: Has allowed a .122 opponents batting av Opponents are 1 for 21 (.048) with runne Has a win in six appearances in his caree Spent the entire season at Triple-A Norfo in 35 relief appearancesallowed only or Was 1-1 with a 4.01 ERA in 25 relief ar Tucson and was 1-2 with three saves a 4 77 LHP JORDAN NORBERTO Inherited Runners/Scored: 24/4 Was placed on the 15-day disabled list season as he was also out from May 31 to 	2 (10.0 ip, 5 h, 4 bb, 7 so). erageright-handers hitters are rs on base and he has stranded er against Baltimore (4.0 ip, 1 b lk in the Orioles organization p ne home run in 44.0 inningsh ppearances over four stints wi .10 ERA in 24 relief appearanc Save/Opportunities: 1-3 August 21 retroactive to Augu o June 20 with a strained left sl ter he was reinstated from the l g deadline last year, posting a	e 3 for 39 (.077) and lefties are 3 for d all seven of his inherited runners. b, 2 so). rior to being acquired by the A'sw led right-handed hitters to a .202 ba th San Diego last yearspent the essigned with Baltimore as a min Last Outing: 8/17 vs. Clevelan tst 18 with left shoulder tendinitis. houlder. DL June 21. in 8.10 ERA in six relief appearance	has not allowed a run in 16 of his 17 r 10 (.300). vas 3-2 with 11 saves and a 2.66 ERA atting average while lefties hit .324. balance of the season with Triple-A or league free agent, Jan. 30, 2012. nd (W, 1.2 ip, 0 h, 0 r, 0 er, 0 bb, 2 so) First Hitters: 6-37 (2 bb) it is his second stint on the DL this ces over two stints with the A'salso
 appearances, including each of his last 1: Has allowed a .122 opponents batting ave Opponents are 1 for 21 (.048) with runne Has a win in six appearances in his caree Spent the entire season at Triple-A Norforin 35 relief appearancesallowed only or Was 1-1 with a 4.01 ERA in 25 relief a Tucson and was 1-2 with three saves a 4 77 LHP JORDAN NORBERTO Inherited Runners/Scored: 24/4 Was placed on the 15-day disabled list season as he was also out from May 31 t Posted a 1.69 ERA in 18 appearances af Was acquired from Arizona at the tradin combined for a 6-2 record and a 3.79 ER 	2 (10.0 ip, 5 h, 4 bb, 7 so). erageright-handers hitters are rs on base and he has stranded er against Baltimore (4.0 ip, 1 b lk in the Orioles organization p ne home run in 44.0 inningsh ppearances over four stints wi .10 ERA in 24 relief appearanc Save/Opportunities: 1-3 August 21 retroactive to Augu o June 20 with a strained left sl ter he was reinstated from the l g deadline last year, posting a	e 3 for 39 (.077) and lefties are 3 for d all seven of his inherited runners. b, 2 so). rior to being acquired by the A'sw led right-handed hitters to a .202 ba th San Diego last yearspent the essigned with Baltimore as a min Last Outing: 8/17 vs. Clevelar ust 18 with left shoulder tendinitis houlder. DL June 21. in 8.10 ERA in six relief appearance ces with Reno and Sacramentoal	has not allowed a run in 16 of his 17 r 10 (.300). as 3-2 with 11 saves and a 2.66 ERA atting average while lefties hit .324. balance of the season with Triple-A or league free agent, Jan. 30, 2012. hd (W, 1.2 ip, 0 h, 0 r, 0 er, 0 bb, 2 so) First Hitters: 6-37 (2 bb) it is his second stint on the DL this ces over two stints with the A'salso lowed two home runs in 57.0 innings. s (ND, 1.0 ip, 0 h, 0 r, 0 er, 0 bb, 1 so)
 appearances, including each of his last 1: Has allowed a .122 opponents batting ave Opponents are 1 for 21 (.048) with runne Has a win in six appearances in his caree Spent the entire season at Triple-A Norforin 35 relief appearancesallowed only or Was 1-1 with a 4.01 ERA in 25 relief a Tucson and was 1-2 with three saves a 4 77 LHP JORDAN NORBERTO Inherited Runners/Scored: 24/4 Was placed on the 15-day disabled list season as he was also out from May 31 t Posted a 1.69 ERA in 18 appearances af Was acquired from Arizona at the tradin combined for a 6-2 record and a 3.79 ER 	2 (10.0 ip, 5 h, 4 bb, 7 so). erageright-handers hitters are rs on base and he has stranded er against Baltimore (4.0 ip, 1 b ilk in the Orioles organization p ne home run in 44.0 inningsh ppearances over four stints wi .10 ERA in 24 relief appearanc Save/Opportunities: 1-3 August 21 retroactive to Augu o June 20 with a strained left sl ter he was reinstated from the l g deadline last year, posting a A in 47 minor league appearan Save/Opportunities: 0-0	e 3 for 39 (.077) and lefties are 3 for d all seven of his inherited runners. b, 2 so). rior to being acquired by the A'sw leld right-handed hitters to a .202 ba th San Diego last yearspent the essigned with Baltimore as a min Last Outing: 8/17 vs. Clevelar Last Outing: 8/17 vs. Clevelar ust 18 with left shoulder tendinitis houlder. DL June 21. n 8.10 ERA in six relief appearance ces with Reno and Sacramentoal Last Outing: 9/13 at Los Angele	has not allowed a run in 16 of his 17 r 10 (.300). vas 3-2 with 11 saves and a 2.66 ERA atting average while lefties hit .324. balance of the season with Triple-A or league free agent, Jan. 30, 2012. nd (W, 1.2 ip, 0 h, 0 r, 0 er, 0 bb, 2 so) First Hitters: 6-37 (2 bb) it is his second stint on the DL this ces over two stints with the A'salso lowed two home runs in 57.0 innings. s (ND, 1.0 ip, 0 h, 0 r, 0 er, 0 bb, 1 so) First Hitters: 0-1 (0 bb, 1 sf)
 appearances, including each of his last 1: Has allowed a .122 opponents batting ave Opponents are 1 for 21 (.048) with runne Has a win in six appearances in his caree Spent the entire season at Triple-A Norforin 35 relief appearancesallowed only or Was 1-1 with a 4.01 ERA in 25 relief a Tucson and was 1-2 with three saves a 4 77 LHP JORDAN NORBERTO Inherited Runners/Scored: 24/4 Was placed on the 15-day disabled list season as he was also out from May 31 t Posted a 1.69 ERA in 18 appearances af Was acquired from Arizona at the tradin combined for a 6-2 record and a 3.79 ER 66 RHP TYSON ROSS Inherited Runners/Scored: 1/1 Was recalled from Triple-A Sacramento S 1 bb, 4 so). 	2 (10.0 ip, 5 h, 4 bb, 7 so). erageright-handers hitters are rs on base and he has stranded er against Baltimore (4.0 ip, 1 b ilk in the Orioles organization p ne home run in 44.0 inningsh ppearances over four stints wi .10 ERA in 24 relief appearanc Save/Opportunities: 1-3 August 21 retroactive to Augu to June 20 with a strained left sl ter he was reinstated from the l g deadline last year, posting a A in 47 minor league appearan Save/Opportunities: 0-0 September 3 for his fifth stint w	e 3 for 39 (.077) and lefties are 3 for d all seven of his inherited runners. b, 2 so). rior to being acquired by the A'sw leld right-handed hitters to a .202 ba th San Diego last yearspent the essigned with Baltimore as a min Last Outing: 8/17 vs. Clevelar Last Outing: 8/17 vs. Clevelar ust 18 with left shoulder tendinitis houlder. DL June 21. In 8.10 ERA in six relief appearance ces with Reno and Sacramentoal Last Outing: 9/13 at Los Angele ith the A's this season and has pitc	has not allowed a run in 16 of his 17 r 10 (.300). as 3-2 with 11 saves and a 2.66 ERA atting average while lefties hit .324. balance of the season with Triple-A or league free agent, Jan. 30, 2012. hd (W, 1.2 ip, 0 h, 0 r, 0 er, 0 bb, 2 so) First Hitters: 6-37 (2 bb) it is his second stint on the DL this ces over two stints with the A'salso lowed two home runs in 57.0 innings. s (ND, 1.0 ip, 0 h, 0 r, 0 er, 0 bb, 1 so) First Hitters: 0-1 (0 bb, 1 sf) hed twice since his return (3.2 ip, 1 h,
 appearances, including each of his last 1: Has allowed a .122 opponents batting ave Opponents are 1 for 21 (.048) with runne Has a win in six appearances in his caree Spent the entire season at Triple-A Norforin 35 relief appearancesallowed only or Was 1-1 with a 4.01 ERA in 25 relief a Tucson and was 1-2 with three saves a 4 77 LHP JORDAN NORBERTO Inherited Runners/Scored: 24/4 Was placed on the 15-day disabled list season as he was also out from May 31 t Posted a 1.69 ERA in 18 appearances af Was acquired from Arizona at the tradin combined for a 6-2 record and a 3.79 ER 66 RHP TYSON ROSS Inherited Runners/Scored: 1/1 Was recalled from Triple-A Sacramento S 1 bb, 4 so). His past two appearances have come in in 40.1 ip) in 29 relief appearances compared 	2 (10.0 ip, 5 h, 4 bb, 7 so). erageright-handers hitters are rs on base and he has stranded er against Baltimore (4.0 ip, 1 b ilk in the Orioles organization p ne home run in 44.0 inningsh ppearances over four stints wi .10 ERA in 24 relief appearanc Save/Opportunities: 1-3 August 21 retroactive to Augu o June 20 with a strained left sl ter he was reinstated from the I g deadline last year, posting a A in 47 minor league appearan Save/Opportunities: 0-0 September 3 for his fifth stint w relief after starting in each of hi ared to 4-13 with a 5.38 ERA in	e 3 for 39 (.077) and lefties are 3 for d all seven of his inherited runners. b, 2 so). rior to being acquired by the A'sw eld right-handed hitters to a .202 ba th San Diego last yearspent the essigned with Baltimore as a min Last Outing: 8/17 vs. Clevelar ust 18 with left shoulder tendinitis houlder. DL June 21. In 8.10 ERA in six relief appearance ces with Reno and Sacramentoal Last Outing: 9/13 at Los Angele ith the A's this season and has pitc s first 13 games this seasonin his o 21 starts.	has not allowed a run in 16 of his 17 r 10 (.300). vas 3-2 with 11 saves and a 2.66 ERA atting average while lefties hit .324. balance of the season with Triple-A or league free agent, Jan. 30, 2012. nd (W, 1.2 ip, 0 h, 0 r, 0 er, 0 bb, 2 so) First Hitters: 6-37 (2 bb) it is his second stint on the DL this ces over two stints with the A'salso lowed two home runs in 57.0 innings. s (ND, 1.0 ip, 0 h, 0 r, 0 er, 0 bb, 1 so) First Hitters: 0-1 (0 bb, 1 sf) hed twice since his return (3.2 ip, 1 h, s career, is 2-3 with a 4.46 ERA (20 er
 appearances, including each of his last 1: Has allowed a .122 opponents batting ave Opponents are 1 for 21 (.048) with runne Has a win in six appearances in his caree Spent the entire season at Triple-A Norforin 35 relief appearancesallowed only or Was 1-1 with a 4.01 ERA in 25 relief ar Tucson and was 1-2 with three saves a 4 77 LHP JORDAN NORBERTO Inherited Runners/Scored: 24/4 Was placed on the 15-day disabled list season as he was also out from May 31 t Posted a 1.69 ERA in 18 appearances af Was acquired from Arizona at the tradin combined for a 6-2 record and a 3.79 ER 66 RHP TYSON ROSS Inherited Runners/Scored: 1/1 Was recalled from Triple-A Sacramento S 1 bb, 4 so). His past two appearances have come in in 40.1 ip) in 29 relief appearances comp. Was charged with the loss in his only app 14.90 ERA in six outings, one start, in his 	2 (10.0 ip, 5 h, 4 bb, 7 so). erageright-handers hitters are rs on base and he has stranded er against Baltimore (4.0 ip, 1 b lik in the Orioles organization p ne home run in 44.0 inningsh ppearances over four stints wi .10 ERA in 24 relief appearanc Save/Opportunities: 1-3 August 21 retroactive to Augu o June 20 with a strained left sl ter he was reinstated from the I g deadline last year, posting a A in 47 minor league appearan Save/Opportunities: 0-0 September 3 for his fifth stint w relief after starting in each of hi ared to 4-13 with a 5.38 ERA in pearance against Baltimore this a career (9.2 ip, 17 h, 16 r, 16 ei	e 3 for 39 (.077) and lefties are 3 for d all seven of his inherited runners. b, 2 so). rior to being acquired by the A'sw eld right-handed hitters to a .202 ba th San Diego last yearspent the essigned with Baltimore as a min Last Outing: 8/17 vs. Clevelar test 18 with left shoulder tendinitis houlder. DL June 21. In 8.10 ERA in six relief appearance ces with Reno and Sacramentoal Last Outing: 9/13 at Los Angele ith the A's this season and has pitc s first 13 games this seasonin his a 21 starts. s year, a start on April 28 (4.0 ip, 11 r, 7 bb, 6 so).	has not allowed a run in 16 of his 17 r 10 (.300). vas 3-2 with 11 saves and a 2.66 ERA atting average while lefties hit .324. balance of the season with Triple-A or league free agent, Jan. 30, 2012. nd (W, 1.2 ip, 0 h, 0 r, 0 er, 0 bb, 2 so) First Hitters: 6-37 (2 bb) it is his second stint on the DL this ces over two stints with the A'salso lowed two home runs in 57.0 innings. s (ND, 1.0 ip, 0 h, 0 r, 0 er, 0 bb, 1 so) First Hitters: 0-1 (0 bb, 1 sf) hed twice since his return (3.2 ip, 1 h, s career, is 2-3 with a 4.46 ERA (20 er h, 9 r, 9 er, 1 bb, 1 so)is 0-2 with a
 appearances, including each of his last 1: Has allowed a .122 opponents batting ave Opponents are 1 for 21 (.048) with runne Has a win in six appearances in his caree Spent the entire season at Triple-A Norforin 35 relief appearancesallowed only on Was 1-1 with a 4.01 ERA in 25 relief at Tucson and was 1-2 with three saves a 4 77 LHP JORDAN NORBERTO Inherited Runners/Scored: 24/4 Was placed on the 15-day disabled list season as he was also out from May 31 t Posted a 1.69 ERA in 18 appearances af Was acquired from Arizona at the tradin combined for a 6-2 record and a 3.79 ER 66 RHP TYSON ROSS Inherited Runners/Scored: 1/1 Was recalled from Triple-A Sacramento S 1 bb, 4 so). His past two appearances have come in in 40.1 ip) in 29 relief appearances comp. Was charged with the loss in his only appearances of two the third time (June 23-28) and one the form the same starts of two the third time (June 23-28) and one the form the same starts of two the third time (June 23-28) and one the form the same starts of two the third time (June 23-28) and one the form the same starts of two the third time (June 23-28) and one the form the same starts of two the third time (June 23-28) and one the same starts of two the third time (June 23-28) and one the same starts of two the third time (June 23-28) and one the same starts of two the third time (June 23-28) and one the same starts of two the third time (June 23-28) and one the same starts of two the third time (June 23-28) and one the same starts of two the third time (June 23-28) and one the same starts of two the third time (June 23-28) and one the same starts of two the third time (June 23-28) and one the same starts of two the third time (June 23-28) and the tage starts of two the third time (June 23-28) and the tage starts of two the third time (June 23-28) and the tage starts of two the third time (June 23-28) and the tage st	2 (10.0 ip, 5 h, 4 bb, 7 so). erageright-handers hitters are rs on base and he has stranded er against Baltimore (4.0 ip, 1 b lk in the Orioles organization p ne home run in 44.0 inningsh ppearances over four stints wi .10 ERA in 24 relief appearanc Save/Opportunities: 1-3 August 21 retroactive to Augu o June 20 with a strained left sl ter he was reinstated from the l g deadline last year, posting a A in 47 minor league appearan Save/Opportunities: 0-0 September 3 for his fifth stint w relief after starting in each of hi ared to 4-13 with a 5.38 ERA in bearance against Baltimore this career (9.2 ip, 17 h, 16 r, 16 e during his first stint with the A's he fourth time (August 23).	e 3 for 39 (.077) and lefties are 3 for d all seven of his inherited runners. b, 2 so). rior to being acquired by the A'sw led right-handed hitters to a .202 ba th San Diego last yearspent the essigned with Baltimore as a min Last Outing: 8/17 vs. Clevelan tst 18 with left shoulder tendinitis. houlder. DL June 21. In 8.10 ERA in six relief appearance ces with Reno and Sacramentoal Last Outing: 9/13 at Los Angele ith the A's this season and has pitc s first 13 games this seasonin his o 21 starts. s year, a start on April 28 (4.0 ip, 11 r, 7 bb, 6 so). (April 17-May 30)started one ga	has not allowed a run in 16 of his 17 r 10 (.300). Aas 3-2 with 11 saves and a 2.66 ERA atting average while lefties hit .324. The balance of the season with Triple-A or league free agent, Jan. 30, 2012. The (W, 1.2 ip, 0 h, 0 r, 0 er, 0 bb, 2 so) First Hitters: 6-37 (2 bb) it is his second stint on the DL this ces over two stints with the A'salso lowed two home runs in 57.0 innings. s (ND, 1.0 ip, 0 h, 0 r, 0 er, 0 bb, 1 so) First Hitters: 0-1 (0 bb, 1 sf) hed twice since his return (3.2 ip, 1 h, s career, is 2-3 with a 4.46 ERA (20 er h, 9 r, 9 er, 1 bb, 1 so)is 0-2 with a me during his second stay (June 16),
 appearances, including each of his last 1: Has allowed a .122 opponents batting ave Opponents are 1 for 21 (.048) with runne Has a win in six appearances in his caree Spent the entire season at Triple-A Norforin 35 relief appearancesallowed only or Was 1-1 with a 4.01 ERA in 25 relief at Tucson and was 1-2 with three saves a 4 77 LHP JORDAN NORBERTO Inherited Runners/Scored: 24/4 Was placed on the 15-day disabled list season as he was also out from May 31 t Posted a 1.69 ERA in 18 appearances af Was acquired from Arizona at the tradin combined for a 6-2 record and a 3.79 ER 66 RHP TYSON ROSS Inherited Runners/Scored: 1/1 Was recalled from Triple-A Sacramento S 1 bb, 4 so). His past two appearances have come in in 40.1 ip) in 29 relief appearances comp 14.90 ERA in six outings, one start, in his Was 2-6 with a 6.51 ERA in nine starts of two the third time (June 23-28) and one till 	2 (10.0 ip, 5 h, 4 bb, 7 so). erageright-handers hitters are rs on base and he has stranded er against Baltimore (4.0 ip, 1 b ilk in the Orioles organization p ne home run in 44.0 inningsh ppearances over four stints wi .10 ERA in 24 relief appearanc Save/Opportunities: 1-3 August 21 retroactive to Augu o June 20 with a strained left sl ter he was reinstated from the l g deadline last year, posting a A in 47 minor league appearan Save/Opportunities: 0-0 September 3 for his fifth stint w relief after starting in each of hi ared to 4-13 with a 5.38 ERA in bearance against Baltimore this is career (9.2 ip, 17 h, 16 r, 16 ei during his first stint with the A's he fourth time (August 23). nnings over two relief appearar 16 by right-handed hittershis	e 3 for 39 (.077) and lefties are 3 for d all seven of his inherited runners. b, 2 so). rior to being acquired by the A'sw led right-handed hitters to a .202 ba th San Diego last yearspent the essigned with Baltimore as a min Last Outing: 8/17 vs. Clevelar ust 18 with left shoulder tendinitis houlder. DL June 21. In 8.10 ERA in six relief appearance ces with Reno and Sacramentoal Last Outing: 9/13 at Los Angele ith the A's this season and has pitc s first 13 games this seasonin his o 21 starts. s year, a start on April 28 (4.0 ip, 11 r, 7 bb, 6 so). (April 17-May 30)started one ga noces with Sacramento following his complete 2012 statistics:	has not allowed a run in 16 of his 17 r 10 (.300). as 3-2 with 11 saves and a 2.66 ERA atting average while lefties hit .324. balance of the season with Triple-A or league free agent, Jan. 30, 2012. hd (W, 1.2 ip, 0 h, 0 r, 0 er, 0 bb, 2 so) First Hitters: 6-37 (2 bb) it is his second stint on the DL this ces over two stints with the A'salso lowed two home runs in 57.0 innings. s (ND, 1.0 ip, 0 h, 0 r, 0 er, 0 bb, 1 so) First Hitters: 0-1 (0 bb, 1 sf) hed twice since his return (3.2 ip, 1 h, s career, is 2-3 with a 4.46 ERA (20 er h, 9 r, 9 er, 1 bb, 1 so)is 0-2 with a me during his second stay (June 16), August 24 optionopponents batted
 appearances, including each of his last 1: Has allowed a .122 opponents batting ave Opponents are 1 for 21 (.048) with runne Has a win in six appearances in his caree Spent the entire season at Triple-A Norforin 35 relief appearancesallowed only or Was 1-1 with a 4.01 ERA in 25 relief a Tucson and was 1-2 with three saves a 4 77 LHP JORDAN NORBERTO Inherited Runners/Scored: 24/4 Was placed on the 15-day disabled list season as he was also out from May 31 t Posted a 1.69 ERA in 18 appearances af Was acquired from Arizona at the tradin combined for a 6-2 record and a 3.79 ER 66 RHP TYSON ROSS Inherited Runners/Scored: 1/1 Was recalled from Triple-A Sacramento S 1 bb, 4 so). His past two appearances have come in in 40.1 ip) in 29 relief appearances comp. Was charged with the loss in his only app 14.90 ERA in six outings, one start, in his Was 2-6 with a 6.51 ERA in nine starts of two the third time (June 23-28) and one the Allowed four runs, three earned, in 2.0 in .235 against him at Triple-A, including .21 	2 (10.0 ip, 5 h, 4 bb, 7 so). erageright-handers hitters are rs on base and he has stranded er against Baltimore (4.0 ip, 1 b ilk in the Orioles organization p ne home run in 44.0 inningsh ppearances over four stints wi .10 ERA in 24 relief appearanc Save/Opportunities: 1-3 August 21 retroactive to Augu o June 20 with a strained left sl ter he was reinstated from the l g deadline last year, posting a A in 47 minor league appearan Save/Opportunities: 0-0 September 3 for his fifth stint w relief after starting in each of hi ared to 4-13 with a 5.38 ERA ir be career (9.2 ip, 17 h, 16 r, 16 e) during his first stint with the A's he fourth time (August 23). nnings over two relief appearar 16 by right-handed hittershis ERA G GS C 2.99 15 13	e 3 for 39 (.077) and lefties are 3 for d all seven of his inherited runners. b, 2 so). rior to being acquired by the A'sw leld right-handed hitters to a .202 ba th San Diego last yearspent the essigned with Baltimore as a min Last Outing: 8/17 vs. Clevelan Last Outing: 9/13 at Los Angele Last Outing: 9/13 at Los Angele	has not allowed a run in 16 of his 17 r 10 (.300). as 3-2 with 11 saves and a 2.66 ERA atting average while lefties hit .324. balance of the season with Triple-A or league free agent, Jan. 30, 2012. hd (W, 1.2 ip, 0 h, 0 r, 0 er, 0 bb, 2 so) First Hitters: 6-37 (2 bb) it is his second stint on the DL this ces over two stints with the A'salso lowed two home runs in 57.0 innings. s (ND, 1.0 ip, 0 h, 0 r, 0 er, 0 bb, 1 so) First Hitters: 0-1 (0 bb, 1 sf) hed twice since his return (3.2 ip, 1 h, s career, is 2-3 with a 4.46 ERA (20 er h, 9 r, 9 er, 1 bb, 1 so)is 0-2 with a me during his second stay (June 16), August 24 optionopponents batted H R ER BB SO 69 33 26 29 64
 appearances, including each of his last 1: Has allowed a .122 opponents batting ave Opponents are 1 for 21 (.048) with runne Has a win in six appearances in his caree Spent the entire season at Triple-A Norforin 35 relief appearancesallowed only or Was 1-1 with a 4.01 ERA in 25 relief a Tucson and was 1-2 with three saves a 4 77 LHP JORDAN NORBERTO Inherited Runners/Scored: 24/4 Was placed on the 15-day disabled list season as he was also out from May 31 t Posted a 1.69 ERA in 18 appearances af Was acquired from Arizona at the tradin combined for a 6-2 record and a 3.79 ER 66 RHP TYSON ROSS Inherited Runners/Scored: 1/1 Was recalled from Triple-A Sacramento S 1 bb, 4 so). His past two appearances have come in in 40.1 ip) in 29 relief appearances comp. Was 2-6 with a 6.51 ERA in nine starts of two the third time (June 23-28) and one tilt Allowed four runs, three earned, in 2.0 in .235 against him at Triple-A, including .21 	2 (10.0 ip, 5 h, 4 bb, 7 so). erageright-handers hitters are rs on base and he has stranded er against Baltimore (4.0 ip, 1 b ilk in the Orioles organization p ne home run in 44.0 inningsh ppearances over four stints wi .10 ERA in 24 relief appearanc Save/Opportunities: 1-3 August 21 retroactive to Augu to June 20 with a strained left sl ter he was reinstated from the I g deadline last year, posting a A in 47 minor league appearan Save/Opportunities: 0-0 September 3 for his fifth stint w relief after starting in each of hi ared to 4-13 with a 5.38 ERA ir bearance against Baltimore this career (9.2 ip, 17 h, 16 r, 16 e during his first stint with the A's he fourth time (August 23). nnings over two relief appearar 16 by right-handed hittershis ERA G GS C 2.99 15 13 with Oakland last season before	e 3 for 39 (.077) and lefties are 3 for d all seven of his inherited runners. b, 2 so). rior to being acquired by the A'sw leld right-handed hitters to a .202 ba th San Diego last yearspent the essigned with Baltimore as a min Last Outing: 8/17 vs. Clevelar ust 18 with left shoulder tendinitis houlder. DL June 21. In 8.10 ERA in six relief appearance ces with Reno and Sacramentoal Last Outing: 9/13 at Los Angele ith the A's this season and has pitc s first 13 games this seasonin his 21 starts. 5 year, a start on April 28 (4.0 ip, 11 r, 7 bb, 6 so). (April 17-May 30)started one ga nees with Sacramento following his complete 2012 statistics: IG SHO SV IP 1 0 0 78.1 re going on the disabled list May 20	has not allowed a run in 16 of his 17 r 10 (.300). as 3-2 with 11 saves and a 2.66 ERA atting average while lefties hit .324. balance of the season with Triple-A or league free agent, Jan. 30, 2012. hd (W, 1.2 ip, 0 h, 0 r, 0 er, 0 bb, 2 so) First Hitters: 6-37 (2 bb) it is his second stint on the DL this ces over two stints with the A'salso lowed two home runs in 57.0 innings. s (ND, 1.0 ip, 0 h, 0 r, 0 er, 0 bb, 1 so) First Hitters: 0-1 (0 bb, 1 sf) hed twice since his return (3.2 ip, 1 h, s career, is 2-3 with a 4.46 ERA (20 er h, 9 r, 9 er, 1 bb, 1 so)is 0-2 with a me during his second stay (June 16), August 24 optionopponents batted H R ER BB SO 69 33 26 29 64 with a strained left obliquebegan a
 appearances, including each of his last 1: Has allowed a .122 opponents batting ave Opponents are 1 for 21 (.048) with runne Has a win in six appearances in his caree Spent the entire season at Triple-A Norforin 35 relief appearancesallowed only or Was 1-1 with a 4.01 ERA in 25 relief a Tucson and was 1-2 with three saves a 4 77 LHP JORDAN NORBERTO Inherited Runners/Scored: 24/4 Was placed on the 15-day disabled list season as he was also out from May 31 t Posted a 1.69 ERA in 18 appearances af Was acquired from Arizona at the tradin combined for a 6-2 record and a 3.79 ER 66 RHP TYSON ROSS Inherited Runners/Scored: 1/1 Was recalled from Triple-A Sacramento S 1 bb, 4 so). His past two appearances have come in in 40.1 ip) in 29 relief appearances comp. Was charged with the loss in his only app 14.90 ERA in six outings, one start, in his Was 2-6 with a 6.51 ERA in nine starts or two the third time (June 23-28) and one til Allowed four runs, three earned, in 2.0 if .235 against him at Triple-A, including .21 Was 3-3 with a 2.75 ERA in nine games rehab assignment with Triple-A Sacramete 	2 (10.0 ip, 5 h, 4 bb, 7 so). erageright-handers hitters are rs on base and he has stranded er against Baltimore (4.0 ip, 1 b ilk in the Orioles organization p ne home run in 44.0 inningsh ppearances over four stints wi .10 ERA in 24 relief appearanc Save/Opportunities: 1-3 August 21 retroactive to Augu to June 20 with a strained left sl ter he was reinstated from the I g deadline last year, posting a A in 47 minor league appearan Save/Opportunities: 0-0 September 3 for his fifth stint w relief after starting in each of hi ared to 4-13 with a 5.38 ERA ir bearance against Baltimore this career (9.2 ip, 17 h, 16 r, 16 e during his first stint with the A's he fourth time (August 23). nnings over two relief appearar 16 by right-handed hittershis ERA G GS C 2.99 15 13 with Oakland last season before	e 3 for 39 (.077) and lefties are 3 for d all seven of his inherited runners. b, 2 so). rior to being acquired by the A'sw leld right-handed hitters to a .202 ba th San Diego last yearspent the essigned with Baltimore as a min Last Outing: 8/17 vs. Clevelar ust 18 with left shoulder tendinitis houlder. DL June 21. in 8.10 ERA in six relief appearance ces with Reno and Sacramentoal Last Outing: 9/13 at Los Angele ith the A's this season and has pitc s first 13 games this seasonin his 21 starts. s year, a start on April 28 (4.0 ip, 11 r, 7 bb, 6 so). (April 17-May 30)started one ga mees with Sacramento following his complete 2012 statistics: IG SHO SV IP 1 0 0 78.1 re going on the disabled list May 20 acramento July 25 and was 3-2 with	has not allowed a run in 16 of his 17 r 10 (.300). as 3-2 with 11 saves and a 2.66 ERA atting average while lefties hit .324. balance of the season with Triple-A or league free agent, Jan. 30, 2012. hd (W, 1.2 ip, 0 h, 0 r, 0 er, 0 bb, 2 so) First Hitters: 6-37 (2 bb) it is his second stint on the DL this ces over two stints with the A'salso lowed two home runs in 57.0 innings. s (ND, 1.0 ip, 0 h, 0 r, 0 er, 0 bb, 1 so) First Hitters: 0-1 (0 bb, 1 sf) hed twice since his return (3.2 ip, 1 h, s career, is 2-3 with a 4.46 ERA (20 er h, 9 r, 9 er, 1 bb, 1 so)is 0-2 with a me during his second stay (June 16), August 24 optionopponents batted H R ER BB SO 69 33 26 29 64 with a strained left obliquebegan a n a 7.61 ERA in nine starts overall. e (ND, 1.0 ip, 0 h, 0 r, 0 er, 0 bb, 1 so)
 appearances, including each of his last 1: Has allowed a .122 opponents batting ave Opponents are 1 for 21 (.048) with runne Has a win in six appearances in his caree Spent the entire season at Triple-A Norforin 35 relief appearancesallowed only or Was 1-1 with a 4.01 ERA in 25 relief a Tucson and was 1-2 with three saves a 4 77 LHP JORDAN NORBERTO Inherited Runners/Scored: 24/4 Was placed on the 15-day disabled list season as he was also out from May 31 t Posted a 1.69 ERA in 18 appearances af Was acquired from Arizona at the tradin combined for a 6-2 record and a 3.79 ER 66 RHP TYSON ROSS Inherited Runners/Scored: 1/1 Was recalled from Triple-A Sacramento S 1 bb, 4 so). His past two appearances have come in in 40.1 ip) in 29 relief appearances comp. Was charged with the loss in his only app 14.90 ERA in six outings, one start, in his Was 2-6 with a 6.51 ERA in nine starts or two the third time (June 23-28) and one til allowed four runs, three earned, in 2.0 if .235 against him at Triple-A, including .21 Sacramento (AAA) 6 2 Was 3-3 with a 2.75 ERA in nine games rehab assignment with Triple-A Sacrament 58 RHP EVAN SCRIBNER Inherited Runners/Scored: 8/4 Was recalled from Triple-A Sacrament of .20 	2 (10.0 ip, 5 h, 4 bb, 7 so). erageright-handers hitters are rs on base and he has stranded er against Baltimore (4.0 ip, 1 b ilk in the Orioles organization p ne home run in 44.0 inningsh ppearances over four stints wi .10 ERA in 24 relief appearanc Save/Opportunities: 1-3 August 21 retroactive to Augu o June 20 with a strained left sl ter he was reinstated from the I g deadline last year, posting a A in 47 minor league appearan Save/Opportunities: 0-0 September 3 for his fifth stint w relief after starting in each of hi ared to 4-13 with a 5.38 ERA in bearance against Baltimore this is career (9.2 ip, 17 h, 16 r, 16 e during his first stint with the A's he fourth time (August 23). nnings over two relief appearar 16 by right-handed hittershis ERA G GS C 2.99 15 13 with Oakland last season befor nto June 30, was optioned to S Save/Opportunities: 1-1 August 5 for his third stint with the	e 3 for 39 (.077) and lefties are 3 for d all seven of his inherited runners. b, 2 so). rior to being acquired by the A'sw eld right-handed hitters to a .202 bat th San Diego last yearspent the essigned with Baltimore as a min Last Outing: 8/17 vs. Clevelar ust 18 with left shoulder tendinitis houlder. DL June 21. in 8.10 ERA in six relief appearance ces with Reno and Sacramentoal Last Outing: 9/13 at Los Angele ith the A's this season and has pitc s first 13 games this seasonin his of 21 starts. is year, a start on April 28 (4.0 ip, 11 r, 7 bb, 6 so). (April 17-May 30)started one ga inces with Sacramento following his complete 2012 statistics: IG SHO SV IP 1 0 78.1 re going on the disabled list May 20 acramento July 25 and was 3-2 with Last Outing: 9/8 at Seattle	has not allowed a run in 16 of his 17 r 10 (.300). as 3-2 with 11 saves and a 2.66 ERA atting average while lefties hit .324. balance of the season with Triple-A or league free agent, Jan. 30, 2012. hd (W, 1.2 ip, 0 h, 0 r, 0 er, 0 bb, 2 so) First Hitters: 6-37 (2 bb) it is his second stint on the DL this ces over two stints with the A'salso lowed two home runs in 57.0 innings. s (ND, 1.0 ip, 0 h, 0 r, 0 er, 0 bb, 1 so) First Hitters: 0-1 (0 bb, 1 sf) hed twice since his return (3.2 ip, 1 h, s career, is 2-3 with a 4.46 ERA (20 er h, 9 r, 9 er, 1 bb, 1 so)is 0-2 with a me during his second stay (June 16), August 24 optionopponents batted H R ER BB SO 69 33 26 29 64 with a strained left obliquebegan a n a 7.61 ERA in nine starts overall. e (ND, 1.0 ip, 0 h, 0 r, 0 er, 0 bb, 1 so) First Hitters: 3-21 (1 bb)
 appearances, including each of his last 1: Has allowed a .122 opponents batting ave Opponents are 1 for 21 (.048) with runne Has a win in six appearances in his caree Spent the entire season at Triple-A Norforin 35 relief appearancesallowed only or Was 1-1 with a 4.01 ERA in 25 relief a Tucson and was 1-2 with three saves a 4 77 LHP JORDAN NORBERTO Inherited Runners/Scored: 24/4 Was placed on the 15-day disabled list season as he was also out from May 31 t Posted a 1.69 ERA in 18 appearances af Was acquired from Arizona at the tradin combined for a 6-2 record and a 3.79 ER 66 RHP TYSON ROSS Inherited Runners/Scored: 1/1 Was recalled from Triple-A Sacramento S 1 bb, 4 so). His past two appearances have come in in 40.1 ip) in 29 relief appearances comp. Was charged with the loss in his only app 14.90 ERA in six outings, one start, in his Was 2-6 with a 6.51 ERA in nine starts or two the third time (June 23-28) and one til allowed four runs, three earned, in 2.0 if .235 against him at Triple-A, including .21 Sacramento (AAA) 6 2 Was 3-3 with a 2.75 ERA in nine games rehab assignment with Triple-A Sacramete 58 RHP EVAN SCRIBNER Inherited Runners/Scored: 8/4 	2 (10.0 ip, 5 h, 4 bb, 7 so). erageright-handers hitters are rs on base and he has stranded er against Baltimore (4.0 ip, 1 b ilk in the Orioles organization p ne home run in 44.0 inningsh ppearances over four stints wi .10 ERA in 24 relief appearanc Save/Opportunities: 1-3 August 21 retroactive to Augu o June 20 with a strained left sl ter he was reinstated from the I g deadline last year, posting a A in 47 minor league appearan Save/Opportunities: 0-0 September 3 for his fifth stint w relief after starting in each of hi ared to 4-13 with a 5.38 ERA in bearance against Baltimore this is career (9.2 ip, 17 h, 16 r, 16 e during his first stint with the A's he fourth time (August 23). nnings over two relief appearar 16 by right-handed hittershis ERA G GS C 2.99 15 13 with Oakland last season befor nto June 30, was optioned to S Save/Opportunities: 1-1 August 5 for his third stint with the	e 3 for 39 (.077) and lefties are 3 for d all seven of his inherited runners. b, 2 so). rior to being acquired by the A'sw eld right-handed hitters to a .202 ba th San Diego last yearspent the essigned with Baltimore as a min Last Outing: 8/17 vs. Clevelar ust 18 with left shoulder tendinitis houlder. DL June 21. in 8.10 ERA in six relief appearance ces with Reno and Sacramentoal Last Outing: 9/13 at Los Angele ith the A's this season and has pitc s first 13 games this seasonin his of 21 starts. is year, a start on April 28 (4.0 ip, 11 r, 7 bb, 6 so). (April 17-May 30)started one ga nees with Sacramento following his complete 2012 statistics: iG SHO SV IP 1 0 0 78.1 re going on the disabled list May 20 acramento July 25 and was 3-2 with Last Outing: 9/8 at Seattle the A's this year and has appeared	has not allowed a run in 16 of his 17 r 10 (.300). as 3-2 with 11 saves and a 2.66 ERA atting average while lefties hit .324. balance of the season with Triple-A or league free agent, Jan. 30, 2012. hd (W, 1.2 ip, 0 h, 0 r, 0 er, 0 bb, 2 so) First Hitters: 6-37 (2 bb) it is his second stint on the DL this ces over two stints with the A'salso lowed two home runs in 57.0 innings. s (ND, 1.0 ip, 0 h, 0 r, 0 er, 0 bb, 1 so) First Hitters: 0-1 (0 bb, 1 sf) hed twice since his return (3.2 ip, 1 h, s career, is 2-3 with a 4.46 ERA (20 er h, 9 r, 9 er, 1 bb, 1 so)is 0-2 with a me during his second stay (June 16), August 24 optionopponents batted H R ER BB SO 69 33 26 29 64 with a strained left obliquebegan a n a 7.61 ERA in nine starts overall. e (ND, 1.0 ip, 0 h, 0 r, 0 er, 0 bb, 1 so) First Hitters: 3-21 (1 bb) in 10 games since his return (10.2 ip,
 appearances, including each of his last 1: Has allowed a .122 opponents batting ave Opponents are 1 for 21 (.048) with runne Has a win in six appearances in his caree Spent the entire season at Triple-A Norforin 35 relief appearancesallowed only on Was 1-1 with a 4.01 ERA in 25 relief a Tucson and was 1-2 with three saves a 4 77 LHP JORDAN NORBERTO Inherited Runners/Scored: 24/4 Was placed on the 15-day disabled list season as he was also out from May 31 t Posted a 1.69 ERA in 18 appearances af Was acquired from Arizona at the tradin combined for a 6-2 record and a 3.79 ER 66 RHP TYSON ROSS Inherited Runners/Scored: 1/1 Was recalled from Triple-A Sacramento S 1 bb, 4 so). His past two appearances have come in in 40.1 ip) in 29 relief appearances comport 14.90 ERA in six outings, one start, in his Was 2-6 with a 6.51 ERA in nine starts of two the third time (June 23-28) and one the Allowed four runs, three earned, in 2.0 ir .235 against him at Triple-A, including .21 Was 3-3 with a 2.75 ERA in nine games rehab assignment with Triple-A Sacramento A 2 Was recalled from Triple-A Sacramento A 2 Was 3-3 with a 2.75 ERA in nine games rehab assignment with Triple-A Sacramento A 9 h, 4 r, 4 er, 2 bb, 8 so, 1 hr, 3.38 ERA). Has allowed a .221 opponents batting ave Faced Baltimore for his only time this year	2 (10.0 ip, 5 h, 4 bb, 7 so). erageright-handers hitters are rs on base and he has stranded er against Baltimore (4.0 ip, 1 b lk in the Orioles organization p ne home run in 44.0 inningsh ppearances over four stints wi .10 ERA in 24 relief appearanc Save/Opportunities: 1-3 August 21 retroactive to Augu o June 20 with a strained left sl ter he was reinstated from the l g deadline last year, posting a A in 47 minor league appearan Save/Opportunities: 0-0 September 3 for his fifth stint w relief after starting in each of hi ared to 4-13 with a 5.38 ERA in bearance against Baltimore this career (9.2 ip, 17 h, 16 r, 16 e during his first stint with the A's he fourth time (August 23). nnings over two relief appearar 16 by right-handed hittershis ERA G GS C 2.99 15 13 with Oakland last season befor nto June 30, was optioned to S Save/Opportunities: 1-1 August 5 for his third stint with fe erageright-handers are battin or on July 28 (1.2 ip, 1 h, 1 r, 1 e	e 3 for 39 (.077) and lefties are 3 for d all seven of his inherited runners. b, 2 so). rior to being acquired by the A'sw led right-handed hitters to a .202 ba th San Diego last yearspent the essigned with Baltimore as a min Last Outing: 8/17 vs. Clevelan tst 18 with left shoulder tendinitis. houlder. DL June 21. In 8.10 ERA in six relief appearance ces with Reno and Sacramentoal Last Outing: 9/13 at Los Angele ith the A's this season and has pitc s first 13 games this seasonin his o 21 starts. s year, a start on April 28 (4.0 ip, 11 r, 7 bb, 6 so). (April 17-May 30)started one ga nees with Sacramento following his complete 2012 statistics: IG SHO SV IP 1 0 0 78.1 re going on the disabled list May 20 acramento July 25 and was 3-2 with Last Outing: 9/8 at Seatth the A's this year and has appeared ag .170 (9 for 53) and lefties are hitti er, 2 so, 1 hr).	has not allowed a run in 16 of his 17 r 10 (.300). was 3-2 with 11 saves and a 2.66 ERA atting average while lefties hit .324. balance of the season with Triple-A or league free agent, Jan. 30, 2012. hd (W, 1.2 ip, 0 h, 0 r, 0 er, 0 bb, 2 so) First Hitters: 6-37 (2 bb) it is his second stint on the DL this ces over two stints with the A'salso lowed two home runs in 57.0 innings. s (ND, 1.0 ip, 0 h, 0 r, 0 er, 0 bb, 1 so) First Hitters: 0-1 (0 bb, 1 sf) hed twice since his return (3.2 ip, 1 h, s career, is 2-3 with a 4.46 ERA (20 er h, 9 r, 9 er, 1 bb, 1 so)is 0-2 with a rme during his second stay (June 16), August 24 optionopponents batted H R ER BB SO 69 33 26 29 64 with a strained left obliquebegan a in a 7.61 ERA in nine starts overall. e (ND, 1.0 ip, 0 h, 0 r, 0 er, 0 bb, 1 so) First Hitters: 3-21 (1 bb) in 10 games since his return (10.2 ip, ing .286 (12 for 42).
 appearances, including each of his last 1: Has allowed a .122 opponents batting ave Opponents are 1 for 21 (.048) with runne Has a win in six appearances in his caree Spent the entire season at Triple-A Norforin 35 relief appearancesallowed only on Was 1-1 with a 4.01 ERA in 25 relief an Tucson and was 1-2 with three saves a 4 77 LHP JORDAN NORBERTO Inherited Runners/Scored: 24/4 Was placed on the 15-day disabled list season as he was also out from May 31 t Posted a 1.69 ERA in 18 appearances af Was acquired from Arizona at the tradin combined for a 6-2 record and a 3.79 ER 66 RHP TYSON ROSS Inherited Runners/Scored: 1/1 Was recalled from Triple-A Sacramento S 1 bb, 4 so). His past two appearances have come in in 40.1 ip) in 29 relief appearances comp. Was charged with the loss in his only app. 14.90 ERA in six outings, one start, in his Was 2-6 with a 6.51 ERA in nine starts of two the third time (June 23-28) and one time.235 against him at Triple-A, including .21 Was 3-3 with a 2.75 ERA in nine games rehab assignment with Triple-A Sacramento A 2 Was recalled from Triple-A Sacramento A 2 Was 3-3 with a 2.75 ERA in nine games rehab assignment with Triple-A Sacramento A 2 Was recalled from Triple-A Sacramento A 2 Was 3-3 with a 2.75 ERA in nine games rehab assignment with Triple-A Sacramento A 2 Was recalled from Triple-A Sacramento A 2 Was recalled from Triple-A Sacramento A 2 Was 3-3 with a 2.75 ERA in nine games rehab assignment with Triple-A Sacramento A 2 Mas recalled from Triple-A Sacramento A 2 9 h, 4 r, 4 er, 2 bb, 8 so, 1 hr, 3.38 ERA). Has allowed a .221 opponents batting average average	2 (10.0 ip, 5 h, 4 bb, 7 so). erageright-handers hitters are rs on base and he has stranded er against Baltimore (4.0 ip, 1 b ilk in the Orioles organization p ne home run in 44.0 inningsh ppearances over four stints wi .10 ERA in 24 relief appearanc Save/Opportunities: 1-3 August 21 retroactive to Augu o June 20 with a strained left sl ter he was reinstated from the I g deadline last year, posting a A in 47 minor league appearan Save/Opportunities: 0-0 September 3 for his fifth stint w relief after starting in each of hi ared to 4-13 with a 5.38 ERA in bearance against Baltimore this is career (9.2 ip, 17 h, 16 r, 16 e during his first stint with the A's he fourth time (August 23). nnings over two relief appearar 16 by right-handed hittershis ERA G GS C 2.99 15 13 with Oakland last season befor nto June 30, was optioned to S Save/Opportunities: 1-1 August 5 for his third stint with the erageright-handers are battir and did not allow a run in two g nto June 24 for his second stint	e 3 for 39 (.077) and lefties are 3 for d all seven of his inherited runners. b, 2 so). rior to being acquired by the A'sw led right-handed hitters to a .202 ba th San Diego last yearspent the essigned with Baltimore as a min Last Outing: 8/17 vs. Clevelan tast 18 with left shoulder tendinitis houlder. DL June 21. In 8.10 ERA in six relief appearance ces with Reno and Sacramentoal Last Outing: 9/13 at Los Angele ith the A's this season and has pitc s first 13 games this seasonin his of 21 starts. s year, a start on April 28 (4.0 ip, 11 r, 7 bb, 6 so). (April 17-May 30)started one ga nees with Sacramento following his complete 2012 statistics: IG SHO SV IP 1 0 0 78.1 re going on the disabled list May 20 acramento July 25 and was 3-2 with Last Outing: 9/8 at Seatth the A's this year and has appeared of .170 (9 for 53) and lefties are hitti er, 2 so, 1 hr). games and 4.1 innings during his fi and had a 2.79 ERA in 10 games to	has not allowed a run in 16 of his 17 r 10 (.300). was 3-2 with 11 saves and a 2.66 ERA atting average while lefties hit .324. balance of the season with Triple-A or league free agent, Jan. 30, 2012. hd (W, 1.2 ip, 0 h, 0 r, 0 er, 0 bb, 2 so) First Hitters: 6-37 (2 bb) it is his second stint on the DL this ces over two stints with the A'salso lowed two home runs in 57.0 innings. s (ND, 1.0 ip, 0 h, 0 r, 0 er, 0 bb, 1 so) First Hitters: 0-1 (0 bb, 1 sf) hed twice since his return (3.2 ip, 1 h, s career, is 2-3 with a 4.46 ERA (20 er h, 9 r, 9 er, 1 bb, 1 so)is 0-2 with a me during his second stay (June 16), August 24 optionopponents batted H R ER BB SO 69 33 26 29 64 owith a strained left obliquebegan a in a 7.61 ERA in nine starts overall. e (ND, 1.0 ip, 0 h, 0 r, 0 er, 0 bb, 1 so) First Hitters: 3-21 (1 bb) in 10 games since his return (10.2 ip, ing .286 (12 for 42). rst stint before he was optioned June before he was optioned August 3.

Made his Major League debut with San Diego in 2011, posting a 7.07 ERA in 10 relief appearances over two stints with the Padres...spent the balance of the season with Triple-A Tucson and was 2-3 with 10 saves, one blown save and a 4.71 ERA in 28 relief appearances.

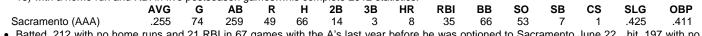
ATHLETICS BATTING NOTES

10 DARIC BARTON Los Angeles Series: DNP

Career vs. Wolf (---, 0-0, 0 HR, 0 BB, 0 SO)

Current Streak: 0 for 7 Last Road Trip: DNP

- Was recalled from Triple-A Sacramento Monday for his second stint with the A's this year and has appeared in two games since his return, both as defensive replacements at first base.
- Began the season on the 15-day disabled list with a strained right shoulder...was reinstated April 9 and hit .198 with a home run and four RBI in 37 games before he was optioned to Sacramento June 2
- Is batting .151 (8 for 53) at home compared to .245 (13 for 53) on the road.
- Is 2 for 4 (.500) as a pinch hitter...was 1 for 15 in the pinch in his career entering this season.
- Hit all eight of his home runs with Sacramento off right-handed pitching...batted .299 on the road compared to .196 at home...also hit .167 (3 for 18) with a home run and RBI in five postseason games...his complete 2012 statistics:



• Batted .212 with no home runs and 21 RBI in 67 games with the A's last year before he was optioned to Sacramento June 22...hit .197 with no home runs and four RBI in 17 games with the River Cats before his season ended July 17...had right shoulder surgery August 12.

Career vs. Wolf (---, 0-0, 0 HR, 0 BB, 0 SO)

22 CHRIS CARTER

Current Streak: 1 game (1 for 2) Last Road Trip: 0-9, 2 bb, 7 so

- Baltimore Series:
 1-5, 2b, 2 rbi, 3 bb, 2 so
 Last Road Trip

 • Snapped a 0 for 14 streak with his third inning double yesterday but is 4 for 24 (.167) with 16 strikeouts over his last eight games.
- Is tied for second among American League rookies in walks (33) and ranks fifth in home runs (14).
- Ranks fifth in the AL in walks since the All-Star Break (32) and is 10th in strikeouts (61).
- Has homered four times in his last 14 games and has 14 home runs in 57 games since he was recalled from Triple-A Sacramento June 29.
- Is 1 for 3 (.333) with two walks and four RBI as a pinch hitter...is tied for fourth among AL pinch hitters in RBI.
- · Has hit nine of his 12 home runs on the road.
- Batted .279 with 12 home runs and 53 RBI in 72 games with Sacramento...was leading the River Cats in RBI at the time of his promotion.
- Batted .136 with no extra base hits and no RBI in 15 games in two stints with Oakland last year...spent the balance of the season with Sacramento, where he batted .274 with 18 home runs and 72 RBI in 75 games with the River Cats...finished second on the club in RBI.

52 YOENIS CÉSPEDES Career vs. Wolf (---, 0-0, 0 HR, 0 BB, 0 SO) Current Streak: 2 games (2 for 5)

 Baltimore Series: 2-5, 2 r, hr, 3 rbi, 3 bb, 2 ibb, 2 so
 Last Road Trip: 6-26, 4 r, 2b, 2 hr, 3 rbi, 2 bb, 3 so, 2 sb, sf, gidp

 • Is batting .245 (35 for 143) over his last 38 games (since August 4)...hit .236 over his first 29 games and then batted
 OAKLAND A's

.359 over a 45-game stretch from June 2 to August 3.	ROOKIE BESTS
 Ranks second among American League rookies in runs (58), doubles (21), home runs (19), RBI (71), extra base hits (43), multiple hit games (35) and total bases (205), tied for second in hits (121) and walks (33), tied for third in triples (3) and fourth in stolen bases (16)leads AL rookie outfielders in assists (7). Ranks eighth in the AL in batting with runners in scoring position (.354). Ranks sixth in the AL in runs since the All-Star Break (39). Has homered three times in his last five games after going homerless in a career-high 21 consecutive games. Is the third rookie in Oakland history with at least 10 steals and 10 home runs, joining Mitchell Page (1977) and Jose Canseco (1986). The A's are 72-39 (.649) with him in the starting lineup and 12-22 (.353) when he doesn't start. Was on the DL from May 7-31 with a strained muscle in his left handalso missed 9 of 10 games from June 8-19 with a strained left hamstring. Spent eight seasons in Cuba playing for Granma in Cuba's Serie Nacionalhit .333 with 33 home runs and 99 RBI in 90 games in his final season, 2010-11the home runs tied for the league lead and set a league recordhad 177 career home runs. 	HOME RUNS 49 McGwire, 1987 33 Canseco, 1986 22 Crosby, 2004 22 Gross, 1977 21 Swisher, 2005 21 Page, 1977 19 Céspedes, 2012 19 Neel, 1993 RUNS BATTED IN 118 118 McGwire, 1987 117 Canseco, 1986 89 Grieve, 1998 80 Long, 2000 75 Page, 1977 74 Swisher, 2005 71 Céspedes, 2012

12 COLLIN COWGILL Los Angeles Series: 0-0

Career vs. Wolf (---, 0-0, 0 HR, 0 BB, 0 SO)

Current Streak: 0 for 5 Last Road Trip: 0-0

- Was recalled from Triple-A Sacramento September 1 for his third stint with the A's this year...has appeared in three games since his return, all as a defensive replacement in the outfield (two in right field, one in left field).
- Was on the A's Opening Day roster and went 0 for 4 with three walks in three games before he was optioned to Sacramento April 17...returned May 11 and hit .283 with a home run and nine RBI in 29 games before going on the disabled list June 23 with a sprained left ankle...was reinstated from the DL and optioned to Sacramento July 17.
- Started the season 0 for 10 against left-handed pitching but is 12 for his last 26 (.462)...is hitting .333 (12 for 36) against lefties for the season compared to .233 (14 for 60) against right-handers.
- Is 7 for 16 (.438) with runners in scoring position.

• Hit .242 with two home runs and 21 RBI in 42 games with Sacramento in July and August after batting .282 with two home runs and 16 RBI in 19 games in April and May...appeared in 30 games in center field, 18 in left field and 14 in right field...his complete 2012 statistics:

	AVG	G	AB	R	н	2B	3B	HR	RBI	BB	SO	SB	CS	SLG	OBP
Sacramento (AAA)	.254	61	260	33	66	17	1	4	37	20	50	8	2	.373	.312
Stockton (A)	.125	2	8	0	1	0	0	0	0	0	2	0	0	.125	.125
 Made his Major League 	e debut with	Arizoi	na last v	ear an	d hit .2	39 with	a home	e run an	d nine F	RBI in 36	aames	also	batted	354 with	13 home

 Made his Major League debut with Arizona last year and hit .239 with a home run and nine RBI in 36 games...also batted .354 with 13 home runs and 70 RBI in 98 games with Triple-A Reno...was named to the PCL Postseason All-Star team and earned PCL Rookie of the Year honors.

	4 COCO CRISP	Career vs. Wolf (, 0-0, 0 HR, 0 BB, 0 SO)	Current Streak: 0 for 4
l	Baltimore Series: 1-7, r, 2 bb, 2 so	Last Road Trip: 8-30, 3 r, 2	2b, 2 3b, 3 rbi, 2 bb, 4 so, 3 sb
	two homers)since July 24 th , 27 of his 49 h • Tripled in back-to-back games Monday and	games, but 10 of the 20 hits are for extra bases (six doubles, two triples hits are for extra bases (16 doubles, four triples, seven home runs). I Tuesday at Los Angeles and has seven for the season, which is tied fo	STOLEN BASE LEADERS
	fourth in the American Leagueit also mate		867 Rickey Henderson
		(34), tied for fifth in stolen base percentage (89.5%) and eighth in batting stolen bases are second only to his career high of 49 from last year.	398Bert Campaneris232Billy North
	 Is tied for the American League lead in tripl fourth in doubles (16) and tied for fifth in ext 	les (5) since the All-Star Break, tied for third in stolen bases (18), tied fo tra base hits (28).	144 Reggie Jackson
	l.	b) stolen base attempts in three seasons with the A's, which is the bes is 115 steals rank ninth in Oakland historythey are also fourth most in	121 Mike Davis 116 Rajai Davis
		onsecutive seasonit is also the third 30-steal season of his careerthe or more 30-steal seasons are Rickey Henderson (13), Bert Campaneris	

- Has 10 home runs, marking the third time he has hit 10 or more in his career (16 in 2005, 15 in 2004).
- Has batted leadoff in each of his last 71 starts (73 games total) and is hitting .289 (85 for 294) over that span...hit .172 over his first 38 games.
 Was reinstated from the disabled list May 21 and has made 86 of his 87 starts since then in center...prior to being placed on the 15-day DL May
- 3 with an inner ear infection, he made 15 of his 17 starts in left...had 203 career starts in left entering this season, but none since Oct. 2, 2005.
 Appeared in 136 games with the A's last year after playing in just 124 games over the previous two seasons...batted .264 with eight home runs and 54 RBI...stole a career-high 49 bases, which tied for the American League lead (Gardner, NYY).

20 JOSH DONALDSON	Career vs. Wolf (, 0-0, 0 HR, 0 BB, 0 SO)	Current Streak: 0 for 5
Baltimore Series: 1-6, bb, so	Last Road Trip: 8-23, 6	6 r, 2 2b, hr, 2 rbi, 2 bb, 2 hbp, 4 so
		T: 1 A Q

 Is batting .315 (34 for 108) with nine doubles, six home runs and 17 RBI in 30 games since he was recalled from Triple-A Sacramento August 1for his third stint with the A's this year...has started 30 of the A's 31 games at third base since his return.

Has homered five times in his last 16 games.

- Is batting .277 (36 for 130) at night compared to .158 (12 for 76) during the day.
- Is 15 for 33 (.455) on Fridays and 33 for 173 (.191) on all other days of the week.
- Had his hitting streak snapped at a career-high tying six games Thursday (8 for 21, .381).
- Was on the A's Opening Day roster and hit .094 with no RBI in nine games before he was optioned to Sacramento April 23...returned May 12 and hit .182 in 19 games before he was sent back to Sacramento June 21.
- Hit .335 with 13 home runs and 45 RBI in 51 games with Triple-A Sacramento...walked 23 times for a .402 on-base percentage...also had a .596 slugging percentage...appeared in 26 games at third base, 22 at catcher, one at second base, one at shortstop and one in left field.
- With the exception of a two-day stay with Oakland in April, spent the entire 2011 season at Triple-A Sacramento...did not appear in a game with the A's...batted .261 with 17 home runs and 70 RBI in 115 games with the River Cats...had career-highs in runs (79) and stolen bases (13).

5 STEPHEN DREW
Baltimore Series: 1-7, r, hr, rbi, 5 soCareer vs. Wolf (.167, 2-12, 1 HR, 1 BB, 3 SO)
Last Road Trip: 4-21, r, 3 rbi, 2 bb, 5 so, sf, gidp

• Snapped a 0 for 16 streak with his third inning home run yesterday.

- Is 5 for 34 (.147) over his last 10 games after hitting .261 over his first 12 contests with the A's.
- Has started 22 of the A's 24 games at shortstop since reporting to Oakland following the August 20 trade in which the A's sent minor league infielder Sean Jamieson to Arizona.
- Has made four errors in 22 games with the A's after committing three in 36 games with the Diamondbacks.
- Leaves Arizona as the Diamondbacks all-time leader in triples (52)...also ranks third in hits (776) and doubles (176), fourth in games (773) and fifth in runs (393).
- Began the season on the disabled list as he continued his recovery from his broken ankle...was reinstated June 27...missed 73 games this year and 137 over the last two years with the injury...his complete 2012 statistics with Arizona:

	AVG	G	AB	R	H	2B	3B	HR	RBI	BB	SO	SB	CS	SLG	OBP
ARIZONA	.193	40	135	17	26	8	1	2	12	19	35	0	1	.311	.290
 Played in 86 	games for A	Arizona	last year	before	suffering	a seas	on-endir	ng right	ankle injur	yhit	.252 with	21 doul	bles, five	home rur	ns and 45
RBIfracture	d his right a	nkle on	a slide in	to home	e plate Ji	uly 20 a	gainst Mi	Iwaukee	e and had	surgery	/ the next	day.			

31 JONNY GOMES	Career vs. Wolf (.545, 12-22, 2 HR, 0 BB, 2 SO)	Current Streak: 0 for 4
Baltimore Series: 2-7, 2 r, rbi, hbp, 4 so	• • • • • • •	Last Road Trip: 2-6, r, hr, 3 rbi, hbp, 3 so

• Is hitting .301 (31 for 103) with eight home runs and 22 RBI in 32 games since the All-Star Break after batting .231 with eight home runs and 21 RBI in 55 games before the break.

- Is hitting .352 (19 for 54) with runners in scoring position, including .500 (12 for 24) with RISP and two outs...leads the majors in batting with RISP and two outs.
- Has hit 10 of his 16 home runs against left-handed pitching, which is tied for eighth in the American League...is batting .291 (43 for 148) against lefties compared to .216 (22 for 102) against righties.
- Struck out as a pinch hitter Thursday and is 2 for 11 (.182) with a home run, three RBI and three walks in the pinch this year...is tied for third in the AL in pinch walks...is 16 for 112 (.143) as a pinch hitter in his career.
- Has 10 career home runs against Baltimore, which matches his second most against any team (Kansas City)...his most is 13 against New York (AL).
- Began the 2011 season with Cincinnati and was batting .211 with 11 HR and 31 RBI in 77 games when he was traded to Washington July 26...hit .204 with 3 HR and 12 RBI in 43 games with the Nationals for a .209 batting average, 14 HR and 43 RBI in 120 games overall.

Career vs. Wolf (---, 0-0, 0 HR, 0 BB, 0 SO)

Current Streak: 0 for 7

Current Streak: 2 games (2 for 5)

18 BRANDON HICKS Los Angeles Series: 0-1

- Los Angeles Series: 0-1 Last Road Trip: 0-1

 Was recalled from Triple-A Sacramento September 1 for his second stint with the A's this year and is 0 for 4 with a walk in two games since his return...including one start at shortstop.
- Flew out as a pinch hitter Thursday and is 2 for 3 (.667) with two doubles in the pinch this year.
- Is 2 for 5 (.400) with a home run in two games against Baltimore.
- Has started 18 games (16 at shortstop, one at second base, one at first base), 16 of which have come against left-handed pitchers.
- Is batting .159 (7 for 44) with all three of his home runs against left-handed pitching compared to .200 (4 for 20) against right-handers.
- Hit .183 with seven RBI in 20 games during his first stint from June 23 to August 1...eight of his 11 hits were for extra bases (five doubles, three home runs).
- Hit .169 with five home runs and 13 RBI in 25 games with Sacramento following his August 2 option...has 18 home runs overall, which led the River Cats...batted .312 against lefties, .220 against righties...appeared in 63 games at short and 30 at second...his complete 2012 statistics: Ġ н RBI SO AVG AB R 2B 3B HR BB SB CS SLG OBP
- Sacramento (AAA) .244 90 328 61 80 26 3 18 61 47 115 5 4 .506 .350 • Had three stints with Atlanta last year and went 1 for 21 (.048) with a RBI in 17 games...spent the balance of the season at Triple-A Gwinnett where he batted .252 with 18 home runs and 50 RBI in 104 games.

7 BRANDON INGE

- Was placed on the 15-day disabled list September 6 with a strained right shoulder...had season-ending surgery Thursday to repair the labrum in his right shoulder...this is his fourth stint on the DL this year.
- Was originally placed on the 15-day DL August 14 retroactive to August 12 with a sprained right shoulder...was reinstated September 1 and
- went 1 for 2 with a double and two RBI in a start at third base that night before leaving the game after reaggravating his shoulder.
 Batted .197 with three home runs and 23 RBI in 120 games with Detroit last year...those were his fewest games played since 2002 (95 games)...finished strong with a .324 batting average in September.

14 GEORGE KOTTARAS	Career vs. Wolf (, 0-0, 0 HR, 0 BB, 0 SO)	Current Streak: 0 for 4
Los Angeles Series: 1-9, 2 bb, 3 so		Last Road Trip: 3-16, 2 r, 2 hr, 5 rbi, 3 bb, 6 so

- Started five of the A's seven games at catcher on the road trip and went 3 for 16 (.188) with two home runs and five RBI.
 Is batting .204 (11 for 54) with five home runs and 17 RBI in 15 games with the A's...had three home runs and 12 RBI in 58 games with the Brewers.
- Has four home runs and 13 RBI in his last nine games.
- Is batting .215 (26 for 121) with all eight of his home runs and 26 of his 28 RBI against right-handed pitching... is 3 for 19 (.158) against lefties.
- Opponents are 15 for 15 in stolen base attempts off him since joining the A's and 36 for 38 (94.7%) for the season.
- Is 6 for 22 (.273) with three doubles, one home run, five RBI and five walks as a pinch hitter, all with Milwaukee.
- Was acquired from Milwaukee July 29 for right-handed pitcher Fautino De Los Santos...hit .209 with three home runs and 12 RBI in 58 games with the Brewers before he was designated for assignment July 26...walked 29 times for a .409 on-base percentage.
- Batted .252 with five home runs and 17 RBI in 49 games with Milwaukee last year...made 31 starts at catcher, 22 with Randy Wolf pitching...also batted .343 with four home runs and 21 RBI in 29 games with Triple-A Nashville.

37 BRANDON MOSS Los Angeles Series: 4-14, 2 r, 2 hr, 3 rbi, 2 bb, 5	Career vs. Wolf (, 0-0, 0 HR, 0 BB, 0 SO) so, gidp Last Road Trip:	Current Streak: 0 for 6 5-19, 3 r, 2 hr, 3 rbi, 2 bb, 6 so, gidp
birthday.	8 (.125) with a double and a RBI in three games on his patting .340 (17 for 50) with 13 RBI and 11 runs scored over	MOST HOME RUNS, OAKLAND A'S, FEWER THAN 100 GAMES PLAYED
that span.	č	22 Jose Canseco, 1992 (97)
 Has 18 home runs overall, which is an on-goin are the most in Oakland history by a player with 	ng career highwith just 67 games played, his home runs fewer than 90 games.	18 Brandon Moss, 2012 (67) 17 Rickey Henderson, 1993 (90)
• Has hit 14 home runs as a first baseman, which yearsthe last to hit more than 14 was Jason G	matches the most by an A's first baseman over the last 11 Siambi with 32 in 2001.	17 Jose Canseco, 1989 (65) 17 Cliff Johnson, 1983 (84)
• Of his 54 hits this year, 27 are for extra bases career games entering this season.	(nine doubles, 18 home runs)had 15 home runs in 249	16 Jonny Gomes, 2012 (87) 16 Geronimo Berroa, 1997 (73)
 Is batting .265 (45 for 170) with 16 of his 18 compared to .231 (9 for 39) vs. lefties. 	8 home runs and 33 of his 38 RBI against right-handers	Number in parentheses is games

- Is 1 for 5 (.200) against Baltimore this year but is 6 for 17 (.353) in his career.
- Is 4 for 9 (.444) with three walks and two RBI as a pinch hitter...is tied for third in the American League in pinch walks and tied for fourth in pinch hits.
- Homered in back-to-back games Monday and Tuesday for the third time this year and his career.
- Was selected from Triple-A Sacramento June 6 after batting .286 with 15 home runs and 33 RBI in 51 games with the River Cats...was tied for second in the Pacific Coast League and tied for sixth in all of the minors in home runs at the time of his promotion
- Batted .275 with 23 home runs and 80 RBI in 124 games with Triple-A Lehigh Valley last year...ranked fourth in the International League in extra base hits (55), fifth in home runs and sixth in RBI...was selected by Philadelphia Sept. 17 and went 0 for 6 with two strikeouts in five games.

36 DEREK NORRIS Baltimore Series: 1-7	Career vs. Wolf (, 0-0, 0 HR, 0 BB, 0 SO)	Current Streak: 0 for 5 Last Road Trip: 1-8, r, 2b, rbi, bb, 2 so		
. Wear received from Triple A Secondaria August 2 and is 10 for 07 (106) with 15 DBL is 20 some a since his return				

- Was recalled from Triple-A Sacramento August 3 and is 19 for 97 (.196) with 15 RBI in 28 games since his return. A's pitchers have a 2.95 ERA (136 er in 414.2 ip) with him behind the plate...however, has tossed out just 5 of 33 (15.2%) attempted base stealers.
- Is batting .228 (26 for 114) at night compared to .133 (8 for 60) during the day.
- Three of his five home runs have put the A's ahead.
- Has five stolen bases, which are the most by a rookie catcher in Oakland history.
- Hit .195 with three home runs and 11 RBI during his first stint from June 21 to July 29...was optioned to Sacramento July 30 when George Kottaras reported to Oakland but returned August 3 following the trade of Kurt Suzuki.
- Batted .271 with nine home runs and 38 RBI in 58 games with Sacramento...also had 14 doubles, two triples and five stolen bases...went 2 for 9 with a home run and two RBI in three games following his most recent option.
- Made his Double-A debut with Harrisburg of the Eastern League in 2011 and batted .210 with 20 HR and 46 RBI in 104 games...ranked third in the league in walks (77)...his home runs came in just 334 at bats, while his average of 16.70 at bats per home run was the best mark in the EL

2 CLIFF PENNINGTON Career vs. Wolf (---, 0-0, 0 HR, 0 BB, 0 SO) Current Streak: 0 for 8 Last Road Trip: 7-19, 3 r, 2b, hr, rbi, 2 so Baltimore Series: 0-1, so

- Is 15 for 41 (.366) over his last 13 games and is now batting .264 (23 for 87) in 28 games since he was reinstated from the disabled list August 7...hit .197 in 82 games before the injury.
- Has made 15 of his last 16 starts at second base, his first starts at the position since September 28, 2008 at Seattle...had made each of his previous 439 starts at shortstop...made 15 starts at second base in 2008.
- Is 1 for 12 (.083) against Baltimore this year but is a .307 (27 for 88) career hitter against the Orioles, his best mark against any American League team.
- Was placed on the 15-day DL July 20 with left elbow tendinitis... it was his first career stint on the DL... went 5 for 11 (.455) with one double, one RBI, two runs, three walks, four strikeouts and a stolen base in a three-game rehab assignment with Triple-A Sacramento from August 3-6.
- Hit .264 with eight home runs and 58 RBI in a team-leading 148 games last year...had career highs in hits (136), home runs and RBI and matched his high in doubles (26)...ranked fifth in the American League with a .348 batting average with runners in scoring position.

16 JOSH REDDICK Baltimore Series: 3-8, r, 2b, rbi, so

Last Road Trip: 3-29, 2 r, 2b, bb, 8 so, sb Is 8 for 55 (.145) with three RBI over his last 14 games after going 14 for 28 (.500) with three home runs and nine RBI over his previous six contests.

Career vs. Wolf (---, 0-0, 0 HR, 0 BB, 0 SO)

- Ranks 10th in the American League in strikeouts (139) and tied for 10th in triples (5).
- Ranks second among Major League outfielders with 14 assists (Francoeur, KC 18)...that is tied for the fifth highest total by an outfielder in Oakland history and is the most since Dwayne Murphy had 14 in 1984.
- Is 10 for 30 (.333) against Baltimore this year and is a .344 (31 for 90) career hitter against the Orioles with eight doubles, three triples, six home runs and 15 RBI in 30 games...the home runs, RBI and triples are his most against any team and the doubles match his most.
 - Has 14 home runs with two outs, which is tied for second in the majors...has 13 home runs with two strikes, which ranks fourth in the AL.
- Leads the A's with 28 home runs...25 have come as a right fielder, which is five more than the combined total by A's right fielders over the previous two seasons...27 have come as an outfielder, which is the most by an A's outfielder since Ben Grieve also hit 27 in 2000...since 1992, the only outfielders to hit more than 27 home runs for the A's are Matt Stairs (38 in 1999) and Ben Grieve (28 in 1999).
- Appeared in 87 games over two stints with Boston last year and batted .280 with seven home runs and 28 RBI...ranked third among American League rookies in batting...spent the balance of the season at Pawtucket where he batted .230 with 14 home runs and 36 RBI in 52 games.

Current Streak: 0 for 4 Last Road Trip: 1-4, r, so **17 ADAM ROSALES** Career vs. Wolf (.250, 1-4, 0 HR, 0 BB, 0 SO) Baltimore Series: 1-6, r, 2b, 2 so Was recalled from Triple-A Sacramento August 2 for his third stint with the A's this year and LONGEST ERRORLESS STREAKS, has started 17 games since his return (nine at second base, seven at shortstop, one at third OAKLAND SECOND BASEMEN base)...is 14 for 59 (.237) in 22 games total over that span. Is batting .273 (9 for 33) during the day compared to .180 (9 for 50) at night. Mark Ellis, May 14-Sept. 10, 2007 Rafael Bournigal, Aug. 6, 1996-Sept. 25, 1998 Adam Rosales, April 9, 2010-present Dick Green, April 7-July 6, 1973 Has not committed an error in 15 games at second base this year and 71 games in his 70 career...that includes 65 games with the A's, which is the third longest errorless streak by a 65 61 second baseman in Oakland history. Was on the Opening Day roster and appeared in one game in Japan without an at bat...was Marco Scutaro, July 31, 2004-July 1, 2005 60 Lance Blankenship, June 23, 1991-May 29, 1992

- optioned to Sacramento April 2 before the regular season resumed...returned May 17 and went 4 for 24 (.167) with nine walks in 12 games before he was optioned back to Sacramento June 16.
- Batted .280 with 21 doubles, one triple, eight home runs and 47 RBI in 76 games with Sacramento...hit .301 against righties and .228 against lefties...appeared in 57 games at shortstop, 13 at second base, five at third base and one in left field.

Began the 2011 season on the 60-day disabled list, recovering from a fractured right foot...was reinstated June 6 but was never able to get on track offensively...hit .098 (6 for 61) in 24 games over three stints with the A's...batted .265 with 3 HR and 22 RBI in 40 games with Sacramento.

Current Streak: 4 games (5 for 16)

I

15 SETH SMITH	Career vs. Wolf (, 0-0, 0 HR, 0 BB, 0 SO)	Current Streak: 0 for 4
Los Angeles Series: 1-14, rbi, 2 bb, 4 so	• • • • • • •	Last Road Trip: 5-23, 2 r, 2b, rbi, 3 bb, 5 so

• Was reinstated from the 15-day disabled list August 21 and is batting .281 (18 for 64) in 18 games since his return...including 17 starts (12 at designated hitter, four in left field, one in right field).

- Is batting .264 (74 for 280) with 11 of his 13 home runs and 41 of his 46 RBI against right-handed pitching compared to .161 (10 for 62) against left-handers...58 of his 64 career home runs have come off right-handers.
- Has hit 11 of his 13 home runs as an outfielder...this is his fourth consecutive season with double figures in home runs.
- Is 3 for 14 (.214) with a walk and five RBI as a pinch hitter...ranks third among American League pinch hitters in RBI...is a .325 (49 for 151) career hitter in the pinch with five home runs and 39 RBI...since 2007, he has the best batting average, on-base percentage (.417) and slugging percentage (.570) among pinch hitters with 90 or more plate appearances...is second in RBI.
- Has started games at every spot in the order except leadoff.
- Was placed on the DL August 3 with a strained left hamstring...went 2 for 3 with Sacramento on a one-game rehab assignment August 20.
- Spent the entire 2011 season as one of the Rockies regular outfielders (97 starts in right field, 22 in left)...had career-highs in games (147), runs (67), hits (135), doubles (32), triples (9), RBI (59), extra-base hits (56) and stolen bases (10)...his 15 HR and .284 average were second best.

Current Streak: 0 for 7

28 ERIC SOGARD

- Was placed on the 15-day disabled list August 10 retroactive to August 7 with a strained back...it is his first career stint on the DL.
- Began a rehab assignment with Sacramento August 20 and went 2 for 2 in a start at third base before his rehab was halted August 23.
- Spent the first half of the 2011 season with Triple-A Sacramento but was called up to Oakland at the All-Star Break...spent the remainder of the season with the A's, hitting .200 with two home runs and four RBI...hit .298 with five home runs and 37 RBI in 79 games with the River Cats.

19 JEMILE WEEKS	Career vs. Wolf (, 0-0, 0 HR, 0 BB, 0 SC	Current Streak: 1 game (2 for 3)
Los Angeles Series: 2-3, 2b, sb		Last Road Trip: 2-3, 2b, sb
 Was recalled from Triple-A Sacramento 	Monday for his second stint with the A's this year	went 2 for 3 with a double and stolen base in his first

- Was recalled from Triple-A Sacramento Monday for his second stint with the A's this year...went 2 for 3 with a double and stolen base in his first game since his return Thursday at Los Angeles, a start at second base.
 Is tied for second in the American League in triples (8), ranks third in sacrifice hits (9) and eighth in at bats per grounded into double play
- Is tied for second in the American League in triples (8), ranks third in sachine hits (9) and eight in at bats per grounded into double play (88.0)...the triples match his career high and are tied for sixth most in Oakland history...the last Athletic with more than eight is Eric Byrnes, who had nine in 2003.
- Has the second lowest slugging percentage in the majors (.307) and the fifth lowest batting average in the AL (.223).
- Is 5 for 19 (.263) against Baltimore this year but is 13 for 39 (.333) in his career.
- Has a 105-game homerless streak, which is an on-going career high...104 of those games have come as a second baseman, which is the third longest homerless streak by a second baseman in Oakland history...it is the longest since Mike Gallego had a 110-game streak from April 15, 1990-May 26, 1991...the record is 113 by Mike Edwards from July 21, 1978-June 22, 1979...Weeks began his career with a 90-game homerless streak (June 7-September 21, 2011) and then hit four home runs over a 15-game stretch from September 22, 2011-April 13, 2012.
- Is tied for third among AL second basemen in errors (11).
- Was on the A's Opening Day roster and started 111 of the A's first 121 games at second base before he was optioned to Sacramento August 21...was batting .220 in 113 games overall when he was sent down.
- Hit .333 with 10 RBI in 10 regular season games with Sacramento following his option...also went 3 for 21 (.143) with a home run and RBI in five postseason games...his complete 2012 statistics:

	AVG	G	AB	R	н	2B	3B	HR	RBI	BB	SO	SB	CS	SLG	OBP
Sacramento (AAA)	.333	10	45	5	15	4	0	0	10	6	8	1	0	.422	.412
 Batted .303 with 26 dou 	ibles, eight	triples	, two ho	me ru	ins, 36	RBI an	d 22 st	olen bas	ses in 97	games	alast ye	arhis	batting	average	led Major
League rookies and was	second be	st by a	rookie i	n Oak	land his	storya	also hit .	321 in 4	5 games	at Sacr	amento				

A's vs. BALTIMORE

BATTI	NG										PITC	HIN	G												
2012					CAREER						2012							CAREER							
AVG.	AB	Н	HR	RBI	PLAYER	AVG.	AB	Н	HR	RBI	W	L	SV	G	ERA	IP	ER	PITCHER	W	L	SV	G	ERA	IP	ER
.500	2	1	0	0	Barton	.250	72	18	0	2	0	0	0	0	####	0.0	0	Anderson	0	1	0	1	9.00	5.0	5
.294	17	5	2	6	Carter	.294	17	5	2	6	0	1	3	5	7.36	3.7	3	Balfour	2	1	5	31	3.09	32.0	11
.300	30	9	2	9	Céspedes	.300	30	9	2	9	0	1	0	1	9.00	5.0	5	Blackley	0	1	0	1	9.00	5.0	5
####	0	0	0	0	Cowgill	####	0	0	0	0	1	0	0	2	0.00	2.0	0	Blevins	2	0	0	8	1.00	9.0	1
.231	26	6	0	2	Crisp	.270	233	63	3	32	0	0	0	0	####	0.0	0	Chavez	0	0	0	1	9.00	1.0	1
.167	6	1	0	0	Donaldson	.167	6	1	0	0	0	0	1	3	3.86	2.3	1	Cook	0	0	1	3	3.86	2.3	1
.143	7	1	1	1	Drew	.130	23	3	2	2	0	0	0	2	9.00	2.0	2	Doolittle	0	0	0	2	9.00	2.0	2
.267	15	4	1	2	Gomes	.208	159	33	10	22	0	0	0	1	0.00	1.0	0	Figueroa	0	0	0	1	0.00	1.0	0
.400	5	2	1	1	Hicks	.400	5	2	1	1	0	0	0	0	####	0.0	0	Griffin	0	0	0	0	####	0.0	0
####	0	0	0	0	Kottaras	.000	8	0	0	0	1	0	0	1	2.57	7.0	2	McCarthy	2	1	0	8	4.50	36.0	18
.200	5	1	0	0	Moss	.353	17	6	0	1	0	0	0	2	3.60	5.0	2	Miller	0	0	0	2	3.60	5.0	2
.125	16	2	0	0	Norris	.125	16	2	0	0	1	0	0	1	1.42	6.3	1	Milone	1	0	0	1	1.42	6.3	1
.083	12	1	0	0	Pennington	.307	88	27	0	9	0	0	0	1	0.00	0.7	0	Neshek	1	0	0	6	0.00	4.0	0
.333	30	10	1	4	Reddick	.344	90	31	6	15	1	0	0	2	6.00	12.0	8	Parker	1	0	0	2	6.00	12.0	8
.167	6	1	0	0	Rosales	.273	44	12	2	7	0	1	0	1	20.25	4.0	9	Ross	0	2	0	6	14.90	9.7	16
.278	18	5	1	6	Smith	.278	18	5	1	6	0	0	0	1	5.40	1.7	1	Scribner	0	0	0	1	5.40	1.7	1
.263	19	5	0	1	Weeks	.333	39	13	0	2	0	0	0	0	####	0.0	0	Straily	0	0	0	0	####	0.0	0
.217	60	13	1	4	others						1	0	0	4	1.08	16.7	2	others							
.247	271	67	10	36	TOTALS						5	3	4	8	4.67	69.3	36	TOTALS							

REMAINING SCHEDULES

BALTIMORE	DETROIT	LOS ANGELES	NEW YORK	TAMPA BAY	TEXAS
Sept. 14-16 at OAK	Sept. 14-16 at CLE	Sept. 14-16 at KC	Sept. 14-16 vs. TB	Sept. 14-16 at NYY	Sept. 14-16 vs. SEA
Sept. 17-19 at SEA	Sept. 18-20 vs. OAK	Sept. 18-20 vs. TEX	Sept. 18-20 vs. TOR	Sept. 17-20 vs. BOS	Sept. 18-20 at LAA
Sept. 21-23 at BOS	Sept. 21-23 vs. MIN	Sept. 21-23 vs. CHI	Sept. 21-23 vs. OAK	Sept. 21-23 vs. TOR	Sept. 21-23 at SEA
Sept. 24-26 vs. TOR (4)	Sept. 24-27 vs. KC	Sept. 25-27 vs. SEA	Sept. 24-26 at MIN	Sept. 25-26 at BOS	Sept. 24-27 vs. OAK
Sept. 28-30 vs. BOS	Sept. 28-30 at MIN	Sept. 28-30 at TEX	Sept. 27-30 at TOR	Sept. 27-30 at CHI	Sept. 28-30 vs. LAA
Oct. 1-3 at TB	Oct. 1-3 at KC	Oct. 1-3 at SEA	Oct. 1-3 vs. BOS	Oct. 1-3 vs. BAL	Oct. 1-3 at OAK

2012 OAKLAND ATHLETICS SCHEDULE AND RESULTS

DATE 3/28 3/29	G OPP 1 SEA^ 2 SEA^		SCORE 1-3 (11) 4-1		POS 4 t1	GB -1	LEADER AND LEAD SEA OAK/SEA	1/2	WINNER Wilhelmsen Colón		SAVE League Balfour	ATT. 44,227 43,391	CUM. ATT. 44,227 87,618	DATE 7/2 7/3	81 E 82 E	80S 80S	W W	6-1 3-2	39-4 40-4	23 23	GB -11½ -10½	TEX TEX	AD 5 5	WINNER Parker Blevins	Matsuzaka Aceves	SAVE	ATT. 17,434 35,067*	CUM. ATT. 814,154 849,221
4/6 4/7 4/8 4/9	3 SEA 4 SEA OFF DAY 5 KC	L L W	3-7 7-8 1-0	1-2 1-3 2-3	4 4 4	-2 -2 -1½		1 ½ ½	Vargas Hernandez Milone	Mendoza	League Balfour	35,067* 16,612 10,054	(2 dates) 122,685 139,297 149,351	7/4 7/5 7/6 7/7 7/8	83 E 84 S 85 S 86 S	OFF DAY Sea Sea	L	4-1 (11	42-4	3 2 3 3 3	-8 -9	TEX TEX TEX TEX TEX	4 4 1 4 1	Balfour Norberto VARGAS Norberto	Parker	Cook		877,461 888,280 904,416 924,491
4/10 4/11 4/12 4/13	6 KC 7 KC OFF DAY 8 at SEA	L W W	0-3 (8) 5-4 (12) 4-0	2-4 3-4 4-4	4 3 3 2			½ 1½	Duffy Carignan Colón	Godfrey Broxton Hernandez	Crow	10,670 12,390 46,026	160,021 172,411 (7 dates) 46,026	7/9-12 7/13 7/14 7/15	87 a	t MIN	R BRE W W W	AK 6-3 9-3 9-4	44-4 45-4 46-4	33	-9 -8	TEX TEX TEX TEX	5 1	Griffin Milone Parker	Liriano De Vries Duensing	Cook	33,230 39,084	(44 dates) 1,360,285 1,399,369 1,436,222
4/16 4/17 4/18	9 at SEA 10 at SEA 11 at LAA 12 at LAA 13 at LAA 14 at LAA	L L W W	0-4 3-5 0-6 5-3 6-0 4-2	4-5 4-6 4-7 5-7 6-7 7-7	3 4 3 3 t2		TEX TEX	2½ 2½ 3½ 3½	Noesi Beavan Weaver Fuentes Colón Milone	Milone Godfrey McCarthy Jepsen Santana Wilson	League Balfour Balfour	21,071 19,650 27,338 41,016 27,217 27,864	67,097 86,747 114,085 155,101 182,318 210,182	7/16 7/17 7/18 7/19 7/20	0 90 T 91 T 92 N 93 N	ex Iyy	L W W	1-6 4-3 4-3 3-2	46-4 47-4 48-4 49-4	43 43	-9	TEX TEX TEX	5½ 6	Oswalt Cook Griffin Cook	Colón Kirkman Garcia Eppley	Cook	15,115 20,249 23,382 24,148	(45 dates) 939,606 959,855 983,237 1,007,385
4/20 4/21 4/22 4/23	15 CLE 16 CLE 17 CLE 18 CWS 19 CWS	L W L	3-4 1-5 5-1 0-4 2-0	7-8 7-9 8-9 8-10 9-10	t2 t2 2 2		TEX TEX TEX TEX	5 5½ 5½ 5½	Jimenez Gomez Ross PEAVY Milone	Godfrey	Perez Perez Balfour	14,340 25,258 24,049 10,574 11,184	(7 dates) 186,751 212,009 236,058 246,632 257,816	7/21 7/22 7/23 7/24 7/25	94 N 95 N 0 96 a	IYY	W	2-1 5-4 (12 7-2 16-0	50-4	4 3 4 3 3 4 t2	-6½ -5½ -6 -5	TEX	6 5 5 5	Parker Blevins Blackley Griffin	Hughes Eppley Cecil Romero	Doolittle	28,142 30,470 25,686	1,038,527 1,065,997 (50 dates) 1,461,908 1,485,856
4/25 4/26 4/27	20 CWS OFF DAY 21 at BAL	W	5-4 (14) 5-2	10-10 11-10	2 t2 t2	-5½ -5½ -4½	TEX TEX TEX	5½ 5½ 4½	Miller McCarthy	Santiago Arrieta	Balfour	13,032 18,297	270,848 (13 dates) 228,479	7/26 7/27 7/28		t TOR t BAL t BAL	L W W L	4-10 14-9 6-1 1-6		53 53 52	-5½ -4½ -3½ -4½	TEX TEX TEX	5 4 3½ (Lyon Blevins Colón Chen	Milone Johnson Hunter Blackley		39,003 29,278 21,143 19,698	1,524,859 1,554,137 1,575,280 1,594,978
4/29	22 at BAL 23 at BAL 24 at BOS 25 at BOS 26 at BOS OFF DAY	L L W W	5-3	11-11 11-12 11-13 12-13 13-13	t2 t2 2	-5½ -5½ -6½ -5½ -4½ -4½	TEX TEX TEX TEX	5½ 6½ 5½	Chen Strop Buchholz Parker McCarthy	Ross Balfour Milone Doubront Bard	Norberto Fuentes	26,926 31,793 37,359 37,225 37,434	255,405 287,198 324,557 361,782 399,216	7/31 8/1	102 T 103 T 104 T 105 T 106 T	B B OR	W L W W	4-3 (15 0-8 1-4 4-1 5-4 (15	56-4 56-4 57-4	73 33 32	-3½ -3½ -4½ -4½ -4½	TEX TEX TEX	3 3 4 (4½ (Norberto SHIELDS Cobb Colón Blackley	Farnsworth Milone Parker Alvarez Loup	Rodney Cook	12,564 15,836 18,161 10,823	(51 dates) 1,078,561 1,094,397 1,112,558 1,123,381 1,153,550
5/4 5/5	27 at TB 28 at TB 29 at TB OFF DAY	L W W	2-7 4-3 (12) 9-5		2 2	-4½ -4½ -3½	TEX TEX	4½ 4½	Price Fuentes Milone	Ross Peralta Moore	Peralta Balfour	18,799 23,890 23,873	418,015 441,905 465,778 (16 dates)	8/4 8/5 8/6 8/7	107 T 108 T 109 L 110 L 111 L	or or Aa Aa		1-3 (11 5-6 0-4 10-4 9-8		92 22 13 12	-5½ -5½ -5½ -5½ -5½ -5½	TEX TEX TEX TEX	5½ 5½ 5½ 5½	Chavez Laffey WEAVER Colón Neshek	Blevins Milone	Oliver Janssen Cook	17,121 18,308 13,341 15,458	1,170,671 1,188,979 1,202,320 1,217,778 1,238,928
5/9 5/10 5/11	 30 TOR 31 TOR 32 DET 33 DET 34 DET 	W L W W	7-3 2-5 6-10 11-4 3-1	16-14 16-15 16-16 17-16 18-16	2 2 2	-4½ -5 -5 -4	TEX TEX TEX	4½ 5 5	Balfour Morrow Scherzer Milone McCarthy	Cordero Ross Colón Porcello Fister	Janssen Fuentes	10,784 14,815 11,513 26,721 20,077	281,632 296,447 307,960 334,681 354,758	8/11	112 a 113 a	OFF DAY t CWS t CWS t CWS t CWS	L W L	3-4 9-7 3-7	60-5 61-5 61-5	22	-5½ -5½ -5½ -6½	TEX	5½ I	Myers Cook Sale	Neshek Thornton Colón	Balfour	25,041 26,686	(60 dates) 1,620,019 1,646,705 1,671,811
5/14 5/15 5/16	35 DET 36 at LAA 37 at LAA 38 at TEX	L W L L	1-3 5-0 0-4 1-4	18-17 19-17 19-18 19-19	2 2 2	-4 -4 -5	TEX TEX TEX TEX	4 4 5	Verlander Ross Santana Darvish	Parker Haren Colón Milone	Valverde	17,147 32,851 31,762 46,370	371,905 (19 dates) 498,629 530,391 576,761	8/15 8/16	115 a 116 a 117 a	t KC t KC	L L W	0-5 2-3 3-0	61-5 61-5 62-5	5 t2 5 2	-6 -6 -6	TEX TEX TEX TEX	6 9 6 9	Guthrie Smith Straily	Hochevar	Holland Balfour	15,591 14,345	1,687,918 1,703,509 1,717,854 (57 dates)
5/18 5/19 5/20	39 at TEX 40 at SF 41 at SF 42 at SF	L L W	02	20-20 20-21 21-21	2 2 2	-5 -5 -5	TEX TEX TEX TEX	5 5 5	Cook Zito Vogelsong Colón	Lincecum	Fuentes Casilla	47,182 41,477 41,411 41,378	623,943 665,420 706,831 748,209 (23 dates)	8/19 8/20 8/21	119 (120 (121 M 122 M	CLE CLE AIN AIN	W W L W	6-4 8-5 7-0 2-7 4-1	63-5 64-5 65-5 65-5 66-5	52 52 52 52	-5 -5 -6 -5	TEX TEX TEX TEX TEX	5 5 6 5	Anderson	Smith Kluber Masterson McCarthy De Vries	Balfour Balfour Balfour	30,132 20,130 10,274 13,116	1,252,895 1,283,027 1,303,157 1,313,431 1,326,547
5/22 5/23 5/24 5/25	 43 LAA 44 LAA 45 LAA 0FF DAY 46 NYY 47 NYY 	W L L L	2-1 0-5 1-3 (11) 3-6 2-9	22-21 22-22 22-23 22-24 22-25	2 2 2 2	-5 -5 -5 -6	TEX TEX TEX TEX TEX TEX	5 5 5 6	Milone Wilson Walden Nova Sabathia	Williams Godfrey Norberto Ross Colón	Frieri Soriano	11,292 12,894 23,617 33,559 27,112	383,197 396,091 419,708 453,267 480,379	8/23 8/24	123 M 124 a 125 a 126 a	t TB t TB	W L W W	5-1 0-5 5-4 4-2	67-5 67-5 68-5 69-5	72 72	-6 -6	TEX TEX TEX TEX	6 (Milone COBB Cook McCarthy	Hendriks Ross Peralta Hellickson	Balfour Balfour	11,613 18,913	1,343,204 (66 dates) 1,729,467 1,748,380 1,766,567
5/27 5/28 5/29	48 NYY 49 at MIN 50 at MIN 51 at MIN	L L L	0-2 4-5 2-3 0-4	22-23 22-26 22-27 22-28 22-29	3 3 3	-8 -9 -9	TEX TEX TEX TEX TEX	6½ 6½ 5½	Sabarna Kuroda Burnett Perkins Liriano	Milone Cook Fuentes Ross	Soriano Capps	25,078 34,709 31,781 35,103	505,457 (25 dates) 782,918 814,699 849,802	8/27 8/28 8/29	127 a 128 a 129 a 130 a	t CLE t CLE t CLE	W W W W	3-0 7-0 8-4 12-7	70-5 71-5 72-5 73-5	72 72 72	-5½ -5½ -4½	TEX - TEX -	5½ 5½ 1 4½ 1	Anderson Milone Blackley Parker	Hernandez McAllister Kluber Masterson	Balfour Cook	13,413 14,412 14,500	1,779,585 1,792,998 1,807,410 1,821,910 (64 dates)
5/31 6/1 6/2	OFF DAY 52 at KC 53 at KC 54 at KC	L W L	0-2 9-3 0-2	22-30 23-30 23-31	t3 t3 t3	-9 -9 -8	TEX TEX	5½ 4½ 3½	Paulino McCarthy Mazzaro	Colón Hochevar Milone	Broxton Broxton	29,527 26,276 21,111	879,329 905,605	9/1 9/2 9/3	131 E 132 E 133 E 134 L 135 L	BOS BOS .AA	W W L L	20-2 7-1 6-2 3-8 1-6	74-5 75-5 76-5 76-5 76-5	72 72 32	-3 -3 -4	TEX TEX TEX TEX TEX	3 (3 / 4)	McCarthy Griffin Anderson Wilson Greinke	Cook Doubront Matsuzaka Milone Parker		20,121 20,315 25,314 20,180	1,363,325 1,383,640 1,408,954 1,429,134 1,440,822
	55 TEX 56 TEX 57 TEX 58 TEX	W L W W	12-1 3-6 2-0 7-1	24-31 24-32 25-32 26-32	t3 t3	-9 -8	TEX TEX TEX TEX	4½ 4½	Parker Holland Colón McCarthy	Feldman Blackley LEWIS Darvish	Nathan Fuentes	10,120 11,861 15,044 14,779	515,577 527,438 542,482 557,261 (29 dates)	9/6	136 L (137 a 138 a)FF DAY It SEA	L W W	1-7 6-1 6-1	76-6 77-6 78-6	2	-5 -5½ -4½ -4½	TEX	5½ 4½ (Haren Griffin Anderson	McCarthy Hernandez Iwakuma		15,404 17,128	1,456,226 (72 dates) 1,839,038 1,862,215
6/11 6/12	 59 at ARI 60 at ARI 61 at ARI 0FF DAY 62 at COL 	L L W	8-9 3-8 3-4 8-5	26-33 26-34 26-35 27-35	4 4 3	-8 -9 -9 -9	TEX TEX TEX TEX TEX	3 3 2½ 3½	Putz Cahill Saunders Colón	Fuentes Parker Blackley Guthrie	Putz Cook	33,635	952,503 980,564 1,008,676 1,042,311	9/10 9/11 9/12	139 a 140 a 141 a 142 a 143 a	t LAA t LAA t LAA	W W W L	4-2 3-1 6-5 4-1 0-6	79-6 80-6 81-6 82-6 82-6) 2) 2	-3 -3	TEX TEX TEX TEX TEX	3 3 ! 3 !	Milone Parker Straily Griffin Weaver	Vargas Haren Williams Santana Anderson	Balfour Balfour Blevins Cook	36,064 37,794 38,097	1,876,618 1,912,682 1,950,476 1,988,573 2,026,602
6/14 6/15 6/16	63 at COL 64 at COL 65 SD 66 SD	W W W	10-8 8-2 10-2 6-4	28-35 29-35 30-35 31-35	3 3 3	-8 -8 -8	TEX TEX TEX TEX	3 4	Blevins Parker Blackley Doolittle	Betancourt White Bass Thatcher	Cook Scribner Cook		598,924			opp	W W	3-2 5-2 TIME	84-6			tex Tex T ion		Milone Parker	Saunders Britton	Balfour Balfour		(71 dates) 1,491,293 1,511,635
6/18 6/19 6/20 6/21 6/22	 67 SD OFF DAY 68 LAD 69 LAD 70 LAD 71 SF 72 SF 	L W W L L	1-2 3-0 4-1 4-1 4-5 8-9	31-36 32-36 33-36 34-36 34-37 34-38	3 3 3 3 3 3 3	-9½ -9½ -9½ -9 -10	TEX TEX TEX TEX TEX TEX TEX	5 5 5	Richard McCarthy MILONE Cook Hensley Bumgarner	Colón Harang Eovaldi Lindblom Cook Ross	Street Cook Casilla Hensley	21,631 20,244 25,383 23,337 35,067* 36,067*	620,555 640,799 666,182 689,519 724,586 760,653	9/16 9/17 9/18 9/19 9/20 9/21	148 149	BAL OFF Da at DET at DET at DET at NYY		1:05 4:05 4:05 10:05 4:05	CSN0 CSN0	A's A A	Fiesta		ag sp	oonsored	l by Chevy	(10,000	fans)	
6/25 6/26 6/27 6/28	73 SF 74 at SEA 75 at SEA 76 at SEA 77 at TEX 78 at TEX	W L W L L	4-2 1-0 2-3 2-1 6-7 3-4	35-38 36-38 36-39 37-39 37-40 37-41	3 3 3 3	-9 -10 -10 -11	TEX TEX	4½ 4½ 4½ 4½	Miller Milone Furbush Parker Feldman Harrison	Casilla Ramirez Miller Iwakuma Ross Balfour	Cook Wilhelmsen Cook Nathan Scheppers	12,411 18,158 33,927	796,720 (38 dates) 1,124,094 1,136,505 1,154,663 1,188,590 1,234,603	9/22 9/23 9/24 9/25 9/26 9/27 9/28	152 153 154 155 156	at NYY at NYY at TEX at TEX at TEX at TEX SEA		10:05 10:05 5:05 5:05 5:05 11:05 7:05	CSNC CSNC CSNC CSNC	A A A A								
	79 at TEX 80 at TEX	LW	2-7 3-1	37-42 38-42	3	-13	TEX TEX	6½	Perez Blackley	Milone Darvish	Cook	46,711	1,281,314 1,327,055 (42 dates)	9/29 9/30 10/1 10/2 10/3	158 159 160 161 162	SEA SEA TEX TEX TEX TEX		1:05 1:05 7:05 7:05 12:35	CSNC CSNC CSNC CSNC	Chu A A's Fan A	Deuce	ommur e Branc eciatior	i Ŵa	itch spor	isored by F	Pepsi (10	000 fan	s)

HIGHS AND LOWS

TEAM BATTING

Most Runs, Game, A's	
Most Runs, Game, Opponents	
Most Runs, Inning, A's	
Most Runs, Inning, Opponents	
Most Hits, Game, A's	
Most Hits, Inning, Opponents	
Most Home Runs, Game, A's	
Most Doubles, Game, Opponents	
Most Triples, Game, A's	
Most Stolen Bases, Game, A's	4, April 22 vs. Cleveland, May 1 at Boston and September 1 vs. Boston
Most Stolen Bases, Game, Opponents	4 (four times), last: August 6 vs. Los Angeles
	· · · · · · · · · · · · · · · · · · ·

TEAM PITCHING

	9, April 20 vs. Cleveland, May 18 at San Francisco and June 23 vs. San Francisco
Most Walks, Opponents	
Fewest Hits Allowed, A's	
Fewest Hits Allowed, Opponents	1, April 10 vs. Kansas City, May 19 at San Francisco and May 22 vs. Los Angeles

TEAM MISCELLANEOUS

Longest Winning Streak	9, August 24 to September 2
Longest Losing Streak	
Longest Game, Innings	
	4:15, June 23 vs. San Francisco
Longest Game, Time, Extra Innings	5:09, July 30 vs. Tampa Bay (15)
Largest Margin, Victory	
Largest Margin, Loss	
Most Left on Base, Extra Inning Game	
Fewest Left on Base, Game	1, May 19 at San Francisco, June 25 at Seattle and June 27 at Seattle
Most Errors, Game	
Largest Lead Surrendered in Loss	

INDIVIDUAL BATTING

INDIVIDUAL BATTING	
Most Runs, Game	4, Josh Reddick, May 11 vs. Detroit and Brandon Moss, August 31 vs. Boston
Most Hits, Game	4 (six times), last: Cliff Pennington, September 7 at Seattle
Most Doubles, Game	
Most Triples, Game	1 (27 times), last: Coco Crisp, September 11, 2012 at Los Angeles
Most Home Runs, Game	
Most Runs Batted In, Game	
Most Walks, Game	
Most Strikeouts, Game	
Most Stolen Bases, Game	
Longest Hitting Streak	

INDIVIDUAL PITCHING

Most Strikeouts, Game 10, McCarthy, May 12 vs.	Detroit; Milone, July 20 vs. New York; Milone, Sept. 9 at Seattle
Most Walks, Game	
Most Innings, Game, Starter	
Most Innings, Game, Reliever	
Low Hit Complete Game	
Most Consecutive Scoreless Innings	23.0, Ryan Cook, March 28 to May 27
Most Consecutive Batters Retired	

6 7

2 1

10

--

4

1 1

2 17

5 2 1

-1 2

2

-21 14

-

5 24

13 20

-

17 11

14 1

1

5

--2

--

-2

-

-

20 38 10

> --

-

-

-

129

4

9

1

. 7

1

-5 1

1 1

-

1

60 3

-12 3

11

3 5 24

-

MULTIPLE HIT GAMES

PLAYER Barton Carter Céspedes Cowgill Crisp Donaldson Drew Gomes	2 3 9 24 4 23 11 2 13	3 1 2 7 2 10 1 1 3	4 0 2 0 0 1 0	5 0 0 0 0 0 0 0	TOT 4 11 33 6 33 13 3 13 3 16
	11	1	1	0	13
Drew	2	1	0	0	3
Gomes	13	3	0	0	16
Hicks	1	0	0	0	1
Inge	11	2	0	0	13
Ka'aihue	7	1	0	0	8
Kottaras	0	1	0	0	1
Moss	6	2	1	0	9
Norris	6	0	0	0	6
Pennington	17	3	1	0	21
Recker	1	0	0	0	1
Reddick	27	9	1	0	37
Rosales	3	0	0	0	3
Smith	16	2	1	0	19
Sogard	3	0	0	0	3
Suzuki	8	3	0	0	11
Taylor	1	0	0	0	1
Weeks	26	2	0	0	28

MULTIPLE RBI GAMES

PLAYER	2	3	4	5	6	TOT
Barton	1	0	0	0	0	1
Carter	7	3	0	0	0	10
Céspedes	11	9	0	0	0	20
Cowgill	3	0	0	0	0	3
Crisp	6	0	1	1	0	8
Donaldson	1	2	0	1	0	4
Drew	1	0	0	0	0	1
Gomes	7	2	0	1	0	10
Hicks	2	0	0	0	0	2
Inge	5	1	5	0	0	11
Ka'aihue	2	0	0	0	0	2
Kottaras	2	2	0	1	0	5
Moss	4	4	1	0	0	9
Norris	3	1	0	0	0	4
Pennington	4	0	0	0	0	4
Reddick	10	5	1	1	0	17
Rosales	2	0	0	0	0	2
Smith	9	0	0	1	0	10
Sogard	1	1	0	0	0	2
Sužuki	2	0	0	0	0	2
Weeks	2	0	0	0	0	2

GAME TYING/GO-AHEAD RBI

PLAYER	GT	GA	TOT	
Barton	0	1	1	
Carter	2	3	5	
Céspedes	4	18	22	
Cowgill	2	3	5	
Crisp	4	8	12	
Donaldson	3	5	8	
Drew	0	1	1	
Gomes	5	12	17	
Hicks	1	1	2	
Inge	2	11	13	
Ka'aihue	2	3	5	
Kottaras	1	3	4	
Moss	4	10	14	
Norris	5	5	10	
Pennington	2	2	4	
Reddick	9	18	27	
Rosales	0	1	1	
Smith	5	12	17	
Sogard	1	1	2	
Suzuki	3	4	7	
Weeks	1	5	6	

STARIS		ΕŪ	RDI	EK	
PLAYER	1	2	3	4	5
Allen	-	-	-	-	-
Barton	-	1	-	-	-
Carter	-	-	-	5	39
Céspedes	-	-	10	98	1
Caurall	1	10			

-1

74

-1 -

2 25

67

Cowgill Crisp Donaldson

Drew Gomes

Hicks

Hughes

Inge Ka'aihue Kottaras Moss

Norris Pennington Recker

Reddick

Rosales Smith Sogard Suzuki

Taylor Weeks

1

--1

1

15 2

-2 31

	_								
G/		-	-	~	•	n	-		17
	-11	 -				S			4 6

	С		1B		2B		3B		SS		LF		CF		RF		DH	
PLAYER	G	GS	G	GS	G	GS	G	GS	G	GS	G	GS	G	GS	G	GS	G	GS
Allen	-	-	3	2	-	-	-	-	-	-	-	-	-	-	-	-	-	-
Barton	-	-	37	31	-	-	-	-	-	-	-	-	-	-	-	-	-	-
Carter	-	-	48	45	-	-	-	-	-	-	-	-	-	-	-	-	6	5
Céspedes	-	-	-	-	-	-	-	-	-	-	49	49	41	40	-	-	23	23
Cowgill	-	-	-	-	-	-	-	-	-	-	14	10	13	11	9	5	-	-
Crisp	-	-	-	-	-	-	-	-	-	-	16	15	89	86	-	-	3	2
Donaldson	3	3	1	-	-	-	54	54	-	-	-	-	-	-	-	-	-	-
Drew	-	-	-	-	-	-	-	-	21	21	-	-	-	-	-	-	-	-
Gomes	-	-	-	-	-	-	-	-	-	-	35	23	-	-	3	3	40	39
Hicks	-	-	1	1	1	1	-	-	19	16	-	-	-	-	-	-	-	-
Hughes	-	-	-	-	-	-	4	4	-	-	-	-	-	-	-	-	-	-
Inge	-	-	-	-	-	-	74	74	-	-	-	-	-	-	-	-	-	-
Ka'aihue	-	-	22	21	-	-	-	-	-	-	-	-	-	-	-	-	12	12
Kottaras	16	16	-	-	-	-	-	-	-	-	-	-	-	-	-	-	-	-
Moss	-	-	44	42	-	-	-	-	-	-	6	3	-	-	9	7	3	2
Norris	47	45	-	-	-	-	-	-	-	-	-	-	-	-	-	-	2	2
Pennington	-	-	-	-	17	15	-	-	93	90	-	-	-	-	-	-	-	-
Recker	12	9	-	-	-	-	-	-	-	-	-	-	-	-	-	-	1	1
Reddick	-	-	-	-	-	-	-	-	-	-	-	-	11	8	121	117	11	11
Rosales	-	-	7	3	15	12	3	1	11	10	-	-	-	-	-	-	-	-
Smith	-	-	-	-	-	-	-	-	-	-	50	44	-	-	13	9	40	39
Sogard	-	-	-	-	6	5	14	12	15	8	-	-	-	-	-	-	-	-
Suzuki	75	72	-	-	-	-	-	-	-	-	-	-	-	-	-	-	-	-
Taylor	-	-	-	-	-	-	-	-	-	-	2	1	-	-	4	4	-	-
Weeks	-	-	-	-	112	112	-	-	-	-	-	-	-	-	-	-	-	-

HOME RUN BREAKDOWN

Pitcher Haren

Hawkins

Holland

Kinney

Britton

Vargas

Price

Cobb

Reed

Haren

Sale

Arrieta

Furbush

Melancon

Matsuzaka

Iwakuma

Williams

Saunders

Doubront

GP Since

29

6

1

9

13

6

4

3

10

3

2

20

4 14

12

8

21

106

LAST REGULAR SEASON HOME RUN

Opponent at Los Angeles

Los Angeles

Baltimore

Texas

Boston

at Seattle

Baltimore

at Seattle

Tampa Bay

Tampa Bay

at Los Angeles

at Los Angeles

at Seattle

at Chicago

at Chicago

Boston

Boston at Baltimore

at Seattle

REGU	LAR SEA	SON H	OME F	RUNS		LAST
Player	Solo	2R	3R	GS	Tot.	Date
Barton	1	0	0	0	1	April 17, 2012
Carter	8	4	2	0	14	Sept. 3, 2012
Céspedes	8	8	3	0	19	Sept. 14, 2012
Cowgill	0	1	0	0	1	June 5, 2012
Crisp	9	0	1	0	10	Sept. 1, 2012
Donaldson	5	1	1	0	7	Sept. 9, 2012
Drew	4	0	0	0	4	Sept. 15, 2012
Gomes	10	4	1	1	16	Sept. 9, 2012
Hicks	3	0	0	0	3	July 30, 2012
Inge	5	2	3	2	12	August 1, 2012
Kottaras	2	4	2	0	8	Sept. 8, 2012
Moss	11	6	1	0	18	Sept. 11, 2012
Norris	3	1	1	0	5	Aug. 12, 2012
Pennington	4	1	0	0	5	Sept. 10, 2012
Reddick	19	5	3	1	28	Aug. 31, 2012
Rosales	2	0	0	0	2	Aug. 12, 2012
Smith	9	4	0	0	13	Sept. 2, 2012
Sogard	0	1	1	0	2	April 27, 2012
Weeks	2	0	0	0	2	April 13, 2012
Team	105	43	17	4	169	

Grand Slams (4) Brandon Inge, May 8 vs. Toronto (Cordero) Brandon Inge, May 10 vs. Detroit (Balester) Jonny Gomes, July 13 at Minnesota (Liriano) Josh Reddick, August 31 vs. Boston (Melancon)

Pinch Hit Home Runs (2)

Jonny Gomes, June 16 vs. San Diego (Gregerson) Chris Carter, July 6 vs. Seattle (Delabar)

Lead Off Home Runs (3)

Coco Crisp, June 27 at Seattle (Millwood) Coco Crisp, July 3 vs. Boston (Lester) Coco Crisp, September 1 vs. Boston (Doubront) Back-To-Back Home Runs (4) Céspedes and Reddick, March 29 vs. Seattle Norris and Pennington, June 28 at Texas Céspedes and Carter, July 15 at Minnesota Norris and Rosales, August 7 vs. Los Angeles Inside-The-Park Home Runs (0) None Walk-Off Wins (13) April 11 vs. Kansas City (Gomes hit by pitch) April 25 vs. Chicago (Ka'aihue single) May 8 vs. Toronto (Inge grand slam) June 21 vs. Los Angeles-NL (Céspedes home run) June 24 vs. San Francisco (Norris home run) July 3 vs. Boston (Crisp sacrifice fly) July 6 vs. Seattle (Carter pinch hit home run) July 8 vs. Seattle (Reddick double) July 18 vs. Texas (Hicks home run) July 20 vs. New York (Moss single) July 22 vs. New York (Crisp single)

July 30 vs. Tampa Bay (Weeks sacrifice fly) August 3 vs. Toronto (Crisp sacrifice fly)

			MILES	TONES				
Barton Do	ubles 90	Needs 10 for 100 1 for 116 (ties R. Davis for 8 th ir	n Oakland history)	Player Smith	Category Doubles	No. Needs 98 2 for 100		
			DISABL	ED LIST				
Anderson Barton Braden Carignan Céspedes Colón Cowgill Crisp Devine	Injury Left UCL surgery Right shoulder strain Left shoulder surgery Sprained right UCL Strained muscle, left H Strained right oblique Sprained left ankle Inner ear infection Right UCL surgery Strained right shoulde	June 18-July 2 June 23-July 16 May 3-20 March 24-present	Games Missed 120 4 145 89 22 14 18 16 145 24 14	Player Inge Inge McCarthy McCarthy Norberto Norberto Pennington Sizemore Smith Sogard	Injury Right shoulder Right shoulder Right shoulder Left shoulder te Left shoulder te Left elbow tend Left ACL tear Strained left ha Strained back	strain strain strain train endinitis initis mstring	Dates August 12-31 September 6-present May 18-June 1 June 20-August 9 May 31-June 20 August 18-present July 20-August 6 March 3-present August 3-20 August 7-present	Games Missed 18 9 13 43 18 27 17 17 145 16 36

The A's have used the disabled list 21 times this season...placed 15 players on the disabled list in 2011.

RECENT TRANSACTIONS

- June 17 Pedro Figueroa recalled from Sacramento: Tyson Ross optioned to Sacramento
- June 19 Jordan Norberto sent to Sacramento on a rehab assignment
- June 21 Jordan Norberto reinstated from the disabled list; Derek Norris recalled from Sacramento; Pedro Figueroa and Josh Donaldson optioned to Sacramento
- Tyson Ross and Brandon Hicks recalled from Sacramento; Bartolo Colón June 23 placed on the 15-day disabled list retroactive to June 18 (strained right oblique); Collin Cowgill placed on the 15-day disabled list (sprained left ankle)
- June 24 Evan Scribner recalled from Sacramento; A.J. Griffin selected from Sacramento; Brandon McCarthy placed on the 15-day disabled list retroactive to June 20 (strained right shoulder); Eric Sogard optioned to Sacramento; Danny Farquhar designated for assignment June 26
- Danny Farquhar claimed off waivers by the New York Yankees
- Chris Carter recalled from Sacramento; Tyson Ross optioned to June 29 Sacramento
- July 3 Bartolo Colón reinstated from the disabled list; Brian Fuentes designated for assignment
- July 9 Collin Cowgill sent to Stockton on a rehab assignment
- Brian Fuentes released July 11 July 12 Collin Cowgill transferred to Sacramento on rehab
- Pedro Figueroa recalled from Sacramento; Jim Miller placed on paternity July 13 list
- July 16 Jim Miller reinstated from the paternity list; Pedro Figueroa optioned to Sacramento
- July 17 Collin Cowgill reinstated from the disabled list and optioned to Sacramento Cliff Pennington placed on the 15-day disabled list (left elbow tendinitis); July 20
- Eric Sogard recalled from Sacramento July 21 Brett Anderson sent to Stockton on a rehab assignment
- Brett Anderson transferred to Sacramento on rehab July 26
- July 29 Acquired George Kottaras from the Milwaukee Brewers for Fautino De Los Santos
- July 30 Derek Norris optioned to Sacramento: Brandon McCarthy sent to Sacramento on a rehab assignment
- August 2 Adam Rosales recalled from Sacramento; Brandon Hicks optioned to Sacramento
- Kurt Suzuki traded to the Washington Nationals with cash for minor league August 3 catcher David Freitas; minor league pitcher Pat Neshek acquired from the

- Baltimore Orioles for cash considerations and selected from Sacramento-Dan Straily selected from Sacramento; Derek Norris and Michael Taylor recalled from Sacramento; Seth Smith placed on the 15-day disabled list (strained left hamstring); Jim Miller and Evan Scribner optioned to Sacramento; Cliff Pennington sent to Sacramento on a rehab assignment August 5 Pedro Figueroa and Evan Scribner recalled from Sacramento; A.J. Griffin
- placed on the 15-day disabled list (strained right shoulder); Michael Taylor optioned to Sacramento
- Cliff Pennington reinstated from the disabled list: Pedro Figueroa optioned August 7 to Sacramento
- Brandon McCarthy reinstated from the disabled list; place Eric Sogard on August 10 the 15-day disabled list retroactive to August 7 (strained back) Brandon Inge placed on the 15-day disabled list retroactive to August 12 August 14
- (sprained right shoulder); Josh Donaldson recalled from Sacramento
- August 20 Brett Anderson reinstated from the disabled list; Dan Straily optioned to Sacramento; Anthony Recker designated for assignment; Seth Smith and Eric Sogard sent to Sacramento on a rehab assignment; Stephen Drew acquired from the Arizona Diamondbacks for minor league infielder Sean Jamieson
- Seth Smith reinstated from the disabled list: Jordan Norberto placed on the August 21 15-day DL retroactive to August 18 (strained left shoulder); Jemile Weeks optioned to Sacramento; Graham Godfrey designated for assignment
- August 22 Bartolo Colón placed on the restricted list: A.J. Griffin sent to Sacramento on a rehab assignment:
- August 23 Tyson Ross recalled from Sacramento; Brandon Inge sent to Sacramento on a rehab assignment; Eric Sogard returned from rehab assignment
- August 24 Jim Miller recalled from Sacramento; Tyson Ross optioned to Sacramento; Jesse Chavez acquired from the Toronto Blue Jays for cash considerations
- August 26 Jesse Chavez optioned to Sacramento
- Anthony Recker traded to the Chicago Cubs for minor leaguer Blake Lalli August 27
- August 29 Graham Godfrey outrighted to Sacramento August 31 Pedro Figueroa recalled from Sacramento; Jim Miller optioned to Stockton
- A.J. Griffin and Brandon Inge reinstated from the disabled list: Collin Sept. 1 Cowgill and Brandon Hicks recalled from Sacramento
- Sept. 3 Tyson Ross recalled from Sacramento
- Sept. 4 Jim Miller recalled from Stockton
- Brandon Inge placed on the 15-day disabled list (strained right shoulder) Sept. 6
- Sept. 7 Dan Straily recalled from Sacramento

Sept. 10 Daric Barton, Jesse Chavez and Jemile Weeks recalled from Sacramento

Complete transactions are available in the expanded game notes at http://pressbox.oaklandathletics.com

Note: Items in red have not been updated since Griffin made his last start. Please check the notes on the day he pitches for updated information.

TUESDAY'S STARTING PITCHER: A.J. Griffin (6-0, 1.94 ERA)

GRIFF	FIN E	3Y 1	ΓHΕ	NUM	BER	5
	w	L	ERA	G	IP	ER
2012	6	0	1.94	11	65.0	14
2011	0	0		0	0.0	0
Career	6	0	1.94	11	65.0	14
Home	2	0	2.67	6	33.2	10
Road	4	0	1.15	5	31.1	4
Day	0	0	2.63	3	13.2	4
Night	6	0	1.75	8	51.1	10
Pre-ASB	0	0	2.00	3	18.0	4
Post-ASB	6	0	1.91	8	47.0	10
		A	VG.	A	В	Н
vs. LHH			.203	11	8	24
vs RHH			198	q	1	18



GRIF	F	Νv	s. DE	TRC	DIT				
1	N	L	ERA	G	IP	ER			
	0	0		0	0.0	0			
-	0	0		0	0.0	0			
Career	0	Ō		0	0.0				
Griffi	n's	Sta	rts vs	. Det	roit				
DATE H/A Has never star						S0			
Detroit Career Batting vs. Griffin									
	A	VG.	AB	н н	R BB	SO			
Has no match	ups								
GRIFFI	NPO	s C		-р н	СЦО				
		50		-1 \ 11	TOHIC	,			
Low Hit CG:					Ν	lone			
IP:			8	.0, 9/1	2/12 at	LAA			
Fewest IP, GS	S:		1		12 vs. ⁻				
H:				8, 7/1	3/12 at	MIN			
R:		3 (t\	vice), la	nst: 7/3	0/12 vs	. TB			
ER:		3 (t\	vice), la	ast: 7/3	0/12 vs	. TB			
DD. /	n /£.			1 7/0	0/10	TD			

BB: 2 (fou	r times), last: 7/30/12 vs. TB
SO:	9, 7/25/12 at TOR
HR:	2, 7/13/12 at MIN
Win Streak:	6, 7/13/12 to present
Loss Streak:	None
Scoreless Streak:	14.0, 6/24/12 to 7/4/12
Complete Games:	None
Shutouts:	None

FOR STARTERS: Is scheduled to make his 12th start of the season and his career, his fourth since being reinstated from the disabled list September 1...the A's are 9-2 (.818) in his starting assignments...has tossed at least six innings in nine of his 11 starts, allowed two runs or fewer nine times and walked two batters or fewer all 11 times.

6-0: Is 6-0 with a 1.94 ERA over his first 11 starts...according to the Elias Sports Bureau, since earned runs became an official stat (1912 in NL, 1913 in AL), he is just the second pitcher to be undefeated in at least his first 11 Major League appearances, all starts, while maintaining

		GRI	FFIN	ľS 20)12 S	TAF	RTS					
Date	Opponent	Score	Dec	ERA	IP	Н	R	ER	BB	SO	HR	#PIT
June 24	SF	4-2		3.00	6.0	3	2	2	1	4	1	104
June 29	at TEX	3-4		1.50	6.0	2	0	0	2	4	0	109
June Tot	als (2 G, 2 G	iS)	0-0	1.50	12.0	5	2	2	3	8	1	
July 4	BOS	3-2		2.00	6.0	4	2	2	2	3	1	108
July 13	at MIN	6-3	W	2.62	6.0	8	3	3	1	5	2	95
July 19	NYY	4-3	W	2.70	6.0	7	2	2	0	4	0	90
July 25	at TOR	16-0	W	2.25	6.0	3	0	0	2	9	0	104
July 30	ТВ	4-3 (15)		2.51	7.0	5	3	3	2	6	1	104
July Tota	als (5 G, 5 G	S)	3-0	2.90	31.0	27	10	10	7	27	4	
Aug. 4	TOR	1-3 (11)		2.42	1.2	1	0	0	0	0	0	32
August 1	Totals (1 G, 1	GS)	0-0	0.00	1.2	1	0	0	0	0	0	
Sept. 1	BOS	7-1	W	2.26	7.0	3	1	1	0	5	0	91
Sept. 7	at SEA	6-1	W	2.21	5.1	6	1	1	1	7	0	108
Sept. 12	at LAA	4-1	W	1.94	8.0	6	0	0	0	6	0	107

an ERA under 2.00...the other is Jered Weaver, who went 9-0 with a 1.95 ERA over his first 12 starts with the Angels in 2006...Griffin is the first pitcher in Oakland history to start his career 6-0...since 1927, the only other Athletics pitcher to begin his career at least 6-0 is Jim Nash, who went 7-0 over his first nine career starts in 1966...since 1918, no Athletics starter has began his career better than 7-0...the six-game winning streak matches the longest by an Athletic this year (McCarthy, April 27-June 19) and is tied for the second longest active streak in the American League (Nate Jones, CWS 7)...the last A's pitcher with a seven-game winning streak is Trevor Cahill (October 1, 2010-May 9, 2011)...Griffin began his career with three no decisions...since 1918, the only other pitcher in Athletics history to begin his career with three consecutive no decisions, all as a starting pitcher, is Willie Adams (June 11-July 31, 1996).

THREE RUNS AND TWO WALKS OR FEWER: Is the only Major League pitcher since at least 1918 to allow three runs or fewer and walk two batters or fewer in each of his first 11 career starts...the previous best was eight by Brian Holton, who did it from September 7, 1986-June 9, 1989 (had 112 relief appearances during that stretch).

IN SEPTEMBER: Is 3-0 with a 0.89 ERA (2 er in 20.1 ip) in three starts in September...has walked just one batter in 20.1 innings while striking out 18...is tied for the American League lead in wins in September and ranks third in ERA.

SINCE THE BREAK: Is 6-0 with a 1.91 ERA (10 er in 47.0 ip) and .223 (39 for 175) opponents batting average in eight starts since the All-Star Break...the six wins are tied for fifth in the American League...the ERA is the lowest in the AL since the break among pitchers with 40 or more innings.

OPPONENTS BATTING: Opponents are 12 for 66 (.182) with one walk (.194 on-base percentage) when leading off an inning...has allowed a .181 (32 for 177) opponents batting average the first two times through the lineup and .262 (16 for 61) after that...has yielded a .182 (30 for 165) batting average with the bases empty compared to .247 (18 for 73) with runners in scoring position.

INNING BY INNING: Has a 1.14 ERA (4 er in 31.2 ip) and .170 (19 for 112) opponents batting average over the first three innings of a game and a 2.70 ERA (10 er in 33.1 ip) and .230 (29 for 126) opponents average after that.

BRIEFLY: Is 3-0 with a 0.89 ERA (2 er in 20.1 ip) in three starts since he was reinstated from the disabled list September 1...was placed on the 15-day DL August 5 with right shoulder tightness...went 1-0 with a 4.90 ERA (7.1 ip, 7 h, 4 r, 4 er, 4 bb, 7 so) in two rehab starts with Sacramento on August 22 against Salt Lake and August 27 at Colorado Springs...was selected from Triple-A Sacramento June 24 after combining for a 6-3 record and a 2.66 ERA in 15 games, all starts, with Double-A Midland and Triple-A Sacramento...made his Major League debut and went 3-0 with a 2.42 ERA in eight starts before going on the DL.

SIX INNINGS OR MORE, THREE RUNS OR FEWER: Tossed at least 6.0 innings and allowed three runs or fewer in each of his first seven starts before leaving his start on August 4 after 1.2 scoreless innings with shoulder tightness...is the first Athletics pitcher since at least 1918 to begin his career with seven consecutive games of six or more innings and three runs or fewer...the previous high was five by John Henry Johnson (1978) and Dave Hamilton (1972)...is the second Major Leaguer to do it over the last 18 years...the other is Jered Weaver, who had nine straight with Los Angeles (AL) in 2006.

FOUR HITS OR FEWER: Allowed eight hits in his fourth start after allowing four hits or fewer in each of his first three starts...is just the sixth pitcher since 1918 to begin his career with three consecutive outings of six or more innings and four hits or fewer (last: Jeremy Hellickson, TB, August 2-15, 2010).

ROOKIE STARTERS: Is one of four rookies currently in the A's starting rotation (Milone, Parker, Straily)...this is the second time this year the A's have four rookies in the rotation (August 3-6)...prior to that, the last time the A's had at least four rookies in the rotation was in 2009 when they did it from June 2 through the end of the season...is scheduled to make the 75th start by a rookie this year, which is the fourth most games started by rookie pitchers in Oakland history (116 in 2009, 93 in 1983, 82 in 1978)...rookies have 40 of the A's wins, which is second most in Oakland history...the record is 44 in 2009.

LAST START: He was the winnings pitcher in the A's 4-1 win at Los Angeles last Wednesday...tossed a career-high 8.0 innings and did not allow a run...scattered six hits and did not walk a batter...allowed just one base runner past second base and that came in the fourth inning when he put runners on first and third with one out...got Aybar to foul out and Wells to fly out to end the threat...now has an 11.1 inning scoreless streak.


GRIFFIN vs. DETROIT: Is making his first career appearance.

MINORS: Combined for a 7-3 record and a 2.82 ERA (102.0 ip, 79 h, 39 r, 32 er, 18 bb, 91 so, 7 hr) in 17 games, all starts, with Double-A Midland and Triple-A Sacramento...began the year at Midland and was 3-1 with a 2.49 ERA in seven starts before he was promoted to Triple-A Sacramento May 11...went 3-2 with a 2.81 ERA in eight starts with the River Cats before he was promoted to Oakland June 24...was 4-2 with a 3.07 ERA in 10 starts overall with Sacramento...issued 18 walks in 102.0 innings, an average of 1.59 per nine innings...struck out 91 for a strikeout to walk ratio of 5.06...allowed a .211 opponents batting average, including .181 (33 for 182) against left-handed hitters compared to .238 (46 for 193) against right-handers...surrendered just seven home runs in 102.0 innings, an average of 0.62 per nine innings.

Note: Items in red have not been updated since Anderson made his last start. Please check the notes on the day he pitches for updated information.

WEDNESDAY'S STARTING PITCHER: Brett Anderson (4-1, 1.93 ERA)

ANDER	SON	N BY	/ THE	E NU	МВЕ	RS
	W	L	ERA	G	IP	ER
2012	4	1	1.93	5	32.2	7
2011	3	6	4.00	13	83.1	37
Career	25	24	3.52	67	403.2	158
Home	2	0	1.38	2	13.0	2
Road	2	1	2.29	3	19.2	5
Day	1	1	4.26	2	12.2	6
Night	3	0	0.45	3	20.0	1
Pre-ASB	0	0		0	0.0	0
Post-ASB	4	1	1.93	5	32.2	7
		A	VG.	A	В	н
vs. LHH			.200	3	30	6
vs. RHH			.225	8	39	20



ANI	DERS	SON	l vs	. DE	TR	DIT	
2012 2011 Career	W 0 0 2	L 0 0 1	ER/ 2.5		G 0 0 3	IP 0.0 0.0 14.1	ER 0 0 4
And	erson	's S	start	s vs	. Det	roit	
5/15/09 6/29/09	/A DE A L H W A W Caree		IP 3.1 5.1 5.2 attin	6 4 3	9 3 1 0 (4) 0	1 7 4
Cabrera Jackson Laird Martinez Peralta Raburn		VG. 429 333 000 500 000 143	AB 7 3 5 4 5 7	H 3 1 0 2 0 1	HR 0 0 0 0 0	BB 1 0 1 0 0	SO 0 1 2 0 2 2
Young		444	9	4	0	0	0

ANDERSON'S CAREER HIGHS

Low Hit CG:	2, 7/6/09 at BOS
IP: 9.0	(twice), last: 5/5/11 vs. CLE
Fewest IP, GS:	2.0 (twice), 8/27/10 at TEX
H:	11, 5/31/11 vs. NYY
R:	10, 5/31/11 vs. NYY
ER:	9, 5/31/11 vs. NYY
BB: 4 (five t	times), last: 5/16/11 vs. LAA
SO:	10, 9/18/09 vs. CLE
HR: 3 (1	twice), last: 4/30/11 vs. TEX
	mes), last: 8/21/12 to 9/8/12
Loss Streak: 4 (th	wice), last: 8/10/10 to 9/1/10
Scoreless Streak:	
Complete Games:	2, last: 4/8/11 at MIN
Shutouts:	1, 7/6/09 at BOS

FOR STARTERS: Is scheduled to make his sixth start of the season...was reinstated from the disabled list August 21 after beginning the season on the 60-day DL as he continued his recovery from July 14, 2011 "Tommy John" surgery on his left elbow...the A's are 4-1 (.800) in his starting assignments and are 32-35 (.478) in his career...has tossed six or more

		ANDE	RSC)N'S	2012	ST/	AR1	ſS						
Date														
Aug. 22	MÍŇ	4-1	W	1.29	7.0	4	1	1	0	6	0	86		
Aug. 27	at CLE	3-0	W	0.64	7.0	2	0	0	2	5	0	95		
August 1	otals (2 G, 2	2 GS)	2-0	0.64	14.0	6	1	1	2	11	0			
Sept. 2	BOS	6-2	W	0.90	6.0	5	1	1	1	4	0	90		
Sept. 8	at SEA	6-1	W	0.69	6.0	6	1	0	0	4	0	108		
Sept. 13	at LAA	0-6	L	1.93	6.2	9	5	5	1	5	1	100		

innings in each of his five starts, allowed one run or fewer all five times and walked two batters or fewer all five times.

OPPONENTS BATTING: Opponents are 3 for 25 (.120) with runners in scoring position, including 0 for 10 with RISP and two outs...has allowed a .211 (43 for 204) average with runners in scoring position over the last three years after yielding a .314 mark in his rookie season of 2009...the seven, eight and nine hitters in the batting order are a combined 4 for 34 (.118) off him.

TO START A SEASON: Allowed one run or fewer in each of his first four starts to become the first Athletics pitcher since at least 1918 to begin his season with four consecutive starts of one run or fewer...was the first Oakland pitcher to start the season by winning his first four starts since Dave Stewart had six wins in his first six starts in 1990 (April 9-May 4)...the four-game winning streak matched the longest of his career (third time, last: September 6 to October 2, 2010).

FIRST START: He was the winning pitcher in the A's 4-1 win over Minnesota August 21 in Oakland...it was his first start since June 5, 2011 at Boston and his first win since May 26, 2011 at Los Angeles (AL)...allowed his only run in the first inning when Revere singled, stole second, went to third on a ground out and scored on a wild pitch...faced the minimum the rest of the way as he was aided by a triple play in the fifth inning.

SECOND START: He combined with Cook and Balfour on a two-hit shutout in the A's 3-0 win at Cleveland August 27...tossed 7.0 innings and allowed both of the hits...retired each of the first 13 batters before Brantley singled in the fifth...that gave him a streak of 20 consecutive batters retired dating back to his last start...also allowed a leadoff double to Lillibridge in the sixth...allowed just two runners into scoring position.

THIRD START: He won his third consecutive start in the A's 6-2 win over Boston September 2 in Oakland...shutout the Red Sox on two hits over the first five innings...had a 6-0 lead when he allowed his only run in the fifth inning on a Ross RBI single.

FOURTH START: He was the winning pitcher in the A's 6-1 victory at Seattle September 8...the A's scored a run in the first and he allowed an unearned run in the second...Saunders doubled, went to third on a Drew error and scored on a Robinson fielders choice...the A's scored four times in the fourth inning and he blanked the Mariners on four hits over his final four innings.

LAST START: He was the losing pitcher in the A's 6-0 loss at Los Angeles last Thursday...shutout the Angels on five hits over the first six innings...then allowed five runs in the seventh inning...Hunter led off the inning with a home run and Trumbo had a RBI double...was relieved by Chavez with the bases loaded and two outs and he allowed all three runs to score plus one of his own....Weaver, Jepsen and Maronde combined to shutout the A's on four hits.

ANDERSON vs. DETROIT: Is 2-1 with a 2.51 ERA (14.1 ip, 13 h, 10 r, 4 er, 6 bb, 12 so, 1 hr) in three career appearances, all starts...has not faced the Tigers since May 29, 2010 at Detroit when he combined with Ziegler and Breslow on a five-hit shutout in a 6-0 win...tossed 5.2 innings and left after 70 pitches in his first start after his rehab assignment...yielded three of the hits and did not walk a batter...his other two starts came in 2009...the loss was on May 15 at Detroit, in a 14-1 decision...allowed nine runs in 3.1 innings but only three of the runs were earned...was charged with five unearned runs in the first inning after errors by Giambi and Crosby...picked up the win in a 7-1 victory on June 29 in Oakland...blanked the Tigers on four hits and two walks over the first five innings and had a 5-0 lead entering the sixth...was relieved by Wuertz with one out in the sixth and runners on first and second and he allowed one of those runs to score.

REHAB ASSIGNMENT: Went 1-1 with a 4.62 ERA during a six-start rehab assignment...walked just five batters in 25.1 innings (1.78 per nine innings)...allowed a .301 opponents batting average, including .294 (20 for 68) by right-handers and .314 (11 for 35) by left-handers...issued all five of his walks to righties.

	AND	ERSC	DN'S	2012	2 REF	IAB	ST	AR	ΤS						
Date	Opponent	Score	Dec	ERA	IP	Н	R	ER	BB	SO	HR #	#PIT			
			v	vith Sto	ockton										
July 21	luly 21 High Desert 3-8 9.00 2.0 4 2 2 0 0 0														
•	with Sacramento														
July 26	July 26 at Salt Lake 11-7 7.50 4.0 7 4 3 0 0 1 53														
July 31	at Reno	11-8		6.30	4.0	4	2	2	2	4	1	73			
Aug. 5	Nashville	8-3		6.28	4.1	5	3	3	2	3	1	70			
Aug. 10	at Oklahoma C	ity 3-0	W	4.43	6.0	3	0	0	1	4	0	80			
Aug. 15	at New Orlea	ns 0-3	L	4.62	5.0	8	3	3	0	7	1	96			
Totals (6	G, 6 GS)		1-1	4.62	25.1	31	14	13	5	18	4				

2011 RECAP: Was limited to just 13 starts and was 3-6 with a 4.00 ERA when he

underwent "Tommy John" surgery on his left elbow July 14...was originally placed on the disabled list June 7...received a Platelet Rich Plasma injection into his elbow June 13 before the decision was made to have surgery...went 2-1 with a 1.56 ERA over his first five starts and did not allow a home run in 34.2 innings...then went 1-5 with a 5.73 ERA over his final eight starts, yielding eight home runs in 48.2 innings...had four walks and 27 strikeouts over his first five starts compared to 21 walks and 34 strikeouts over his final eight...matched his career high by hitting seven batters.

OPPONENTS BATTING: Allowed a .270 opponents batting average and .335 on-base percentage, both the highest of his three seasons...his opponents average included a .252 (53 for 210) mark against right-handed hitters and .303 (33 for 109) against left-handers...issued just three of his 25 walks to lefties...his opponents average dropped to .221 with runners in scoring position...held opponents to a .216 batting average the first time through the lineup, .245 the second time and .342 after that...surrendered seven of his eight home runs with runners on base.

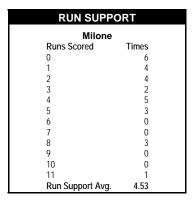
ON THE BASES: Tied for seventh in the American League with a career-high five pickoffs and now has 14 in his career...opponents were successful in just 5 of 12 (41.7%) stolen base attempts and are 14 for 27 (51.9%) over the last three years after going 14 for 18 (77.8%) during his rookie campaign.

THIS AND THAT: Had a 2.31 ERA over the first three innings of a game and 5.48 ERA from the fourth inning on...was 2-4 with a 3.42 ERA in eight starts during the day, compared to 1-2 with a 4.99 ERA in five starts at night...received run support of two runs or fewer in seven of his 13 starts and was 0-4 in those games...is now 2-20 in 33 career starts with support of less than three runs, 23-4 with run support of three or more...the A's were 5-8 (.385) in his starting assignments...tossed six or more innings seven times, allowed two runs or fewer seven times and walked two batters or fewer eight times.

Note: Items in red have not been updated since Milone made his last start. Please check the notes on the day he pitches for updated information.

THURSDAY'S STARTING PITCHER: Tommy Milone (13-10, 3.81 ERA)

MILO	NEE	3Y 1	THE N	NUN	IBERS	5
	W	L	ERA	G	IP	ER
2012	13	10	3.81	28	174.2	74
2011	1	0	3.81	5	26.0	11
Career	14	10	3.81	33	200.2	85
Home	7	4	2.68	14	94.0	28
Road	6	6	5.13	14	80.2	46
Day	3	5	5.18	8	48.2	28
Night	10	5	3.29	20	126.0	46
Pre-ASB	8	6	3.57	17	108.1	43
Post-ASB	5	4	4.21	11	66.1	31
		A	VG.	A	В	Н
vs. LHH			.260	18	31	47
vs. RHH			.271	50)1	136



MI		vs. I	DET	ROI	Т										
2012 2011 Career	2011 0 0 0 0.0 0 Career 1 0 1.29 1 7.0 1 Milone's Starts vs. Detroit														
DATE H/A DEC IP H R ER BB SO 5/11/12 H W 7.0 5 2 1 1 6 Detroit Career Batting vs. Milone															
AVG. AB H HR BB SO															
Cabrera	.333	-	1	0	0	1									
Dirks	.333	-	1	0	0	0									
Fielder	.000	-	0	0	0	2									
Infante	.500		1	0	0	1									
Jackson	.333	-	1	0	0	0									
Laird	.333	-	1	0	0	0									
Peralta	.000	-	0	0	1	1									
Raburn	.000	-	0	0	0	0									
Sanchez	.000		0	0	0	0									
Worth	.333		1	0	0	1 1									
Young	.000	3	0	U	0	I									

MILONE'S CAREER HIGHS	
Low Hit CG: 3. 6/20/12 vs.	LAD
IP: 9.0, 6/20/12 vs.	
Fewest IP, GS: 3.0, 9/3/12 vs.	LAA
H: 10 (twice), last: 9/3/12 vs.	LAA
R: 8 (twice), last: 6/13/12 at	COL
ER: 8, 6/13/12 at	COL
BB: 4 (twice), last: 6/13/12 at	COL
SO: 10 (twice), last: 9/9/12 at	SEA
HR: 3 (twice), last: 6/13/12 at	COL
Win Streak: 2 (6 times), last: 9/9/12 to pre	
Loss Streak: 3, 7/26/12 to 8/	5/12
Scoreless Streak: 15.0, 6/20/12 to 6/3	0/12
Complete Games: 1, 6/20/12 vs.	LAD
Shutouts:	lone

FOR STARTERS: Is scheduled to make his 29th start of the season...the A's are 17-11 (.607) in his starting assignments and his teams are 22-11 (.667) in his career...has tossed at least six innings in 20 of his 28 starts, allowed two runs or fewer 16 times and walked two batters or fewer 25 times.

ROOKIE WINS: Set an Oakland record for wins by a rookie by earning his 13th victory of the season in his last start...broke the previous mark of 12 held by Chris Codiroli (1983) and Joe Blanton (2005)...his wins are the most by an A's rookie since Harry Byrd won 15 for the 1952 Philadelphia A's en route to rookie of the year honors...is tied for second among American League rookies in wins.

MORE ROOKIE LEADERS: Is tied for the lead among Major League rookies in complete games (1)...ranks third among American League rookies in innings pitched (174.2) and games started (28) and fourth in strikeouts (130)...needs two more starts to become the ninth rookie in Oakland history to start 30 games in a season...has allowed 24 home runs, which is tied with John Wasdin (1996) for second most in Oakland history by a rookie...the record is 27 by Trevor Cahill in 2009.

		MIL	ONE	'S 20)12 S	TAF	RTS					
Date	Opponent	Score	Dec	ERA	IP	Н	R	ER	BB	SO	HR	#PIT
April 9	KC	1-0	W	0.00	8.0	3	0	0	3	0	0	93
April 14	at SEA	0-4	L	2.57	6.0	4	4	4	2	5	1	90
April 19	at LAA	4-2	W	2.84	5.0	7	2	2	1	3	0	94
April 24	CWS	2-0	W	2.00	8.0	3	0	0	0	5	0	98
April 30	at BOS	6-11	L	3.69	4.2	8	8	7	1	5	3	98
April Tot	als (5 G, 5 G		3-2	3.69	31.2	25	14	13	7	18	4	
May 6	at TB	9-5	W	4.42	5.0	5	5	5	4	1	1	94
May 11	DET	11-4	W	3.92	7.0	5	2	1	1	6	0	98
May 16	at TEX	1-4	L	4.09	7.0	9	4	4	1	4	1	100
May 21	LAA	2-1	W	3.75	7.0	5	1	1	1	3	0	108
May 27	NYY	0-2	L	3.64	6.2	8	2	2	2	3	1	108
	ils (5 G, 5 GS		3-2	3.58	32.2	32	14	13	9	17	3	
June 3	at KC	0-2	L	3.53	7.0	8	2	2	1	6	1	103
June 8	at ARI	8-9		3.77	5.0	9	4	4	2	5	2	92
June 13	at COL	10-8		4.48	4.0	7	8	8	4	4	3	89
June 20	LAD	4-1	W	4.13	9.0	3	1	1	1	2	0	112
June 25	at SEA	1-0	W	3.83	7.0	7	0	0	0	5	0	110
June 30	at TEX	2-7	L	3.73	5.0	6	6	1	0	6	2	96
June Tot	als (6 G, 6 G		2-2	3.89	37.0	40	21	16	8	28	8	
July 6	SEA	4-1 (11)		3.57	7.0	6	1	1	1	9	0	107
July 14	at MIN	9-3	W	3.54	6.0	10	2	2	1	4	1	94
July 20	NYY	3-2		3.34	7.0	6	0	0	0	10	0	110
July 26	at TOR	4-10	L	3.51	7.0	8	6	5	0	7	2	86
July 31	TB	0-8	L	3.68	6.0	7	5	5	1	4	0	95
	als (5 G, 5 G		1-2	3.55	33.0	37	14	13	3	34	3	
Aug. 5	TOR	5-6	L	3.91	6.0	9	6	6	1	4	1	107
Aug. 17	CLE	6-4		4.03	5.0	7	4	4	1	6	1	95
Aug. 22	MIN 5-1		W	3.87	8.0	2	1	1	1	5	0	102
<u>Aug. 28</u>	at CLE 7-0		W	3.73	6.0	7	0	0	1	5	0	102
	st Totals (4 G, 4 GS)		<u>2-1</u> L	3.96	25.0	25	11	11	4	20	2	
Sept. 3	Sept. 3 LAA 3-8			3.94	3.0	10	5	5	0	1	2	67
Sept. 9	at SEA	4-2	W	3.90	6.0	8	2	2	0	10	1	104
Sept. 14	BAL	3-1	W	3.81	6.1	6	2	1	2	2	1	92

RECENTLY: Has picked up the win in

each of his last two starts, the sixth time in his career he has won two straight decisions...has never had a three-game winning streak...is now 4-1 with a 2.76 ERA (9 er in 29.1 ip) over his last five starts after going 0-3 with a 7.50 ERA over his previous four starts...the three-game losing streak was the longest of his career.

DON'T WALK: Walked two batters in his last start, snapping his Oaklandrecord tying streak of 14 consecutive starts with one walk or fewer...shares the mark with Gil Heredia (May 29-August 11, 1999)...has walked just 10 batters over his last 15 starts and 94.1 innings (0.95 per nine innings)...is averaging 1.70 walks per nine innings for the season, which ranks third in the American League...is sixth in strikeout to walk ratio (3.94)...has walked 14 of the 199 left-handed batters he has faced but just 19 of the 524 righthanders.

ON THE BASES: Has four pickoffs, which is tied for sixth in the American
Leagueopponents have been successful in just 8 of 16 (50.0%) stolen
base attempts, which is tied for the fourth lowest percentage in the AL.

AGAINST THE CENTRAL: Is 6-1 with a 1.64 ERA (10 er in 55.0 ip) in eight starts against American League Central teams and 7-9 with a 4.81 ERA (64 er in 119.2 ip) in 20 starts against everyone else.

1.53 Gil Heredia, 1999 1.57 Joe Blanton, 2007

4.92

3 94

3.91

3.84

3 58

1.32

HOME AND AWAY: Is 7-4 with a 2.68 ERA (28 er in 94.0 ip) and .229 (80 1.70 Tommy Milone, 2012

for 350) opponents average in 14 starts at home compared to 6-6 with a 5.13 ERA (46 er in 80.2 ip) and .310 (103 for 332) opponents batting average in 14 starts on the road...has the ninth lowest home ERA in the American League and the sixth highest road ERA...has allowed 18 of his 24 home runs on the road.

NIGHT AND DAY: Is 10-5 with a 3.29 ERA (46 er in 126.0 ip) in 20 starts at night compared to 3-5 with a 5.18 ERA (28 er in 48.2 ip) in eight starts during the day...is tied for ninth in the American League in wins at night and tied for seventh in losses during the day.

RUN SUPPORT: Has received two runs of support or fewer in 14 of his 28 starts and is 4-8 with a 3.22 ERA (32 er in 89.1 ip) in those games...is 9-2 with a 4.43 ERA (42 er in 85.1 ip) in 14 starts with run support of three runs or more.

ROOKIE STARTERS: Is one of two A's rookies with at least 10 wins (Parker, 10)...this is the second time in Oakland history the A's have two rookies with 10 or more wins...the other time was in 2009 when Anderson had 11 and Cahill 10...rookies have 41 of the A's wins, which is three short of the Oakland record of 44 set in 2009...is one of two A's rookies with at least 20 games started (Parker, 26), marking the third time in Oakland history the A's have two rookies with 20 or more starts...the other times were 1978 (Keough 32, Johnson 30) and 2009 (Cahill 32, Anderson 30)...is one of four rookies currently in the starting rotation (Griffin, Parker, Straily)...this is the second time this year the A's have four rookies up and the least four the second time the year the A's have four rookies up and the second time the year the A's have four rookies up and the least four the least four the second time the year the A's have four rookies up and the second time the year the A's have four rookies up and the second time the year the A's have four rookies up and the second time the year the A's have four rookies up and the second time the year the A's have four rookies up and the second time the year the A's have four rookies up and the second time the year the A's have four rookies up and the second time the year the A's have four rookies up and the second time the year the A's have four rookies up and the second time the year the A's have four rookies up and the second time the year the A's have four rookies up and the second time the year the A's have four rookies up and the second time the year the A's have four rookies up and the second time the year the A's have four rookies up and the second time the year the A's have four rookies up and the second time the year the A's have four rookies up and the second time the year the A's have four rookies up and the second time the year the A's have four rookies up and the second time the year the A's have four ro

OAKLAND ROOKIE BESTS

TO WALK RATIO, SEASON

(min. 162 ip)

Brandon McCarthy, 2011

OAKLAND A'S FEWEST WALKS PER NINE INNINGS, SEASON

(min. 162 ip)

Catfish Hunter, 1974 Brandon McCarthy, 2011

Tommy Milone, 2012 Dan Haren, 2006

Rube Waddell, 1904

Chief Bender, 1909

- WINS Tommy Milone, 2012 13 12 Joe Blanton, 2005 Chris Codiroli, 1983 12 Brett Anderson, 2009 11 11 Tim Hudson, 1999 John Johnson, 1978 11 Steve McCatty, 1979 STRIKEOUTS 150 Brett Anderson, 2009 Rick Langford, 1977 141 132 Tim Hudson, 1999
- 130
 Tommy Milone, 2012

 116
 Joe Blanton, 2005
- 14 Jarrod Parker, 2012

in the rotation (August 3-6)...prior to that, the last time the A's had at least four rookies in the rotation was in 2009 when they did it from June 2 through the end of the season...is scheduled to make the 76th start by a rookie this year, which is the fourth most games started by rookie pitchers in Oakland history (116 in 2009, 93 in 1983, 82 in 1978).

LAST START: He won his second consecutive start in the A's 3-2 win over Baltimore last Friday in Oakland...allowed an unearned run in the third inning when Machado scored when Hardy reached on a two-out error by Donaldson...the A's scored twice in the fourth to give him a 2-1 lead but he allowed a home run to Davis to lead off the fifth and tie the game...Gomes had a RBI single in the fifth for the win.

MILONE vs. DETROIT: Was the winning pitcher in his only career appearance, an 11-4 A's win in Oakland May 11...allowed a run in the first inning when Jackson led off with a double and later scored on a double play...the A's came back with two in the bottom of the inning before he allowed an unearned run in the third on a Cabrera RBI double...retired each of the final 10 batters he faced.



KLAND A **HLETICS** Δ **Roster**

(as of September 10, 2012)

Oakland Athletics Baseball Company • 7000 Coliseum Way • Oakland, CA 94621 510-638-4900 • Public Relations Facsimile 510-562-1633 • www.oaklandathletics.com

NO	PITCHERS (17)	В			WT	BORN	BIRTHPLACE	RESIDENCE	NUMERICAL ROSTER
49	Brett Anderson	L			233	2-1-88	Midland, TX	Stillwater, OK	2 Cliff Pennington, SS 3 Mike Gallego, Coach
50	Grant Balfour	R			200	12-30-77	Sydney, Australia	Clearwater, FL	4 Coco Crisp, OF
54	Travis Blackley	L			205	11-4-82	Melbourne, Austrailia	Victoria, Australia	5 Stephen Drew, SS
13	Jerry Blevins	L			175	9-6-83	Johnson City, TN	Swanton, OH	6 Bob Melvin, Manager
60	Jesse Chavez	R R			160 217	8-21-83 6-30-87	Victorville, CA	Pomona, CA	8 Chip Hale, Coach 10 Daric Barton, 1B
48 62	Ryan Cook Sean Doolittle	к L			217	9-26-87	Clovis, CA Rapid City, SD	Clovis, CA Tabernacle, NJ	11 Jarrod Parker, RHP
65	Pedro Figueroa	L				11-23-85	Santo Domingo, D.R.	Santo Domingo, D.R.	12 Collin Cowgill, OF
64	A.J. Griffin	R			230	1-28-88	El Cajon, CA	El Cajon, CA	13 Jerry Blevins, LHP
32	Brandon McCarthy	R			200	7-7-83	Glendale, CA	Dallas, TX	14 George Kottaras, C 15 Seth Smith, OF
53	Jim Miller	R			200	4-28-82	Randolph, NJ	Virginia Beach, VA	16 Josh Reddick, OF
57	Tommy Milone	L	Ι	6-0	205	2-16-87	Saugus, CA	Agua Dulce, CA	17 Adam Rosales, IF
40	Pat Neshek	S	R	6-3	210	9-4-80	Madison, WI	Brooklyn Park, MN	18 Brandon Hicks, IF 19 Jemile Weeks, IF
11	Jarrod Parker	R			195	11-24-88	Fort Wayne, IN	Bluffton, IN	20 Josh Donaldson, IF
66	Tyson Ross	R			230	4-22-87	Berkeley, CA	Oakland, CA	22 Chris Carter, 1B
58	Evan Scribner	R			190	7-19-85	New Milford, CT	Washington Depot, CT	30 Chili Davis, Coach
67	Dan Straily	R			215	12-1-88	Redlands, CA	Springfield, OR	31 Jonny Gomes, OF 32 Brandon McCarthy, RHP
NO 14	CATCHERS (2)	B			WT	BORN	BIRTHPLACE	RESIDENCE	36 Derek Norris, C
14 36	George Kottaras Derek Norris	L R			202 210	5-10-83 2-14-89	Scarborough, ONT Goddard, KS	Scottsdale, AZ	37 Brandon Moss, 1B/OF
NO	INFIELDERS (9)	B			WT	BORN	BIRTHPLACE	Goddard, KS RESIDENCE	40 Pat Neshek, RHP 41 Curt Young, Coach
10	Daric Barton	ь Г			204	8-16-85	Springfield, VT	Corona, CA	41 Curt Foung, Coach 44 Rick Rodriguez, Coach
22	Chris Carter	R			244	12-18-86	Redwood City, CA	Las Vegas, NV	46 Tye Waller, Coach
20	Josh Donaldson	R			221	12-8-85	Pensacola, FL	Daphene, AL	48 Ryan Cook, RHP
5	Stephen Drew	L			190	3-16-83	Hahira, GA	Valdosta, GA	49 Brett Anderson, LHP 50 Grant Balfour, RHP
18	Brandon Hicks	R	R	6-2	200	9-14-85	Houston, TX	Pasadena, CA	52 Yoenis Céspedes, OF
37	Brandon Moss	L	R	6-0	210	9-16-83	Monroe, GA	Loganville, GA	53 Jim Miller, RHP
2	Cliff Pennington	S		5-10	193	6-15-84	Corpus Christi, TX	Missouri City, TX	54 Travis Blackley, LHP 57 Tommy Milone, LHP
17	Adam Rosales	R			195	5-20-83	Chicago, IL	Phoenix, AZ	57 Forming Millone, Effr
19	Jemile Weeks	S	R		161	1-26-87	Orlando, FL	Altamonte Springs, FL	60 Jessee Chavez, RHP
NO	OUTFIELDERS (6	-			WT	BORN	BIRTHPLACE	RESIDENCE	62 Sean Doolittle, LHP
52 12	Yoenis Céspedes Collin Cowgill	R R			210 184	10-18-85 5-22-86	Granma, Cuba	Santiago, D.R.	64 A.J. Griffin, RHP 65 Pedro Figueroa, LHP
4	Coco Crisp	S	R		184	3-22-80 11-1-79	Lexington, KY Los Angeles, CA	Lexington, KY Rancho Mirage, CA	66 Tyson Ross, RHP
31	Jonny Gomes	R			223	11-22-80	Petaluma, CA	Scottsdale, AZ	67 Dan Straily, RHP
16	Josh Reddick	L			180	2-19-87	Savannah, GA	Guyton, GA	98 Casey Chavez, Bullpen
15	Seth Smith	L			210	9-30-82	Jackson, MS	Brandon, MS	ALPHABETICAL ROSTER
NO	DISABLED LIST ((7) B	ſ	г нт	WT	BORN	BIRTHPLACE	RESIDENCE	49 Brett Anderson, LHP
51	*Dallas Braden	L			185	8-13-83	Phoenix, AZ	Stockton, CA	50 Grant Balfour, RHP 10 Daric Barton, 1B
38	*Andrew Carignan			5-11	233	7-23-86	New London, CT	Norwich, CT	10 Daric Barton, 1B 54 Travis Blackley, LHP
33	*Joey Devine	R			235	9-19-83	Junction City, KS	Roswell, GA	13 Jerry Blevins, LHP
7	Brandon Inge	R		5-11	188	5-19-77	Lynchburg, VA	Saline, MI	22 Chris Carter, 1B
77	Jordan Norberto	L			195	12-8-86	Nagua, D.R.	Nagua, D.R.	52 Yoenis Céspedes, OF 98 Casey Chavez, Bullpen
29	*Scott Sizemore	R L		6-0 5-10	185	1-4-85 5-22-86	Virginia Beach, VA	Chesapeake, VA	60 Jessee Chavez, RHP
	Eric Sogard cates 60-day disabled		г	5-10	188	3-22-80	Phoenix, AZ	Phoenix, AZ	48 Ryan Cook, RHP
	RESTRICTED LIS		Т	тн т	wт	BORN	BIRTHPLACE	RESIDENCE	12 Collin Cowgill, OF 4 Coco Crisp, OF
	Bartolo Colón	R (1)		5-11		5-24-73	Alta Mira, D.R.	Puerto Plata, D.R.	30 Chili Davis, Coach
							,		20 Josh Donaldson, IF
NO	MINORS (3)	В	ſ	НТ	WT	BORN	BIRTHPLACE	RESIDENCE	62 Sean Doolittle, LHP
64	Jermaine Mitchell	L	Ι	6-0	216	11-2-84	Naples, TX	Daingerfield, TX	5 Stephen Drew, SS 65 Pedro Figueroa, LHP
47	Brad Peacock	R			175	2-2-88	Palm Beach, FL	West Palm Beach, FL	3 Mike Gallego, Coach
23	Michael Taylor	R	F	6-5	256	12-19-85	Cheverly, MD	Apopka, FL	31 Jonny Gomes, OF
									64 A.J. Griffin, RHP 8 Chip Hale, Coach
	NAGER: 6 Bob Mely			2 M.L	- C-11	and (Thind I	Desa) 9 Chin Hala (Dena	h) 44 Disle De duisses	18 Brandon Hicks, IF
							Base), 8 Chip Hale (Benc	cn), 44 Kick Kodriguez	14 George Kottaras, C
	pen), 46 Tye Waller (LPEN CATCHER:				i i oul	is (i itening			32 Brandon McCarthy, RHP
	INERS: Nick Papare				an Sel	nulman			6 Bob Melvin, Manager 53 Jim Miller, RHP
	ENGTH & CONDI								57 Tommy Milone, LHP
	SAGE THERAPIS				1				37 Brandon Moss, 1B/OF 40 Pat Neshek, RHP
	IPMENT MANAG				1.				40 Pat Neshek, RHP 36 Derek Norris, C
	VELING SECRETA			-	bito.				11 Jarrod Parker, RHP
VID	EO COORDINATO	R: Adar	n R	hoden.					2 Cliff Pennington, SS
									16 Josh Reddick, OF 44 Rick Rodriguez, Coach
				Pi	onu	nciation	Guide		17 Adam Rosales, IF
Andr	ew Carignan CA	ARE-uh	gan			Geor	ge Kottaras koh-T	AIR-is	66 Tyson Ross, RHP
		-EHN-e			-des		ny Milone muh-I		58 Evan Scribner, RHP 15 Seth Smith, OF
		r-TOE-1					n Rosales ro-SA		67 Dan Straily, RHP
		ıy-A-go					Sogard SO-ga		46 Tye Waller, Coach
		OMES					e Weeks juh-M		19 Jemile Weeks, IF 41 Curt Young, Coach
							0		

2012 Oakland A's



Supplemental Bios

includes bios for:

Travis Blackley, Yoenis Céspedes, Jesse Chavez, Stephen Drew, Brandon Hicks, Brandon Inge, George Kottaras and Pat Neshek

The entire A's Media Guide, including these bios, is available at

http://pressbox.oaklandathletics.com

TRAVIS BLACKLEY

54

LEFT-HANDED PITCHER

Height/Weight: 6-3 / 200Bats/Throws: Left / LeftBirthdate: November 4, 1982Opening Day Age: 29Birthplace/Resides: Melbourne, Australia / Melbourne, AustraliaMajor League Service: 1 year, 42 daysObtained: Claimed off waivers from San Francisco, May 15, 2012Contract Status: First year of a one-year contract through 2012.

CAREER HIGHLIGHTS

The 29-year-old southpaw returns to the United States after pitching in South Korea during the 2011 season...last played in the San Francisco organization in 2007, making 28 starts for Fresno...also played in parts of two seasons with Tacoma in 2004 and 2006...has represented Australia in the World Baseball Classic in 2007 and pitched in the Australian Baseball League this past offseason...pitched for the World team in the MLB Futures Game at U.S. Cellular Field in 2003, the same year he was named the Texas League Pitcher of the Year in 2003 after leading the league with 17 wins.

2011 HIGHLIGHTS

Pitched for the KIA Tigers of the Korean Baseball Organization...appeared in 25 games with the Tigers, including 22 starts, and posted a 7-5 record with a 3.48 ERA.

CAREER

2010—Pitched in four different leagues...including 15 appearances, four starts, for the Sacramento River Cats.

2009—Pitched for the Reno Aces in their inaugural season...recorded 101 strikeouts in 111.1 innings... went 4-7 with a 4.85 ERA over 38 games, 12 starts.

2008—Made his first 21 appearances of the season as a starter for Triple-A Lehigh Valley, going 5-9 with a 5.47 ERA...was 0-1 with a 5.02 ERA in seven relief appearances...struck out a season-high nine batters April 7 at Pawtucket, suffering the loss by allowing four runs on four hits with a walk over 5.0 innings...earned his first win of the season June 3 at Indianapolis, allowing one run on six hits over 6.0 innings with a walk and five strikeouts...tossed a season-high 8.0 innings June 19 at Charlotte to earn the victory, allowing two runs off five hits with four walks and six strikeouts...went 2-3 with a 4.24 ERA in 12 games, 10 starts, for Aguilas in the Mexican Winter League...struck out 55 and walked 19.

2007—Had a 3.67 ERA in 24 of his 28 starts for Triple-A Fresno...had a 16.34 ERA in the other four... pitched at least 6.0 innings in 19 of his 28 starts...was recalled by San Francisco Sept. 21 and made two starts for the Giants...collected his first big league hit Sept. 29 at Los Angeles (NL) off Chad Billingsley.

2006—Pitched at least 6.0 innings in 13 of his 25 starts and allowed two earned runs or less in 14 of the 25 for Double-A San Antonio...promoted to Triple-A Tacoma Aug. 19 and made two starts...finished the year by allowing one hit over 6.0 innings Aug. 31 vs. Salt Lake.

2005—Had surgery Feb. 8 to repair two small tears in the labrum of his left shoulder (Dr. Lewis Yocum)...spent the entire season on the disabled list.

2004—Led Triple-A Tacoma in wins and strikeouts...named Pacific Coast League Pitcher of the Week for the week of May 21-27...recalled by Seattle July 1 and won his Major League debut that night against Texas...allowed four runs on six hits in 5.2 innings...optioned to Tacoma Aug. 1...ended the season on the DL (left shoulder tendinitis).

2003—Named the Texas League Pitcher of the Year after leading the league in wins...also ranked second in ERA and fourth in strikeouts and innings....his 17 wins were the most by a Texas League pitcher since 1978, when Jeff Reardon of the Jackson Mets won 17...had a season-high 11 strikeouts June 2 vs. Arkansas...participated in the Texas League All-Star Game and was named to the postseason All-Star Team...pitched for the World squad in the 2003 MLB Futures Game on July 15 at U.S. Cellular Field... named Seattle's Minor League Pitcher of the Year and received the 2003 John Ellis Award for his community involvement.

2002—Finished second among Seattle minor leaguers in strikeouts for Single-A San Bernardino…had a career-high 14 strikeouts July 19 against San Jose in 8.0 innings pitched.

2001—Began his professional career with Rookie League Everett and held opponents to a .211 batting average...had a season-high 13 strikeouts July 23 at Tri-Cities in 7.0 innings pitched.

PERSONAL/MISCELLANEOUS

Travis Jarrod Blackley...graduated from Cheltenham High School (Cheltenham, Australia).

	LIFETIME PITCHING RECORD																			
Year	Club	w	L	ERA	G	GS	CGS	SHO	sv	IP	н	R	ER	HR	HB	BB	IBB	so	WP	BK
2001	Everett	6	1	3.52	14	14	0	0	0	78.2	60	34	29	7	1	29	0	90	3	(
2002	San Bernardino	5	9	3.49	21	20	1	0	0	121.1	102	52	47	11	7	44	0	152	11	2
2003	San Antonio	17	3	2.61	27	27	0	0	0	162.1	125	55	47	11	6	62	0	144	9	2
2004	Tacoma	8	6	3.83	19	18	2	2	0	110.1	100	49	47	14	3	47	0	80	9	3
	SEATTLE	1	3	10.04	6	6	0	0	0	26.0	35	31	29	9	1	22	0	16	3	1
2005									(lı	njured –	- Did N	lot Pit	ch)							
2006	San Antonio	8	11	4.06	25	25	0	0	Ò	144.0	139	77	65	18	15	45	2	100	11	1
	Tacoma	1	1	4.09	2	2	0	0	0	11.0	10	5	5	2	0	5	0	5	0	0
2007	Fresno	10	8	4.66	28	28	0	0	0	162.1	156	87	84	21	7	68	0	121	14	1
	SAN FRANCISCO	0	0	7.27	2	2	0	0	0	8.2	10	7	7	2	0	5	0	5	0	1
2008	Lehigh Valley	5	10	5.41	28	21	0	0	0	123.0	132	75	74	15	6	59	1	87	11	0
2009	Reno	4	7	4.85	38	12	0	0	0	111.1	133	65	60	11	7	38	1	101	7	1
2010	Buffalo	0	0	8.53	4	0	0	0	0	6.1	6	6	6	2	0	7	0	4	2	0
	Chihuahua (Mex)	0	1	15.88	2	1	0	0	0	5.2	10	10	10	0	0	5	0	4	4	0
	Sacramento	2	1	2.52	15	4	0	0	0	35.2	31	10	10	2	2	22	1	35	1	1
	Stockton	0	0	1.80	2	2	0	0	0	5.0	3	1	1	0	0	0	0	2	2	0
2011	Kia (Korea)	7	5	3.48	25	22	1	1	0	126.2	120	59	49	13	3	62	0	115	12	3
AL To	tals	1	3	10.04	6	6	0	0	0	26.0	35	31	29	9	1	22	0	16	3	1
NL To	tals	0	0	7.27	2	2	0	0	0	8.2	10	7	7	2	0	5	0	5	0	1
ML To	tals	1	3	9.35	8	8	0	0	0	34.2	45	38	36	11	1	27	0	21	3	2

CAREER TRANSACTIONS

2000 — Signed by the Seattle Mariners organization as a non-drafted free agent, October 29. **2005** — On the disabled list, March 3 to October 30. **2007** — Traded to the San Francisco Giants for outfielder Jason Ellison, April 1. Selected by the Philadelphia Phillies in the Rule 5 draft, December 6. **2008** — Elected free agency, October 14; signed by the Arizona Diamondbacks, December 19. **2009** — Elected free agency, October 5. **2010** — Signed by the New York Mets to a minor league contract, March 6. Released, May 1; signed by the Oakland Athletic to a minor league contract, February 19. Claimed off waivers by the Oakland Athletics, May 15.

	WORLD BASEBALL CLASSIC RECORD																			
Year	Club	W	L	ERA	G	GS	CG	SHO	sv	IP	н	R	ER	HR	HB	BB	IBB	so	WP	BK
2009	Australia	0	0	1.59	1	1	0	0	0	5.2	5	1	1	0	0	2	0	4	0	1

	VS. THE AMERICAN LEAGUE														
2011 ERA	W	L	S	G	IP	ER	CAREER vs. TEAM	ERA	W	L	S	G	IP	ER	
_	0	0	0	0	0.0	0	Cleveland	31.50	0	1	0	1	2.0	7	
_	0	0	0	0	0.0	0	Los Angeles	8.31	0	0	0	1	4.1	4	
_	0	0	0	0	0.0	0	Oakland	9.00	0	1	0	2	9.0	9	
_	0	0	0	0	0.0	0	Texas	6.35	1	0	0	1	5.2	4	
_	0	0	0	0	0.0	0	Toronto	9.00	0	1	0	1	5.0	5	

			\	/S.	TH	E١	NATIONA	LLE	٩G	UE				
2011							CAREER							
ERA	W	L	S	G	IP	ER	vs. TEAM	ERA	W	L	S	G	IP E	R
-	0	0	0	0	0.0	0	Cincinnati	3.60	0	0	0	1	5.0	2
-	0	0	0	0	0.0	0	Los Angeles	12.27	0	0	0	1	3.2	5

				Μ	ON	TH	ILY BRE	AKDO	WI	N			
2011							CAREER						
ERA	W	L	S	G	IP	ER	by MONTH	ERA	W	L	S	G	IP ER
_	0	0	0	0	0.0	0	July	10.04	1	3	0	6	26.0 29
-	0	0	0	0	0.0	0	September	7.27	0	0	0	2	8.2 7

				P	ITC	HI	NG BREA	KDO	W					
2011							CAREER							
ERA	W	L	S	G	IP	ER	by CATEGORY	ERA	W	L	S	G	IP	ER
_	0	0	0	0	0.0	0	Home	8.15	1	1	0	4	17.2	16
_	0	0	0	0	0.0	0	Road	10.59	0	2	0	4	17.0	20
_	0	0	0	0	0.0	0	Day	6.00	1	0	0	3	15.0	10
_	0	0	0	0	0.0	0	Night	11.90	0	3	0	5	19.2	26
_	0	0	0	0	0.0	0	Pre-All Star	7.59	1	1	0	2	10.2	9
_	0	0	0	0	0.0	0	Post-All Star	10.13	0	2	0	6	24.0	27
_	0	0	0	0	0.0	0	Starter	9.35	1	3	0	8	34.2	36
_	0	0	0	0	0.0	0	Reliever	_	0	0	0	0	0.0	0

YOENIS CÉSPEDES

52

OUTFIELDER

Height/Weight: 5-10 / 210Bats/Throws: Right / RightBirthdate: October 18, 1985Opening Day Age: 26Birthplace/Resides: Granma, Cuba / Santiago, Dominican Republic

Major League Service: None Obtained: Signed as a non-drafted free agent, March 3, 2012

Contract Status: First year of a four-year contract through 2015.

CAREER HIGHLIGHTS

Played for Granma in Cuba's Serie Nacional for eight seasons before defecting to the Dominican Republic following the 2010-11 season...batted .323 (668-for-2069) with 145 home runs and 464 RBI in 528 games over his final six seasons...added 119 doubles and 14 triples for a .604 slugging percentage...has a .565 career slugging percentage, which ranks ninth all-time in Cuba...had 177 career home runs...led the league in runs (89) and RBI (99) and tied for the league lead in home runs (33), while batting .333 in 90 games during his final season in 2010-11...played for Cuba in the 2009 World Baseball Classic and hit .458 with two home runs and five RBI in six games...led Cuba's Series Nacional in runs scored in 2006-07 (79) and 2005-06 (89).

2011 HIGHLIGHTS

Played for Aguilas Cibaenas during the Dominican Winter League playoffs and batted .143 with one double, one home run and two RBI in nine games...did not walk and struck out 10 times.

BALLP	ARK B	RE.	AK	DO	W	N	
	ERA	W	L	S	G	IP	ER
Angel Stadium	8.31	0	0	0	1	4.1	4
AT&T Park	3.60	0	0	0	1	5.0	2
Dodger Stadium	12.27	0	0	0	1	3.2	5
O.co Coliseum	13.50	0	1	0	1	4.0	6
Rogers Centre	9.00	0	1	0	1	5.0	5
Safeco Field	9.95	1	1	0	3	12.2	14

	FIELD	NG	STA	TIST	ICS	3	
Pitcher							
Year	Pct.	G	PO	Α	Е	TC	DP
2004	1.000	6	2	4	0	6	0
2007	_	2	0	0	0	0	0
Totals	1.000	8	2	4	0	6	0

BLACKLEY'S CAREER BESTS

Low Hit Complete Game: None Innings Pitched: 5.2, July 1, 2004 at Texas Strikeouts: 5 (twice), last: September 23, 2007 vs. Cincinnati

Longest Winning Streak: 1, July 1, 2004 Longest Losing Streak: 3, July 7, 2004 to present Longest Scoreless Streak: 6.0, September 23 to 29, 2007

CAREER

2010-11—Led Cuba's Serie Nacional in runs (89) and RBI (99), tied for the lead in home runs (33), ranked fifth in slugging (.667) and tied for 10th in hits (118)...the 33 home runs are a league record...named to the All-Star Game but did not appear in the game...hit .368 against left-handed pitching compared to .325 against right-handers...22 of his 33 home runs came with runners on base...including three grand slams...hit three home runs Dec. 15 against Guantanamo...also had three two-homer games...tallied 10 outfield assists... batted .222 with two home runs and eight RBI in 13 postseason games.

OAKLAND A'S CUBAN-BORN PLAYERS

Bert Campaneris Jose Canseco Ozzie Canseco Tito Fuentes Orlando Gonzalez George Lauzerique Marty Martinez Ariel Prieto Diego Segui Jose Tartabull

2009-10—Played for Cuba in the 2009 World Baseball Classic and hit .458 with two home runs and five RBI in six games...added a double and three triples and scored five runs...was also a member of Cuba's World Cup team and hit .214 with a home run and three RBI in 10 games...in Cuba, ranked third in the league in runs (87), eighth in home runs (22), ninth in slugging (.617) and 10th in hits (118)...batted .316 with eight home runs in 79 at bats

against left-handed pitching compared to .354 with 14 home runs in 263 at bats against right-handers... had a pair of two-homer games...connected for a grand slam Nov. 29 against Cienfuegos...had 10 assists as an outfielder...also appeared in two games at shortstop.

2008-09—Tied for third in Cuba's Serie Nacional in home runs (24), tied for fourth in runs (83), ranked ninth in RBI (76) and 10th in slugging (.601)...hit .358 against left-handed pitching compared to .314 against right-handers...hit three home runs Feb. 5 against Guantanamo...also had two two-homer games...collected 11 assists as an outfielder.

2007-08—Ranked second in Cuba's Serie Nacional in home runs (26), tied for third in RBI (78) and tied for fourth in runs (82)...went 0 for 3 in the All-Star Game...hit .306 against left-handed pitching compared to .279 against right-handers...16 of his 26 home runs came with runners on base...including two grand slams...had four two-homer games...tallied 14 outfield assists.

2006-07—Ranked first in Cuba's Serie Nacional in runs (79), tied for third in home runs (17), tied for fourth in stolen bases (15) and RBI (66), fifth in doubles (24), tied for fifth in hit by pitches (14) and sixth in slugging (.541)...went 3 for 4 with a RBI in the All-Star Game to help Orientales to a 2-0 win over Occidentales...hit .359 with five home runs in 78 at bats against left-handed pitching compared to .286 with 12 home runs in 262 at bats against right-handers...had 13 assists in 78 games as an outfielder... also appeared in one game at shortstop.

2005-06—Ranked first in Cuba's Serie Nacional in runs (89), second in home runs (23), fourth in slugging (.649), fifth in RBI (78), tied for sixth in hits (119), tied for seventh in doubles (24)...went 0 for 2 in the All-Star Game...hit .417 against left-handed pitching compared to .333 against right-handers... connected for two two-homer games...belted a grand slam April 22 against Holguin...had eight outfield assists...hit .167 with a home run and four RBI in nine postseason games.

PERSONAL/MISCELLANEOUS

Yoenis Céspedes Milanés...his mother, Estela, pitched for Cuba in the 2000 Summer Olympics.

					LI	FET	IME	PL/	AYIN	IG R	ECO	ORD	1							
Year	Club A	AVG.	G	AB	R	Н	2B	3B	HR	RBI	SH	SF	HP	BB	SO	SB	CS	SLG	OBP	Е
2003	Granma (Cuba)							(Statis	tics no	t avai	lable)								
2004	Granma (Cuba)							(Statis	tics no	t avai	lable)								
2005	Granma (Cuba)	.351	88	339	89	119	24	4	23	78	0	2	13	44	53	8	3	.649	.442	10
2006	Granma (Cuba)	.303	89	340	79	103	24	3	17	66	1	3	14	42	53	15	10	.541	.409	4
2007	Granma (Cuba)	.284	89	366	82	104	16	2	26	78	0	3	2	32	50	4	4	.552	.342	9
2008	Granma (Cuba)	.323	85	328	83	106	19	0	24	76	0	6	10	43	40	15	0	.601	.411	6
2009	Granma (Cuba)	.345	87	342	87	118	19	4	22	67	0	1	7	42	45	5	3	.617	.426	4
2010	Granma (Cuba)	.333	90	354	89	118	17	1	33	99	0	3	7	49	40	11	3	.667	.424	5

CAREER TRANSACTIONS

2012 — Signed by the Oakland Athletics organization as a non-drafted free agent, March 3.

				WO	RLD	BA	SE	BAL	L C	LAS	SIC	RE	COR	D						
Year	Club	AVG.	G	AB	R	н	2B	3B	HR	RBI	SH	SF	HP	BB	SO	SB	cs	SLG	OBP	Е
2009	Cuba	.458	6	24	5	11	1	3	2	5	0	0	1	1	4	0	1	.412	.316	1

JESSE CHAVEZ

60

RIGHT-HANDED PITCHER

Height/Weight: 6-2 / 160	Bats/Throws: Right / Right
Birthdate: August 21, 1983	Opening Day Age: 28
Birthplace/Resides: Victorville,	California / Pomona, California
Major League Service: 2 years,	65 days
Obtained: Acquired from Toront	to for cash considerations, August 24,
2012	
Contract Status: First year of a	one-year contract through 2012.

CAREER HIGHLIGHTS

Has pitched in 143 games over the last four seasons with Pittsburgh (2008-09), Atlanta (2010) and Kansas City (2010-11)...spent the entire 2009 and 2010 seasons in the majors...led the Pirates and all Major League rookies with 73 appearances in 2009...was named pitcher of the year at Indianapolis in 2008 after logging a team-leading 14 saves in 51 relief appearances...was selected by Pittsburgh Aug. 27 of that year and made his Major League debut that afternoon.

2011 HIGHLIGHTS

Appeared in four games at the Major League level with Kansas City, allowing runs in three of his four outings...spent most of the season at Triple-A Omaha serving at the team's closer...saved 16 games in 21 opportunities...over the months of June and July saw his best success, recording a eight saves and 0.92 ERA...from May 31-Aug. 10, he allowed runs in only two of 21 outings...did not blow a save until his 15th outing of the season...did not allow a run in his first nine outings at Omaha, totalling 13.2 innings...played in the Mexican Winter League, posting a 0-1 record with a 3.38 ERA and one save in 17 relief appearances.

CAREER

2010—Was acquired from the Atlanta Braves July 31 with outfielder Gregor Blanco and minor league left-handed pitcher Tim Collins in exchange for outfielder Rick Ankiel, right-handed pitcher Kyle Farnsworth and cash considerations...finished strong for the Royals, posting a 1.74 ERA over his final nine relief appearances, holding batters to a .167 average over that span...appeared in 28 games for the Braves and 23 for the Royals...combined to 5-5 with a 5.89 ERA.

2009—Spent first full season in the Major Leagues and led the Pirates staff with 73 appearances...led all Major League rookies in appearances...made seven straight scoreless appearances from May 14-25 (7.0 ip)...recorded his first Major League plate appearance, striking out Aug. 18 vs. Milwaukee...picked up first Major League win Sept. 6 against St. Louis (4.1 ip, 8 h, 5 er, 3 bb, 4 so)...finished the season making four straight scoreless appearances (4.2 ip).

2008—Spent the majority of season with Triple-A Indianapolis and was named the club's Pitcher-of-the-Year...established a career high in appearances and converted his team-high 14 saves in 19 opportunities...ranked ninth in the International League in saves...held right-handed hitters to a .177 (25-for-141) batting average and two home runs while left-handed batters hit .282 (33-for-117) with six home runs... was scored upon just twice in his first 11 games with Indy and had a 1.40 ERA...struck out at least one batter in 15 consecutive games from June 25 to Aug. 6 (26 so in 19.2 ip)...was selected by Pittsburgh Aug. 27 and made his Major League debut that afternoon against Chicago (NL) at PNC Park...retired each of the three batters he faced...was scored upon in four straight games (5 er in 4.1 ip) with Bucs after his first outing...surrendered a walk-off grand slam to Ryan Braun and suffered his first big league loss Sept. 25 at Milwaukee...ended the season with back-to-back scoreless outings...was scored upon just three times, and struck out 11 batters, in his last 10 games (9.2 ip)...went 0-for-2 in save situations with the Pirates and allowed three of his five inherited runners to score...held left-handed batters to a .217 (5-for-23) average while right-handed batters hit .395 (15-for-38)...participated in the Dominican Winter League and went 2-1 with a 5.54 ERA in 13 appearances with Gigantes del Cibao.

2007—Spent his first full season with Indianapolis...ranked second on the team in appearances...made 45 of his 46 appearances in relief...was scored upon in five of first six appearances...was scored upon once in eight appearances (2 er in 16.2 ip) from April 28-May 19...surrendered just one home run in final 29 appearances (52.0 ip)...went 1-2 with four saves and a 6.00 ERA (8 er in 12.0 ip) in 11 appearances for the Phoenix Desert Dogs during the Arizona Fall League.

2006—Went 4-6 with four saves and a 4.38 ERA in 51 appearances with three different minor league teams...began the season with the Rangers Double-A affiliate at Frisco...tossed 2.0 hitless frames and earned his first save April 19 vs. San Antonio...lost each of his first four decisions from April 13 to May 21...was scored upon just once in a six-game stretch from May 24 to June 7 (1 er in 10.0 ip)... was promoted to Triple-A Oklahoma July 28 and made his lone appearance July 29...was acquired by the Pittsburgh organization July 31 and was assigned to Indianapolis...participated in the Arizona Fall League and went 3-0 with four saves and a 0.64 ERA in 12 relief appearances with Grand Canyon...was named to Arizona Fall League's All-Prospect Team for his efforts.

2005—Split season between Single-A Bakersfield and Frisco and went 4-3 with a 4.65 ERA in 42 relief appearances...held opponents to a .182 average while pitching with Bakersfield...made four straight scoreless outings to begin the season (10.2 ip)...earned his two saves April 23 vs. Inland Empire and May 13 vs. Visalia...gave up three runs in final appearance with Bakersfield May 20 at Stockton, raising his ERA from 1.29 to 2.22...was promoted to Frisco May 23 and made Double-A debut May 25 at Arkansas, where he allowed one run in 2.2 ip...picked up his first win June 27 vs. Tulsa...earned victories in back-to-back outings June 27 and 30 and again Aug. 5 and 7...recorded a 0.71 ERA in his final five appearances and was not charged with an earned run in his last 8.1 innings...allowed three grand slams, the most by any pitcher in the Texas League.

2004—Spent the entire season with Single-A Clinton, his last year used primarily as a starter...ranked second on the staff in starts and third in innings pitched and strikeouts...tossed 4.0 innings of scoreless relief and picked up win in first appearance April 8 at Wisconsin...went 2-0 with a 3.94 ERA in his first relief outings...won three straight decisions from April 17 to May 6...suffered five straight losses from July 11 to Aug. 6.

2003—Spent his first professional season with Spokane, Texas' entry in the Northwest League...recorded victories July 6 vs. Yakima and July 27 vs. Eugene...earned his lone save Aug. 26 at Boise.

PERSONAL/MISCELLANEOUS

Jesse David Chavez...married with one child...graduated from AB Miller High School in Fontana, Calif....attended Riverside (CA) Community College.

					L	IFE	TIM	E Pl'	ГСН	ING F	RECO	ORD	1							
Year	Club	w	L	ERA	G	GS	CG	SHO	sv	IP	н	R	ER	HR	HB	BB	IBB	SO	WP	BK
2003	Spokane	2	2	4.55	17	8	0	0	1	55.1	63	30	28	5	7	31	0	48	4	0
2004	Clinton	6	10	4.68	27	22	0	0	0	123.0	148	75	64	8	3	35	1	96	4	0
2005	Bakersfield	0	0	2.22	11	0	0	0	2	24.1	16	6	6	2	0	9	0	31	1	0
	Frisco	4	3	5.68	31	0	0	0	1	57.0	71	43	36	10	2	25	2	27	7	0
2006	Frisco	2	5	4.42	38	0	0	0	4	59.0	54	33	29	5	2	28	3	70	7	0
	Oklahoma City	0	0	4.50	1	0	0	0	0	2.0	3	1	1	0	0	0	0	3	0	0
	Indianapolis	2	1	4.24	12	0	0	0	0	17.0	18	9	8	0	0	9	1	15	0	0
2007	Indianapolis	3	3	3.92	46	1	0	0	2	80.1	94	41	35	4	1	17	1	65	3	0
2008	Indianapolis	2	6	3.80	51	0	0	0	14	68.2	58	30	29	8	0	22	4	70	6	0
	PITTSBURGH	0	1	6.60	15	0	0	0	0	15.0	20	11	11	2	0	9	2	16	2	0
2009	PITTSBURGH	1	4	4.01	73	0	0	0	0	67.1	69	33	30	11	1	22	3	47	5	0
2010	ATLANTA	3	2	5.89	28	0	0	0	0	36.2	40	24	24	6	1	12	3	29	0	0
	KANSAS CITY	2	3	5.88	23	0	0	0	0	26.0	29	20	17	5	0	11	4	16	2	0
2011	Omaha	2	4	3.75	45	0	0	0	16	57.2	63	30	24	6	0	16	3	54	4	0
	KANSAS CITY	0	0	10.57	4	0	0	0	0	7.2	12	9	9	3	0	5	0	8	0	0
AL To	tals	2	3	6.95	27	0	0	0	0	33.2	41	29	26	8	0	16	4	24	2	0
NL To	tals	4	7	3.64	116	0	0	0	0	119.0	129	68	65	19	2	43	8	92	7	0
ML To	otals	6	10	5.36	143	0	0	0	0	152.2	170	97	91	27	2	59	12	116	9	0

CAREER TRANSACTIONS

2001 — Selected by the Chicago Cubs organization in the 39th round of the First-Year Player Draft, did not sign. 2002 — Selected by the Texas Rangers organization in the 42nd round of the First-Year Player Draft, signed May 17, 2003.
 2006 — Traded to the Pittsburgh Pirates for pitcher Kip Wells, July 31. 2009 — Traded to the Tampa Bay Rays for infielder Akinori Iwamura, November 3. Traded to the Atlanta Braves for pitcher Rafael Soriano, December 11. 2010 — Traded to the Kansas City Royals with outfielder Gregor Blanco and pitcher Tim Collins for outfielder Rick Ankiel and pitcher Kyle Farnsworth, July 31. 2011 — Claimed off waivers by the Toronto Blue Jays, October 21. 2012 — Traded to the Oakland Athletics for cash considerations, August 24.

			V	<u>′S.</u>	TH	ΕA	MERICA	N LE	AG	UE				
2011							CAREER							
ERA	W	L	S	G	IP	ER	vs. TEAM	ERA	W	L	S	G	IP	EF
_	0	0	0	0	0.0	0	Baltimore	9.00	0	0	0	1	1.0	
_	0	0	0	0	0.0	0	Boston	_	0	0	0	0	0.0	1
36.00	0	0	0	1	1.0	4	Chicago	3.72	1	0	0	5	9.2	,
7.36	0	0	0	1	3.2	3	Cleveland	3.60	0	1	0	8	10.0	,
_	0	0	0	0	0.0	0	Detroit	11.25	0	1	0	6	8.0	1
_	0	0	0	0	0.0	0	Kansas City	0.00	0	0	0	1	1.0	
_	0	0	0	0	0.0	0	Los Angeles	6.75	0	1	0	2	1.1	
18.00	0	0	0	1	1.0	2	Minnesota	6.43	0	0	0	5	7.0	
_	0	0	0	0	0.0	0	New York	0.00	0	0	0	1	2.0	
_	0	0	0	0	0.0	0	Oakland	0.00	1	0	0	2	3.0	
0.00	0	0	0	1	2.0	0	Seattle	0.00	0	0	0	2	3.0	
_	0	0	0	0	0.0	0	Tampa Bay	0.00	0	0	0	1	1.0	
_	0	0	0	0	0.0	0	Texas	40.50	0	0	0	1	0.2	
-	0	0	0	0	0.0	0	Toronto	-	0	0	0	0	0.0	
			١	/S.	TH	E١	NATIONAL	_ LE/	٩G	UE				
2011			١	/S.	TH	E١	VATIONAI CAREER	_ LE/	٩G	UE				
2011 ERA	W	L	s	G	IP		CAREER vs. TEAM	ERA	w	L	S	G	IP	
	0	0	S 0	G 0	IP 0.0		CAREER vs. TEAM Arizona	ERA 9.00	W 0	L 0	S 0	4	6.0	
	0 0		S 0 0	G 0 0	IP 0.0 0.0	ER	CAREER vs. TEAM Arizona Atlanta	ERA 9.00 0.00	W 0 0	L 0 0	S 0 0	4 3	6.0 2.2	
	0 0 0	0 0 0	S 0 0 0	G 0 0 0	IP 0.0 0.0 0.0	ER 0	CAREER vs. TEAM Arizona Atlanta Chicago	ERA 9.00 0.00 4.05	W 0 0 0	L 0 0	S 0 0 0	4 3 8	6.0 2.2 6.2	
ERA	0 0 0 0	0 0 0 0	S 0 0 0 0	G 0 0 0 0	IP 0.0 0.0 0.0 0.0	ER 0 0 0 0	CAREER vs. TEAM Arizona Atlanta Chicago Cincinnati	ERA 9.00 0.00 4.05 5.11	W 0 0 0	L 0 1 1	S 0 0 0 0	4 3 8 12	6.0 2.2 6.2 12.1	
	0 0 0 0	0 0 0 0	S 0 0 0 0 0	G 0 0 0 0 0	IP 0.0 0.0 0.0 0.0 0.0	ER 0 0 0 0 0	CAREER vs. TEAM Arizona Atlanta Chicago Cincinnati Colorado	ERA 9.00 0.00 4.05 5.11 4.91	W 0 0 0 1 0	L 0 1 1 1	S 0 0 0 0 0	4 3 8 12 4	6.0 2.2 6.2 12.1 3.2	
ERA	0 0 0 0 0 0	0 0 0 0 0	S 0 0 0 0 0 0	G 0 0 0 0 0 0	IP 0.0 0.0 0.0 0.0 0.0 0.0	ER 0 0 0 0	CAREER vs. TEAM Arizona Atlanta Chicago Cincinnati Colorado Florida	ERA 9.00 0.00 4.05 5.11 4.91 6.75	W 0 0 1 0 1	L 0 1 1 1	S 0 0 0 0 0 0	4 3 8 12 4 7	6.0 2.2 6.2 12.1 3.2 5.1	
ERA	0 0 0 0 0 0 0	0 0 0 0 0 0 0	S 0 0 0 0 0 0 0	G 0 0 0 0 0 0 0	IP 0.0 0.0 0.0 0.0 0.0 0.0 0.0	ER 0 0 0 0 0 0 0 0	CAREER vs. TEAM Arizona Atlanta Chicago Cincinnati Colorado Florida Houston	ERA 9.00 0.00 4.05 5.11 4.91 6.75 1.35	W 0 0 1 0 1 0	L 0 1 1 1 1 0	S 0 0 0 0 0 0 0	4 3 12 4 7 12	6.0 2.2 6.2 12.1 3.2 5.1 13.1	
ERA	0 0 0 0 0 0 0 0	0 0 0 0 0 0 0 0	S 0 0 0 0 0 0 0 0 0	G 0 0 0 0 0 0 0 0 0	IP 0.0 0.0 0.0 0.0 0.0 0.0 0.0 0.0	ER 0 0 0 0 0 0 0 0 0	CAREER vs. TEAM Arizona Atlanta Chicago Cincinnati Colorado Florida Houston Los Angeles	ERA 9.00 0.00 4.05 5.11 4.91 6.75 1.35 2.16	W 0 0 1 0 1 0 0	L 0 1 1 1 1 0 1	S 0 0 0 0 0 0 0 0 0	4 3 12 4 7 12 8	6.0 2.2 6.2 12.1 3.2 5.1 13.1 8.1	
ERA	0 0 0 0 0 0 0 0 0	0 0 0 0 0 0 0 0 0	S 0 0 0 0 0 0 0 0 0 0	G 0 0 0 0 0 0 0 0 0 0	IP 0.0 0.0 0.0 0.0 0.0 0.0 0.0 0.0 0.0	ER 0 0 0 0 0 0 0 0 0 0	CAREER vs. TEAM Arizona Atlanta Chicago Cincinnati Colorado Florida Houston Los Angeles Milwaukee	ERA 9.00 0.00 4.05 5.11 4.91 6.75 1.35 2.16 14.29	W 0 0 1 0 1 0 0 0 0	L 0 1 1 1 1 1 0 1 2	S 0 0 0 0 0 0 0 0 0 0	4 3 12 4 7 12 8 12	6.0 2.2 6.2 12.1 3.2 5.1 13.1 8.1 11.1	1
ERA	0 0 0 0 0 0 0 0 0 0	0 0 0 0 0 0 0 0 0 0 0	S 0 0 0 0 0 0 0 0 0 0 0	G 0 0 0 0 0 0 0 0 0 0 0 0	IP 0.0 0.0 0.0 0.0 0.0 0.0 0.0 0.0 0.0 0.	ER 0 0 0 0 0 0 0 0 0 0 0 0	CAREER vs. TEAM Arizona Atlanta Chicago Cincinnati Colorado Florida Houston Los Angeles Milwaukee New York	ERA 9.00 0.00 4.05 5.11 4.91 6.75 1.35 2.16 14.29 3.38	W 0 0 1 0 1 0 0 0 0	L 0 1 1 1 1 1 0 1 2 0	S 0 0 0 0 0 0 0 0 0 0 0	4 3 12 4 7 12 8 12 4	6.0 2.2 6.2 12.1 3.2 5.1 13.1 8.1 11.1 2.2	1
ERA — — — — — — — — — — — — — — — — — — —	0 0 0 0 0 0 0 0 0 0 0 0	0 0 0 0 0 0 0 0 0 0 0 0	S 0 0 0 0 0 0 0 0 0 0 0 0 0	G 0 0 0 0 0 0 0 0 0 0 0 0 0 0	IP 0.0 0.0 0.0 0.0 0.0 0.0 0.0 0.0 0.0 0.	ER 0 0 0 0 0 0 0 0 0 0 0 0 0 0	CAREER vs. TEAM Arizona Atlanta Chicago Cincinnati Colorado Florida Houston Los Angeles Milwaukee New York Philadelphia	ERA 9.00 0.00 4.05 5.11 4.91 6.75 1.35 2.16 14.29 3.38 0.00	W 0 0 1 0 1 0 0 0 0 0 1	L 0 1 1 1 1 1 0 1 2 0 0	S 0 0 0 0 0 0 0 0 0 0 0 0	4 3 12 4 7 12 8 12 4 8	6.0 2.2 6.2 12.1 3.2 5.1 13.1 8.1 11.1 2.2 7.2	1
ERA — — — — — — — — — — — — — — — — — — —	0 0 0 0 0 0 0 0 0 0 0 0 0 0	0 0 0 0 0 0 0 0 0 0 0 0 0 0	S 0 0 0 0 0 0 0 0 0 0 0 0 0 0	G 0 0 0 0 0 0 0 0 0 0 0 0 0 0 0	IP 0.0 0.0 0.0 0.0 0.0 0.0 0.0 0.0 0.0 0.	ER 0 0 0 0 0 0 0 0 0 0 0 0 0 0 0	CAREER vs. TEAM Arizona Atlanta Chicago Cincinnati Colorado Florida Houston Los Angeles Milwaukee New York Philadelphia Pittsburgh	ERA 9.00 4.05 5.11 4.91 6.75 2.16 14.29 3.38 0.00 0.00	W 0 0 1 0 1 0 0 0 0 0 1 0	L 0 1 1 1 1 1 0 1 2 0 0 0	S 0 0 0 0 0 0 0 0 0 0 0 0 0	4 3 8 12 4 7 12 8 12 8 12 4 8 1	6.0 2.2 6.2 12.1 3.2 5.1 13.1 8.1 11.1 2.2 7.2 1.0	1
ERA — — — — — — — — — — — — — — — — — — —	0 0 0 0 0 0 0 0 0 0 0 0 0 0 0	0 0 0 0 0 0 0 0 0 0 0 0 0 0 0	S 0 0 0 0 0 0 0 0 0 0 0 0 0 0 0 0	G 0 0 0 0 0 0 0 0 0 0 0 0 0 0 0 0	IP 0.0 0.0 0.0 0.0 0.0 0.0 0.0 0.0 0.0 0.	ER 0 0 0 0 0 0 0 0 0 0 0 0 0 0 0 0 0	CAREER vs. TEAM Arizona Atlanta Chicago Cincinnati Colorado Florida Houston Los Angeles Milwaukee New York Philadelphia Pittsburgh San Diego	ERA 9.00 4.05 5.11 4.91 6.75 2.16 14.29 3.38 0.00 0.00 5.06	W 0 0 1 0 1 0 0 0 0 0 1 0 0 0	L 0 1 1 1 1 1 0 1 2 0 0 0 0 0	S 0 0 0 0 0 0 0 0 0 0 0 0 0 0 0	4 3 12 4 7 12 8 12 4 8 12 4 8 1 6	6.0 2.2 6.2 12.1 3.2 5.1 13.1 8.1 11.1 2.2 7.2 1.0 5.1	1
ERA — — — — — — — — — — — — — — — — — — —	0 0 0 0 0 0 0 0 0 0 0 0 0 0 0 0	0 0 0 0 0 0 0 0 0 0 0 0 0 0 0 0	S 0 0 0 0 0 0 0 0 0 0 0 0 0 0 0 0 0 0	G 0 0 0 0 0 0 0 0 0 0 0 0 0 0 0 0 0 0 0	IP 0.0 0.0 0.0 0.0 0.0 0.0 0.0 0.0 0.0 0.	ER 0 0 0 0 0 0 0 0 0 0 0 0 0 0 0 0 0 0	CAREER vs. TEAM Arizona Atlanta Chicago Cincinnati Colorado Florida Houston Los Angeles Milwaukee New York Philadelphia Pittsburgh San Diego San Francisco	ERA 9.00 4.05 5.11 4.91 6.75 1.35 2.16 14.29 3.38 0.00 0.00 5.06 7.36	W 0 0 1 0 1 0 0 0 0 0 0 0 0 0 0 0	L 0 1 1 1 1 1 0 1 2 0 0 0 0 0 0 0	S 0 0 0 0 0 0 0 0 0 0 0 0 0 0 0 0 0	4 3 12 4 7 12 8 12 4 8 12 4 8 1 6 4	6.0 2.2 6.2 12.1 3.2 5.1 13.1 8.1 11.1 2.2 7.2 1.0 5.1 3.2	1
ERA — — — — — — — — — — — — — — — — — — —	0 0 0 0 0 0 0 0 0 0 0 0 0 0 0	0 0 0 0 0 0 0 0 0 0 0 0 0 0 0	S 0 0 0 0 0 0 0 0 0 0 0 0 0 0 0 0	G 0 0 0 0 0 0 0 0 0 0 0 0 0 0 0 0	IP 0.0 0.0 0.0 0.0 0.0 0.0 0.0 0.0 0.0 0.	ER 0 0 0 0 0 0 0 0 0 0 0 0 0 0 0 0 0	CAREER vs. TEAM Arizona Atlanta Chicago Cincinnati Colorado Florida Houston Los Angeles Milwaukee New York Philadelphia Pittsburgh San Diego	ERA 9.00 4.05 5.11 4.91 6.75 2.16 14.29 3.38 0.00 0.00 5.06	W 0 0 1 0 1 0 0 0 0 0 1 0 0 0	L 0 1 1 1 1 1 0 1 2 0 0 0 0 0	S 0 0 0 0 0 0 0 0 0 0 0 0 0 0 0	4 3 12 4 7 12 8 12 4 8 12 4 8 1 6	6.0 2.2 6.2 12.1 3.2 5.1 13.1 8.1 11.1 2.2 7.2 1.0 5.1	

				Μ	ON	TH	ILY BREA	KDO	W	N			
2011 ERA	w	L	s	G	IP	ER	CAREER by MONTH	ERA	w	L	s	G	IP ER
_	0	0	0	0	0.0	0	April	3.48	0	1	0	17	20.2 8
_	0	0	0	0	0.0	0	May	6.56	0	1	0	24	23.1 17
18.00	0	0	0	1	1.0	2	June	3.74	0	2	0	18	21.2 9
-	0	0	0	0	0.0	0	July	5.79	3	1	0	17	14.0 9
_	0	0	0	0	0.0	0	August	6.97	2	3	0	29	31.0 24
9.45	0	0	0	3	6.2	7	September	5.36	1	2	0	36	40.1 24
_	0	0	0	0	0.0	0	October	0.00	0	0	0	2	1.2 0

				<u>۲</u>		HI	NG BREAK		VV.	N				
2011							CAREER							
ERA	W	L	S	G	IP	ER	by CATEGORY	ERA	W	L	S	G	IP	ER
14.29	0	0	0	3	5.2	9	Home	5.31	2	1	0	69	79.2	47
0.00	0	0	0	1	2.0	0	Road	5.42	4	9	0	74	73.0	44
14.29	0	0	0	3	5.2	9	Day	6.39	1	5	0	48	49.1	35
0.00	0	0	0	1	2.0	0	Night	4.88	5	5	0	95	103.1	56
18.00	0	0	0	1	1.0	2	Pre-ASG	4.52	1	4	0	65	69.2	35
9.45	0	0	0	3	6.2	7	Post-ASG	6.07	5	6	0	78	83.0	56
_	0	0	0	0	0.0	0	Starter	_	0	0	0	0	0.0	0
10.57	0	0	0	4	7.2	9	Reliever	5.36	6	10	0	143	152.2	91

BALLPARK BREAKDOWN

	ERA	W	L	S	G	IP	ER
Angel Stadium	6.75	0	1	0	2	1.1	1
AT&T Park	9.00	0	0	0	3	3.0	3
Busch Stadium	13.50	0	0	0	3	3.1	5
Chase Field	0.00	0	0	0	1	2.0	0
Citi Field	0.00	0	0	0	2	1.1	0
Citizens Bank Park	0.00	1	0	0	3	2.1	0
Comerica Park	19.64	0	0	0	3	3.2	8
Coors Field	10.80	0	1	0	2	1.2	2
Dodger Stadium	3.38	0	1	0	4	2.2	1
Great American	7.11	1	1	0	8	6.1	5
Kauffman Stadium	7.85	1	1	0	14	18.1	16
Metrodome	9.00	0	0	0	1	2.0	2
Miller Park	19.64	0	2	0	5	3.2	8
Minute Maid Park	1.23	0	0	0	7	7.1	1
Nationals Park	2.08	0	0	0	4	4.1	1
O.co Coliseum	0.00	1	0	0	1	2.0	0
PETCO Park	0.00	0	0	0	4	3.1	0
PNC Park	4.17	1	0	0	45	45.1	21
Progressive Field	3.86	0	1	0	3	2.1	1
Safeco Field	0.00	0	0	0	2	3.0	0
Sun Life Stadium	9.82	1	1	0	5	3.2	4
Target Field	0.00	0	0	0	1	2.0	0
Turner Field	4.82	0	0	0	13	18.2	10
U.S. Cellular Field	0.00	0	0	0	3	6.2	0
Wrigley Field	7.71	0	1	0	4	21	2

FIELDING STATISTICS

Pitcher							
Year	Pct.	G	PO	Α	Е	TC	DP
2008	1.000	15	1	3	0	4	0
2009	1.000	73	6	5	0	11	1
2010	1.000	51	3	6	0	9	0
2011	_	4	0	0	0	0	0
Totals	1.000	143	10	14	0	24	1

CHAVEZ' CAREER BESTS

Low Hit Complete Game: None Innings Pitched: 4.1, June 22, 2010 at Chicago

(AL)

Strikeouts: 4 (three times), last: September 9, 2011 at Seattle

Longest Winning Streak: 2 (twice), last: July 30 to August 3, 2010

Longest Losing Streak: 5, September 25, 2008 to August 31, 2009

Longest Scoreless Streak: 8.0, April 12 to 27, 2009

STEPHEN DREW

INFIELDER

Height/Weight: 6-0 / 190Bats/Throws: Left / RightBirthdate: March 16, 1983Opening Day Age: 29Birthplace/Resides: Hahira, Georgia / Valdosta, GeorgiaMajor League Service: 5 years, 79 daysObtained: Acquired from the Arizona Diamondbacks for minor league infielder Sean Jamieson and a PTBNL or cash considerations, August 20, 2012Contract Status: Second year of a two-year contract through 2012 with a mutual option for 2013.

CAREER HIGHLIGHTS

Entered 2012 as the longest-tenured shortstop in Arizona history with 717 games...ranks among the Dbacks' all-time leaders in triples (1st, 51), doubles (3rd, 168), hits (3rd, 750), games (4th, 733), at-bats (2,782), runs scored (5th, 376), RBI (6th, 321) and home runs (9th, 70)...his 40 triples since 2008 are the third most in baseball, behind Jose Reyes (47) and Shane Victorino (47)...also has the best fielding percentage among Diamondbacks shortstops (.978)...in 2008, became the third shortstop in Major League history to notch 40 doubles, 10 triples and 20 home runs in a season, joining the Brewers' Robin Yount (1980, '82) and Red Sox's Nomar Garciaparra (1997)...became the third D-backs player to hit for the cycle on Sept. 1, 2008 vs. Cardinals...named the 2008 BBWAA D-backs' Player of the Year.

2011 HIGHLIGHTS

Played in 86 games before suffering a season-ending right ankle injury...hit .252 with 21 doubles, five home runs and 45 RBI...missed the first five games of the season after being sidelined with an abdominal strain...recorded a game-ending, RBI single in the 12th inning April 17 vs. San Francisco... hit his first-career grand slam and had a career-high five RBI April 28 against Chicago (NL)...suffered a fractured right ankle on a slide into home plate July 20 vs. Milwaukee (surgery performed by Dr. Peter Mitchell on July 21).

CAREER

2010-Established career highs in on-base percentage (.352), stolen bases (10) and walks (62) and tied his career best with 12 triples in his fifth season with the D-backs...was one of four players in the Majors to reach double-digits in doubles, triples and home runs (33/12/15), joining the Rays' Carl Crawford, Mets' Jose Reyes and Phillies Shane Victorino...ranked second in the National League in triples...tied the Rockies' Troy Tulowitzki for the NL lead with a club-record .984 fielding percentage at shortstop (10 errors in 607 total chances)...hit three leadoff home runs: Aug. 25 at San Diego, Sept. 22 vs. Colorado and Sept. 29 at San Francisco...hit his first inside-the-park home run Opening Day vs. San Diego...according to the Elias Sports Bureau, joined his brother, J.D. (1999) as the first pair of siblings to have hit inside-the park homers since George (1984) and Juan Bell (1992)...the inside-the park homer marked the sixth in club history (second at Chase Field)...surpassed Tony Womack (487) for most games played by a D-backs shortstop April 6 against San Diego...reached base safely in a career-high 22 straight games from July 23 to Aug. 15 (20-for-78, .256)...on Aug. 8 at Milwaukee, became only the fifth D-backs' player to play in 600 games and collect 250 RBI, joining Luis Gonzalez (1,194/774), Steve Finley (849/479), Chad Tracy (704/318) and Jay Bell (616/304)...hit the last of four consecutive homers Aug. 11 at Milwaukee, tying a Major League record (seventh time)...a Drew was involved in three of the seven total times (also J.D. on Sept. 18, 2006 vs. San Diego and April 22, 2007 vs. New York-AL)...recorded his first career multi-homer game Aug. 25 at San Diego, going 4-for-4 with two doubles and two homers.

2009—Appeared in 135 games with the D-backs and hit .261 with 29 doubles, 12 homers and 65 RBI... joined Victorino as the only two players in baseball with at least 10 doubles, 10 triples and 10 home runs...tied his career high and tied for second in the Majors with 12 triples, trailing only Victorino (13)...also ranked third in the NL with a ratio of 133.3 at-bats per grounded into double play...was on the disabled list from April 26 (retroactive to April 25) to May 11 with a strained left hamstring...had a season-high 14-game hitting streak from May 26-June 10 (21-for-62, .344)...it was the second longest hitting streak of his career.

2008—Set career highs in batting average (.291), home runs (21), doubles (44), RBI (67), runs scored (91), games (152) and hits (178) in his third Major League season...honored by the Arizona chapter of the Baseball Writers Association of America as the D-backs' Player of Year...became the third shortstop in Major League history to collect at least 40 doubles, 10 triples and 20 home runs in a season, joining the Brewers' Robin Yount (1980, '82) and the Red Sox's Nomar Garciaparra (1997)...was one of three players in baseball to reach double-digits in doubles, triples and home runs, joining the Tigers' Curtis Granderson and Reyes...became the second player in D-backs history to accomplish the feat (also Steve Finley in 1999 and 2003)...ranked among the National League leaders in triples (t-2nd), doubles (t-4th), extra-base hits (8th, 76) and hits (8th)...became the third D-backs player to hit for the cycle Sept. 1 against St. Louis, going 5-for-5 with two doubles, a triple and home run...established a career high and tied a team record (12th time) with five hits...the cycle was the first at Chase Field...batted .325 (27-for-83) during a career-high 17-game hitting streak from July 29-Aug. 15.

2007—Batted .238 with 28 doubles, 12 home runs and 60 RBI in his first full season with the D-backs... went 9-for-9 in stolen base attempts...made his first Opening Day start at shortstop...hit his first career walk-off home run, a two-run shot off Trevor Hoffman April 25 against San Diego...hit .500 (7-for-14) with a double, triple, two home runs and four RBI in a three-game NLDS sweep against Chicago...batted .294 (5-for-17) in four NLCS games against the Rockies.

2006—Split the season between Triple-A Tucson and the D-backs...hit .284 with 16 doubles, 13 home runs and 51 RBI in 83 games with the Sidewinders and .316 in 59 games with Arizona...recalled July 15 and made his Major League debut against Milwaukee...went 0-for-3...collected his first ML hit July 17 against Los Angeles (NL), a single off Aaron Sele...hit his first home run July 31 at Chicago (NL) off Glendon Rusch...rated by *Baseball America* as the Pacific Coast League's Best Defensive Shortstop following the season...entered the year ranked as the fifth-best prospect in baseball (No. 1 in D-backs' system), according to *Baseball America*.

2005—Combined to hit .328 with 21 doubles, 14 home runs and 52 RBI in 65 games with Single-A Lancaster and Double-A Tennessee...also played in 19 games with Camden of the independent Atlantic League...led the Atlantic League in batting average (.427), slugging (.744) and on-base percentage (.484)...signed by the D-backs May 31...was on the disabled list from June 15-29 with a strained right hamstring...homered in four consecutive contests (five home runs total) with Lancaster from July 5-8... was selected the farm system's Player of the Month for July, batting .393 with seven homers and 28 RBI...played for the Arizona Fall League-champion Phoenix Desert Dogs, batting .337 (30-for-89) with six home runs and 17 RBI in 23 games...selected as a shortstop on the AFL All-Star Team...ranked among AFL leaders in triples (t-1st, 4), slugging percentage (3rd, .738), runs scored (t-3rd, 25), on-base percentage (4th, .439) and extra-base hits (4th, 17).

PERSONAL/MISCELLANEOUS

Stephen O. Drew....he and wife, Laura, have two sons, Hank and Nolan...graduated in 2001 from Lowndes County High School in Valdosta, Ga...attended Florida State University...hit .353 with 14 doubles, six triples, 14 home runs and 52 RBI as a junior...named 2002 ACC Rookie of the Year as well as Freshman of the Year by *Baseball America*, and second team All-America by *Collegiate Baseball* in 2004...selected to the 2004 All-ACC and All-ACC Tournament Teams...is the brother of former major leaguers J.D. Drew and Tim Drew, all three of whom were first-round selections...J.D. and Tim are the only set of brothers ever to be selected in the first round of the First-Year Player Draft in the same year.

5

	LIFETIME PLAYING RECORD																			
Year																				
2005	Camden (Ind.)	.427	19	82	17	35	8	3	4	18	0	1	1	8	18	0	0	.744	.484	-
	Lancaster	.389	38	149	33	58	16	3	10	39	0	0	2	26	25	1	1	.738	.486	8
	Tennessee	.218	27	101	11	22	5	0	4	13	0	0	0	12	24	2	3	.386	.301	8
2006	Tucson	.284	83	342	55	97	16	3	13	51	7	1	0	33	50	3	3	.462	.340	15
	ARIZONA	.316	59	209	27	66	13	7	5	23	1	2	0	14	50	2	0	.517	.357	5
2007	ARIZONA	.238	150	543	60	129	28	4	12	60	8	5	3	60	100	9	0	.370	.313	17
2008	ARIZONA	.291	152	611	91	178	44	11	21	67	7	3	1	41	109	3	3	.502	.333	14
2009	ARIZONA	.261	135	533	71	139	29	12	12	65	7	5	1	49	87	5	1	.428	.320	11
	Reno	.333	2	9	0	3	0	1	0	1	0	0	0	0	1	0	0	.556	.333	1
2010	ARIZONA	.278	151	565	83	157	33	12	15	61	1	2	3	62	108	10	5	.458	.352	10
2011	ARIZONA	.252	86	321	44	81	21	5	5	45	1	1	1	30	74	4	4	.396	.317	7
ML To	otals	.270	733	2782	376	750	168	51	70	321	18	9	25	256	528	33	13	.330	.442	64

CAREER TRANSACTIONS

2004 — Selected by the Arizona Diamondbacks organization in the 1st round of the First-Year Player Draft; signed May 31, 2005. 2009 — On disabled list, April 25 to May 11; included rehabilitation assignment to Reno, May 10 to 11. 2011 — On disabled list, July 21 to October 30. 2012 — On disabled list, March 26 to June 26; included rehabilitation assignment to Reno, June 7 to 23, and Mobile, June 24 to 25. Traded to the Oakland Athletics for minor league infielder Sean Jamieson, August 20.

DIVISION SERIES RECORD																				
Year	Club/Opp	AVG.	G	AB	R	Н	2B	3B	HR	RBI	SH	SF	HP	BB	SO	SB	CS	SLG	OBP	Е
2007	ARI vs. CHC	.500	3	14	4	7	1	1	2	4	0	0	0	0	5	1	0	1.143	.500	0
			I F	EAG		сни	MP		ені	PSF	RIF	SR	FCO)BU)					
				-70								.0 1			'					
Year	Club/Opp	AVG.	G	AB	R	Н	2B	3B	HR	RBI	SH	SF	HP	BB	SO	SB	CS	SLG	OBP	E
2007	ARI vs. COL	.294	24	17	2	5	0	0	0	0	0	0	0	1	2	0	0	.294	.333	0

		V	S. T	ΉE	AMERICA	N LEA	GUE			
2011					CAREER					
AVG.			HRF	RBI	vs. TEAM	AVG.	AB	Н		RB
_	0	0	0	0	Baltimore	.125	16	2	1	1
_	0	0	0	0	Boston	.206	34	7	1	3
.167	12	2	0	0	Chicago	.167	12	2	0	(
.167	12	2	1	2	Cleveland	.167	12	2	1	2
.100	10	1	0	1	Detroit	.121	33	4	0	3
.273	11	3	0	1	Kansas City	.211	38	8	0	ł
_	0	0	0	0	Los Angeles	.333	9	3	1	3
.333	9	3	1	1	Minnesota	.286	21	6	1	
_	0	0	0	0	New York	.208	24	5	0	(
.286	7	2	0	1	Oakland	.296	27	8	1	6
-	0	0	0	0	Seattle	.000	11	0	0	(
_	0	0	0	0	Tampa Bay	.238	21	5	0	(
-	0	0	0	0	Texas	.500	14	7	0	
-	0	0	0	0	Toronto	.222	9	2	0	(
		V	S . 1	ΓHI	E NATIONA	L LEA	GUE			
2011					CAREER					
AVG.	AB	Н	HR F	RBI	vs. TEAM	AVG.	AB	н	HR	RB
_	0	0	0	0	Arizona	_	0	0	0	(
.125	8	1	0	0	Atlanta	.226	124	28	7	15
.250	16	4	1	7	Chicago	.295	112	33	4	2
.458	24	11	1	6	Cincinnati	.252	107	27	2	ç
.111	18	2	0	1	Colorado	.306	307	94	10	35
.429	28	12	1	4	Florida	.336	134	45	5	19
.571	7	4	0	1	Houston	.290	131	38	1	ę
.211	19	4	0	0	Los Angeles	.298	295	88	4	23
.133	15	2	0	1	Milwaukee	.240	100	24	3	ę
.364	11	4	0	3	New York	.260	96	25	3	13

BALLPARK BREAKDOWN

	AVG.	AB	н	HR	RBI
AT&T Park	.248	161	40	3	21
Busch Stadium	.306	62	19	1	3
Camden Yards	.000	8	0	0	0
Chase Field	.276	1382	382	30	159
Citi Field	.265	34	9	1	5
Citizens Bank Park	.321	56	18	1	7
Comerica Park	.136	22	3	0	3
Coors Field	.293	157	46	4	15
Dodger Stadium	.299	144	43	4	13
Fenway Park	.174	23	4	0	0
Great American	.233	60	14	2	4
Kauffman Stadium	.231	26	6	0	5
Metrodome	.250	12	3	0	0
Miller Park	.200	40	8	3	8
Minute Maid Park	.263	57	15	0	1
Nationals Park	.267	30	8	1	6
O.co Coliseum	.278	18	5	0	4
Original Yankee Stadiur	n.273	11	3	0	0
PETCO Park	.236	157	37	4	18
PNC Park	.293	82	24	3	14
RFK Stadium	.286	14	4	0	1
Safeco Field	.000	11	0	0	0
Shea Stadium	.286	21	6	2	5
Sun Life Stadium	.235	68	16	3	11
Tropicana Field	.125	8	1	0	0
Turner Field	.269	52	14	5	7
Wrigley Field	.333	66	22	3	11

.270 115 31 2 13

.310 126 39 3 19

.229 301 69 8 39

.308 143 44 3 12

.260 96 25 3 18

FIELDING STATISTICS

Shortsto	р						
YEAR	PCT.	G	PO	Α	E	TC	DP
2006	.978	56	74	149	5	228	35
2007	.973	147	212	409	17	638	98
2008	.976	151	190	378	14	582	85
2009	.980	132	173	362	11	546	70
2010	.984	147	206	391	10	607	86
2011	.980	84	119	219	7	345	48
Totals	.978	717	974	1908	64	2946	422

DREW'S CAREER BESTS

DREW S CAREER DESIS
Hits: 5, September 1, 2008 vs. St. Louis; 4 (nine times), last: May 28, 2011 at Houston Home Runs: 2, August 25, 2010 at San Diego
Runs Batted In: 5, April 28, 2011 vs. Chicago (NL)
Stolen Bases: 1 (33 times), last: May 30, 2011 vs.
Florida
Hitting Streak: 17, July 29 to August 15, 2008
Hitless Streak (At Bats): 20 (twice), last: May 27 to
June 2, 2010
Grand Slams: 1, April 28, 2011 vs. Chicago (NL)
(Ryan Dempster)
Pinch-Hit Home Runs: 1, April 25, 2007 vs. San Di-
ego (Trevor Hoffman)
Inside-The-Park Home Runs: 1, September 30, 2006
vs. San Diego (Cla Meredith)
Game Ending Home Runs: 1, April 25, 2007 vs. San Diego (Trevor Hoffman)
Lead Off Home Runs: 6, September 29, 2010 at San
Francisco (Tim Lincecum); September 22, 2010 at
Colorado (Ubaldo Jimenez); August 25, 2010 at San
Diego (Wade LeBlanc); August 18, 2009 at Philadel-
phia (Pedro Martinez); August 24, 2008 vs. Florida
(Ricky Nolasco); August 8, 2008 vs. Atlanta (Jorge
Campillo)

			M	DN.	THLY BRE	AKDOV	٧N			
2011					CAREER					
AVG.	AB	H	HR	KRI	by MONTH	AVG.	AB	H	HK	RBI
—	0	0	0	0	March	.000	4	0	0	0
.321	81	26	2	22	April	.276	387	107	9	53
.241	87	21	1	7	May	.253	455	115	8	51
.245	106	26	2	14	June	.246	484	119	12	55
.170	47	8	0	2	July	.274	471	129	8	40
—	0	0	0	0	August	.282	503	142	18	69
—	0	0	0	0	September	.286	454	130	15	49
_	0	0	0	0	October	.333	24	8	0	4

.211 38 8 0 5 San Francisco .252 314 79 6 42

.125 8 1 0 1 Philadelphia

15 3 0 2 San Diego

.273 11 3 0 2 Pittsburgh

.214 28 6 0 2 St. Louis

.214 14 3 0 4 Washington

.200

			B	AT1	ING BREAK	(DO)	VN			
2011					CAREER					
AVG.	AB	Н	HRI	RBI	by CATEGORY	AVG.	AB	Н	HR	RBI
.221	172	38	3	25	Home	.276	1382	382	30	159
.289	149	43	2	20	Road	.263	1400	368	40	162
.378	74	28	2	16	Day	.270	800	216	24	91
.215	247	53	3	29	Night	.269	1982	534	46	230
.259	305	79	5	45	Pre-ASG	.260	1501	391	31	171
.125	16	2	0	0	Post-ASG	.280	1281	359	39	150
.224	85	19	1	17	vs. LHP	.247	729	180	17	102
.263	236	62	4	28	vs. RHP	.278	2053	570	53	219
.277	101	28	1	37	RISP	.276	641	177	19	251
.500	6	3	1	9	Bases Loaded	.230	61	14	1	43
1.000	2	2	0	1	Pinch Hitter	.429	21	9	1	2
-	0	0	0	0	Designated Hitte	er .000	4	0	0	0

BRANDON HICKS

INFIELDER

Height/Weight: 6-2 / 200Bats/Throws: Right / RightBirthdate: September 14, 1985Opening Day Age: 26Birthplace/Resides: Houston, Texas / Pasadena, CaliforniaMajor League Service: 120 daysObtained: Claimed off waivers from Atlanta, March 13, 2012

Contract Status: First year of a one-year contract through 2012.

CAREER HIGHLIGHTS

Made his Major League debut with Atlanta in 2010 and went 1 for 26 (.038) in 33 games with the Braves in 2010 and 2011...scored eight runs as 11 of his 33 appearances have been as a pinch runner...is a .241 (402-for-1668) hitter with 62 home runs and 211 RBI in 473 minor league games over five seasons... appeared in 432 games at shortstop, 20 at third base, seven at second base and three at first base...played for Peoria in the Arizona Fall League in 2007 and 2009...was a Carolina League All-Star in 2008 after tallying 19 home runs and 56 in 93 games with Myrtle Beach.

18

2011 HIGHLIGHTS

Opened the 2011 season on the Major League roster for the first time on his career and appeared in 12 games...went 1-for-10 (.100) with one RBI before being optioned to Triple-A Gwinnett May 7...collected his first ML hit and RBI as a pinch-hitter May 1 against St. Louis with a single to left field in the bottom of the fifth inning...was also with the Braves two other times from June 10 to 16 and July 9 to 14...posted an 11-game hitting streak with Gwinett from June 24 to July 4, hitting .378 (17-for-45) with five home runs and 11 RBI...plated a season-high five runs June 5 against Buffallo and collected a season-high four hits July 31 against Indianapolis...had a .293 (34-for-116) average with eight home runs against lefties compared to .233 (57-for-245) with 10 home runs against right-handers.

CAREER

2010—Shortstop spent first season with Triple-A Gwinnett, batting .211 with nine doubles, seven home runs and 22 RBI in 77 contests...also swiped 10 bases...was selected by Atlanta May 4 to replace the injured Yunel Escobar...appeared on the ML roster five different times: May 4-14, June 12-July 14, Aug. 13-16, Aug. 18 and Sept. 20 through the end of the season...appeared in 16 games for the Braves, including 10 as a pinch-runner...defensively he played in five contests (two at shortstop, two at third base, one at second base)...made his Major League debut May 5 at Washington by pinch running for Troy Glaus in the top of the 10th inning...scored the go-ahead run that won the game...had a season-high five hits May 25 at Indianapolis and a season-high three RBI April 24 at Durham...had his season cut short due to a fractured right index finger suffered Aug. 20...underwent successful surgery on his right index finger performed by Dr. Gary Laurie on Aug. 25 in Atlanta...was recalled from Gwinnet Sept. 20 and placed on the 60-day disabled list.

2009—Played his first full season at Double-A Mississippi, where he led the team with 10 home runs, 25 doubles and 464 at-bats while ranking second in RBI (48) and hits (110)...tied for seventh in the Braves organization in doubles, ranked eighth in home runs and tied for ninth in hits...following the season, *Baseball America* rated him the 18th-best prospect in the Atlanta organization...tabbed by the magazine as being the "Best Defensive Infielder" and as having the "Best Infield Arm" among all Braves minor leaguers...was successful on 17-of-18 stolen base attempts, which tied for seventh-most in the organization...ranked fifth among Braves farmhands with 63 runs...hit .288 against left-handed pitchers compared to .222 against right-handers...matched his career high with a two-home run performance Aug. 25 at Charlotte...batted .310 (27-for-87) with five doubles, one triple, one home run, 11 RBI and seven stolen bases in 23 contests for the Peoria Saguaros of the Arizona Fall League.

2008—Was promoted to Double-A Mississippi from Myrtle Beach July 31 and reassigned to Myrtle Beach Aug. 17...played 16 games at Mississippi and hit .241 with one home run and seven RBI...was named the Best Defensive Shortstop and the 13th-best prospect in the Carolina League by *Baseball*

America...was a Carolina League All-Star and named a CL mid-season and post-season All-Star by *Baseball America*...*Baseball America* ranked him the best defensive shortstop in the CL and the best infield arm in Atlanta's system...ranked fourth in the organization with 20 home runs, tied for fifth with 77 runs scored and ninth with 63 RBI...was named CL Hitter of the Week for the week ending April 27...had a season-best 11-game hitting streak from June 7-18 (.372, 2 HR, 8 RBI).

2007—Opened the season with Rookie Danville and was promoted to Single-A Rome in July...batted .395 over an 11-game hitting streak from July 11-22 that included games at Danville and Rome...named the eighth-best prospect in the Appalachian League by *Baseball America* following the season...hit .188 with three doubles, two home runs and eight RBI in 19 contests for the Peoria Javelinas of the Arizona Fall League.

PERSONAL/MISCELLANEOUS

Brandon Ryan Hicks was originally signed by Atlanta scout John Barron...attended Texas A&M University.

					LI	FEI	IME	PL/	AY IN	IG R	EC	JRD)							
Year	Club	AVG.	G	AB	R	Н	2B	3B	HR	RBI	SH	SF	HP	BB	SO	SB	CS	SLG	OBP	
2007	Danville	.224	18	58	14	13	3	1	3	13	1	1	2	12	18	1	2	.466	.370	
	Rome	.313	37	128	26	40	11	0	4	15	0	1	1	27	26	5	3	.492	.433	
2008	Myrtle Beach	.234	93	342	68	80	23	2	19	56	3	2	8	45	122	14	3	.480	.335	1
	Mississippi	.241	16	54	9	13	3	1	1	7	1	1	1	7	17	0	0	.389	.333	
2009	Mississippi	.237	128	464	63	110	25	4	10	48	8	4	5	53	131	17	1	.373	.319	2
2010	Gwinnett	.211	77	261	27	55	9	1	7	22	1	0	5	20	74	10	6	.333	.280	2
	ATLANTA	.000	16	5	7	0	0	0	0	0	0	0	0	1	2	0	0	.000	.167	
2011	ATLANTA	.048	17	21	1	1	0	0	0	1	0	0	0	1	9	0	0	.048	.091	
	Gwinnett	.252	104	361	52	91	14	1	18	50	2	0	3	41	137	8	3	.446	.333	1
ML To	otals	.038	33	26	8	1	0	0	0	1	0	0	0	2	11	0	0	.038	.107	_
Minor	LeagueTotals	.241	473	1668	259	402	88	10	62	211	16	9	25	205	525	55	18	.417	.331	8

CAREER TRANSACTIONS

2007— Selected by the Atlanta Braves organization in the 3rd round of the First-Year Player Draft. **2010**— On disabled list, September 20 to November 8. **2012**— Claimed off waivers by the Oakland Athletics, March 13.

		V	<u>З. т</u>	ΉE		AN LEA	GUE			
2011					CAREER					
AVG.	AB	H	HR F	RBI	vs. TEAM	AVG.	AB	Н	HR	RBI
-	0	0	0	0	Tampa Bay	.000	4	0	0	0

/S. 1	ГНЕ М	IOITAN	NALI	LEAGUE

2011					CAREER					
AVG.	AB	Н	HRF	RBI	vs. TEAM	AVG.	AB	Н	HR	RBI
.000	8	0	0	0	Houston	.000	8	0	0	0
.000	3	0	0	0	Milwaukee	.000	3	0	0	0
.000	3	0	0	0	New York (NL)	.000	3	0	0	0
.000	2	0	0	0	Philadelphia	.000	3	0	0	0
.000	1	0	0	0	San Diego	.000	1	0	0	0
.000	2	0	0	0	San Francisco	.000	2	0	0	0
1.000	1	1	0	1	St. Louis	1.000	1	1	0	1
.000	1	0	0	0	Washington	.000	1	0	0	0

MONTHLY BREAKDOWN

2011 AVG.	AB	н	HRF	RI	CAREER by MONTH	AVG.	AB	н	HR	RBI
.000	7	0	0	0	April	.000	7	0	0	0
	'	0	0	U			1	0	0	0
.333	3	1	0	1	May	.250	4	1	0	1
.000	9	0	0	0	June	.000	13	0	0	0
.000	2	0	0	0	July	.000	2	0	0	0
—	0	0	0	0	August	-	0	0	0	0
—	0	0	0	0	September	-	0	0	0	0

			B/	AT1	ING BREAK		VN			
2011					CAREER					
AVG.	AB	Н	HRF	RBI	by CATEGORY	AVG.	AB	Н	HR	RBI
.167	6	1	0	1	Home	.100	10	1	0	1
.000	15	0	0	0	Road	.000	16	0	0	0
.083	12	1	0	1	Day	.083	12	1	0	1
.000	9	0	0	0	Night	.000	14	0	0	0
.048	21	1	0	1	Pre-ASG	.038	26	1	0	1
_	0	0	0	0	Post-ASG	_	0	0	0	0
.111	9	1	0	1	vs. LHP	.100	10	1	0	1
.000	12	0	0	0	vs. RHP	.000	16	0	0	0
1.000	1	1	0	1	RISP	.500	2	1	0	1
—	0	0	0	0	Bases Loaded	_	0	0	0	0
.111	9	1	0	1	Pinch Hitter	.077	13	1	0	1
_	0	0	0	0	Designated Hitte	er —	0	0	0	0

BALLPAR	K BRE	EAKD	<u>NO </u>	/N	
	AVG.	AB	Н	HR	RBI
AT&T Park	.000	2	0	0	0
Citizens Bank Park	.000	3	0	0	0
Miller Park	.000	1	0	0	0
Minute Maid Park	.000	8	0	0	0
Nationals Park	.000	1	0	0	0
PETCO Park	.000	1	0	0	0
Turner Field	.100	10	1	0	1

FIELDING STATISTICS

Second Base

0 0

0 0

0 0

occona	Dusc						
YEAR	PCT.	G	PO	Α	Е	TC	DP
2010	_	1	0	0	0	0	0
Totals	_	1	0	0	0	0	0

Third Base

YEAR	PCT.	G	PO	Α	Е	TC	DP
2010	1.000	3	0	3	0	3	0
2011	.667	6	0	2	1	3	0
Totals	.833	9	0	5	1	6	0

Shortstop PCT. YEAR G PO тс 2010 2 0 0 0 0 0 2011 .909 3 7 1 11 2 Totals .909 5 3 11

HICKS' CAREER BESTS

Hits: 1, May 1, 2011 vs. St. Louis
Home Runs: None
Runs Batted In: 5 (twice), May 15, 2009 vs. Oakland;
June 10, 2007 vs. New York (NL)
Stolen Bases: 1, May 1, 2011 vs. St. Louis
Hitting Streak: 1, May 1, 2011
Hitless Streak (At Bats): 13, May 5, 2011 to present
Grand Slams: None
Pinch-Hit Home Runs: None
Inside-The-Park Home Runs: None
Game Ending Home Runs: None
Lead Off Home Runs: None

BRANDON INGE

INFIELDER

Height/Weight: 5-11 / 188	Bats/Throws: Right / Right	
Birthdate: May 19, 1977	Opening Day Age: 34	
Birthplace/Resides: Lynchburg,	Virginia / Saline, Michigan	
Major League Service: 10 years	, 95 days	
Obtained: Signed as a free agent,	, April 30, 2012	
Contract Status: Second year of	a two-year contract through 2012.	

CAREER HIGHLIGHTS

Began his 12th seasons at Major League with Detroit in 2012 before he was released...was in the final year of a two-year contract, plus a club option for 2013...agreed to terms Oct. 21, 2010...selected to the American League's All-Star squad with the Tigers in 2009...won the All-Star Game Final Vote, establishing an AL record with 11.8 million votes...played five different positions during his career with the Tigers: catcher (376 games), third base (997 games), left field (10 games), center field (33 games) and right field (two games)...is third all-time in Tigers history with 997 games played at third base... holds the Tigers single-season record for third basemen with 42 double plays in 2005 and 398 assists in 2006...leads American League third basemen with 1,892 assists since the start of the 2005 season, while he is second with 2,725 total chances and 731 putouts...selected to participate in the Futures Game held prior to Major League Baseball's All-Star Game in 2000.

2011 HIGHLIGHTS

Completed his 11th season with Detroit in 2011...saw action in 102 games, marking the fewest games he has played with the club since appearing in 95 games during the 2002 season...saw action in 99 games at third base during the season, passing Tom Brookens (979) to move into third place in Tigers history with 997 games played at third base...was sidelined from June 2-22 with mononucleosis... joined Triple-A Toledo for an injury rehabilitation assignment on June 16...hit .250 with two home runs in seven games with the Mud Hens...was designated for assignment by the Tigers July 21 and had his contract outrighted to Toledo July 26...hit .361 with four doubles, four home runs and 16 RBI over a 16-game stretch with Toledo July 26-Aug. 12...returned to Detroit for the remainder of the season after his contract was selected from Toledo Aug. 20...collected a season-high three hits Sept. 4 against the Chicago White Sox...equaled the high with three hits Sept. 12 at Chicago's U.S. Cellular Field...batted .324 in 21 games during September...hit .245 against left-handed pitchers...batted .170 with righties on the mound...hit .242 in 35 games following the All-Star Break...batted .184 in 67 games prior to the All-Star Break.

CAREER

2010—Completed his 10th season at the major league level with the Tigers, belting 10-or-more home runs for the seventh consecutive season...led American League third basemen with a .977 fielding percentage...ranked ninth in the AL with 134 strikeouts...tabbed the third-best defensive third baseman in the AL by Baseball America...saw action in 144 games at third base during the season...equaled a career high with two home runs April 26 at Texas...compiled a season-high 10-game hitting streak June 3-15, batting .350 (14-for-40)... was sidelined July 20-August 3 with a non-displaced fracture of the fifth metacarpal in his left hand...saw action in one game with Single-A West Michigan Aug. 3 as part of an injury rehabilitation assignment...batted .326 with five doubles, two triples and 10 RBI in 13 games during July...collected the 1.000th hit of his major league career Aug. 24 against Kansas City, a single in the fourth inning off Kyle Davies...became the 29th player in Tigers history to collect 1,000 hits...hit .288 in 72 games at home...batted .206 in 72 games on the road.

2009—Returned to third base for the Tigers and was selected to the American League's all-star squad for the first time in his career...established a career-high with 84 RBI and matched a career-high with 27 home runs...won the All-Star Game Final Vote, establishing an AL record with 11.8 million votes...tied for the AL lead in games (161), ranked second in strikeouts (170) and tied for second in hit by pitches (17)...the hit by pitches tied for fifth most in Tigers' history...topped AL third basemen with 444 total

7

chances and 143 putouts...rated as possessing the best infield arm in the AL by Baseball America... homered in each of the Tigers first three games of the season April 6-8...according to the Elias Sports Bureau, he became the first Tigers player to ever do so...reached base safely in each of his first 24 games of the season April 6-May 3...that marked the longest such streak by a Tigers player to begin a season since Ron LeFlore reached base in 30 straight games to open the 1976 season...connected for his 100th career home run April 12 against Texas, a solo shot in the eighth inning off C.J. Wilson...played in his 1,000th career game April 13 against the Chicago White Sox...tabbed the Tigers Player of the Month for April after hitting .319 with 17 runs scored, three doubles, seven home runs and 18 RBI in 21 games... tied for fourth in the AL in home runs, finished fifth with a .447 on-base percentage and .667 slugging percentage...belted his fourth career grand slam May 15 against Oakland and equaled a career-high with five RBI...belted a game-winning, two-run home run with two outs in the ninth inning June 28 at Houston to lead the Tigers to a 4-3 win...selected the Tigers Player of the Month for June after batting .287 with three doubles, a triple, six home runs and 19 RBI in 28 games...tied for ninth in the AL in RBI during the month...equaled a career high with two home runs July 12 against Cleveland...connected for his fourth career walk-off home run Aug. 14 against Kansas City to lead the Tigers to a 1-0 win... belted his fifth career grand slam Sept. 6 at Tampa Bay...the slam led the Tigers back from a 3-1 deficit to a 5-3 win in the ninth inning...hit .500 (9-for-18) with 24 RBI when batting with the bases loaded... batted .268 with 21 home runs in 86 games prior to the All-Star Break...according to the Elias Sports Bureau, he joined Dean Palmer (22 home runs in 1999) as the only two third basemen in club history to hit 20-or-more home runs prior to the all-star break...hit .186 with six home runs in 75 games following the break...underwent surgery to address the chronic patellar tendinitis in both of his knees that plagued him throughout the season, Nov. 3... the procedure was performed by Dr. Stephen Lemos at the Detroit Medical Center and involved the debridement and repair of the patellar tendon in both his left and right knees.

2008—Completed his eighth season with the Tigers, showing his versatility as he saw action at four positions: catcher (60 games), third base (51 games), left field (two games) and center field (13 games)... played in 113 games for the Tigers, marking his fewest with the club since he played in 104 games in 2003...did not commit an error in his first 110 games of the season March 31 to Sept. 26...sidelined June 23-July 9 with a pulled oblique...saw action in three games with Toledo during an injury rehab assignment July 7-9, batting .300 with a home run and four RBI...became the Tigers primary catcher following the trade of Ivan Rodriguez to the New York Yankees July 30 as he started behind the plate in 33 of the club's next 42 games before returning to third base...batted .238 with eight home runs in 60 games at Comerica Park...hit .169 with three home runs in 53 games on the road...ranked second among American League catchers with 11 passed balls.

2007—Completed his third full season as Detroit's primary third baseman...led American League third basemen with 434 total chances and 325 assists, while he tied for the lead with 18 errors...was hit by a pitch 11 times, which tied for ninth most in the league...rank fourth with 150 strikeouts...rated as possessing the second-best infield arm in the AL by *Baseball America*...swiped a career-high two bases April 14 at Toronto...batted .373 over a 15-game stretch May 6-22, collecting four doubles, four home runs and nine RBI...sustained a small chip fracture of his left great toe after being hit by a pitch May 29 at Tampa Bay...missed five games before returning to action June 5 at Texas...collected a career-high five RBI June 10 against the New York Mets...hit .343 with 15 runs scored, six doubles, three home runs and 19 RBI in 21 games during June...ranked 10th in the AL during the month with a .440 on-base percentage...established a career high with three doubles Aug. 27 versus the New York Yankees...hit safely in a season-high seven straight games Sept. 4-10, batting .435 (10-for-23) with a double, two home run since July 21 against Kansas City, snapping a stretch of 135 at-bats without a home run...hit .333 against left-handed pitchers...ranked 10th in the AL with a .419 on-base percentage against lefties...batted .209 with righties on the mound...was seventh in the AL with 4.23 pitches per plate appearance.

2006—Established career highs with 83 runs scored and 27 home runs...the home runs were the most by a Tigers third baseman since Dean Palmer hit 38 home runs in 1999...rated as possessing the second-best infield arm and named the third-best defensive third baseman in the American League by *Baseball America*...belted a lead-off home run April 6 at Texas, his fifth career lead-off home run...equaled a career high with two home runs April 14 against Cleveland and June 18 at Chicago's Wrigley Field... tied for ninth in the AL with seven home runs during May and batted .220 with 19 RBI in 28 games

during the month...hit safely in 11-of-12 games July 13-25, batting .439 with four doubles, three home runs and 13 RBI...belted his third career grand slam Sept. 15 against Baltimore, connecting against Sendy Rleal...managed a .221 batting average in 85 games prior to the All-Star Break...batted .290 in 74 games following the break...led AL third basemen with 555 total chances and 398 assists, while he was second with 22 errors and third with 135 putouts...established a franchise record for assists by a third baseman...collected three hits in Game One of the American League Championship Series Oct. 10 at Oakland, matching the club record for hits in a LCS game.

2005—Established career highs in at bats (616), hits (161), total bases (258), doubles (31) and triples (9)...ranked fifth in the American League with nine triples and tied for eighth with 160 games played... was second in the league with 140 strikeouts...his 160 games played at third base were the most by a Tigers third baseman since Aurelio Rodriguez played in 160 games during the 1973 season...equaled a career best with a 13-game hitting streak from April 13-28, batting .365 (19-for-52) with 12 runs scored...in 22 games during April. he hit .333 with 17 runs scored and ranked ninth in the AL with a .419 on-base percentage during the month...led off the game May 8 at Angel Stadium of Anaheim with a home run off Jarrod Washburn, his first career lead-off home run...led off the game with a home run three more times during the season: May 31 against Texas (Kenny Rogers), June 18 against San Francisco (Kirk Rueter) and July 18 at Chicago-AL (Orlando Hernandez)...tied for eighth in the AL with 32 hits and 15 walks during May...cleared the center field fence at Comerica Park with a home run June 14 against San Diego...cleared the fence two more times during the season (June 18 against San Francisco and Sept. 26 against the Chicago White Sox) to become the first player to homer three times to center field at Comerica Park...did not play July 26 at Seattle, snapping his 141 consecutive games played streak dating back to Aug. 20, 2004...belted two home runs Sept. 26 against Chicago (AL) to match a career high...matched a career best with four hits against the White Sox Sept. 29...hit .282 in 80 games at Comerica Park...in 80 games on the road, he batted .240...batted .285 with a .371 on-base percentage when hitting in the lead-off spot...the on-base percentage ranked fourth in the AL...led all AL third basemen with 530 total chances, 378 assists and 23 errors, while he was second with 129 putouts...his 530 total chances at third base were the most by a Tigers player since Aurelio Rodriguez posted 536 total chances in 1975...they were the most by a Major League third baseman since Robin Ventura accepted 536 total chances for the Chicago White Sox in 1992...his 378 assists at third base were the most by a Tigers player since Aurelio Rodriguez established the club record with 389 in 1974...participated in 42 double plays at third base, the most in Tigers history.

2004—Displayed versatility by seeing action as the catcher (39), at third base (73), in left field (seven), center field (19) and right field (two)...tied for seventh in the American League with seven triples... posted a 10-game hitting streak from April 15 to 24, batting .455 (15-for-33) with eight runs scored and 10 RBI...belted his first career grand slam April 23 against Cleveland's Jason Anderson...added a second grand slam April 27 against Anaheim's Scot Shields...tied for fourth in the league with two grand slams...became the first major leaguer since Kansas City's Roger Maris Aug. 3, 1958 against Washington to triple and hit a grand slam in the same inning after pulling off the feat in the sixth inning in the game against the Indians...collected three outfield assists April 27 versus Anaheim, two from left field and one from center field, to become the first ML outfielder with three assists in a single game since Florida's Mark Kotsay on July 16, 2000 at Baltimore...in 18 games during April, he hit .333 with 15 RBI...did not commit an error in 38 consecutive games from May 1 to June 23, a stretch of 151 total chances at catcher, third base, in left field, center field and right field...hit .372 in June, which ranked fourth in the AL...was scratched from the lineup June 26 against Arizona due to a right hand injury resulting from being hit during a sacrifice bunt attempt June 25 against the Diamondbacks...X-rays revealed a non-displaced fracture of his right index finger and he was placed on the disabled list retroactive to June 26...after being reinstated from the disabled list July 15, he played in 72 of the club's final 75 games...collected a career-best four hits July 26 at Cleveland, a figure he matched at Anaheim Aug. 13...batted .306 in 27 games in August...recorded a career-high 13-game hitting streak Sept. 3-17, batting .365 (19-for-52)...hit .286 in September...batted .327 with lefties on the mound, compared to .258 against right-handed pitchers...hit .284 with runners in scoring position...batted .455 with 18 RBI when hitting with the bases loaded...hit .319 when playing third base, compared to .238 when catching and .257 when playing in the outfield...tied for eighth among AL third basemen with 12 errors.

2003—Ranked second among American League catchers with a .996 fielding percentage in his third season with the Tigers...did not commit an error in his first 57 games behind the plate from March 31 to

June 15...established a career-high with two home runs May 7 at Baltimore...optioned to Toledo June 17...hit safely in 15 of his 16 games with the Mud Hens from July 2 to 21, batting .339 with five doubles, three home runs and seven RBI...recalled from Toledo Aug. 6 and hit safely in his first 12 games back with the Tigers from Aug. 7-19...batted .404 (19-for-47) with six doubles, a home run and eight RBI during the streak...hit .325 with six doubles, a triple, three home runs and 14 RBI in 22 games during August...ranked fourth among AL catchers by throwing out 30.0 percent of base runners attempting to steal (30-of-100)...topped all AL catchers with 11 double plays.

2002—Began the season with Toledo before becoming the Tigers regular catcher following his recall April 22...started 94 games behind the plate for the Tigers...named the best defensive catcher in the International League by *Baseball America*...belted his first major league home run April 28 against Minnesota, a solo shot off Brad Radke in the fourth inning...was on the disabled list from May 12-26 with a dislocated left shoulder...hit .308 with two doubles, two triples, a home run and nine RBI in eight games during an injury rehab assignment with Toledo, May 17-25...ranked second among American League catchers with a .998 fielding percentage and tied for third with 10 passed balls...underwent arthroscopic surgery to repair his left shoulder Oct. 9, a procedure performed by Dr. Kyle Anderson in Detroit.

2001—Made the Tigers Opening Day roster out of Spring Training, seeing his first major league action...made his ML debut April 3 against Minnesota, starting behind the plate for the Tigers...was the first rookie to start behind the plate for the Tigers on Opening Day since John Sullivan on April 12, 1965 at Kansas City...doubled in the third inning off Jim Parque April 6 at Chicago (AL) for his first ML hit...dislocated his left shoulder sliding head-first into home plate June 24 against Minnesota...was on the disabled list from June 25 to Aug. 6 with the dislocated left shoulder...was assigned to the Gulf Coast League Tigers as part of an injury rehab assignment July 25...saw action in three games before his injury rehab assignment was transferred to West Michigan July 29...transferred to Toledo Aug. 2 and was reinstated from the DL and optioned to Toledo Aug. 6...compiled a 12-game hitting streak from Aug. 5-17 with the Mud Hens, batting .405 (17-for-42) with seven doubles, two home runs and 10 RBI...recalled by the Tigers Sept. 1...threw out 42.3 percent of base runners attempting to steal (22-of-52) with the Tigers...rank fourth among American League catchers with 10 passed balls...played for Escogido in the Dominican Winter League following the season...batted .259 with two doubles, a triple and three RBI in 17 games.

2000—Opened the season with Double A Jacksonville before being promoted to Toledo in July...appeared in 133 games between the two levels...selected to the Southern League's Midseason and Postseason All-Star squads...participated in the Futures Game at Turner Field in Atlanta prior to the Major League Baseball All-Star Game...named the best defensive catcher in the Southern League by *Baseball America*...led league catchers with a .990 fielding percentage...posted a season-high eight-game hitting streak from April 15 to 24, batting .500 (16-for-32) with five runs, five doubles, a triple, two home runs and 16 RBI...collected an RBI in 10 consecutive games from April 15-26, totaling 19 RBI...drove in a season-high five runs, belting a grand slam, against Birmingham April 21...earned Southern League Player of the Week honors for April 21-27...named the Tigers Minor League Player of the Month for April, hitting .353 (with 14 runs, 11 doubles, a triple, two home runs and 24 RBI in 22 games...finished with a season-high four hits and matched a season high with five RBI against Carolina May 5...named the top prospect and best defensive catcher in the Tigers organization following the season by *Baseball America*...hit .293 with 15 runs, four doubles, three home runs, 10 RBI and three stolen bases for the Souttsdale Scorpions in the Arizona Fall League following the season...named to the Arizona Fall League's All-Prospect team.

1999—Spent his second year in professional baseball with West Michigan, making 95 starts behind the plate after being converted from a shortstop to catcher in 1998...collected a season-high four hits May 23 at Clinton...compiled a 12-game hitting streak from June 10-26, tying for the team's longest streak in 1999...batted .350 (14-for-40) during that stretch with eight doubles, two home runs and 12 RBI...drilled a grand slam July 14 against South Bend, collecting a season-high four RBI...led Midwest League catchers with 114 assists...posted a .990 fielding percentage, committing eight errors... named Most Valuable Player of the California Fall League after batting .407 with 35 runs scored, seven doubles, four triples, eight home runs and 28 RBI for Lancaster following the season...led the league with a .407 batting average, while he tied for the league lead with four triples.

1998—Made his professional debut with Single-A Jamestown as he was converted from a shortstop to catcher...led the Jammers in doubles (10), home runs (8) and RBI (29)...finished third on the team with 44 hits.

PERSONAL/MISCELLANEOUS

Charles Brandon Inge was originally signed by Tigers scout Rob Guzik...he and his wife Shani have two sons: Tyler Mason (10/6/04) and Samuel Chase (8/9/07)...attended Virginia Commonwealth University...was a three-time All-Colonial Athletic Conference selection, earning honors as a shortstop as a sophomore and a relief pitcher in all three seasons...was a Second-Team All-America selection by *Baseball America* in 1998...batted .335 with 28 home runs and 144 RBI over his three-year career at VCU...inducted into the Virginia Commonwealth University Athletics Hall of Fame on December 11, 2004...had his high school jersey uniform number seven retired by Brookville High School in Lynchburg, VA in 2006...with Detroit, he participated in Tigers Dreams Come True and the Detroit Tigers Autographed Memorabilia Donation Program, Autographs for a Cause (donated funds to C.S. Mott Children's Hospital), served as a judge for the Comerica Bank Grand Slam Grant program providing a \$10,000 grant to support a Michigan high school and baseball/softball program and participated in the Tigers Winter Caravan.

LIFETIME PLAYING RECORD																				
Year	Club	AVG.	G	AB	R	н	2B	3B	HR	RBI	SH	SF	HP	BB	SO	SB	cs	SLG	OBP	E
1998	Jamestown	.230	51	191	24	44	10	1	8	29	0	1	6	17	53	8	8	.419	.312	
1999	West Michigan	.244	100	352	54	86	25	2	9	46	2	6	3	39	87	15	3	.403	.320	
2000	Jacksonville	.258	78	298	39	77	25	1	6	53	1	5	0	26	73	10	3	.409	.313	
	Toledo	.221	55	190	24	42	9	3	5	20	1	1	1	15	51	2	1	.379	.280	
2001	GCL Tigers	.100	3	10	1	1	0	0	1	2	0	0	0	2	2	0	0	.400	.250	
	West Michigan	.188	4	16	3	3	1	0	0	2	0	0	1	2	5	0	0	.350	.316	
	Toledo	.289	27	90	11	26	11	1	2	15	1	3	1	7	24	1	0	.500	.337	
	DETROIT	.180	79	189	13	34	11	0	0	15	2	2	0	9	41	1	4	.238	.215	
2002	Toledo	.262	21	65	10	17	2	4	3	13	2	1	2	11	16	1	3	.554	.380	
	DETROIT	.202	95	321	27	65	15	3	7	24	1	1	4	24	101	1	3	.333	.266	
2003	Toledo	.275	39	142	15	39	9	0	5	15	1	0	0	11	23	3	1	.444	.327	
	DETROIT	.203	104	330	32	67	15	3	8	30	4	3	5	24	79	4	4	.339	.265	
2004	DETROIT	.287	131	408	43	117	15	7	13	64	8	6	4	32	72	5	4	.453	.340	1
2005	DETROIT	.261	160	616	75	161	31	9	16	72	6	6	3	63	140	7	6	.419	.330	2
2006	DETROIT	.253	159	542	83	137	29	2	27	83	4	5	7	43	128	7	4	.463	.313	2
2007	DETROIT	.236	151	508	64	120	25	2	14	71	7	4	11	47	150	9	2	.376	.312	1
2008	Toledo	.300	3	10	2	3	0	0	1	4	0	0	0	2	2	0	0	.600	.417	
	DETROIT	.205	113	347	41	71	16	4	11	51	5	4	8	43	94	4	3	.369	.303	
2009	DETROIT	.230	161	562	71	129	16	1	27	84	1	3	17	54	170	2	5	.406	.314	2
2010	West Michigan	.400	1	5	0	2	2	0	0	1	0	0	0	0	2	0	0	.800	.400	
	DETROIT	.247	144	514	47	127	28	5	13	70	0	7	5	54	134	4	3	.397	.321	
2011	Toledo	.287	29	108	18	31	4	0	7	19	0	0	1	17	30	0	0	.519	.389	
	DETROIT	.197	102	269	29	53	10	2	3	23	5	3	2	24	74	1	1	.283	.265	
ML To	otals	.235	1399	4606	525	1081	211	38	139	587	43	44	66	417	1183	45	39	.388	.305	12

CAREER TRANSACTIONS

1998 — Selected by the Detroit Tigers organization in the 2nd round of the June Draft. **2001** — On disabled list, June 25 to August 5; included rehabilitation assignments to GCL Tigers, July 25 to 28, West Michigan, July 29 to August 1, and Toledo, August 2 to 5. **2002** — On disabled list, May 12 to 26; included rehabilitation assignment to Toledo, May 17 to 26. **2004** — On disabled list, June 26 to July 14. **2008** — On disabled list, June 23 to July 9; included rehabilitation assignment to Toledo, May 17 to 26. **2004** — On disabled list, June 26 to July 14. **2008** — On disabled list, June 23 to July 9; included rehabilitation assignment to West Michigan, August 3. **2011** — On disabled list, June 2 to 22; included rehabilitation assignment to Toledo, June 16 to 22. **2012** — On disabled list, March 30 to April 13; included rehabilitation assignment to Toledo, April 10 to 12. Released, April 26; signed by the Oakland Athletics, April 30.

	DIVISION SERIES RECORD																		
Year Club/Opp.	AVG.	G	AB	R	Н	2B	3B	HR	RBI	SH	SF	HP	BB	SO	SB	CS	SLG	OBP	Е
2006 DET vs. NYY	.133	4	15	1	2	0	0	0	0	1	0	0	0	6	0	0	.133	.133	0
2011 DET vs. NYY	.429	4	7	3	3	1	0	0	0	0	0	1	0	0	0	0	.571	.500	0
Totals	.227	8	22	4	5	1	0	0	0	1	0	1	0	6	0	0	.273	.261	0

	LEAGUE CHAMPIONSHIP SERIES RECORD																		
Year Club/Opp.	AVG	G	AB	R	Н	2B	3B	HR	RBI	SH	SF	HB	BB	SO	SB	CS	SLG	OBP	Е
2006 DET vs. OAK	.333	4	12	3	4	1	0	1	3	0	1	0	3	3	0	0	.667	.438	0
2011 DET vs. TEX	.267	6	15	3	4	0	0	1	1	1	0	0	3	3	0	0	.467	.389	0
Totals	.296	10	27	6	8	1	0	2	4	1	1	0	6	6	0	0	.556	.412	0

				V	VOF	RLD	SEF	RIES	S RE	CO	RD								
Year Club/Opp.	AVG	G	AB	R	Н	2B	3B	HR	RBI	SH	SF	HB	BB	so	SB	cs	SLG	OBP	Е
2006 DET vs. STL	.353	5	17	0	6	2	0	0	1	0	0	0	1	6	0	0	.471	.389	3
Totals	.353	5	17	0	6	2	0	0	1	0	0	0	1	6	0	0	.471	.389	3

					Α	LL-	STA	R G	AM	E RE	ECO	RD								
Year	Club/Site	AVG	G	AB	R	н	2B	3B	HR	RBI	SH	SF	HB	BB	SO	SB	cs	SLG	OBP	Е
2009	AL/STL	.000	1	1	0	0	0	0	0	0	0	0	0	0	0	0	0	.000	.000	0
Totals	5	.000	1	1	0	0	0	0	0	0	0	0	0	0	0	0	0	.000	.000	0

		V	S. Т	ΉE	AMERICA	N LEA	GU	E		
2011					CAREER					
AVG.	AB	Н	HR F	RBI	vs. TEAM	AVG.	AB	Н	HR	RBI
.167	12	2	0	0	Baltimore	.241	228	55	9	35
.214	14	3	0	0	Boston	.216	218	47	4	26
.379	29	11	0	3	Chicago	.236	534	126	14	53
.190	21	4	1	2	Cleveland	.255	518	132	20	77
—	0	0	0	0	Detroit	_	0	0	0	0
.063	32	2	0	0	Kansas City	.239	536	128	15	65
.000	7	0	0	0	Los Angeles	.245	273	67	9	38
.296	27	8	1	3	Minnesota	.209	521	109	12	49
.227	22	5	0	2	New York	.213	197	42	2	15
.053	19	1	0	2	Oakland	.208	236	49	5	28
.235	17	4	0	2	Seattle	.244	225	55	6	39
.125	8	1	0	0	Tampa Bay	.209	191	40	3	23
.222	9	2	1	2	Texas	.281	249	70	11	41
.286	14	4	0	2	Toronto	.222	194	43	8	29

VS. THE NATIONAL LEAGUE

2011					CAREER					
AVG.	AB	H	HRF	RBI	vs. TEAM	AVG.	AB	Н	HR	RBI
.167	12	2	0	2	Arizona	.217	60	13	1	6
_	0	0	0	0	Atlanta	.226	31	7	1	4
—	0	0	0	0	Chicago	.273	22	6	3	4
—	0	0	0	0	Cincinnati	.000	10	0	0	0
—	0	0	0	0	Colorado	.214	28	6	1	4
—	0	0	0	0	Florida	.231	13	3	1	2
—	0	0	0	0	Houston	.429	21	9	1	4
—	0	0	0	0	Los Angeles	.108	37	4	1	1
—	0	0	0	0	Milwaukee	.257	35	9	2	7
.000	8	0	0	0	New York	.273	33	9	1	6
—	0	0	0	0	Philadelphia	.273	22	6	1	1
.250	8	2	0	0	Pittsburgh	.259	54	14	2	6
_	0	0	0	0	San Diego	.167	24	4	1	3
.200	10	2	0	3	San Francisco	.290	31	9	2	8
_	0	0	0	0	St. Louis	.333	33	11	3	7
_	0	0	0	0	Washington	.250	32	8	0	6

MONTHLY BREAKDOWN 2011 CAREER AVG. AB H HR RBI by MONTH AVG. AB H HR RBI F00 A 2 0 4 Merch

.500	4	2	0	1	March	.400	10	4	0	1
.198	81	16	1	7	April	.250	720	180	28	108
.219	73	16	0	4	May	.228	829	189	28	97
.087	23	2	0	2	June	.264	689	182	26	98
.059	34	2	0	3	July	.224	625	140	15	79
.200	20	4	1	2	August	.231	814	188	17	96
.324	34	11	1	4	September	.218	852	186	21	101
_	0	0	0	0	October	.179	67	12	4	7

			B	ATT	ING BREAK	(DO	٧N			
2011					CAREER					
AVG.	AB	Н	HRI	RBI	by CATEGORY	AVG.	AB	Н	HR	RBI
.201	139	28	3	17	Home	.248	2286	566	76	332
.192	130	25	0	6	Road	.222	2320	515	63	255
.227	110	25	2	13	Day	.229	1609	368	53	199
.176	159	28	1	10	Night	.238	2997	713	86	388
.184	207	38	1	17	Pre-ASG	.242	2467	597	86	330
.242	62	15	2	6	Post-ASG	.226	2139	484	53	257
.245	98	24	3	6	vs. LHP	.265	1240	329	50	168
.170	171	29	0	17	vs. RHP	.223	3366	752	89	419
.137	73	10	0	17	RISP	.237	1153	273	27	415
.250	8	2	0	4	Bases Loaded	.325	117	38	5	109
.500	2	1	0	1	Pinch Hitter	.400	10	4	0	2
-	0	0	0	0	Designated Hitte	er .600	5	3	0	1

BALLPARK BREAKDOWN

	AVG.	AB	н	HR	RBI
Angel Stadium	.265	155	41	4	20
AT&T Park	.250	8	2	1	2
Busch Stadium	.417	12	5	1	2
Camden Yards	.212	118	25	6	16
Chase Field	.208	24	5	1	3
Citi Field	.375	8	3	0	1
Citizens Bank Park	.267	15	4	1	1
Comerica Park	.248	2286	566	76	332
Coors Field	.273	11	3	0	1
Dodger Stadium	.136	22	3	0	0
Fenway Park	.214	98	21	3	11
Kauffman Stadium	.232	272	63	6	27
Metrodome	.222	203	45	6	18
Miller Park	.083	12	1	0	0
Minute Maid Park	.364	11	4	1	2
O.co Coliseum	.144	125	18	2	10
Original Yankee Stadiun		66	15	0	2
PETCO Park	.000	4	0	0	0
PNC Park	.133	30	4	1	1
Progressive Field	.241	278	67	6	36
Qualcomm Stadium	.000	8	0	0	0
Rangers Ballpark	.273	128	35	4	20
RFK Stadium	.273	11	3	0	5
Rogers Centre	.184	103	19	7	19
Safeco Field	.198	106	21	1	10
Shea Stadium	.286	7	2	0	0
Sun Life Stadium	.200	10	2	1	1
Target Field	.167	48	8	0	3
Tropicana Field	.216	88	19	1	11
Turner Field	.200	25	5	0	1
U.S. Cellular Field	.222	270	60	7	27
Wrigley Field	.364	11	4	2	2
Yankee Stadium	.242	33	8	1	3

FIELDING STATISTICS

Catcher								
YEAR	PCT.	G	PO	Α	E	тс	DP	PB
2001	.989	79	330	40	4	374	3	10
2002	.998	94	484	46	1	531	3	10
2003	.996	104	500	67	2	569	11	5
2004	.988	39	209	30	3	242	1	4
2008	1.000	60	370	33	0	403	4	11
Totals	.995	376	1893	216	10	2119	22	40

Third Base

YEAR	PCT.	G	PO	Α	E	TC	DP
2004	.935	73	42	131	12	185	12
2005	.957	160	129	378	23	530	42
2006	.960	159	135	398	22	555	34
2007	.959	150	91	325	18	434	25
2008	.992	51	38	80	1	119	14
2009	.955	161	143	281	20	444	41
2010	.977	144	119	267	9	395	24
2011	.964	99	76	163	9	248	12
Totals	.961	997	773	2023	114	2910	204

Totals	.987	41	71	7	1	79	1
2008	1.000	13	26	2	0	28	0
2005	1.000	2	2	0	0	2	0
2004	.980	26	43	5	1	49	1
YEAR	PCT.	G	PO	Α	Е	тс	DP
Outfield							

INGE'S CAREER BESTS

Hits: 4 (three times), last: September 29, 2005 vs. Chicago (AL)

Home Runs: 2 (six times), April 26, 2010 at Texas; July 12, 2009 vs. Cleveland; June 18, 2006 at Chicago (NL); April 14, 2006 vs. Cleveland; September 26, 2005 vs. Chicago (AL): May 7, 2003 at Baltimore

Runs Batted In: 5 (twice), May 15, 2009 vs. Oakland; June 10, 2007 vs. New York (NL)

Stolen Bases: 2, April 14, 2007 at Toronto

Hitting Streak: 13 (twice), last: April 13 to 28, 2005

Hitless Streak (At Bats): 25, August 30 to September 17, 2002

Grand Slams: 5, September 6, 2009 at Tampa Bay (Russ Springer); May 15, 2009 vs. Oakland (Dan Giese); September 15, 2006 vs. Baltimore (Sendy Rleal); April 27, 2004 vs. Anaheim (Scot Shields); April 23, 2004 vs. Cleveland (Jason Anderson) Pinch-Hit Home Runs: None

Inside-The-Park Home Runs: None.

Game Ending Home Runs: 6, September 10, 2011 vs. Minnesota (Glen Perkins); April 13, 2011 vs. Texas (Darren Oliver); August 14, 2009 vs. Kansas City (Roman Colon); July 21, 2007 vs. Kansas City (Joakim Soria); April 29, 2007 vs. Minnesota (Jesse Crain); August 24, 2003 vs. Anaheim (Troy Percival)

Lead Off Home Runs: 5, April 6, 2006 at Texas (R.A. Dickey); July 18, 2005 at Chicago-AL (Orlando Hernandez); June 18, 2005 vs. San Francisco (Kirk Rueter); May 31, 2005 vs. Texas (Kenny Rogers); May 8, 2005 at Los Angeles-AL (Jarrod Washburn).

GEORGE KOTTARAS

CATCHER

14

Height/Weight: 6-0 / 202Bats/Throws: Left / RightBirthdate: May 10, 1983Opening Day Age: 28Birthplace/Resides: Scarbourough, Ontario, Canada / Scottsdale,Arizona

Major League Service: 2 years, 149 days Obtained: Acquired from the Milwaukee Brewers for pitcher Fautino De Los Santos, July 29, 2012 Contract Status: First year of a one-year contract through 2012.

CAREER HIGHLIGHTS

Has spent parts of four seasons in the majors with Boston (2008-09) and Milwaukee (2010-11)...is a .223 (94 for 421) hitter with 15 home runs and 53 RBI in 164 games...notched the seventh cycle in Milwaukee history Sept. 3, 2011 at Houston...was rated as the second-best prospect in the Padres or-ganization according to *Baseball America* in 2006...also participated to the All-Star Futures Game that year...led the Padres organization with a .310 batting average at Single-A Fort Wayne in 2004...was a member of the 2004 Greek Olympic team.

2011 HIGHLIGHTS

Batted .252 with five home runs and 17 RBI in 49 games with Milwaukee...made 31 starts, all behind the plate...made 22 of his 31 starts when Randy Wolf was pitching...the team posted a 3.59 ERA when he caught and was 20-11 when he started...began the season with Milwaukee before he was outrighted to Triple-A Nashville April 21...returned June 15 after batting .343 with four home runs and 21 RBI in 29 games at Nashville...notched the seventh cycle in franchise history Sept. 3 at Houston as he went 4-for-5 with two runs, a double, triple, home run and two RBI in the 8-2 win...it was his first career four-hit game...signed a one-year contract Dec. 12, avoiding arbitration.

CAREER

2010—Batted .203 with nine home runs and 26 RBI in 67 games during his first season with the Brewers...spent his first full season in the Major Leagues...made 60 starts, all behind the plate...the team posted a 4.44 ERA when he caught and was 30-30 when he started...threw out 4 of 48 runners attempting to steal (8.3%)...22 of his 43 hits went for extra bases (12 doubles, 1 triple, 9 home runs)...appeared off the bench at first base April 25 vs. Chicago (NL) and July 28 vs. Cincinnati and in right field July 27 vs. Cincinnati, marking his first career games at those positions.

2009—Batted .237 with one home and 10 RBI in 45 games with Boston...made his first career Opening Day roster...made 25 starts behind the plate, including 18 when knuckleballer Tim Wakefield was pitching...the team posted a 5.36 ERA when he caught and was 14-11 when he started...threw out 4 of 30

runners attempting to steal (13.3%)...his first Major League start was April 10 at Los Angeles (AL)... went 1-for-3...belted his first ML home run July 3 vs. Seattle with a solo shot off Mark Lowe...was on the 15-day disabled list from Aug. 1 to 31 with a lower back strain (retroactive to July 30).

2008—Batted .243 with 22 home runs and 65 RBI in 107 games at Triple-A Pawtucket...his contract was selected by Boston Sept. 8...appeared in three games with the Red Sox, going 1-for-5 off the bench...made his Major League debut Sept. 13 vs. Toronto in Game 1 of a doubleheader and went 0-for-2 with a run...struck out in his first at-bat but reached due to a wild pitch by A.J. Burnett...his first Major League hit was a double off Phil Coke Sept. 26 vs. New York (AL)...played in the Dominican Winter League.

2007—In his first season in the Red Sox organization, batted .241 with nine home runs and 39 RBI in 87 games at Triple-A Pawtucket.

2006—Entered the season as the second-best prospect in the Padres organization according to *Baseball America*...batted .255 with 10 home run and 50 RBI in 111 games between Double-A Mobile and Triple-A Portland...was a Southern League All-Star...participated in the All-Star Futures Game in Pittsburgh...was traded from San Diego to Boston Sept. 5 to complete the deal that sent LHP David Wells to the Padres Aug. 31.

2005—Batted .299 with 11 home runs and 65 RBI in 120 games between Single-A Lake Elsinore and Double-A Mobile...played for the Peoria Javelinas in the Arizona Fall League.

2004—Led the Padres organization with a .310 batting average at Single-A Fort Wayne, adding seven home runs and 46 RBI in 78 games.

2003—In his first professional season, batted .259 with seven home runs and 24 RBI in 42 games at Rookie Idaho Falls.

PERSONAL/MISCELLANEOUS

George Kottaras was originally signed by Padres scouts Lane Decker and John Ferracuti...graduated from Milliken Mills High School (Ontario, CA)...attended Connors State Junior College in Oklahoma...was a member of the 2004 Greek Olympic Team...appeared in four games, batting .250 (3-for-12) with two RBI.

					LI	FET	IME	PL/	AYIN	IG R	ECO	ORD)							
Year	Club	AVG.	G	AB	R	Н	2B	3B	HR	RBI	SH	SF	HP	BB	SO	SB	CS	SLG	OBP	Е
2003	Idaho Falls	.259	42	143	27	37	8	1	7	24	0	1	1	19	36	1	1	.476	.348	0
2004	Fort Wayne	.310	78	271	40	84	18	1	7	46	1	3	0	51	41	0	0	.461	.415	4
2005	Lake Elsinore	.303	91	337	54	102	29	0	9	50	2	4	1	50	60	2	1	.469	.390	8
	Mobile	.287	29	101	16	29	7	0	2	15	0	1	0	19	23	0	0	.416	.397	1
2006	Mobile	.276	78	257	40	71	19	1	8	33	0	2	1	50	68	0	1	.451	394	5
	Portland	.210	33	119	14	25	10	1	2	17	0	1	1	12	30	0	0	.361	.286	2
2007	Pawtucket	.241	87	294	32	71	22	0	9	39	2	4	2	32	71	1	1	.408	.316	10
2008	Pawtucket	.243	107	395	63	96	18	0	22	65	0	2	1	64	110	0	0	.456	.348	2
	BOSTON	.200	3	5	1	1	1	0	0	0	0	0	0	0	2	0	0	.400	.200	0
2009	BOSTON	.237	45	93	15	22	11	0	1	10	0	3	0	11	25	0	0	.387	.308	1
	Pawtucket	.292	10	24	1	7	3	0	0	0	0	0	0	6	6	0	0	.417	.433	0
2010	MILWAUKEE	.203	67	212	24	43	12	1	9	26	1	4	0	33	44	2	0	.396	.305	4
2011	MILWAUKEE	.252	49	111	15	28	6	1	5	17	1	1	0	10	26	0	1	.459	.311	0
	Nashville	.343	29	102	19	35	8	1	4	21	0	0	0	16	29	0	1	.559	.432	2
AL To	tals	.235	48	98	16	23	12	0	1	10	0	3	0	11	27	0	0	.388	.304	1
NL To	tals	.220	116	323	39	71	18	2	14	43	2	5	0	43	70	2	1	.418	.307	4
ML To	otals	.223	164	421	55	94	30	2	15	53	2	8	0	54	97	2	1	.411	.306	5

CAREER TRANSACTIONS

2002 — Selected by the San Diego Padres organization in the 20th round of the First-Year Player Draft. 2006 — Traded to the Boston Red Sox, September 5, to complete the deal that sent pitcher David Wells to San Diego, August 31. 2009 — On disabled list, July 30 to August 31; included rehabilitation assignment to Pawtucket, August 15 to 31. 2011 — Claimed off waivers by the Milwaukee Brewers, November 18. 2012 — Traded to the Oakland Athletics for pitcher Fautino De Los Santos, July 29.

					D	IVIS	ION	I SE	RIE	S RI	ECO	RD								
Year	Club/Opp.	AVG.	G	AB	R	Н	2B	3B	HR	RBI	SH	SF	HP	BB	SO	SB	CS	SLG	OBP	Е
2011	MIL vs. ARI	.000	1	3	0	0	0	0	0	1	0	0	0	1	1	0	0	.000	.250	0
			LE	EAG	UE (CHA	MP	ION	SHI	P SE	RIE	S R	ECO	ORD)					
Year	Club/Opp.	AVG	G	AB	R	н	2B	3B	HR	RBI	SH	SF	HB	BB	SO	SB	CS	SLG	OBP	E

.000 2 5 0 0 0 0 1 0 0 0 1 0 0.000 .000 0

2011 MIL vs. STL

		V	5. T	HE	AMERICA	N LEA	GUE			
2011					CAREER					
AVG.	AB	H	HRF	RBI	vs. TEAM	AVG.	AB	Н	HR	RBI
_	0	0	0	0	Baltimore	.000	8	0	0	0
.333	3	1	1	1	Boston	.333	3	1	1	1
_	0	0	0	0	Chicago	.500	2	1	0	1
_	0	0	0	0	Cleveland	.333	9	3	0	2
_	0	0	0	0	Detroit	.000	4	0	0	0
—	0	0	0	0	Kansas City	_	0	0	0	0
—	0	0	0	0	Los Angeles	.333	9	3	0	1
.200	5	1	0	1	Minnesota	.200	20	4	0	3
.000	4	0	0	0	New York	.273	11	3	0	1
—	0	0	0	0	Oakland	.300	10	3	0	0
_	0	0	0	0	Seattle	.200	10	2	1	1
—	0	0	0	0	Tampa Bay	.125	8	1	0	0
_	0	0	0	0	Texas	.000	3	0	0	0
—	0	0	0	0	Toronto	.077	13	1	0	1
			_				_			
		V	S. 1	H I	E NATIONAI	L LEA	GUE			
2011					CAREER					
AVG.	AB	H	HRF	RBI	vs. TEAM	AVG.	AB	н	HR	RBI
.167	6					AVO.				
.286		1	0	0	Arizona	.154	13	2	0	2
	7	1 2	0 0	0 1	Arizona Atlanta					2 2
.333	-	-	-	-		.154	13	2	0	
.333 .182	7	2	0	1	Atlanta	.154 .174	13 23	2 4	0 0	2
	7 15	2 5 2 1	0 2	1 5 1 2	Atlanta Chicago (NL)	.154 .174 .172	13 23 29	2 4 5	0 0 2	2 5 2 4
.182	7 15 11	2 5 2	0 2 1	1 5 1	Atlanta Chicago (NL) Cincinnati	.154 .174 .172 .138	13 23 29 29	2 4 5 4	0 0 2 1	2 5 2
.182 .143	7 15 11 7	2 5 2 1	0 2 1 0	1 5 1 2	Atlanta Chicago (NL) Cincinnati Colorado	.154 .174 .172 .138 .200	13 23 29 29 29 20	2 4 5 4 4	0 0 2 1 0	2 5 2 4
.182 .143 .500	7 15 11 7 4	2 5 2 1 2	0 2 1 0 0	1 5 1 2 2	Atlanta Chicago (NL) Cincinnati Colorado Florida	.154 .174 .172 .138 .200 .364 .304	13 23 29 29 20 22	2 4 5 4 4 8	0 0 2 1 0 1	2 5 2 4 5
.182 .143 .500 .714	7 15 11 7 4 7 2 0	2 5 2 1 2 5	0 2 1 0 0	1 5 1 2 2 3	Atlanta Chicago (NL) Cincinnati Colorado Florida Houston	.154 .174 .172 .138 .200 .364 .304 L) .125	13 23 29 29 20 22 23 8 0	2 4 5 4 4 8 7	0 2 1 0 1 2 0 0	2 5 2 4 5 4 0
.182 .143 .500 .714 .000 333	7 15 11 7 4 7 2 0 3	2 5 2 1 2 5 0 0 1	0 2 1 0 1 0 1 0 0 0	1 5 1 2 2 3 0 0 0	Atlanta Chicago (NL) Cincinnati Colorado Florida Houston Los Angeles (NI	.154 .174 .172 .138 .200 .364 .304 .125 .333	13 23 29 20 22 23 8 0 21	2 4 5 4 8 7 1 0 7	0 2 1 0 1 2 0 0 1	2 5 2 4 5 4 0 0 2
.182 .143 .500 .714 .000	7 15 11 7 4 7 2 0	2 5 2 1 2 5 0 0 1 1	0 2 1 0 0 1 0 0	1 5 1 2 2 3 0 0	Atlanta Chicago (NL) Cincinnati Colorado Florida Houston Los Angeles (NI Milwaukee	.154 .174 .172 .138 .200 .364 .304 L) .125	13 23 29 29 20 22 23 8 0	2 4 5 4 4 8 7 1 0	0 2 1 0 1 2 0 0	2 5 2 4 5 4 0 2 2
.182 .143 .500 .714 .000 333	7 15 11 7 4 7 2 0 3 8 6	2 5 2 1 2 5 0 0 1 1 2	0 2 1 0 0 1 0 0 0 0 0 0	1 5 1 2 2 3 0 0 0 1 0	Atlanta Chicago (NL) Cincinnati Colorado Florida Houston Los Angeles (NI Milwaukee New York (NL) Philadelphia Pittsburgh	.154 .174 .172 .138 .200 .364 .304 .) .125 .333 .222 .429	13 23 29 29 20 22 23 8 0 21 18 35	2 4 5 4 8 7 1 0 7 4 15	0 2 1 0 1 2 0 1 2 0 1 1 4	2 5 2 4 5 4 0 2 2 8
.182 .143 .500 .714 .000 .333 .125	7 15 11 7 4 7 2 0 3 8	2 5 2 1 2 5 0 0 1 1	0 2 1 0 0 1 0 0 0 0 0	1 5 1 2 2 3 0 0 1	Atlanta Chicago (NL) Cincinnati Colorado Florida Houston Los Angeles (NI Milwaukee New York (NL) Philadelphia	.154 .174 .172 .138 .200 .364 .304 .).125 	13 23 29 20 22 23 8 0 21 18	2 4 5 4 8 7 1 0 7 4	0 2 1 0 1 2 0 0 1 1	2 5 2 4 5 4 0 2 2

	MONTHLY BREAKDOWN													
2011					CAREER									
AVG.	AB	Н	HR F	RBI	by MONTH	AVG.	AB	Н	HR	RBI				
.269	26	7	0	4	April	.227	66	15	2	11				
_	0	0	0	0	May	.232	69	16	2	10				
_	0	0	0	0	June	.195	77	15	3	10				
.154	13	2	2	3	July	.202	84	17	4	11				
.190	21	4	0	4	August	.241	54	13	2	4				
.304	23	7	1	1	September	66	16	2	7					
		-	-	_			_	-		-				

.400

.000 2 0 0 0 San Francisco .063 16 1 0 0

.175 40 7 1 6

.125 8 1 0 0

.188 16 3 0 0 St. Louis

.286 28 8 2 5 October

5 1 0 0 Washington

.200

			B	ATT	ING BREAK		VN			
2011					CAREER					
AVG.	AB		HR	KRI		AVG.	AB	H	HR	
.240	50	12	1	7	Home	.226	199	45	7	27
.262	61	16	4	10	Road	.221	222	49	8	26
.280	50	14	1	6	Day	.241	166	40	3	18
.230	61	14	4	11	Night	.212	255	54	12	35
.234	47	11	2	8	Pre-ASG	.215	260	56	10	38
.266	64	17	3	9	Post-ASG	.236	161	38	5	15
.174	23	4	1	1	vs. LHP	.184	98	18	3	6
.273	88	24	4	16	vs. RHP	.235	323	76	12	47
.304	23	7	0	11	RISP	.212	99	21	1	35
—	0	0	0	0	Bases Loaded	.125	8	1	0	6
.182	11	2	0	2	Pinch Hitter	.133	15	2	0	2
_	0	0	0	0	Designated Hitte	r —	0	0	0	0

BALLPARK BREAKDOWN

	AVG.	AB	Н	HR	RBI
Angel Stadium	.333	9	3	0	1
AT&T Park	.000	7	0	0	0
Busch Stadium	.138	29	4	1	5
Camden Yards	.000	3	0	0	0
Chase Field	.143	7	1	0	2
Citi Field	.300	10	3	0	0
Citizens Bank Park	.273	11	3	0	1
Coliseum	.333	3	1	0	0
Comerica Park	.000	4	0	0	0
Coors Field	.250	16	4	0	2
Dodger Stadium	.333	3	1	0	0
Fenway Park	.309	55	17	2	10
Great American	.125	16	2	1	1
Metrodome	.200	5	1	0	0
Miller Park	.197	147	29	6	18
Minute Maid Park	.500	8	4	1	2
Nationals Park	.125	8	1	0	0
PETCO Park	.333	6	2	0	0
PNC Park	.462	13	6	2	4
Progressive Field	.000	3	0	0	0
Rogers Centre	.167	6	1	0	0
Sun Life Stadium	.273	11	3	1	2
Target Field	.333	9	3	0	2
Tropicana Field	.143	7	1	0	0
Turner Field	.083	12	1	0	0
U.S. Cellular Field	.500	2	1	0	1
Wrigley Field	.286	7	2	1	2
Yankee Stadium	.000	4	0	0	0

FIELDING STATISTICS

Catcher								
YEAR	PCT.	G	PO	Α	Е	тс	DP	PB
2008	1.000	2	5	0	0	5	0	0
2009	.995	39	196	8	1	205	1	8
2010	.991	61	434	20	4	458	4	4
2011	1.000	36	171	8	0	179	0	2
Totals	.994	138	806	36	5	847	5	14

First Base												
YEAR	PCT.	G	PO	Α	Е	TC	DP					
2010	1.000	2	1	0	0	1	0					
Totals	1.000	2	1	0	0	1	0					

Third Base

5 2 0 0

YEAR	PCT.	G	PO	Α	Е	TC	DP
2009	1.000	1	0	2	0	2	0
Totals	1.000	1	0	2	0	2	0

Outfield PCT. G PO A E TC DP

YEAR	PCT.	G	PO	Α	Е	тс	DP
2010	_	1	0	0	0	0	0
Totals	_	1	0	0	0	0	0

KOTTARAS' CAREER BESTS

Hits: 4, September 3, 2011 at Houston Home Runs: 1 (15 times), last: September 16, 2011 at Cincinnati Runs Batted In: 2 (10 times), last: September 25, 2011 vs. Florida Stolen Bases: 1 (twice), last: June 2, 2010 at Florida Hitting Streak: 5 (twice), last: August 20 to September 3, 2011 Hitless Streak (At Bats): 16, June 5 to 13, 2010 Grand Slams: None Pinch-Hit Home Runs: None Inside-The-Park Home Runs: None. Game Ending Home Runs: None Lead Off Home Runs: None

PAT NESHEK

40

RIGHT-HANDED PITCHER

Height/Weight: 6-3 / 210Bats/Throws: Switch / RightBirthdate: September 4, 1980Opening Day Age: 31Birthplace/Resides: Madison, Wisconsin / Brooklyn Park, MinnesotaMajor League Service: 4 years, 97 daysObtained: Acquired from the Baltimore Orioles for cash considerations,August 3, 2012Contract Status: First year of a one-year contract through 2012.

CAREER HIGHLIGHTS

Has spent parts of five seasons in the Majors Leagues with Minnesota (2006-08, 10) and San Diego (2011) and is 12-7 with a 3.21 ERA in 157 relief appearances...has 171 strikeouts in 154.1 innings, an average of 9.97 strikeouts per nine innings...missed the entire 2009 season recovering from "Tommy John" surgery on his right elbow...was one of five players on the Final Vote Ballot for the 2007 All-Star Game...selected to Triple-A All-Star Game in 2006 but did not play as he was recalled by the Twins and made Major League debut July 7... named to the Topps' Triple-A All-Star Team as the top relief pitcher in 2006...was also ranked as the best reliever in the International League and a Triple-A All-Star by *Baseball America* that year...led Twins minor leaguers with 24 saves in 2005...mamed to the Midwest League All-Star team in 2003.

2011 HIGHLIGHTS

Was claimed off waivers by San Diego from Minnesota on March 20 and made the Padres Opening Day roster...earned the win on Opening Day, March 31 at St. Louis, his first win since August 15, 2007 at Seattle...had four separate stints with San Diego in 2011...went 1-0 with a 2.16 ERA and a .203 opponents batting average over his first 16 outings from March 31-June 10...worked scoreless ball in 16 of his 25 outings for San Diego, including nine of 14 at home...posted a 3.46 ERA over 14 outings at home for San Diego...pitched to a 4.63 ERA in 11 outings on the road...was designated for assignment Sept. 1 and outrighted to Triple-A Tucson Sept. 6.

CAREER

2010—Started the season on the Twins Opening Day roster for the third time in his career (missed 2009 with injury)...made six appearances for the Twins and did not allow a run in his first five appearances (4.1 innings)...tossed a season-high 2.0 innings pitched April 14 vs. Boston...was on the 15-day DL with inflammation in his right middle finger, May 2-June 5...returned from his rehab assignment at Single-A Ft. Myers and was optioned to Triple-A Rochester...appeared in 30 games for the Red Wings, all in relief...posted a four-game win-streak, June 29-Aug. 3...recorded his only save of the season, August 7 at Syracuse...did not allow a run in nine consecutive appearances (11.1 ip), July 27-August 20...went 2-0 with a 5.21 ERA in 13 games before the All-Star Break and 3-1 with a save and a 2.66 ERA in 17 games after the break with Rochester...was recalled by the Twins, Sept. 6...set a career-high with three walks in a scoreless inning, Sept. 19 vs. Oakland...had a season-high with three strikeouts, Sept. 25 at Detroit.

2009—Missed the entire season recovering from "Tommy John" surgery on his right elbow.

2008—Had a season-high three strikeouts, March 31 vs. Los Angeles (AL)...did not allow a run in seven appearances (5.1 ip), April 17-30...placed on 15-day DL with an acute partial tear of the ulnar collateral ligament in his right elbow, May 9.

2007—Made the Twins Opening Day roster for the first time in career...had a 17.0-inning scoreless streak, April 21-May 26...did not allow a run in 11 consecutive appearances (10.1 ip) from May 29-June 22...was one of five players on the Final Vote Ballot for the 2007 All-Star Game...did not allow a run in nine appearances (7.1 ip) from July 7-21...tied his season-high with a three-game winning streak from July 15-28...matched a season-high with three strikeouts, July 18 vs. detroit...fired a season-high tying 2.0 innings, Sept. 4 against Cleveland...had a .183 opponents batting average against, including .181 (17-for-94) with three home runs against left-handers and .185 (27-for-146) with four home runs against right-handers...stranded 45 of 59 (76%) inherited runners and first batters faced were 8-for-62 (.129) with 22 strikeouts...tied for fifth in American League in games.

2006—Began the season at Triple-A Rochester...was 0-0 with a 0.00 ERA (9.1 ip) and three saves, April 6-21...did not allow a run in six appearances (11.1 ip) and was 1-0 with two saves, April 29-May 12... was 2-0 with a 0.52 ERA and six saves in nine appearances from May 17-June 6...selected to Triple-A All-Star Game, July 12 at Toledo...recalled and made Major League debut July 7 at Texas, pitching 2.0 scoreless innings with one hit allowed...did not allow a run in five appearances (7.0 ip), July 7-23... recorded first ML win, July 30 against Detroit...did not allow a run in nine appearances, striking out 19 and walking just one from July 30-Aug. 23...had season-high four strikeouts, Aug. 1 againist Texas and Aug. 12 against Toronto...recorded his second win, Aug. 16 against Cleveland, retiring the only batter he faced...recorded his third win in his next outing, Aug. 18 against Cleveland, retiring the only batter he faced were 4-for-31 (.129)...named to the Topps' Triple-A All-Star Team as the top relief pitcher...ranked as the best reliever in the International League and a Triple-A All-Star by *Baseball America*...was also ranked as the sixth-best prospect in the Twins' organization by the magazine entering the 2007 season.

2005—Did not allow a run in 14 of 15 appearances, going 2-0 with a 0.92 ERA and five saves from April 18-May 29...tied his season-high with five strikeouts, June 20 vs. Binghamton...did now allow a run in nine of 10 appearances, going 2-1 with a 1.69 ERA and four saves from June 24-July 20...tossed a season-high 3.0 innings, July 19 at Binghamton...averaged 10.4 strikeouts per nine innings...led Twins' minor leaguers in saves.

2004—Began the season at New Britain...did not allow a run in 10 appearances (10.0 ip), going 1-0 with one save from May 5-June 5...Was 1-0 with a 0.00 ERA (7.2 ip) and one save in five appearances, June 17-July 1...had a season-high 4.0 innings and four strikeouts, July 5 vs. Trenton...transferred to Ft. Myers July 15...did not allow a run in 10 of 12 appearances, going 0-0 with a 1.32 ERA and nine saves from July 17-Aug. 20...led the club in saves.

2003—Began the season at Quad Cities...did not allow an earned run in his first 13 appearances (14.1 ip), going 2-1 with five saves from April 5-May 4...was the Twins' Minor League Player of the Week, April 12-18...was also the Twins' Minor League Pitcher of the Month for April...did not allow a run in 13 of 14 appearances, going 1-0 with a 0.50 ERA and nine saves, May 12-June 21...had a season-high five strikeouts, June 12 at Peoria...named to the Midwest League All-Star team, June 17 at West Michigan...promoted to Ft. Myers June 23...was 3-0 with a 1.64 ERA in seven appearances from June 26-July 11...did not allow a run in nine of 11 appearances, going 1-0 with a 1.29 ERA and two saves from July 17-Aug. 6...promoted to New Britain Aug. 12...tied a season-high with 3.0 innings Aug. 17 vs. Portland...was third among Twins' minor leaguers in saves...pitched for Grand Canyon in the Arizona Fall League.

2002—Was 0-0 with a 0.00 ERA (4.0 ip) and three saves in four appearances from June 26-July 4...did not allow an earned run in 19 consecutive appearances (19.2 ip) from July 11-Aug. 20...tossed a season-high 3.1 innings Aug. 5 vs. Bristol...matched his season-high four strikeouts Aug. 20 at Kingsport...

led the club and was second in Appalachian League in saves...was fifth among Twins' minor leaguers in saves.

PERSONAL/MISCELLANEOUS

Patrick J. Neshek was originall signed by Twins scout Billy Milos...is married, Stephanee...graduated of Park Center (MN) High School in 1999 where he was named All-State as a senior...developed his sidearm delivery after an injury in high school...attended Butler University, where he holds the single-game (18 vs. Detroit, April 15, 2001), single-season (118, 2001) and career (280) strikeout records... was a 2001 Cape Cod League All-Star.

LIFETIME PITCHING RECORD																				
Year	Club	W	L	ERA	G	GS	CG	SHO	sv	IP	н	R	ER	HR	HB	BB	IBB	SO	WP	BK
2002	Elizabethton	0	2	0.99	23	0	0	0	15	27.1	13	6	3	0	2	6	0	41	1	0
2003	Quad Cities	3	2	0.52	28	0	0	0	14	34.1	20	3	2	0	1	11	2	53	1	0
	Fort Myers	4	1	2.15	20	0	0	0	2	29.1	22	8	7	2	1	6	1	29	0	1
	New Britain	1	1	5.87	5	1	0	0	1	7.2	7	5	5	2	1	3	0	5	0	0
2004	New Britain	2	1	3.82	26	0	0	0	2	35.1	34	15	15	2	1	18	5	38	1	0
	Fort Myers	0	1	2.95	16	0	0	0	10	18.1	16	7	6	2	0	2	0	19	0	0
2005	New Britain	6	4	2.19	55	0	0	0	24	82.1	69	25	20	9	2	21	3	95	3	0
2006	Rochester	6	2	1.95	33	0	0	0	14	60.0	41	13	13	7	1	14	4	87	2	0
	MINNESOTA	4	2	2.19	32	0	0	0	0	37.0	23	9	9	6	0	6	0	53	0	0
2007	MINNESOTA	7	2	2.94	74	0	0	0	0	70.1	44	25	23	7	2	27	5	74	2	0
2008	MINNESOTA	0	1	4.73	15	0	0	0	0	13.1	12	7	7	2	0	4	1	15	0	0
2009	MINNESOTA							(njure	d — Did	not pi	tch)								
2010	Fort Myers	0	0	13.50	2	0	0	0	0	2.0	3	3	3	0	0	2	0	2	0	0
	Rochester	5	1	3.89	30	0	0	0	1	39.1	40	21	17	4	3	13	6	25	0	0
	MINNESOTA	0	1	5.00	11	0	0	0	0	9.0	7	5	5	1	1	8	0	9	0	0
2011	Tucson	1	2	4.10	24	0	0	0	3	26.1	29	12	12	5	0	10	1	13	0	0
	SAN DIEGO	1	1	4.01	25	0	0	0	0	24.2	19	12	11	4	1	22	1	20	1	0
AL To	otals	11	6	3.05	132	0	0	0	0	129.2	86	46	44	16	3	45	6	151	2	0
NL To		1	1	4.01	25	0	0	0	0	24.2	19	12	11	4	1	22	1	20	1	0
ML To	otals	12	7	3.21	157	0	0	0	0	154.1	105	58	55	20	4	67	7	171	3	0

CAREER TRANSACTIONS

1999 — Selected by the Minnesota Twins organization in the 45th round of the First-Year Player Draft; did not sign. **2002** — Selected by the Minnesota Twins organization in the sixth round of the First-Year Player Draft. **2008** — On the disabled list, May 9 to October 23. **2009** — On the disabled list, February 21 to November 9. **2010** — On the disabled list, April 29 to June 4; included rehabilitation assignment to Ft. Myers, May 31 to June 4. **2011** — Claimed off waivers by the San Diego Padres, March 20. Elected free agency, September 29. **2012** — Signed by the Baltimore Orioles to a minor league contract, January 30. Traded to the Oakland Athletics for cash considerations, August 3.

	DIVISION SERIES RECORD																			
Year	Club/Opp.	W	L	ERA	G	GS	CGS	SHO	sv	IP	н	R	ER	HR	HB	BB	IBB	so	WP	BK
2006	MIN vs. OAK	0	1	9.00	2	0	0	0	0	1.0	1	1	1	0	0	0	0	1	0	0

2011							CAREER							
ERA	W	L	S	G	IP	ER	vs. TEAM	ERA	W	L	S	G	IP	ER
_	0	0	0	0	0.0	0	Baltimore	0.00	1	0	0	5	3.1	0
6.75	0	0	0	1	1.1	1	Boston	1.69	0	0	0	5	5.1	1
_	0	0	0	0	0.0	0	Chicago	4.15	1	0	0	17	13.0	6
_	0	0	0	0	0.0	0	Cleveland	1.10	2	1	0	16	16.1	2
_	0	0	0	0	0.0	0	Detroit	4.74	2	2	0	19	19.0	10
_	0	0	0	0	0.0	0	Kansas City	2.55	1	0	0	16	17.2	5
_	0	0	0	0	0.0	0	Los Angeles	3.00	1	1	0	8	6.0	2
0.00	0	0	0	1	1.0	0	Minnesota	0.00	0	0	0	1	1.0	0
_	0	0	0	0	0.0	0	New York	5.40	0	1	0	5	5.0	3
_	0	0	0	0	0.0	0	Oakland	1.17	2	0	0	7	7.2	1
0.00	0	0	0	3	3.0	0	Seattle	6.48	1	0	0	9	8.1	6
_	0	0	0	0	0.0	0	Tampa Bay	4.76	0	1	0	6	5.2	3
_	0	0	0	0	0.0	0	Texas	0.00	0	0	0	7	8.2	C
_	0	0	0	0	0.0	0	Toronto	4.82	0	0	0	8	9.1	5
			١	/S.	TH	ΕI	ATIONA	L LE/	٩G	UE				
2011							CAREER							
ERA	W	L	S	G	IP	ER	vs. TEAM	ERA	W	L	S	G		EF
3.38	0	0	0	2	2.2	1	Arizona	3.38	0	0	0	2	2.2	
1 60	0	0	0	2	20	1	Atlanta	2 00	0	0	0	2	20	

4.50	0	0	0	2	2.0	1	Atlanta	3.00	0	0	0	3	3.0
\0.00	0	0	0	1	1.2	0	Chicago	0.00	0	0	0	1	1.2
0.00	0	0	0	1	1.0	0	Cincinnati	0.00	0	0	0	1	1.0
\27.00	0	0	0	1	1.0	3	Colorado	27.00	0	0	0	1	1.0
-	0	0	0	0	0.0	0	Florida	6.75	0	0	0	2	1.1
0.00	0	0	0	2	2.0	0	Houston	0.00	0	0	0	2	2.0
0.00	0	0	0	2	1.2	0	Los Angeles	0.00	0	0	0	2	1.2
_	0	0	0	0	0.0	0	Milwaukee	0.00	0	0	0	2	3.1
13.50	0	0	0	1	0.2	1	New York	3.86	0	0	0	3	2.1
0.00	0	0	0	1	1.0	0	Philadelphia	0.00	0	0	0	1	1.0
_	0	0	0	0	0.0	0	Pittsburgh	_	0	0	0	0	0.0
_	0	0	0	0	0.0	0	San Diego	_	0	0	0	0	0.0
16.20	0	1	0	3	1.2	3	San Francisco	16.20	0	1	0	3	1.2
0.00	1	0	0	2	2.0	0	St. Louis	0.00	1	0	0	2	2.0
4.50	0	0	0	2	2.0	1	Washington	2.70	0	0	0	3	3.1

	MONTHLY BREAKDOWN													
2011 ERA	w	1	s	G	IP	ER	CAREER by MONTH	ERA	w	1	s	G	IP	ER
0.00	1	0	0	1	1.0	0	March	0.00	1	0	0	2	2.0	0
2.57	0	0	0	7	7.0	2	April	3.15	2	1	0	37	34.1	12
0.00	0	0	0	3	3.2	0	May	1.45	0	0	0	18	18.2	3
5.79	0	0	0	9	9.1	6	June	3.13	1	0	0	22	23.0	8
6.00	0	1	0	4	3.0	2	July	3.28	4	2	0	26	24.2	9
13.50	0	0	0	1	0.2	1	August	2.70	3	1	0	26	26.2	8
_	0	0	0	0	0.0	0	September	5.40	1	3	0	26	25.0	15

				P	PITC	HI	NG BREAK		W	N				
2011 ERA	w	L	s	G	IP	ER	CAREER by CATEGORY	ERA	w	L	s	G	IP	ER
3.46	0	0	0	14	13.0		Home	2.25	7	0	0	80	84.0	21
4.63	1	1	0	11	11.2	6	Road	4.35	5	7	0	77	70.1	34
3.86	1	0	0	7	7.0	3	Day	4.50	5	1	0	49	48.0	24
4.08	0	1	0	18	17.2	8	Night	2.62	7	6	0	108	106.1	31
3.52	1	1	0	23	23.0	9	Pre-ASG	2.75	4	3	0	87	85.0	26
10.80	0	0	0	2	1.2	2	Post-ASG	3.76	8	4	0	70	69.1	29
-	0	0	0	0	0.0	0	Starter	_	0	0	0	0	0.0	0
4.01	1	1	0	25	24.2	11	Reliever	3.21	12	7	0	157	154.1	55

BALL	PARK	BRFA	KDOWN

	ERA	W	L	S	G	IP	ER
Angel Stadium	4.91	0	1	0	5	3.2	2
AT&T Park	9.00	0	1	0	2	1.0	1
Busch Stadium	0.00	1	0	0	2	2.0	0
Camden Yards	0.00	0	0	0	4	2.1	0
Chase Field	0.00	0	0	0	1	1.2	0
Coliseum	0.00	1	0	0	2	2.1	0
Comerica Park	6.48	0	2	0	8	8.1	6
Coors Field	27.00	0	0	0	1	1.0	3
Fenway Park	5.40	0	0	0	2	1.2	1
Kauffman Stadium	0.00	1	0	0	6	6.0	0
Metrodome	1.90	7	0	0	62	66.1	14
Miller Park	0.00	0	0	0	1	1.2	0
Original Yankee Stadium	9.00	0	1	0	3	3.0	3
PETCO Park	3.46	0	0	0	14	13.0	5
Progressive Field	1.04	1	1	0	9	8.2	1
Rangers Ballpark	0.00	0	0	0	5	5.1	0
Rogers Centre	81.00	0	0	0	1	0.1	3
Safeco Field	5.40	1	0	0	5	5.0	3
Shea Stadium	0.00	0	0	0	2	1.2	0
Sun Life Stadium	6.75	0	0	0	2	1.1	1
Target Field	3.18	0	0	0	5	5.2	2
Tropicana Field	13.50	0	1	0	2	2.0	3
Turner Field	9.00	0	0	0	1	1.0	1
U.S. Cellular Field	7.04	0	0	0	11	7.2	6
Wrigley Field	0.00	0	0	0	1	1.2	0

FIELDING STATISTICS

1

0

0

3

0

3 0

1

Pitcher							
Year	Pct.	G	PO	Α	Е	TC	DP
2006	1.000	32	2	1	0	3	0
2007	1.000	74	3	8	0	11	0
2008	1.000	15	0	3	0	3	0
2010	1.000	11	0	2	0	2	0
2011	1.000	25	0	2	0	2	0
Totals	1.000	157	5	16	0	21	0

NESHEK'S CAREER BESTS

Low Hit Complete Game: None

Innings Pitched: 2.2, August 1, 2006 vs. Texas Strikeouts: 4 (twice), last: August 12, 2006 vs. Toronto

2 3 Longest Winning Streak: 3 (three times), last: July 0 8 15-28, 2007

Longest Losing Streak: 2, April 14, 2008-September 25, 2010

Longest Scoreless Streak: 16.1, April 21-May 25, 2007

2012 PLAYER HIGHLIGHTS

BRANDON ALLEN

• Was the A's Opening Day starter at first base March 28 but went for 7 with five strikeouts in three games before he was designated for assignment April 9...was claimed off waivers by the Tampa Bay Rays April 19.

BRETT ANDERSON

• Was placed on the 60-day disabled list March 13 as he continues his recovery from July 14, 2011 "Tommy John" surgery.

DARIC BARTON

- Homered in the fifth inning April 17 at Los Angeles to snap a career-high 76-game homerless streak...it was his first home run since Oct. 1, 2010 against Seattle...the home run also snapped a 72-game homerless streak as a first baseman, which was second longest in Oakland history...the record is 75 by Mike Hegan from July 6, 1971 to Aug. 16, 1973.
- Was batting .198 with one home run and four RBI in 37 games when he was optioned to Sacramento June 2.

JERRY BLEVINS

- Had his career-high 10.1-inning scoreless streak dating back to last season snapped April 7 against Seattle when Saunders homered in the sixth inning.
- Made his 200th career appearance Aug. 29 at Cleveland.

DALLAS BRADEN

- Was placed on the 15-day disabled list March 28 as he continues his recovery from left shoulder surgery.
- Was transferred to the 60-day disabled list April 22.

ANDREW CARIGNAN

- Was on the A's Opening Day roster and posted a 6.23 ERA in five relief appearances before he was
 optioned to Sacramento April 17.
- Recalled for a second time May 11 and allowed two runs in 2.0 innings over two outings before he was sent back to Sacramento May 16.
- Joined the A's for a third time May 27 and did not allow a run in four games (3.1 ip, 2 h, 2 bb, 4 so) before he was placed on the 15-day disabled list June 6 with a sprained ulnar collateral ligament in his right elbow...was transferred to the 60-day DL June 9.
- Had reconstructive surgery to the ulnar collateral ligament in his right elbow June 19...the surgery
 was performed in New York City by Dr. David Altchek, medical director of the New York Mets.

CHRIS CARTER

- Was recalled from Triple-A Sacramento June 29 after batting .279 with 12 home runs and 53 RBI in 72 games with the River Cats.
- Homered in each of his first two games with the A's and three of his first four...including July 6
 against Seattle when he hit the pinch-hit game-ending home run in the 11th inning...is the first
 rookie in Athletics history with a pinch-hit "walk-off" home run and the 10th player in Oakland
 history with a pinch-hit game-ending home run...he is the first Athletic with a pinch-hit "walk-off"
 home run in extra innings since Paul Lehner on April 22, 1950 against Boston.
- Had his career-high tying six-game hitting streak snapped August 2 against Toronto (7 for 22, .318).
- Had his first career three hit game August 11 at Chicago and matched that August 28 at Cleveland.

YOENIS CÉSPEDES

 Made his Major League debut March 28 against Seattle in Tokyo with a start in center field... doubled off Felix Hernandez to lead off the bottom of the seventh inning for his first ML hit.

- Hit his first ML home run in the seventh inning March 29 against Seattle in Tokyo, a two-run shot off Shawn Kelley.
- Homered in three consecutive games from March 29 to April 7...became the third player since 1918 to homer in three of his first four Major League games (Trent Oeltjen, ARI 2009 and Mike Jacobs, NYM 2005)...is the ninth player with at least three home runs in his first four games (Jacobs had 4)...the previous fastest an Oakland Athletic reached three career home runs was seven games by Kurt Abbott in 1993 and Mitchell Page in 1977.
- Had multiple RBI games in each of those contests...since 1918, he is the first Athletic and ninth Major Leaguer with three multiple RBI games over his first four career games (last: Wladimir Balentien, 2006-07).
- Struck out at least once in each of his first eight games, which is an Oakland record to start a career... the previous mark was six (Chris Carter, 2010; Brooks Conrad, 2008; Travis Buck, 2007)...matched the longest streak by an Athletic since 1918 (Troy Herriage, 1956; Norm Bass, 1961).
- Hit his fourth home run April 18 at Los Angeles in his 12th game...since 1918, that is the fastest a player has reached four career home runs in Athletics history...the previous best was by Brian Lesher, who did it in 14 games in 1996.
- Did not have a putout April 25 against Chicago, becoming the first A's outfielder without a putout in a game of 14 or more innings since Stan Javier on May 30, 1988 against New York.
- Was placed on the 15-day disabled list May 12 retroactive to May 7 with a muscle strain in his left hand...went 3 for 9 (.333) on a three-game rehab assignment with Triple-A Sacramento from May 28 to 30 and was reinstated from the DL June 1.
- Had his first career game-ending hit June 21 against Los Angeles (NL), a three-run "walk-off" home run.
- Had the first two four-hit games of his career July 15 at Minnesota and July 20 against New York.
- Was named American Leage Player of the Week July 16 for the week ending July 15 after going 8 for 14 (.571) with five runs, a double, two home runs and six RBI in the three-game series at Minnesota.
- Had a career-high nine-game hitting streak from July 8 to 21...was 19 for 33 (.576) with two doubles, four home runs, 10 RBI, eight runs scored, six multiple hit games and a 1.000 slugging percentage during the streak.
- Batted .344 in July after hitting .343 in June...tied for sixth in the AL in batting and hits (33) in July, ranked eighth in slugging (.573) and tied for eighth in RBI (19).
- Walked three times August 2 against Toronto, the first multi-walk game of his career.
- His home run August 16 at Kansas City snapped a career-high streak of 14 consecutive games without an extra base hit and a career-high 14-game homerless streak.
- Stole two bases September 1 against Boston, the first multi-steal game of his career.

BARTOLO COLÓN

- Was on his 13th career Opening Day roster and is in his 15th season in the majors.
- Made each of his first three starts against Seattle to become the first pitcher in Oakland history to make three consecutive starts against one team in the same season without missing a turn in the rotation.
- Threw 38 consecutive strikes at one point during the A's 6-0 win at Los Angeles April 18...that was the longest such streak since pitch count data is first available in 1988...the previous best was 30 by Tim Wakefield in 1998.
- Was 1-3 with a 7.92 ERA and .386 opponents batting average in five starts in May...based on a
 minimum of 25.0 innings, he had the highest opponents batting average in the majors in May and
 the third highest ERA...the opponents average was the highest single-month mark of his career and
 the ERA was third highest (7.99 in June, 2004; 7.94 in September, 1998).
- Left his start June 17 against San Diego with no outs in the third inning with a strained right oblique...was placed on the 15-day disabled list June 23 retroactive to June 18 with the injury... was reinstated July 3.

RYAN COOK

- Became the third pitcher in Athletics franchise history to record four strikeouts in an inning April 27 at Baltimore (Blake Stein, 1998; Erik Hiljus, 2001).
- Did not allow a run over his first 21 games and 23.0 innings...that was the longest season-opening scoreless streak by a player on the Athletics Opening Day roster since at least 1918...the previous

high was 21.0 innings by Alex Kellner in 1953...had a career-high 24.0 inning scoreless streak dating back to September 28, 2011.

 Was the only A's player named to the American League All-Star team and pitched a perfect seventh inning, striking out Harper and Wright...it was his first career All-Star selection...he is the seventh Oakland rookie to be named to the AL All-Star team, along with Wayne Gross (1977), Matt Keough (1978), Jose Canseco (1986), Mark McGwire (1987), Ben Grieve (1998) and Andrew Bailey (2009).

COLLIN COWGILL

- Was on the A's Opening Day roster and went 0 for 4 with three walks in three games before he was
 optioned to Sacramento April 17.
- Was recalled by Oakland May 11
- Had a career-high eight-game hitting streak from May 26 to June 5 (13 for 31, .419).
- Was placed on the 15-day disabled list June 23 with a sprained left ankle...began a rehab assignment with Single-A Stockton July 9 and went 1 for 8 (.125) in two games before he was transferred to Sacramento July 12...went 3 for 18 (.167) with a RBI in four games with the River Cats before he was reinstated from the DL and optioned to Sacramento July 17.

COCO CRISP

- Was the A's 13th different Opening Day starter in left field in the last 13 years...had 203 career starts in left entering the season, but none since October 2, 2005.
- Committed his first error since April 25, 2011 on April 7 against Seattle, snapping a 116-game errorless streak...that streak was seventh longest by an outfielder in Oakland history.
- Stole three bases June 19 against Los Angeles (NL)...it was his fifth career game of three or more steals, his fourth with the A's...in Oakland history, only Rickey Henderson (45) and Bert Campaneris (10) have more three-steal games.
- Was caught stealing after being picked off in the first inning June 21 against Los Angeles (NL), his first caught stealing since July 10, 2011 at Texas...that ended his Athletics record streak of 36 consecutive stolen bases without a caught stealing (caught stealing became an official stat in 1920)... broke the previous mark of 28 set by Stan Javier (May 31-October 1, 1995).
- Finished the game July 3 with a "walk-off" sacrifice fly...it was the 21st game-ending sacrifice fly in Oakland history, the first since Dan Johnson on May 15, 2007 against Kansas City...is the first Athletic with a leadoff home run and walk-off RBI in the same game since Rickey Henderson on August 12, 1992 against Chicago.
- Had the game-ending RBI single July 22 agianst New York.
- Had his third career two-homer game July 25 at Toronto.
- Batted .342 in July, which is his best single-month batting average since hitting .375 in September, 2008...it ranked eighth in the AL.
- Had his second game-ending sacrifice fly of the season August 3 against Toronto (July 3 vs. Boston)...is the second player in Oakland history with two "walk-off" sacrifice flies in one season (Rickey Henderson, 1992)...it was his third game-ending RBI of the season and the fifth of his career.
- Had a career-high tying five RBI August 19 against Cleveland...it was his fith career five RBI game.
- Tied for second in the AL in doubles in August (11), ranked fourth in stolen bases (9) and tied for sixth in runs (21)...the 11 doubles tied for the second best August total in Oakland history and fell one short of the record of 12 set by Jason Giambi in 1999.
- Led off the game with a home run September 1 against Boston...it was his third leadoff home run this year (June 27 at Seattle and July 3 against Boston) and the seventh of his career...it was his fifth leadoff home run as an Athletic, which is tied with Mark Kotsay for third most in Oakland history... only Rickey Henderson (43) and Bert Campaneris (10) have more.

FAUTINO DE LOS SANTOS

- Was on the A's Opening Day roster and compiled a 3.00 ERA in six relief appearances before he was
 optioned to Sacramento, April 25.
- Did not retire a batter over his final three outings before his option (5 h, 2 r, 1 er, 2 bb).
- Was traded to Milwaukee July 29 for George Kottaras.

JOEY DEVINE

- Was placed on the 15-day disabled list March 28 retroactive to March 24...underwent "Tommy John" surgery on his right elbow April 10... Dr. James Andrews performed the surgery in Pensacola, Fla., which included an ulnar collateral ligament reconstruction, an ulnar nerve transposition and a debridement of the flexor tendon...also had "Tommy John" surgery on the same elbow April 21, 2009.
- Was transferred to the 60-day DL May 15.

JOSH DONALDSON

- Was on the A's Opening Day roster but hit just .094 in nine games before he was optioned to Triple-A Sacramento April 23.
- Made nine starts, all at third base, during his first stint...his Major League experience prior to this season included seven games at catcher and two at first base.
- Was recalled May 12 and snapped a career-high tying 0 for 17 streak with his eighth inning double May 14 at Los Angeles (also May 1-13, 2010).
- Went 3 for 4 with two doubles, a home run and five RBI May 18 at San Francisco...the hits, doubles and RBI were all career highs.
- Drew his first walk of the season June 13 at Colorado, snapping a streak of 30 consecutive games without a walk dating back to September 22, 2010...that was the longest streak by an Athletic since Scott Hemond had a 31-game streak from May 3 to July 2, 1994...it was his first walk since September 19, 2010 at Minnesota.
- Was batting .182 in 19 games during his second stint with the A's when he was optioned to Sacramento June 21.
- Recalled Aug. 14.
- · Went 4-for-4 August 17 against Cleveland, his first career four-hit game.
- Homered in three straight games from August 29-31, the first time he has homered in consecutive games in his career

SEAN DOOLITTLE

• Was recalled from Triple-A Sacramento June 4 and made his major League debut June 5 against Texas (1.1 ip, 3 so)...struck out the first three batters he faced...the last A's pitcher to strike out the first three batters he faced in his career was Blake Stein on May 10, 1998 against Chicago.

STEPHEN DREW

- · Was acquired from Arizona Aug. 20 for minor league infielder Sean Jamieson.
- Singled in the fourth inning Aug. 23 at Tampa Bay for his first hit as an Athletic...that snapped a career-high 0-for-22 streak (previous: 20, twice, last: May 27-June 2, 2010).

PEDRO FIGUEROA

- Was recalled from Triple-A Sacramento April 21 and made his Major League debut that night against Cleveland...tossed a scoreless ninth and his only base runner (Cunningham walk) was erased on a double play.
- Was optioned to Sacramento May 22 after posting a 2.00 ERA with nine walks in 9.0 innings in eight games.
- Returned to Oakland June 17 and tossed 3.0 scoreless innings that day against San Diego before he was optioned back to Sacramento June 21.
- Was recalled a third time July 13 when Jim Miller went on the paternity list but was optioned back to Sacramento July 16 without appearing in a game.
- Returned to Oakland for his fourth stint Aug. 5 and did not allow a run over two appearances (3.0 ip, 1 h, 2 bb, 3 so) before he was sent back to Sacramento Aug. 7.

BRIAN FUENTES

- Recorded his 200th career save May 2 at Boston to become the sixth left-handed reliever in Major League history to reach the 200 plateau (Franco, Wagner, Myers, Righetti, Lyle).
- Had a 2.84 ERA and .222 opponents batting average over his first 19 appearances through May 27... then went 0-2 with a save, two blown saves, a 19.50 ERA and .452 opponents batting average over his final seven outings.

• Was designated for assignment on July 3 and released July 11.

GRAHAM GODFREY

- Was on the A's Opening Day roster and went 0-3 with a 5.06 ERA in three starts before he was optioned to Sacramento April 21.
- Recalled May 22 and went 0-1 with a 10.80 ERA in two games, one start, before he was sent back to Sacramento May 27.

JONNY GOMES

- Was hit by a Jonathan Braxton pitch with the bases loaded in the bottom of the 12th inning April 11 against Kansas City to force in the winning run in the A's 5-4 victory...it was his second career walk-off hit by pitch (August 21, 2011 vs. Philadelphia)...it was his fifth career walk-off RBI (two home runs, one walk)...it was the third walk-off hit by pitch in Oakland history (Mike Bordick, August 4, 1993 vs. Seattle and Olmedo Saenz, July 20, 2002 vs. Texas).
- Singled in the eighth inning April 19 at Los Angeles after homering for each of his first three hits for the season...is the first player in Oakland history whose first three hits in a season were all home runs.
- Hit the game-winning pinch-hit two-run home run in the seventh inning June 16 against San Diego, his third career pinch hit home run (last: June 28, 2008 at Pittsburgh)...it snapped a 0 for 34 streak as a pinch hitter and was his first pinch hit since August 29, 2010 against Chicago (NL).
- Hit his third career grand slam July 13 at Minnesota, his first since August 7, 2007 at Detroit...added a RBI single in the ninth inning to finish with five RBI...it was his third career game of five or more RBI, his first since June 12, 2010 against Kansas City when he had a career-high six.
- Hit his 10th home run of the season July 15 at Minnesota, the seventh time he has reached the 10-home run plateau in his career.
- Homered in three consecutive games from August 7-12, the second time he has done that in his career (April 22-25, 2006).
- Struck out in a career-high 16 consecutive games from July 28 to September 1.

A.J. GRIFFIN

• Was selected from Triple-A Sacramento June 24 and made his Major League debut that day with a start against San Francisco.

BRANDON HICKS

- Was claimed off waivers from Atlanta March 13 and was optioned to Sacramento March 15.
- Recalled by Oakland June 23 after batting .272 with 13 home runs and 48 RBI in 65 games with the River Cats... was tied for the Pacific Coast League lead in hit by pitches (7) at the time of his promotion...also ranked second in strikeouts (76), fifth in extra base hits (37), tied for sixth in doubles (21), eighth in home runs (13), ninth in runs (49) and 10th in RBI (48) and slugging (.548).
- Went 0 for 4 with four strikeouts July 13 at Minnesota ... it was the first four strikeout game of his career.
- Hit his first Major League home run July 18 against Texas, a "walk-off" shot off Michael Kirkman in the bottom of the ninth inning...became the fourth player in Athletics history to hit a game-ending home run for his first ML home run, the second this year (Derek Norris, June 24)...the other two are Dee Miles (September 14, 1939) and George Hendrick (May 28, 1972).
- Was optioned to Sacramento Aug. 2.

LUKE HUGHES

• Was claimed off waivers from Minnesota April 22 and went 1 for 13 (.077) in four games with the A's before he was designated for assignment April 30...cleared waivers and was outrighted to Sacramento May 2.

BRANDON INGE

- Agreed to terms with the A's on a one-year contract April 30 after he was released by Detroit April 26.
- Had four four-RBI game over a five-game span from May 6 to 11...according to the Elias Sports Bureau, he is the second player in Major League history with four games of four or more RBI over

a five-game stretch...the other is Lou Gehrig in 1931...now has 14 career games with four or more RBI...drove in 16 runs over that five-game stretch...since 1970, the only other Athletic to drive in 16 runs over a five-game span is Damian Miller (June 6-11, 2004).

- Had the game-ending grand slam in the bottom of the ninth inning May 8 against Toronto...it was his seventh career "walk-off" home run and his 10th "walk-off plate appearance (two singles, one sacrifice fly)...it was the sixth "walk-off" grand slam in Oakland history (Tenace, 1973; Armas, 1980; McGwire, 1990 and 1995; Ellis, 2008).
- Added another grand slam May 10 against Detroit...is just the second player in Athletics history to hit two grand slams over a three-game span...the other is Jimmie Foxx (September 22 and 24, 1932)...now has seven career grand slams.
- Had 17 RBI in his first 10 games with the A's...those are the most in Oakland history by a player in his first 10 games with the A's...the previous best was 15 by Mitchell Page (1977) and Jack Cust (2007).
- Was placed on the 15-day disabled list May 17 retroactive to May 13 with a strained right groin... it is his second stint on the disabled list this year as he began the season on Detroit's DL with a strained left groin.
- Went 5 for 5 with three runs, two doubles, two home runs (including a grand slam) and seven RBI in a start at third base for Triple-A Sacramento May 26 against Reno in the second game of his twogame rehab assignment.
- Was reinstated from the DL May 29.
- Struck out four times July 30 against Tampa Bay, matching his career high (June 21, 2006 at Milwaukee and August 14, 2007 at Cleveland).
- Had a career-high tying 13-game hitting streak from July 20 to August 3...hit.263 (15 for 57), which was the lowest batting average during a hitting streak of 12 or more games in Oakland history.

KILA KA'AIHUE

- Matched his career high with three hits April 15 at Seattle (third time, last: Sept. 28, 2010 vs. Minnesota).
- Had the game-winning RBI single in the 14th inning April 25 against Chicago, his second career walk-off hit (home run, April 1, 2011 vs. Los Angeles-AL).
- Was batting .234 with four home runs and 14 RBI in 39 games when he was designated for assignment June 6...cleared waivers and was outrighted to Triple-A Sacramento June 16.

GEORGE KOTTARAS

- Was acquired from Milwaukee July 29 for right-handed pitcher Fautino De Los Santos.
- Was tied for the National League lead with five pinch walks at the time of the trade.
- Hit his first home run as an Athletic August 8 against Los Angeles, snapping a career-high 46-game homerless streak dating back to his last home run on April 13 at Atlanta.
- · Had career highs August 31 against Boston with two home runs, five RBI and three runs scored.

BRANDON MCCARTHY

- Made his first career Opening Day start March 28 against Seattle and had a no decision in the A's 3-1, 11-inning loss...allowed just one run on six hits and no walks in 7.0 innings.
- Also started the third game of the season, April 6 against Seattle, to become the second pitcher in Oakland history to start two of the A's first three games...the other is Joe Blanton who did it in 2008, the other time the A's opened the season in Japan...also started three of the first seven games, joining Blanton as the only Oakland pitchers to do that since 1977.

JIM MILLER

- Picked up his first Major League win April 25 against Chicago...allowed two inherited runners to score in the top of the 14th inning but the A's came back with three in the bottom of the inning.
- Was optioned to Triple-A Sacramento May 11 after posting a 1.93 ERA in six relief appearances with the A's.
- Returned to Oakland May 20.
- Was placed on the paternity list July 13 and reinstated July 16.
- Was optioned to Sacramento Aug. 3.

TOMMY MILONE

- Combined with Grant Balfour on a three-hit, 1-0 shutout of Kansas City April 9 in Oakland in his A's debut...tossed 8.0 innings and allowed all three of the hits...became just the second pitcher in Oakland history to toss eight or more shutout innings in his Oakland debut (Mike Norris, complete game shutout, April 10, 1975 against Chicago)...did not strikeout a batter to become the third pitcher in Oakland history to toss at least 8.0 shutout innings and not strikeout a batter (Matt Keough, July 27, 1980 against Detroit; Catfish Hunter, May 25, 1973 against Detroit).
- Combined with Balfour on a four-hit, 2-0 shutout of Chicago April 24 in Oakland...tossed 8.0 innings and allowed three of the hits...according to the Elias Sports Bureau he is just the second
 Oakland rookie over the last 75 years to have two wins while pitching at least eight scoreless innings
 and allowing three or fewer hits in a season (Vida Blue, 1970).
- Was the winning pitcher in the A's 2-1 win over Los Angeles May 21 in Oakland...became the first pitcher in Oakland history to win each of his first four starts at the Coliseum.

BRANDON MOSS

- Was selected from Triple-A Sacramento June 6 after batting .286 with 15 home runs and 33 RBI in 51 games with the River Cats...the home runs were tied for second in the Pacific Coast League and tied for sixth in all of minor league baseball at the time of his promotion.
- Started at first base June 6 against Texas...prior to that he had not started at first base since June 24, 2008 and had just two career appearances at first.
- Homered June 7 against Texas, his first since September 2, 2009 at Cincinnati...it snapped a careerhigh 49-game homerless streak.
- Had his first career two-homer game June 12 at Colorado.
- Homered in all three games of the Colorado series June 12-14 and had four home runs total...is the first Athletic to hit four home runs in a three-game series since Geronimo Berroa against Minnesota, August 12-14, 1996.
- Matched his career-high with three hits (fifth time, first since June 20, 2009 at Colorado) and three RBI (fourth time, second time this year: June 12 at Colorado) June 14 at Colorado.
- Homered in four consecutive games June 12-15...it was the 20th time in Oakland history a player homered in at least four straight games...hit five home runs during the stretch to become the second Athletic since 2000 to hit five home runs over a four-game span (Jack Cust, May 10-13, 2007).
- Became the second player in Athletics history to hit six home runs in his first nine games with the club (Jack Cust, 2007).
- Hit six home runs in interleague play, which tied for fifth in the majors and matched the Oakland interleague record set by Miguel Tejada in 2000.
- Was named American League Player of the Week for the week of June 11-17...batted .348 with three doubles, five home runs, 10 RBI and seven runs scored in six games...it was his first Player of the Week award.
- Committed three errors in the sixth inning June 23 against San Francisco, tying the Major League
 record for most errors by a first baseman in an inning...it was the seventh time, the first since Jack
 Clark did it for St. Louis on May 25, 1987...since 1984, the only other Athletic to commit three errors in an inning is Kurt Abbott on May 10, 1998 vs. Chicago at shortstop.
- The three errors set an Oakland record for errors in a game by a first baseman...is the first Athletics first baseman to commit three errors in a game since Lou Limmer on August 19, 1954 vs. New York.
- Tied for eighth in the AL with seven home runs in June.
- Hit his 10th home run in his 24th game on July 4 at Boston...in Athletics history, only Dave Kingman reached 10 home runs in fewer than his first 24 games with the club (19 in 1984).
- Had the game-ending single in the bottom of the ninth inning July 20 against New York, his third career walk-off hit (last: July 22, 2009 vs. Milwaukee).
- Had a career-high tying seven-game hitting streak from Aug. 15 to 28 (9 for 28, .321).
- Had career highs August 31 against Boston with four hits, four RBI and four runs scored and matched his career high with two doubles...became the 12th player in Oakland history with at least four hits, four RBI and four runs scored in a game.

JORDAN NORBERTO

- Retired the final two batters May 1 at Boston for his first Major League save...he saved Jarrod Parker's first ML win, marking the first time A's pitchers recorded their first win and save in the same game since Joe Klink saved Steve Chitren's victory Sept. 30, 1990 at Texas.
- Was placed on the 15-day disabled list June 4 retroactive to May 31 with a strained left shoulder... made one rehab appearance with Triple-A Sacramento June 19 and was reinstated June 21.
- Recorded his first Major League win July 6 against Seattle when he struck out the side in the 11th inning of the A's 4-1 win.

DEREK NORRIS

- Was recalled from Sacramento June 21 after batting .273 with eight home runs and 36 RBI in 55 games in his Triple-A debut...made his Major League debut with a start at catcher that day against Los Angeles (NL) and went 0 for 3.
- Singled off Madison Bumgarner in the fifth inning June 23 against San Francisco for his first Major League hit...added a RBI single in the ninth inning for his first RBI and first multiple hit game.
- Hit his first Major League home run June 24 against San Francisco, a three-run "walk-off" shot in the bottom of the ninth off Santiago Casilla...according to the Elias Sports Bureau, he is the third player in Athletics history to hit a game-ending home run for his first ML home run...the other two are Dee Miles (September 14, 1939) and George Hendrick (May 28, 1972).
- Snapped a career-high 0 for 30 streak July 22 against New York (AL).
- Was optioned to Sacramento July 30 when George Kottaras reported to Oakland but returned Aug. 3
 when Kurt Suzuki was traded to Washington.
- Hit safely in each of his first eight games following his return (8 for 32, .250), which was the longest hitting streak of his career.

JARROD PARKER

- Was recalled from Triple-A Sacramento April 25 and had a no decision in his A's debut, a 5-4, 14-inning win over Chicago April 25 in Oakland...shutout the White Sox on five hits and a walks over
 the first six innings to extend his career-opening scoreless streak to 11.2 innings...Balfour allowed a
 run in the ninth inning for the blown save.
- Earned his first Major League win in the A's 5-3 victory at Boston May 1...Norberto recorded the save, marking the first time A's pitchers recorded their first win and save in the same game since Joe Klink saved Steve Chitren's victory Sept. 30, 1990 at Texas.

CLIFF PENNINGTON

- Doubled in the second inning June 4 against Texas to snap a career-high 0 for 29 streak (previous: 0 for 27, May 22-June 1, 2010).
- Went 3 for 3 June 15, his 28th birthday... is 6 for 12 (.500) with one double, one triple, four RBI and four runs scored in three career games on his birthday.
- Was placed on the 15-day disabled list July 20 with left elbow tendinitis...had the lowest slugging percentage in the majors (.282) and the second lowest batting average (.197) and on-base percentage (.259) when he went on the DL.
- Went 5 for 11 (.455) on a three-game rehab assignment with Sacramento from Aug. 4-6 and was reinstated from the DL Aug. 7.
- Played in the 500th game of his career September 1 against Boston.
- Went 4 for 4 September 7 at Seattle, his fourth career four-hit game (last: September 1, 2011 at Cleveland)...all four have come on the road.

ANTHONY RECKER

• Was on the A's Opening Day roster and hit .129 in 13 games as the back-up to Kurt Suzuki before he was optioned to Sacramento May 28.

JOSH REDDICK

- Was the A's fifth different Opening Day starter in right field in the last five years.
- Had career highs May 11 against Detroit with four runs, four hits (tied), two home runs and five RBI...is the eighth player in Oakland history with at least four runs, four hits, two home runs and five RBI in a game...the last was Matt Holliday (July 20, 2009 vs. Minnesota).

- Hit 10 home runs in May, which tied for third in the AL...is the first Athletic to hit 10 home runs in a month since Frank Thomas had 10 in September, 2006...also tied for fourth in the AL in runs in May (20) and tied for fifth in walks (17).
- Matched his career-high with four strikeouts June 29 against the Dodgers.
- Had the game-ending RBI double July 8 against Seattle, his second career "walk-off" hit...the other was a single on August 7, 2011 against New York.
- Went 0 for 7 with four strikeouts July 30 against Tampa Bay...is one of 15 players in Oakland history to go hitless in a game with at least seven at bats (last: Matt Holliday, May 3, 2009)...it was his second four-strikeout game of the season (June 19 vs. LAD) and third of his career (August 4, 2009 at Tampa Bay).
- Snapped a career-high 0 for 21 streak with a first inning single August 2 against Toronto (previous: 20, September 19, 2009-April 20, 2010).
- Hit his first career grand slam August 31 against Boston.
- Ranked fifth in the AL with 23 RBI in August...the RBI are his most in a month (previous: 18 in May, 2012).
- Was named AL Player of the Week for the week ending September 2, his first career weekly honor... went 12 for 31 (.387) with six runs, two doubles, three home runs and 10 RBI in seven games last week.

ADAM ROSALES

- Was on the A's Opening Day roster and appeared in one game against Seattle in Japan before he was
 optioned to Sacramento April 2.
- · Returned to Oakland May 17 but was optioned back to Sacramento June 16.
- Returned to Oakland for a third stint Aug. 2.
- His double in the seventh inning Aug. 5 against Toronto was his first since July 10, 2010, snapping a 48-game streak without a double...that was the second longest streak by an Athletic since 1993 (58, Frank Menechino from April 30, 2003 to May 9, 2004).

TYSON ROSS

- Began the season at Triple-A Sacramento and was 0-1 with a 4.00 ERA in two starts with the River Cats before he was recalled by Oakland April 17.
- Went 2-6 with a 6.51 ERA in nine starts with the A's before he was optioned back to Sacramento May 31.
- Returned on June 16 to start against San Diego and allowed two runs on one hit and four walks in 6.0 innings in a no decision...was optioned back to Sacramento the next day.
- Returned to Oakland for a third stint June 23 and went 0-2 with a 7.71 ERA in two starts before he was optioned back to Sacramento June 29.

EVAN SCRIBNER

- Was selected from Triple-A Sacramento June 6 after posting a 3.31 ERA and six saves in 23 relief appearances with the River Cats.
- Tossed 3.0 scoreless innings June 15 against San Diego and recorded his first Major League save in the A's 10-2 win.
- · Was optioned to Sacramento June 16 but returned to Oakland June 24.
- Was optioned to Sacramento Aug. 3 but returned again Aug. 5.

SCOTT SIZEMORE

 Was placed on the 60-day disabled list March 3 after tearing the anterior cruciate ligament in his left knee in the team's first full-squad workout Feb. 27 in Phoenix...underwent successful reconstructive surgery March 21...the surgery was performed by Dr. Douglas Freedberg of the Arizona Sports Medicine Center of Scottsdale...will miss the entire 2012 season.

SETH SMITH

- Was the A's eight different Opening Day starter at designated hitter in the last eight years.
- Hit his first home run of the season April 22 against Cleveland, a two-run shot off Masterson in the fourth inning, to snap a career-high 45-game homerless streak...his previous high was 35 (June 22-July 31, 2011)...it was his first home run since Aug. 23, 2011 against Houston.

- Went 0 for 4 with four strikeouts April 30 at Boston, the first four-strikeout game of his career.
- Went 4 for 5 on June 4 against Texas, his second career four-hit game (also September 4, 2009 vs. Arizona).
- Hit his 10th home run of the season July 15 at Minnesota, his fourth consecutive season with double figures in home runs.
- Matched his career-high with five RBI July 27 at Baltimore, despite not entering the game until the sixth inning...became the third player in Oakland history to drive in five runs off the bench (Mickey Tettleton, August 24, 1986 and Erubiel Durazo, July 10, 2004).
- Was placed on the 15-day disabled list Aug. 3 with a strained left hamstring.

ERIC SOGARD

- Had a career-high three RBI, April 15 at Seattle.
- Was optioned to Sacramento May 21 but returned to Oakland June 16...appeared in just one game before he was optioned back to Sacramento June 24.
- · Recalled a third time July 20 when Pennington went on the disabled list.

KURT SUZUKI

- Made his fifth consecutive Opening Day start at catcher...the five starts are second most by a catcher in Oakland history...only Terry Steinbach, with nine, has more.
- Made his 598th career appearance at catcher April 7 against Seattle, which moves him past Ossee Schreckengost for fifth most in Athletics history.
- Had five assists April 25 against Chicago, the third time in Oakland history a catcher had five or more assists in a game (6, Jim Essian vs. Texas on Sept. 19, 1979; 5, Jeff Newman vs. Toronto on Aug. 13, 1979).
- Snapped a career-high 78-game homerless streak July 22 against New York...his previous high was 56 games from July 29-October 2, 2010...it was his first homer since September 15, 2011 against Detroit...the home run also snapped a career-high streak of 17 consecutive games without a RBI (previous: 16, July 28-August 14, 2008).
- Was traded to the Washington Nationals with cash for minor league catcher George Freitas, Aug. 3.

MICHAEL TAYLOR

- Was recalled from Triple-A Sacramento May 4 and went 3 for 16 (.188) in four games before he was
 optioned to Sacramento May 11.
- Returned Aug. 3 and went 0 for 5 in two games before he was sent back to Sacramento Aug. 5.

RICH THOMPSON

- Was claimed off waivers from the Los Angeles Angels April 20 and appeared in one game for the A's before he was designated for assignment April 25...faced Chicago on April 23 (0.2 ip, 1 h).
- · Cleared waivers and was outrighted to Sacramento April 27.

NEIL WAGNER

- Was recalled from Triple-A Sacramento April 17 but did not appear in a game before he was optioned back to Sacramento April 20.
- Was claimed off waivers by San Diego May 28.

JEMILE WEEKS

- Played in the 100th game of his career April 6 against Seattle and collected 126 hits over that span... since 1918, the only player in Athletics history with more hits over the first 100 games of his career is Wally Moses, who had 134 hits in his first 100 games with the Philadelphia A's in 1935-36...the previous Oakland record was 122 by Ben Grieve.
- Went 0 for 3 April 14 at Seattle, snapping a 20-game road hitting streak dating back to August 24 of last year...hit .349 (30 for 86) during the streak, which tied for second longest in Oakland history and fell two short of the record of 22 set by Mike Davis from April 22 to June 17, 1987.
- Stole his 10th base of the season May 15 at Los Angeles (AL)...is the fifth player in Oakland history
 to steal at least 10 bases in each of his first two seasons, the first since Jason McDonald in 1997.
- · Had two RBI June 4 against Texas, snapping a career-high 25-game streak without an RBI.
- Had the first three-walk game of his career June 19 against Los Angeles (NL).

- Went a career-high 35 consecutive games without a stolen base from May 16 to June 25.
- Went 0 for 7 July 30 against Tampa Bay but had the "walk-off" sacrifice fly in the bottom of the 15th inning...it was his first career game-ending RBI and the 22nd game-ending sacrifice fly in Oakland history (last: Crisp, July 3, 2012 vs. Boston)...is the second player in Oakland history to go hitless in at least seven at bats but still drive in a run (Matt Holliday, May 3, 2009 at Seattle).
- Had a career-high 31-game errorless streak from June 23 to July 31.

PLAYER TRANSACTIONS

March 3	Yoenis Céspedes agrees to terms on a four-
	year contract; Scott Sizemore placed on the 60-day disabled list (torn left ACL)
March 11	Sean Doolittle and Jermaine Mitchell
	optioned to Sacramento
March 13	Brandon Hicks claimed off waivers from
	Atlanta; Brett Anderson placed on the
	60-day disabled list (left ulnar collateral
March 15	ligament surgery)
March 18	Brandon Hicks optioned to Sacramento Chris Carter, Michael Taylor and Neil
Waren 10	Wagner optioned to Sacramento
March 19	Jarrod Parker and Derek Norris optioned to
	Sacramento
March 20	Pedro Figueroa and Brad Peacock optioned
M 1 20	to Sacramento
March 28	Dallas Braden placed on the 15-day disabled list retroactive to March 24 (left shoulder
	surgery recovery); Joey Devine placed on
	the 15-day disabled list retroactive to March
	24 (right biceps tendinitis)
April 2	Adam Rosales optioned to Sacramento
April 3	Daric Barton placed on the 15-day disabled
	list retroactive to March 24 (strained right shoulder)
April 4	Tyson Ross optioned to Sacramento
April 5	Daric Barton sent to Sacramento on a rehab
	assignment
April 9	Daric Barton reinstated from the disabled
	list; Brandon Allen designated for
April 17	assignment
April 17	Tyson Ross and Neil Wagner recalled from Sacramento; Andrew Carignan and Collin
	Cowgill optioned to Sacramento
April 19	Brandon Allen claimed off waivers by
	Tampa Bay
April 20	Rich Thompson claimed off waivers from
	Los Angeles (AL); Neil Wagner optioned to Sacramento
April 21	Pedro Figueroa recalled from Sacramento;
1	Graham Godfrey optioned to Sacramento
April 22	Luke Hughes claimed off waivers from
	Minnesota; Dallas Braden transferred to the
A	60-day disabled list
April 23 April 25	Josh Donaldson optioned to Sacramento Jarrod Parker recalled from Sacramento; Jim
April 25	Miller selected from Sacramento; Fautino
	De Los Santos optioned to Sacramento;
	Rich Thompson designated for assignment
April 27	Rich Thompson outrighted to Sacramento
April 30	Brandon Inge agrees to terms on a one-
	year contract; Luke Hughes designated for assignment
	assignment
May 2	Luke Hughes outrighted to Sacramento
May 4	Coco Crisp placed on the 15-day disabled
	list retroactive to May 3 (inner ear infection);
	Michael Taylor recalled from Sacramento
May 11	Andrew Carignan and Collin Cowgill recalled from Sacramento; Jim Miller and
	Michael Taylor optioned to Sacramento

- May 12 Yoenis Céspedes placed on the 15-day disabled list retroactive to May 7 (strained muscle in left hand); Josh Donaldson recalled from Sacramento
- May 15 Travis Blackley claimed off waivers from San Francisco; Joey Devine transferred to the 60-day disabled list
- May 16 Andrew Carignan optioned to Sacramento
- May 17 Brandon Inge placed on the 15-day disabled list retroactive to May 13 (strained left groin); Adam Rosales recalled from Sacramento
- May 20 Brandon McCarthy placed on the 15-day disabled list retroactive to May 18 (strained right shoulder); Jim Miller recalled from Sacramento
- May 21 Coco Crisp reinstated from the disabled list; Eric Sogard optioned to Sacramento
- May 22 Graham Godfrey recalled from Sacramento; Pedro Figueroa optioned to Sacramento
- May 25 Brandon Inge sent to Sacramento on a rehab assignment
- May 27 Andrew Carignan recalled from Sacramento; Graham Godfrey optioned to Sacramento
- May 28 Brandon Inge reinstated from the disabled list; Anthony Recker optioned to Sacramento; Neil Wagner claimed off waivers by San Diego; Yoenis Céspedes sent to Sacramento on a rehab assignment
- May 31 Tyson Ross optioned to Sacramento
- June 1 Yoenis Céspedes reinstated from the disabled list
- June 2 Brandon McCarthy reinstated from disabled list; Daric Barton optioned to Sacramento
- June 4 Jordan Norberto placed on the 15-day disabled list retroactive to May 31 (strained left shoulder); Sean Doolittle recalled from Sacramento
- June 6 Brandon Moss and Evan Scribner selected from Sacramento; Andrew Carignan placed on the 15-day disabled list (sprained ulnar collateral ligament in right elbow); Kila Ka'aihue designated for assignment
- June 9 Danny Farquhar claimed off waivers from Toronto and optioned to Sacramento; Andrew Carignan transferred to the 60-day disabled list
- June 16 Tyson Ross and Eric Sogard recalled from Sacramento; Adam Rosales and Evan Scribner optioned to Sacramento; Kila Ka'aihue outrighted to Sacramento
- June 17 Pedro Figueroa recalled from Sacramento; Tyson Ross optioned to Sacramento
- June 19 Jordan Norberto sent to Sacramento on a rehab assignment
- June 21 Jordan Norberto reinstated from the disabled list; Derek Norris recalled from Sacramento; Pedro Figueroa and Josh Donaldson optioned to Sacramento

June 23	Tyson Ross and Brandon Hicks recalled
	from Sacramento; Bartolo Colón placed on
	the 15-day disabled list retroactive to June 18 (strained right oblique); Collin Cowgill
	placed on the 15-day disabled list (sprained
	left ankle)
June 24	Evan Scribner recalled from Sacramento;
	A.J. Griffin selected from Sacramento;
	Brandon McCarthy placed on the 15-day
	disabled list retroactive to June 20 (strained
	right shoulder); Eric Sogard optioned to
	Sacramento; Danny Farquhar designated for
	assignment
June 26	Danny Farquhar claimed off waivers by the
June 20	New York Yankees
June 29	Chris Carter recalled from Sacramento; Tyson Ross optioned to Sacramento
	Tyson Ross optioned to Sacramento
July 3	Bartolo Colón reinstated from the
buly 5	disabled list; Brian Fuentes designated for
	assignment
July 9	Collin Cowgill sent to Stockton on a rehab
-	assignment
July 11	Brian Fuentes released
July 12	Collin Cowgill transferred to Sacramento on
	rehab
July 13	Pedro Figueroa recalled from Sacramento;
Luber 17	Jim Miller placed on paternity list
July 16	Jim Miller reinstated from the paternity list;
July 17	Pedro Figueroa optioned to Sacramento Collin Cowgill reinstated from the disabled
July 17	list and optioned to Sacramento
July 20	Cliff Pennington placed on the 15-day
<i>vary</i> 20	disabled list (left elbow tendinitis); Eric
	Sogard recalled from Sacramento
July 21	Brett Anderson sent to Stockton on a rehab
	assignment
July 26	Brett Anderson transferred to Sacramento
	on rehab
July 29	Acquired George Kottaras from the
	Milwaukee Brewers for Fautino De Los
July 30	Santos Derek Norris optioned to Sacramento;
July 50	Derek Norris optioned to Sacramento; Brandon McCarthy sent to Sacramento on
	a rehab assignment
	a foliab assignment
August 2	Adam Rosales recalled from Sacramento;
U	Brandon Hicks optioned to Sacramento
August 3	Kurt Suzuki traded to the Washington
	Nationals with cash for minor league
	catcher David Freitas; minor league pitcher
	Pat Neshek acquired from the Baltimore
	Orioles for cash considerations and selected
	from Sacramento; Dan Straily selected from
	Sacramento; Derek Norris and Michael Taylor recalled from Sacramento; Seth
	Smith placed on the 15-day disabled list
	(strained left hamstring): Jim Miller and

Evan Scribner optioned to Sacramento; Cliff Pennington sent to Sacramento on a

rehab assignment

- August 5 Pedro Figueroa and Evan Scribner recalled from Sacramento; A.J. Griffin placed on the 15-day disabled list (strained right shoulder); Michael Taylor optioned to Sacramento
- August 7 Cliff Pennington reinstated from the disabled list; Pedro Figueroa optioned to Sacramento
- August 10 Brandon McCarthy reinstated from the disabled list; place Eric Sogard on the 15day disabled list retroactive to August 7 (strained back)
- August 14 Brandon Inge placed on the 15-day disabled list retroactive to August 12 (sprained right shoulder); Josh Donaldson recalled from Sacramento
- August 20 Brett Anderson reinstated from the disabled list; Dan Straily optioned to Sacramento; Anthony Recker designated for assignment; Seth Smith and Eric Sogard sent to Sacramento on a rehab assignment; Stephen Drew acquired from the Arizona Diamondbacks for minor league infielder Sean Jamieson
- August 21 Seth Smith reinstated from the disabled list; Jordan Norberto placed on the 15day DL retroactive to August 18 (strained left shoulder); Jemile Weeks optioned to Sacramento; Graham Godfrey designated for assignment
- August 22 Bartolo Colón placed on the restricted list; A.J. Griffin sent to Sacramento on a rehab assignment;
- August 23 Tyson Ross recalled from Sacramento; Brandon Inge sent to Sacramento on a rehab assignment; Eric Sogard returned from rehab assignment
- August 24 Jim Miller recalled from Sacramento; Tyson Ross optioned to Sacramento; Jesse Chavez acquired from the Toronto Blue Jays for cash considerations
- August 26 Jesse Chavez optioned to Sacramento
- August 27 Anthony Recker traded to the Chicago Cubs for minor leaguer Blake Lalli
- August 29 Graham Godfrey outrighted to Sacramento
- August 31 Pedro Figueroa recalled from Sacramento; Jim Miller optioned to Stockton
- Sept. 1 A.J. Griffin and Brandon Inge reinstated from the disabled list; Collin Cowgill and Brandon Hicks recalled from Sacramento
- Sept. 3 Tyson Ross recalled from Sacramento Sept. 4 Jim Miller recalled from Stockton
- Sept. 6 Brandon Inge placed on the 15-day disabled list (strained right shoulder)
- Sept. 7 Dan Straily recalled from Sacramento
- Sept. 10 Daric Barton, Jesse Chavez and Jemile Weeks recalled from Sacramento

FINAL SPRING TRAINING STATISTICS

BATTING

NAME	BA		OBP	G	AB	R	Н	ΤВ	2B	3B	HR	RBI	SH	SF H	IBP	BB	IBB	SO	SB	cs	GDP	Е
Allen	.314	.571	.366	14	35	7	11	20	3	0	2	14	0	2	2	2	0	5	0	0	0	1
Barfield	—	—	_	1	0	0	0	0	0	0	0	0	0	0	0	0	0	0	0	0	0	0
Barton	.176	.235	.364	7	17	4	3	4	1	0	0	0	0	0	0	5	0	4	0	0	2	0
Cabrera	1.000	4.000	1.000	1	1	1	1	4	0	0	1	1	0	0	0	0	0	0	0	0	0	0
Carter	.217	.304	.321	12	23	4	5	7	2	0	0	1	0	1	0	4	0	10	0	0	0	0
Cespedes	.229	.429	.308	11	35	3	8	15	4	0	1	2	0	0	0	4	0	12	0	0	1	0
Choice	.286	.286	.286	5	7	0	2	2	0	0	0	2	0	0	0	0	0	2	0	0	1	0
Coleman	.000	.000	.000	1	1	0	0	0	0	0	0	0	0	0	0	0	0	1	0	0	0	0
Cowgill	.396	.563	.455	20	48	7	19	27	4	2	0	9	0	1	1	5	0	9	4	2	0	0
Crisp	.263	.368	.333	13	38	4	10	14	0	2	0	4	0	0	0	4	0	6	0	0	1	0
Crumbliss	1.000	1.000	1.000	1	1	0	1	1	0	0	0	0	0	0	0	0	0	0	0	0	0	0
Donaldson	.270	.413	.319	20	63	6	17	26	3	0	2	10	0	1	0	5	0	16	2	0	2	4
Fiorentino	.333	.444	.571	12	9	5	3	4	1	0	0	1	0	0	0	5	0	1	0	0	0	0
Gomes	.250	.625	.467	17	32	11	8	20	3	0	3	4	0	0	2	11	0	8	1	0	0	0
Green	.250	.625	.222	9	8	1	2	5	0	0	1	3	0	1	0	0	0	2	1	0	0	0
Horton	.308	.462	.357	11	13	2	4	6	2	0	0	3	0	0	1	0	0	3	0	0	0	1
Hunter, C.	.429	.857	.500	8	7	3	3	6	0	0	1	2	0	0	1	0	0	2	1	0	0	0
Ka'aihue	.250	.575	.311	17	40	8	10	23	4	0	3	6	0	1	0	4	0	9	0	0	1	1
Ladendorf	.250	.250	.250	4	4	1	1	1	0	0	0	0	0	0	0	0	0	1	0	0	0	0
Moss	.500	.773	.522	13	22	4	11	17	3	0	1	7	0	0	0	1	0	6	0	0	0	0
Norris	.250	.500	.250	10	16	1	4	8	1	0	1	6	0	0	0	0	0	3	0	0	0	0
Ortiz	1.000	2.000	1.000	3	1	1	1	2	1	0	0	0	0	0	0	1	0	0	0	0	0	0
Parker, S.	.000	.000	.000	1	1	0	0	0	0	0	0	0	0	0	0	0	0	0	0	0	0	0
Pennington	.385	.487	.467	14	39	7	15	19	4	0	0	3	0	0	0	6	0	3	1	0	0	5
Powell	.333	.500	.333	3	6	0	2	3	1	0	0	2	0	0	0	0	0	1	0	0	0	0
Pridie	.143	.286	.333	4	7	2	1	2	1	0	0	0	0	0	0	2	0	1	0	0	0	0
Ramirez	.167	.556	.250	7	18	4	3	10	1	0	2	3	0	0	0	2	0	2	0	0	2	0
Recker	.265	.412	.297	14	34	4	9	14	2	0	1	4	0	1	0	2	0	10	0	0	1	0
Reddick	.304	.587	.333	15	46	10	14	27	2	1	3	12	0	0	0	2	0	12	1	1	2	0
Rosales	.167	.222	.261	12	18	3	3	4	1	0	0	2	1	2	0	3	0	4	0	2	0	1
Smith	.244	.366	.326	16	41	4	10	15	3	1	0	5	0	0	0	5	0	8	0	0	5	0
Sogard	.296	.519	.361	21	54	14	16	28	3	0	3	9	0	1	0	6	0	6	2	1	1	2
Spina	.000	.000	.000	1	1	0	0	0	0	0	0	0	0	0	0	0	0	0	0	0	0	0
Stassi	.000	.000	.000	2	2	0	0	0	0	0	0	0	0	0	0	0	0	1	0	0	0	0
Suzuki	.243	.378	.349	15	37	7	9	14	2	0	1	3	0	0	0	6	0	5	0	0	0	1
Taylor	.200	.200	.292	12	20	3	4	4	0	0	0	1	0	1	0	3	0	6	0	1	0	1
Timmons	.270	.297	.364	20	37	6	10	11	1	0	0	5	0	1	1	5	0	4	1	0	2	1
Weeks	.339	.554	.345	16	56	8	19	31	3	0	3	10	0	1	0	1	0	9	2	1	0	3
TEAM	.284	.468	.356	24	842	145		394	56	6		134	1	14	8	94	0	176	16	8	21	23
OPPONENT	5 .250	.387	.323	24	811	117	203	314	34	4	23	111	3	7	5	86	0	161	27	11	20	25

PITCHING

NAME	w	L	ERA	G	GS	CGS	но	sv	INN	Н	R	ER	HR	SH	SFH	IBP	BB	IBB	so	WP	BK	BA
Balfour	0	0	6.75	7	0	0	0	0	6.2	9	5	5	3	0	0	0	4	0	6	0	0	.346
Banwart	0	0	0.00	1	0	0	0	1	1.0	1	0	0	0	0	0	0	0	0	0	0	0	.333
Barham	0	0	0.00	2	0	0	0	0	1.1	1	0	0	0	0	0	0	1	0	1	0	1	.200
Blevins	1	0	3.86	8	0	0	0	0	7.0	4	3	3	2	0	0	0	1	0	6	0	0	.167
Bowman	0	0	0.00	1	0	0	0	0	1.0	0	0	0	0	0	0	0	1	0	0	0	0	.000
Carignan	0	0	2.16	7	0	0	0	0	8.1	8	3	2	2	0	0	0	0	0	9	0	0	.258
Castro	1	0	3.00	2	0	0	0	0	3.0	4	1	1	0	0	0	0	1	0	2	0	0	.333
Colon	1	0	5.40	2	2	0	0	0	6.2	7	4	4	1	0	0	0	0	0	5	0	0	.250
Cook	0	0	3.38	7	0	0	0	0	8.0	2	3	3	1	0	0	0	3	0	6	1	0	.077
De Los Santos	0	1	4.32	9	0	0	0	1	8.1	6	6	4	1	1	0	1	5	0	5	5	0	.194
Devine	0	0	13.50	3	0	0	0	0	2.2	2	4	4	0	0	0	0	3	0	2	1	0	.200
Doolittle	0	0	0.00	2	0	0	0	0	1.1	1	0	0	0	0	0	0	1	0	3	0	0	.200
Figueroa	1	0	0.00	7	0	0	0	0	7.0	4	0	0	0	1	0	1	2	0	5	0	0	.167
Fuentes	0	0	6.43	7	0	0	0	0	7.0	6	5	5	2	0	0	0	4	0	5	0	0	.231
Godfrey	1	2	5.09	6	4	0	0	0	17.2	19	10	10	2	0	0	0	6	0	13	1	0	.268
Gonzalez	0	0	15.00	2	0	0	0	0	3.0	6	5	5	0	0	0	0	1	0	2	0	0	.429
Gray	0	0	5.40	2	0	0	0	0	3.1	3	3	2	0	0	1	0	4	0	1	0	0	.273
Hernandez	0	0	27.00	1	0	0	0	0	0.1	2	1	1	1	0	0	0	0	0	0	0	0	.667
Hunter, B.	0	0	0.00	2	0	0	0	0	2.0	1	0	0	0	0	0	0	0	0	1	0	0	.143
McCarthy	0	0	4.63	3	3	0	0	0	11.2	13	9	6	0	1	2	0	4	0	6	0	0	.283
Miller	0	0	4.91	4	0	0	0	0	3.2	3	3	2	0	0	0	0	5	0	5	1	0	.200
Milone	2	1	4.91	5	4	0	0	0	14.2	13	9	8	3	0	1	0	1	0	12	0	0	.232
Norberto	1	0	3.38	10	0	0	0	0	10.2	11	5	4	1	0	1	0	4	0	12	1	0	.256
Parker, J.	2	1	3.27	4	3	0	0	0	11.0	6	4	4	0	0	0	1	13	0	9	1	-	.162
Peacock	0	1	12.86	3	2	0	0	0	7.0	12	11	10	0	0	1	0	4	0	4	2	0	.375
Ross	2	1	1.80	5	5	0	0	0	15.0	15	4	3	0	0	0	0	7	0	10	0	0	.263
Schlichting	2	0	5.40	6	1	0	0	1	11.2	12	7	7	1	0	0	0	3	0	7	0	0	.261
Scribner	1	0	1.38	8	0	0	0	1	13.0	10	2	2	0	0	0	2	3	0	10	0	0	.213
Souza	0	0	4.50	3	0	0	0	1	2.0	3	1	1	1	0	0	0	0	0	0	1	0	.375
Thornton	0	0	0.00	2	0	0	0	0	2.0	2	0	0	0	0	0	0	1	0	1	0	0	.250
Threets	0	0	1.17	7	0	0	0	1	7.2	6	1	1	0	0	0	0	2	0	8	2	0	.231
Treinen	0	0	0.00	1	0	0	0	0	1.0	0	0	0	0	0	0	0	0	0	1	0	0	.000
Wagner	0	0	13.50	5	0	0	0	1	5.1	11	8	8	2	0	1	0	2	0	4	0		.458
Walz	0	0	0.00	1	0	0	0	0	1.0	0	0	0	0	0	0	0	0	0	0	0		.000
TEAM	15	7	4.44	24	24	0	1		213.0	203	117	105	23	3	7	5	86	0	161	16		.250
OPPONENTS	7	15	4.99	24	24	0	0	3	211.0	239	145	117	29	1	14	8	94	0	176	15	4	.284

STATS AT THE ALL-STAR BREAK

PLAYER AVG G AB R H TB 2B 3B HR FI P B B SO SE CS DP E SLG OD 0 1 0 0 1 0 1 0 1 0 1 0 1 0 1 0 1 0 1 0 1 0 2 0 1 0 1 0 2 0 1 0 1 0 1 0 1 0 1 0 0 1 0 1 0 1 0 1 0 1 0
Allen,B 000 3 7 0
Barton,D. 198 37 106 7 21 30 6 0 1 4 0 0 1 19 0 30 1 0 1 0 2.83 3.325 Carpedes/L 263 54 198 19 29 21 1 0 3 5 0 0 1 0 1 0 2.94 3.325 Cespedes/L 263 54 198 19 20 1 1 0 1 1 0 0 1 1 0 0 1 1 0 0 1 1 0 1 1 0 1 1 0 1 1 0
+Carter,C 353 6 17 6 6 16 1 0 3 5 0 0 1 0 5 0 0 0 2 941 389 +Cespedes,Y 223 54 198 9 52 92 11 1 9 36 0 1 0 1 0 24 3 0 3 343 Crowgil,C 236 60 220 3 52 0 1 9 0 1 0 24 3 0 1 6 1 0 0 0 1 0 1 0 1 0 1 0 1 0 1 1 0 0 0 1 1 0 1 1 0 1 1 0<
+Cespedes,Y 263 54 198 19 52 92 11 1 9 36 0 1 3 16 1 48 6 2 5 1 465 326 Crisp,C 271 32 96 9 26 30 1 0 1 0 10 11 0 24 3 4 3 0 318 290 Crisp,C 236 60 9 25 1 4 7 3 0 0 2 0 1 0 1 1 0 1 1 0 1 1 3 0 1 1 0 0 1 1 0 0 0 0 0 0 0 0 0 0 0 0 0 0 0 0 0 <td< td=""></td<>
+Cowgill,C 271 32 96 9 26 30 1 0 1 9 0 1 0 11 0 24 3 4 3 0 313 343 Crisp,C 236 60 220 23 52 70 5 2 3 18 6 1 0 1 0 28 16 2 5 3 318 299 +Donaldson, 153 28 98 5 14 7 3 0 <
Crisp,C 236 60 220 23 52 70 5 2 3 18 6 1 0 20 0 28 16 2 5 3 318 299 +Donaldson, 153 23 5 15 23 5 0 1 7 0 1 0 1 0 2 6 1 0 1 1 6 25 1 0 1 1 3 25 2 17 1 1 1 1 0 1 1 16 2 3 3 16 0 0 0 0 1 1 0 0 0 1 1 1 0 0 0 1 1 1 0 1 1 1 1 1 1 <t< td=""></t<>
+Donaldson, .153 28 98 5 15 23 5 0 1 7 0 1 0 1 0 26 1 0 1 0 26 1 0 1 3 25 1 4 7 3 0 0 2 0 0 1 3 25 1 4 7 3 0 0 2 0 1 10 0 0 1 10 10 0 1 10 10 0 10 0 10 10 10 10 10 10 10 10 10 10 10 10
Hicks,B .160 9 25 1 4 7 3 0 0 2 0 <th< td=""></th<>
Hughes,L .077 4 13 0 1 1 0 0 0 0 0 0 6 0 <t< td=""></t<>
Inge,B 214 47 173 15 37 63 8 0 6 36 0 3 1 18 1 50 0 0 7 5 364 287 Kaaihue,K 234 39 128 13 30 51 9 0 4 14 0 0 1 10 0 28 1 0 6 2 398 295 Moss,B 253 26 87 15 22 56 4 0 10 18 0 0 1 12 2 0 3 1 3 16 5 1 1 23 0 57 11 3 1 7 294 269 4 4 0 0 0 1 4 0 13 1 3 1 7 2 3 3 0 0 2 1 3 0 0 2 1 10 0 1 1 10 0 1 1 1
Kaaihue,K 234 39 128 13 30 51 9 0 4 14 0 0 1 10 0 28 1 0 6 2 398 295 Moss,B 253 26 87 15 22 56 4 0 10 18 0 0 1 7 0 30 0 0 1 5 644 316 Horris,D 244 11 41 5 10 16 0 0 1 1 12 2 0 3 1 2 2 3 1 2 2 3 6 77 18 0 0 16 14 2 3 3 0 0 1 4 0 1 2 2 38 66 77 8 0 11 2 53 33 1 2 53 33 0 0 2 1 0 1 0 0 0 0 0 0 1
Moss,B .253 26 87 15 22 56 4 0 10 18 0 0 1 7 0 30 0 0 1 5 6.44 .316 +Norris,D .244 11 41 5 10 16 0 0 2 6 0 0 0 4 1 12 2 0 3 1 .390 .311 Pennington .206 78 272 30 56 80 13 1 3 16 5 1 1 23 0 57 11 3 1 7 294 .268 Recker,A .129 13 31 2 4 4 0 0 0 0 0 0 1 2 38 6 77 8 0 11 2 53 36 3 53 2 2 0 0 167 13 24 2 4 10 0 0 0 0 1
+Norris,D .244 11 41 5 10 16 0 2 6 0 0 4 1 12 2 0 3 1 300 311 Pennington .206 78 272 30 56 80 13 1 3 16 5 1 1 23 0 57 11 3 1 7 .294 .269 Recklex,A .167 13 24 5 1 0 1
Pennington .206 78 272 30 56 80 13 1 3 16 5 1 1 23 0 57 11 3 1 7 .294 .269 Recker,A .129 13 31 3 4 5 1 0 0 1 0 1 4 0 13 0 0 0 0 161 .253 .348 Rosales,A .167 13 24 2 4 4 0 0 3 0 0 9 1 3 0 0 2 3.65 94 13 1 8 27 0 2 5 36 3 5.3 2 2 0 .425 .344 Sogard,E .145 22 69 60 11 0 0 16 0 2 3 9 0 46 1 0 2 2.55 .56 9 .909 .312 PITCHE 1 1 0 0
+Recker,A .129 13 31 3 4 5 1 0 0 1 0 1 4 0 13 0 0 0 11 2 25 38 6 77 8 0 11 2 532 348 Rosales,A .167 13 24 2 4 4 0 0 3 0 0 9 1 3 0 0 2 38 6 77 8 0 11 2 532 348 Rosales,A .167 13 24 2 4 4 0 0 3 0 0 9 1 3 0 0 2 2 348 344 344 13 1 8 27 0 2 3
Reddick,J .268 83 314 52 84 167 15 4 20 43 1 2 2 38 6 77 8 0 11 2 532 .348 Rosales,A .167 13 24 2 4 4 0 0 0 3 0 0 9 1 3 0 0 2 5 36 3 53 2 2 2 0 .425 .364 Sogard,E .145 22 69 6 10 17 1 0 2 6 1 0 0 4 0
Rosales,A .167 13 24 2 4 4 0 0 0 3 0 0 9 1 3 0 0 2 0 167 133 24 2 4 4 0 0 0 0 0 9 1 3 0 0 2 0 167 1394 Smith,S .249 76 221 33 55 94 13 1 8 27 0 2 5 36 3 53 2 2 0 425 .364 Sogard,E .145 22 69 6 10 17 1 0 0 16 0 2 3 0 0 4 0 0 2 2 3 1 3 38 0 46 12 5 5 9 .309 .312 2 18 16 25 25 15 683 67 19 57 57 .365 .301 302 18 16 <t< td=""></t<>
Smith,S .249 76 221 33 55 94 13 1 8 27 0 2 5 36 3 53 2 2 2 0 425 .364 Sogard,E .145 22 69 6 10 17 1 0 2 6 1 0 0 44 0 12 1 0 0 2 246 .192 Suzuki,K .211 67 232 16 49 60 11 0 0 10 0
Sogard, E .145 22 69 6 10 17 1 0 2 6 1 0 0 4 0 12 1 0 0 2 246 .192 Suzuki,K .211 67 232 16 49 60 11 0 0 16 0 2 3 9 0 46 1 0 3 2 259 .248 +Taylor,M .188 4 16 2 3 4 1 0 <td< td=""></td<>
Suzuki,K .211 67 232 16 49 60 11 0 0 16 0 2 3 9 0 46 1 0 3 2 .259 .248 +Taylor,M .188 4 16 2 3 4 1 0 0 0 0 0 0 7 0 0 0 0 2.3 3 1 3 38 0 46 12 5 5 9 .309 .312 PITCHERS .050 86 20 1 1 1 0 0 0 2 13 3 1 3 38 0 46 12 5 5 9 .309 .312 PITCHERS .050 86 2866 316 6851052 148 9 67 305 22 23 21 275 19 55 53 33 68 41 .367 .308 DPPONENT .239 86 2866 316 6851052
+Taylor,M .188 4 16 2 3 4 1 0 <
Weeks,J .222 79 311 33 69 96 11 5 2 13 3 1 3 38 0 46 12 5 5 9 .309 .312 PITCHERS .050 86 20 1 1 1 0 0 0 2 1 0 0 0 12 0 0 0 5 .500 .050 .050 OAKLAND .225 86 2866 319 6451047 125 14 83 302 18 16 25 255 53 33 68 41 .367 .305 OPPONENT .239 86 2866 316 6851052 148 9 67 305 22 23 21 275 15 53 33 68 41 .367 .308 PITCHER W L ERA G GS CG GFSHO SV IP H R R HB BB IBS SO WP <th< td=""></th<>
PITCHERS .050 86 20 1 1 0 0 0 2 1 0 0 0 12 0 0 0 12 0 0 0 12 0 0 0 12 0 0 0 12 0 0 0 12 0 0 0 12 0 0 0 12 0 0 0 12 0 0 0 15 050
OAKLAND .225 86 286 319 6451047 125 14 83 302 18 16 25 295 15 683 67 19 57 57 .365 .301 OPPONENT .239 86 2866 316 6851052 148 9 67 305 22 23 21 275 19 555 53 33 68 41 .367 .308 PITCHER W L ERA G GS CG GFSHO SV IP H R ER HR HB BB IBS SO WPP BAVG Balfour,G 2 2 3.14 42 0 0 13 0 7 43.0 27 15 15 0 18 2 32 1 1 223 1 1 223 1 1 223 1 1 223 1 1
OPPONENT .239 86 286 316 685 152 148 9 67 305 22 23 21 275 19 555 53 33 68 41 .367 .308 PITCHER W L ERA G CG GF SV IP H R ER HB BB IBS S0 WP BK AVG Balfour,G 2 2 3.14 42 0 0 7 43.0 27 15 15 3 0 18 2 32 1 0 .180 Blackley, 2 2 2.63 11 7 0 2 0 0 55.0 26 12 10 4 2 3 30 1 1 .223 Blewins,J 2 0 10 0 0 55.0 26 12 10 4 2 13 <t< td=""></t<>
PITCHER W L ERA G CG GFSHO SV IP H R ER HR BB IBS O P AVG Balfour,G 2 2 3.14 42 0 0 13 0 7 43.0 27 15 15 3 0 18 2 32 1 0 .18 Blackley, 2 2 2.63 11 7 0 2 0 0 14 17 15 1 0 9 0 32 1 1 .233 Blevins,J 2 0 0.5 0 0 26 12 10 4 2 13 3 0 1 .233 Blevins,J 2 2 1.17 0 0 0 10.11.113 46 44 13 1 17 1 63 0 0 .274 Colon,B
PITCHER W L ERA G GS CG GFSHO SV IP H R ER HR HB BB IBS SO WP BK AVG Balfour,G 2 3.14 42 0 0 13 0 7 43.0 27 15 15 3 0 18 2 32 1 0 .180 Blackley, 2 2 2.63 11 7 0 2 0 0 51.1 41 17 15 1 0 9 0 32 1 1 .233 Blevins,J 2 0 2.57 32 0 0 0 9.2 8 5 5 0 0 10 0 .218 +Cangnan, 1 1 4.66 11 0 0 5 0 0 10 0 .218 .213 3 0
PITCHER W L ERA G GS CG GFSHO SV IP H R ER HR HB BB IBS SO WP BK AVG Balfour,G 2 3.14 42 0 0 13 0 7 43.0 27 15 15 3 0 18 2 32 1 0 .180 Blackley, 2 2 2.63 11 7 0 2 0 0 51.1 41 17 15 1 0 9 0 32 1 1 .233 Blevins,J 2 0 2.57 32 0 0 0 9.2 8 5 5 0 0 10 0 .218 +Cangnan, 1 1 4.66 11 0 0 5 0 0 10 0 .218 .213 3 0
Balfour,G 2 2 3.14 42 0 0 13 0 7 43.0 27 15 15 3 0 18 2 32 1 0 180 Blackley, 2 2 2.63 11 7 0 2 0 0 51.1 41 17 15 1 0 9 0 32 1 1 223 Blevins,J 2 0 2.57 32 0 0 10 0 35.0 26 12 10 4 2 13 3 00 1 0 218 +Carignan, 1 1 4.66 11 0 0 5 0 9.2 8 5 5 0 10 0 8 1 17 1 63 0 2.214 3 39 4 0 10 2.42 Colon,B 6 7 3.80
Blackley, levins,J 2 2 2.63 11 7 0 2 0 0 51.1 41 17 15 1 0 9 0 32 1 1 .223 Blevins,J 2 0 2.57 32 0 0 10 0 0 35.0 26 12 10 4 2 13 3 30 1 0 .218 +Carignan, 1 1 4.66 11 0 0 5 0 0 9.2 8 5 5 0 0 10 0.274 Colon,B 6 7 3.80 17 17 0 0 8 3.81 13 6 6 0 2 1 1.63 0 0 2.74 +Cook,R 2 2 1.41 38 0 0 3.0 7 2 1 0 3 0 0
Blevins,J 2 0 2.57 32 0 0 10 0 35.0 26 12 10 4 2 13 3 30 1 0 218 +Carignan, 1 1 4.66 11 0 0 5 0 0 9.2 8 5 5 0 0 10 0 242 Colon,B 6 7 3.80 17 17 0 0 0 104.1 113 46 44 13 1 17 1 63 0 0 274 +Cook,R 2 2 1.41 38 0 0 13 0 8 3.81 13 6 6 0 2 21 3 39 4 0 .0105 De Los Santos 0 0 3.0 6 0 0 2 1 0 3 0 2 2 1 0 3 0 2 2 4 4 0 0 3 1 </td
+Carignan, 1 1 4.66 11 0 0 5 0 9.2 8 5 5 0 0 10 0 8 1 0 242 Colon,B 6 7 3.80 17 17 0 0 0 10.11 113 46 44 13 1 17 1 63 0 0 274 +Cook,R 2 2 1.41 38 0 0 13 0 8 38.1 13 6 6 0 2 21 3 39 4 0 105 De Los Santos 0 0 3.0 6 0 0 3 0 3 1 0 4 0 0 3 0 4 0 0 3 0 4 0 0 3 0 4 0 0 3 0 4 0 0 3 0 4 0 0 3 0 4 0 0 3 0
Colon,B 6 7 3.80 17 17 0 0 0 104.1 113 46 44 13 1 17 1 63 0 0 .274 +Cook,R 2 2 1.41 38 0 0 13 0 8 38.1 13 6 6 0 2 21 3 39 4 0 .105 De Los Santos 0 0 3.00 6 0 2 0 0 3.00 7 2 1 0 0 3 1 0 .412 +Doolittle 1 0 2.45 11 0 0 4 0 0 14.2 12 4 4 0 0 3 0 .226 +Figueroa, 0 0 1.50 9 0 0 3 0 12 12 7 2 2 1 0 9 0 .226 1 0 9 0 .25 10 .189 .20
+Cook,R 2 2 1.41 38 0 0 13 0 8 38.1 13 6 6 0 2 21 3 39 4 0 .105 De Los Santos 0 0 3.00 6 0 2 0 0 3.00 7 2 1 0 0 3 1 0 .412 +Doolittle 1 0 2.45 11 0 0 4 0 0 14.2 12 4 4 0 0 3 0 2.216 +Figueroa, 0 0 1.50 9 0 0 3 0 12.0 7 2 2 1 0 9 0 2.26 14 0 189 1.05 1.05 1.05 1.05 1.20 5 25.0 30 19 19 5 1 10 0 18 2 0 2.21 1.05 10 0 18 2 0 2.21 10 10 10<
De Los Santos 0 0 3.00 6 0 0 2 0 0 3.0 7 2 1 0 0 3 0 3 1 0 .412 +Doolittle 1 0 2.45 11 0 0 4 0 0 14.2 12 4 4 0 0 3 0 24 0 0 .226 +Figueroa, 0 0 1.50 9 0 0 3 0 1 10 .189 .189 Fuentes,B 2 2 6.84 26 0 0 12 0 5 25.0 30 19 19 5 1 10 0 18 2 0 .291
+Doolittle 1 0 2.45 11 0 0 4 0 0 14.2 12 4 4 0 0 3 0 24 0 0 .226 +Figueroa, 0 0 1.50 9 0 0 3 0 0 12.0 7 2 2 1 0 9 0 5 1 0 .189 Fuentes,B 2 2 6.84 26 0 0 12 0 5 25.0 30 19 19 5 1 10 0 18 2 0 .291
+Figueroa, 0 0 1.50 9 0 0 3 0 12.0 7 2 2 1 0 9 0 5 1 0 .189 Fuentes,B 2 2 6.84 26 0 0 12 0 5 25.0 30 19 19 5 1 10 0 18 2 0 .291
Fuentes,B 2 2 6.84 26 0 12 0 5 25.0 30 19 19 5 1 10 0 18 2 0 .291
+Godfrey,G 0 4 6.43 5 4 0 1 0 0 21.0 26 18 15 4 3 10 0 10 0 0 .317
+Griffin,A 0 0 1.50 3 3 0 0 0 0 18.0 8 4 3 2 0 5 0 11 0 0 .127
McCarthy, 6 3 2.54 12 12 0 0 0 0 78.0 75 25 22 5 2 19 1 52 0 0 .252
+Miller,J 2 1 1.78 19 0 0 10 0 25.1 20 5 5 2 1 15 2 22 0 0 .217
+Milone,T 8 6 3.57 17 17 1 0 0 0 108.1 103 50 43 15 2 25 1 72 0 0 .249
Norberto. 2 1 3.03 27 0 0 7 0 1 32.2 21 12 11 1 0 16 2 26 0 1 188
+Parker.J 5 4 2.86 14 14 0 0 0 0 85.0 65 28 27 4 2 41 3 67 4 0 216
Ross,T 2 8 6.35 12 12 0 0 0 62.1 79 46 44 7 5 30 1 35 2 1 .317
+Scribner, 0 0 0.00 4 0 0 2 0 1 5.2 3 0 0 0 0 1 0 6 0 0 .158
Thompson, 0 1 12.00 3 0 0 3 0 0 3.0 6 4 4 1 0 1 0 3 0 0.400
OAKLAND 43 43 3.38 86 86 1 85 8 22 773.1 685 316 290 67 21 275 19 555 18 3 .239

OPPONENTS 43 43 3.53 86 86 3 83 11 25 773.0 645 319 303 83 25 295 15 683 28 1 .225

APRIL STATISTICS

																			GI			
PLAYER	AVG	G	AB	R	н	тв	2B	3B	HR	RBI	SH	SF	HP	BB	IBB	so	SB	cs	DP	Е	SLG	OBP
Allen,B	.000	3	7	0	0	0	0	0	0	0	0	0	0	0	0	5	0	0	0	0	.000	.000
Barton,D	.184	18	49	3	9	16	4	0	1	1	0	0	0	7	0	11	0	0	1	0	.327	.286
+Cespedes,Y	.250	23	84	8	21	40	4	0	5	19	0	1	3	8	0	24	4	2	3		.476	.333
+Cowgill,C	.000	3	4	0	0	0	0	0	0	0	0	0	0	3	0	1	0	1	0	0	.000	.429
Crisp,C	.206	17	63	5	13	14	1	0	0	5	0	0	0	6	0	9	4	0	1	1	.222	.275
+Donaldson,	.094	9	32	0	3	3	0	0	0	1	0	0	0	0	0	13	1	0	0	3	.094	.094
Gomes,J	.216	13	37	6	8	20	0	0	4	7	0	0	1	7	0	16	1	0	0		.541	.356
Hughes,L	.130	8	23	0	3	3	0	0	0	2	0	1	0	0	0	10	1	0	0		.130	.125
OAK	.077	4	13	0	1	1	0	0	0	0	0	0	0	0	0	6	0	0	0		.077	.077
Inge,B	.130	10 1	23	2 0	3 1	7 1	1	0 0	1 0	2 0	0 0	0 0	0 0	1 1	0 0	6 0	0 0	0	0 0	0 0	.304	.167 .500
OAK Kasibus K	.333 .289	15	3 45	4	13	15	0 2	0	0	2	0	0	1	2	0	4	0	0	1	-	.333 .333	.333
Kaaihue,K Pennington	.209	23	45 85	4 6	17	22	2 5	0	0	2	0	0	1	4	0	12	3	1	0	2	.333	.333
+Recker,A	.200	25	11	2	3	4	1	0	0	0	0	0	1	2	0	3	0	0	0	0	.239	.429
Reddick,J	.277	23	94	12	26	45	7	0	4	9	0	0	1	2	0	14	2	0	3	0	.479	.299
Rosales,A	.000	1	0	0	0	0	0	0	0	Ő	Ő	0	0	0	0	0	0	õ	Ő	0	.000	.000
Smith,S	.197	23	61	8	12	18	Õ	Ő	2	5	Ő	1	2	13	1	15	1	1	Ő	-	.295	.351
Sogard,E	.152	13	46	5	7	14	1	0	2	6	1	0	0	4	0		1	0	Õ	2	.304	.220
Suzuki,K	.228	22	79	4	18	24	6	0	0	8	Ó	1	Ō	1	Ō	13	0	Ō	1	1	.304	.235
Weeks,J	.181	23	94	10	17	29	4	1	2	3	0	0	0	10	0	14	4	2	1	4	.309	.260
Balfour,G	.000	13	0	0	0	0	0	0	0	0	0	0	0	0	0	0	0	0	0		.000	.000
Blevins,J	.000	8	0	0	0	0	0	0	0	0	0	0	0	0	0	0	0	0	0	0	.000	.000
+Carignan,A	.000	5	0	0	0	0	0	0	0	0	0	0	0	0	0	0	0	0	0	0	.000	.000
Colon,B	.000	6	0	0	0	0	0	0	0	0	0	0	0	0	0	0	0	0	0	1	.000	.000
+Cook,R	.000	9	0	0	0	0	0	0	0	0	0	0	0	0	0	0	0	0	0	0	.000	.000
De Los Santos		6	0	0	0	0	0	0	0	0	0	0	0	0	0	0	0	0	0		.000	.000
+Figueroa,P	.000	3	0	0	0	0	0	0	0	0	0	0	0	0	0	0	0	0	0	0	.000	.000
Fuentes,B	.000. .000	9 3	0 0	0 0	0 0	0 0	0 0	0 0	0 0	0 0	0 0	0 0	0 0	0 0	0 0	0 0	0 0	0 0	0 0	0	.000.	.000. 000.
+Godfrey,G McCarthy,B	.000	6	0	0	0	0	0	0	0	0	0	0	0	0	0	0	0	0	0	0 0	.000.	.000
+Miller,J	.000	3	0	0	0	0	0	0	0	0	0	0	0	0	0	0	0	0	0		.000.	.000
+Milone,T	.000	5	Ő	0	0	0	0	0	0	0	0	0	0	0	0	0	0	0	0	0	.000	.000
Norberto,J	.000	8	Õ	Õ	Ő	Õ	Ő	0	Ő	Ő	0	õ	Ő	0	0	Ő	Ő	Ő	Ő	1	.000	.000
+Parker,J	.000	1	Õ	Õ	Õ	ŏ	Õ	Ő	Ő	õ	Ő	õ	Õ	Ő	Õ	Ő	Ő	Ő	Õ	0	.000	.000
Ross,T	.000	3	Õ	Õ	Õ	Õ	Õ	Õ	Ő	Ő	Õ	Õ	Ő	0	Õ	Ő	Ő	Ő	Õ	-	.000	.000
Thompson,R	.000	3	0	0	Ō	0	0	0	0	Ō	0	Ō	0	0	0	0	0	0	Ō		.000	.000
OAK	.000	1	0	0	0	0	0	0	0	0	0	0	0	0	0	0	0	0	0	0	.000	.000
PITCHERS	.000	24	0	0	0	0	0	0	0	0	0	0	0	0	0	0	0	0	0	2	.000	.000
OAKLAND	.209	24	807			266	35	1	20	69	1	3	10	70	1	168	21	7	11	18	.330	.280
OPPONENT	.245	24	815	92	200	316	50	3	20	88	5	6	4	69	6	135	9	11	22	13	.388	.305
																						OPP
PITCHER	w	L	ERA	G	GS	CG	GF	<u> SHO</u>	sv		IP	Н	R	ER	HR	HB	BB	IBB	so	WP	BK	AVG
Balfour,G	0	1	3.46	13	0	0	10	0		13		7	5	5	3	0	4	1	10	0	0	.156
Blevins,J	0	0	1.93	8	0	0	2	0			.1	9	4	2	2	0	3	1	6	0	0	.290
+Carignan,	1	1	6.23	5	0	0	3	0			.1	4	3	3	0	0	5	0	3	1	0	.267
Colon,B	3	2	2.53	6	6	0	0	0		42		34	12	12	3	0	6	0	26	0	0	.214
+Cook,R	0	0	0.00	9	0	0	0	0		10		1	0	0	0	0	5	0	8	2	0	.034
De Los Santos	0	0	3.00	6	0	0	2	0			.0	7	2	1	0	0	3	0	3	1	0	.412
+Figueroa,	0	0	0.00	3	0	0	1	0			.0	2	0	0	0	0	3	0	1	0	0	.222
Fuentes,B	1	0	4.15	9	0	0	1	0			.2	9 15	4	4	1	0	1	0	8	1	0	.250
+Godfrey,G	0	3	5.06	3	3	0	0	0		16		15	11 17	9	2	2	7	0	7 22	0	0	.250
McCarthy,	1 1	3 0	3.23 2.08	6 3	6 0	0 0	0 3	0 0		39	.0	45 3	17 1	14 1	3 1	1 0	10 2	1 1	22	0 0	0 0	.292 .200
+Miller,J +Milone,T	3	2	2.08	3 5	5	0	3 0	0		4 31		3 25	14	13	4	1	2	0	3 18	0	0	.200
+ivilione, i Norberto.	0 0	2	5.23	5 8	5 0	0	1	0		10		25 9	14 6	6	4	0	6	2	7	0	0	.243
+Parker,J	0	0	1.42	1	1	0	0	0			.1	9 7	1	1	0	0	1	2	5	0	0	.243
Ross,T	1	1	6.48	3	3	0	0	0	0	16		22	12	12	0	0	6	0	8	1	0	.333
The second second		4	40.00	2	0	0	2	0	0	0,	~	~~	4	12	4	Š	4	Š	2		0	.000

 Thompson,
 0
 1
 12.00
 3
 0
 3
 0
 3.0
 6
 4
 4
 1
 0
 1
 0
 3
 0
 0.400

 OAKLAND
 11
 13
 3.41
 24
 4
 0
 24
 4
 6
 219.0
 200
 92
 83
 20
 4
 69
 6
 135
 6
 0
 245

 OKLAND
 11
 13
 3.41
 24
 24
 0
 24
 4
 6
 219.0
 200
 92
 83
 20
 4
 69
 6
 135
 6
 0
 245
 24
 24
 24
 24
 24
 24
 24
 24
 24
 24
 24
 24
 24
 24
 24
 24
 24
 24
 24
 24
 24
 24
 24
 24
 24
 24
 24
 24
 24
 24
 24
 24
 24
 24
 24
 24

OPPONENTS 13 11 2.79 24 24 1 23 4 6 219.0 169 73 68 20 10 70 1 168 3 1 .209

4

1 0 3 0 0.400

0 1 12.00 3 0 0 3 0 0 3.0 6

MAY STATISTICS

																			GI		
PLAYER	AVG	G	AB	R	Н	ΤB	2B	3B	HR	RBI	SH	SF	HP		IBB	SO	SB	CS	DP	Ε	SLG OBP
Barton,D	.211	19	57	4	12	14	2	0	0	3	0	0	1	12	0	19	1	0	0	0	
+Cespedes,Y	.227	5	22	2	5	6	1	0	0	2	0	0	0	1	0	5	0	0	0	0	.273 .261
+Cowgill,C	.265	16	49	2	13	14	1	0	0	3	0	0	0	4	0	12	2	2	3	0	.286 .321
Crisp,C	.132	10	38	1	5	6	1	0	0	1	2	0	0	1	0	4	3	0	3	0	.158 .154
+Donaldson,	.170	15	53	4	9	17	5	0	1	6	0	1	0	0	0	8	0	0	1	2	
Gomes,J	.222	22	63	9	14	20	3	0	1	7	0	0	1	14	2	25	1	0	0	0	.317 .372
Inge,B	.208	12	48	5	10	24	2	0	4	17	0	1	1	5	1	14	0	0	5	1	.500 .291
Kaaihue,K	.203	19	64	7	13	28	6	0	3	9	0	0	0	6	0	20	1	0	4	1	.438 .271
Pennington	.200	25	90	12	18	26	3	1	1	5	2	0	0	9	0	22	4	1	0	3	
+Recker,A	.050	7	20	1	1	1	0	0	0	0	1	0	0	2	0	10	0	0	0	0	.050 .136
Reddick,J	.255	26	98	20	25	60	1	2	10	18	1	1	0	17	3	26	3	0	2	2	
Rosales,A	.200	5	10	0	2	2	0	0	0	0	0	0	0	5	0	1	0	0	1	0	
Smith,S	.257	23	70	10	18	28	4	0	2	7	0	0	1	10	1	18	0	0	0	0	.400 .358
Sogard,E	.100	8	20	0	2	2	0	0	0	0	0	0	0	0	0	4	0	0	0	0	.100 .100
Suzuki,K	.187	22	75	3	14	16	2	0	0	7	0	1	2	5	0	16	1	0	2	1	.213 .253
+Taylor,M	.188	4	16	2	3	4	1	0	0	0	0	0	0	0	0	7	0	0	0	0	.250 .188
Weeks,J	.250	23	92	9	23	29	2	2	0	2	1	0	2	10	0	16	6	2	0	1	.315 .337
Balfour,G	.000	13	0	0	0	0	0	0	0	0	0	0	0	0	0	0	0	0	0	0	.000 .000
Blackley,T	.000	4	0	0	0	0	0	0	0	0	0	0	0	0	0	0	0	0	0	1	.000 .000
Blevins,J	.000	10	0	0	0	0	0	0	0	0	0	0	0	0	0	0	0	0	0	0	.000 .000
+Carignan,A	.000	3	0	0	0	0	0	0	0	0	0	0	0	0	0	0	0	0	0	0	.000 .000
Colon,B	.000	5	2	0	0	0	0	0	0	0	0	0	0	0	0	1	0	0	0	0	.000 .000
+Cook,R	.000	13	0	0	0	0	0	0	0	0	0	0	0	0	0	0	0	0	0	0	.000 .000
+Figueroa,P	.000	5	0	0	0	0	0	0	0	0	0	0	0	0	0	0	0	0	0	0	.000 .000
Fuentes,B	.000	11	0	0	0	0	0	0	0	0	0	0	0	0	0	0	0	0	0	0	.000 .000
+Godfrey,G	.000	2	0	0	0	0	0	0	0	0	0	0	0	0	0	0	0	0	0	0	.000 .000
McCarthy,B	.000	3	0	0	0	0	0	0	0	0	0	0	0	0	0	0	0	0	0	0	.000 .000
+Miller,J	.000	6	0	0	0	0	0	0	0	0	0	0	0	0	0	0	0	0	0	0	.000 .000
+Milone,T	.000	5	0	0	0	0	0	0	0	0	0	0	0	0	0	0	0	0	0	0	.000 .000
Norberto,J	.000	13	0	0	0	0	0	0	0	0	0	0	0	0	0	0	0	0	0	0	.000 .000
+Parker,J	.000	6	1	0	0	0	0	0	0	0	0	0	0	0	0	1	0	0	0	1	.000 .000
Ross,T	.000	6	2	0	0	0	0	0	0	0	0	0	0	0	0	1	0	0	0	0	.000 .000
PITCHERS	.000	27	5	0	0	0	0	0	0	0	0	0	0	0	0	3	0	0	0	2	.000 .000
OAKLAND	.210	27	890	91		297	34	5	22	87	7	4	8	101	-	230	22	5	21	13	.334 .295
OPPONENT	.254	27	917	110	233	363	53	1	25	109	6	13	10	100	7	169	21	4	20	11	.396 .330

																					OPP
PITCHER	W	L	ERA	G	GS	CG	GFS	ю	SV	IP	H	R	ER	HR	HB	BB	IBB	SO	WP	BK	AVG
Balfour,G	1	0	3.65	13	0	0	3	0	1	12.1	11	5	5	0	0	7	1	9	1	0	.244
Blackley,	0	0	0.82	4	1	0	2	0	0	11.0	7	2	1	1	0	1	0	7	0	0	.175
Blevins,J	0	0	1.98	10	0	0	2	0	0	13.2	6	3	3	1	0	7	1	16	1	0	.136
+Carignan,	0	0	6.00	3	0	0	1	0	0	3.0	2	2	2	0	0	3	0	3	0	0	.200
Colon,B	1	3	7.92	5	5	0	0	0	0	25.0	44	23	22	7	1	4	0	15	0	0	.386
+Cook,R	1	1	1.29	13	0	0	2	0	0	14.0	5	2	2	0	0	9	3	13	1	0	.109
+Figueroa,	0	0	3.00	5	0	0	2	0	0	6.0	4	2	2	1	0	6	0	2	1	0	.222
Fuentes,B	1	1	4.09	11	0	0	7	0	4	11.0	9	5	5	1	1	3	0	7	1	0	.225
+Godfrey,G	0	1	10.80	2	1	0	1	0	0	5.0	11	7	6	2	1	3	0	3	0	0	.500
McCarthy,	2	0	2.37	3	3	0	0	0	0	19.0	17	5	5	2	1	6	0	18	0	0	.227
+Miller,J	0	0	0.96	6	0	0	4	0	0	9.1	7	1	1	0	1	1	0	9	0	0	.200
+Milone,T	3	2	3.58	5	5	0	0	0	0	32.2	32	14	13	3	1	9	0	17	0	0	.256
Norberto,	0	1	3.00	13	0	0	3	0	1	15.0	7	5	5	0	0	6	0	11	0	0	.140
+Parker,J	1	2	3.15	6	6	0	0	0	0	34.1	27	12	12	1	1	20	1	24	2	0	.214
Ross,T	1	5	6.53	6	6	0	0	0	0	30.1	44	22	22	6	3	15	1	15	0	1	.346
OAKLAND	11	16	3.91	27	27	0	27	1	6	241.2	233	110	105	25	10	100	7	169	7	1	.254
OPPONENTS	16	11	3.30	27	27	0	27	5	9	245.1	187	91	90	22	8	101	7	230	12	0	.210

JUNE STATISTICS

																			GI			
PLAYER	AVG	G	AB	R	Н	ΤВ	2B	3B	HR	RBI	SH	SF	HP	BB	IBB	so	SB	cs	DP	Е	SLG	OBP
+Carter,C	.429	2	7	4	3	10	1	0	2	2	0	0	0	1	0	1	0	0	0	1	.429	.500
+Cespedes,Y	.343	19	67	9	23	42	5	1	4	14	0	0	0	5	1	13	0	0	2	1	.627	.389
+Cowgill,C	.302	13	43	7	13	16	0	0	1	6	0	1	0	4	0	11	1	1	0	0	.372	.354
Crisp,C	.264	26	91	14	24	35	3	1	2	10	3	0	0	11	0	14	9	1	1	1	.385	.343
+Donaldson,	.231	4	13	1	3	3	0	0	0	0	0	0	0	1	0	5	0	0	0	1	.231	.286
Gomes,J	.289	17	38	8	11	23	3	0	3	7	0	1	1	3	0	11	0	1	0	1	.605	.349
Hicks,B	.158	6	19	0	3	5	2	0	0	2	0	0	0	1	0	7	0	0	0	1	.263	.200
Inge,B	.227	27	97	9	22	33	5	0	2	17	0	1	0	11	0	28	0	0	2	3	.340	.303
Kaaihue,K	.211	5	19	2	4	8	1	0	1	3	0	0	0	2	0	4	0	0	1	1	.421	.286
Moss,B	.224	20	67	11	15	39	3	0	7	12	0	0	0	7	0	25	0	0	1	4	.582	.297
+Norris,D	.348	6	23	3	8	14	0	0	2	5	0	0	0	1	0	5	0	0	3	0	.609	.375
Pennington	.220	24	82	11	18	29	5	0	2	8	2	1	0	8	0	19	4	0	0	2	.354	.286
Reddick,J	.250	27	96	17	24	44	4	2	4	12	0	0	1	15	1	34	3	0	5	0	.458	.357
Rosales,A	.143	7	14	2	2	2	0	0	0	3	0	0	0	4	1	2	0	0	1	0	.143	.333
Smith,S	.296	24	71	12	21	42	7	1	4	15	0	1	2	11	1	15	1	0	2	0	.592	.400
Sogard,E	.333	1	3	1	1	1	0	0	0	0	0	0	0	0	0	0	0	0	0		.333	.333
Suzuki,K	.208	21	72	9	15	18	3	0	0	1	0	0	1	3	0	16	0	0	0	0	.250	.250
Weeks,J	.235	26	98	12	23	32	5	2	0	6	1	1	1	15	0	12	1	1	2	3	.327	.339
Balfour,G	.000	12	1	0	0	0	0	0	0	0	0	0	0	0	0	1	0	0	0	0	.000	.000
Blackley,T	.000	5	2	0	0	0	0	0	Ō	Ō	0	0	0	0	Ō	2	0	0	Ō	0	.000	.000
Blevins,J	.000	10	0	0	0	0	0	0	0	0	0	0	0	0	0	0	0	0	0	0	.000	.000
+Carignan,A	.000	3	0	0	0	0	0	0	0	0	0	0	0	0	0	0	0	0	0	0	.000	.000
Colon,B	.000	4	2	0	0	0	0	0	0	0	0	0	0	0	0	2	0	0	0	1	.000	.000
+Cook,R	.000	12	0	0	0	0	0	0	0	0	0	0	0	0	0	0	0	0	0	0	.000	.000
+Doolittle,	.000	8	0	0	0	0	0	0	0	0	0	0	0	0	0	0	0	0	0	0	.000	.000
+Figueroa,P	.000	1	0	0	0	0	0	0	0	0	0	0	0	0	0	0	0	0	0	0	.000	.000
Fuentes,B	.000	6	0	0	0	0	0	0	0	0	0	0	0	0	0	0	0	0	0	0	.000	.000
+Griffin,A	.000	2	0	0	0	0	0	0	0	0	0	0	0	0	0	0	0	0	0	0	.000	.000
McCarthy,B	.000	3	0	0	0	0	0	0	0	0	0	0	0	0	0	0	0	0	0	0	.000	.000
+Miller,J	.000	9	0	0	0	0	0	0	0	0	0	0	0	0	0	0	0	0	0		.000	.000
+Milone,T	.200	6	5	1	1	1	0	0	0	2	0	0	0	0	0	1	0	0	0	0	.200	.200
Norberto,J	.000	3	0	0	0	0	0	0	0	0	0	0	0	0	0	0	0	0	0	0	.000	.000
+Parker,J	.000	5	5	0	0	0	0	0	0	0	1	0	0	0	0	3	0	0	0	0	.000	.000
Ross,T	.000	3	0	0	0	0	0	0	0	0	0	0	0	0	0	0	0	0	0	0	.000	.000
+Scribner,E	.000	3	0	0	0	0	0	0	0	0	0	0	0	0	0	0	0	0	0	0	.000	.000
PITCHERS OAKLAND	.067 .250	28 28	15 935	1 133 :	1 234	1 397	0 47	0	0 34	2 125	1	0 6	0 6	0 103	0 4	9 231	0 19	0 4	0 20	1 20	.067 .425	.067 .327
OPPONENT	.229	28	885		203		35	4	19	95	10	4	7	92		197	20	13	20		.425	
													_									OPP
PITCHER Balfour,G	<u>W</u> 0	<u>L</u> 1	ERA 3.38	<u>G</u> 12	<u>GS</u> 0	<u>CG</u> 0	<u>GF</u>	<u>0H3</u> 0	<u>SV</u> 0	13	IP 1	<u>н</u> 7	R 5	ER 5	HR 0	<u>HB</u> 0	<u>BB</u> 7	0 IBB	SO 11	<u>WP</u> 0	BK 0	AVG .159
Blackley,	1	2	3.86	5	5	0	0	0	0	30		26	14	13	0	0	8	0	19	1	1	.239
Blevins,J	1	0	3.86	10	0	0	5	0	0		.1	9	4	4	1	2	1	1	5	0	0	.250
+Carignan,	0	0	0.00	3	0	Ő	1	Ő	0		.1	2	0	0	0	0	2	0	2	Ő	Ő	.250
Colon,B	2	2	3.27	4	4	Õ	0	Ő	0	22		23	8	8	2	Õ	6	1	14	Ő	õ	.274
+Cook,R	1	1	3.60	12	0	Ő	9	Ő	6	10		6	4	4	0	2	7	0	16	1	ŏ	.171
+Doolittle	1	0	3.48	8	0	0	3	0	0	10		12	4	4	0	0	2	0	18	0	0	.300
+Figueroa,	0	Õ	0.00	1	Ő	Ő	Õ	Õ	Ő		.0	1	0	0	Ő	Õ	0	Õ	2	Ő	Õ	.100
Fuentes,B	0		16.88	6	0	0	4	0	1		.1	12	10	10	3	Ō	6	0	3	0	Ō	.444
+Griffin,A	0	0	1.50	2	2	0	0	0	0	12		5	2	2	1	0	3	0	8	0	0	.122
McCarthy,	3	Ő	1.35	3	3	Ő	Ő	Ő	0	20		13	3	3	0	Õ	3	Õ	12	Ő	Õ	.188
+Miller,J	1	1	2.38	9	0	0	3	0	0	11		10	3	3	1	0	10	1	9	0	0	.244
+Milone,T	2	2	3.89	6	6	1	0	0	0	37		40	21	16	8	0	8	1	28	0	0	.272
Norberto,	0	0	0.00	3	0	0	1	0	0	4	.1	3	1	0	0	0	4	0	4	0	0	.214
+Parker,J	3	1	2.18	5	5	0	0	0	0	33		19	8	8	2	1	15	2	29	2	0	.174
Ross,T	0	2	5.87	3	3	0	0	0	0	15		13	12	10	1	2	9	0	12	1	0	.232
+Scribner,	0	0	0.00	3	0	0	1	0			.2	2	0	0	0	0	1	0	5	0	0	.133
OAKLAND	15	13	3.32	28	28	1	27	3	8	243		203	99	90	19	7	92	6	197	5	1	.229
OPPONENTS	13	15	4.58	28	28	1	27	2	10	243	.2	234	133	124	34	6	103	4	231	11	0	.250

JULY STATISTICS

																			GI			
PLAYER	AVG	G	AB	R	Н	TΒ	2B	3B	HR	RBI	SH	SF	HP	BB	IBB	SO	SB	CS	DP	Е	SLG	OBP
+Carter,C	.254	19	59	11	15	34	1	0	6	15	0	0	0	13	1	19	0	0	2	3	.576	.389
+Cespedes,Y	.344	24	96	16	33	55	5	1	5	19	0	0	1	6	1	21	4	0	0	0	.573	.388
Crisp,C	.342	18	73	11	25	41	3	2	3	8	1	1	0	6	0	12	4	2	1	0	.562	.388
Gomes,J	.302	15	43	8	13	19	0	0	2	8	0	0	1	9	0	15	1	0	0	0	.442	.434
Hicks,B	.195	14	41	8	8	20	3	0	3	5	0	0	0	4	0	22	1	0	1	2	.488	.267
Inge,B	.213	23	94	10	20	36	4	0	4	12	0	1	0	2	0	33	0	1	0	3	.383	.227
Kottaras,G	.333	1	3	0	1	1	0	0	0	0	0	0	0	0	0	1	0	0	0	0	.333	.333
Moss,B	.269	20	52	8	14	29	3	0	4	9	0	0	3	4	0	15	0	0	1	1	.558	.356
+Norris,D	.130	15	54	7	7	11	1	0	1	6	0	0	0	6	1	16	3	0	1	1	.204	.217
Pennington	.111	10	27	1	3	3	0	0	0	0	1	0	0	2	0	7	0	2	1	0	.111	.172
Reddick,J	.269	23	93	10	25	48	9	1	4	11	0	1	0	8	2	22	0	0	2	1	.516	.324
Smith,S	.203	20	69	7	14	29	4	1	3	11	0	0	0	6	2	16	0	1	1	0	.420	.267
Sogard,E	.263	9	19	1	5	8	1	1	0	1	0	0	0	1	0	3	1	0	0	0	.421	.300
Suzuki,K	.273	9	33	3	9	15	3	0	1	2	2	0	0	0	0	8	0	0	0	0	.455	.273
Weeks,J	.206	24	97	16	20	24	2	1	0	6	3	2	1	8	0	15	3	0	2	0	.247	.269
Balfour,G	.000	10	0	0	0	0	0	0	0	0	0	0	0	0	0	0	0	0	0	0	.000	.000
Blackley,T	.000	5	0	0	0	0	0	0	0	0	0	0	0	0	0	0	0	0	0	0	.000	.000
Blevins,J	.000	11	0	0	0	0	0	0	0	0	0	0	0	0	0	0	0	0	0	0	.000	.000
Colon,B	.000	5	0	0	0	0	0	0	0	0	0	0	0	0	0	0	0	0	0	1	.000	.000
+Cook,R	.000	10	0	0	0	0	0	0	0	0	0	0	0	0	0	0	0	0	0	0	.000	.000
+Doolittle,	.000	10	0	0	0	0	0	0	0	0	0	0	0	0	0	0	0	0	0	0	.000	.000
+Griffin,A	.000	5	0	0	0	0	0	0	0	0	0	0	0	0	0	0	0	0	0	0	.000	.000
+Miller,J	.000	6	0	0	0	0	0	0	0	0	0	0	0	0	0	0	0	0	0	0	.000	.000
+Milone,T	.000	5	0	0	0	0	0	0	0	0	0	0	0	0	0	0	0	0	0	1	.000	.000
Norberto,J	.000	9	0	0	0	0	0	0	0	0	0	0	0	0	0	0	0	0	0	0	.000	.000
+Parker,J	.000	5	0	0	0	0	0	0	0	0	0	0	0	0	0	0	0	0	0	1	.000	.000
+Scribner,E	.000	9	0	0	0	0	0	0	0	0	0	0	0	0	0	0	0	0	0	0	.000	.000
PITCHERS	.000	24	0	0	0	0	0	0	0	0	0	0	0	0	0	0	0	0	0	3	.000	.000
OAKLAND	.249	24	853	117	212	373	39	7	36	113	7	5	6	75	7	225	17	6	12	14	.437	.312
OPPONENT	.241	24	871	83	210	316	33	2	23	79	1	5	4	50	3	201	7	8	11	10	.363	.284
																						OPP

PITCHER	W	L	ERA	G	GS	CG	GFS	ЮН	sv	IP	н	R	ER	HR	HB	BB	IBB	SO	WP	BK	AVG
Balfour,G	1	0	0.00	10	0	0	0	0	0	9.1	5	0	0	0	0	4	0	8	1	0	.147
Blackley,	2	1	3.29	5	4	0	0	0	0	27.1	25	10	10	2	1	6	0	19	2	1	.245
Blevins,J	3	0	1.42	11	0	0	4	0	0	12.2	7	2	2	1	1	3	1	15	0	0	.159
Colon,B	1	1	2.65	5	5	0	0	0	0	34.0	35	11	10	3	0	4	1	23	0	0	.257
+Cook,R	2	0	2.53	10	0	0	6	0	4	10.2	7	3	3	2	1	2	1	9	0	0	.184
+Doolittle	0	0	4.63	10	0	0	2	0	1	11.2	6	6	6	0	0	4	0	13	0	0	.150
+Griffin,A	3	0	2.90	5	5	0	0	0	0	31.0	27	10	10	4	0	7	0	27	0	0	.233
+Miller,J	0	0	3.24	6	0	0	5	0	0	8.1	6	3	3	2	1	5	0	9	0	0	.200
+Milone,T	1	2	3.55	5	5	0	0	0	0	33.0	37	14	13	3	0	3	0	34	2	0	.289
Norberto,	3	0	1.59	9	0	0	3	0	0	11.1	11	2	2	2	0	3	0	10	1	1	.244
+Parker,J	3	1	5.34	5	5	0	0	0	0	30.1	34	18	18	3	0	7	0	26	2	0	.286
+Scribner,	0	0	2.89	9	0	0	4	0	0	9.1	10	4	3	1	0	2	0	8	0	0	.256
OAKLAND	19	5	3.14	24	24	0	24	1	5	229.0	210	83	80	23	4	50	3	201	8	2	.241
OPPONENTS	5	19	4.57	24	24	2	22	1	0	222.2	212	117	113	36	6	75	7	225	8	0	.249

AUGUST STATISTICS

PLANER AVG G AB P PL BB BB CS SD CS D ESC CO DP ESC CO DP ESC CO DP ESC CO DP ESC CO D <thd< th=""> D D <</thd<>																				GI			
-Carter 27 27 27 91 16 25 94 15 12 9 0 0 1 0 0 0 15 385 Crispic 289 26 116 24 25 11 2 4 10 0 1 0 1 2 1 438 341 CommesJ 241 10 38 6 8 10 2 0 1 0 1 0 1 0 1 0 1 0 0 1 0 1 0 0 1 1 0 1 0 0 1 1 0 1 0 0 1 1 0 1 1 0 1 1 0 1 1 0 1 0 1 0 1 0 1 0 1 0 1 0 1 0 1 0 1 <td>PLAYER</td> <td>AVG</td> <td>G</td> <td>AB</td> <td>R</td> <td>н</td> <td>тв</td> <td>2B</td> <td>3B</td> <td>HR</td> <td>RBI</td> <td>SH</td> <td>SF</td> <td>ΗР</td> <td>BB</td> <td>IBB</td> <td>so</td> <td>SB</td> <td>cs</td> <td></td> <td>E</td> <td>SI G</td> <td>OBP</td>	PLAYER	AVG	G	AB	R	н	тв	2B	3B	HR	RBI	SH	SF	ΗР	BB	IBB	so	SB	cs		E	SI G	OBP
-Cespecies, Y 293 29 99 16 29 42 5 1 2 9 0 0 3 8 1 19 4 1 21 434 384 -Conspic 344 17 64 8 22 12 15 10 0 1 0 1 10 13 9 10 0 1 10 13 10 1 10 1 10 1 10 1 10 10 10 10 13 10 0 1 10 10 13 10 0 1 10 10 11 10 10 10 10 10 10 10 10 10 11 10 10 13 10																							
Crisp.C. 259 26 108 21 28 55 11 2 4 4 0 1 0 1 2 1 30 31 2 250 313 Comes.J 211 10 38 6 8 12 28 10 5 10 0 0 1 0 1 1 0 0 1 0 1 1 0 0 1 0 0 1 0 0 1 1 0 0 1 1 0 0 1 1 0 0 1 1 0 1 1 0 0 1 1 0 1 1 0 1	,									2	9			3		1		4	1	2	1		
Drew,S. 211 10 38 6 8 10 2 0 1 0 0 1 0 0 1 0 0 1 0 0 1 0 0 1 0 1 1 1 1 1 </td <td>Crisp,C</td> <td></td> <td>26</td> <td>108</td> <td>21</td> <td>28</td> <td>55</td> <td>11</td> <td>2</td> <td>4</td> <td>14</td> <td>0</td> <td>1</td> <td>0</td> <td>10</td> <td>0</td> <td>13</td> <td>9</td> <td>1</td> <td>2</td> <td>1</td> <td>.509</td> <td>.319</td>	Crisp,C		26	108	21	28	55	11	2	4	14	0	1	0	10	0	13	9	1	2	1	.509	.319
Connes.J. 245 12 49 8 12 28 1 0 1 0 0 0 1 0 0 1 0	+Donaldson,	.344	17	64	8	22	40	6	0	4	14	0	0	1	6	0	12	2	1	3	2	.625	.408
IngeB 256 10 39 6 10 14 1 0 1 4 0 0 0 5 0 9 0 0 1 353 336 Mors, D 274 18 62 10 17 32 3 0 4 13 0 0 1 7 0 25 2 1 2 2 333	Drew,S																				1		
Kontaras G 219 9 32 6 7 1 1 0 0 0 4 0 8 0 0 2 2 5.13 366 Homris D 200 20 70 4 14 26 6 0 2 12 0 1 1 4 0 25 2 1 2 2 3.389 300 Readiak, J 286 15 42 6 1 1 5 1 0 2 0 1 0 0 0 1 0	,																						
Moss.Bi 274 18 62 10 17 32 3 0 4 13 0 0 4 0 12 0 1 7 0 25 2 1 241 17 54 9 13 21 3 1 1 5 0 1 1 5 1 1 5 1 1 5 1 1 5 1 1 5 1 1 5 1 1 5 1 1 5 1 1 5 1 1 5 1 1 5 1 1 5 1																							
Norms/D 200 200 70 4 4 26 6 0 2 12 0 1 7 0 25 2 1 2 331 330 330 Pernington 241 17 54 18 12 1 1 4 0 12 2 1 1 2 433 330 330 Rosales,A 286 16 42 6 12 1 1 2 1 1 2 433 3 3 3 1 0	,																						
Pennington 241 17 54 9 13 21 3 1 1 5 0 1 1 4 0 12 2 1 1 2 463 289 Redick,J 259 26 16 13 28 50 1 1 1 2 1 1 2 463 289 Sogard,E 133 6 1 2 1 0	,																						
Reddick,J 259 26 108 13 28 50 4 0 6 23 0 1 0 5 1 28 2 1 2 0 1 1 2 43 0 1 1 0 1 1 0 1 1 0 1 1 0 1 1 0 1 0 0 1 0 0 1 0	,																						
Reseles A 286 15 42 6 1 0 2 0 1 0 0 1 0 0 1 0 0 1 0 0 1 0 0 0 1 0 <	•																						
Smith, S. 270 10 37 9 10 16 3 0 1 4 0 1 0 3 1 8 0 0 0 1 0 3 1 8 0																							
Sogard,E 143 6 14 1 2 3 1 0 <th< td=""><td></td><td></td><td></td><td></td><td></td><td></td><td></td><td></td><td></td><td></td><td></td><td></td><td></td><td></td><td></td><td></td><td></td><td></td><td></td><td></td><td>-</td><td></td><td></td></th<>																					-		
Sužuki, A 3.33 1 3 0 1 2 1 0 <t< td=""><td>,</td><td></td><td></td><td></td><td></td><td></td><td></td><td></td><td></td><td></td><td></td><td></td><td></td><td></td><td></td><td></td><td></td><td></td><td></td><td></td><td></td><td></td><td></td></t<>	,																						
+Taylor,M .000 2 5 0 <t< td=""><td>•</td><td></td><td></td><td></td><td></td><td></td><td></td><td></td><td></td><td></td><td></td><td></td><td></td><td></td><td></td><td></td><td></td><td></td><td></td><td></td><td>0</td><td></td><td></td></t<>	•																				0		
Anderson,B .000 2 0 <	+Taylor,M	.000	2	5	0	0	0	0	0	0	0	0	0	0	0	0	3	0	0	1	0	.000	.000
Balfour,G .000 12 0 <	Weeks,J	.232	17	56	7	13	18	1	2	0	3	4	0	1	7	0	11	1	0	0	3	.321	.328
Balfour,G .000 12 0 <																							
Blackley,T .000 5 0 <	,																						
Blevins,J 000 11 0 <t< td=""><td>,</td><td></td><td></td><td></td><td></td><td></td><td></td><td></td><td></td><td></td><td></td><td></td><td></td><td></td><td></td><td></td><td></td><td></td><td></td><td></td><td></td><td></td><td></td></t<>	,																						
Colon,B .000 4 0																							
+Cook,R .000 11 0 <th< td=""><td>,</td><td></td><td></td><td></td><td></td><td></td><td></td><td></td><td></td><td></td><td></td><td></td><td></td><td></td><td></td><td></td><td></td><td></td><td></td><td></td><td></td><td></td><td></td></th<>	,																						
+Doolittle, .000 10 0	,																						
+Figueroa,P .000 3 0	,																						
+Griffin A .000 1 0 <	,																						
McCarthy,B. .000 5 0	U ,																				-		
+Miller,J .000 1 0 <t< td=""><td>,</td><td></td><td></td><td></td><td></td><td></td><td></td><td></td><td></td><td></td><td></td><td></td><td></td><td></td><td></td><td></td><td></td><td></td><td></td><td></td><td></td><td></td><td></td></t<>	,																						
Neshek,P .000 10 0 <t< td=""><td></td><td>.000</td><td>1</td><td>0</td><td>0</td><td>0</td><td>0</td><td>0</td><td>0</td><td>0</td><td>0</td><td>0</td><td>0</td><td>0</td><td>0</td><td>0</td><td>0</td><td>0</td><td>0</td><td>0</td><td>0</td><td>.000</td><td>.000</td></t<>		.000	1	0	0	0	0	0	0	0	0	0	0	0	0	0	0	0	0	0	0	.000	.000
Norberto,J .000 6 0 <	+Milone,T	.000	4	0	0	0	0	0	0	0	0	0	0	0	0	0	0	0	0	0	0	.000	.000
+Parker,J .000 6 0 <t< td=""><td>Neshek,P</td><td>.000</td><td>10</td><td>0</td><td>0</td><td>0</td><td>0</td><td>0</td><td>0</td><td>0</td><td>0</td><td>0</td><td>0</td><td>0</td><td>0</td><td>0</td><td>0</td><td>0</td><td>0</td><td>0</td><td>0</td><td>.000</td><td>.000</td></t<>	Neshek,P	.000	10	0	0	0	0	0	0	0	0	0	0	0	0	0	0	0	0	0	0	.000	.000
Ross,T .000 1 0	Norberto,J	.000	6	0	0	0	0	0	0	0	0	0	0	0	0	0	0	0	0	0	0	.000	.000
+Scribner,E .000 7 0	,																				-		
+Straily,D .000 3 0 <	,																						
PITCHERS .000 28 0 </td <td>,</td> <td></td>	,																						
OAKLAND .258 28 971 146 251 441 61 6 39 143 4 8 7 88 3 235 23 7 19 20 .454 .3225 OPPONENT .244 28 973 102 237 364 42 2 27 99 5 9 15 60 6 206 23 5 14 17 .374 .295 PITCHER W L ERA G GS CG GFSHO SV IP H R ER HR HB BB IBS SO WP BK AVG Anderson, 2 0 0.64 2 2 0 3 1 10 1.33 3 2 1 1 2 0 15 0 0.75 Blackley, 2 0 4.63 11 0 0 0 2																							
OPPONENT .244 28 973 102 237 364 42 2 27 99 5 9 15 60 6 206 23 5 14 17 .374 .295 PITCHER W L ERA G GS CG GFS 0 14 R R ER H R B BB BS SO WP BK AVG Anderson, 2 0 0.64 2 2 0 0 14 0 0 2 0 1 0 1 0 0 2 0 1 0 0 1 3 2 2 1 1 2 0 1 0 0 1 3 2 2 1 1 0 0 0 2 1 1 1 0 0 0 0 0 0 0 0 0 <t< td=""><td>-</td><td></td><td>-</td><td></td><td></td><td>-</td><td>-</td><td>-</td><td></td><td></td><td></td><td>-</td><td></td><td></td><td>-</td><td></td><td></td><td></td><td>-</td><td>-</td><td></td><td></td><td></td></t<>	-		-			-	-	-				-			-				-	-			
PITCHER W L ERA G GS CG GFSHO SV IP H R ER HR HB BB IBS SO WP BK AVG Anderson, 2 0 0.64 2 2 0 0 14.0 6 1 1 0 0 2 0 11 1 0 1.33 Balfour,G 0 0 1.46 12 0 0 0 2 1 1 2 0 1.0 0 0.0 0 2 2 1 1 2 0 1.0 0 0.228 2 1 1 1 0 0 2.23 1 1.8 1 0 0 2.23 1 1 0 0 2.23 1 1 0 0 2.23 1 0 0 0 2.23 1 0 0 0 2.23 <t< td=""><td></td><td></td><td></td><td></td><td></td><td></td><td></td><td></td><td></td><td></td><td></td><td></td><td></td><td></td><td></td><td></td><td></td><td></td><td></td><td></td><td></td><td></td><td></td></t<>																							
PITCHER W L ERA G GS CG GFSHO SV IP H R ER HR HB BB IBS SO WP BK AVG Anderson, 2 0 0.64 2 2 0 0 14.0 6 1 1 0 0 2 0 11 1 0 1.33 Balfour,G 0 0 1.46 12 0 0 0 2 1 1 2 0 1.0 0 0.0 0 2 2 1 1 2 0 1.0 0 0.228 2 1 1 1 0 0 2.23 1 1.8 1 0 0 2.23 1 1 0 0 2.23 1 1 0 0 2.23 1 0 0 0 2.23 1 0 0 0 2.23 <t< td=""><td></td><td></td><td></td><td></td><td></td><td></td><td></td><td></td><td></td><td></td><td></td><td></td><td></td><td></td><td></td><td></td><td></td><td></td><td></td><td></td><td></td><td></td><td></td></t<>																							
Anderson, 2 0 0.64 2 2 0 0 0 14.0 6 1 1 0 0 2 0 11 1 0 133 Balfour,G 0 0 1.46 12 0 0 9 0 8 12.1 3 2 2 1 1 2 0 15 0 0.075 Blackley, 2 0 4.64 5 2 0 3 0 0 21.1 18 11 14 2 7 1 16 1 0 .228 Blevins,J 0 1 5.00 1 0 0 2 2 8 6 2 0 3 1 3 0 0 .223 +Cook,R 2 0 4.63 11 0 0 0 0 2 1 1 0 1 0 0 .223 +Cook,R 2 0 0 0 0 0 0 0		w		EDA	G	68	66	GEG	ะมด	sv		ID	ш	D	ED	μр	υр			50	WD	PK	
Balfour,G 0 0 1.4 12 0 0 9 0 8 12.1 3 2 2 1 1 2 0 15 0 0 .075 Blackley, 2 0 4.64 5 2 0 3 0 0 21.1 18 11 11 4 2 7 1 16 1 0 .228 Blevins,J 0 1 5.00 11 0 0 1 0 9.0 9 5 5 1 1 6 0 6 1 0 .228 Colon,B 3 1 1.88 4 4 0 0 0 22.2 5 8 6 2 0 3 1 13 0 0 .223 +Cook,R 2 0 4.63 11 0 0 0 3 1 2 14 6 6 2 1 14 0 0 0 .223 1 13 <t< td=""><td>-</td><td></td><td></td><td></td><td></td><td></td><td></td><td></td><td></td><td></td><td></td><td></td><td></td><td></td><td></td><td></td><td></td><td></td><td></td><td></td><td></td><td></td><td></td></t<>	-																						
Blackley, 2 0 4.64 5 2 0 3 0 0 21.1 18 11 11 4 2 7 1 16 1 0 228 Blevins,J 0 1 5.00 11 0 0 1 0 0 9.0 9 5 5 1 1 6 0 6 1 0 2265 Colon,B 3 1 1.88 4 4 0 0 0 28.2 25 8 6 2 0 3 1 13 0 0 228 Cook,R 2 0 0 10 0 0 0 0 8 6 2 1 1 0 0 298 Doolitite 0 0 0.00 3 0 2 0 0 4 0 0 0 0 0 0 0 0 0 0 0 0 0 0 0 0 0 0 <	,																				-		
Blevins,J 0 1 5.00 11 0 0 1 0 0 9.0 9.0 9 5 5 1 1 6 0 6 1 0 223 Colon,B 3 1 1.88 4 4 0 0 0 28.2 25 8 6 2 0 3 1 13 0 0 223 +Cook,R 2 0 4.63 11 0 0 5 0 3 1 3 1 14 6 6 2 1 1 0 16 0 0 223 +Doolitite 0 0 10 0 0 0 0 0 2 11 3 1 0 0 2 11 3 1 0 16 0 13 1 0 0 2 11 3 1 14 0 0 0 2 13 1 0 0 2 11 1 1 1 <td>,</td> <td></td>	,																						
+Cook,R 2 0 4.63 11 0 0 5 0 3 11.2 14 6 6 2 1 1 0 16 0 0 298 +Doolittle 0 0 1.04 10 0 0 0 0 8.2 11 3 1 0 0 2 1 14 0 0 3.06 +Figueroa, 0 0 0.00.01 3 0 0 2 0 <td></td> <td></td> <td>1</td> <td></td> <td>11</td> <td></td> <td>0</td> <td>1</td> <td>0</td> <td>0</td> <td></td> <td></td> <td></td> <td>5</td> <td>5</td> <td>1</td> <td></td> <td>6</td> <td>0</td> <td></td> <td>1</td> <td>0</td> <td></td>			1		11		0	1	0	0				5	5	1		6	0		1	0	
+Doolitite 0 0 1.0 0 0 0 0 8.2 11 3 1 0 0 2 1 14 0 0 .306 +Figueroa, 0 0 0.00 3 0 2 0 0 4.2 2 0 0 0 3 1 0 1.33 +Griffin,A 0 0 0.00 1 1 0 0 0 1.2 1 0 1.133 1 0 </td <td>Colon,B</td> <td>3</td> <td>1</td> <td>1.88</td> <td>4</td> <td>4</td> <td>0</td> <td>0</td> <td>0</td> <td>0</td> <td>28</td> <td>.2</td> <td>25</td> <td>8</td> <td>6</td> <td>2</td> <td>0</td> <td>3</td> <td>1</td> <td>13</td> <td>0</td> <td>0</td> <td>.223</td>	Colon,B	3	1	1.88	4	4	0	0	0	0	28	.2	25	8	6	2	0	3	1	13	0	0	.223
+Figueroa, 0 0 0.00 3 0 0 2 0 0 4.2 2 0 0 0 3 1 3 1 0 1.33 +Griffin,A 0 0 0.00 1 1 0 0 0 1.2 1 0	+Cook,R	2	0	4.63	11	0	0	5	0	3	11	.2	14	6	6	2	1	1	0	16	0	0	.298
+Griffin,A 0 0 0.00 1 1 0 0 0 1.2 1 0																							
McCarthy, +Miller,J 2 2 4.60 5 5 0 0 0 291 35 16 15 5 4 4 0 18 0 0.297 +Miller,J 0 0 0.00 1 0 0 1 0 0 2.1 1 0 0 1 0 0 2 0 0 125 +Miller,J 2 1 3.96 4 4 0 0 0 2.50 25 11 11 2 2 4 1 20 0 0.250 Neshek,P 1 1 1.08 10 0 0 3 0 8.1 4 1 1 1 3 1 11 0 0.138 Norberto, 1 0 2.45 6 0 0 0 3.61 43 20 19 2 1 12 0 0.375 +Parker,J 2 3 4.71 6 6 0 0 0 <td< td=""><td></td><td></td><td></td><td></td><td></td><td></td><td></td><td></td><td></td><td></td><td></td><td></td><td></td><td></td><td></td><td></td><td></td><td></td><td></td><td></td><td></td><td></td><td></td></td<>																							
+Miller,J 0 0 0 0 1 0 0 2.1 1 0 0 1 0 0 2 0 0 125 +Milone,T 2 1 3.96 4 4 0 0 0 2.50 25 11 11 2 2 4 1 20 0 0 250 Neshek,P 1 1 1.0 0 0 3 0 0 8.1 4 1 1 1 3 1 11 0 0 0.138 Norberto, 1 0 2.45 6 0 0 0 36.1 43 20 19 2 1 3 11 0 0 0.179 +Parker,J 2 3 4.71 6 6 0 0 0 6.0 9 5 0 0 2 0 6.0 0 0.375 +Scribner, 0 0 4.43 3 3 0 0 0						-	-	-		-								-	-	-	-		
+Milone,T 2 1 3.96 4 4 0 0 0 25.0 25 11 11 2 2 4 1 20 0 0 250 Neshek,P 1 1 1.08 10 0 0 3 0 0 8.1 4 1 1 1 3 1 11 0 0 .138 Norberto, 1 0 2.45 6 0 0 0 11.0 7 3 3 2 1 3 0 14 0 0 .179 +Parker,J 2 3 4.71 6 6 0 0 0 36.1 43 20 19 2 1 12 0 2.3 2 0 .317 +Parker,J 2 3 4.71 6 6 0 0 36.1 43 20 19 2 1 12 0 0.337 .375 .457.0 .1 10 0 0 0 0																							
Neshek,P 1 1 1.08 10 0 0 3 0 0 8.1 4 1 1 1 1 3 1 11 0 0 138 Norberto, 1 0 2.45 6 0 0 0 11.0 7 3 3 2 1 3 0 14 0 0 .179 +Parker,J 2 3 4.71 6 6 0 0 36.1 43 20 19 2 1 12 0 2.3 2 0 .301 Ross,T 0 1 7.50 1 1 0 0 0 6.0 9 5 0 0 2 0 6 0 .375 +Scribner, 0 0 3.1 8 4 4 1 0 2 0 6 0 .242 +Straily.D 1																							
Norberto, +Parker,J 1 0 2.45 6 0 0 0 11.0 7 3 3 2 1 3 0 14 0 0 179 +Parker,J 2 3 4.71 6 6 0 0 0 36.1 43 20 19 2 1 12 0 23 2 0 301 Ross,T 0 1 7.50 1 1 0 0 0 6.0 9 5 5 0 0 2 0 3 2 1 12 0 23 2 0 331 +Scribner, 0 4.32 7 0 0 0 0 8.1 8 4 4 1 0 2 0 0 0 2.42 *Straity.D 1 0 3.3 0 0 0 17.0 16 6 6 4					-																		
+Parker,J 2 3 4.71 6 6 0 0 0 36.1 43 20 19 2 1 12 0 23 2 0 .301 Ross,T 0 1 7.50 1 1 0 0 0 6.0 9 5 5 0 0 2 0 6 0 0 .375 +Scribner, 0 0 4.32 7 0 0 4 0 0 8.1 8 4 4 1 0 2 0 6 0 0.242 +Straily,D 1 0 3.18 3 3 0 0 0 17.0 16 6 6 4 0 12 0 0 2.46 OAKLAND 18 10 3.38 28 28 0 28 4 11 255.2 237 102 96 27 15 60 6 0 2.44																							
Ross,T 0 1 7.50 1 1 0 0 6.0 9 5 5 0 0 2 0 6 0 0.375 +Scribner, 0 0 4.32 7 0 0 4 0 0 8.1 8 4 4 1 0 2 0 6 0 0.2242 +Straily,D 1 0 3.18 3 0 0 0 17.0 16 6 6 4 0 12 0 0 246 OAKLAND 18 10 3.38 28 28 0 28 4 11 25.2 237 102 96 27 15 60 6 0 2.44	,																						
+Scribner, +Straily,D 0 0 4.32 7 0 0 4 0 0 8.1 8 4 1 0 2 0 6 0 0.242 +Straily,D 1 0 3.18 3 3 0 0 0 17.0 16 6 6 4 0 12 0 0 .242 OAKLAND 18 10 3.38 28 28 0 28 4 11 25.2 237 102 96 27 15 60 6 0 2.44																							
+Straily,D 1 0 3.18 3 3 0 0 0 0 17.0 16 6 6 4 0 4 0 12 0 0 .246 OAKLAND 18 10 3.38 28 28 0 28 4 11 255.2 237 102 96 27 15 60 6 206 6 0 .244	,																						
OAKLAND 18 10 3.38 28 28 0 28 4 11 255.2 237 102 96 27 15 60 6 206 6 0 .244															6								
OPPONENTS 10 18 4.78 28 2 26 3 4 250.1 251 146 133 39 7 88 3 235 13 0 .258	OAKLAND									11	255	.2 2				27							
	OPPONENTS	10	18	4.78	28	28	2	26	3	4	250	.1 2	251	146	133	39	7	88	3	235	13	0	.258