

# DAKLAND ATHLETICS Game Information

Oakland Athletics Baseball Company • 7000 Coliseum Way • Oakland, CA 94621 510-638-4900 • www.athletics.com • A's PR on Twitter @AsMedia Alerts

## OAKLAND ATHLETICS (65-83) VS. PHILADELPHIA PHILLIES (58-90)

SUNDAY, SEPTEMBER 17, 2017 — CITIZENS BANK PARK — 1:35 P.M. EDT LHP SEAN MANAEA (10-10, 4.65) VS. RHP HENDERSON ALVAREZ (0-0, ---) NBCSCA — A'S RADIO NETWORK (95.7 FM THE GAME)

**ABOUT THE A'S:** Have alternated wins and losses over the first five games of the current nine-game road trip (L, W, L, W, L)...the loss Thursday guaranteed a losing record, the fifth time in Oakland history the A's have finished under .500 in at least three straight seasons, the first time since 2007-09...have won seven of the last 10 games after losing a season-high eight in a row...are 65-83 (.439) overall, which is the third worst record in the American League...have been in sole possession of last place in the AL West every day dating back to May 30 and have spent 114 days in fifth overall.

**INTERLEAGUE PLAY:** Today marks the A's final interleague game of the season...are 6-13 (.316), which is the fifth worst record in the majors... have clinched a losing record in interleague play for the second consecutive year and seventh time in 21 seasons...have also clinched at least a tie for the second worst interleague record in Oakland history (5-13/.278 in 2009, 7-13/.350 in 2016)...have a 5.82 ERA (109 er in 168.2 ip), which is the second highest in the majors (BAL, 5.90)...the highest in Oakland history is 5.77 in 1998...have set Oakland interleague records for runs allowed (117), extra base hits allowed (76), home runs allowed (27), and hits allowed (189)...the offense is batting .246 (158-for-642) but has 75 walks, which is sixth most in the majors...have hit 29 home runs, which ties the Oakland interleague record set in 1999 and tied in 2000...are 204-179 (.533) all-time in interleague play, which is seventh best in Major League history.

**PITCHERS HITTING:** A's pitchers are 2-for-15 (.133) with two runs, two walks, nine strikeouts and three sacrifice hits this year...pitchers are 5-for-76 (.066) over the last four seasons and are batting .081 (31-for-385) with four doubles, 11 RBI, 12 walks and 184 strikeouts since interleague play began in 1997...the batting average is the lowest in the majors over that span (New York-AL, .086)...the last triple by an A's pitcher was by Blue Moon Odom on Aug. 22, 1971 against Boston...Odom also hit the last home run on Sept. 4, 1972 against California...the last extra base hit was by Joe Kennedy, a double on June 12, 2007 at Houston.

HOME AND AWAY: The A's are 2-3 on their penultimate road trip of the season, a nine-game trip to Boston (1-2), Philadelphia (1-1) and Detroit (three games)...it matches their longest road trip of the season (April 25-May 4)...the win on Wednesday snapped an eight-game road losing streak and the A's have now lost 10 of their last 12 road games...are 23-50 (.315) on the road and have the worst road record in the majors...have clinched a losing record on the road for the fourth consecutive season and ninth time in the last 11 years...the 50 road losses are tied for the most by an A's team since the 1997 team lost 51 games (also lost 50 games in 2011)...the most road losses in Oakland history is 58 in 1979, which was the only time in Oakland history the A's finished with a winning percentage under .350 on the road (23-58, .284)...have a 42-33 (.560) record in Oakland and the home winning percentage is .245 better than the road...that is currently the largest differential in Oakland history (.223 in 2003) and the largest by an A's team since 1949 (.298)...have clinched a winning record at home for the first time since 2014 (48-33)...are 12-8-4 in home series compared to 3-18-2 in road series

**DEFENSIVE DOINGS:** The A's lead the majors in errors (116) and unearned runs (80)...rank third in the American League in passed balls (16), most stolen bases allowed (104) and double plays (153), and tied for third in fewest outfield assists (20).

**OFFENSE:** The A's are batting .271 (217-for-802) with 46 doubles, 4 triples, 43 home runs and 130 runs scored over the last 23 games (5.7 runs per game)...for the season, rank third in the American League in doubles (278) and extra base hits (507)...however, have the fourth lowest batting average (.246).

**THE LONG BALL...**: The A's have hit 45 home runs in the last 24 games and have 214 for the season...that is the fourth highest total in Athletics history and is the most since 2000 (243 in 1996, 239 in 2000, 235 in 1999)...A's players have 18 individual multi-homer games, which is second most in Oakland history (20 in 1996)...home runs have accounted for 328 of the A's 674 runs (48.7%)...the Oakland record for highest percentage of runs scoring on home runs is 46.3% in 1996.

...AND THE STRIKEOUT: The A's have struck out 1383 times, which is second most in the American League (TB, 1437) and third most in the majors (MIL, 1448)...it is four short of the Athletics record of 1387 set in 2012.

**PITCHING:** The A's pitching staff has allowed 29 home runs in the last 17 games and has a 5.69 ERA (94 er in 148.2 ip) over that span...have surrendered 193 home runs for the season, which is third most in Oakland history and the most since 1997 (197)...the record is 205 in 1996...rank second in the American League in most wild pitches (79), tied for third in fewest strikeouts (1099) and fourth in highest ERA (4.78)...the wild pitches are an Athletics franchise record.

**STARTING PITCHING:** Mengden's complete game Friday snapped an Athletics franchise record 186-game streak without one...were one of four teams in the majors without a complete game this season (ATL, CWS, TB)...prior to Friday, their last complete game was on Aug. 19, 2016 at Chicago-AL (Graveman)...the A's have never gone an entire season without a complete games...A's starting pitchers are 13-16 with a 5.86 ERA (152 er in 233.1 ip) and .307 (290-for-945) opponents batting average over the last 46 games dating back to July 28...rank second in the American League in fewest strikeouts (620), fourth in most losses (57) and fewest home runs (118), and fifth in highest ERA (4.83).

**ROOKIES:** The A's have used 20 rookies this year, which is the second highest total in Oakland history (21 in 2008)...eight of the rookies have made their Major League debuts...had seven rookies in the starting lineup in the second game of the doubleheader on Sept. 9...have had exactly six rookies (including the starting pitcher) in the starting lineup five times and at least one rookie in the lineup every day dating back to May 31...have three rookies (Chapman, Olson, Pinder) with 10 or more home runs for the second time in Oakland history (1977: Gross 22, Page 21, Armas 13).

**ROSTER NOTES:** The A's have 33 players on the active roster...have employed 53 players for the season, which is second most in Oakland history (54 in 2007) and third most in Athletics history (56 in 1915)...have used 28 pitchers, which is second most in Athletics history to the franchise record of 30 in 2015...have employed 75 different players over the last two years, 23 of which have made their Major League debuts

THIS AND THAT: The A's are 30-27 (.526) during day games compared to 35-56 (.385) at night...are 26-40 (.394) against the American League West compared to 39-43 (.476) against everyone else...have a run differential of -100, which is the second lowest in the AL...were outscored by 108 runs last year, which was the A's worst mark since 1997 (-182)...are averaging 3 hours, 9 minutes and 49 seconds per game...the Oakland record for longest average time of game is 3:08:28 in 2000.

**A's vs. PHILLIES:** The A's and Phillies have split the first two games of their three-game season series...are meeting for the sixth time in interleague play...the home team has won two of three games in each of the previous five meetings...the A's lead the all-time series, 9-8...are 6-3 in Oakland and 3-5 in Philadelphia...are 2-3 at Citizens Bank Park...last met in 2014 when the A's won two of three in Oakland...last met in Philadelphia in 2011 when the A's dropped two of three.

#### TODAY'S TIDBITS

*Matt Chapman* leads Major League rookies in doubles (17) and extra base hits (31) since the All-Star Break...*Jed Lowrie* is tied for second in Oakland history and tied for seventh in Athletics history with 45 doubles...*Matt Olson* has homered in each of the A's last seven series and is batting .300 (21-for-70) with 12 home runs and 22 RBI in 19 games over that span...has 16 home runs since the All-Star Break, which is second most among Major League rookies (Hoskins, PHI 18)... also ranks second in the majors in at bats per home run at 8.25 (among players with a minimum of 100 AB)...last night, became just the second player in at least 30 years to record at least 20 home runs in the majors and minors in the same season (Stanton, 2010; credit @wboor).

#### THIS DATE IN A'S HISTORY

In **1972** Jim "Catfish" Hunter pitches a two hitter as the A's defeat Texas 4-1...it is Hunter's 20th victory, his second of four straight 20 win seasons with the A's...in **1973** Bill North sets a club record by drawing five walks in the A's 3-2, 13 inning win against California.

	PITCHING PROBABLES		
Mon., Sept. 18 at Detroit	RHP Jharel Cotton (8-10, 5.81) vs. RHP Buck Farmer (4-3, 6.62)	4:10	NBCSCA/95.7 FM The Game
Tue. Sept. 19 at Detroit	RHP Daniel Gossett (4-9, 5.02) vs. LHP Chad Bell (0-3, 6.42)	4:10	NBCSCA/95.7 FM The Game
Wed., Sept. 20 at Detroit	RHP Daniel Mengden (1-1, 4.30) vs. RHP Anibal Sanchez (3-4, 7.03)	10:10	MLBN/95.7 FM The Game

Get the latest A's notes, full stat packets, clips, press releases, roster, updated media guide and more at http://pressbox.athletics.com

World Champions...1910 • 1911 • 1913 • 1929 • 1930 • 1972 • 1973 • 1974 • 1989

American League Champions...1902 • 1905 • 1910 • 1911 • 1913 • 1914 • 1929 • 1930 • 1931 • 1972 • 1973 • 1974 • 1988 • 1989 • 1990

## TODAY'S STARTING PITCHER: Sean Manaea (10-10, 4.65 ERA)

**FOR STARTERS:** Is 2-5 with a 6.75 ERA (35 er in 46.2 ip) and .356 (74-for-208) opponents batting average over his last 10 starts...went 1-3 with a 5.52 ERA over his first six starts this year and 7-2 with a 2.92 ERA over an 11-start span from May 20 to July 16 before his current stretch.

**FIRST TWO YEARS:** Has 130 strikeouts in 147.0 innings this year after fanning 124 in 144.2 innings last year...his 254 career strikeouts are third most in Oakland history by a pitcher in his first two seasons in the majors (Hudson, 301; Zito, 283)...has 10 wins this year after winning seven games a year ago and his 17 wins are tied for eighth most in Oakland history by a pitcher in his first two seasons...has a 4.65 ERA and .781 opponents OPS this year compared to a 3.86 ERA and .713 opponents OPS last year.

**INTERLEAGUE PLAY:** Is 0-1 with a 4.50 ERA (16.0 ip, 25 h, 12 r, 8 er, 4 bb, 9 so, 3 hr) in three interleague starts...is now 1-3 with a 3.89 ERA (15 er in 34.2 ip) in six career starts against the National League.

**WITH THE BAT:** Went 0-for-1 with a walk and strikeout at New York (NL) earlier this year on July 22...it was the first walk by an A's pitcher since Dan Straily on July 9, 2013 at Pittsburgh...his only other professional at bats came last year on June 7, 2016 at Milwaukee when he went 0-for-2 with a strikeout.

**NIGHT AND DAY:** Is 5-1 with a 3.72 ERA (24 er in 58.0 ip) in 10 starts during the day compared to 5-9 with a 5.26 ERA (52 er in 89.0 ip) in 17 starts at night...has a 7-3 career record during the day, 10-16 at night.

**HOME AND AWAY:** Is 6-3 with a 4.19 ERA (32 er in 68.2 ip) in 13 starts in Oakland and has allowed just five home runs in 68.2 innings (0.66 per nine innings)...is 4-7 with a 5.06 ERA (44 er in 78.1 ip) in 14 starts on the road and has yielded 13 home runs in 78.1 innings (1.49 per nine innings)...is now 11-6 with a 3.55 ERA (60 er in 152.0 ip) in 27 career games at home, 6-13 with a 5.03 ERA (78 er in 139.2 ip) in 25 starts on the road.

**BEFORE AND AFTER THE BREAK:** Is 3-5 with a 6.20 ERA (37 er in 53.2 ip) and .339 (79-for-233) opponents batting average in 11 starts since the All-Star Break after going 7-5 with a 3.76 ERA and .229 opponents batting average in 16 starts before the break...has allowed 10 home runs in 53.2 innings since the break after yielding just eight in 93.1 innings before the break.

**LEFT AND RIGHT:** Left-handed hitters are 25-for-79 (.316) against him over his last 17 starts after going 2-for-38 (.053) over his first 10 starts... has yielded 16 of his 18 home runs and issued 45 of his 50 walks to right-handed hitters...has a .600 OPS against lefties, .827 against righties...for his career, his OPS is .567 against lefties, .792 against righties.

**OPPONENTS BATTING:** Opponents are 31-for-96 (.323) with runners in scoring position over his last 16 starts after hitting .146 (7-for-48) over his first 11...12 of the 18 home runs he has allowed have been solo shots... has a .163 (50-for-306) opponents batting average with two strikes...has allowed a .400 (26-for-65) opponents batting average to the opponents number the two hitter.

**THE FIRST AND SECOND INNING:** Has allowed 41 of his 84 runs this year over the first two innings of his starts...has a 6.36 ERA (37 er in 52.1 ip) over the first two innings of a game, a 3.21 ERA (25 er in 70.0 ip) over innings three through five and a 7.56 ERA (14 er in 16.2 ip) in the sixth inning...has not allowed a run after the sixth inning (8.0 ip)...last year, he allowed just nine runs in the first inning and second inning (1.29 ERA).

**TEAM LEADERS:** Leads the A's in wins (10), games started (27), innings pitched (147.0) and strikeouts (130)...the last time the A's team leader had fewer than 178.2 innings pitched was in 1997 when Don Wengert had 134.0...1997 was also the last time the A's did not have a pitcher with 31 or more starts as Steve Karsay led the club with 24.

**THIS AND THAT:** Has tossed fewer than four innings in four of his last seven starts and five times for the season...is tied for third in the American League with four pickoffs and opponents have been caught stealing five times with him on the mound, which is tied for eighth.

**2017 HIGHLIGHTS:** Struck out a career-high 10 batters in just 5.1 innings his second start of the season April 9 at Texas...became just the sixth pitcher in Oakland history to strike out 10 or more in fewer than six innings...tossed 5.0 hitless innings in his next start April 15 against Houston but walked a career-high five batters and yielded two runs...is just the second A's pitcher since at least 1913 to toss five or more hitless innings and allow a run (Chris Codiroli, June 27, 1986 against Chicago)...left with a 5-2 lead but the bullpen blew the saves...it was the first of three times the bullpen blew a save in one of his starts (July 22 at NYM, July 27 at Toronto)...allowed five hits in 6.0 innings April 21 against Seattle to extend his season-opening streak of consecutive starts with five innings or more

MANA	ΕA	ΒY	THE	NU	MBEI	RS
	w	L	ERA	G	IP	ER
2017	10	10	4.65	27	147.0	76
2016	7	9	3.86	25	144.2	62
Career	17	19	4.26	52	291.2	138
Home	6	3	4.19	13	68.2	32
Road	4	7	5.06	14	78.1	44
Day	5	1	3.72	10	58.0	24
Night	5	9	5.26	17	89.0	52
Pre-ASB	7	5	3.76	16	93.1	39
Post-ASB	3	5	6.20	11	53.2	37
			AVG.		AB	Н
vs. LHH			.231		117	27
vs. RHH			.284	4	461	131

and five hits or fewer to four...that matched the second longest such streak in Oakland history...left his start on April 26 at Los Angeles (AL) after just 2.0 innings with tightness in his left shoulder...was placed on the 10-day disabled list retroactive to April 27 with a strained left shoulder...made one rehab start before he was reinstated from the DL May 15...defeated Boston May 20 to start a career-high five-game winning streak that spanned five starts through June 10 ... compiled a 1.97 ERA and .193 opponents batting average during the streak...finished May with a 3-1 record, a 2.63 ERA and .167 opponents batting average in four starts...the wins were his most ever in a month...allowed six hits June 10 in the second game of a doubleheader at Tampa Bay...that snapped a streak of 16 consecutive games with five hits or fewer and two innings pitched or more from Aug. 23, 2016 to June 5, 2017...that tied for the third longest such streak by a Major League pitcher since at least 1913...it is the longest by an American League pitcher...tossed fewer than four innings in three consecutive starts from Aug. 1 to 12...is the first A's starting pitcher to toss fewer than four innings in three consecutive starts over the course of one season since Miguel Jimenez did it from April 30-May 12, 1994...faced seven batters and allowed six hits and a walk while pitching a career-low 0.1 innings in a 12-5 loss to Baltimore on Aug. 12 in Oakland...became the fourth pitcher in Oakland history to face seven or more batters in a game and have each batter reach safely via hit or walk...went 1-3 with a 9.17 ERA and .391 opponents batting average in five starts in August...tossed a career-high 116 pitches for his 10th win of the season Sept. 6 against Los Angeles (AL).

**LAST START:** He lost his 10th decision of the season in the A's 11-1 win at Boston on Tuesday...allowed seven runs on a career-high tying 11 hits in 3.2 innings...had a 1-0 lead when he yielded five runs in the second inning on RBI singles by Bogaerts, Vazquez and Pedroia and a two-run triple by Betts...also allowed a two-run home run to Betts in the fourth.

		MAN	AEA	'S 20	17 S	TAR	TS					
Date	Opponent	Score	Dec	ERA	IP	Н	R	ER	BB	SO	HR	#PIT
April 4	Los Angeles (AL)	6-7	-	6.00	6.0	5	4	4	2	4	0	92
April 9	at Texas	1-8	L	7.15	5.1	3	6	5	2	10	1	86
April 15	Houston	6-10	-	5.51	5.0	0	2	1	5	6	0	98
April 21	Seattle	3-1	W	4.43	6.0	5	1	1	3	6	0	96
April 26	at Los Angeles (AL	) 5-8	L	5.18	2.0	4	3	3	0	1	0	34
April Tot	als (5 games, 5 sta	rts)	1-2	5.18	24.1	17	16	14	12	27	1	
May 15	at Seattle	5-6	L	5.52	5.0	2	4	4	5	7	1	88
May 20	Boston	8-3	W	5.24	5.0	5	3	2	0	3	1	85
May 26	at New York (AL)	4-1	W	4.35	7.0	4	0	0	1	8	0	106
May 31	at Cleveland	3-1	W	3.91	7.0	3	1	1	1	9	1	99
May Tota	als (4 games, 4 star	ts)	3-1	2.63	24.0	14	8	7	7	27	3	
June 5	Toronto	5-3	W	3.81	6.0	4	2	2	3	7	0	111
June 10	at Tampa Bay	7-2	W	3.67	7.0	6	2	2	2	5	1	103
June 16	New York (AL)	7-6	-	4.01	6.0	8	5	5	2	7	2	107
June 21	Houston	1-5	L	4.05	6.0	7	3	3	2	8	0	99
June 27	at Houston	6-4	W	3.87	5.2	9	1	1	3	3	0	96
June Tot	als (5 games, 5 sta	rts)	3-1	3.82	30.2	34	13	13	12	30	3	
July 2	Atlanta	3-4 (12)	-	3.75	7.1	6	2	2	2	6	1	104
July 7	at Seattle	2-7	L	3.76	7.0	8	3	3	1	3	0	103
July 16	Cleveland	7-3	W	3.68	7.0	5	2	2	3	8	0	115
July 22	at New York (NL)	5-6	-	3.82	5.2	10	4	4	1	2	1	97
July 27	at Toronto	4-8 (10)	-	3.82	7.0	7	3	3	0	7	2	99
July Tota	als (5 games, 5 stai		1-1	3.71	34.0	36	14	14	7	26	4	
Aug. 1	San Francisco	4-10	L	3.90	3.0	9	6	2	1	1	1	70
Aug. 6	at Los Angeles (AL	) 11-10	-	4.15	3.1	6	6	5	2	1	2	76
Aug. 12	Baltimore	5-12	L	4.59	0.1	6	6	6	1	0	0	28
Aug. 18	at Houston	1-3	L	4.58	6.0	6	3	3	1	2	2	95
Aug. 26	Texas	8-3	W	4.55	5.0	7	2	2	1	3	0	102
August 7	Fotals (5 games, 5 s		1-3	9.17	17.2	34	23	18	6	7	5	
Sept. 1	at Seattle	2-3	L	4.52	6.2	7	3	3	3	3	1	108
Sept. 6	Los Angeles (AL)	3-1	W	4.33	6.0	5	0	0	3	6	0	116
Sept. 12	at Boston	1-11	L	4.65	3.2	11	7	7	0	4	1	84

MANAEA vs. PHILADELPHIA: Is making his first career appearance and start.

 MANAEA'S CAREER MATCHUPS VS. PHILADELPHIA

 Player
 Bat
 AB
 H
 2B
 3B
 HR
 RBI
 BB
 SO
 SH
 SF
 HBP
 GDP
 AVG
 OBP
 SLG

 Has no match-ups
 Has
 Has

**2016 RECAP:** Made his Major League debut with the A's following an April 29 promotion and went 7-9 with a 3.86 ERA in 25 games, including 24 starts...ranked second among American League rookies in strikeouts (124), innings pitched (144.2) and games started and tied for fifth in wins... the strikeouts tied for sixth most in Oakland history by a rookie...was 2-4 with a 6.02 ERA and .282 opponents batting average in nine starts when he was placed on the 15-day disabled list June 14 with a left pronator strain...was reinstated June 29 and went 5-5 with a 2.74 ERA and .229 opponents batting average in 16 games, 15 starts, following his return...his ERA following his return from the DL was fifth lowest in the AL.

# **RHP Jharel Cotton (8-10, 5.81 ERA):** Was reinstated from the 10-day disabled list July 30 and is 3-2 with a 6.85 ERA and .293 opponents batting average in nine starts since his return...is 3-0 over his last five starts for the first three-game winning streak of his career...however, has a 5.74 ERA and .267 opponents batting average during the winning streak and has surrendered nine home runs...allowed his 28th home run of the season in his last start, which broke the Athletics rookie record of 27 set by Dap Dettors in 1062 and matched by Traver Cabilli in 2000... is tied for the

**TOMORROW'S PROBABLE STARTING PITCHER** 

Dan Pfister in 1962 and matched by Trevor Cahill in 2009...is tied for the lead among American League rookies in wins (8) and ranks second in strikeouts (99), innings pitched (124.0) and games started (23)...was the winning pitcher in his last start, a 7-3 A's win at Boston last Wednesday (5.0 ip, 6 h, 3 r, 3 er, 2 bb, 3 so)...has never faced Detroit in his career...is 3-3 with a 3.99 ERA in seven starts against American League Central teams.

## ATHLETICS BULLPEN BRIEFS

#### TEAM

#### 20-26, 4.69 ERA (262 er in 502.2 ip) Saves/Opportunities: 28-for-51 (54.9%)

- The A's bullpen has converted just 9-of-20 (45.0%) save opportunities over the last 56 games...is 28-for-51 (54.9%) for the season, which is the second lowest percentage in the majors (TEX, 53.3%)...is tied for the third most blown saves in the American League (23) and has the third fewest saves.
- Has a 4.43 ERA (99 er in 201.1 ip) since the All-Star Break after posting a 4.97 ERA before the break...has a 4.69 ERA for the season, which is second highest in the AL (DET, 5.36).
- Has allowed 75 home runs, which is tied for third most in the AL and the most homers an Oakland bullpen has ever allowed...the Athletics record is 92 by the 1964 Kansas City A's.
- Is first in the AL in most extra base hits allowed (191), is second in highest opponents slugging percentage (.434), is tied for third in most losses (26) and is third in fewest wins (20).
- Ranks first in the AL in fewest inherited runners (193).
- Has allowed 50 stolen bases, which is stied for most in the majors.

#### **50 RHP RAUL ALCANTARA**

Last Outing: 9/12 at Boston (ND, 2.0 ip, 2 h, 2 r, 2 er, 1 bb, 1 hr) Saves/Opportunities: 0-0 Inherited Runners/Scored: 0/0 First Hitters: 1-3, bb

- Was selected from Triple-A Nashville on Sept. 5 for his second stint with the A's this year...made his first appearance on Sept. 8.
- Was on the Opening Day roster and made one start before moving to the bullpen...was 0-1 with a 16.71 ERA in three games when he was designated for assignment April 25 and outrighted to Nashville April 29.
- Has allowed at least one home run in eight of his 10 career appearances and has surrendered 13 home runs in 33.1 career innings (3.51 per nine innings)...the home runs match the most by an A's pitcher over the first eight games of his career (Overton).
- · Has never faced the Phillies.
- Did not allow a run over his final five appearances with Nashville (5.0 ip, 4 h, 1 so)...was on the Sounds disabled list from May 26 to July 28 with a strained right elbow and had a four-game rehab assignment with the A's affiliate in the Arizona Rookie League...did not allow a home run in 39.0 minor league innings overall...his complete 2017 minor league stats:

	W	L	ERA	G	GS	CG	SHO	sv	IP	Н	R	ER	BB	so
Nashville (AAA)	1	2	2.67	18	3	0	0	4	33.2	36	10	10	7	22
AZL A's (Rookie)	0	0	0.00	4	2	0	0	0	5.1	2	0	0	1	7
Last Year: Mad	le	both	his Trij	ole-A	and	Majo	r Lea	igue	debut	sc	ombi	ned f	for a	9-6

record and a 3.58 ERA in 25 starts with Midland and Nashville...went 1-3 with a 7.25 ERA and .333 opponents batting average in five starts with the A's.

#### 64 RHP MICHAEL BRADY

Last Outing: 9/12 at Boston (ND, 1.0 ip) Saves/Opportunities: 0-0 Inherited Runners/Scored: 4/2

#### First Hitters: 8-13

- Was recalled from Triple-A Nashville on Aug. 25 for his fourth stint with the A's this year and has pitched three times since his return (3.0 ip, 7 h, 6 r, 6 er, 0 bb, 1 so, 18.00 ERA).
- Tossed 5.1 innings Aug. 12 after pitching 6.0 innings of relief on Aug. 1... is the second Oakland reliever over the last 30 years with two outings greater than 5.0 innings in the same season (Brad Rigby, 1999).
- Posted a 3.18 ERA in seven games during his first stint from June 17 to July 18...pitched just once during his second stay from July 31 to Aug. 1.
   Has never faced the Phillies.
- This never faced the Philles.
   Did not pitch with Nashville following his last option Aug. 23...had a .220 opponents batting average overall, including .220 against right-handers and .224 against left-handers...his complete 2017 minor league stats:
   W L ERA G GS CG SHO SV IP H R ER BB SO

 W
 L
 ERA
 G
 GS
 CG SHO
 SV
 IP
 H
 R
 ER
 BB
 SO

 Nashville (AAA)
 3
 1
 3.21
 17
 8
 0
 0
 53.1
 45
 22
 19
 6
 51

 Last Year:
 Spent most of the year at Double-A Harrisburg but also made one start with Triple-A Syracuse in August...combined to go 3-6 with a 2.89 ERA in 18 games (12 starts) overall...issued just 13 walks in 81.0 innings (1.44 per nine innings).

#### 46 RHP SANTIAGO CASILLA

Last Outing: 9/16 at Philadelphia (ND, 1.0 ip, 1 h, 1 r ,1 er, 2 so, 1 hb) Saves/Opportunities: 16-23 Inherited Runners/Scored: 6/4 First Hitters: 11-51, 5 bb, 2 hb

- Has not allowed a run in 14 of his last 19 games and has a 3.63 ERA (7 er in 17.1 ip) over that span.
- Has seven blown saves, which is tied for second most in the American League and is two short of his career high from last year (9)...has the lowest save percentage in the major leagues.
- Is tied for eighth among AL relievers in losses (5), tied for 13th in first batter strikeouts (19) and tied for fourth in stolen bases (10).
- Opponents are 9-for-57 (.158) with runners in scoring position.
  Has not allowed a run in 10 appearances on no days rest (10.0 ip).
- Has not anowed a run in 10 appearances on no days rest (10.0 lp).
  Has faced the Phillies 22 times in his career (22.0 ip, 16 h, 5 r, 5 er, 6 bb, 21 so, 2.05 ERA).

Last Year: Went 2-5 with 31 saves and a 3.57 ERA in 62 relief appearances with San Francisco...ranked sixth in the NL in saves but had a career-high nine blown saves, which tied for the most in the majors...struck out a career-high 65 batters.

#### 67 RHP SIMON CASTRO

Last Outing: 9/16 at Philadelphia (L, 2.0 ip, 1 h, 2 r, 2 er, 2 bb, 2 so) Saves/Opportunities: 0-1 Inherited Runners/Scored: 9/2

#### First Hitters: 3-19, hbp, bb

- Has allowed 10 earned runs in his last nine games (15.0 ip, 6.00 ERA) after not allowing an earned run in nine of his previous 10 outings (1.26 ERA).
- Has a 2.70 ERA (4 er in 13.1 ip) in 10 games at home compared to a 5.09 ERA (10 er in 17.2 ip) in 10 games on the road.
- Has faced the Phillies twice in his career (3.2 ip, 2 h, 3 r, 3 er, 3 bb, 2 so).
  Was selected from Triple-A Nashville on July 16 after going 3-5 with four saves, a 3.32 ERA and .176 opponents batting average in 33 relief

appearances...struck out 63 in 38.0 innings (14.92 per nine innings). Last Year: Spent the entire season at Triple-A Albuquerque in the Colorado organization and was 0-5 with 10 saves and a 3.38 ERA in 50 appearances, all in relief... the saves were the first of his career.

#### 35 LHP DANIEL COULOMBE

Last Outing: 9/16 at Philadelphia (ND, 0.2 ip, 1 bb) Saves/Opportunities: 0-1

Inherited Runners/Scored: 47/13 First Hitters: 14-59, 6 bb, hbp

- Has a 5.71 ERA (15 er in 23.2 ip) and .270 (24-for-89) opponents batting average over his last 35 games after logging a 1.78 ERA and .198 opponents batting average over his first 31 contests through June 24.
- Has the sixth most inherited runners in the American League (47) and is tied for sixth in games pitched (66).
- Has a 1.42 ERA (2 er in 12.2 ip) in 15 games on no days rest, a 4.42 ERA (18 er in 36.2 ip) in his other 48 outings
- Has tossed fewer than one inning in 37 of his 66 games.
- Has faced the Phillies once (0.2 ip, 1 bb).
- Is 2-0 with a 2.35 ERA (8 er in 30.2 ip) in 36 games at home, 0-2 with a 5.89 ERA (12 er in 18.1 ip) in 30 games on the road.

Last Year: Was 3-1 with a 4.53 ERA and .216 opponents batting average in 35 games over five stints with the A's...had no decisions, a 1.08 ERA and .200 opponents batting average in 20 relief appearances for Triple-A Nashville.

#### 66 RHP RYAN DULL

Last Outing: 9/16 at Philadelphia (ND, 0.1 ip, 1 so) Saves/Opportunities: 0-1 Inherited Runners/Scored: 20/3

First Hitters: 4-40, sf, 3 bb

- Has a 3.32 ERA (8 er in 21.2 ip) and .218 (17-for-78) opponents batting average in 26 games since he was reinstated from the disabled list July 27...had a 6.32 ERA and .233 opponents average in 18 games when he was placed on the 10-day DL May 20 with a strained right knee.
- Has an 8.68 ERA (9 er in 9.1 ip) in 10 outings on no days rest, a 3.21 ERA (10 er in 28.0 ip) in his other 32 appearances.
- Is tied for fourth among American League relievers in unearned runs (6).
  First batters faced are 4-for-40 (.100) with a sacrifice fly, three walks
- First batters faced are 4-for-40 (.100) with a sacrifice fly, three walks (.159 on-base percentage) and 18 strikeouts.

#### Has faced the Phillies one time (0.1 ip, 1 so).

Last Year: Compiled a 2.42 ERA and .186 opponents batting average in 70 relief appearances...led AL rookies and tied for ninth among all AL pitchers in games pitched ...fell one short of the Oakland rookie record for games pitched.

#### **44 RHP CHRIS HATCHER**

Last Outing: 9/13 at Boston (1.0 ip) Saves/Opportunities: 1-4 Inherited Runners/Scored: 13/3 First Hitters: 8-38, 2 bb, sf

- Was acquired from the Los Angeles Dodgers Aug. 15 for international slot money...has not allowed a run in last six appearances (6.2 ip) after allowing at least one run in three straight games (2.0 ip, 5 h, 4 r, 4 er, 2 bb, 2 so, 2 hr)...did not allow a run in five of his first six games as an Athletic (6.0 ip, 1 er).
- Opponents are batting .098 (4-for-41) with runners in scoring position.
- Has faced the Phillies 13 times in his career (14.1 ip, 21 h, 12 r, 10 er, 6 bb, 13 so, 4 hr, 6.28 ERA).
- Was on the Dodgers Opening Day roster and was 0-1 with a 4.66 ERA in 26 relief appearances when he was placed on the DL June 23 with thoracic inflammation...had a five-game rehab assignment (6.0 ip, 4 h, 1 r, 1 er, 1 bb, 9 so, 1.50 ERA) before he was reinstated Aug. 13.

Last Year: Appeared in 37 games with the Dodgers, going 5-4 with a 5.53 ERA (25 ER/ 40.2 IP), before being placed on the DL on July 20, where he remained for the duration of the season with a strained left oblique.

#### 31 RHP LIAM HENDRIKS

Last Outing: 9/16 at Philadelphia (ND, 0.2 ip) Saves/Opportunities: 0-3 Inherited Runners/Scored: 32/8 First Hitters: 12-57, 7 bb

- Has not allowed a run in 12 of his last 13 games (1 er in 11.1 ip, 0.79 ERA) and has a 3.32 ERA (8 er in 21.2) since the All-Star Break after posting a 5.40 ERA (22 er in 36.2) before the break.
- Has a career high 64 games pitched and has matched his best with 71 strikeouts (2015 and 2016).
- Ranks third among American League relievers in runs allowed (34), tied for fourth in stolen bases against (10) and ninth in highest ERA (4.69).
- Has an 8.31 ERA (20 er in 21.2 ip) and .319 (30-for-94) opponents average in 26 games on the road compared to a 2.45 ERA (10 er in 36.2 ip) and .184 (25-for-136) opponents batting average in 38 games at home.

• Has faced the Phillies four times in his career (4.2 ip, 1 h, 1 bb, 8 so). Last Year: Compiled a 3.76 ERA and .270 opponents batting average in 53 relief appearances in his first season with the A's...had an 8.27 ERA in 11 games before going on the disabled list in early May, a 2.23 ERA in 42 games following his return.

#### 62 LHP SAM MOLL

Last Outing: 9/14 at Boston (ND, 0.1 ip, 1 h, 2 r, 2 er, 1 so) Saves/Opportunities: 0-0 Inherited Runners/Scored: 3/1

First Hitters: 4-8

- Was recalled from Triple-A Nashville Sept. 1 and has worked in eight games in his Major League debut.
- Has allowed a run in five of his last six outings (6 er in 2.0 ip, 27.00 ERA) after allowing no runs over his first two games (1.0 ip).
- Was acquired from Colorado for a player to be named later or cash on Aug. 16 and was assigned to Nashville.
- Was originally selected by the Rockies in the third round of the 2013 draft and is 9-10 with a 3.35 ERA in 151 appearances in five seasons in the minors.
- Combined for a 3.64 ERA and .280 opponents batting average in 50 minor league games overall...his opponents batting average includes a mark of .272 (41-for-151) against right-handed hitters and .299 (20-for-67) against left-handers...his complete 2017 minor league stats:

	W	L	ERA	G	GS	CG	SHO	SV	IP	н	R	ER	BB	SO
Albuquerque (AAA)	3	2	4.18	44	0	0	0	0	47.1	56	27	22	18	39
Nashville (AAA)	0	0	0.00	6	0	0	0	0	7.0	5	0	0	1	8
Last Year: Was	3-5	with	two	saves	and	1a4	94 F	RA i	n 42 r	elief	anne	aran	ces v	vith

Last Year: Was 3-5 with two saves and a 4.94 ERA in 42 relief appearances with Triple-A Albuquerque...had a stint on the disabled list with a left elbow inflammation and had a two-game rehab assignment with Grand Junction.

#### 56 RHP CHRIS SMITH

Last Outing: 9/16 at Philadelphia (ND, 1.1 ip, 4 h, 2 r, 2 er, 1 bb, 1 so) Saves/Opportunities: 0-0 Inherited Runners/Scored: 0/0

#### First Hitters: 0-4

- Was selected from Triple-A Nashville July 8 and has made nine starts and three relief appearances since then.
- Is 0-4 with a 6.94 ERA in nine starts (the first starts of his career) and 0-0 with a 7.37 ERA (6 er in 7.1 ip) in three relief appearances.
- Has allowed 16 home runs in 54.0 innings, an average of 2.67 per nine innings...that is currently second in the MLB with 50 or more innings pitched (CWS Dylan Covey, 2.96).
- Has faced the Phillies three times in his career (3.2 ip, 4 h, 2 r, 2 er, 1 bb, 2 so).
- Was 4-3 with a 3.16 ERA and .265 opponents batting average in 15 games, including 12 starts, with Nashville...ranked third in the Pacific Coast League in ERA at the time of his July 8 promotion.

Last Year: Was 6-8 with a 3.93 ERA in 22 starts with Triple-A Nashville when he was selected by the A's Aug. 7...had no decisions and a 2.92 ERA in 13 relief appearances with Oakland...it was his first action in the majors since 2010

#### 39 RHP BLAKE TREINEN

Last Outing: 9/13 at Boston (ND, 1.0 ip, 1 h, 2 so) Saves/Opportunities: 10-15 Inherited Runners/Scored: 36/16 First Hitters: 21-61, 3 bb

- Has not allowed a run in back-to-back appearances in September after allowing a run in his first four games...has a 6.00 ERA (4 er in 6.0 ip) in six appearances in September.
- Has a 2.70 ERA (9 er in 30.0 ip) in 27 appearances since he was acquired from Washington July 16 in the Sean Doolittle/Ryan Madson trade...compiled a 5.73 ERA in 37 games with the Nationals.
- However, has allowed 8-of-18 (44%) inherited runners to score with the A's and 44.4% for the season, which is seventh highest in the majors.
- Is tied for second among Major League relievers in opponents grounded into double plays (12) and third in most hits allowed (73).
- Has faced the Phillies 20 times in his career (20.0 ip, 22 h, 9 r, 9 er, 8 bb, 16 so, 1 hr, 4.05 ERA).
- Threw 1.2 innings for the save on Aug. 27 after tossing 1.1 innings for the save on Aug. 22 and pitching 2.0 innings for the save on Aug. 20... those are the first three saves of more than one inning for his career... the two-inning save was the first by an A's pitcher this year.
- Has career highs in saves (10), hits (73), home runs (6) and earned runs (33).

Last Year: Appeared in a career-high 73 games with Washington and was 4-1 with a save and a 2.28 ERA...ranked eighth among National League relievers in ERA... led Major League relievers with 17 opponents grounded into double plays.

## HLETICS BATTING NOTES

#### **1 FRANKLIN BARRETO**

Current Streak: 0 games (0 for 1) Boston Series: 1-2 Road Trip: 1-2

- Was recalled from Triple-A Nashville Sept. 1 for his second stint with the A's and is 3-for-13 (.231) in eight games, including three starts (two at second base, one at shortstop), since his return...has also pinch ran three times
- Overall, has started eight games at shortstop and five at second base.
- Is batting .233 (10-for-43) during the day, and recorded his first hit at night on Tuesday (1-for-12).
- Hit .190 with two home runs and four RBI in 11 games in his Major League debut during his first stint from June 24 to July 7.
- Batted .304 with seven home runs and 22 RBI in 43 games with Nashville following his July 8 option...appeared in 83 games at shortstop and 25 games at second base...ranks fifth in the Pacific Coast League in strikeouts (141)...his complete 2017 minor league stats:

AVG G AB R H 2B 3B HR RB BB SO SB CS SLG OBP .290 111 469 63 136 19 7 15 54 27 141 15 8 .456 .339 Nashville (AAA)

Last Year: Was named to the Texas League Midseason and Postseason All-Star Teams after batting .281 with 10 HR and 50 RBI in 119 games with Midland...also played for Nashville and hit .284 with 11 HR and 53 RBI in 123 games overall.

#### 20 MARK CANHA Current Streak: 0 for 2

Philadelphia Series: 0-2, r Road Trip: 3-10, r, 2 2b, 3 so

- Was recalled from Triple-A Nashville Aug. 25 for his fourth stint with the A's this year and is 9-for-32 (.281) with five doubles in 12 games, including nine starts (seven in center field, one in left field, and one in right field) since his return.
- Matched his season-high with three hits on Thursday.
- Has started games at five different positions (11 in right field, 13 in center field, nine in left field, two at designated hitter).
- Batted .210 with four home runs and 10 RBI in 34 games over his first three stints (Opening Day-April 14, May 9-June 8, Aug. 2-10).
- Went 12-for-32 (.375) with six walks and four RBI in nine games with Nashville following his Aug. 11 option...overall, appeared in 61 games in right field, eight in center field, four at designated hitter and three in left 
   Avg
   G
   AB
   R
   H
   2B
   3B
   HR
   RBI
   BB
   SO
   SB
   CS
   SLG
   OBP

   Nashville (AAA)
   .283
   75
   272
   52
   77
   25
   3
   12
   50
   34
   62
   4
   0
   .529
   .373

Last Year: Missed nearly the entire season after undergoing surgery on his left hip on May 24...appeared in just 16 games and batted .122 with six RBI...collected five hits but three of those were home runs.

#### 26 MATT CHAPMAN

Current Streak: 1 game (1 for 3) Philadelphia Series: 1-3, 2b, so Road Trip: 1-13, 2b, 2 bb, 7 so

- Had his career-high six-game hitting streak (9-for-23, .391) snapped on Tuesday night.
- Leads Major League rookies in doubles (17) and extra base hits (31) since the All-Star Break ... sixth among Major League rookies in home runs since the break (12)...tied for third among American League rookies in RBI since the break (30).
- Is batting .289 (37-for-128) with eight of his 12 home runs at home compared to .180 (20-for-111) on the road.
- Was selected from Triple-A Nashville June 15 and has started each of the A's 64 games at third base while on the active roster...was on the 10-day disabled list from June 19 to July 2 with left knee cellulitis

Last Year: Began the season at Double-A Midland and was moved up to Triple-A Nashville May 21...combined for a .285 batting average, 12 home runs and 87 RBI in 132 games overall...ranked second in the A's farm system in hits (155).

#### 2 KHRIS DAVIS

Current Streak: 1 game (1 for 4) Boston Series: 1-7, r, rbi, 2 so Road Trip: 1-7, r, rbi, 2 so

- Currently away from the team on paternity leave Has five interleague home runs, which is one short of the Oakland record of six (three
- times, last: Josh Donaldson, 2013) Drove in two runs Saturday to reach 100 RBI for the second consecutive season ... is the first Athletic with back-to-back 100 RBI seasons since Tejada (2000-03) and Chavez (2001-03)...now has 102 RBI for the season, which ranks fourth in the American League ... his 204 RBI over the last two years are the most by an Athletic in consecutive seasons since 2002-03 when Tejada had 237 and Chavez had 210
- Hit his 39th home run September 6, which is second in the American League behind Judge...needs one more home run to become the first player in Oakland history and the second in Athletics history with back-to-

back 40-homer seasons (Jimmie Foxx, 1932-34)...Foxx (3), McGwire (3) and Canseco (2) are the only players in Athletics history with multiple 40-homer seasons.

- Also tied for fifth in the AL in extra base hits (66).
- Ranks second in the majors with 187 strikeouts (Judge, NYY 195)...that ties Jack Cust (2009) for second most in Athletics history...Cust holds the franchise record with 197 strikeouts in 2008.
- Is 13-for-39 (.333) with three doubles, three home runs, 11 RBI and five multiple hit games over his last 10 games.
- Has hit 30 of his home runs as a left fielder, which is an Oakland record (previous: 28 by Ben Grieve, 1999) and the most by an A's left fielder since Bob Cerv hit 37 of his 38 home runs in 1958 as a left fielder...has 38 home runs batting fourth, which are tied for third most in Athletics history (McGwire 51 in 1996, Foxx 44 in 1934, McGwire 38 in 1995)... has 23 home runs at home, which match the most by an Athletic over the last 16 years (Thomas, 2006)...the last with more is Jason Giambi, with 27 in 2001.
- Ranks second in the majors with 18 go-ahead home runs (Stanton, MIA 26)...the go-ahead home runs are the most by an Athletic since Frank Thomas had 19 in 2006...is tied for the AL lead with 28 go-ahead RBI, which are the most by an Athletic since Thomas had 32 in 2006.
- Has batted clean-up 130 times, which are the most games hitting fourth in the order by an Athletic since 1985 when Dave Kingman had 157
- Has the fourth-lowest batting average in the AL in night games (.210).
- Had his streak of 22 consecutive games with a strikeout end September 6...that is an Athletics record for consecutive games with a strikeout by a non-pitcher...broke the mark of 21, which he set earlier this year from April 17-May 10.
- Has career highs in walks (68) and strikeouts (187)...is closing in on career highs in runs (has 82, high is 85 in 2016), home runs (has 39, high is 42 in 2016), RBI (has 102, high is 102 in 2016) and extra base hits (has 66, high is 68 in 2016).

Last Year: Batted .247 with 42 HR and 102 RBI in 150 games in his first season with the A's...became the fifth player in Oakland history and seventh in Athletics history to hit 40 home runs...tied for third in the American League in home runs.

#### **12 DUSTIN GARNEAU**

Current Streak: 0 for 5 Boston Series: 0-2, 2 bb Road Trip: 0-2, 2 bb

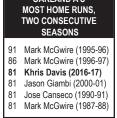
- Was claimed off waivers from Colorado Aug. 4 and joined the A's the next day...is 5-for-35 (.143) in 16 games with Oakland, including 12 starts at catcher
- Has a combined .140 (8-for-57) batting average in his home ballparks compared to .239 (11-for-46) on the road.
- Has tossed out 3-of-6 (50.0%) attempted base stealers with the A's, 5-of-14 (35.7%) for the season and 15-of-39 (38.4%) in his career.
- Was on the Rockies Opening Day roster and hit .206 with a home run and six RBI in 22 games before he was optioned to Triple-A Albuquerque May 16
- Batted .281 with 10 home runs and 26 RBI in 36 with Albuquerque... also had nine doubles and two triples for a .617 slugging percentage... tossed out 14-of-29 (48.3%) attempted base stealers

Last Year: Batted 235 with six doubles, one home run and six RBI in 24 games over three stints with Colorado...also hit 292 with 15 home runs and 35 RBI in 52 games with Triple-A Albuquerque.

#### **25 RYON HEALY** Current Streak: 2 games (4 for 8) Philadelphia Series: 2-4, 2 so Road Trip: 4-11, r, hr, rbi, 3 so

- Is batting .381 (24-for-63) with four doubles, five home runs, and 16 RBI in 17 interleague games...the home runs are one short of the Oakland record of six (three times, last: Josh Donaldson, 2013) and the RBI are four short of the Oakland record of 20 (Miguel Tejada, 2002)...now has a .357 (30-for-84) career interleague average.
- Is batting .339 (38-for-112) over his last 28 games after hitting .187 over his previous 29 contests from July 2 to Aug. 10.
- Has six home runs in last 60 games after hitting 19 over his first 77 contests.
- ٠ Ranks 11th in the American League in batting average during the day (.316) and is tied for 13th in the AL against left-handed pitchers (.317).
- Has started games at three different positions (71 at designated hitter, 31 at first base, 31 at third base)...is the first Athletic with at least 30 starts at three different positions since Nick Swisher in 2007 (57 in center, 46 in right, 39 at first).
- Has 135 strikeouts and 20 walks for a strikeout-to-walk ratio of 6.75. since walks and strikeouts became official stats in 1913, the highest ratio in Athletics history is 6.05 by Tony Armas in 1981 (115 so, 19 bb).

Last Year: Was called up by Oakland July 15 and started 72 of the A's 73 games after the All-Star Break at third base in his ML debut...led ML rookies in doubles after the break (20) and topped AL rookies in hits (82) and extra base hits (33).



MOST HOME RUNS IN MAJORS, LAST TWO YEARS

Giancarlo Stanton

Edwin Encarnacion

OAKLAND A'S

Khris Davis

Nelson Cruz

Nolan Arenado

81

77

76

75

#### 23 MATT JOYCE

Current Streak: 0 for 7 Philadelphia Series: 1-9, r, hr, 2 rbi Road Trip: 2-13, 2 r, hr, 2 rbi, so

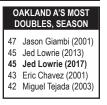
- Is batting .274 (32-for-117) with 11 doubles, 11 home runs (.650 slugging
- percentage) and 26 RBI in 33 games since the start of August.Has four home runs in the last eight games in which he has batted and
- five in his last nine.Has hit 23 of his 24 home runs this year and 64 of his 69 over the last five years off right-handed pitchers.
- Has career highs in runs scored (73), home runs (24), and walks (65)...
- his 29 doubles are three short of his high of 32 in 2011.
  Has seven errors, which is tied for third most among American League outfielders and is an on-going career high...has the most errors by an A's outfielder since Jay Payton in 2006 (7) and the most by an A's right fielder since Ruben Sierra in 1994 (9).
- Is hitting .157 (13-for-83) with runners in scoring position, which is the second lowest mark in the AL (Miller, TB .147).
- Has seven RBI off left-handed pitchers over his last 24 games after tallying no RBI off southpaws over his first 102 contests.
- Has started games at every spot in the batting order except clean-up.

Last Year: Spent the entire season with Pittsburgh and batted .242 with 13 home runs and 42 RBI in 140 games...added 59 walks for a career-high .403 on-base percentage...set a Major League record with 21 pinch-walks.

#### 8 JED LOWRIE

Current Streak: 2 games (2 for 7) Philadelphia Series: 2-7, 2 r, hr, rbi, bb Road Trip: 6-16, 4 r, 2 2b, 3b, hr, 4 rbi, 4 bb, 4 so

 Is batting .329 (23-for-70) with 16 runs scored, 11 doubles, two home runs, 12 RBI, and 11 walks in 19 interleague games...the doubles tie the Major League interleague record (ninth time, first by an Athletic)...the 12 extra base hits are an Oakland interleague record.



- Is batting .304 (48-for-158) with 17 doubles over his last 42 games...hit .310 over his first 46 games and then batted .221 over a 52-game stretch from May 27 to July 28.
- Ranks second in the majors with 45 doubles (Ramirez, CLE 50)...that is tied for second best in Oakland history and tied for 10th in Athletics history...is the fourth player in Oakland history (Giambi, Chavez, Grieve) and the eighth in Athletics history (Simmons, H. Davis, Moses, Baker) with two or more 40-double seasons.
- Ranks second among American League second basemen with a .990 fielding percentage (Dozier, MIN .992).
- Entered the game in the seventh inning on September 6 at third base... it was his first game as a third baseman since Oct. 4, 2015 (has 132 career games at third).
- Has 11 of his 13 home runs off right-handed pitching...10 have been solo shots and eight have come at home.
- Had a walk-off single in the bottom of the ninth September 9 for his second game-ending RBI of the season (May 8 vs. LAA, home run)...it was the fifth game-ending RBI of his career.
- Has set career highs in walks (65) and strikeouts (94), and matched his high in doubles with 45 (2013) and runs with 80 (2013)...is closing in on extra base hits (has 61, high is 62 in 2013).

Last Year: Returned to the A's and batted .263 with two home runs and 27 RBI in 87 games in a season shortened due to two stints on the disabled list...has missed 152 games during three stints on the DL over the previous two seasons.

## 13 BRUCE MAXWELL

Current Streak: 0 for 8
Philadelphia Series: 0-7, bb, 5 so
Road Trip: 1-12, 2b, rbi, 2 bb, 7 so

- Is 16-for-57 (.281) with six multiple hit games over his last 17 games.
  Is batting .201 (27-for-134) in 46 games since the All-Star Break after
- hitting 302 in 23 games before the break.
- Is batting .304 (21-for-69) during the day, .195 (25-for-128) at night.
- Has not committed an error in 66 games at catcher...should he remain errorless, he would set an Oakland record for most games by a catcher in a season with no errors (43 by Larry Haney in 1975) and finish with the second most in Athletics history (117 by Buddy Rosar in 1946)...has a 65-game errorless streak behind the plate dating back to last year.
- Has tossed out 14-of-53 (26.4%) attempted base stealers.
- Was recalled from Triple-A Nashville June 22 for his third stint this year and is batting .241 (39-for-162) in 55 games since his return.

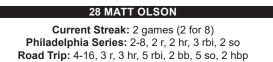
Last Year: Made his Triple-A and Major League debut...was batting .321 with a 10 HR and 41 RBI in 60 games with Nashville when he was promoted to Oakland July 23...went on to bat .283 with a home run and 14 RBI in 33 games with the A's.

#### 22 RENATO NUÑEZ

Current Streak: 0 for 4 Boston Series: 0-2, bb Road Trip: 0-2, bb

- Was recalled from Triple-A Nashville September 5 and made his 2017 debut on September 6, going 0-for-2.
  - Made his first start of the season on Thursday, going 0-for-2.
- Hit 32 home runs with the Sounds which tied for second in all of the minor leagues and tied for ninth most in Oakland history by a minor leaguer.
- Was named to the Pacific Coast League Postseason All-Star team after leading the PCL in home runs and ranking fourth in extra base hits (61)...also tied for fifth in strikeouts (141)...was also named MVP of the Triple-A All-Star Game after hitting a three-run home run...appeared in 48 games in left field, 44 at third base, 30 at designated hitter, five at first base and two at second base...his complete 2017 minor league stats:
   AVG G AB R H 2B 3B HR RBI BB SO SB CS SLG OBP Nashville (AAA)

Last Year: Batted .228 with 23 home runs and 75 RBI in a career-high tying 128 games in his Triple-A debut with Nashville...made his Major League debut with Oakland in September and hit .133 with one RBI in nine games.



ATHLETICS

MOST HOME RUNS, FIRST 63 CAREER GAMES

Matt Olson

20

15

14

13

Mark McGwire (22)

Jose Canseco (15)

Woodie Held (14)

Cespedes (13)

(number in parentheses

is total after 64 games)

- Is batting .298 (34-for-114) with 16 home runs and 30 RBI in 33 games since he was recalled from Triple-A Nashville Aug. 8 for his sixth stint with the A's this year.
- Has nine home runs in his last 13 games and 12 in his last 18...has 16 home runs dating back to Aug. 11, which are the most in the AL.
- Has 16 home runs since the All-Star Break, which leads AL rookies and is second in the majors (Hoskins, PHI 18).
- Has 20 home runs, which are the most by an Athletic 23 years old or younger since Eric Chavez hit 32 as a 23-year old in 2001.
- Is batting .346 (27-for-78) during the day, which ranks fifth in the AL...195 (17-for-87) at night.
- Each of his 29 starts since his return have been at first base...for the season, has made 30 starts at first base and 10 in right field.
- Homered in three straight games September 3-5 for the third time in his career...all three came over a 21-game stretch (Aug. 11-13, Aug. 27-30).
- Had his second career two-homer game September 4 against Los Angeles-AL (June 27, 2017 at Chicago-AL).
- Batted .272 with 23 home runs and 60 RBI in 79 games with Nashville... added 45 walks for a .367 on-base percentage and slugged .568...was tied for fifth in the Pacific Coast League in home runs (23) at the time of his promotion.

Last Year: Made his Major League debut with Oakland as a September call-up and went 2-for-21 (.095) in 11 games...also batted .235 with 17 home runs and 60 RBI in 131 games in his Triple-A debut with Nashville

#### **19 JOSH PHEGLEY**

Current Streak: 0 for 1 Boston Series: 0-1, rbi Road Trip: 0-1, rbi

- Was reinstated from the 10-day disabled list Sept. 1 and is 1-for-6 with a double, an rbi, and three walks in three games since his return, all of which were starts at catcher.
- Was placed on the DL July 27 retroactive to July 25 with a strained left oblique...began a rehab assignment with Nashville Aug. 16 and hit .310 with a home run and four RBI in eight games, including six at catcher and two at designated hitter.
- It was his second stint on the DL this year (May 4-11, concussion) and his fourth over the last two years...also missed time this year from July 5 to 7 while on the paternity list..
- Has tossed out 10-of-33 (30.3%) attempted base stealers...is tied for sixth in the American League in passed balls (8) and is tied for fifth in errors by a catcher (6).

Last Year: Hit .256 with a home run and 10 RBI in 26 games in a season shortened due to two stints on the disabled list with a strained right knee (May 10-26 and July 2-end of season)...his batting average was the best of his four ML seasons.

#### **18 CHAD PINDER**

Current Streak: 0 for 5 Philadelphia Series: 0-5, 4 so Road Trip: 1-16, 2 r, rbi, 2 bb, 10 so

- Had his third career two-homer game in the second game of the doubleheader September 9, all of which have come this year (May 31 at CLE, Aug. 27 vs. TEX).
- Drove in a run in four of the five games during the last homestand (sev-en RBI total)...has 10 of his 14 home runs and 28 of his 39 RBI at home.
- Is 15-for-88 (.170) over his last 26 games after hitting .400 over his first nine contests after being reinstated from the DL July 31.
- Has made 22 of his 28 starts since returning from the DL in right field (also four at second base, one at shortstop, one in left field)...for the season, he has started games at five different positions (27 in right field, 18 at shortstop, 13 at second base, seven at designated hitter, two in left field).
- Is batting .268 (30-for-112) as an outfielder, .217 (26-for-120) as an infielder and .190 (4-for-21) as the designated hitter...is 1-for-10 (.100) with five strikeouts as a pinch hitter.
- Has 10 home runs and 26 RBI in 35 day games compared to four home runs and 13 RBI in 47 games at night.
- Was on the 10-day disabled list from June 24 to July 30 with a strained left hamstring ... hit .185 during an eight-game rehab assignment with Triple-A Nashville from July 18 to 30.

Last Year: Made both his Triple-A and Major League debuts in 2016...hit .256 with 14 home runs and 51 RBI in 107 games with Nashville and .235 with a home run and four RBI in 22 games with Oakland.

#### **3 BOOG POWELL**

## Current Streak: 0 for 2

Philadelphia Series: 2-5, 2b, rbi, 3 so, sf Road Trip: 2-10, 2b, rbi, 4 so, sf

- Had three straight multiple hit games (6-for-12, .500) from 9/8-9/9, and is batting .321 (26-for-81) in 29 games, including 22 starts in center field, since he was recalled from Triple-A Nashville Aug. 11.
- Has appeared in 28 games (22 starts) in center field, eight (four starts) in left field and one in right field.
- Was acquired from the Seattle organization for Yonder Alonso Aug. 6. made his Major League debut earlier this year with the Mariners and hit .194 with two RBI in 23 games over three stints ... was assigned to Nashville following the trade.
- Combined to hit .333 with six home runs, 33 RBI and 11 stolen bases in 61 games with Triple-A Tacoma and Nashville...added 29 walks for a 408 on-base percentage...appeared in 26 games in center field, 25 in right field and 10 in left field.

Last Year: Spent the entire season at Triple-A Tacoma and hit .270 with three home runs and 27 RBI in 64 games...the home runs matched his career high at the time...added 10 stolen bases

#### **10 MARCUS SEMIEN**

#### Current Streak: 0 for 8 Philadelphia Series: 0-8, 3 so Road Trip: 3-21, r, bb, 4 so

- Has hit safely in seven of his nine interleague games and is 12-for-39 .308) with two home runs and seven RBI.
- Has made 11 of his last 13 starts batting leadoff and is batting .245 (13for-53) with seven RBI hitting leadoff over that span.
- Hit .171 in April, .262 in July and .283 in August.
- Stole his 11th base of the season last Sunday and has three straight 10-steal seasons...he matched his career-high with 11 steals.
- Is batting .318 (20-for-65) when leading off an inning. Hit his third career grand slam September 8, his second this year (July • 31 vs. San Francisco)...the four RBI matched his career high (sixth time)
- Is hitting .259 (65-for-251) in 61 games since he was reinstated from the disabled list July 6...hit .171 over his first 11 games before going on the DL April 16 retroactive to April 15 with a right wrist contusion...it was his first career stint on the DL...was diagnosed with a fractured scaphoid bone and had surgery to insert a screw into the bone April 18.

Last Year: Played in all but three games and batted .238 with 27 HR and 75 RBI in 159 games...is the fifth shortstop in Athletics history to hit 20 home runs...the home runs tied for first in the majors and tied for fourth in Athletics history by a shortstop.

#### **5 JAKE SMOLINSKI** Current Streak: 0 for 2 Philadelphia Series: 0-1, so Road Trip: 0-2, 2 so

- Was reinstated from the 60-day disabled Sept. 1 and made his 2017 debut September 3 at Seattle with a pinch hit single.
- Began the season on the DL after undergoing surgery on his right shoulder March 16...had his labrum repaired and a bursectomy procedure.
- Started a rehab assignment with Single-A Stockton Aug. 12 and was transferred to Nashville Aug. 24...combined for a .182 average with a home run and 11 RBI in 13 games, all at designated hitter, with both clubs...his complete rehab statistics:

	AVG	G	AB	R	н	2B	3B	HR	КВI	BB	S0	SB	CS	SLG	OBb
Stockton (A)	.250	7	24	5	6	1	0	1	10	5	4	0	1	.417	.375
Nashville (AAA)	.129	6	31	4	4	1	0	0	1	0	8	0	0	.161	.156
Last Year: Bega	an the	sea	son a	at Trij	ole-,	A Na	shv	ille k	out w	as c	allec	lup	by O	aklan	d on

May 20...hit .301 before the All-Star Break, .213 after the break and combined for a .238 average, seven home runs and 27 RBI in 99 games overall.

52 JOEY WENDLE
Current Streak: 0 for 2 Philadelphia Series: 0-1
Road Trip: 0-1

- Was recalled from Triple-A Nashville Tuesday and made his 2017 debut September 9...delivered a pinch hit RBI single in the first game and then went 1-for-3 in a start at second base in game.
- Tied for 10th in the Pacific Coast League in triples (8)...appeared in 82 games at second base, 24 at third base, eight at designated hitter and five at shortstop with Nashville...led PCL second baseman with 11 errors...his complete 2017 minor league stats:

 
 AVG
 G
 AB
 R
 H
 2B
 3B
 HR
 RBI
 BB
 SO
 SB
 CS
 SLG
 OBP

 .285
 118
 478
 67
 136
 29
 8
 8
 54
 19
 82
 13
 4
 .429
 .327
 4 .429 .327 Nashville (AAA)

Last Year: Spent nearly the entire season at Triple-A Nashville before he was pro-moted to Oakland Aug. 31...batted .260 with 1 HR and 11 RBI in 28 games in his ML debut after hitting .279 with 12 HR and 61 RBI in 125 games with the Sounds.

A'S	<b>H</b>	IT'I	ΓIN	IG	VS. PI	HILA	DE	ELF	Ъ	IA	
A's HIT	TING	vs. P	HILA	DELP	HIA						
2017					CAREER						
AVG.	AB	Н	HR	RBI	PLAYER	AVG.	AB	н	HR	RBI	
	0	0	0	0	Barreto		0	0	0	0	
.000	2	0	0	0	Canha	.000	2	0	0	0	
.333	3	1	0	0	Chapman	.333	3	1	0	0	
	0	0	0	0	Davis	.263	38	10	1	3	
	0	0	0	0	Garneau		0	0	0	0	
.500	4	2	0	0	Healy	.500	4	2	0	0	
.111	9	1	0	2	Joyce	.222	18	4	1	4	
.286	7	2	1	1	Lowrie	.269	26	7	1	3	
.000	7	0	0	0	Maxwell	.000	7	0	0	0	
	0	0	0	0	Nuñez		0	0	0	0	
.250	8	2	2	3	Olson	.250	8	2	2	3	
	0	0	0	0	Phegley	.333	9	3	0	1	
.000	5	0	0	0	Pinder	.000	5	0	0	0	
.400	5	2	0	1	Powell	.400	5	2	0	1	
.000	8	0	0	0	Semien	.000	8	0	0	0	
.000	1	0	0	0	Smolinski	.000	1	0	0	0	
.000	1	0	0	0	Wendle	.000	1	0	0	0	
.333	3	1	0	0	pitchers						
.175	63	11	3	7	TOTALS						

## A'S CAREER HITTING VS. ALVAREZ

PLAYER	BAT	AB	Н	2B	3B	HR	RBI	BB	so	SH	SF H	IBP C	GDP	AVG	OBP	SLG
Matt Joyce	L	16	5	1	0	0	2	0	2	0	0	1	1	.313	.353	.375

## **HIGHS AND LOWS**

	Marcus Semien, July 31 vs. San Francisco (George Kontos)
	Ryon Healy, June 27 at Houston (James Hoyt)
	Josh Phegley, April 25 at Los Angeles-AL (Jose Alvarez)
	Adam Rosales, April 22 vs. Seattle (Ariel Miranda)
	Franklin Barreto, July 4 vs. Chicago-AL (Tommy Kahnle)
	Jed Lowrie, May 8 vs. Los Angeles-AL (Deolis Guerra)
	Matt Olson and Matt Chapman, August 27 vs. Texas
	Adam Rosales and Matt Joyce, June 25 at Chicago (AL)
	Yonder Alonso and Ryon Healy, June 3 vs. Washington
Longest Hitting Streak	11, Ryon Healy, August 12 to 23
	11, Ryon Healy, May 13 to 24
	4, Rajai Davis, June 7 vs. Toronto
	4 (seven times), last: Chad Pinder, August 6 at Los Angeles (AL)
	1 (15 times), last: Jed Lowrie, September 13 at Boston
	3 (five times), last: Marcus Semien, September 9 vs. Houston (G#1)
Longest Losing Streak	
Most Strikeouts Game	
Most Innings Game Starter	
Most Innings, Game, Reliever	r
Most Consecutive Scoreless	Innings 13.2. Andrew Triggs. April 6 to 18
Most Consecutive Batters Re	tired
	,,,,,,
GENERAL	
Longest Game, Innings	
- · ·	
	nings4:12, August 6 at Los Angeles (AL)
Longest Game, Time, Extra Ir	nnings4:38, September 4 vs. Los Angeles (AL)
Shortest Game, Time	
	April 16 vs. Houston
Postponement Rain Road	None

..None

	5, April 18 to 22 5 (three times), last: September 6 to presen
	8, August 28 to September 5
ongest Losing Streak, Home	
	8, August 23 to September 12
	11, September 9 vs. Houston (G#2
	11, September 9 vs. Houston (G#1
	13, June 9 at Tampa Bay
lost Runs, Inning, A's	8, August 30 at Los Angeles-AL (4th
lost Runs. Inning. Opponents	
	10 (three times), last: September 12 at Boston (1-11
Angest Hits, Game A's	
	5, June 28 at Houstor
	6, May 2 at Minnesota
	7, August 6 at Los Angles (AL
lost Triples, Game, A's	1 (15 times), last: September 13 at Bostor
lost Triples, Game, Opponents	2, July 22 at New York (NL
lost Stolen Bases, Game, A's	
	8, July 30 vs. Minnesota
	2 (three times), last: September 15 at Philadelphia
	2 (five times), last: July 24 at Toronto
	14, September 9 vs. Houston (G#1
	1, July 24 at Toronto
lost Errors, Game	

Marcus Semien, September 8 vs. Houston (Luke Gregerson)

Grand Slams

PLAYER Alonso Barreto Brugman Canha Chapman Davis, K Davis, R Decker Healy Joyce Lowrie Maxwell Olson Phegley Pinder Plouffe Powell Rosales Semien Vogt

MULTIPL

LE	ніт	G/	٩M	ES	MULTI	PLE	R	BI	GΑ	ME	ES	GAMETY	ING/GO-A	HEAD	RBI
<b>2</b> 9 14 9 21 13 13 12 9 9 7 5 11 4 6 7 15 8	<b>3</b> 3 0 1 4 3 5 1 1 9 4 11 3 2 0 2 1 2 0 2 0 2 0 2 0	<b>4</b> 10000201010001001001000100010000000000	<b>5</b> 000000000000000000000000000000000000	<b>TOT</b> 23 4 10 6 14 36 16 2 42 241 12 9 5 14 5 8 7 18 8	PLAYER Alonso Barreto Brugman Canha Chapman Davis, K Davis, R Garneau Healy Joyce Lavarnway Lowrie Maxwell Olson Phegley Plouffe Pinder Powell Rosales Semien Vogt	<b>2</b> 8 2 1 7 23 4 1 12 12 12 12 10 4 0 8 2 6 5 3	<b>3</b> 4 0 0 2 3 2 0 0 4 4 0 2 0 2 0 1 1 1 0 1 1	<b>4</b> 0 0 0 0 0 1 2 0 1 0 1 0 1 0 2 0	<b>5</b> 0 0 0 0 0 0 0 0 0 0 0 0 0 0 0 0 0 0 0	<b>6</b> 0 0 0 0 0 0 0 0 0 0 0 0 0 0 0 0 0 0 0	<b>TOT</b> 12 2 3 10 28 4 1 18 1 13 4 13 4 1 10 3 6 8 4 4 1 10 10 10 10 10 10 10 10 10	PLAYER Alonso Barreto Brugman Canha Chapman Davis, K Davis, R Garneau Healy Joyce Lowrie Maxwell Olson Phegley Pinder Plouffe Powell Rosales Semien Vogt	GT 4 0 2 4 9 4 1 7 8 5 3 5 0 5 2 2 7 6 0	<b>GA</b> 11 1 3 11 28 5 0 16 122 3 8 3 7 2 0 5 7 5	<b>TOT</b> 15 15 15 15 15 20 13 20 13 312 4 212 13 5
	THE	R۸	ТТІ	NG			GAMES BY POSITION								

Postponement, Rain, Road

STARTS	IN	ΤН	ΕB	BAT	TI	١G	OR	R D E	R	
Player Alonso Barreto Brugman Canha Chapman Davis, K Davis, R Decker Garneau Healy Joyce LaMarre Lavarnway Lowrie Maxwell Núñez Olson Phegley Pinder Plouffe Powell Rosales Semien Vogt	<b>1</b> 	<b>2</b> 2 3 6 1 3 25 - 18 - 8 23 4 4 7 1	<b>3</b> 15 - - 9 - - 30 3 - - - - 1 - 1	<b>4</b> 9 	<b>5</b> 46 12 42 4 20 2 9 1 4 4 13	<b>6</b> 61 48 533 - 510 13556 1 - 8	<b>7</b> 62597 37-1-17-1 1716456 19	<b>8</b> 3 4 14 13 2 - 20 - 1 18 2 - 20 - 1 18 8 10 3 5 1 1 1 1 1 1 1 1 2 - 2 - 1 1 1 1 2 - 1 1 1 1 2 - 2 - 1 1 1 1 1 2 - 2 - 2 - 1 1 1 1 2 - 2 - 2 - 1 1 - 2 - 2 - - 2 - - - - - - - - - - - - -	<b>9</b> 3 16 17 4 17 4 17 4 17 - 7 - 1 12 2 10 45 4 - 10 4 - 10 - 10 - 10 - 10 - 10 - - - - - - - - - - - - -	Player Alonso Barreto Brugman Canha Chapman Davis, K Davis, R Davis, R Davi

## GAMES BY POSITION

С		1B		2B		3B		SS		LF		CF		RF		DH	
C G	GS	1B G	GS	Ĝ	GS	Ğ	GS	Ğ	GS	Ğ	GS	Ğ	GS	G	GS		GS
-	-	96	<b>GS</b> 86	-	-	-	-	-	-	-	-	-	-	-	-	1	1
-	-	-	-	6	5	-	-	10	8	-	-	-	-	-	-	-	-
-	-	-	-	-	-	-	-	-	-	4	3	40	37	2	1	-	-
-	-	2	-	-	-	-	-	-	-	17	9	15	13	15	10	2	2
-	-	-	-	-	-	70	69	-	-	-	-	-	-	-	-	-	-
-	-	-	-	-	-	-	-	-	-	106	105 9	-	-	-	-	34	34
-	-	-	-	-	-	-	-	-	-	19		79	62	3	2	-	-
-	-	-	-	-	-	-	-	-	-	1	1	12	11	4	3	-	-
15	12	-	-	-	-	-	-	-	-	-	-	-	-	-	-	-	
-	-	32	31	-	-	34	31	-	-	-	-	-		40-	~-	73	73
-	-	-	-	-	-	-	-	-	-	21	17	1	1	105	95	2	1
5	-	-	-	-	-	-	-	-	-	-	-	3	2	-	-	-	-
Э	4	-	-	-	-	-	-	-	-	-	-	-	-	-	-	-	
		-	-	126	122	1	-	-	-	-	-	-	-	-	-	11	11
67	56	-	-	-	-	-	-	-	-	-	-	-	-	-	-	-	-
-	-	26	- 24	-	-	1	-	-	-	2	1	-	-	12	10	-	-
49	- 40	36	31	-	-	-	-	-	-	-	-	-	-	12	10	-	-
49	40	-	-	16	13	-	-	22	18	2	2	3	-	32	27	7	7
-	-	-	-	10	15	52	47	22	10	2	2	5	-	52	21	4	4
						52	41				-	28	22			-	4
-	-	-	-	8	7	4	1	55	50	1	1	20		-	-	1	-
-	-	-	-	-	-	-	-	72	72	-	-	-	-	-	-		-
-	-	-	-	-	-	-	-	-		-	-	-	-	-	-	1	-
43	36	-	-	-	-	-	-	-	-	1	-	-	-	-	-	8	7
-	-	-	-	3	1	-	-	-	-	-	-	-	-	-	-	-	-

## HOME RUN BREAKDOWN

Player Barreto Canha Chapman Davis Garneau Healy Joyce Lowrie Maxwell Nuñez Olson	20 Solo 1 2 8 20 1 12 11 10 2 0 10	<b>17 HOI</b> 2 <b>R</b> 1 0 2 15 0 9 10 3 1 0 9	ME RU 3R 0 2 2 4 0 3 2 0 0 0 0	NS GS 0 0 0 0 1 1 0 0 0 0	Tot. 2 4 12 39 1 25 24 13 3 0 20	LAST REGU Date July 4, 2017 August 6, 2017 September 10, 2017 September 6, 2017 August 28, 2017 September 15, 2017 September 16, 2017 September 2, 2017	LAR SEASON HOME Opponent Chicago (AL) at Los Angeles (AL) Houston Los Angeles (AL) at Los Angeles (AL) at Boston at Philadelphia at Seattle at Seattle at Philadelphia	RUN Pitcher Kahnle Nolasco Keuchel Skaggs Heaney Kelly Leiter, Jr. Neris Gallardo Lively	GP Since 6 13 4 5 3 1 1  8 11 	Season H Season L April July Septembe Home Se Road Ser Series Sv
Plaver					Tot.				GP Since	Season H
	20	15	2 4		30				4 5	
	20	0	Ő	0	1			Heaney	3	
		9	3	ĭ			at Boston		ĭ	
		10	2	1					1	
	10	3	0	0	13					
	2	1	0	0	3	September 2, 2017	at Seattle	Gallardo	8	
	10	0	1					Livoly	11	
Phealey	3	0	0	Ő	20	June 10, 2017	at Tampa Bay G#2	Hu	19	
Pinder	7	ĕ	ĭ	ŏ	14	September 9, 2017	Houston	Feliz	6	First Gam
Powell	2	1	Ó	Õ	3	September 10, 2017	Houston	Gregerson	4	Last Gam
Semien	2	2	0	2	6	September 8, 2017	Houston	Gregerson	7	A's Score
Smolinski	0	0	0	0	0	August 17, 2016	at Texas	Darvish	37	Opponent
Wendle	0	0	0	Q	0	September 17, 2016	at Texas	Darvish	17	Leading A
others	34 <b>123</b>	14 71	1 16	0	49 <b>214</b>					Leading A
Team	123	11	10	4	∠14					Tied After

## MILESTONES

Player Category Semien Doubles No. Needs 80 20 for 100

## WALK-OFF WINS (10)

Adam Rosales, May 6 vs. Detroit (single) Ryon Healy, May 7 vs. Detroit (home run) Jed Lowrie, May 8 vs. Los Angeles-AL (home run) Mark Canha, May 19 vs. Boston (home run) Khris Davis, June 15 vs. New York-AL (single) Franklin Barreto, July 4 vs. Chicago-AL (home run) Khris Davis, July 15 vs. Cleveland (home run) Rajai Davis, July 29 vs. Minnesota (home run) Yonder Alonso, July 30 vs. Minnesota (home run) Jed Lowrie, Sept. 8 vs. Houston (single)

## A'S AT A GLANCE

Season High	
Season Low	
April	
May	
June	
July	
August	
September	
Home Series	
Road Series	
Series Sweeps	
First Game of Series	
Last Game of Series	
A's Score First	
Opponent Scores First	
Leading After 7th	50-8
Leading After 8th	55-5
Tied After 7th	
Tied After 8th	6-9
Trailing After 7th	9-69
Trailing After 8th	
Commit No Errors	
Commit 1 or More Errors	
More HR Than Opp.	45-19
Fewer HR Than Opp	6-41
Same Total HR of Opp	
Starter Pitches 7 or More	16-10
Starter Pitches Less Than 7	
When Scoring 4 or More	54-35
When Scoring Less Than 4	
Last At Bat	15-17
Replay Challenges	17-16
Different Lineups	

## DISABLED LIST

Player Axford Bassitt Blackburn Chapman Cotton Davis, R. Doolittle Dull Fowler Graveman	Injury Strained right shoulder Right UCL surgery Right hand contusion Left knee cellulitis Right thumb blister Strained left hamstring Strained left shoulder Strained right knee Ruptured right patellar tendon Strained right shoulder	Dates April 2-May 19 March 30-July 24 August 23-present June 19-July 2 July 4-29 April 22-May 1 April 30-June 9 May 20-July 26 July 31-present April 15-26	Games Missed 43 99 21 13 21 8 36 59 43 10	Player Hahn Manaea Mengden Phegley Pinder Semien Smolinski Triggs Wahl	Injury Strained right triceps Strained left shoulder Right foot surgery Concussion Strained left oblique Strained left hamstring Fractured scaphoid bone Right shoulder surgery Strained left hip Strained right shoulder	Dates May 24-June 5 April 27-May 14 March 30-May 19 May 4-11 July 25-August 31 June 24-July 30 April 15-July 5 March 30-August 31 June 10-present May 24-present	Games Missed 12 16 42 7 34 31 74 133 88 103
Graveman Graveman Gray	Strained right shoulder Strained right shoulder Strained right shoulder	April 15-26 May 26-August 2 March 30-April 30	10 62 25	Wahl Wendle	Strained right shoulder Strained right shoulder	May 24-present March 30-April 28	103 23

The A's have used the disabled list 23 times this season...used the DL an Oakland record 27 times last year

## **RECENT TRANSACTIONS**

- June 11 Frankie Montas optioned to Nashville June 14 Daniel Gossett selected from Nashville: Matt Ol-
- son optioned to Nashville June 15 Matt Chapman selected from Nashville; Trevor
- Plouffe designated for assignment June 17 Michael Brady selected from Nashville; Zach Neal optioned to Nashville; Ryan LaMarre designated for assignment; Trevor Plouffe traded to Tampa Bay with cash for a player to be named later or cash
- June 21 Ryan LaMarre released
- June 22 Bruce Maxwell and Matt Olson recalled from Nashville; Stephen Vogt designated for assignment; Matt Chapman placed on the 10-day disabled list retroactive to June 19 (left knee cellulitis)
- June 23 Marcus Semien sent to Stockton on a rehab assignment June 24 Franklin Barreto recalled from Nashville: Chad
- Pinder placed on the 10-day disabled list (strained left hamstring)
- June 25 Stephen Vogt claimed off waivers by Milwaukee June 28 Chris Bassitt sent to Stockton on a rehab assignment
- July 1 Paul Blackburn recalled from Nashville; Josh Smith optioned to Nashville; Matt Chapman sent to Stockton on a rehab assignment; Marcus Semien transferred to Nashville on rehab
- July 2 Zach Neal recalled from Nashville; Jesse Hahn optioned to Nashville
- July 3 Matt Chapman reinstated from the disabled list; Matt Olson optioned to Nashville July 5 Josh Phegley placed on the paternity list; Ryan
- Lavarnway selected from Nashville July 6 Marcus Semien reinstated from the disabled list; Jharel Cotton placed on the 10-day disabled list retroactive to July 4 (right thumb blister); Andrew
- Triggs transferred to the 60-day disabled list July 8 Chris Smith selected from Nashville; Josh Phegley reinstated from the paternity list; Franklin

Barreto optioned to Nashville; Ryan Lavarnway designated for assignment

- July 14 Ryan Lavarnway outrighted to Nashville July 16 Sean Doolittle and Ryan Madson traded to Washington for Blake Treinen and minor leaguers Sheldon Neuse and Jesus Luzardo; Simon Castro selected from Nashville
- July 18 Chad Pinder sent to Nashville on a rehab assignment
- July 19 Zach Neal and Michael Brady optioned to Nashville; Jharel Cotton and Kendall Graveman sent to Nashville on a rehab assignment; Ryan Dull sent to Arizona on a rehab assignment
- July 20 Bobby Wahl sent to Stockton on a rehab assignment
- July 21 Frankie Montas and Matt Olson recalled from Nashville; Ryan Dull transferred to Nashville on rehab
- July 24 Josh Smith recalled from Nashville; Matt Olson optioned to Nashville
- July 25 Chris Bassitt reinstated from the disabled list and optioned to Nashville; Bobby Wahl transferred to 60-day disabled list and transferred to Nashville on rehab
- July 27 Ryan Dull reinstated from disabled list; Ryan Lavarnway selected from Nashville; Josh Phegley placed on 10-day disabled list retroactive to July 25 (strained left oblique); John Axford designated for assignment
- July 30 Jharel Cotton reinstated from the disabled list; Frankie Montas optioned to Nashville; John Axford released
- July 31 Sonny Gray traded to the New York Yankees with \$1.5 million international bonus slot cash in exchange for Dustin Fowler, Jorge Mateo and minor leaguer James Kaprielian; Dustin Fowler placed on the 60-day DL (ruptured right patellar tendon); Adam Rosales traded to Arizona for minor leaguer Jeferson Mejia; Chad Pinder reinstated from the disabled list; Michael Brady recalled from Nashville

Aug. 2	Mark	Canha	recalled	from	Nashville;	Michael
	Brady	optione	d to Nasł			

- Aug. 3 Kendall Graveman reinstated from the disabled list; Daniel Gossett optioned to Nashville
- Aug. 4Dustin Garneau claimed off waiversAug. 5Ryan Lavarnway designated for assignment;
- Matt Joyce placed on suspended list Aug. 6 Yonder Alonso traded to Seattle for Boog Powell;
- Bobby Wahl returned from rehab assignment Aug. 7 Matt Joyce reinstated from suspended list
- Aug. 8 Matt Olson recalled from Nashville; Ryan Lavarnway outrighted to Nashville
- Aug. 11 Michael Brady and Boog Powell recalled from Nashville; Jaycob Brugman and Mark Canha optioned to Nashville
- Aug. 12 Jake Smolinski sent to Stockton on a rehab assignment
- Aug. 15 Chris Hatcher acquired from the Los Angeles Dodgers for \$500,000 international slot money
- Aug. 16 Josh Smith optioned to Nashville; Sam Moll acquired from Colorado for a player to be named later or cash and optioned to Nashville; Zach Neal designated for assignment; Josh Phegley sent to Nashville on a rehab assignment
- Aug. 18 Zach Neal outrighted to Nashville
- Aug. 23 Daniel Gossett recalled from Nashville; Michael Brady optioned to Nashville; Rajai Davis traded to the Boston Red Sox for minor league outfielder Rafael Rincones
   Aug. 24 Jake Smolinski transferred to Nashville on rehab
- Aug. 24 Jake Smolinski transferred to Nashville on rehab
   Aug. 25 Paul Blackburn placed on the 10-day disabled
   list retroactive to Aug. 23 (right hand contusion);
   Michael Brady and Mark Canha recalled from
   Nashville
- Sept. 1 Josh Phegley and Jake Smolinski reinstated from the disabled list; Franklin Barreto and Sam Moll recalled from Nashville
- Sept. 5 Daniel Mengden, Renato Nuñez and Joey Wendle recalled from Nashville; Raul Alcantara selected from Nashville; Paul Blackburn transferred to the 60-day disabled list

## 2017 OAKLAND ATHLETICS SCHEDULE AND RESULTS

a         b			LEADER AND LEAD OAK/HOU - HOU 1	WINNER Graveman Bailey	LOSER Nolasco Dull	SAVE Casilla Bedrosian	CUM. ATT. ATT. 36,067* 36,067 11,225 47,292	GA/         LEADER         CUM.           DATE         G         OPP         W-L         SCORE         REC         POS         GB         AND LEAD         WINNER         LOSER         SAVE         ATT.         AT
0         0         0         1         0         1         0	4/5 3 LAA L 0-5 1-2 4/6 4 LAA W 5-1 2-2	3 -2 t2 -1	HOU 1 HOU 1	Ramirez Triggs	Cotton Skaggs	Deulosiaii	13,405 60,697 13,292 73,989 (4 dates)	7/5         85         CWS         W         7-4         37-48         5         -21         HOU         16         Gray         Pelfrey         13,813         832,423         (45 dates)           7/6         86         at SEA         W         7-4         38-48         5         -20         HOU         15½         Blackburn         Gaviglio         18,368         1,086,920
10         10        10        10         10 <td>4/9 7 at TEX L 1-8 3-4 4/10 8 at KC W 2-0 4-4 4/11 OFF DAY</td> <td>3 -2 t2 -1½ 3 -2</td> <td>LAA 1 LAA 1½ LAA 1½</td> <td>Perez Cotton</td> <td>Manaea Kennedy</td> <td>Doolittle</td> <td>36,905 115,550 40,019 155,569</td> <td>7/9         89         at SEA         L         0-4         39-50         5         -21         HOU         16½         Hernandez         Gossett         32,661         1,170,488         (43 dates)           7/10-13         ALL-STAR BREAK         5         -21         HOU         16½         (43 dates)</td>	4/9 7 at TEX L 1-8 3-4 4/10 8 at KC W 2-0 4-4 4/11 OFF DAY	3 -2 t2 -1½ 3 -2	LAA 1 LAA 1½ LAA 1½	Perez Cotton	Manaea Kennedy	Doolittle	36,905 115,550 40,019 155,569	7/9         89         at SEA         L         0-4         39-50         5         -21         HOU         16½         Hernandez         Gossett         32,661         1,170,488         (43 dates)           7/10-13         ALL-STAR BREAK         5         -21         HOU         16½         (43 dates)
Image: biol:         Image: bio:         Image: biol:         Image: biol: </td <td>4/13 10 at KC L 1-3 5-5 4/14 11 HOU L 2-7 5-6</td> <td>3 -1 3 -2</td> <td>HOU/LAA - HOU 1</td> <td>Vargas Keuchel</td> <td>Hahn Madson</td> <td>Herrera</td> <td>22.160 202,109 (6 dates) 15,385 89,374</td> <td>7/15         91         CLE         W         5-3         41-50         5         -20         HOU         15½         Madson         Miller         33,021         885,314           7/16         92         CLE         W         7-3         42-50         5         -20         HOU         16½         Manaea         Bauer         25,509         910,823           7/17         93         TB         L         2-3         42-51         5         -20         HOU         15½         Odorizzi         Gossett         Colome         9,736         920,559</td>	4/13 10 at KC L 1-3 5-5 4/14 11 HOU L 2-7 5-6	3 -1 3 -2	HOU/LAA - HOU 1	Vargas Keuchel	Hahn Madson	Herrera	22.160 202,109 (6 dates) 15,385 89,374	7/15         91         CLE         W         5-3         41-50         5         -20         HOU         15½         Madson         Miller         33,021         885,314           7/16         92         CLE         W         7-3         42-50         5         -20         HOU         16½         Manaea         Bauer         25,509         910,823           7/17         93         TB         L         2-3         42-51         5         -20         HOU         15½         Odorizzi         Gossett         Colome         9,736         920,559
1         1	4/16 HOU PPD, Rain 4/17 13 TEX L 0-7 5-8 4/18 14 TEX W 4-2 6-8	3 -3 t4 -4 3 -3	HOU 21/2 HOU 31/2 HOU 21/2	Griffin Triggs	Cotton Darvish	Casilla	10,406 119,920 12,091 132,011	7/19         95         TB         W         7-2         43-52         5         -20         HOU         15½         Gray         Faria         17,019         952,809         (51 dates)           7/20         OFF DAY         5         -20         HOU         16         (51 dates)
display         display <t< td=""><td>4/21 17 SEA W 3-1 9-8 4/22 18 SEA W 4-3 10-8 4/23 19 SEA L 1-11 10-9</td><td>2 -3 2 -2 2 -3</td><td>HOU 3 HOU 2 HOU 3</td><td>Manaea Cotton</td><td>lwakuma Miranda</td><td>Casilla</td><td>15,255172,00420,722192,72624,165216,891</td><td>7/23         98         at NYM         W         3-2         44-54         5         -21         HOU         17         Gossett         Montero         Casilla         29,037         1,266,123           7/24         99         at TOR         L         2-4         44-55         5         -22         HOU         17         Liriano         C. Smith         Osuna         39,613         1,305,736           7/25         100         at TOR         L         1-4         44-56         5         -23         HOU         17         Valdez         Gray         Osuna         40,624         1,346,360           7/26         101         at TOR         L         2-3         44-57         5         -23         HOU         17         Biagini         Casilla         41,984         1,388,344</td></t<>	4/21 17 SEA W 3-1 9-8 4/22 18 SEA W 4-3 10-8 4/23 19 SEA L 1-11 10-9	2 -3 2 -2 2 -3	HOU 3 HOU 2 HOU 3	Manaea Cotton	lwakuma Miranda	Casilla	15,255172,00420,722192,72624,165216,891	7/23         98         at NYM         W         3-2         44-54         5         -21         HOU         17         Gossett         Montero         Casilla         29,037         1,266,123           7/24         99         at TOR         L         2-4         44-55         5         -22         HOU         17         Liriano         C. Smith         Osuna         39,613         1,305,736           7/25         100         at TOR         L         1-4         44-56         5         -23         HOU         17         Valdez         Gray         Osuna         40,624         1,346,360           7/26         101         at TOR         L         2-3         44-57         5         -23         HOU         17         Biagini         Casilla         41,984         1,388,344
5         6         7	4/25         20         at LAA         L         1-2 (11)         10-10           4/26         21         at LAA         L         5-8         10-11           4/27         22         at LAA         L         1-2         10-12           4/27         22         at LAA         L         1-2         10-12           4/28         23         at HOU         L         4-9         10-13           4/29         24         at HOU         W         2-1         11-13	2 -4 t2 -4 t3 -4 t4 -5 t3 -4	HOU         4           HOU         4           HOU         3           HOU         3           HOU         3           HOU         3	Shoemaker Nolasco Morton Triggs	Manaea Graveman Cotton Musgrove	Norris Casilla	30,248         262,481           37,603         300,084           28,472         328,556           32,147         360,703	form         form <th< td=""></th<>
bit         bit<         bit         bit         bit <td>5/1 OFF DAY 5/2 26 at MIN L 1-9 11-15 5/3 27 at MIN L 4-7 11-16</td> <td>3 -5½ 3 -6½ 4 -7½</td> <td>HOU 31/2 HOU 31/2 HOU 41/2</td> <td>Santana Santiago</td> <td>Gray Graveman</td> <td></td> <td>18,930 414,513 18,658 433,171 19,247 452,418</td> <td>8/2         108         at SF         W         6-1         48-60         5         -21½         HOU         15         Gossett         Moore         40,635         1,476,463           8/3         109         at SF         L         2-11         48-61         5         -21½         HOU         15         Blach         Graveman         39,883         1,516,346           8/4         110         at LAA         L         6-8         48-62         5         -22½         HOU         15         Chavez         Coulombe         Norris         43,330         1,559,676</td>	5/1 OFF DAY 5/2 26 at MIN L 1-9 11-15 5/3 27 at MIN L 4-7 11-16	3 -5½ 3 -6½ 4 -7½	HOU 31/2 HOU 31/2 HOU 41/2	Santana Santiago	Gray Graveman		18,930 414,513 18,658 433,171 19,247 452,418	8/2         108         at SF         W         6-1         48-60         5         -21½         HOU         15         Gossett         Moore         40,635         1,476,463           8/3         109         at SF         L         2-11         48-61         5         -21½         HOU         15         Blach         Graveman         39,883         1,516,346           8/4         110         at LAA         L         6-8         48-62         5         -22½         HOU         15         Chavez         Coulombe         Norris         43,330         1,559,676
50       50 <th< td=""><td>5/6 30 DET W 6-5 13-17 5/7 31 DET W 8-6 14-17 5/8 32 LAA W 3-2(11) 15-17</td><td>4 -6½ 4 -6½ t2 -6</td><td>HOU 4½ HOU 5½ HOU 6</td><td>Montas Casilla Hendriks</td><td>Rodriguez Rodriguez Guerra</td><td>Norris</td><td>16,651251,06123,227274,28810,292284,580</td><td>8/7         OFF DAY         5         -21½         HOU         15         5         -21½         HOU         15         8/8         113         SEA         L         6-7 (10)         50-63         5         -21½         HOU         14         Rzepczynski         J.Smith         Diaz         12,354         1,103,989</td></th<>	5/6 30 DET W 6-5 13-17 5/7 31 DET W 8-6 14-17 5/8 32 LAA W 3-2(11) 15-17	4 -6½ 4 -6½ t2 -6	HOU 4½ HOU 5½ HOU 6	Montas Casilla Hendriks	Rodriguez Rodriguez Guerra	Norris	16,651251,06123,227274,28810,292284,580	8/7         OFF DAY         5         -21½         HOU         15         5         -21½         HOU         15         8/8         113         SEA         L         6-7 (10)         50-63         5         -21½         HOU         14         Rzepczynski         J.Smith         Diaz         12,354         1,103,989
914         97         8         9         8         9         8         9         8         9         8         9         8         9         8         9	5/11 OFF DAY 5/12 35 at TEX L 2-5 16-19	3 -7½ t4 -8½	HOU 7 HOU 8	Kela	Casilla		(19 dates) 35,625 488,043	8/10         115         BAL         L         2-7         50-65         5         -21½         HOU         13         Miley         C.Smith         Britton         11,386         1,130,364           8/11         116         BAL         W         5-4         51-65         5         -20½         HOU         13         Casilla         Brach         Treinen         14,330         1,144,694           8/12         117         BAL         L         5-12         51-66         5         -20½         HOU         12         Bundy         Manaea         29,742         1,174,436           8/13         118         BAL         W         9-3         52-66         5         -20½         HOU         12         Graveman         Hellickson         18,912         1,193,348
516       41       0.00       8       8       8       8       9       20       1	5/15 38 at SEA L 5-6 16-22 5/16 39 at SEA W 9-6 17-22	5 -10½ 5 -10½	HOU 8 HOU 8	Gallardo Madson	Manaea Cishek		35,157         561,098           15,431         576,529           13,955         590,484           14,117         604,601	8/16         121         KC         L         6-7         53-68         5         -21½         HOU         12½         Maurer         Treinen         Herrerea         15,239         1,232,310         (65 dates)         (65 dates)         8/17         OFF DAY         5         -21         HOU         12         12
5/24       6       M.A       W       41       7       Gray       Value       Calls       9.78       47.127       5       22       HO       125       Gramman       Matrix	5/19         42         BOS         W         3-2 (10)         19-23           5/20         43         BOS         W         8-3         20-23           5/21         44         BOS         L         3-12         20-24	5 -10 4 -9 4 -9	HOU 61/2 HOU 61/2 HOU 51/2	Dull Manaea	Hembree Taylor		12,016 319,040 24,728 343,768 20,235 364,003	8/19         123         at HOU         L         0-3         53-70         5         -23         HOU         13         McHugh         Graveman         Clippard         32,796         1,700,838           8/20         124         at HOU         W         3-2         54-70         5         -22         HOU         12         Cotton         Peacock         Treinen         34,011         1,734,849           8/21         125         at BAL         L         3-7         54-71         5         -22½         HOU         12½         Miley         Smith         Britton         16,020         1,750,869           8/22         126         at BAL         W         6-4         55-71         5         -21½         HOU         11½         Castro         Jimenez         Treinen         18,493         1,769,362
927       9       at NY       L       23       22.47       4       41       9       Statul       At Data       9       9       9       9       9       9       9       9       9       9       9       9       9       9       1 </td <td>5/24 46 MIA W 4-1 21-25 5/25 OFF DAY</td> <td>4 -9½ 4 -10</td> <td>HOU 7 HOU 8</td> <td>Gray</td> <td>Volquez</td> <td>Casilla</td> <td>19,738 417,267 (25 dates)</td> <td>8/24         OFF DAY         5         -22         HOU         12½           8/25         128         TEX         W         3-1         56-72         5         -22         HOU         12½         Graveman         Martinez         Treinen         14,499         1,246,809           8/26         129         TEX         W         8-3         57-72         5         -21         HOU         12½         Manaea         Hamels         22,471         1,269,280</td>	5/24 46 MIA W 4-1 21-25 5/25 OFF DAY	4 -9½ 4 -10	HOU 7 HOU 8	Gray	Volquez	Casilla	19,738 417,267 (25 dates)	8/24         OFF DAY         5         -22         HOU         12½           8/25         128         TEX         W         3-1         56-72         5         -22         HOU         12½         Graveman         Martinez         Treinen         14,499         1,246,809           8/26         129         TEX         W         8-3         57-72         5         -21         HOU         12½         Manaea         Hamels         22,471         1,269,280
11       53       at CLE       L       8       23.3       bit Signal       5       22.4       HOU       112       Leake       Manea       Daz       19.00       19.4       19.4       19.1       19.4       19.1	5/27         48         at NYY         L         2-3         22-26           5/28         49         at NYY         L         5-9         22-27           5/29         50         at CLE         L         3-5         22-28	4 -11 4 -12 t4 -13	HOU 9 HOU 10 HOU 11	Sabathia Pineda Carrasco	Cotton Triggs Mengden		40,218 683,863 45,232 729,095 20,792 749,887	8/28         131         at LAA         L         1-3         58-73         5         -21½         HOU         13         Heaney         Gossett         Parker         33,719         1,823,153           8/29         132         at LAA         L         2-8         58-74         5         -21½         HOU         12         Chavez         C. Smith         36,229         1,859,382
64       64       64       84 <th< td=""><td>6/1 53 at CLE L 0-8 23-30 6/2 54 WSH L 3-13 23-31</td><td>5 -14½ 5 -15½</td><td>HOU 11<sup>1</sup>/<sub>2</sub> HOU 12<sup>1</sup>/<sub>2</sub></td><td>Kluber Strasburg</td><td>Cotton Triggs</td><td>Casilla</td><td>19,767 800,622 (28 dates) 20,813 438,080</td><td>9/1         134         at SEA         L         2-3         58-76         5         -22½         HOU         12         Leake         Manaea         Diaz         19,030         1,914,434           9/2         135         at SEA         L         6-7         58-77         5         -24         HOU         12½         Diaz         Treinen         22,245         1,936,679           9/3         136         at SEA         L         2-10         58-78         5         -25         HOU         13½         Albers         Gossett         26,898         1,963,577</td></th<>	6/1 53 at CLE L 0-8 23-30 6/2 54 WSH L 3-13 23-31	5 -14½ 5 -15½	HOU 11 <sup>1</sup> / <sub>2</sub> HOU 12 <sup>1</sup> / <sub>2</sub>	Kluber Strasburg	Cotton Triggs	Casilla	19,767 800,622 (28 dates) 20,813 438,080	9/1         134         at SEA         L         2-3         58-76         5         -22½         HOU         12         Leake         Manaea         Diaz         19,030         1,914,434           9/2         135         at SEA         L         6-7         58-77         5         -24         HOU         12½         Diaz         Treinen         22,245         1,936,679           9/3         136         at SEA         L         2-10         58-78         5         -25         HOU         13½         Albers         Gossett         26,898         1,963,577
6/8       OFF DA'       5       -16       HOU       12       Column       12,28       13,41,28       Column       Column       12,28       13,41,28         6/8       0 #T B       L       4.13       26-34       5       -16       HOU       12       Column       13,158       61,77       61,100       12       Column       13,158       61,77       61,100       10       13,158       61,77       61,100       10       111       61,800       7,77 <th< td=""><td>6/4         56         WSH         L         10-11         24-32           6/5         57         TOR         W         5-3         25-32           6/6         58         TOR         W         4-1         26-32</td><td>5 -16½ 5 -16½ 5 -15½</td><td>HOU 13½ HOU 14 HOU 13</td><td>Roark Manaea Hahn</td><td>Madson Happ Estrada</td><td>Casilla Casilla</td><td>21,265 483,266 12,890 496,156 16,643 512,799</td><td>9/4         137         LAA         L         9-11 (11)         58-79         5         -26         HOU         13½         Salas         Treinen         Middleton         14,571         1,300,186           9/5         138         LAA         L         7-8 (10)         58-80         5         -27         HOU         13½         Bedrosian         Treinen         Paredes         11,110         1,311,296           9/6         139         LAA         W         3-1         59-80         5         -27         HOU         14½         Manaea         Skaggs         Hatcher         10,544         1,321,840</td></th<>	6/4         56         WSH         L         10-11         24-32           6/5         57         TOR         W         5-3         25-32           6/6         58         TOR         W         4-1         26-32	5 -16½ 5 -16½ 5 -15½	HOU 13½ HOU 14 HOU 13	Roark Manaea Hahn	Madson Happ Estrada	Casilla Casilla	21,265 483,266 12,890 496,156 16,643 512,799	9/4         137         LAA         L         9-11 (11)         58-79         5         -26         HOU         13½         Salas         Treinen         Middleton         14,571         1,300,186           9/5         138         LAA         L         7-8 (10)         58-80         5         -27         HOU         13½         Bedrosian         Treinen         Paredes         11,110         1,311,296           9/6         139         LAA         W         3-1         59-80         5         -27         HOU         14½         Manaea         Skaggs         Hatcher         10,544         1,321,840
6/11       63       at TB       L       4-5       27.36       5       -16/4       HOU       12       Whitey       Coulomba       Colome       13,640       845,190       9/11       OFF DAY       5       -23       HOU       13       Coulomba       33,640       845,190       9/11       OFF DAY       5       -24       HOU       14       Rodinguez       Manaea       34,355       1979,323       633,662       13,840       845,190       9/11       OFF DAY       5       -23       HOU       14       Rodinguez       Manaea       34,355       1979,323       636,123       9/11       0FF DAY       5       -23       HOU       14       Rodinguez       Manaea       34,355       1979,323       636,203,229       9/11       44       44       420,552       5       -24       HOU       14       Manaea       34,510       0,304       844,510       0,304       844,51       9/11       Addit       13       84,470       0,305       9/11       0       13       648,817       9/11       14       841,810       14       14       14       14       14       14       14       14       14       14       14       14       14       14       14 <td>6/9 60 at TB L 4-13 26-34 6/10 61 at TB (1) L 5-6 (10) 26-35</td> <td>5 -16</td> <td>HOU 12</td> <td>Pruitt</td> <td>Hendriks</td> <td></td> <td>13,153 813,775</td> <td>9/9         141         HOU (1)         W         11-1         61-80         Gossett         Morton           142         HOU (2)         W         11-4         62-80         5         -24         HOU         14         Hatcher         Devenski         19,244         1,353,372           9/10         143         HOU         W         10-2         63-80         5         -23         HOU         13         Graveman         Keuchel         15,892         1,369,264</td>	6/9 60 at TB L 4-13 26-34 6/10 61 at TB (1) L 5-6 (10) 26-35	5 -16	HOU 12	Pruitt	Hendriks		13,153 813,775	9/9         141         HOU (1)         W         11-1         61-80         Gossett         Morton           142         HOU (2)         W         11-4         62-80         5         -24         HOU         14         Hatcher         Devenski         19,244         1,353,372           9/10         143         HOU         W         10-2         63-80         5         -23         HOU         13         Graveman         Keuchel         15,892         1,369,264
(3)       datases       (3)       (3)       (3)       (3)       (4)	6/11 63 at TB L 4-5 27-36 6/12 OFF DAY 6/13 64 at MIA L 1-8 27-37	5 -16½ 5 -16 5 -16	HOU 12 HOU 12 HOU 11	Whitley Urena	Coulombe Cotton	Colome	13,640 845,190 19,953 865,143	9/11         OFF DAY         5         -23         HOU         13           9/12         144         at BOS         L         1-11         63-81         5         -24         HOU         14         Rodriguez         Manaea         34,355         1,997,932           9/13         145         at BOS         W         7-3         64-81         5         -23         HOU         13         Cotton         Fister         36,366         2,034,298
6/19       70       HOU       L       1.4       31.39       5       15%       HOU       12       Peacock       Gossett       Giles       10,482       655,937       PM       TV       PROMOTION         6/20       71       HOU       L       4.8       31.40       5       -16%       HOU       12       Martes       Gray       15,362       671,299       9/17       149       at PH       10.35       NBCSCA         6/21       72       HOU       L       1.5       31.41       5       -17%       HOU       12%       Files       Manaea       12,277       683.576       9/18       150       at DET       4.10       NBCSCA         6/22       73       HOU       L       9.12       31.42       5       -17%       HOU       11%       Coton       Pelfrey       Casilla       28,370       909.949       9/21       0FE DAY       0FE DAY       0FF DAY	6/15 66 NYY W 8-7 (10) 28-38 6/16 67 NYY W 7-6 29-38	5 -16½ 5 -15½	HOU 11½ HOU 11	Hendriks Coulombe	Gallegos Holder		(33 dates) 21,838 549,713 30,184 579,897	9/15 147 at PHI W 4-0 65-82 5 -24 HOU 14 MENGDEN Leiter, Jr. 24,061 2,093,829 9/16 148 at PHI L 3-5 65-82 5 -25 HOU 14 Arano Castro Neris 24,290 2,118,119
6/23       74       at CWS       W       3-0       32-42       5       -17%       HOU       11%       Cotion       Pelfrey       Casilla       25,370       909,949       9/21       150       at DET       10.10       MLBN         6/23       75       at CWS       W       10-2       3-42       5       -17%       HOU       11%       Cotion       Pelfrey       Casilla       25,370       909,949       9/21       07       NBCSCA       Filipion Heritage Night sponsored by Cache Creek Casino         6/25       76       at CWS       W       10-2       3-442       5       -17%       HOU       12%       Gosett       Shields       38,618       948,657       9/22       154       TEX       7.05       NBCSCA       Site Wars Fireworks         6/26       OFF DAY       5       -17%       HOU       12%       Manaea       Fiers       Casilla       28,312       1,004,968       9/25       156       SEA       7.05       NBCSCA       Hecho en Oakland T-Shirt sponsored by Kelly-Moore Paints (10,000 fans)         6/27       77       at HOU       L       8-14       5-47%       HOU       12%       Felize       Hain       Giles       34,175       1,030,433	6/19 70 HOU L 1-4 31-39 6/20 71 HOU L 4-8 31-40 6/21 72 HOU L 1-5 31-41	5 -15½ 5 -16½ 5 -17½	HOU 12 HOU 12 HOU 12 <sup>1</sup> / <sub>2</sub>	Peacock Martes Fiers	Gossett Gray Manaea	Giles	10,482655,93715,362671,29912,277683,576	9/17 149 at PHI 10:35 NBCSCA 9/18 150 at DET 4:10 NBCSCA
6/26       OFF DAY       5       -17½       HOU       12½       9/24       155       TEX       1.05       NBCSCA       Hecho en Oakland T-Shirt sponsored by Kelly-Moore Paints (10,000 fans)         6/27       77       at HOU       64       35.42       5       -16½       HOU       12½       Manaea       Fiers       Casilla       28,312       1,004,968       9/25       156       SEA       7.05       NBCSCA       Hecho en Oakland T-Shirt sponsored by Kelly-Moore Paints (10,000 fans)         6/28       78       at HOU       L       8-11       35.43       5       -17½       HOU       12½       Feirs       Casilla       28,312       1,004,968       9/26       157       SEA       7.05       NBCSCA       Portugese Heritage Night         6/29       79       at HOU       L       1.6       35.44       5       -18½       HOU       13½       Peacock       Gossett       29,509       1,065,522       192       157       SEA       7.05       NBCSCA         6/30       80       ATL       L       1.3       35.45       5       -18½       HOU       13½       Freeman       Casilla       Johnson       12,260       721,609       9/28       160       atTEX	6/23 74 at CWS W 3-0 32-42 6/24 75 at CWS W 10-2 33-42	5 -17½ 5 -17½	HOU 11½ HOU 12½	Cotton Gossett	Pelfrey Shields	Casilla	(39 dates) 25,370 909,949 38,618 948,567	9/20 152 at DET 10:10 MLBN 9/21 OFF DAY 9/22 153 TEX 7:05 NBCSCA Filipino Heritage Night sponsored by Cache Creek Casino
6/30 80 ATL L 1-3 35-45 5 -18½ HOU 13½ Foltynewicz Gray Johnson 19,286 721,609 9/29 160 at TEX 5:05 NBCSCA 7/1 81 ATL L 3-4 35-46 5 -19½ HOU 13½ Freeman Casilla Johnson 22,230 743,839 9/30 161 at TEX 5:05 NBCSCA	6/26 OFF DAY 6/27 77 at HOU W 6-4 35-42 6/28 78 at HOU L 8-11 35-43	5 -17½ 5 -16½ 5 -17½	HOU 12 <sup>1</sup> / <sub>2</sub> HOU 12 <sup>1</sup> / <sub>2</sub> HOU 12 <sup>1</sup> / <sub>2</sub>	Manaea Feliz	Hahn	Casilla	28,312 1,004,968 34,075 1,039,043 29,509 1,068,552	9/24         155         TEX         1:05         NBCSCA         Hecho en Oakland T-Shirt sponsored by Kelly-Moore Paints (10,000 fans)           9/25         156         SEA         7:05         NBCSCA           9/26         157         SEA         7:05         NBCSCA           9/27         158         SEA         12:35         NBCSCA
	7/1 81 ATL L 3-4 35-46	5 -19½	HOU 131/2	Freeman	Casilla	Johnson	19,286 721,609 22,230 743,839	9/29 160 at TEX 5:05 NBCSCA 9/30 161 at TEX 5:05 NBCSCA