



FRONT OFFICE

TABLE OF CONTENTS

FRONT OFFICE		Oakland Season Pitching Leaders	34
Table of Contents	2	Athletics Year-By-Year Batting	344
Front Office Directory	4	Athletics Year-By-Year Pitching	34
Executive Profiles	7	Athletics Year-By-Year Fielding	34
Baseball Operations	9	Athletics Year-By-Year Batting Leaders	35
Administration		Athletics Year-By-Year Pitching Leaders	35
Sports Medicine Staff		Athletics Home Run History	36
Clubhouse and Staff		Oakland Athletics Steals of Home	
Medical Consultants		Athletics Low-Hit Games	
Additional Clubhouse Staff		Oakland Athletics Streaks	36
		Career Games Played Leaders	36
2011 ATHLETICS		High Scoring Games in Oakland History	37
Manager and Coaches	24	Longest Games in Oakland History	37
The Players	33	Game Times	37
Non-Roster Players	235	Homestands and Road Trips	37
Roster	288	Biggest Comebacks and Blown Leads	37
		Oakland A's at the All-Star Break	
REVIEW		The Last Time It Happened	37
Season in Review			
Final Statistics	297	HISTORY	
Fielding Statistics	298	Notable Performances & Award Winners	37
Day-By-Day Results	299	Athletics in the Hall of Fame	37
Wild Card Day-By-Day	303	Athletics Retired Numbers	37
Miscellaneous Stats	303	Special Recognition	38
Club Statistics	304	Athletics All-Star Game Selections	38
Highs and Lows	304	Oakland Athletics in Season Openers	38
Designated Hitting Statistics	306	Oakland A's Opening Day Lineups	384
Pinch Hitting Statistics	306	The Championship Years	38
Batting With RISP	307	All-Time Postseason Results	39
Batting With The Bases Loaded	307	Most Recent Trades With Each Team	39
Batting and Pitching Breakdown	308	Athletics All-Time Roster	39
Starting Lineups	309	Oakland A's Coaches	40
Player Transactions	309	Oakland A's & San Francisco Giants	40
Final Standings	312		
AL Team Leaders	313	OPPONENTS	
AL Batting Leaders	314	Baltimore Orioles	
AL Pitching Leaders	315	Boston Red Sox	
Spring Training Statistics and Results	316	Chicago White Sox	
		Cleveland Indians	
RECORDS		Detroit Tigers	
Athletics Year-By-Year		Kansas City Royals	
Athletics vs. the American League		Los Angeles Angels of Anaheim	41
Athletics vs. the National League	322	Minnesota Twins	41
Athletics in Divisional Play	322	New York Yankees	41
Oakland A's Month-by-Month	323	Seattle Mariners	41
Athletics Franchise Records	324	Tampa Bay Rays	41
Oakland Athletics Records	329	Texas Rangers	41
Franchise Career Batting Leaders	336	Toronto Blue Jays	
Oakland Career Batting Leaders	337	Arizona Diamondbacks	41
Franchise Career Pitching Leaders	338	Florida Marlins	
Oakland Career Pitching Leaders	339	New York Mets	41
Franchise Season Batting Leaders		Philadelphia Phillies	41
Oakland Season Batting Leaders	341	San Francisco Giants	
Franchise Season Pitching Leaders	342		

PLAYER DEVELOPMENT

I LIV DEVELOT MENT	
Athletics Minor League Directory	422
Oakland A's Scouting Assignments	423
Athletics Minor League Affiliates	424
Minor League Field Staff	425
Sacramento River Cats	426
Midland Rockhounds	430
Stockton Ports	432
Burlington Bees	436
Vermont Lake Monsters	438
Arizona A's	441
Dominican Republic A's	443
Organizational Standings	444
Organizational Leaders	445
2010 Draft Picks	447
Organizational Players	448

MISCELLANEOUS

Oakland-Alameda County Coliseum	484
Coliseum Attendance Records	486
Coliseum Rainouts & Shortened Games	488
Media Information and Policies	489
Athletics On The Air	49
A's Television and Radio	493
Athletics Broadcast History	493
Spring Training Information	495
Spring Training Schedule	495
Past Spring Training Records	496
Oakland A's In The Community	497
A's Promotion and Events Schedule	500

INDEX TO SELECTED FILLERS

20-Game Winners, Oakland A's	97
20-Game Winning Streak, Oakland A's 4	39
100-Win Seasons, Most by Franchise	62
All-Star Game Selections, Athletics Most	71
At a glance, A's 2009 3	08
Birthday Calendar, A's	32
Built, How the A's were	02
Clinching Dates, Oakland A's	30
Clubhouse Personnel, Longest Tenure	20
Coaching Assignments, Oakland A's Recent	31
Coliseum Firsts	92
Coliseum Quick Facts	84
Comeback, Athletics Biggest	88
Consecutive Games Played, Oakland A's 3	69
Consecutive Starts, No CG, Oakland A's 1	71
Contract Status, Oakland A's 1:	20
Cycle, Athletics who have hit for the	30
Designated Hitter Rule	38
Directory, MLB 4	19
Doubleheaders, Oakland A's Day/Night 3:	53
Doubleheaders, Oakland Athletics	71
Ejections, Oakland A's Recent	79
Elephant, The A's	19
First Inning, Biggest in Oakland History 4	01
First Round Draft Picks, A's 4	46
Five-hit games, Oakland A's	32
Franchise Facts	17
General Managers, Oakland A's	10
Hits in a Game, Oakland A's 20 or More 2	15
Hitting Streaks, Athletics and Oakland	60
Homerless Streaks, Longest by Oakland Pitchers 3-	43
Jim "Catfish" Hunter Award 2	19
Lasts by A's Pitchers	39
Managers, Athletics	25

Milestone Hits, Oakland A's	362
Milestone Home Runs, Athletics and Oakland	365
Milestones Within Reach	284
Monthly Bests, Athletics Franchise	442
Ninth Inning Comebacks	366
Non-Roster Invitees, Recent to play for Oakland	260
Opening Day, Oakland A's Most Consecutive Starts	385
Opening Day, Oakland A's Most Starts	385
Opening Day, Oakland A's Most Starts by Position	385
Opening Day, Oakland A's Oldest Starters	383
Opening Day, Oakland A's Youngest Starters	383
Ownership, Athletics	7
Pitchers Career Hitting, Oakland A's	240
Player and Pitcher of the Year, A's Organizational	435
Player of the Week, A's Recent	378
Players Who Have Pitched, Oakland A's	311
Postseason Bests	306
Presidents, Oakland A's	
Radio Network, Oakland A's	
Relief Pitcher Effectiveness	296
Rookie Rule	205
Runs, 10 or more in an inning	321
Runs, Oakland A's Three Consecutive Games	374
Save Rule	342
Scoreless Streaks, Longest by Oakland Pitchers	343
Scorless Streaks, Longest by Oakland Reliever	245
Series Won, Oakland A's Consecutive	
Three Homer Games, Athletics	
Ticket Prices	
Traveling Secretaries, Longest With Current Club	
Triple Plays, Athletics	
Winning Streaks, Longest by Oakland A's Pitchers	
Youngest Named to the All-Star Team, Oakland A's	486



OAKLAND ATHLETICS

Oakland/Alameda County Coliseum 7000 Coliseum Way Oakland, CA 94621 510-638-4900 oaklandathletics.com

OAKLAND ATHLETICS INVESTMENT GROUP

Managing Partner: Lewis Wolff Venue Development: Keith Wolff

PRINCIPAL PARTNERS

Dave Alden Billy Beane Hugh Boss Michael Crowley Sandy Dean Jason DiNapoli John DiNapoli Mark Dunn Bill Fisher Bob Fisher John Fisher Katie Hall David Horn Ed Kashian Steve Lieberman

Flip Maritz Wayne Rogers Guy Saperstein Mark Slavonia Jim Taylor Ross Walker Kari Wolff

FRONT OFFICE DIRECTORY

EXECUTIVES

 Owner/Managing Partner
 Lew Wolff

 President
 Michael Crowley

 Executive Assistant
 Carolyn Jones

Legal

BASEBALL OPERATIONS

Vice President & General Manager Billy Beane Field Manager Bob Geren Assistant General Manager David Forst Director of Player Personnel Billy Owens Director of Player Development Keith Lieppman Director of Scouting Eric Kubota Director of Team Travel Mickey Morabito Special Assistant to Baseball Operations. Scott Hatteberg Minor League Video Coordinator Mark Smith

Clubhouse

 Equipment Manager
 Steve Vucinich

 Visiting Clubhouse Manager
 Mike Thalblum

 Assistant Equipment Manager
 Brian Davis

Clubhouse Assistant	
Medical Staff Head Trainer	Nick Paparesta
	Brian Schulman Bob Alejo
Major League Massage Therapist	Ozzie Lyles
	Larry DavisDr. Allan Pont
Team Orthopedist	Dr. Jon Dickinson
	Dr. Will WorkmanDr. Lewis Yocum
Arizona Team Physician	Dr. Fred Dicke
Internal Medicine Consultant	
SALES AND MARKETING	
•	
	Zachary Glare
	Mike Ono
	Amy MacEwen
Corporate Sales Senior Director of Corporate Partnerships	
Director of Partnership Services	Franklin Lowe
	Hadhar Daiadi
Special Events Assistants	Sandy Karbel, Tim Sommer
	Stomper
Ticket Sales, Operations & Premium Seating	
Director of Ticket Sales	
Sales & Ticket Operations Coordinator	Brian DiTucci
	Judy Del Rosario
Premium Seat Sales Manager	
Premium Seat Sales ManagerGroup Sales ManagerInside Sales & CRM Manager	Judy Del Rosario Chris Van Dyne Jessica Scott Aaron Dragomir
Premium Seat Sales Manager Group Sales Manager Inside Sales & CRM Manager Senior Accout Manager, Premium Seating	Judy Del Rosario Chris Van Dyne Jessica Scott Aaron Dragomir Parker Newton
Premium Seat Sales Manager Group Sales Manager Inside Sales & CRM Manager Senior Accoutt Manager, Premium Seating Senior Account Manager Account Managers	Judy Del Rosario Chris Van Dyne Jessica Scott Aaron Dragomir Parker Newton Phil Chapman Joseph Fargnoli, Josh Feinberg, Amanda Groppetti, David King
Premium Seat Sales Manager Group Sales Manager Inside Sales & CRM Manager Senior Account Manager, Premium Seating Senior Account Manager Account Manager Jeff	Judy Del Rosario Chris Van Dyne Jessica Scott Aaron Dragomir Parker Newton Phill Chapman Joseph Fargnoli, Josh Feinberg, Amanda Groppetti, David King LaBonte, Sean McDonald, David Nosti, Sarah Smith, Phillip Widell
Premium Seat Sales Manager Group Sales Manager Inside Sales & CRM Manager Senior Account Manager, Premium Seating Senior Account Manager Account Managers Jeff Director of Ticket Operations	Judy Del Rosario Chris Van Dyne Jessica Scott Aaron Dragomir Parker Newton Phil Chapman Joseph Fargnoli, Josh Feinberg, Amanda Groppetti, David King
Premium Seat Sales Manager Group Sales Manager Inside Sales & CRM Manager Senior Account Manager, Premium Seating Senior Account Manager Account Manager Jeff Director of Ticket Operations Digital Ticketing Operations Manager Ticket Operations Manager	Judy Del Rosario Chris Van Dyne Jessica Scole Aaron Dragomir Parker Newton Phil Chapman Joseph Fargnoli, Josh Feinberg, Amanda Groppetti, David King LaBonte, Sean McDonald, David Nosti, Sarah Smith, Phillip Widell Josh Ziegenbusch Travis LoDolce David Adame
Premium Seat Sales Manager Group Sales Manager Inside Sales & CRM Manager Senior Account Manager, Premium Seating Senior Account Manager Account Manager Director of Ticket Operations Digital Ticketing Operations Manager Ticket Operations Manager Ticket Services Manager	Judy Del Rosario Chris Van Dyne Jessica Scott Aaron Dragomir Parker Newton Phil Chapman Joseph Fargnoli, Josh Feinberg, Amanda Groppetti, David King LaBonte, Sean McDonald, David Nosti, Sarah Smith, Phillip Widell Josh Ziegenbusch Travis LoDolce David Adame Catherine Glazier
Premium Seat Sales Manager Group Sales Manager Inside Sales & CRM Manager Senior Account Manager, Premium Seating Senior Account Manager Account Manager Account Managers Jeff Director of Ticket Operations Digital Ticketing Operations Manager Ticket Operations Manager Ticket Services Manager Box Office Supervisor.	Judy Del Rosario Chris Van Dyne Jessica Scole Aaron Dragomir Parker Newton Phil Chapman Joseph Fargnoli, Josh Feinberg, Amanda Groppetti, David King LaBonte, Sean McDonald, David Nosti, Sarah Smith, Phillip Widell Josh Ziegenbusch Travis LoDolce David Adame
Premium Seat Sales Manager Group Sales Manager Inside Sales & CRM Manager Senior Accout Manager, Premium Seating Senior Account Manager Account Manager Account Manager Jeff Director of Ticket Operations Digital Ticketing Operations Manager Ticket Operations Manager Ticket Services Manager Box Office Supervisor Ticket Operations Coordinator Database Administrator	Judy Del Rosario Chris Van Dyne Jessica Scott Aaron Dragomir Parker Newton Phil Chapman Joseph Fargnoli, Josh Feinberg, Amanda Groppetti, David King LaBonte, Sean McDonald, David Nosti, Sarah Smith, Phillip Widell Josh Ziegenbusch Travis LoDolce David Adam Catherine Glazier Anthony Blue Anuj Patel Faizan Subhani
Premium Seat Sales Manager Group Sales Manager Inside Sales & CRM Manager Senior Accout Manager, Premium Seating Senior Account Manager Account Manager Account Manager Jeff Director of Ticket Operations Digital Ticketing Operations Manager Ticket Operations Manager Ticket Services Manager Box Office Supervisor Ticket Operations Coordinator Database Administrator	Judy Del Rosario Chris Van Dyne Jessica Scott Aaron Dragomir Parker Newton Phil Chapman Joseph Fargnoli, Josh Feinberg, Amanda Groppetti, David King LaBonte, Sean McDonald, David Nosti, Sarah Smith, Phillip Widell Josh Ziegenbusch Travis LoDolce David Adame Catherine Glazier Anthony Blue Anuj Patel
Premium Seat Sales Manager Group Sales Manager Inside Sales & CRM Manager Senior Accout Manager, Premium Seating Senior Account Manager Account Manager Account Manager Jeff Director of Ticket Operations Digital Ticketing Operations Manager Ticket Operations Manager Ticket Services Manager Box Office Supervisor Ticket Operations Coordinator Database Administrator Ticket Services Representatives Premium Seating Services	Judy Del Rosario Chris Van Dyne Jessica Scott Aaron Dragomir Parker Newton Phil Chapman Joseph Fargnoli, Josh Feinberg, Amanda Groppetti, David King LaBonte, Sean McDonald, David Nosti, Sarah Smith, Phillip Widell Josh Ziegenbusch Travis LoDolce David Adame Catherine Glazier Anthony Blue Anuj Patel Faizan Subhani John Austin, Andrew Bleaken, Lauren Bleeker
Premium Seat Sales Manager Group Sales Manager Inside Sales & CRM Manager Senior Accout Manager, Premium Seating Senior Account Manager Account Manager Account Manager Jeff Director of Ticket Operations Digital Ticketing Operations Manager Ticket Operations Manager Ticket Services Manager Box Office Supervisor Ticket Operations Coordinator Database Administrator Ticket Services Representatives Premium Seating Services Director of Premium Seating	Judy Del Rosario Chris Van Dyne Jessica Scott Aaron Dragomir Parker Newton Phil Chapman Joseph Fargnoli, Josh Feinberg, Amanda Groppetti, David King LaBonte, Sean McDonald, David Nosti, Sarah Smith, Phillip Widell Josh Ziegenbusch Travis LoDolce David Adame Catherine Glazier Anthony Blue Anuj Patel Faizan Subhani John Austin, Andrew Bleaken, Lauren Bleeker
Premium Seat Sales Manager Group Sales Manager Inside Sales & CRM Manager Senior Accout Manager, Premium Seating Senior Account Manager Account Manager Account Manager Jeff Director of Ticket Operations Digital Ticketing Operations Manager Ticket Operations Manager Ticket Services Manager Box Office Supervisor. Ticket Operations Coordinator Database Administrator Ticket Services Representatives Premium Seating Services Director of Premium Seating Premium Seating Services Manager	Judy Del Rosario Chris Van Dyne Jessica Scott Aaron Dragomir Parker Newton Phil Chapman Joseph Fargnoli, Josh Feinberg, Amanda Groppetti, David King LaBonte, Sean McDonald, David Nosti, Sarah Smith, Phillip Widell Josh Ziegenbusch Travis LoDolce David Adame Catherine Glazier Anthony Blue Anuj Patel Faizan Subhani John Austin, Andrew Bleaken, Lauren Bleeker

Front Office Directory, continued

Tront office Directory, continued	
STADIUM OPERATIONS	
Vice President, Stadium Operations	inetti
Director of Stadium Operations Paul La V	
Stadium Services Manager Randy D	
Stadium Operations Events Manager	
Guest Services Manager	
Stadium Operations Coordinator	
Stadium Operations Scheduler	
Stadium Operations Assistant	
Head Groundskeeper	
Arizona Groundskeeper	านรร
COMMUNICATIONS AND BROADCASTING	
Vice President, Communications and Broadcasting	Pries
Public Relations	
Public Relations Director of Public Relations Bob F	
Baseball Information Manager Mike Se	
Player and Media Relations Manager Kristy	
Media Services Manager	
Media Relations and Broadcast Coordinator Adam Lobers	
Team Photographer Michael Zag	
•	yans
Community Relations Director of Community Relations	
Community Relations Coordinator	arrell
Stadium Entertainment	
Senior Director of In-Stadium Entertainment	
Senior Director of Multimedia Services	
In-Stadium Entertainment Manager	
Multimedia Services Manager	
Public Address Announcer	ahan
Broadcasting	
Team Announcers	oneo
Broadcasting Services Manager	Chu
FINANCE AND ADMINISTRATION	
Vice President, Finance	Vong
Finance and Accounting	
Director of Finance	arcik
Payroll Manager Kathy Lev	/iege
Senior Accountant, Accounts Payable	affey
Accounting Analyst Ling	Ding
Accounts Receivable Specialist John	
Ticket Office Accountant Scott Zum	nsteq
Staff Accountant Lance L	
Human Resources	
Director of Human Resources Kim M	Kubo
Human Resources Assistant Michaele S	
Information Systems	
Director of Information Technology	
Systems Administrator	berg
Office Services	
Office Services Coordinator Julie Vasconce	ellos

Executive Offices Receptionist Maggie Baptist

EXECUTIVE PROFILES

LEWIS WOLFF

Owner and Managing Partner

Lew Wolff, one of the nation's leading real estate developers and hotel magnates, enters his seventh season as Owner and Managing Partner of the Oakland Athletics.

Heading a limited partnership group that purchased the A's on April 1, 2005, Wolff wasted little time in emblazoning his stamp on one of baseball's most successful and storied franchises. The very next season, the A's made their fifth postseason appearance in seven years in 2006, advancing to the American League Championship Series for the first time since 1992.



Since then, Wolff has worked tirelessly in exploring possible locations to build a much-needed new ballpark venue, as well as supporting GM Billy Beane's efforts in building a strong foundation for future championship teams through player development and acquisitions. According to many baseball experts, the young and talented A's are now on the threshold of another winning era in Oakland.

Wolff's impact on the Bay Area sports landscape is not limited to baseball. In May of 2006, he reached an agreement with Major League Soccer in an attempt to bring professional soccer back to the Bay Area. The expansion San Jose Earthquakes returned to action in 2008, playing their home games at Santa Clara University's Buck Shaw Stadium. Wolff and the Earthquakes ownership group continue to work on securing a soccer-only facility for the team in the South Bay.

Under Wolff's ownership, the A's continue to be one of the most community-minded organizations in all of sports. Last year alone, the A's Community Fund donated approximately \$600,000 to various community programs. In 2006, the Wolff family, led by his daughter, Kari Wolff, implemented "Dinner on the Diamond," which has raised nearly \$500,000 for the A's Community Fund since its inception. Lew is also an active participant in the A's Home Run Readers program.

The San Jose Mercury-News ranked Wolff first in its annual listing of the Bay Area's 25 Most Powerful Sports Figures in both 2006 and 2007.

In September 2008, the Silicon Valley Leadership Group also presented Wolff with its prestigious "Community Cornerstone Award." The award is given to "a Silicon Valley leader who has displayed a lifetime of impeccable ethics, business achievement and community engagement."

Along the way, the personable Wolff has made a favorable impression among those who follow the team on a regular basis with his easy-going, straight-forward manner and quick-witted humor.

Wolff is the founder of Wolff Urban Development and co-founder of Maritz-Wolff, entities that are involved in the development, acquisition and management of a wide range of commercial, office, parking and hotel properties in a number of California cities including San Jose, Los Angeles, Pasadena and Burbank to name a few.

Wolff's ownership interests in representative hotels and resorts include properties such as The Carlyle in New York City; Four Season Hotels in Houston, the Park Hyatt in Carlsbad; The Ritz-Carlton in St. Louis; Fairmont Hotels in San Jose and San Francisco; Rosewood managed hotels including The Mansion in Dallas, Little Dix Bay, Virgin Gorda, Inn of the Anasazi, Sante Fe plus other brands such as Marriott. In addition, Maritz Wolff has a 50 percent interest in the Dallas-based Rosewood Management Company, which owns and operates luxury hotels and resorts throughout the world.

ATHLETICS OWNERSHIP

Ownership	Years
Benjamin F. Shibe	1901-1912
Benjamin F. Shibe, Connie Mack	1913-21
Connie Mack	1921-54
Arnold M. Johnson	1954-60
Charles O. Finley	1961-80
Walter A. Haas, Jr	1980-95
Steve Schott, Ken Hofmann	1995-2005
Lewis Wolff	2005-Present

Wolff began his career in real estate economics and appraisal in his hometown of St. Louis, Mo. before relocating to Los Angeles. In addition to his real estate analysis work, he also served as the President of the 20th Century Fox Realty & Development Company where he managed Fox's worldwide real estate activities.

Wolff is a former minority owner of the St. Louis Blues, the Golden State Warriors and the San Jose Missions, a now-defunct minor league baseball team. He holds a bachelor's degree in business administration from the University of Wisconsin in Madison, a

Executive Profiles, continued

master's degree in business administration from Washington University in St. Louis and is also a member of the American Institute of Real Estate Appraisers (MAI).

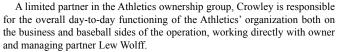
In 2009, he was appointed to the Board of Directors of the new MLB Television Network, which launched in January 2009 with an unprecedented 50 million subscribers, and he continues to serve on the board of Major League Baseball's Enterprises, which oversees national television and radio contract negotiations, national sponsorship and licensing programs as well as the overall marketing of the industry. Wolff is a director and co-chairman of the NYSE Company, Sunstone Reit and a member of the Board of Directors of Century Bank, Los Angeles.

Lew resides in the Westwood section of Los Angeles with his wife, Jean. The Wolffs have three children and four grandchildren.

MICHAEL CROWLEY

President

Michael Crowley, one of the rising executives in professional sports today, enters his 14th year with the Athletics' organization and his 13th as team president. He was named to his current position Sept. 28, 1998 and his tenure as president equals the longest in Oakland history (since 1968).





In a dual role, Crowley also serves as managing director of the Major League Soccer's San Jose Earthquakes. He oversaw the Earthquakes' first-year launch in 2008, and he continues to spearhead the team's efforts to build a new state-of-the-art, soccer-only stadium in San Jose.

After spending three years in the San Jose office of Price Waterhouse and nine years with I.C.I./Fuller O'Brien Paints, Crowley joined the Athletics organization in July 1997 as vice president and chief financial officer. Considered a key figure in the A's resurgence as one of baseball's elite franchises, Crowley has been committed to fielding a championship caliber team with homegrown talent. He works closely with General Manager Billy Beane on key player decisions and issues relating to the baseball operations' overall objectives and philosophies.

Crowley developed a business model with goals and objectives designed to provide an affordable entertainment product on the field, as well as delivering the absolute highest levels of customer service to fans attending games at the Oakland-Alameda County Coliseum. While Crowley stays involved with all aspects of the organization's business affairs, including finance, sales, marketing, public relations and community affairs, he has been at the forefront of building an outstanding team that continues to deliver premium value.

Crowley also serves on Major League Baseball's International Committee.

Crowley's leadership skills and business acumen have also served the A's well in their ongoing efforts to build a new ballpark in the near future.

The A's president also perpetuates the Athletics' tradition of commitment to the greater community. Under his leadership, the A's organization continues to be active in the Oakland community and surrounding areas. The Oakland A's Community Fund supports charitable organizations in their efforts to improve educational programs, aid the underprivileged, assist in crime prevention, service children, seniors and those who work to improve the quality of life throughout the Bay Area.

PRESIDENTS OF 1	THE OAKLAND A'S
President	Years
Charles O. Finley	1968-80

Charles O. Finley	1968-80
Roy Eisenhardt	1981-86
Walter J. Haas	1990-92
Sandy Alderson	1993-95; 1997-98
Steve Schott	
Michael Crowley	1998-Present

In 1999, Crowley and his wife, Kathy, played a key role in implementing Breast Cancer Awareness Day, which has raised \$1.145 million for the American Cancer Society over the last 11 years. Crowley currently serves on the Bay Area's Board of Trustees of KIPP schools, which aims to create a respected, influential and nationwide family of schools that are successful in helping educationally underserved students develop the knowledge, skills and character to succeed in college and the competitive world beyond. He also served on the board of top business

executives and community leaders which attempted to land the 2012 Summer Olympic Games in the Bay Area.

A native Californian, the 47-year old Crowley graduated from the University of Notre Dame in 1985 with a degree in business administration with an emphasis in accounting. He earned his MBA from Duke's Fuqua School of Business in 1992. In November of 2002, Crowley was named one of *Street & Smith's Sports Business Journal's* "40 Under 40", honoring the nation's top sport executives under the age of 40.

Michael resides in Los Gatos, Calif. with his wife, Kathy, and their three children.

BASEBALL OPERATIONS

BILLY BEANE

Vice President, General Manager

Considered one of the most progressive and talented baseball executives in the game today, Billy Beane has molded the Athletics into a perennial postseason contender since assuming the general manager's duties shortly following the 1997 season.

Under Beane's watch, the A's have compiled a 1132-972 (.538) record over the last 13 seasons, which is the fourth-best record in the American League and sixth best in all of baseball during that time frame. The A's have won four



American League West titles (2000; 2002-03; 2006) and secured one AL Wild Card spot (2001) during that span. His teams have posted 90 or more wins in six of the last 11 years. The A's five postseason appearances since the 2000 season are seventh most among all Major League teams, trailing only New York-AL (10), St. Louis (7), Atlanta (7), Boston (6), Los Angeles-AL (6) and Minnesota (6).

In addition, Oakland A's players have garnered numerous individual accolades during his tenure as general manager. Jason Giambi and Miguel Tejada earned American League Most Valuable Player awards in 2000 and 2002, respectively. Barry Zito was named the American League's Cy Young Award winner in 2002 while Bobby Crosby (2004), Huston Street (2005) and Andrew Bailey (2009) have all won AL Rookie of the Year honors.

Beane continually remolds a team that has posted one of the majors' best records over the last past decade. Over the years, his ability to land players such as Kevin Appier, Johnny Damon, Mark Ellis, Cory Lidle, Jermaine Dye, David Justice, Billy Koch, Justin Duchscherer, Keith Foulke, Ted Lilly, Ray Durham, Jose Guillen, Mark Kotsay, Octavio Dotel, Jason Kendall, Dan Haren and Jay Payton has proved instrumental in keying several playoff runs. The additions of Hideki Matsui, David DeJesus, Josh Willingham, Grant Balfour and Brian Fuentes this past off-season are the most recent examples of his GM handiwork.

During the past three years, Beane has also re-stocked the A's minor league system with elite prospects which will enable the team to sustain winning teams well into the next decade. Remarkably, Beane and Assistant GM David Forst have acquired 22 highly coveted young players by trading essentially eight Major League players (Nick Swisher, Rich Harden, Joe Blanton, Chad Gaudin, Matt Holliday, Orlando Cabrera, Haren and Kotsay) since the end of the 2007 season.

Under Beane, the A's have adopted an organizational philosophy that stresses plate discipline and pitchers who command the strike zone. Young players on the lowest-level minor league teams receive the same doctrine on developing a solid understanding of the strike zone and control pitching as do the players in the majors.

Beane's executive talents and the organization's baseball philosophy were the subject of Michael Lewis' best-selling book "Moneyball: The Art of Winningan Unfair Game," which opened the eyes of many of the top sports executives and business CEOs in the nation. The book has since been made into a full-length motion picture featuring Brad Pitt in the starring role, due to premiere this fall.

As a result, Beane remains in great demand on the national speaking circuit, where he regularly addresses top companies on his management approach of identifying and using undervalued assets to create and sustain a competitive edge. He also sits on the board of directors of several companies, including Easton-Bell Sports, ProTrade and NetSuite, Inc.

Beane was named The Sporting News' Executive of the Year in 1999 and earned Major League Baseball's Executive of the Year honors by Baseball America magazine following the 2002 season. In No-

Baseball Operations, continued

vember of 2001, Beane was named one of Street & Smith's Sport Business Journal's "40 Under 40" list, honoring the nation's top 40 sports executives under the age of 40. In 2004, he was rated 16th on Street & Smith's Sports Business Journal's list of Baseball's Heavy Hitters.

Further demonstrating his eclectic tastes and unique interests, Beane was invited to speak at Rupert Murdoch's News Corp. management retreat in Pebble Beach, Calif. in 2006, an event that focused on issues such as volunteerism, technology and politics, and featured leaders and luminaries from around the world. Among the VIP who attended were British

GENERAL MANAGERS OF THE OAKLAND A'S

President	Years
Charles O. Finley	1968-79
Billy Martin	1980-82
Walt Jocketty, Dick Wincek	1983
Sandy Alderson	1983-97
Billy Beane	1997-Present

Some of the names listed my have held other titles than general manager.

Prime Minister Tony Blair, Israeli Vice Premier Shimon Peres, former President Bill Clinton, former Vice President Al Gore, former House Speaker Newt Gingrich, former Harvard President Lawrence Summer and U2 lead singer Bono.

In 2008, Beane also collaborated with Gingrich and Sen. John Kerry in co-authoring an article in the New York Times offering possible remedies for the U.S. health care crisis.

Beane joined the A's front office staff in 1990 as the club's major league advance scout. In 1993, former A's President and General Manager Sandy Alderson promoted him to the assistant general manager's position when Walt Jocketty left the organization to accept the assistant general manager's job in Colorado. Alderson handed over his general manager's duties to Beane on October 17, 1997.

A first round draft pick (23rd overall) of the New York Mets in the 1980 June Free Agent Draft, Beane played six major league seasons as an infielder, outfielder and catcher for the Mets, Minnesota Twins, Detroit Tigers and Oakland A's. His final season in uniform was 1989 when he was a utility player on the A's World Championship team. Beane retired as an active player in the spring of 1990.

A native of San Diego, Calif., Beane attended Mt. Carmel High School and UC San Diego, where he studied economics. Billy and his wife, Tara, reside in Danville, Calif. with their twins, Brayden and Tinsley. His daughter, Casey, attends Kenyon (Ohio) College.

TRADES MADE BY BILLY BEANE

1997		July 12	Acquired P Tim Worrell from Cleveland in
Nov. 7	Acquired P Kenny Rogers and cash from New York-AL in exchange for a player to be named	July 31	exchange for minor league IF Adam Robinson. Acquired IF Ed Sprague from Toronto in exchange for minor league P Scott Rivette.
Nov. 26	later (IF Scott Brosius on November 18). Acquired P Doug Bochtler and IF Jorge Velandia	August 10	
140V. 20	from San Diego in exchange for P Don Wengert	1999	
	and minor league IF David Newhan.	March 30	Acquired a player to be named later (minor
Dec. 4	Received cash from the Yakult Swallows in exchange for P Mark Acre.		league P Scott Chiasson on June 10) from Kansas City in exchange for P Jay Witasick.
Dec. 8	Acquired P Mike Fetters from Cleveland in exchange for P Steve Karsay.	July 23	Acquired minor league OF Terrence Long and minor league P Leonar Vasquez from New York-
Dec. 19	Acquired IF Kurt Abbott from Florida in exchange for P Eric Ludwick.	July 29	NL in exchange for P Kenny Rogers. Acquired P Omar Olivares and IF Randy Velarde
1998		,	from Anaheim in exchange for minor league OF
March 17	Traded OF Ernie Young to Kansas City in exchange for cash.		Jeff DaVanon, minor league OF Nathan Haynes and minor league P Elvin Nina.
March 25	Traded P Doug Bochtler to Detroit for cash.	July 31	Acquired P Kevin Appier from Kansas City in
April 8	Acquired C Mike Macfarlane and cash from		exchange for P Brad Rigby, minor league P Blake Stein and minor league P Jeff D'Amico.
	Kansas City in exchange for OF Shane Mack and a player to be named later (minor league P	July 31	Acquired P Jason Isringhausen and P Greg
	Greg Hansell on May 8).	•	McMichael from New York-NL in exchange for P
June 9	Acquired a player to be named later (minor	August 17	Billy Taylor. Acquired OF Rich Becker from Milwaukee in
	league P Ara Petrosian) from Colorado in exchange for IF Kurt Abbott.	August 17	exchange for minor league P Carl Dale.
June 23	Acquired IF Bip Roberts from Detroit in exchange for a player to be named later (minor leaguer IF Jason Wood on July 18).	Dec. 13	Acquired P Justin Miller from Colorado in exchange for P Jimmy Haynes. (Trade was part of a four-tam deal in which Colorado traded Haynes, C Henry Blanco and P Jamey Wright to

Milwaukee; Milwaukee then traded IF Jeff Cirillo, P Scott Karl and cash to Colorado; Colorado traded IF Vinny Castilla to Tampa Bay; Tampa Bay traded P Rolando Arrojo and IF Aaron Ledesma to Colorado).

2000

- Febuary 18 Acquired OF Jeremy Giambi from Kansas City in exchange for P Brett Laxton.
- March 30 Acquired C Sal Fasano from Kansas City for cash.
- May 11 Traded P Ron Mahay to Florida for cash.

 July 28 Acquired P Jim Mecir and P Todd Belitz from
- Tampa Bay in exchange for minor league P
 Jesus Colome and cash.
- July 31 Acquired IF Mario Valdez from Minnesota in exchange for minor league C Danny Ardoin.
- Nov. 17 Acquired minor league P Ryan Cullen and minor league P Aaron Harang from Texas in exchange for IF Randy Velarde.
- Nov. 20 Acquired P Eric Ireland from Chicago-NL in exchange for OF Matt Stairs.
- Dec. 7 Acquired P Chad Bradford from Chicago-AL in exchange for minor league C Miguel Olivo.

2001

- Jan. 8 Acquired P Roberto Hernandez and P Cory Lidle from Tampa Bay in exchange for OF Ben Grieve and cash; traded P Roberto Hernandez, C A.J. Hinch, minor league IF Angel Berroa and cash to Kansas City for OF Johnny Damon, minor league IF Mark Ellis and cash.
- March 28 Traded P Omar Olivares to Pittsburgh for cash.

 Acquired IF Eric Hinske from Chicago-NL in

 exchange for minor league IF Miguel Cairo; as

 part of the deal, the A's also refused the return of

 Rule 5 Draft selection P Scott Chiasson.
- May 22 Traded C Sal Fasano to Kansas City for cash.
- June 19 Acquired OF Rob Ryan from Arizona in exchange for minor league OF Ryan Christenson.
- July 3 Acquired OF Ron Gant from the Colorado Rockies in exchange for minor league OF Robin
- July 25 Acquired OF Jermaine Dye from Kansas City in a three-team trade in which Colorado sent infielder Neifi Perez to Kansas City and Oakland sent minor league OF Mario Encarnacion, minor league IF Jose Ortiz and minor league P Todd Belitz to Colorado.
- Sept. 4 Acquired P Mike Fyhrie from Chicago-NL in exchange for minor league OF Mike Wenner.
- Nov. 2 Acquired minor league IF Adam Morrissey from Chicago-NL in exchange for IF Mark Bellhorn.
- Dec. 7 Acquired P Billy Koch from Toronto in exchange for IF Eric Hinske and P Justin Miller.
- Dec. 14 Acquired OF David Justice and cash from New York-NL in exchange for P Mark Guthrie and P Tyler Yates.

2002

- Jan. 2 Acquired minor league C Mike Kremblas from Toronto in exchange for C Tom Wilson.
- Jan. 14 Acquired IF Carlos Pena and P Mike Venafro from Texas in exchange for P Mario Ramos, IF Jason Hart, OF Ryan Ludwick and minor league C Gerald Laird.

- March 18 Traded P Luis Vizcaino to Texas for P Justin Duchscherer.
- May 22 Acquired OF John Mabry from Philadelphia in exchange for OF Jeremy Giambi.
- July 5

 Acquired P Ted Lilly, minor league OF John-Ford Griffin and minor league P Jason Arnold from the New York Yankees as part of a three-team, seven player trade in which the A's sent IF Carlos Pena, P Franklyn German and a player to be named later (P Jeremy Bonderman on Aug. 22) to Detroit for P Jeff Weaver and cash. The A's then sent Weaver to New York to complete the deal.
- July 25 Acquired Ray Durham from Chicago-AL in exchange for minor league P Jon Adkins.
- July 30 Acquired P Ricardo Rincon from Cleveland in exchange for minor league IF Marshall McDougall.
- Nov. 13 Acquired P Roy Smith from Cleveland for cash.
- Nov. 16 Traded P Cory Lidle to Toronto for minor leaguers IF Mike Rouse and P Chris Mowday.
- Dec. 3 Acquired P Keith Foulke, C Mark Johnson and minor league P Joe Valentine in exchange for P Billy Koch and two minor league players to be named later (P Neal Cotts and OF Daylan Holt on December 16).
- Dec. 15 Acquired IF Erubiel Durazo from Arizona in a four-team trade in which the A's sent a minor league player to be named later (P Jason Arnold on Decent 16) to Toronto; Toronto then sent IF Felipe Lopez to Cincinnati; Cincinnati then sent P Elmer Dessens to Arizona.
- Dec. 16 Acquired P Buddy Hernandez from San Diego in exchange for IF Jose Flores.

2003

- Jan. 2 Acquired P Jeremy Fikac from San Diego in exchange for a player to be named later or cash.
- July 30 Acquired OF Jose Guillen from Cincinnati for minor league pitchers Aaron Harang, Joe Valentine and Jeff Bruksch
- Nov. 18 Acquired OF Bobby Kielty from Toronto along with a player to be named later or cash for P Ted Lilly
- Nov. 26 Acquired OF Mark Kotsay from San Diego for C Ramon Hernandez and OF Terrence Long
- Dec. 15 Acquired P Frank Brooks from the New York
 Mets for a player to be named later
- Dec. 15 Acquired C Michael Barrett from Montreal for a player to be named later (Dionnar Martinez).
- Dec. 16 Acquired a player to be named later from the Chicago Cubs for C Michael Barrett
- Dec. 16 Acquired P Mark Redman from Florida for P
 Mike Neu and a player to be named later (minor
 league P Bill Murphy on December 23)
- Dec. 18 Acquired P Chris Hammond and cash from the New York Yankees for P Eduardo Sierra and minor league IF J.T. Stotts
- Dec. 21 Acquired C Damian Miller and cash from the Chicago Cubs for a player to be named later (Chris Mowday)

2004

- March 29 Acquired a player to be named later from the Los Angeles Dodgers for OF Jason Grabowksi.
- April 17 Acquired Kirk Saarloos from the Houston Astros in exchange for P Chad Harville.

Baseba	all Operations, continued		
May 12	Acquired a player to be named later from the	1	McBeth and Ben Jukich) and cash.
	Toronto Blue Jays for IF Frank Menechino.	April 29	Acquired OF Ryan Langerhans from the Atlanta
June 24	Acquired P Octavio Dotel with cash from the	M 0	Braves for a player to be named later.
	Kansas City Royals in exchange for minor leaguers P Mike Wood and IF Mark Teahan.	May 2	Acquired OF Chris Snelling from Washington in exchange for OF Ryan Langerhans.
Nov. 27	Acquired Jason Kendall from the Pittsburgh	June 9	Traded C Adam Melhuse to the Texas Rangers
	Pirates in exchange for P Mark Redman and P		in exchange for cash.
	Arthur Rhodes.	June 29	Acquired P Andrew Brown from San Diego in
Dec. 15	Acquired IF Keith Ginter from the Milwaukee		exchange for OF Milton Bradley and cash.
	Brewers in exchange for minor league P Justin	July 16	Acquired C Rob Bowen and P Jerry Blevins from
Dec. 16	Lehr and OF Nelson Cruz. Aguired P Juan Cruz, P Dan Meyer and OF		Chicago (NL) in exchange for C Jason Kendall and cash.
Dec. 10	Charles Thomas from the Atlanta Braves in	Nov. 18	Acquired P Kristian Bell and P Graham Godfrey
	exchange for P Tim Hudson.		from Toronto in exchange for IF Marco Scutaro.
Dec. 18	Acquired P Kiko Calero, P Danny Haren and	Dec. 14	Acquired P Brett Anderson, P Dana Eveland,
	minor league C Daric Barton from the St. Louis		P Greg Smith, IF Chris Carter, OF Aaron
	Cardinals in exchange for P Mark Mulder.		Cunningham, OF Carlos Gonzalez from the
2005			Arizona Diamondbacks in exchange for P Dan Haren and P Connor Robertson.
July 13	Acquired OF Jay Payton and cash from the		Haleli aliu P Collioi Robertsoli.
	Boston Red Sox for P Chad Bradford; acquired	2008	
	P Joe Kennedy and P Jay Witasick from the	Jan. 3	Acquired P Gio Gonzalez, P Fautino De Los
	Colorado Rockies for OF Eric Byrnes, minor league IF Omar Quintanilla and cash.		Santos and OF Ryan Sweeney from the Chicago White Sox in exchange for OF Nick Swisher.
Dec. 5	Acquired P Chad Gaudin from the Toronto Blue	Jan. 14	Acquired P Joey Devine and P Jamie Richmond
	Jays for a player to be named later (Dustin		from the Atlanta Braves in exchange for OF Mark
	Majewski).		Kotsay and cash.
Dec. 13	Acquired OF Milton Bradley and IF Antonio	June 5	Acquired cash from the Toronto Blue Jays in
	Perez from the Los Angeles Dodgers in	10	exchange for IF Kevin Melillo
	exchange for minor league OF Andre Ethier.	July 8	Acquired P Sean Gallagher, C Josh Donaldson, IF Eric Patterson and OF Matt Murton from the
2006			Chicago Cubs in exchange for P Rich Harden
March 26	Acquired P Brad Halsey from Arizona in		and P Chad Gaudin
March 31	exchange for P Juan Cruz.	July 17	Acquired P Josh Outman, IF Adrian Cardenas
March	Acquired P Juan Dominguez from Texas in a three-team trade in which the A's sent IF Freddie		and OF Matt Spencer from the Philadelphia
	Bynum to Chicago (NL) and P John Rheinecker	N 40	Phillies in exchange for P Joe Blanton
	to Texas. The Cubs also sent John Koronka to	Nov. 12	Acquired OF Matt Holliday from the Colorado Rockies for P Greg Smith, P Huston Street and
	Texas.		OF Carlos Gonzalez
Nov. 28	Acquired IF Donnie Murphy from the Kansas City		or dand donzaidz
Dec 7	Royals in exchange for cash.	2009 Feb. 2	Assuited DLID Michael Wheath from the Chicago
Dec. 7	Acquired OF Ryan Goleski from Tampa Bay in exchange for cash.	Feb. 2	Acquired RHP Michael Wuertz from the Chicago Cubs for OF Richie Robnett and IF Justin Sellers
	exchange for each.	Feb. 4	Acquired OF Corey Wimberly from the Colorado
2007	A : 100 :101 ((0: :		Rockies for OF Matt Murton
Jan. 23	Acquired P David Shafer from the Cincinnati	July 5	Acquired OF Scott Hairston from the San Diego
	Reds for a player to be named later (Julio Manon) in exchange for a P Kirk Saarloos and a		Padres for P Sean Gallagher, P Craig Italiano
	player to be named later (Dan Denham).		and P Ryan Webb
April 27	Acquired OF Chris Denorfia from the Cincinnati	July 11	Acquired P Justin Souza from the Seattle Mariners for IF Jack Hannahan
	Reds for two players to be named later (Marcus	July 24	Acquired P Clayton Mortensen, IF Brett Wallace
		55., 21	and OF Shane Peterson from the St. Louis
Δ,	S AMONG THE BEST UNDER		Cardinals for OF Matt Holliday
^	BEANE'S WATCH	July 31	Acquired IF Tyler Ladendorf from the Minnesota
	SEARE O HAIOH	D 3	Twins for IF Orlando Cabrera
MAJO	OR LEAGUE'S BEST RECORDS SINCE 1998	Dec. 3	Acquired IF Jake Fox, IF Aaron Miles and cash from the Chicago Cubs for P Jeff Gray, P Ronny
			Morle and OF Matt Spanner

Club	Wins	Losses	Pct.
New York (AL)	1272	830	.605
Boston	1195	910	.568
Atlanta	1192	912	.567
St. Louis	1157	947	.550
Los Angeles (AL)	1135	971	.539
Oakland	1132	972	.538

IF Eric Sogard from the San Diego Padres for OF Scott Hairston and OF Aaron Cunningham Acquired IF Adam Rosales and OF Willy Taveras Feb. 1 from the Cincinnati Reds for IF Aaron Miles and

Acquired IF Kevin Kouzmanoff and minor league

Morla and OF Matt Spencer

2010

Jan. 16

cash

Feb. 6	Traded P Dana Eveland to the Toronto Blue Jays
	for cash
March 24	Acquired P Edwar Ramirez from the Texas

March 24 Acquired P Edwar Ramirez from the Texas Rangers for minor league IF Gregorio Petit

June 15 Acquired OF Conor Jackson and cash from the Arizona Diamondbacks for minor league P Sam Demel

June 22 Acquired minor league P Ross Wolf and cash from the Baltimore Orioles for IF Jake Fox

the Boston Red Sox for IF/OF Eric Patterson

Nov. 10 Acquired OF David DeJesus from the Kansas

City Royals for P Vin Mazzaro and minor league

P Justin Marks

Acquired minor league P Fabian Williamson from

Nov. 17 Acquired minor league Ps Trystan Magnuson and Daniel Farquhar from the Toronto Blue Jays for OF Rajai Davis

Dec. 16 Acquired OF Josh Willingham from the Washington Nationals for P Henry Rodriguez and OF Corey Brown

2011

Jan. 8 Acquired RHP Guillermo Moscoso from the
Texas Rangers for minor league RHP Ryan Kelly
Jan. 24 Acquired minor league RHP Ethan Hollingsworth
from the Colorado Rockies for RHP Clayton

Mortensen

DAVID FORST

June 26

Assistant General Manager

David Forst begins his 12th season with the Athletics and his seventh as assistant general manager. He was appointed to his current position in February of 2004 after serving as an assistant to the general manager and coordinator of professional scouting. His primary duties include assisting Billy Beane in all player acquisitions, contract negotiations and player evaluations.



The 34-year old Forst graduated Cum Laude from Harvard University in 1998 with a bachelor of arts degree in sociology. He played baseball for the Crimson for four seasons and earned third team All-America honors as a senior in 1998. He also played for the Springfield (Ill.) Capitals of the Frontier League in 1998 and 1999.

A native of Encino, Calif., Forst resides in Berkeley, Calif. with his wife, Rebe, and son, Judah.

BILLY OWENS

Director of Player Personnel

Billy Owens begins his 13th season with the Athletics and his eighth as director of player personnel, where his responsibilities include providing input and recommendations for potential trades and free agent signings, along with evaluation in the area of amateur scouting.



Prior to moving into a front office position, Owens spent five seasons as a hitting coach in the A's minor league system, with stops at Southern Oregon (1999), Vancouver (2000-01) and Arizona (2002-03). In addition to his coaching duties, Owens also assumed scouting responsibilities as an area scout and was promoted to East Coast Scouting Coordinator in 2003.

A third round pick (72nd overall) by the Baltimore Orioles in the 1992 June Draft, Owens played seven seasons of minor league ball with the Baltimore (1992-96) and Houston organizations (1997-98) before joining the A's as an area scout.

A native of San Jose, Calif., Owens attended the University of Arizona, where he played both baseball and football. He was a football, basketball and baseball standout at Bellarmine College Preparatory and is a member of the school's hall of fame. Billy O makes his off-season home in Scottsdale, Ariz.

FARHAN ZAIDI

Director of Baseball Operations

Farhan Zaidi enters his seventh season with the A's, his third as director of baseball operations. His primary responsibilities include providing statistical analysis for evaluating and targeting players in the amateur draft, free agent and trade markets. He also assists on arbitration cases, minor league contracts and works closely with the coaching staff during the season in analyzing data from advance scouting reports.



Prior to joining the A's, Zaidi served as business development associate for Small World Media, the fantasy sports division of *The Sporting News* and also worked as a management consultant for the Boston Consulting Group.

Baseball Operations, continued

Zaidi, 34, earned his bachelor of science degree in economics from Massachusetts Institute of Technology in 1998 and a Ph. D in economics from the University of California, Berkeley in 2001. He currently resides in Oakland.

KEITH LIEPPMAN

Director of Player Development

Keith Lieppman begins his 41st year with the A's and 20th season as the organization's director of player development, with responsibilities in the assignment, development and evaluation of players throughout the A's farm system, which consistently ranks among the best in the game. He also coordinates field instruction for the entire minor league system.



Lieppman's gilded reputation as one of baseball's finest personnel executives was further amplified last November when he received the Sheldon "Chief" Bender Award from Minor League Baseball for "distinguished service and being instrumental in player development" during his career.

Lieppman has managed on all levels of the A's minor league system, beginning in Modesto in 1980 and most recently with the Triple-A Tacoma Tigers from 1985-87. He also managed the Licey Tigres of the Dominican Winter League in 1986. He began his baseball career in 1971 as a minor league player for the A's.

Keith is a graduate of the University of Kansas with a degree in journalism. He resides in Prescott, Ariz. with his wife, Corinne, and twins, Burke and Lauren.

ERIC KUBOTA

Director of Scouting

Eric Kubota is in his 27th season with the Athletics organization and his 10th as director of scouting.

Kubota has overseen the club's last nine drafts that have produced dozens of players who have risen to the major leagues with various clubs, including current A's Andrew Bailey (2006), Dallas Braden (2004), Trevor Cahill (2006), Brad Kilby



(2005), Cliff Pennington (2005) Landon Powell (2004), Tyson Ross (2008) and Kurt Suzuki (2004). Kubota's talents as an evaluator helped assemble the majority of the A's minor league system that has combined for a 3415-3119 (.523) record over the last nine seasons

Prior to assuming his current position, Kubota served as the club's supervisor of international scouting for three seasons, overseeing the scouting staff and player evaluations in the Dominican Republic and Venezuela.

Kubota, 46, began his baseball career in June of 1984 while he was an undergraduate at the University of California, Berkeley, spending the better part of six seasons working in the A's media relations department. In November of 1989, he joined the baseball operations staff as an assistant director of scouting, handling daily administrative duties of the scouting department, including preparation work for the Rule 4, Rule 5 and June drafts, compiling the team's prospect book and preparing statistical information.

He was elevated to Pacific Rim coordinator in November of 1996, where he acted as a liaison between the A's and Asian baseball teams in addition to his scouting duties in Northern California and Hawaii.

Eric graduated from Cal in 1986 with a bachelor of arts degree in political science. He resides in Rocklin, Calif. with his wife, Karen, and their two children.

TED POLAKOWSKI

Director of Minor League Operations

Ted Polakowski enters his 13th season as director of minor league operations and 29th in the organization. He oversees all aspects of the club's training facility in Phoenix as well as handling budgeting and purchasing responsibilities for the organization's entire minor league system. He also assists in the management of the A's baseball operation in the Dominican Republic.



Polakowski joined the A's organization in 1984 as an athletic trainer for the Idaho Falls affiliate. He also headed up training staffs in Pocatello (1985), Medford (1986-87) and with the A's team in the Arizona Rookie League (1988) before moving into administrative duties on a full time basis in 1989. He was promoted to his current position prior to the 1999 season.

A native of Somerville, N.J., Polakowski graduated from Arizona State in 1984 with a degree in health education and sports medicine. He currently resides in Mesa, Ariz. with his four children, Kimberly, Matthew, Krysta and Michael.

CHRIS PITTARO

Director of Professional Scouting

Chris Pittaro enters his 21st season in the Oakland organization, his fifth as director of professional scouting. He spent the previous six seasons as national field coordinator after serving as an area scout and national cross checker with the Athletics since 1991.



Drafted by the Detroit Tigers in the 1982 June First Year Player Draft, Pittaro made his major league debut with the Tigers in 1985, batting .242 in 28 games. He was traded to the Minnesota Twins in 1986 and spent parts of the '86 and '87 seasons on the Twins big league roster. He retired during the 1988 season.

Pittaro attended the University of North Carolina from 1980-82 before signing with the Tigers following his junior season. After he retired as a player in 1988, he enrolled in Rider College in New Jersey where he obtained a bachelor of science degree in finance in 1991, graduating Summa Cum Laude.

The 49-year old Pittaro is a native of Hamilton, N.J., where he still lives with his wife, Lisa. He has three children.

PAMELA PITTS

Director of Baseball Administration

Pamela Pitts enters her 30th season in the organization and 19th as director of baseball administration. Her responsibilities include managing the day-to-day business side of the baseball operations department, including governing all major and minor league staff contract administration, player records, waivers, payroll issues and transactions. She started her baseball career with the A's in November of 1981



as the minor league and public relations secretary. Pamela resides in Danville, Calif. with her husband, Dan Dunn.

GRADY FUSON

Special Assistant to General Manager

Grady Fuson, former Oakland Athletics' scouting director and one of the game's most respected scouts and baseball executives, returned to the A's last year as a special assistant to the general manager.



Fuson, who began his career as an area scout with Oakland in 1982, has now spent 20 seasons with the A's organization, including seven years as scouting di-

rector from 1995-2001. Prior to his current position with the Athletics, he served as vice president of scouting and player development with San Diego from 2006-09 after joining the Padres in 2005 as a special assistant to the general manager.

His first stint with the A's ended in 2002, when he joined the Texas Rangers as assistant general manager, spending three seasons in charge of the Rangers' scouting and player personnel.

Formerly the head baseball coach at the University of Puget Sound in Washington, Fuson was hired by the A's in 1982. During his tenure in Oakland, he played a prominent role in drafting such players as Eric Chavez, Tim Hudson, Mark Mulder and Barry Zito, which provided the impetus for the franchise to feature five playoff teams over a seven-year period from 2000-06.

ADMINISTRATION

JIM LEAHEY

Vice President, Sales and Marketing

Jim Leahey enters his fifth season with the Oakland Athletics as vice president, sales and marketing. He oversees the team's sales and marketing efforts, including ticket sales, premium seating sales and service, corporate partnerships, advertising, and promotions. Leahey is spearheading the organization's efforts to deliver exceptional value through an outstanding fan experience.



Prior to joining the A's, Leahey spent 14 years with Sony Corporation, working in a series of product development, marketing and general management roles. Spending time in Sony's US and global operations, he worked in Latin America as general manager and country manager of Sony Peru, and in the United States as general manager and vice president of the Peripherals and Enhancements (accessories) Group. Leahey joined the A's in December of 2006.

A native of Rhode Island, Leahey earned his bachelor's degree in economics from Brown University in 1988 and his master's in business administration from the Harvard Business School in 1993. Jim resides in Danville, Calif, with his wife, Kira, and their three children.

KEN PRIES

Vice President, Broadcasting and Communications

Celebrating his 21st season with the Athletics organization, Ken Pries was promoted to his current position of vice president, broadcasting and communications in March of 2000 after serving as the team's senior director for broadcasting and communications for the previous three years.



Pries oversees all of the A's television and radio matters, in addition to the club's community relations, public relations and Diamond Vision departments.

Pries is responsible for negotiating all of the team's broadcast agreements, which include the A's Radio Network, and television partnership with Comcast SportsNet California. The A's will televise over 145 games this year, all in High Definition.

Last season, the A's Community Fund distributed approximately \$600,000 to various projects and made donations to over 1,500 various charities throughout Northern California. The annual A's Community Fund Golf Tournament, held at the Castlewood Country Club in Pleasanton, raised more than \$125,000 and the 11th Annual Breast Cancer Awareness Day raised more than \$70,000 for the American Cancer Society and the Northern California Cancer Center. The A's 11th Annual MUG Root Beer Float Day raised over \$31,000 for the Juvenile Diabetes Research Foundation.

Prior to joining the A's organization in 1991, Pries worked seven years with KSFO radio, where he was an executive producer for A's broadcasts, as well as Stanford football and men's basketball broadcasts. Before his KSFO stint, Pries served as a sports coordinator at KNBR radio from 1979-84, where he worked on the station's broadcasts of San Francisco Giants baseball games, along with University of San Francisco and Golden State Warrior basketball games.

A native of Alameda, Calif., Pries attended San Francisco State University, where he majored in broadcast communicational arts. He resides in San Ramon, Calif. with his wife and their two children.

DAVID RINETTI

Vice President, Stadium Operations

David Rinetti enters his 31st season with the A's organization and his 11th as vice president, stadium operations.

In his current position, Rinetti coordinates event management, oversees all game day employees, including ushers, security officers, ticket takers, parking attendants and grounds crew, and assists in all construction related issues at Oakland-Alameda



County Coliseum. He is also the team's liaison with local law enforcement agencies and Major League Baseball's Security Department. In addition, Rinetti sits on the team's venue and design development committee that is responsible for developing a non-site specific prototype for a new baseball-only facility for the club.

The 46-year old Rinetti began his career with the A's in 1981, serving as stadium operations assistant, where he organized in-stadium promotions and giveaways. From 1987-93, he managed game day operations and maintenance of the A's luxury suites. In 1994, he was promoted to director of stadium operations and was elevated to vice president in March of 2000.

Rinetti also worked with Major League Baseball's Security Department at the 1995, 1998, 2007 and 2010 World Series, in addition to the 1998, 2002 and 2007 All-Star Games. He is also a member of the Major League Baseball Stadium Operations Advisory Committee.

A 1986 graduate of California State University, Hayward with a degree in business administration, Rinetti resides in Pleasanton with his wife, Adrienne.

KEITH WOLFF

Vice President, Venue Development

Keith Wolff enters his sixth year as vice president, venue development for the A's, while also retaining his position as president of Wolff Urban Development, a real estate development, acquisition and management company based in West Los Angeles and the Bay Area. In his role with the A's, he is responsible for the daily efforts in the team's quest to secure a baseball-only facility in the Bay Area.



Wolff has more than 20 years of experience within the real estate industry with an emphasis on hotel, office, industrial and retail project assets. He has an extensive background in all facets of commercial real estate, including property acquisition, entitlement, development, leasing, repositioning and disposition.

Wolff graduated magna cum laude from the University of the Pacific with a bachelor's of science degree in business administration. He received his master's degree in business administration from Harvard University in 1993.

PAUL WONG

Vice President, Finance

Paul Wong enters his 16th season with the Athletics organization and 11th as vice president, finance. He is responsible for all of the club's financial technology and telecommunications affairs, including overseeing the accounting and computer information systems departments, management of the company's annual budget and cash flow, the preparation of financial forecasts, reports and tax returns for the



company and Major League Baseball, as well as analyzing and implementing the company's technology and telecommunication requirements.

Wong joined the Athletics in January of 1996 as a controller after serving four years with KPMG Peat Marwick in Oakland as a supervising tax specialist and senior auditor and two years as an accounting analyst for Pacific Gas and Electric Company in San Francisco.

A native of the Bay Area, Wong earned his bachelor of science degree in business administration from California State University, Hayward in 1990. He currently resides in Dublin, Calif. with his wife, Trisha and son, Zachary.

FRANCHISE FACTS									
All-Time Record Philadelphia Kansas City Oakland World Championships Philadelphia Oakland American League Championships Oakland Oakland	3886-4248 829-1224 355-3280 9 5 4	West Division Championships 1 Wild Card Championships 1 Most Valuable Players 1 Cy Young Award Winners 1 Rookies of the Year 1 Managers of the Year 1 Hall of Famers 1							

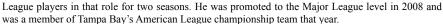
SPORTS MEDICINE STAFF

NICK PAPARESTA

Head Athletic Trainer

Nick Paparesta enters his first season as the Oakland A's head athletic trainer. He served as the Tampa Bay Rays' assistant trainer the past three seasons.

Paparesta, a native of Fort Myers, Fla., spent five years in the Rays' organization. He joined Tampa Bay in 2006 as Minor League head trainer and rehabilitation coordinator, overseeing all Minor League trainers and rehabilitation with Minor



Prior to his stint with the Rays, Paparesta worked in the Cleveland Indians organization for 11 seasons, including four years with Triple-A Buffalo. He is a graduate of Baldwin-Wallace College in Berea, Ohio, and holds certifications by the National Athletic Trainers' Association (NATA) and National Strength and Conditioning Association (NSCA).

WALT HORN

Assistant Athletic Trainer

Walt Horn returns for his fourth season as assistant athletic trainer for the A's. Horn began his professional baseball career with the A's in 1978 after graduating from Boise State University in December of 1977. He served as the club's Double A athletic trainer for six seasons, all in the Eastern League before being promoted to the Triple A club for the 1984 season. He remained with the A's Triple-A affili-



ates in Tacoma, Edmonton, Vancouver and Sacramento over the next 24 seasons in the Pacific Coast League. Walt earned Pacific Coast League Athletic Trainer of the Year four times during that period (1992, '96, '02 and '04). He was also the athletic trainer for two All-Star games (1993 and 2005). An Idaho native, Horn now resides with his wife, Stacy, in Mesa, Ariz. during the off season. They have two children, Kassandra and Cameron.

BRIAN SCHULMAN

Assistant Athletic Trainer

Brian Schulman enters his first season as an assistant athletic trainer with the A's after previously serving seven years at the University of California, Berkeley. At Cal, Schulman held the post of assistant athletic trainer from 2004-08 before being promoted to rehabilitation coordinator in 2009. During his stint as assistant athletic trainer, he oversaw the sports of baseball, men's water polo and women's soccer.



Schulman also served previous internships with the San Francisco 49ers in 2003-04 and the Los Angeles Dodgers in 2000, as well as being a graduate assistant trainer at Fresno State in 2001-03. He holds a bachelor's degree in political science from UC Santa Barbara (2001) and a Masters in kinesiology from Fresno State (2003).

BOB ALEJO

Director of Strength and Conditioning

With nearly 30 years of coaching experience, Bob Alejo returned to the Oakland A's in 2009 for a second stint as the Director of Strength and Conditioning. Previously, he served in a similar capacity from 1993-2001. In his role, he is responsible for all aspects of the organization's year-round physical preparation at both the major league and minor league levels. Prior to rejoining the A's in 2009, Bob was



the Director of Strength and Conditioning at UC Santa Barbara from 2005-2008 during which time he was also a member of the 2008 U.S. Olympic Team as strength and conditioning coach for the Gold medal-winning men's beach volleyball team of Todd Rogers and Phil Dalhausser. From 1984-1993,

Alejo was the strength and conditioning coach at UCLA where he worked with 23 men's and women's teams. During his tenure in Westwood, the Bruins racked up 25 national championships and produced more than 100 All-Americans. An accomplished lecturer and author, Alejo is a Certified Strength and Conditioning Specialist (through the National Strength and Conditioning Association's Certification Commission) and holds the advanced NSCA Registered Strength and Conditioning Coach distinction. He has also been elected to three halls of fame: Chico State Athletics, Chico State Baseball (inaugural inductee) and the Chico Professional Baseball "Legends of the Diamond."

OZZIE LYLES

Major League Massage Therapist

Ozzie Lyles enters his third season as the Oakland A's team massage therapist. He previously worked several years with many professional athletes, while also studying and practicing sport and medical massage since 1992. He was employed at Oakbay Chiropractic in Oakland from 2004-09 under the Oakland Raiders' team orthopedic surgeon, Dr. Warren Strudwick, and also has worked for Dr. Steve



Isono, the Olympic and track and field orthopedic physician, in Emeryville. The Oakland, Calif. native also worked at Club One in Oakland.

LARRY DAVIS

Coordinator of Medical Services

Larry Davis begins his 39th season with the A's organization and fourth as coordinator of medical services. He oversees and administrates all health and injury issues throughout the organization. Before his current post, Davis served 10 seasons (1998-2007) as the A's head trainer and 14 previous years (1984-97) as an assistant trainer for the big league club. A native of Tucson, Ariz., Davis attended the Uni-



versity of Arizona where he majored in physical education. He began his baseball career in 1973 as the head trainer, traveling secretary and equipment manager of the Tucson Toros, then Oakland's Triple-A affiliate. He remained in that capacity for 11 seasons as the affiliate moved to San Jose, Vancouver, Ogden and Tacoma. Larry makes his home in Mesa, Ariz. with his wife, Suzi.

THE A'S ELEPHANT

After helping form the American League in 1901, New York Giants manager John McGraw dismissed the A's with contempt by calling them "The White Elephants," implying Connie Mack should not by allowed to spend money without supervision. Mack defiantly adopted the White Elephant as the team insignia and in 1902, the Athletics won their first American League pennant.

The White Elephant remained the team's mascot and later that decade, made its first appearance on the A's team sweaters. In 1918, the Elephant saw its first game action when Mack had the pachyderm symbol (in blue with a white "A" inside) placed on the left sleeve of every player.

By 1920, Mack had fully adopted the Elephant as the team's symbol. The traditional "A" on front of the team's jersey was replaced by a blue elephant logo. After a few poor seasons, Mack decided change was in order. So, in 1924, the blue elephant was replaced by the traditional white elephant on the team's jersey and the A's played better ball for the next few years.

In 1928, Mack decided the elephant had worn out its brief welcome on the A's jersey fronts and replaced the logo with the familiar "A" on the uniform. The A's went on to win two World Championships and an AL crown in the next three years, although the resurgence was probably due more to the additions of Foxx, Simmons, Grove and Cochrane than the elephant's absence.

That was the last year for the elephant on the A's uniform until 1955, when the A's, now in Kansas City, added the patch to their uniform sleeves. However, when Charlie Finely purchased the team in the early 1960's, the elephant was once again sent packing and replaced by, of all animals, a mule.

Prior to the 1988 season, the A's brought back a new, more aggressive A's Elephant. In 1995, the traditional A's elephant was reincorporated into many of the team's promotional items and publications and is now a prominent feature on the A's uniform.

CLUBHOUSE AND STAFF

MICKEY MORABITO

Director of Team Travel

Mickey Morabito enters his 32nd season as the Athletics' director of team travel. He is responsible for arranging the transportation and accommodations of the team during spring training and the regular season, with additional responsibilities in spring training scheduling, payroll and ticketing. He has the second longest tenure with one club among active major league traveling secretaries. Morabito's career in



professional baseball spans four decades, dating back to 1970 when he served as a batboy for the New York Yankees. He worked in the Yankees public relations department for seven seasons, working as an assistant from 1974-76 before taking over the director's duties in 1977. While with the Yankees, he managed the club's media relations efforts during the club's back-to-back World Championship seasons of 1977 and '78. Morabito joined the Athletics organization in the spring of 1980, handling dual roles as the club's director of public relations and traveling secretary. During his long career, he has been a part of six World Series teams, three with the A's and three with the Yankees. A native of Brooklyn, NY, Morabito attended Lafayette High School in Brooklyn and later earned his bachelor of arts degree in physical education from Hunter College in New York City. A fan of Frank Sinatra, Dean Martin, fine dining and hockey, Mickey makes his home in Alameda and Manhattan Beach with his wife Barbara.

STEVE VUCINICH

Equipment Manager

A fixture in the A's organization ever since the club moved to Oakland in 1968, Steve Vucinich enters his 18th season as the club's equipment manager after serving as the visiting clubhouse manager from 1974-93. An Oakland native, Vucinich joined the A's organization as a ball boy in 1968 when the franchise relocated from Kansas City. From 1969-73, he served as an assistant in the home clubhouse before



being named visiting clubhouse manager in 1974. Vucinich is a past president of the Major League Baseball Equipment Manager's Association and currently serves on the MLBMA's board of directors and as well as the advisory committee for Major League Baseball Properties. Vucinich graduated from St. Joseph's High School in Alameda and Chabot College in Hayward. An avid golfer, he makes his offseason home in Scottsdale with his wife, Valerie, and daughter, Kayla.

MIKE THALBLUM

Visiting Clubhouse Manager

The 2010 season marks Mike Thalblum's 31st season in the A's organization and his 18th as the visiting clubhouse manager. He began his baseball career when he was 13 years old, serving as a clubhouse assistant in the team's spring training clubhouse in Phoenix. In 1985, Thalblum relocated to Oakland to work in the visiting clubhouse with Steve Vucinich and then in 1992, moved across the hall to the home side where he worked with the late Frank Ciensczyk for two seasons. In 1994, he



LONGEST TENURE AMONG TRAVELING SECRETARIES WITH CURRENT CLUB

- 38 Mike Seghi, CLE
- 32 Mickey Morabito, OAK
- 31 Bill Acree, ATL
- 31 C.J. Cherre, STL
- 27 Barry Watters, HOU

LONGEST TENURED CLUBHOUSE PERSONNEL

- 54 Mike Murphy, SF
- 50 Jim Tyler, BAL
- 44 Steve Vucinich, OAK
- 41 Brian Prilaman, SD
- 35 Jeff Ross, TOR

assumed his current position as the visiting clubhouse manager. A native of Scottsdale, Ariz., Mikey and his wife, Janine, make their home in Dublin, Calif. with their son, Stewart Robert, who is named after former A's pitchers Dave Stewart and Bob Welch; and Jonathon David.

BRIAN DAVIS

Assistant Equipment Manager

Brian Davis, who first joined the Oakland A's as a batboy in 1991, is entering his 17th season as the club's assistant equipment manager. He is responsible for assisting Steve Vucinich in the day-to-day operation of the clubhouse, ranging from all equipment needs and meal planning, to occasionally travelling with the team on road trips. A native of Newark Calif., Davis is a graduate of Placer High School in



Auburn Calif. and later attended both Chico State and Cal State Hayward. He is married and lives with his wife, Pam, and their two children—son, Owen, and daughter, Sophia—in Goodyear, Ariz.

CLAY WOOD

Head Groundskeeper

The 2010 season marks Clay Wood's 17th season as the head groundskeeper of the Oakland-Alameda County Coliseum and his 22nd in the Athletics organization. Under his direction, the Coliseum's playing surface is considered by players to be among the best in the major leagues. Clay joined the A's organization in May of 1989 as part of the club's spring training field maintenance team. A native of Fort



Worth, Tex., Wood earned his bachelor of science degree in marketing from Arizona State University. Woody and his wife, Lisa, make their home in Danville, Calif. with their son, Tyler, and daughter, Katie.

MEDICAL CONSULTANTS



Allan Pont, M.D. Team Physician



Elliott Schwartz, M.D.
Internal Medicine



Jon Dickinson, M.D. Team Orthopedist



Will Workman, M.D. Team Orthopedist

ADDITIONAL CLUBHOUSE STAFF



Cliffy Clavin Clubhouse Assistant



William Angel Clubhouse Assistant



Adam Rhoden Video Coordinator



Matt Weiss Umpire/Clubhouse Assistant



Casey Chavez Bullpen Catcher



2011 ATHLETICS

MANAGER

Robert Paul Melvin

Named as A's interim manager, June 9, 2011

Birthdate: October 28, 1961

Birthplace/Resides: Palo Alto, California / New York, New York

Contract Status: Signed through 2011

Bob Melvin was named interim manager of the A's for the remainder of the 2011 season June 9. He replaced Bob Geren, who compiled a 334-376 (.470) record in four-plus seasons as manager. Melvin has a record of 493-508 (.493) in seven previous seasons as a Major League manager with the Seattle Mariners (2003-04) and Arizona Diamondbacks (2005-09). He is the 29th manager in franchise history and the 17th in Oakland history.

In his previous managerial stint, he guided Arizona to a 337-340 (.498) record in four-plus seasons. He was named manager of the D-backs Nov. 5, 2004 and led the club to a 77-85 mark in his first season, a 26-game turnaround from a franchise-worst 51-111 mark in 2004. After a 76-86 finish in 2006, Melvin was named National League Manager of the Year by the BBWAA in 2007 after guiding Arizona to a league-best 90-72 record. He also earned NL Manager of the Year honors from *The Sporting News* and the Negro League Baseball Museum's C.I. Taylor Legacy Award. The Diamondbacks followed up their NL West title with a second place finish in 2008, finishing 82-80. Melvin became the winningest manager in Arizona history that season when he earned his 304th win Aug. 14, surpassing Bob Brenly. He was ejected from a game twice during the 2008 season and has 19 career ejections as a manager. Melvin was relieved of his duties as D-backs manager May 8, 2009 after a 12-17 start.

Prior to being named A's manager, Melvin had rejoined the Diamondbacks as a special baseball advisor to President & CEO Derrick Hall in May of 2011, assisting the baseball operations department and other business divisions of the organization. He was a professional scout for the New York Mets in 2010.

Melvin began his managerial career in 2003 and guided to the Mariners to a 93-69 record in his rookie campaign, shattering the team record for wins by a first-year Mariners manager set by Lou Piniella in 1993 (82-80). His 93 wins also tied for the 15th-most by any rookie manager in Major League history. The Mariners then fell to 63-99 in 2004 and he left Seattle with a 156-168 (.481) record in two seasons.

Melvin began his coaching career as Manager Phil Garner's bench coach from 1999-2000, first with the Brewers in 1999 and then in 2000 with the Tigers. While with the Brewers, he also managed the Maryvale team in the Arizona Fall League in 1999. He then served as Bob Brenly's bench coach with the D-backs from 2001-02 when the club won back-to-back NL West titles and the World Series in 2001. Prior to those bench coach roles, he spent three seasons with Milwaukee in various capacities, serving as a scout in 1996, roving instructor in 1997 and as assistant to General Manager Sal Bando in 1998.

10-year Major League veteran, Melvin's playing career included stops in Detroit (1985), San Francisco (1986-88), (1989-91),Kansas City (1992), Boston New York-AL (1993),(1994) and Chicago-AL (1994). He posted a .233 batting average with 35 home runs and 212 RBI while playing in 692 games.

OAKLAND A'S IN-SEASON MANAGERIAL CHANGES

Manager	Replaced	Date	Record Before	Record After
John McNamara	Hank Bauer	Sept. 19, 1969	80-69 (.537)	8-5 (.615)
Bobby Winkles	Jack McKeon	June 10, 1977	26-27 (.491)	37-71 (.343)
Jack McKeon	Bobby Winkles	May 23, 1978	24-15 (.615)	45-78 (366)
Jackie Moore	Steve Boros	May 25, 1984	20-24 (455)	57-61 (.483)
*Jeff Newman	Jackie Moore	June 26, 1986	29-44 (.397)	2-8 (.200)
Tony La Russa	Jeff Newman	July 7, 1986	31-52* (.373)	45-34 (.570)
Bob Melvin	Bob Geren	June 9, 2011	27-36 (.429)	

*Newman was named interim manager; record before for La Russa is combined mark of Moore and Newman

The former catcher was drafted by Detroit as its first choice in the secondary phase of the 1981 January draft and hit .220 in 41 games in his rookie season of 1985. Melvin spent the next three seasons sharing the catching duties with Bob Brenly for the Giants and hit a career-high 11 home runs in 1987. After three seasons in Baltimore, he batted a career-high .314 in 32 games with Kansas City in 1992.

Melvin graduated from Menlo-Atherton High School in Menlo Park, Calif. in 1979 and later attended and played baseball at the University of California in Berkeley. He and his wife, Kelly, reside in Lower Manhattan, NY. Their daughter, Alexi, is a recent graduate of the prestigious Lee Strasberg Theater & Film Institute in New York.

	MANAGERIAL RECORD									
Year	Club	League	Class	W-L	Pos.					
2003	SEATTLE	American	Majors	93-69	2nd / West					
2004	SEATTLE	American	Majors	63-99	4th / West					
2005	ARIZONA	National	Majors	77-85	2nd / West					
2006	ARIZONA	National	Majors	76-86	4th / West					
2007	ARIZONA	National	Majors	90-72	1st / West					
2008	ARIZONA	National	Majors	82-80	2nd / West					
2009	ARIZONA	National	Majors	12-17	4th / West					
	Major League To	otals	•	493-508						

MAJOR LEAGUE RECORD									
	AVG.	G	AB	R	Н	2B	3B	HR	RBI
TOTALS	.233	692	1955	174	456	85	6	35	212

		Α	THLET	ICS N	MANAGERS
Manager	Years	W	L	Pct.	Notes
Connie Mack	1901-50	3627	3891	.482	9 AL Pennants, 5 World Championships
Jimmie Dykes	1951-53	208	254	.450	
Eddie Joost	1954	51	103	.331	
Lou Boudreau	1955-57	151	260	.367	
Harry Craft	1957-59	162	196	.453	
Bob Elliot	1960	58	96	.377	
Joe Gordon	1961	26	33	.441	
Hank Bauer	1961-62, 69	187	226	.453	
Ed Lopat	1963-64	90	124	.421	
Mel McGaha	1964-65	45	91	.331	
Haywood Sullivan	1965	54	82	.397	
Alvin Dark	1966-67, 74-75	314	291	.519	2 AL West Titles, 1 AL Pennant, 1 World Championship
Luke Appling	1967	10	30	.250	
Bob Kennedy	1968	82	80	.506	
John McNamara	1969-70	97	78	.554	
Dick Williams	1971-73	288	190	.603	3 AL West Titles, 2 AL Pennants, 2 World Championship
Chuck Tanner	1976	87	74	.540	
Jack McKeon	1977,78	71	105	.403	Started 1977 season, finished 1978
Bobby Winkles	1977-78	61	86	.415	Finished 1977 season, started 1978
Jim Marshall	1979	54	108	.333	
Billy Martin	1980-82	215	218	.497	1 AL West Title
Steve Boros	1983-84	94	112	.456	
Jackie Moore	1984-86	163	190	.462	
Jeff Newman	1986	2	8	.200	Interim Manager
Tony La Russa	1986-1995	798	673	.542	4 AL West Titles, 3 AL Pennants, 1 World Championship
Art Howe	1996-2002	600	533	.530	2 AL West Titles, 1 AL Wild Card
Ken Macha	2003-06	368	280	.568	2 AL West Titles
Bob Geren	2007-11	334	376	.470	

BOB GEREN

17

MANAGER

Robert Peter Geren

Named as A's bullpen coach, November 13, 2002

Named as A's manager, November 17, 2006

Birthdate: September 22, 1961

Birthplace/Resides: San Diego, California / Danville, California

Contract Status: Signed through 2011



Bob Geren has compiled a 307-340 (.474) record in four seasons as manager of the Oakland A's. He was named the 28th manager in franchise history and the 17th in Oakland history on Nov. 17, 2006.

Geren guided Oakland to an 81-81 record and second-place finish in the American League West in 2010 after posting losing seasons in each of his first three years at the helm. He was also named to the coaching staff for the American League All-Star team last year. The A's used the disabled 23 times in 2010, which was second most in Oakland history, and the 23 players combined to miss an Oakland record 1,397 games. After employing an Oakland-record 54 players and tying the club record by using the disabled list 22 times in 2007 en route to a 76-86 record, the A's utilized 51 players in 2008 and set a new Oakland record by using the DL 25 times while finishing 75-86. The A's utilized 51 players again in 2009 and used the DL 17 times in a 75-87 season. Oakland has now used the DL 87 times during Geren's four seasons as manager – a total surpassed only by the Texas Rangers (98) – and has employed 129 different players.

Geren has been a member of the A's coaching staff for the last eight seasons, serving as the club's bench coach in 2006 after spending the previous three seasons as bullpen coach. He joined the A's organization in 1999 as manager of Single-A Modesto and spent the next three seasons (2000-02) at the

helm of the Triple-A Sacramento River Cats. He also managed in the Boston Red Sox farm system for three seasons, guiding Utica of the New York-Penn League in 1995, the Red Sox Gulf Coast League team in 1996 and Sarasota of the Florida State League in 1998. His seven-year managerial record on the minor league level is 452-390, including a 319-253 record in the A's system.

He gained further managerial experience in the 2005 off-season, leading Escogido in the Dominican Winter League.

Geren was named the California League's Manager of the Year in 1999 after his Modesto club finished 88-52 and won both halves in the Northern Division of the California League. He then led Triple-A Sacramento to consecutive first place finishes in the Southern Division of the Pacific Coast League, as the River Cats posted a 90-54 record in 2000 and 75-69 mark in 2001.

A former catcher, Geren's professional playing career spanned 15 seasons, including five years in the major leagues with the New York Yankees and San Diego Padres. Originally a first round pick of the Padres in 1979, Geren was traded to the St. Louis organization prior to making his major league debut with the Yankees in 1988. He played four seasons with New York from 1988-91 and enjoyed his best season in 1989 when he batted .288 and hit a career high nine home runs. After spending the 1992 season in Boston's minor league system, Geren finished his playing career with San Diego in 1993. He owns a .233 career batting average in 307 Major League games.

A native of San Diego, Geren attended Clairemont High School. Bob and his wife, Pam, reside in Danville with their sons, Brett and Bobby. Bobby was drafted by the A's in the 36th round of the 2010 First-Year Player draft but did not sign and now attends Princeton University.

	MANAGERIAL RECORD									
Year	Club	League	Class	W-L	Pos.					
1995	Utica	New York-Penn	Rookie	33-40	5th / Pickney					
1996	GCL Red Sox	Gulf Coast	Rookie	24-36	4th / Western					
1998	Sarasota	Florida State	Single-A	76-61	3rd / Western					
1999	Modesto	California	Single-A	88-52	1st / North					
2000	Sacramento	Pacific Coast	Triple-A	90-54	1st / Southern					
2001	Sacramento	Pacific Coast	Triple-A	75-69	1st / Southern					
2002	Sacramento	Pacific Coast	Triple-A	66-78	3rd / Southern					
2007	OAKLAND	American	Majors	76-86	3rd / West					
2008	OAKLAND	American	Majors	75-86	3rd / West					
2009	OAKLAND	American	Majors	75-87	4th / West					
2010	OAKLAND	American	Majors	81-81	2nd / West					
	Major League Tota	ale	•	307-340						

Major League Totals Minor League Totals

MAJOR LEAGUE RECORD									
	AVG.	G	AB	R	Н	2B	3B	HR	RBI
TOTALS	.233	307	765	62	178	21	1	22	76

MIKE GALLEGO

THIRD BASE COACH

Michael Anthony Gallego

Named A's third base coach, October 22, 2008

Birthdate: October 31, 1960

Birthplace/Resides: Whittier, California / Phoenix, Arizona

3

452-390

Mike Gallego completed his second season as the A's third base coach in 2010, but it was his 14th season in the Oakland organization, which includes 12 years as a player.

Gallego joined the A's from the Colorado Rockies organization, where he spent nine seasons, including four as third base and infield coach on Clint Hurdle's major league staff, including a storybook 2007 season when they won the National League Pennant. Under his tutelage, the Rockies set a major


Coaches, continued

league record for fielding percentage with a mark of .98925 in 2007. Shortstop Troy Tulowitzki led major league shortstops with a .987 fielding percentage that year and Todd Helton topped all National League first baseman with a .999 fielding percentage. Gallego joined the Rockies organization as a roving infield coordinator in 2000, a position he held until joining the major league coaching staff May 1, 2002. He returned to his minor league duties in 2003-04, before rejoining the major league staff in 2005. Gallego began his coaching career as Boston's minor league infield instructor in 1999.

Gallego's professional career began when the A's drafted him in the second round of the 1981 June draft out of UCLA. He made his major league debut with Oakland in 1985 and spent 13 seasons in the majors with Oakland (1985-91, 95), the New York Yankees (1992-94) and St. Louis Cardinals (1996-97). He is a .239 career hitter with 42 home runs and 282 RBI in 1111 games, including .232 in 772 games with the A's. A valuable utility infielder, he played in three straight postseasons with Oakland from 1988-90 and was a member of the 1989 World Champion A's. In 1993, he won the Good Guy Award from the New York Press Photographer's Association and New York Baseball Writers after enjoying his best season, batting .283 with 10 home runs and 54 RBI.

A native of Whittier, Calif., Gallego graduated from St. Paul High School (Santa Fe Springs, Calif.) and attended UCLA for three years before being drafted by the A's. He and his wife, Caryn, have twin sons, Nicholas and Joseph (12/29/88) and a daughter, Allison (12/12/90), and reside in Phoenix, Ariz.

MAJOR LEAGUE RECORD									
	AVG.	G	AB	R	Н	2B	3B	HR	RBI
TOTALS	.239	1111	2931	374	700	111	12	42	282



Gerald Perry returns to Oakland in 2011 as the club's new hitting coach, a position he previously held with the A's in 2006.

Perry, hitting coach for Boston's Triple-A affiliate in Pawtucket last season, began his major league coaching career in Seattle under Manager Lou Piniella in 2000. During his three seasons there, the Mariners reeled off a 300-186 record (.617), including a 116-win playoff season in 2001 that set an American League record and tied the Major League mark (1906 Chicago Cubs) for most victories in a season. Perry, who enters his 28th season in professional baseball this spring, has also served as hitting coach with Pittsburgh (2003-05), Oakland and the Cubs (2007-09).

During the 10 major league seasons as a hitting coach, his teams have advanced to the playoffs five times, including Mariners teams that played in the ALCS Series in 2000 and 2001, and the 2006 A's club that also appeared in the ALCS.

In his second stint as hitting coach with Piniella, his 2008 Cubs ranked second in the National League in batting average (.278) and paced the NL in runs scored (855). The average was the franchise's highest mark in 71 years. That 2008 Chicago club also finished first in the National League and second in the majors with 636 walks. It marked the fifth time in which Perry helped an offense rank first or second in the league in walks (also 2000-02 with Seattle and 2006 with Oakland).

During his three-year stay in Seattle, the Mariners led the majors in on-base percentage (.357) and walks (2018), and paced the American League in batting average (.278) and runs scored (2648).

Besides last season, Perry previously spent three years in the Boston organization as a minor league hitting coach with Single-A Michigan (1997) and Triple-A Pawtucket (1998), and was the club's minor league hitting coordinator in 1999.

Originally an 11th round selection by Atlanta in the 1978 Draft, Perry played parts of 13 major league seasons with the Braves (1983-89), Kansas City Royals (1990) and St. Louis Cardinals (1991-95). A .265 lifetime hitter with 59 home runs and 396 RBI in 1,193 games, the Savannah, Ga. native was named to the National League All-Star Team in 1988 when he batted .300 with 29 doubles, eight homers, 74 RBI and 29 stolen bases for the Braves. The previous season, 1987, he set an Atlanta record with 42 stolen bases, the most by a full-time Major League first baseman since Rod Carew swiped 49 with Minnesota in 1976. When he finished his career in St. Louis, he left as the Cardinals' all-time leader in pinch hits (70).

Perry is a 1978 graduate of H.E. McCracken High School in Buffton, S.C. He and his wife, Tara, have three children, Portia, Falon and Gerald Jr.

MAJOR LEAGUE RECORD									
	AVG.	G	AB	R	Н	2B	3B	HR	RBI
TOTALS	.265	1193	3144	383	832	150	11	59	396



Rick Rodriguez begins his first season on the A's coaching staff as bullpen coach but it is his 27th year in the Athletics organization. His tenure includes seven seasons as a player and 19 as a minor league coach.

Rodriguez has spent 10 of the previous 11 seasons (2000-02, 04-10) as the pitching coach at Triple-A Sacramento. The one exception was in 2003 when he managed the A's Single-A affiliate at Modesto to a 74-66 record and postseason appearance. Rodriguez' first coaching assignment came in 1992 with the A's affiliate at Scottsdale in the Arizona Rookie League. He spent the next two seasons with Southern Oregon of the Northwest League and also coached five seasons at Modesto from 1995-

Rodriguez was originally selected by Oakland in the second round of the 1981 June draft and spent seven seasons with the A's organization, including two in the majors with Oakland. He went 1-2 with a 6.61 ERA in three starts in 1986 and 1-0 with a 2.96 ERA in 15 relief appearances in 1987. Rodriguez also pitched for Cleveland (1988) and San Francisco (1990) in his big league career and compiled a 3-4 record and 5.73 ERA in 31 games, including eight starts. His playing career concluded in 1991 when he made three appearances for Triple-A Phoenix in the Giants' farm system.

An East Bay native, Rodriguez was born in Oakland and graduated from Castro Valley High School in 1978. He attended Chabot Junior College in Hayward and the University of California, Riverside.

Rodriguez currently resides in Folsom, Calif.

MAJOR LEAGUE RECORD										
	W	L	ERA	G	IP	н	R	ER	ВВ	so
TOTALS	3	4	5.73	31	77.0	97	51	49	41	22

RON ROMANICK

PITCHING COACH

Ronald James Romanick

Named A's bullpen coach, October 16, 2007

Named A's pitching coach, November 1, 2010

Birthdate: November 6, 1960

Birthplace/Resides: Burley, Idaho / Fountain Hills, Arizona

Ron Romanick begins his first season as the A's pitching coach in 2011 after spending three seasons on the A's major league coaching staff as bullpen coach.

Romanick joined the A's coaching staff in 2008 and assisted former pitching coach Curt Young in developing one of the best young pitching staffs in baseball over the past three seasons. During that three-year period, the A's have posted the best earned run average (3.95) and fewest home runs (444) in the American League, and ranked second in the AL in both shutouts (34) and lowest opponents' batting average (.254).

Romanick joined the Oakland organization in 1999 as the A's minor league roving pitching instructor and spent nine seasons in that role. He also served as a pitching coordinator in the Seattle Mariners organization for seven seasons (1992-98).

Romanick's major league career spanned three seasons (1984-86) with the California Angels, compiling a career record of 31-29 and a 4.24 ERA in 82 appearances, all starts. He made 33 starts for the Angels as a rookie in 1984 and posted a 12-12 record and a 3.76 ERA. Romanick followed up his rookie season with a 14-9 showing in 1985. After going 5-8 in 1986, he was traded to the New York Yankees organization and spent the 1987 season with Triple-A Columbus. He retired in 1988 after spending one year in the Milwaukee farm system.

Romanick pitched at Arizona State before being drafted by the Angels in the first round of the Secondary Phase of the 1981 January Draft.

A native of Bellevue, Wash., Ron makes his off-season home in Fountain Hills, Ariz.

MAJOR LEAGUE RECORD										
	W	L	ERA	G	IP	Н	R	ER	ВВ	so
TOTALS	31	29	4.24	82	531.0	574	276	250	167	189

JOEL SKINNER

BENCH COACH

Joel Patrick Skinner

Named A's bench coach, October 20, 2010

Birthdate: February 21, 1961

Birthplace/Resides: La Jolla, California / La Jolla, California

Joel Skinner, who previously served nine seasons (2001-09) on the Cleveland Indians' coaching staff, begins his first season as the A's bench coach in 2011.

Skinner, who managed Cleveland's Double-A affiliate Akron to a 71-71 record last season, served on the Indians' major league staff for nine years, including the 2001 and 2007 clubs that advanced to the postseason. The La Jolla, Calif. native was named third base coach in 2001 and held that position for parts of eight seasons (2001-05, 2007-09). He was named interim manager of the Indians midway through the 2002 season, posting a 35-41 record after replacing Charlie Manuel. Skinner also served as bench coach for Cleveland during the 2006 campaign.



37



Son of former major league outfielder Bob Skinner, who played 12 seasons with Pittsburgh, Cincinnati and St. Louis, Skinner played 15 seasons in professional baseball prior to his coaching career, including nine years on the big-league level with the Chicago White Sox (1983-86), New York Yankees (1986-88) and Indians (1989-91). He registered a .228 batting average with 17 home runs and 136 RBI in 564 career games.

He was the youngest (41) manager in the majors the second half of the 2002 season, as he and his father (Phillies, 1968-69; Padres, 1977) became only the second father/son managerial tandem in Major League Baseball history. The elder Skinner played in three All-Star Games and was a member of the 1960 World Series championship Pirates team.

He logged seven seasons as a minor league manager, including three years in Akron (1998-99, 2010), and has notched a career winning percentage of .562 (519-404). Skinner guided five of his minor teams to the playoffs, earning Minor League Manager of the Year awards from *Baseball America* and *The Sporting News* after guiding Triple-A Buffalo to the International League championship in 2000. He also served as a coach on Team USA at the 2000 Futures Game. In 1998, he was named *USA Today Baseball Weekly*'s "Manager of the Year" with Akron, and earned additional "Manager of the Year" honors in 1997 while at Kinston (Carolina League) and in 1995 with Watertown (New York-Penn League) after leading the Indians' Single-A teams to league titles. He spent the 1994 season as a roving catching instructor after retiring during the season.

Skinner was originally selected by the Pittsburgh Pirates in the 36th round of the 1979 Draft and was later picked by the Chicago White Sox in the 1982 Compensation Draft. The former catcher spent the last three seasons of his playing career (1992-94) battling back from right shoulder surgery after the 1991 season.

The La Jolla, Calif. native played baseball and water polo at Mission Bay (Calif.) High School. He and his wife, Jennifer, have three daughters, Kate, Erin and Tara, and one son, Cameron.

MAJOR LEAGUE RECORD									
	AVG.	G	AB	R	Н	2B	3B	HR	RBI
TOTALS	.228	564	1441	119	329	62	3	17	136

Year	Bench	Pitching	Hitting	Third Base	First Base	Bullpen
010	Tye Waller	Curt Young	Jim Skaalen	Mike Gallego	Todd Steverson	Ron Romanick
2009	Tye Waller	Curt Young	Jim Skaalen	Mike Gallego	Todd Steverson	Ron Romanick
2008	Don Wakamatsu	Curt Young	Ty Van Burkleo	DeFrancesco/Waller	Waller/DeFrancesco	Ron Romanick
2007	Bob Schaefer	Curt Young	Ty Van Burkelo	Rene Lachemann	Tye Waller	Brad Fischer
2006	Bob Geren	Curt Young	Gerald Perry	Ron Washington	Rene Lachemann	Brad Fischer
2005	Rene Lachemann	Curt Young	Dave Hudgens	Ron Washington	Brad Fischer	Bob Geren
2004	Chris Speier	Curt Young	Dave Hudgens	Ron Washington	Brad Fischer	Bob Geren
2003	Terry Francona	Rick Peterson	Bosley/Hudgens	Ron Washington	Brad Fischer	Bob Geren
2002	Ken Macha	Rick Peterson	Thad Bosley	Ron Washington	Mike Quade	Brad Fischer
2001	Ken Macha	Rick Peterson	Thad Bosley	Ron Washington	Mike Quade	Brad Fischer
2000	Ken Macha	Rick Peterson	Thad Bosley	Ron Washington	Mike Quade	Brad Fischer
1999	Ken Macha	Rick Peterson	Dave Hudgens	Ron Washington	Thad Bosley	Brad Fischer
1998	Duffy Dyer	Bob Cluck	Denny Walling	Ron Washington	Gary Jones	Brad Fischer
1997	Duffy Dyer	Bob Cluck	Denny Walling	Ron Washington	Brad Fischer	Bob Alejo
1996	_	Bob Cluck	Denny Walling	Duffy Dyer	Ron Washington	Brad Fischer
1995	*Carney Lansford	Dave Duncan	Jim Lefebvre	Tommie Reynolds	Dave McKay	Art Kusnyer
1994	*Carney Lansford	Dave Duncan	Jim Lefebvre	Tommie Reynolds	Dave McKay	Art Kusnyer
1993	_	Dave Duncan	Greg Luzinski	Tommie Reynolds	Dave McKay	Art Kusnyer
1992	Tommie Reynolds	Dave Duncan	Doug Rader	Rene Lachemann	Dave McKay	Art Kusnyer
1991	Tommie Reynolds	Dave Duncan	Rick Burleson	Rene Lachemann	Dave McKay	Art Kusnyer
1990	Tommie Reynolds	Dave Duncan	Merv Rettenmund	Rene Lachemann	Dave McKay	Art Kusnyer
1989	Tommie Reynolds	Dave Duncan	Merv Rettenmund	Rene Lachemann	Dave McKay	Art Kusnyer

TYE WALLER

FIRST BASE COACH

Elliott Tyrone Waller


Named A's first base coach, December 21, 2006

Named A's bench coach, December 22, 2008

Named A's first base coach, October 20, 2010

Birthdate: March 14, 1957

Birthplace/Resides: Fresno, California / San Diego, California



Tye Waller returns to the first base coaching box in 2011 after spending the previous two seasons as bench coach. He was the A's first base coach in 2007 and split his duties between first base and third base in 2008. The 2010 season was Waller's fourth on the A's coaching staff and his sixth on a major league staff, as he was San Diego's bullpen coach in 1995 and first base coach in 2006.

Waller spent 19 years in the Padres organization, beginning in 1988 as a coach with the Padres rookie-level club in Spokane, Wash. He then served as the club's minor league outfield and base running instructor from 1989-93 before taking over the managerial duties at Spokane for the 1994 season. Following his one-year stint on the major league staff in 1995, Waller served as San Diego's coordinator of minor league instruction from 1997-99 and as director of player development from 2000-05.

Selected by the St. Louis Cardinals in the fourth round of the 1977 First-Year Player Draft, Waller played 11 seasons professionally, including parts of four seasons in the majors. In his first season of professional ball, he batted .320 for Calgary and led the Pioneer League in hits, runs and RBI on his way to league MVP honors. He made his major league debut with the Cardinals in 1980 and appeared in five games for the Redbirds. He was traded to the Chicago Cubs in the off-season to complete a deal that sent Leon Durham and Ken Reitz to the Cubs for Bruce Sutter. He appeared in 30 games for the Cubs in 1981 and finished the season batting .268 with three home runs and 13 RBI. Waller was traded to the White Sox in December of 1982 and signed a free agent contract with the Astros in 1983. He appeared in 11 games for the Astros in 1987, his last season of professional ball.

A native of Fresno, Calif., Waller graduated from Hoover High School and attended San Diego City College for two years. Tye makes his off-season home in San Diego with his wife, Cynthia. The couple has four children—Elliott and triplets Todd, Terrence and Tiffany.

MAJOR LEAGUE RECORD									
	AVG.	G	AB	R	Н	2B	3B	HR	RBI
TOTALS	.236	63	110	18	26	3	1	3	14

A'S BIRTHDAY CALENDAR									
February 1 Brett Anderson 23 15 Fautino De Los Santos 25 17 Josh Willingham 32 20 Ryan Sweeney 26 21 Joel Skinner 50	22 Eric Sogard 2 31 Andrew Bailey 2 June 6 Mark Ellis 3 6 Trystan Magnuson 2 12 Hideki Matsui 3	7 6 Jerry Blevins 28 14 Josh Outman 27 19 Joey Devine 28 19 Gio Gonzalez 26 21 Rick Rodriguez 51	6 Ron Romanick 51 14 Guillermo Moscoso 28 23 Pedro Figueroa 26 30 Rich Harden 30						
March 23 1 Trevor Cahill 23 14 Tye Waller 54 19 Landon Powell 29	July 7 Brandon McCarthy 2 25 Kevin Kouzmanoff 3	October 4 Kurt Suzuki 28	8 Josh Donaldson 26 15 Michael Wuertz 33 18 Chris Carter 25						
May 29 7 Conor Jackson 29 20 Adam Rosales 28	August 8 Craig Breslow 3 9 Brian Fuentes 3 13 Dallas Braden 2 16 Daric Barton 2	10 Adrian Cardenas 24 28 Bobby Cramer 32 30 Gerald Perry 51 31 Mike Gallego 51	20 David DeJesus 32						

BRETT ANDERSON

49

LEFT-HANDED PITCHER

Height/Weight: 6-4 / 233 Bats/Throws: Left / Left
Birthdate: February 1, 1988 Opening Day Age: 23
Birthplace/Resides: Midland, Texas / Stillwater, Oklahoma

Major League Service: 2 years

Obtained: Acquired from the Arizona Diamondbacks with pitchers Dana Eveland and Greg Smith, infielder Chris Carter and outfielders Aaron Cunningham and Carlos Gonzalez for pitchers Dan Haren and Connor Robertson, December 14, 2007 **Contract Status**: Second year of a four-year contract through 2013 with club op-

tions for 2014 and 2015.



CAREER HIGHLIGHTS

Was one of six players acquired from the Arizona Diamondbacks in the Dan Haren trade following the 2007 season and made his Major League debut with the A's in 2009 at the age of 21...has 18 career wins, which are third most in Oakland history by a pitcher before his 23rd birthday (Vida Blue 30, Trevor Cahill 28)...set an Oakland rookie record and led ML rookies with 150 strikeouts in 2009...was named American League Rookie of the Month in September, 2009...pitched in the 2008 All-Star Futures Game and for Team USA in the Summer Olympics in Beijing, China...was tabbed as the A's number one prospect by *Baseball America* following the 2008 season...was originally drafted by Arizona in the 2nd round of the 2006 draft but did not sign until September...made his professional debut in 2007 and ranked third in the Diamondbacks farm system in wins and ERA.

2010 HIGHLIGHTS

Lowered his ERA by more than a run from his rookie campaign of 2009 but two stints on the disabled list with elbow problems limited him to just 19 starts in 2010...was 7-6 with a 2.80 ERA after going 11-11 with a 4.06 ERA in his first season...tossed 112.1 innings and did not qualify for the league leaders... however, based on a minimum of 100 innings pitched, he ranked fifth in the American League in ERA... also ranked fourth in fewest home runs per nine innings (0.48), fifth in fewest walks per nine innings (1.76) and lowest run support (3.53), eighth in strikeout to walk ratio (3.41) and ninth in opponents slugging percentage (.353)...is now 15-10 with a 2.88 ERA in 36 starts since June 29, 2009...his ERA is second lowest among AL pitchers with 200 or more innings pitched over that span (Hernandez, SEA 2.33) and sixth lowest in the majors...opponents batted .257, which included .243 (80 for 329) by righthanded hitters and .299 (32 for 107) by left-handers...his career splits are .246 (203 for 826) against righties and .308 (89 for 289) against lefties...allowed all six of his home runs to righties...five came at home, five were hit in night games and five were with the bases empty...his opponents batting average dropped to .225 with runners in scoring position after yielding a .314 average with RISP in 2009... however, the opposition hit .315 when leading off an inning...received run support of one run or fewer in eight of his 19 starts and was 0-5 in those games...had a 7-1 record in his 11 starts with support of two runs or more...is now 0-14 in 20 career starts with zero or one run of support and 18-3 in 29 starts with at least two runs of support...tied for eighth in the AL with four pickoffs and now has eight in two seasons...the A's were 8-11 (.421) in his starting assignments and are 22-27 (.449) in his career...tossed six or more innings 14 times, allowed two runs or fewer 13 times and walked two batters or fewer in 18 of his starts.

OAKLAND: Did not allow a run in his first two starts of the season April 8 against Seattle and April 13 at Seattle to become the first starting pitcher in Oakland history (among pitchers who began the season with the A's) to start the season with two consecutive scoreless outings...the last Athletics pitcher to do it was Alex Kellner of the 1953 Philadelphia A's, who started the season with back-to-back complete game shutouts...was charged with the first wild pitch of his career in the game on the 13th, snapping a career-opening streak of 31 starts and 186.1 innings without a wild pitch...the streak of 31 consecutive starts without a wild pitch tied for sixth longest by a starter in Oakland history...agreed to terms April 16 on a four-year contract through the 2013 season with club options for 2014 and 2015...had his season-opening scoreless streak snapped at 14.0 innings in his third start, an 8-3 loss to Baltimore... that was the third longest season-opening streak by a starter in Oakland history and the longest since Matt Keough set the record with a 16.0 inning streak in 1980...was 1-1 with a 2.35 ERA in four starts before going on the 15-day disabled list April 27 retroactive to April 25 with left elbow inflammation

and a proximal medial forearm strain...it was his first career stint on the DL...made one rehab start with Triple-A Sacramento May 24 against Nashville and had a no decision in the River Cats' 8-3 win (3.0 ip, 6 h, 2 r, 2 er, 1 bb, 1 so, 1 hbp)...was reinstated from the DL May 29 and had a win and a 2.35 ERA in two starts before returning to the DL with left elbow inflammation June 4...made four more rehab starts, going 0-0 with a 3.00 ERA in two starts with the A's affiliate in the Arizona Rookie League and 1-0 with a 3.48 ERA in two starts with Sacramento, before he was reinstated July 30...went 5-5 with a 2.98 ERA in 13 starts following his return...yielded a career-high tying 10 hits in 5.1 innings in a 6-1 loss July 30 at Chicago but picked up the win in his next start Aug. 4 against Kansas City...then had a career-high tying four-game losing streak from Aug. 10 to Sept. 1...went 0-4 despite a 3.21 ERA over that five-start span, receiving no run support three times, including Aug. 27 at Texas when he left after 2.0 innings with a mild hyper extension of his right knee...the 2.0 innings pitched matched his career low (June 3, 2010 at Boston)...then finished the season with a career-high tying four-game winning streak, posting a 2.18 ERA and holding the opposition to a .233 batting average over his final six starts...walked a season-high three batters Sept. 11 against Boston, snapping a 22-start streak dating back to Aug. 19, 2009 where he walked two batters or fewer...that was the second longest streak by a starting pitcher in Oakland history, falling four short of the record of 26 by Gil Heredia (April 10-Aug. 28, 1999)...went 3-1 with a 2.23 ERA and .237 opponents batting average in six starts in September...is now 7-1 with a 2.25 ERA (16 er in 64.0 ip) in 10 career starts in September and is 11-16 with a 3.94 ERA (98 er in 223.2 ip) in 39 starts the rest of the season.

CAREER

2009—Was one of two 21-year olds to spend the season in the A's starting rotation...set an Oakland rookie record with 150 strikeouts...led the A's pitching staff in strikeouts and wins (11) and finished second in starts (30)...compiled an 11-11 record and 4.06 ERA...led all Major League rookies in strikeouts...tied for third among American League rookies in games started, ranked fourth in innings pitched (175.1) and tied for fourth in wins...his strikeouts broke the previous Oakland rookie record of 141 set by Rick Langford in 1977...fell one short of the Oakland rookie record for wins...became the eighth Oakland rookie to make 30 or more starts...is one of four 21-year olds in Oakland history to win 10 or more games and his 30 starts tied for fifth most in Athletics history by a pitcher under the age of 22... was 3-7 with a 5.74 ERA, .304 opponents batting average and 13 home runs allowed over his first 13 starts...then went 8-4 with a 2.96 ERA, .237 opponents batting average and seven home runs over his final 17 starts, beginning June 29...his ERA from June 29 through the end of the season was fourth best in the AL...was charged with 15 unearned runs, which tied for the most in the AL...also ranked tied for fifth in grounded into double plays (24), tied for seventh in shutouts (1) and pickoffs (4), eighth in walks per nine innings (2.31) and strikeout to walk ratio (3.33), and 10th in strikeouts per nine innings (7.70)... received run support of one run or less in 12 of his 30 starts and his season run support of 4.62 was eighth lowest in the AL...was 11-2 in 18 starts with run support of two more...did not have a wild pitch and his 175.1 innings were the most in the majors among pitchers with no wild pitches...they were third most in Oakland history...allowed a .265 opponents batting average, which included a .247 mark against righthanded hitters and .313 against left-handers...yielded a .314 average with runners in scoring position, which was fifth highest in the AL...however, that marked dropped to .239 from June 29 through the end of the season...compiled a 7-4 record and 3.14 ERA in 17 starts on five or more days rest and was 4-7 with a 5.19 ERA in 13 starts on four days rest...did not commit an error in 29 total chances, all assists... since 1954, the only other pitchers to make at least 30 starts in a season without recording a putout are Randy Johnson (SEA, 1991) and Bob Veale (PIT, 1970)...tied for the lead among AL pitchers in double plays (5) and tied for fourth in assists...the A's were 14-16 (.467) in his starting assignments...tossed six or more innings 16 times, allowed two runs or fewer 11 times and walked two batters or fewer 25 times...was ranked number 7 on Baseball America's Top 100 Prospects lists entering the season...made the A's Opening Day roster at the age of 21 years and 64 days, making him the seventh youngest player on an Opening Day roster in Oakland history...was the losing pitcher in his Major League debut, a 5-4 A's loss to Seattle April 10...at the age of 21 years, 68 days, he became the seventh youngest pitcher in Oakland history to start in his debut...allowed five runs in 6.0 innings, with all five runs coming in the second inning...left his starts April 28 at Texas and May 4 against Los Angeles with a blister on his finger...went 0-4 over his first six starts, all A's losses...the only longer career-opening streak of consecutive starts in team losses in Oakland history was by Mike Morgan, who went 0-9 over his first nine career starts from June 11, 1978 to July 24, 1979...was 0-4 with a 6.03 ERA over the first six starts of his career before recording his first Major League win May 20 at Tampa Bay...yielded four runs on four hits and no walks in 6.0 innings in a 7-6 A's win...at the age of 21 years, 108 days, he became the

sixth youngest pitcher in Oakland history to record his first ML win...tossed a complete game two-hit shutout in the A's 6-0 win at Boston July 6 (2 bb, 9 so)...at the age of 21 years, 155 days he became the fifth youngest pitcher in Oakland history to toss a shutout and the youngest since Mike Norris July 4, 1976 against Kansas City...did not allow a run over his next two starts, including July 19 against Los Angeles when he retired each of the first 20 batters he faced before Bobby Abreu singled with two outs in the seventh inning to break up the perfect game...became the second rookie in Oakland history to take a perfect game into the seventh inning (Mike Norris, June 28, 1976)...had a career-high 23.0-inning scoreless streak from July 6 to 24, which was the fourth longest scoreless streak by a rookie in Oakland history...finished July with a 2-1 record, 1.87 ERA and .168 opponents batting average in five starts... then went 1-2 with a 4.66 ERA in six starts in August...was named American League Rookie of the Month for September after going 4-0 with a 2.28 ERA in four starts...struck out a career-high 10 batters and tossed 6.0 shutout innings in a 2-1 win over Cleveland Sept. 18...lost his final start of the season Oct. 1 at Seattle, snapping his winning streak at a career-high four games.

2008—Combined for an 11-5 record and a 3.69 ERA in 20 games, 19 starts, with Single-A Stockton and Double-A Midland in his first season in the A's organization...also pitched for the United States team in the All-Star Futures Game at Yankee Stadium July 13 (1.0 ip, 1 h, 1 bb) and for Team USA in the Summer Olympics in Beijing, China...was 1-0 with a 4.97 ERA (12.2 ip, 13 h, 8 r, 7 er, 3 bb, 10 so, 2 hr) in two starts during the Olympics...was rated as the A's number one prospect and the fourth best prospect in the California League by Baseball America following the season...was also tabbed as having the Best Slider and Best Control in the magazine's Best Tools survey for A's prospects...with Stockton and Midland, he allowed a .237 opponents batting average, which included a .234 mark by right-handed hitters and .245 by left-handers...opponents hit .235 with runners in scoring position...struck out 118 and walked just 27, a strikeout to walk ratio of 4.4 to 1...averaged 10.1 strikeouts per nine innings... allowed eight home runs, six of which were solo shots...began the year at Stockton and was 9-4 with a 4.14 ERA in 14 games, 13 starts...tied for the team lead in wins despite spending just three months with the Ports...did not allow a run in four of his first six starts to start the season 5-1 with a 2.43 ERA... went 4-0 with a 1.82 ERA over his final five games, four starts, with Stockton...was named California League Pitcher of the Week, June 9-15...won both of his starts and allowed just one run in 14.0 innings, while striking out 16...was promoted to Midland June 24 and was 2-1 with a 2.61 ERA in six starts with the RockHounds...struck out a season high 12 in 6.0 innings in his first Double-A start June 26 at Arkansas...then tossed 3.2 shutout innings July 7 against Springfield and 1.1 scoreless, hitless innings July 11 at San Antonio before going to New York for the Futures Game July 13...returned to Midland and went 1-1 with a 1.93 ERA in two starts July 18 and 23 before joining Team USA for the Olympics... had a no decision Aug. 16 in a 5-4 win over Canada (5.2 ip, 9 h, 4 r, 3 er, 4 so)...then started and won in the Bronze Medal game Aug. 23 against Japan, an 8-4 win (7.0 ip, 4 h, 4 r, 4 er, 3 bb, 6 so)...made one final start for Midland Aug. 28, a no decision in a 6-4 win over San Antonio.

2007—Was Arizona's second round pick in 2006 but did not sign until Sept. 1, 2006...made his professional debut in 2007 and was a combined 11-7 with a 3.07 ERA in 23 games, all starts, with Single-A South Bend and Single-A Visalia...ranked third in the Diamondbacks farm system in wins and ERA... allowed a .270 opponents batting average, including .215 by left-handed hitters and .283 by right-handers...that mark dropped to .171 with runners in scoring position...struck out 125 in 120.1 innings, an average of 9.3 per nine innings...walked just 21 for a strikeout to walk ratio of 5.95 to 1...only one of those walks was issued to a left-handed hitter...walked two batters or fewer in all but one of his 23 starts...was 8-4 with a 2.21 ERA in 14 starts at South Bend and was a *Baseball America* Low Class A All-Star...was also named the number three prospect in the Midwest League by the magazine...tied for the Silver Hawks team lead in wins despite being promoted to Visalia June 21...compiled a 1.84 ERA in five starts in April, but was just 3-2...had a season best five-game winning streak over a seven-start stretch from May 10 to June 11 (1.67 ERA)...was 3-3 with a 4.85 ERA in nine starts with Visalia...made one postseason start for the Oaks and took the loss (4.0 ip, 3 h, 1 r, 1 er, 1 bb, 4 so, 2.25 ERA)...was traded to the A's on December 14 and was named Oakland's third best prospect by *Baseball America*.

PERSONAL/MISCELLANEOUS

Brett F. Anderson was originally signed by Diamondbacks scout Joe Robinson...graduated from Stillwater (OK) High School...was a *Baseball America* 1st Team High School All-America selection in 2006 after going 9-0 with two saves and a 0.37 ERA in 12 games as a senior...struck out 102 and walked just nine in 57 innings...his father, Frank, is the head baseball coach at Oklahoma State University...

was part of the A's 2010 Holiday Caravan, which featured many public appearances around the Bay Area, including autograph sessions at a holiday party for Oakland elementary school children and an after school mentoring program, hosting a holiday shopping event for children from the Salvation Army Garden Center Shelter, and visiting a local adolescent substance abuse treatment center.

					L	IFE'	TIMI	E PI	ТСН	IING F	REC	ORD)							
Year	Club	W	L	ERA	G	GS	CG	SHO	sv	IP	Н	R	ER	HR	НВ	ВВ	IBB	SO	WP	вк
2007	South Bend	8	4	2.21	14	14	0	0	0	81.1	76	26	20	3	2	10	0	85	6	0
	Visalia	3	3	4.85	9	9	0	0	0	39.0	50	23	21	6	1	11	0	40	1	2
2008	Stockton	9	4	4.14	14	13	0	0	0	74.0	68	35	34	5	4	18	0	80	5	1
	Midland	2	1	2.61	6	6	0	0	0	31.0	27	10	9	3	1	9	0	38	0	1
2009	OAKLAND	11	11	4.06	30	30	1	1	0	175.1	180	94	79	20	3	45	1	150	0	1
2010	OAKLAND	7	6	2.80	19	19	0	0	0	112.1	112	41	35	6	7	22	2	75	4	2
	Sacramento	1	0	4.05	3	3	0	0	0	13.1	19	6	6	0	1	3	0	12	0	0
	Arizona A's	0	0	3.00	2	2	0	0	0	6.0	11	2	2	0	1	0	0	6	0	0
ML To	otals	18	17	3.57	49	49	1	1	0	287.2	292	135	114	26	10	67	3	225	4	3

CAREER TRANSACTIONS

2006 — Selected by the Arizona Diamondbacks organization in the 2nd round of the First-Year Player Draft. 2007 — Traded to the Oakland Athletics with pitchers Dana Eveland and Greg Smith, infielder Chris Carter and outfielders Aaron Cunningham and Carlos Gonzalez for pitchers Dan Haren and Connor Robertson, December 14. 2010 — On disabled list, April 25 to May 28; included rehabilitation assignment to Sacramento, May 24 to 28. On disabled list, June 4 to July 29; included rehabilitation assignments to Arizona A's, July 9 to 19, and Sacramento, July 20 to 29.

			٧	'S.	TH	E A	MERICA	N LE	٩G	UE			
2010							CAREER						
ERA	W	L	S	G	ΙP	ER	vs. TEAM	ERA	W	L	S	G	IP ER
9.00	0	1	0	1	5.0	5	Baltimore	9.00	0	1	0	1	5.0 5
4.00	1	0	0	2	9.0	4	Boston	2.61	3	1	0	5	31.0 9
4.50	0	1	0	2	12.0	6	Chicago	4.88	1	1	0	4	24.0 13
1.50	0	0	0	1	6.0	1	Cleveland	0.75	1	0	0	2	12.0 1
0.00	1	0	0	1	5.2	0	Detroit	2.51	2	1	0	3	14.1 4
2.57	1	0	0	1	7.0	2	Kansas City	3.46	2	0	0	2	13.0 5
5.68	0	0	0	1	6.1	4	Los Angeles	4.68	0	2	0	4	25.0 13
1.35	1	0	0	1	6.2	1	Minnesota	3.72	2	1	0	3	19.1 8
1.50	0	1	0	1	6.0	1	New York	4.68	0	3	0	4	25.0 13
_	0	0	0	0	0.0	0	Oakland	_	0	0	0	0	0.0 0
0.80	3	1	0	5	33.2	3	Seattle	2.01	5	3	0	10	62.2 14
2.57	0	0	0	1	7.0	2	Tampa Bay	2.12	1	0	0	3	17.0 4
18.00	0	1	0	1	2.0	4	Texas	5.18	1	2	0	5	24.1 14
3.00	0	1	0	1	6.0	2	Toronto	3.00	0	1	0	1	6.0 2

			١	/S.	TH	ΕI	IANOITAN	L LE	٩G	UE				
2010							CAREER							
ERA	W	L	S	G	IP	ER	vs. TEAM	ERA	W	L	S	G	IP	ER
_	0	0	0	0	0.0	0	San Diego	5.40	0	0	0	1	5.0	3
_	0	0	0	0	0.0	0	San Francisco	13.50	0	1	0	1	4.0	6

				N	ION	TH	ILY BRE	<u> AKDO</u>	W	<u> </u>			
2010 ERA	W	L	s	G	IP	ER	CAREER by MONTH	ERA	W	L	s	G	IP ER
2.35	1	1	0	4	23.0	6	April	3.69	1	3	0	8	46.1 19
0.00	1	0	0	1	5.2	0	May	5.16	3	3	0	6	29.2 17
9.00	0	0	0	1	2.0	2	June	5.28	2	2	0	6	29.0 17
8.44	0	1	0	1	5.1	5	July	2.77	2	2	0	6	39.0 12
3.41	1	3	0	5	29.0	11	August	4.12	2	5	0	11	67.2 31
2.23	3	1	0	6	40.1	10	September	2.25	7	1	0	10	64.0 16
1.29	1	0	0	1	7.0	1	October	1.50	1	1	0	2	12.0 2

				F	<u>'ITC</u>	Ш	NG BREA	<u>(DO</u>	W	N				
2010 ERA	w	L	S	G	ID	ED	CAREER by CATEGORY	ERA	w		s	G	ID	ER
			Ť	_							_	_		
2.47	4	2	0	9			Home	3.34	9	7	-		137.1	
3.17	3	4	0	10	54.0	19	Road	3.77	9	10	0	27	150.1	63
2.68	3	1	0	7	40.1	12	Day	3.05	8	4	0	18	106.1	36
2.88	4	5	0	12	72.0	23	Night	3.87	10	13	0	31	181.1	78
2.35	2	1	0	6	30.2	8	Pre-ASG	4.04	7	8	0	22	118.0	53
2.98	5	5	0	13	81.2	27	Post-ASG	3.24	11	9	0	27	169.2	61
2.80	7	6	0	19	112.1	35	Starter	3.57	18	17	0	49	287.2	114
_	0	Λ	٥	٥	0.0	0	Reliever	_	Λ	Λ	0	٥	0.0	Λ

BALLPA	RK B	RE.	ΑK	DC	W	N	
	ERA	W	L	S	G	IP	ER
Angel Stadium	5.84	0	1	0	2	12.1	8
AT&T Park	13.50	0	1	0	1	4.0	6
Ballpark in Arlington	9.00	0	2	0	3	11.0	11
Comerica Park	3.00	1	1	0	2	9.0	3
Fenway Park	2.65	2	0	0	3	17.0	5
Kauffman Stadium	4.50	1	0	0	1	6.0	3
Metrodome	2.57	1	0	0	1	7.0	2
Oakland Coliseum	3.34	9	7	0	22	137.1	51
PETCO Park	5.40	0	0	0	1	5.0	3
Safeco Field	1.13	1	2	0	5	32.0	4
Target Field	1.35	1	0	0	1	6.2	1
Tropicana Field	1.80	1	0	0	2	10.0	2
U.S. Cellular Field	3.65	1	1	0	2	12.1	5
Yankee Stadium	5.00	0	2	0	3	18.0	10

	1 1555	1110	01/	1110	100		
Pitcher Year	Pct.	G	PO	Α	Е	TC	DP
2009	1.000	30	0	29	0	29	5
2010	.972	19	4	31	1	36	1
Totals	.985	49	4	60	1	65	6

FIFLDING STATISTICS

ANDERSON'S CAREER BESTS

Low Hit Complete Game: 2, July 6, 2009 at Boston Innings Pitched: 9.0, July 6, 2009 at Boston Strikeouts: 10, September 18, 2009 vs. Cleveland Longest Winning Streak: 4 (twice), last: September 6, 2010 to present Longest Losing Streak: 4 (twice), last: August 10 to

September 1, 2010

Longest Scoreless Streak: 23.0, July 6 to 24, 2009

			ANDE	RSON'	S 2010	STAR	TS					
Date	Opponent	Score	Dec	ERA	IP	Н	R	ER	ВВ	SO	HR	#PIT
April 8	Seattle	6-2	W	0.00	6.0	3	0	0	1	4	0	97
April 13	at Seattle	0-3		0.00	6.0	6	0	0	2	6	0	107
April 18	Baltimore	3-8	L	2.65	5.0	8	6	5	0	2	0	82
April 24	Cleveland	1-6		2.35	6.0	3	1	1	1	5	0	80
May 29	at Detroit	6-0	W	1.88	5.2	3	0	0	0	4	0	70
June 3	at Boston	9-8		2.35	2.0	5	2	2	0	1	0	36
July 30	at Chicago (AL)	1-6	L	3.25	5.1	10	5	5	0	1	0	91
Aug. 4	Kansas City	4-3	W	3.14	7.0	3	2	2	1	4	0	102
Aug. 10	at Seattle	0-2	L	2.88	7.0	5	1	1	2	7	0	109
Aug. 16	Toronto	1-3	L	2.89	6.0	7	3	2	1	5	2	103
Aug. 21	Tampa Bay	4-5		2.86	7.0	8	2	2	2	8	1	102
Aug. 27	at Texas	3-7	L	3.32	2.0	6	4	4	2	0	0	50
Sept. 1	at New York (AL)	3-4	L	3.17	6.0	8	4	1	2	4	0	103
Sept. 6	Seattle	6-2	W	2.97	7.2	4	1	1	0	4	1	107
Sept. 11	Boston	4-3	W	2.94	7.0	8	2	2	3	5	1	109
Sept. 17	at Minnesota	3-1	W	2.83	6.2	4	1	1	1	5	1	106
Sept. 22	Chicago (AL)	3-4		2.73	6.2	6	1	1	1	1	0	109
Sept. 27	at Los Angeles (AL)	5-6		2.91	6.1	7	4	4	2	3	0	116
Oct. 2	at Seattle	5-3	W	2.80	7.0	8	2	1	1	6	0	122

ANDREW BAILEY

40

RIGHT-HANDED PITCHER

Height/Weight: 6-3 / 240 Bats/Throws: Right / Right
Birthdate: May 31, 1984 Opening Day Age: 26

Birthplace/Resides: Voorhees, New Jersey / Cherry Hill, New Jersey

Major League Service: 2 years

Obtained: Selected in the 6th round of the 2006 First-Year Player Draft

Contract Status: First year of a one-year contract through 2011.



CAREER HIGHLIGHTS

The second-year player was named to his second consecutive American League All-Star team in 2010...has converted 51 of 58 (87.9%) save opportunities in his two seasons...was named AL Rookie of the Year by the BBWAA in 2009 and set an Oakland rookie record with 26 saves...was the only rookie named to either All-Star team...was named AL Rookie of the Month in August...began his professional career as a starter and compiled a 8-21 record and a 3.89 ERA in 51 games, 47 starts over his first two and one-half seasons...was converted to a reliever at the 2008 All-Star Break at Double-A Midland and went 4-1 with a 0.92 ERA and .207 opponents average in 22 relief appearances after the break...was originally drafted by Oakland in the sixth round of the 2006 draft...led the A's farm system with 150 strike-

ATHLETICS CAREER SAVE PERCENTAGE LEADERS

88.0 Keith Foulke

88.0 Billy Koch
87.9 Andrew Bailey

85.1 Dennis Eckersley

82.4 Jason Isringhausen (since 1969, min. 30 chances)

outs in 2007...played for Phoenix in the Arizona Fall League following the 2008 season.

2010 HIGHLIGHTS

Led the A's in saves and was named to the American League All-Star team for the second consecutive year despite missing a month and a half due to injuries...was 1-3 with 25 saves and a 1.47 ERA in 47 relief appearances...was on the disabled list from July 21 to Aug. 21 and did not pitch after Sept. 17... Dr. James Andrews performed surgery on his right elbow Sept. 24 in Florida...ranked 10th in the AL in saves but had just three blown saves...his save percentage of 89.3% was fifth best in the league...now has 51 saves in his two seasons with the A's, converting 87.9% (51 for 58) of his save opportunities... ranks seventh on the Oakland career saves list and his save percentage is third best (minimum 30 save opportunities)...also ranked seventh among AL relievers in opponents on-base percentage (.251) and eighth in opponents slugging (.292)...his 1.47 ERA was third lowest among AL pitchers with 40 or more innings pitched...now has a 1.70 ERA in his career...since the earned run became an official stat (1913 AL, 1912 NL), that is the lowest ERA in Major League history among pitchers with 100 or more innings pitched...allowed one run or fewer in all 47 of his appearances and now has an Oakland record streak of 57 consecutive games with one run or fewer dating back to Sept. 6, 2009...broke the previous mark of 56 set by Dennis Eckersley (Aug. 28, 1988-Sept. 10, 1989)...went 0-3 with 18 saves, three blown saves and a 1.70 ERA before the All-Star Break and was 1-0 with seven saves, no blown saves and a 0.75 ERA after the break...is a perfect 23-for-23 in save opportunities in his career after the break, not blowing a save after June 17 in either of his two seasons...allowed a .199 opponents batting average, which broke down to .195 (15 for 77) against left-handed hitters and .202 (19 for 49) against right-handers... opponents hit .240 with the bases empty and .147 with runners on base, including .143 with runners in scoring position...now has a .148 (17 for 115) career opponents average with RISP, including .108 (7 for 65) with RISP and two outs...allowed 6 of 16 (37.5%) inherited runners to score, while first batters faced were 11 for 43 (.256) with two walks...compiled a 0.78 ERA in 23 outings during the day, a 2.08 ERA in 24 appearances at night...now owns a 0.89 ERA (5 er in 50.2 ip) in his career during day games compared to 2.20 (20 er in 81.2 ip) at night...converted all 16 of his save opportunities against AL East and AL Central teams and is now a perfect 32-for-32 against those teams in his career...tossed at least one inning in 41 of his 47 outings, including a season-high 2.0 three times...recorded four or more outs in five of his saves and now has 12 career saves where he pitched more than one inning.

OAKLAND: Did not allow a run in eight outings in April (7.0 ip) and now has a 0.79 ERA (2 er in 22.2 ip) in 19 career appearances in the month...allowed his first run of the season May 11 at Texas, snapping a career-long 21.2-inning scoreless streak dating back to Sept. 6, 2009...the streak tied for ninth longest in Oakland history by a reliever...was also charged with his first blown save in that game, snapping his streak of consecutive saves at 27...that was the second longest save streak in Oakland history (40, Dennis Eckersley, Sept. 15, 1991 to Aug. 7, 1992)... it was his first blown save since June 16, 2009 at Los

MOST CONSECUTIVE SAVES BY AN ATHLETIC

- 40 Dennis Eckersley, Sept. 15, 1991-Aug. 7, 1992
- 27 Andrew Bailey, June 17, 2009-May 8, 2010
- 21 Huston Street, July 19, 2005-April 15, 2006
- 21 Dennis Eckersley, Sept. 28, 1989-June 10, 1990
- 21 Jim Grant, May 1-August 14, 1970

(since 1969)

Angeles (NL)...took the loss in his next outing two days later against the Rangers and was charged with the blown save two outings later May 18 against Seattle, giving him a loss and two blown saves over a four-game stretch from May 11 to 18...then recorded a save in each of his next six outings...tied for the AL lead with nine saves in May, which tied for the fifth highest single-month total in Oakland history... was charged with his third and final blown save of the season June 17 at Chicago (NL)...finished the year by converting each of his final 13 save chances...made his 100th career appearance July 2 at Cleveland and retired the side in order in the ninth for the save in a 3-0 A's win...was named to his second consecutive AL All-Star team, appearing in the game for the first time...entered the game in the top of the seventh with the AL trailing 3-1 and a runner on second with two outs...walked Furcal before striking out Phillips to end the inning...had a win and two saves in his first three outings after the break before he was placed on the 15-day disabled list July 30, retroactive to July 21, with a right intercostal strain...made one rehab start with Triple-A Sacramento Aug. 20 against Iowa, allowing two runs in 0.2 innings (3 h, 0 bb, 1 so)...was reinstated from the DL Aug. 22 and did not allow a run in eight of his final outings...had a 1.04 ERA, striking out 13 in 8.2 innings over that span...made his final appearance Sept. 17 at Minnesota before undergoing season-ending elbow surgery a week later.

CAREER

2009—Made the jump from Double-A to the majors and was named American League Rookie of the Year by the BBWAA...became the eighth Athletic to win Rookie of the Year honors...was also named as the closer on Baseball Digest's Major League All-Star Rookie Team...assumed the A's closer duties by the end of May and set an Oakland rookie record with 26 saves, breaking the previous mark of 23 set by Street in 2005...it tied for the sixth highest save total by a rookie in AL history at the time...led all Major League rookies in saves (no one else had more than nine) and ranked ninth among all AL relievers...had just four blown saves for a save percentage of 86.7%, which also ranked ninth in the AL...converted each of his final 21 saves opportunities, which tied for the second longest save streak in the AL and tied for third longest in the majors...it was the longest ever by an Oakland rookie...was named to the AL All-Star team, the only rookie named to either team...led AL relievers and ranked second in the majors with a .167 opponents batting average (Broxton, LAD .165)...it was the fifth lowest mark by a reliever in Oakland history...ranked second among AL relievers and eighth among all AL rookies with 91 strikeouts...that was the 10th best total by a reliever in Oakland history...ranked third among AL relievers with a 1.84 ERA...since the earned run became an official stat in 1913, that was the fourth lowest ERA by any Athletics pitcher with 80 or more innings...also ranked second among AL relievers in opponents on-base percentage (.228), third in innings pitched (83.1) and opponents slugging (.248) and tied for eighth in wins (6)...appeared in 68 games, which ranked third among AL rookies and was the second highest rookie total in Oakland history (71, Aaron Small in 1997)...his .167 opponents batting average included a .146 mark against left-handed hitters and .185 against right-handers...the mark against lefties was the lowest in the AL (min. 125 batters faced)...allowed four of his five home runs to lefties, but his .248 slugging percentage was also the lowest in the AL...yielded a .152 average with runners in scoring position and opponents were 3 for 37 (.081) with RISP and two outs...first batters faced hit .125 (8 for 64) with four walks...the batting average was fifth lowest in the AL but was fourth lowest by an A's reliever since 1974...allowed just one run and converted 11 of 12 save opportunities in 17 outings on no days rest (19.1 ip, 0.47 ERA)...allowed 8 of 23 (34.8%) inherited runners to score...had a 0.98 ERA in 23 day games and a 2.26 ERA in 45 night games...compiled a 0.90 ERA in eight interleague appearances but had two of his four blown saves...tossed at least 1.0 innings in 67 of his 68 outings, including a season-high 2.0 innings 11 times...struck out at least two batters 31 times...made his Major League debut Opening Night, April 6, at Los Angeles, and retired the side in order in the eighth inning...fanned Kendry Morales for his first strikeout...picked up his first win in his second outing April 8 against the Angels...tossed a scoreless eighth inning with the A's trailing 4-3 but Oakland scored three times in the ninth for the win...struck out a career-high four April 17 at Toronto and matched that figure May 23 against Arizona...allowed his first run April 21 at New York on a Johnny Damon solo home run, snapping a career opening 9.1 inning scoreless streak...tossed 2.0 scoreless innings May 8 against Toronto and retired all six batters he faced for his first career save...had a 15.1 inning scoreless streak from June 14 to July 19...was the sixth Oakland rookie to be named to the American League All-Star team, along with Wayne Gross (1977), Matt Keough (1978), Jose Canseco (1986), Mark McGwire (1987) and Ben Grieve (1998)...did not pitch in the game...did not allow a run in 22 of his final 23 outings, beginning July 31...had a 0.77 ERA and .114 opponents batting average over that span (23.1 ip, 2 bb, 23 so)...had an AL-leading 14 saves over an 18-game span from July 25 to Sept. 12...did not walk a batter over a 16-game stretch from July 28 to Sept. 6...recorded the save in seven consecutive outings from July 25 to Aug. 12...retired 18 consecutive batters and 30 of 31 from July 29 to Aug. 27...first batters faced were 0 for 23 from July 31 through the end of the season...was named AL Rookie of the Month in August...did not allow a run in 11.0 innings and was 2-0 with seven saves in 11 appearances...held the opposition to a .111 batting average...had a 12.1-inning scoreless streak snapped in the ninth inning Sept. 5 when he allowed a two-run homer to Jose Lopez...it was the first home run he allowed to a right-handed hitter... did not allow a run over his final 10 games and 10.0 innings.

2008—Spent the entire season at Double-A Midland and was 5-9 with a 4.32 ERA in 37 games, 15 starts...began the season in the starting rotation and went 1-8 with a 6.18 ERA and .258 opponents batting average in his 15 starts before the All-Star Break...was moved to the bullpen following the break and finished the season by going 4-1 with a 0.92 ERA and .207 opponents average in 22 relief appearances...led the RockHounds in losses and ranked second in strikeouts (110)...allowed a .240 opponents batting average, which included a .235 mark against left-handed hitters and .243 against right-handers... yielded 11 of his 13 home runs to righties...his opponents average increased to .287 with runners in scoring position, but it dropped to .208 against batters leading off an inning...the RockHounds were 3-12 (.200) in his starting assignments...tossed at least one inning in each of his relief appearances, including two or more 11 times...allowed 6 of 14 (42.9%) inherited runners to score and did not have a save opportunity...was the winning pitcher in his first start of the season April 5 at Arkansas (6.0 ip. 2 h, 1 r, 2 bb, 7 so)...then went 0-8 with a 6.75 ERA over his final 14 starts and had a nine-game losing streak overall from April 27 to July 10...made his final start June 21 against San Antonio...tossed a scoreless inning in his first relief appearance June 28 at Arkansas and did not allow an earned run in his first eight relief appearances through July 22 (12.0 ip)...allowed his only home run in his 39.0 innings of relief July 27 at Corpus Christi...went 4-0 with a 1.29 ERA in 11 relief appearances in August...tossed 3.1 shutout innings Aug. 24 against Frisco, his longest outing as a reliever...pitched for Phoenix in the Arizona Fall League following the season and had no decisions, a save and a 1.29 ERA in 11 relief appearances...walked just one and struck out 16 in 14.0 innings.

2007—Pitched for three different teams in the A's organization and combined for a 5-8 record and a 3.46 ERA in 23 games, 22 starts...led the A's farm system with 150 strikeouts and ranked seventh in ERA...averaged 10.8 strikeouts per nine innings which ranked sixth best among all minor league starting pitchers...held the opposition to a .223 batting average, including .200 by right-handed hitters and .257 by left-handers...allowed a .226 average with runners in scoring position, including .100 with RISP and two outs...had six games with 10 or more strikeouts...began the season in extended spring training and was sent to Kane County May 6...went 1-4 with a 3.35 ERA in 11 games, 10 starts, with the Cougars...tossed his first career complete game June 21 at Clinton, but was the losing pitcher in a rain shortened 3-0 decision (4.2 ip, 4 h, 3 r, 3 er, 4 bb, 3 so)...struck out a season high 12 in 6.0 innings June 8 at Wisconsin for his only win with Kane County...also fanned 12 in his final start with the Cougars July 1...was promoted to Stockton July 3 and went 3-4 with a 3.82 ERA in 11 starts for the Ports...was transferred to Sacramento at the end of the season to make a start Sept. 3 at Tucson and he picked up the win by allowing one run on three hits and a walk in a season high tying 8.0 innings.

2006—Began his professional career at Single-A Vancouver and was 2-5 with a 2.02 ERA in 13 games, 10 starts...tied for the team lead in losses...yielded just two home runs in 58.0 innings...allowed a .187 opponents batting average, including .158 by right-handed hitters and .225 by left-handers...made his professional debut July 4 at Everett and tossed 2.0 scoreless innings of relief (1 h, 2 so)...each of his first three appearances came in relief (0-1, 3.52 ERA), his final 10 outings were starts (2-4, 1.79 ERA)...

ranked second among Northwest League starting pitchers with a .182 opponents batting average...had a no decision in his first start July 19 against Spokane (4.1 ip, 3 h, 4 so) and did not allow a run in his first three starting assignments (15.1 ip)...capped the streak with his first professional win July 30 against Tri-Cities when he tossed 5.0 shutout innings...was named NL Pitcher of the Week, July 24-30.

PERSONAL/MISCELLANEOUS

Andrew Scott Bailey was originally signed by A's scout Jeff Bittiger...is married, Amanda...graduated from Paul VI (NJ) High School in 2002...was a second team All-South Jersey selection as a senior... graduated from Wagner College where he amassed 14 wins and a school record 237 strikeouts while leading the Seahawks to three straight NEC Tournament appearances...had his uniform number 17 retired by Wagner January 28, 2010...joined teammate Craig Breslow in the fight against childhood cancer as the Director of Development for Breslow's "Strike 3 Foundation," which has raised over \$450,000 for pediatric cancer research and treatment since 2008...supports various A's Community Fund events and initiatives...supports the Major League Baseball Players Trust.

					L	IFE'	TIMI	E PI	ГСН	IING F	RECO	ORD)							
Year	Club	W	L	ERA	G	GS	CG	SHO	SV	IP	Н	R	ER	HR	НВ	ВВ	IBB	SO	WP	вк
2006	Vancouver	2	5	2.02	13	10	0	0	0	58.0	39	20	13	2	3	20	0	53	2	0
2007	Kane County	1	4	3.35	11	10	1	0	0	51.0	42	25	19	6	3	22	1	74	2	0
	Stockton	3	4	3.82	11	11	0	0	0	66.0	56	31	28	8	9	31	0	72	0	0
	Sacramento	1	0	1.13	1	1	0	0	0	8.0	3	1	1	0	0	1	0	4	0	0
2008	Midland	5	9	4.32	37	15	0	0	0	110.1	99	63	53	13	6	56	1	110	6	0
2009	OAKLAND	6	3	1.84	68	0	0	0	26	83.1	49	17	17	5	0	24	3	91	6	0
2010	OAKLAND	1	3	1.47	47	0	0	0	25	49.0	34	8	8	3	0	13	1	42	0	0
	Sacramento	0	0	27.00	1	1	0	0	0	0.2	3	2	2	0	0	0	0	1	2	0
ML To	otals	7	6	1.70	115	0	0	0	51	132.1	83	25	25	8	0	37	4	133	6	0

CAREER TRANSACTIONS

2005 — Selected by the Milwaukee Brewers organization in the 16th round of the First-Year Player Draft, did not sign. 2006 — Selected by the Oakland Athletics organization in the 6th round of the First-Year Player Draft. 2010 — On disabled list, July 21 to August 21; included rehabilitation assignment to Sacramento, August 20 to 21.

						ALI	L-STA	R	GAN	/IE RE	COF	RD								
Year	Club/Site	W	L	ERA	G	GS	CG SH	Ю	sv	IP	Н	R	ER	HR	НВ	ВВ	IBB	so	WP	вк
2009	A.L./STL								1)	Did not pi	tch)									
2010	ΔΙ/ΙΔΔ	٥	Λ	0.00	1	Λ	Λ	Λ	U.	0.1	ń	Λ	Λ	Λ	Λ	1	Λ	1	Λ	Λ

			٧	S.	TH	E A	MERICA	N LE	ΑG	UE				
2010 ERA	W	L	s	G	ΙP	ER	CAREER vs. TEAM	ERA	W	L	s	G	IP	ER
0.00	0	0	3	3	3.0	0	Baltimore	0.00	0	0	5	6	6.1	0
3.60	1	0	2	3	5.0	2	Boston	4.00	1	0	4	6	9.0	4
_	0	0	0	0	0.0	0	Chicago	0.00	1	0	1	3	3.2	0
0.00	0	0	2	3	3.0	0	Cleveland	0.00	0	0	4	5	5.1	0
3.86	0	0	2	2	2.1	1	Detroit	1.69	1	0	2	5	5.1	1
0.00	0	0	3	3	2.1	0	Kansas City	1.69	0	0	5	6	5.1	1
1.80	0	1	2	4	5.0	1	Los Angeles	1.13	1	2	5	14	16.0	2
4.50	0	1	1	2	2.0	1	Minnesota	6.43	0	3	3	6	7.0	5
0.00	0	0	1	2	1.2	0	New York	1.29	0	0	3	6	7.0	1
_	0	0	0	0	0.0	0	Oakland	_	0	0	0	0	0.0	0
0.00	0	0	1	8	7.2	0	Seattle	1.65	1	0	4	15	16.1	3
0.00	0	0	1	2	2.0	0	Tampa Bay	1.86	0	0	2	7	9.2	2
3.86	0	1	2	5	4.2	2	Texas	2.25	1	1	3	15	16.0	4
0.00	0	0	1	2	2.1	0	Toronto	0.00	1	0	3	5	7.1	0

			١	<u>/S.</u>	TH	ΕI	NATIONAL	<u>. LE/</u>	١G	UE				
2010			_				CAREER					_		
ERA	W	L	S	G	ΙP	ER	vs. TEAM	ERA	W	L	S	G	ΙP	<u>ER</u>
_	0	0	0	0	0.0	0	Arizona	4.50	0	0	0	1	2.0	1
0.00	0	0	0	2	1.2	0	Chicago	0.00	0	0	0	2	1.2	0
9.00	0	0	0	1	1.0	1	Cincinnati	9.00	0	0	0	1	1.0	1
_	0	0	0	0	0.0	0	Colorado	0.00	0	0	0	2	2.0	0
_	0	0	0	0	0.0	0	Los Angeles	0.00	0	0	1	2	2.2	0
0.00	0	0	1	2	2.0	0	Pittsburgh	0.00	0	0	1	2	2.0	0
0.00	0	0	1	1	1.1	0	St. Louis	0.00	0	0	1	1	1.1	0
_	0	0	0	0	0.0	0	San Diego	0.00	0	0	2	2	2.1	0
0.00	0	0	2	2	2.0	0	San Francisco	0.00	0	0	2	3	3.0	0

				N	<u>ION</u>	TH	ILY BRE	<u> AKDO</u>	<u> 1W</u>	١_				
2010 ERA	W	L	s	G	ΙP	ER	CAREER by MONTH	ERA	W	L	S	G	IP	ER
0.00	0	0	2	8	7.0	0	April	0.79	2	0	2	19	22.2	2
1.93	0	1	9	13	14.0	3	May	2.64	2	1	11	25	30.2	9
2.45	0	1	4	10	11.0	3	June	2.16	0	2	10	22	25.0	6
1.08	1	1	5	7	8.1	1	July	1.96	1	3	11	18	23.0	5
0.00	0	0	0	2	2.0	0	August	0.00	2	0	7	13	13.0	0
1.35	0	0	5	7	6.2	1	September	1.69	0	0	10	16	16.0	3
-	0	0	0	0	0.0	0	October	0.00	0	0	0	2	2.0	0

				P	ITC	HII	NG BREAK	(DO	1W	١				
2010 ERA	W	L	s	G	ΙP	ER	CAREER by CATEGORY	ERA	W	L	S	G	IP	ER
1.29	1	2	12	26	28.0	4	Home	1.75	3	5	23	59	67.0	13
1.71	0	1	13	21	21.0	4	Road	1.65	4	1	28	56	65.1	12
0.78	0	1	15	23	23.0	2	Day	0.89	2	2	23	46	50.2	5
2.08	1	2	10	24	26.0	6	Night	2.20	5	4	28	69	81.2	20
1.70	0	3	18	35	37.0	7	Pre-ASG	1.83	4	4	28	74	88.2	18
0.75	1	0	7	12	12.0	1	Post-ASG	1.44	3	2	23	41	43.2	7
_	0	0	0	0	0.0	0	Starter	_	0	0	0	0	0.0	0
1.47	1	3	25	47	49.0	8	Reliever	1.70	7	6	51	115	132.1	25

BALLPA	<u>RK B</u>	RE.	<u>AK</u>	DC	W	N	
	ERA	W	L	S	G	ΙP	ER
Angel Stadium	0.00	1	0	3	6	6.0	0
AT&T Park	0.00	0	0	0	1	1.0	0
Ballpark in Arlington	3.60	1	1	0	9	10.0	4
Busch Stadium	0.00	0	0	1	1	1.1	0
Camden Yards	0.00	0	0	3	3	3.0	0
Comerica Park	2.70	0	0	2	3	3.1	1
Dodger Stadium	0.00	0	0	1	2	2.2	0
Fenway Park	6.75	0	0	3	3	4.0	3
Kauffman Stadium	0.00	0	0	4	4	3.1	0
Metrodome	0.00	0	0	1	1	1.0	0
Oakland Coliseum	1.75	3	5	23	59	67.0	13
PETCO Park	0.00	0	0	2	2	2.1	0
Progressive Field	0.00	0	0	3	3	3.1	0
Rogers Centre	0.00	1	0	1	3	4.1	0
Safeco Field	2.25	1	0	0	3	4.0	1
Target Field	0.00	0	0	1	1	1.0	0
Tropicana Field	2.84	0	0	1	4	6.1	2
U.S. Cellular Field	0.00	0	0	1	1	1.2	0
Wrigley Field	0.00	0	0	0	2	1.2	0
Yankee Stadium	1.80	0	0	1	4	5.0	1

Pitcher Year	Pct.	G	РО	Α	Е	тс	DP
2009	.941	68	7	9	1	17	0
2010	1.000	47	4	5	0	9	0
Totals	.962	115	11	14	1	26	0

FIELDING STATISTICS

BAILEY'S CAREER BESTS

Low Hit Complete Game: None

Innings Pitched: 2.0 (14 times), last: July 20, 2010 vs. Boston

Strikeouts: 4 (twice), last: May 23, 2009 vs. Arizona Longest Winning Streak: 4, April 8 to May 31, 2009 Longest Losing Streak: 3 (twice), last: May 13 to July 9, 2010

Longest Scoreless Streak: 21.2, September 6, 2009 to May 8, 2010

GRANT BALFOUR

50

RIGHT-HANDED PITCHER

Height/Weight: 6-2 / 195 Bats/Throws: Right / Right
Birthdate: December 30, 1977 Opening Day Age: 33
Birthplace/Resides: Sydney, Australia / Clearwater, Florida

Major League Service: 6 years, 99 days

Obtained: Signed as a free agent, January 18, 2011

Contract Status: First year of a two-year contract through 2012 with a

club option for 2013.



Has spent parts of seven seasons in the majors with three different teams and has a 3.81 ERA and .222 opponents batting average in 261 career appearances, all but one in relief...posted a 5.44 ERA and .261 opponents batting average in 80 games over his first four seasons but has compiled a 2.98 ERA (60 er in 181.0 ip) and .201 (130 for 646) opponents batting average over his last three campaigns...has 311 career strikeouts, which are the most in Major League history by a pitcher born in Australia... also ranks third in games (261) and wins (19) among his countrymen... led all ML relievers in strikeouts per nine innings (12.65) in 2008 and topped American League relievers in opponents batting average (.143)... missed the entire 2005 season after undergoing "Tommy John" surgery... pitched for the World team in the 2001 All-Star Futures Game...pitched for Australia in the 2000 Olympic Games in Sydney.

2010 HIGHLIGHTS

Made 57 relief appearances, despite spending the month of August on the disabled list...compiled a 2.28 ERA, which ranked eighth among American League relievers...allowed a .216 opponents batting average, including .174 (19 for 109) against right-handed hitters and .267 (24 for 90) against left-handers...opponents hit .161 with runners in scoring position, including .074 with RISP and two outs...now has a .155 (22 for 142) opponents average with RISP and two outs in his career...struck out 56 batters in 55.1 innings and walked just 17 for a strikeout-to-walk ratio of 3.29...now has 311 career strikeouts in 273.2 innings, an average of

ALL-TIME AUSTRALIAN BORN LEADERS

GAMES PITCHED

568 Graeme Lloyd

274 Peter Moylan261 Grant Balfour

115 Ryan Rowland-Smith

84 Mark Hutton

STRIKEOUTS

311 Grant Balfour

304 Graeme Lloyd

220 Ryan Rowland-Smith

204 Damian Moss

195 Peter Moylan

WINS

30 Graeme Lloyd

22 Damian Moss

19 Grant Balfour

17 Peter Moylan

12 Ryan Rowland-Smith

10.23 per nine innings...compiled a 1.04 ERA and .179 opponents batting average in eight interleague appearances...is 4-0 with a 0.55 ERA (2 er in 32.2 ip) and .148 (16 for 108) opponents average in 27 career interleague games...did not allow a run in 13 outings on no days rest (10.1 ip)...allowed 8 of 31 (25.8%) inherited runners to score and first batters faced were 11 for 53 (.208) with four walks...has a .186 (42 for 226) batting average against first batters faced in his career...that is the sixth best mark in the majors since he made his debut in 2001 (min. 250 BFP)...posted a 1.08 ERA in the seventh inning with a .157 opponents batting average...did not allow a run in the seventh inning until Sept. 6 at Boston after 19.2 scoreless frames to begin the year...did not commit an error in four chances and has not made an error in 261 career games (31 chances).

TAMPA BAY: Was on his second career Opening Day roster (also 2009)...allowed a run on two hits in 2.0 innings in his first outing April 8 against Baltimore for his only blown save of the season...was tagged with his only loss May 10 at Los Angeles (AL) when he allowed a run in the bottom of the 11th inning in a 5-4 Rays loss...picked up his first win June 1 at Toronto by tossing 1.1 scoreless innings... struck out a season-high four batters in 2.0 scoreless innings June 6 against Texas...the innings pitched matched his season high (six times)...posted a 0.82 ERA in the month of June, his lowest single-month mark in 2010...retired the only batter he faced July 1 at Minnesota to drop his ERA to a season-low 1.62...then allowed two runs on two hits without retiring a batter July 3 at Minnesota...it was one of just two outings in which he allowed more than one run...had a 2.08 ERA in 44 outings when he was placed on the 15-day disabled list July 31 retroactive to July 30 with an intercostal strain...had a two-

start rehab assignment with Triple-A Charlotte from Aug. 28 to 31, recording a loss and a 10.80 ERA... missed 32 games before he was reinstated from the DL Sept. 1...earned his second win Sept. 13 vs. New York (AL), tossing a scoreless 11th inning followed by Reid Brignac's walk-off home run...made 13 appearances following his return and compiled a 3.00 ERA...fanned Austin Kearns Sept. 15 at New York (AL) for his 305th career strikeout, making him the all-time leader among Australia-born major leaguers...surpassed Graeme Lloyd...made three postseason appearances in the American League Division Series against Texas...did not allow a run in 3.2 innings...has not allowed a run in eight career Division Series games (9.2 ip).

CAREER

2009—Appeared in 73 games, which was second most in one season in Rays history at the time and tied for seventh most in the American League...allowed a .235 opponents batting average...averaged 9.2 strikeouts per nine innings...of the career-high six home runs he allowed, five were three-run homers, which were the most by a major league reliever...had allowed only two in his career entering the season...all six home runs came on the road...three of the three-run home runs resulted in Rays losses... took the loss Aug. 12 at Los Angeles (AL) after Gary Matthews Jr. went deep...allowed a three-run home run to Placido Polanco Aug. 30 at Detroit, spoiling a 3-1 lead...on Sept. 9 at New York (AL), allowed a three-run pinch-hit homer to Jorge Posada in the eighth inning, resulting in a 4-2 loss...in eight interleague games, did not allow a run (8.0 ip, 4 h)...opponents were 1-for-9 with the bases loaded... stranded his first 16 inherited runners, then allowed 18 of his last 51 to score...played in his sixth Major League season but made his first Opening Day roster...earned his first win May 6 at New York (AL), the first Ray to win at new Yankee Stadium...threw 2.2 innings May 30 vs. Minnesota, retiring his first seven batters in relief of David Price...it was his longest relief outing as a Ray and longest since July 20, 2004 at Detroit (3.0 ip) while a member of the Twins...from June 9 to July 5, made 11 consecutive scoreless appearances (13.0 ip, 8 h, 0 r, 3 bb, 14 so)...had three blown saves in a 12-game span (Aug. 30 at Detroit, Sept. 5 vs. Detroit, Sept. 9 at New York-AL)...recorded the save Oct. 3 vs. New York (AL) and had a save in each of his last three appearances of the season (also Sept. 28 and 29 vs. Baltimore).

2008—Had one of the best seasons of any reliever in baseball, leading the majors in several categories and setting career highs in wins, saves, ERA and strikeouts...led all Rays relievers in ERA, opponents average, wins (tied) and strikeouts per nine inning...spent the first two months of the season at Triple-A Durham...was one of the Rays' final cuts in spring training...led all Major League relievers with 12.65 strikeouts per nine innings...this mark currently ranks 10th all time among American League relievers...struck out 36.6 percent of batters faced on the season, tops in the majors and 3rd all time among AL relievers...his 1.54 ERA was fourth best among ML relievers...43 of his 51 outings were scoreless, including 13 of his first 14 appearances...his .143 opponents average led AL relievers and was second in the majors to the Cubs' Carlos Marmol (.135)...saved four games, three of which came while Troy Percival was on the DL...collected his first career save in his season debut May 31 vs. Chicago (AL)...won two games during the three-game sweep of the Cubs at Tropicana Field, June 17 and 19, retiring 9 of the 10 batters he faced...pitched in 10 postseason games for the Rays, second-most on the team behind J.P. Howell...in the World Series-ending Game 5 at Philadelphia, was on the mound for both ends of the rain delay that stretched across three days...total time elapsed was 46 hours...at Durham, was 1-0 and 8-for-8 in save opportunities...allowed just one run in 15 outings covering 23.2 innings...tallied 39 strikeouts against just five hits and 10 walks...held right-handed hitters to a .029 average (1-for-35).

2007—Opened the season at Double-A Huntsville...promoted to Nashville and went 1-1 with five saves and a 1.69 ERA in 24 games for the Sounds...was 0-2 in three relief appearances with the Brewers following his promotion from Triple-A Nashville July 17...was acquired by the Rays July 27 from Milwaukee in exchange for right-handed pitcher Seth McClung...fanned a total of 98 in 68.0 innings pitched at four stops in both the majors and minors...compiled a 0.79 ERA in August...made his Rays debut July 28 vs. Boston (2.0 ip, 2 r, 2 er) in an extra-inning loss...was scored upon in just two of his next 14 appearances...recorded his lone decision as a Ray Aug. 29 at Baltimore, getting the 5-4 win with a scoreless 10th and 11th.

2006—Signed with Cincinnati as a free agent Jan. 12...spent the entire season on the 60-day DL recovering from right elbow and shoulder surgeries...made nine rehab appearances...claimed off waivers by Milwaukee Oct. 5.

2005—Missed the entire 2005 season due to an injury in his final year in the Twins organization...was placed on the 15-day disabled list March 25 with a sore right elbow...underwent Tommy John surgery to repair a torn ulnar collateral ligament May 13 (Dr. Timothy Kremchek)...underwent surgery to repair a torn labrum and torn rotator cuff in his right shoulder Sept. 29 (Kremchek).

2004—Entered the season as the ninth-best prospect in the Twins organization according to *Baseball America*…held opponents to a .238 batting average and struck out 42 batters in 39.1 innings…was on the 15-day disabled list from April 4 to May 13 with a tender right shoulder and from July 26 to Aug. 16 with tendinitis in that shoulder…made two relief appearances for the Twins in the ALDS against the Yankees, a series won 3-1 by New York…worked 2.2 perfect innings and struck out two...came on in Game 2 in relief of Brad Radke, tossing 0.2 frames at Yankee Stadium…worked 2.0 innings in relief of Johan Santana in Game 4 in the Metrodome.

2003—Split the season between Triple-A Rochester and Minnesota...had a pair of stints with the Twins (July 3-16 and Aug. 15 through season's end)...struck out a career-high five batters over 2.1 innings in his first appearance with the Twins July 3 vs. Cleveland...tossed a career-high 4.0 innings, allowing two hits without a run, Aug. 23 vs. Kansas City (0 bb, 4 so)...recorded his first Major League win Aug. 29 at Texas, tossing 2.0 scoreless innings in the 8-5 victory...made his lone ML start Sept. 3 vs. Anaheim and received a no decision (2.2 ip, 4 h, 4 r, 4 er, 5 bb, 3 so, 1 hr)...at Rochester he held opponents to a .188 batting average and struck out 87 batters in only 71 innings...was selected to pitch in the Triple-A All-Star Game but did not participate due to his promotion to the majors.

2002—Ranked third in the Pacific Coast League with 58 appearances for Triple-A Edmonton...held opponents to a .231 average and struck out 88 batters in 71.1 innings.

2001—Began the season at Double-A New Britain...promoted to the Twins July 21...made his major league debut in relief July 22 vs. Seattle (1.2 ip, 1 er)...struck out his first batter faced (Mike Cameron)...was optioned to Edmonton July 29...at New Britain he held opponents to a .149 average and struck out 72 in 50.0 innings...named Twins minor league Pitcher of the Month for May...pitched for the World Team in the All-Star Futures Game July 9 at Seattle's Safeco Field.

2000—Pitched for Australia in the 2000 Olympic Games in Sydney...tied for the team lead in wins (8) at Single-A Fort Myers...struck out 90 batters in 89.0 innings.

1999—Held opponents to a .204 batting average and struck out 95 batters in 91.2 innings at Single-A Quad City...produced a season-high 12 strikeouts over 8.0 innings in a win Aug 9 vs. Fort Wayne.

1998—Led the Appalachian League in wins at Rookie-level Elizabethton.

1997—Made his professional debut in the Gulf Coast League.

PERSONAL/MISCELLANEOUS

Grant Robert Balfour was originally signed by Twins scout Howard Norsetter (Twins)...he and his wife, Angie, have a daughter, Raegan Madison (6/2/11)...graduated from William Clark High School in Kellyville, New South Wales, Australia, where he played baseball and rugby...named Rookie of the Year in the Sydney Baseball League in 1995 and Pitcher of the Year in 1996...spent much of his amateur career as a catcher...in January 2008, Wests Tigers Rugby League Football inducted Grant into their club at Concord Oval...received a special invitation to attend Wests Tigers headquarters to meet the players and be taken on a tour of the training facilities...is a passionate Wests Tigers supporter after growing up following the Balmain Tigers...his father played for Balmain.

					L	IFE'	TIM	E PI	TCH	IING F	REC	ORD)							
Year	Club	W	L	ERA	G	GS	CG	SHO	sv	IP	Н	R	ER	HR	НВ	ВВ	IBB	SO	WP	BK
1997	GCL Twins	2	4	3.76	13	12	0	0	0	67.0	73	31	28	1	4	20	0	43	3	2
1998	Elizabethton	7	2	3.36	13	13	0	0	0	77.2	70	36	29	7	5	27	0	75	6	0
1999	Quad City	8	5	3.53	19	14	0	0	1	91.2	66	39	36	7	6	37	0	95	1	0
2000	Fort Myers	8	5	4.25	35	10	0	0	6	89.0	91	46	42	8	8	34	2	90	10	1
2001	New Britain	2	1	1.08	35	0	0	0	13	50.0	26	6	6	1	0	22	2	72	1	0
	MINNESOTA	0	0	13.50	2	0	0	0	0	2.2	3	4	4	2	0	3	0	2	0	0
	Edmonton	2	2	5.51	11	0	0	0	0	16.1	18	11	10	2	0	10	1	17	2	0
2002	Edmonton	2	4	4.16	58	0	0	0	8	71.1	60	34	33	3	0	30	1	88	2	1
2003	Rochester	5	2	2.41	21	11	0	0	5	71.0	48	21	19	6	3	16	0	87	0	1
	MINNESOTA	1	0	4.15	17	1	0	0	0	26.0	23	12	12	4	0	14	2	30	0	0
2004	MINNESOTA	4	1	4.35	36	0	0	0	0	39.1	35	19	19	4	2	21	1	42	3	0
2005	MINNESOTA									(lı	njured	— Dic	l Not I	Play)						
2006	Dayton	0	0	0.00	2	0	0	0	0	2.0	0	0	0	0	0	0	0	3	0	0
	GCL Reds	0	0	13.50	2	2	0	0	0	1.1	1	2	2	0	1	3	0	2	0	0
	Sarasota	0	0	7.94	5	0	0	0	0	5.2	8	7	5	0	1	3	0	7	4	1
2007	Huntsville	0	0	2.38	8	0	0	0	2	11.1	8	3	3	0	0	4	0	21	0	1
	Nashville	1	1	1.69	24	0	0	0	5	32.0	17	6	6	2	0	11	0	47	0	0
	MILWAUKEE	0	2	20.25	3	0	0	0	0	2.2	4	6	6	1	1	4	0	3	0	0
	TAMPA BAY	1	0	6.14	22	0	0	0	0	22.0	26	15	15	1	0	16	0	27	0	0
2008	Durham	1	0	0.38	15	0	0	0	8	23.2	5	1	1	1	0	10	0	39	1	1
	TAMPA BAY	6	2	1.54	51	0	0	0	4	58.1	28	10	10	3	0	24	1	82	2	0
2009	Tampa Bay	5	4	4.81	73	0	0	0	4	67.1	59	38	36	6	2	33	0	69	1	0
2010	TAMPA BAY	2	1	2.28	57	0	0	0	0	55.1	43	16	14	3	0	17	2	56	4	1
	Charlotte	0	1	10.80	2	2	0	0	0	1.2	2	3	2	0	0	3	0	2	0	0
AL To	tals	19	8	3.65	258	1	0	0	8	271.0	217	114	110	23	4	128	6	308	10	1
NL To		0	2	20.25	3	0	0	0	0	2.2	4	6	6	1	1	4	0	3	0	0
ML To	otals	19	10	3.81	261	1	0	0	8	273.2	221	120	116	24	5	132	6	311	10	1

CAREER TRANSACTIONS

1997 — Signed by the Minnesota Twins organization as a free agent, January 19. 2004 — On disabled list, April 4 to May 13. On disabled list, July 26 to August 16. 2005 — On disabled list, March 25 to October 13. Contract nontender, December 21. 2006 — Signed by the Cincinnati Reds, January 12. On disabled list, March 31 to October 2; included rehabilitation assignments to Dayton, July 10 to 14, Gulf Coast Reds, August 15 to 22, and Sarasota, August 23 to September 7. Claimed off waivers by the Milwaukee Brewers, October 5. 2007 — Released, March 27; resigned by Milwaukee to a minor league contract, March 29. Traded to the Tampa Bay Rays for pitcher Seth McClung, July 27. 2010 — On disabled list, July 30 to August 31; included rehabilitation assignment to Charlotte, August 28 to 31. Elected free agency, November 1. 2011 — Signed by the Oakland Athletics, January 18.

	DIVISION SERIES RECORD																			
Year																				
2004	MIN vs. NYY	0	0	0.00	2	0	0	0	0	2.2	0	0	0	0	0	0	0	2	0	0
2008	TB vs. CWS	0	0	0.00	3	0	0	0	0	3.1	2	0	0	0	0	1	0	4	0	0
2010	TB vs. TEX	0	0	0.00	3	0	0	0	0	3.2	2	0	0	0	0	0	0	1	0	0
Totals	3	0	0	0.00	8	0	0	0	0	9.2	4	0	0	0	0	1	0	7	0	

LEAGUE CHAMPIONSHIP SERIES RECORD Year Club/Opp. W L ERA G GS CG SV IP H R ER HR HB BB IB BS WP BF 2008 TB vs. BOS 0 0 19.29 4 0 0 0 2.1 5 5 5 2 1 4 0 1 0

	WORLD SERIES RECORD																		
Year Club/Opp.	W	L	ERA	G	GS	CG S	НО	SV	IP	Н	R	ER	HR	НВ	ВВ	IBB	so	WP	вк
2008 TR vs PHI	0	0	3.00	3	0	0	0	0	3.0	4	1	1	0	0	3	3	2	1	

			٧	S.	ΤH	E A	MERICA	N LE	ΑG	U	=			
2010							CAREER							
ERA	W	L	S	G	IP	ER	vs. TEAM	ERA	W	L	S	G		ER
2.57	0	0	0	6	7.0	2	Baltimore	3.13	2	0	2	21	23.0	8
5.68	0	0	0	7	6.1	4	Boston	5.34	2	0	2	28	32.0	19
0.00	0	0	0	3	3.2	0	Chicago	5.60	1	0	1	20	17.2	11
2.25	0	0	0	4	4.0	1	Cleveland	4.98	0	0	0	19	21.2	12
0.00	0	0	0	2	1.1	0	Detroit	3.05	3	2	0	20	20.2	7
0.00	0	0	0	3	3.1	0	Kansas City	1.59	1	1	1	14	17.0	3
2.25	0	1	0	5	4.0	1	Los Angeles	6.46	1	3	0	15	15.1	11
13.50	0	0	0	3	1.1	2	Minnesota	5.06	0	0	0	6	5.1	3
1.42	1	0	0	7	6.1	1	New York	4.15	2	2	1	25	21.2	10
6.75	0	0	0	2	1.1	1	Oakland	2.89	0	0	0	11	9.1	3
0.00	0	0	0	3	2.1	0	Seattle	6.30	0	0	0	11	10.0	7
_	0	0	0	0	0.0	0	Tampa Bay	0.00	0	0	0	2	2.2	0
0.00	0	0	0	1	2.0	0	Texas	2.53	2	0	0	17	21.1	6
2.45	1	0	0	3	3.2	1	Toronto	3.48	1	0	1	22	20.2	8

			١	/S.	TH	Εľ	IANOITAN	LE/	١G	UE	:			
2010							CAREER							
ERA	W	L	S	G	ΙP	ER	vs. TEAM	ERA	W	L	S	G	IP	ER
0.00	0	0	0	1	1.0	0	Arizona	5.40	0	1	0	3	5.0	3
0.00	0	0	0	2	2.0	0	Atlanta	0.00	0	0	0	2	2.0	0
_	0	0	0	0	0.0	0	Chicago	0.00	2	0	0	2	3.0	0
_	0	0	0	0	0.0	0	Cincinnati	INF	0	1	0	1	0.0	1
_	0	0	0	0	0.0	0	Colorado	0.00	0	0	0	2	2.2	0
2.45	0	0	0	3	3.2	1	Florida	1.17	1	0	0	8	7.2	1
0.00	0	0	0	2	2.0	0	Houston	0.00	0	0	0	3	4.0	0
_	0	0	0	0	0.0	0	Los Angeles	_	0	0	0	0	0.0	0
_	0	0	0	0	0.0	0	Milwaukee	0.00	0	0	0	2	1.2	0
_	0	0	0	0	0.0	0	New York	0.00	1	0	0	2	3.1	0
_	0	0	0	0	0.0	0	Philadelphia	0.00	0	0	0	1	1.2	0
_	0	0	0	0	0.0	0	Pittsburgh	0.00	0	0	0	1	2.1	0
_	0	0	0	0	0.0	0	San Diego	_	0	0	0	0	0.0	0
_	0	0	0	0	0.0	0	San Francisco	27.00	0	0	0	1	0.2	2
_	0	0	0	0	0.0	0	St. Louis	_	0	0	0	0	0.0	0
_	0	0	0	0	0.0	0	Washington	6.75	0	0	0	2	1.1	1

				N	ION	ΤH	ILY BRE	<u> AKDO</u>	W	N				
2010 ERA	W	L	s	G	ΙP	ER	CAREER by MONTH	ERA	W	L	s	G	ΙP	ER
2.38	0	0	0	9	11.1	3	April	3.86	0	0	1	19	18.2	8
1.69	0	1	0	13	10.2	2	May	5.06	2	1	1	32	32.0	18
0.82	1	0	0	9	11.0	1	June	1.68	6	1	0	39	48.1	9
3.48	0	0	0	13	10.1	4	July	3.88	3	4	3	57	65.0	28
_	0	0	0	0	0.0	0	August	2.26	5	3	0	50	51.2	13
3.38	1	0	0	12	10.2	4	September	6.37	3	1	2	60	53.2	38
0.00	0	0	0	1	1.1	0	October	4.15	0	0	1	4	4.1	2

				P	<u>ITC</u>	HII	NG BREA	<u>KDO</u>	W	N	
2010 ERA	W	L	s	G	IP	ER	CAREER by CATEGORY	ERA	W	L	S G IP ER
2.25	1	0	0	25	24.0	6	Home	3.60	9	3	7 121 135.0 54
2.30	1	1	0	32	31.1	8	Road	4.02	10	7	1 140 138.2 62
2.03	0	0	0	15	13.1	3	Day	4.14	3	4	0 73 74.0 34
2.36	2	1	0	42	42.0	11	Night	3.70	16	6	8 188 199.2 82
2.15	1	1	0	38	37.2	9	Pre-ASG	3.27	9	3	4 116 129.1 47
2.55	1	0	0	19	17.2	5	Post-ASG	4.30	10	7	4 145 144.1 69
_	0	0	0	0	0.0	0	Starter	13.50	0	0	0 1 2.2 4
2.28	2	1	0	57	55.1	14	Reliever	3.72	19	10	8 260 271.0 112

BALLPAF	RK B	RE.	ΑK	DC	W	N	
	ERA	W	L	S	G	ΙP	ER
Angel Stadium	7.50	0	2	0	8	6.0	- 5
Camden Yards	2.45	2	0	0	12	14.2	4
Chase Field	0.00	0	0	0	1	2.0	0
Citi Field	0.00	0	0	0	1	1.2	0
Comerica Park	3.72	1	1	0	9	9.2	4
Coors Field	0.00	0	0	0	2	2.2	0
Fenway Park	6.89	1	0	1	13	15.2	12
Great American	INF	0	1	0	1	0.0	1
Kauffman Stadium	1.17	1	1	0	7	7.2	1
Metrodome	4.59	2	0	0	25	33.1	17
Miller Park	13.50	0	1	0	3	3.1	5
Minute Maid Park	0.00	0	0	0	2	2.0	0
Oakland Coliseum	0.00	0	0	0	6	4.1	0
Olympic Stadium	6.75	0	0	0	2	1.1	1
Original Yankee Stadium	3.00	0	1	0	7	6.0	2
PNC Park	0.00	0	0	0	1	2.1	0
Progressive Field	7.50	0	0	0	7	6.0	5
Rangers Ballpark	3.18	1	0	0	13	17.0	6
Rogers Centre	1.80	1	0	0	10	10.0	2
Safeco Field	7.71	0	0	0	8	7.0	6
Sun Life Stadium	0.00	1	0	0	4	2.1	0
Target Field	13.50	0	0	0	3	1.1	2
Tropicana Field	2.86	7	2	7	96	100.2	32
Turner Field	0.00	0	0	0	2	2.0	0
U.S. Cellular Field	4.82	1	0	0	10	9.1	5
Yankee Stadium	10.13	1	1	0	8	5.1	6

	FIELD	ING	STA	TIST	TICS	3	
Pitcher Year	Pct.	G	РО	Α	Е	тс	DF
2001	1.000	2	0	1	0	1	(
2003	1.000	17	0	4	0	4	0
2004	1.000	36	3	4	0	7	0
2007	1.000	25	1	5	0	6	0
2008	1.000	51	0	5	0	5	0
2009	1.000	73	1	3	0	4	1
2010	1.000	57	2	2	0	4	0
Totals	1.000	261	7	24	0	31	1

BALFOUR'S CAREER BESTS

Low Hit Complete Game: None

Innings Pitched: 4.0, August 23, 2003 vs. Kansas City

Strikeouts: 5 (twice), last: July 3, 2004 at Arizona Longest Winning Streak: 5, August 23, 2008 to May 23, 2009

Longest Losing Streak: 3, August 30, 2009 to May 10, 2010

Longest Scoreless Streak: 14.2, June 8 to July 9, 2008

DARIC BARTON

10

FIRST BASE

Height/Weight: 6-0 / 204 Bats/Throws: Left / Right Birthdate: August 16, 1985 Opening Day Age: 25 Birthplace/Resides: Springfield, Vermont / Corona, California

Major League Service: 2 years, 119 days

Obtained: Acquired from the St. Louis Cardinals with pitchers Kiko Calero and Dan Haren for pitcher Mark Mulder, December 18, 2004

Contract Status: First year of a one-year contract through 2011.



CAREER HIGHLIGHTS

Is a .260 career hitter in 371 games and four seasons with Oakland...also has 211 walks for a .369 on-base percentage...has two full seasons (2008, 2010) and two partial seasons (2007, 2009)...led the American League in walks (110) in 2010 and ranked fifth in on-base percentage (.393)...batted .347 in 18 games with the A's in his Major League debut in 2007 and set an Oakland record by reaching base safely via hit or walk in each of the first 20 games of his career...was originally a first round draft pick of St. Louis in 2003 and spent two seasons in the Cardinals farm system as a catcher...was named to the Midwest League Postseason All-Star team at Single-A Peoria in 2004...was traded to the Oakland organization following the 2004 season in the Mark Mulder deal and was converted to first base...played for the United States team in the Futures Game July 10, 2005 at Comerica Park...missed most of the 2006 season after fracturing the radial head of his left elbow in a game against Iowa May 23.

2010 HIGHLIGHTS

Batted .273 with 10 home runs, 57 RBI and an American League-leading 110 walks...the walks fueled a .393 on-base percentage, which was fifth best in the AL...also ranked second in the league in pitches per plate appearance (4.39), tied for second in times on base (265), tied for fourth in sacrifice hits (12), seventh in games (159) and tied for ninth in triples (5)...led the A's in games, at bats (556), runs (79), hits (152), doubles (33), walks, on-base percentage and slugging percentage (.405), and tied for the lead in sacrifice hits...the slugging percentage is the lowest by a team-leader in Oakland history...the previous low was established in 2009 by Kurt Suzuki (.421)...the sacrifice hits were the most by an Athletic since A.J. Hinch had 13 in 1998, the most by a first baseman in Oakland history and the most by any Major League first baseman since Rod Carew had 16 for California in 1982...all 12 occurred over his first 99 games...had no sacrifice hits over his final 60 games, beginning July 30...stole seven bases, which led AL first basemen and were third most by a first baseman in Oakland history...they were the most since Don Baylor had 24 of his 52 steals in 1976 as a first baseman...led AL first basemen in games (157), games started (155), total chances (1492) and putouts (1404) but committed 10 errors, which tied for second most...his .993 fielding percentage was second lowest among AL qualifiers...had seven errors over his first 30 games (.976 fielding percentage) but just three over his last 127 contests (.998)... the games played, games started, total chances and putouts set Oakland records for a first baseman... the games were second most in Athletics history (Norm Siebern, 162 in 1962)...struck out 102 times, marking the 14th time in Athletics history a player has reached the century mark in walks and strikeouts in the same season...batted .310 with a .490 slugging percentage against left-handed pitching and .259 with a .372 slugging percentage against right-handers...hit nine of his 10 home runs on the road...has hit just six of his 26 career home runs in the Coliseum...also had nine home runs at night...hit .233 with runners in scoring position, including .181 with RISP and two outs...made a team-leading 149 starts hitting second...also hit third five times and sixth once...went 0 for 3 with two strikeouts as a pinch hitter and is now 1 for 13 (.077) with two RBI and eight strikeouts in his career in the pinch.

OAKLAND: Walked a Major League-leading 22 times during the spring, the most walks by an Athletic since spring stats were first available in 1991...the previous best was 17 by Mark McGwire in 1991... then walked three times in the opener, April 5 at Seattle...that tied the Oakland Opening Day record set by Sal Bando in 1975 and matched by Barton in 2008...had his first career four-RBI game April 8 against the Mariners...drove in seven runs over his first five games but then had a career long 16-game streak without a RBI from April 10 to 27...the streak ended when he homered April 28 at Tampa Bay, snapping a career-long 41-game homerless streak...it was his first home run since Sept. 11, 2009... fractured the volar plate in the middle finger of his right hand April 25 against Cleveland but did not miss any games...homered in the 11th inning May 11 at Texas and added the game-winning RBI single in the 13th...according to the Elias Sports Bureau, he is the first Athletic to have a RBI hit in two different extra inning at-bats in the same game since Harry Simpson did it for the Kansas City A's June 12, 1956 in a 9-3, 15-inning win at Washington...had a career-high 11-game hitting streak from May 25 to June 4...hit .341 (14 for 41) during the streak...had a second 11-game hitting streak from Aug. 17 to 28 (16 for 39, .410)...hit safely in 15 consecutive road games from May 25 to June 16 (20 for 58, .345)...tied an Oakland record with three doubles June 26 against Pittsburgh (23rd time, last by Ryan Sweeney, Sept. 14, 2009)...added four RBI, becoming just the third player in Oakland history with three doubles and at least four RBI in a game (Sweeney and Ben Grieve, Sept. 3, 1997 vs. San Francisco)...was ejected from the game July 6 by home plate umpire Mike Winters after striking out in the fifth inning...it was his first career ejection...was ejected for a second time Sept. 12 by Hunter Wendelstedt after striking out to end the game against Boston...homered in the fifth inning July 10 against Los Angeles to snap a career-high tying 0 for 20 streak (also Sept. 8-16, 2008)...it also snapped a 34-game homerless streak... scored a career-high four runs Aug. 28 in Texas when he went 2 for 3 with a home run and two walks... set an Oakland record with five consecutive multi-walk games from Aug. 28 to Sept. 1...reeled off his best month of the season in August when he batted .311 with three home runs, nine RBI and 27 walks (.466 on-base percentage) in 27 games...boasted a .281 average entering September, but he hit .226 with no home runs and four RBI in 28 games in the month...then had his first career two-homer game and drove in a career-high six runs Oct. 1 at Seattle...hit a solo home run in the first inning, his first career grand slam in the second and added a RBI double in the sixth.

CAREER

2009—After spending the entire 2008 season with the A's, Barton split 2009 between Triple-A Sacramento and Oakland...hit .261 with nine home runs and 48 RBI in 70 games with the River Cats and .269 with three home runs and 24 RBI in 54 games with the A's...was batting .147 with a home run and three RBI with Oakland when he was placed on the 15-day disabled list July 28 retroactive to July 27 with a strained left hamstring...hit .302 with two home runs and 21 RBI in 37 games following his return... batted .212 with five extra base hits in Oakland compared to .333 with 11 extra base hits on the road... had more walks (26) than strikeouts (25)...hit .359 with 16 of his 24 RBI against American League West teams and .183 against everyone else...batted .324 with nine RBI in the eighth inning or later and .252 with 15 RBI over the first seven innings...had a .271 batting average with two of his three home runs and 16 of his 24 RBI with two strikes...hit .333 when leading off an inning...batted .231 against a pitcher the first time he saw him in a game and .339 after that...hit .192 with two outs and .306 with less than two outs...appeared in 51 games, including 46 starts, at first base and made just one error for a .998 fielding percentage...opened the season with the River Cats but was recalled by the A's June 8...hit .118 with one RBI in 12 games, four starts, before he was optioned back to Sacramento June 28...recalled for a second time July 20 and hit .176 with a home run and two RBI in five starts before going on the DL with the hamstring injury...began a rehab assignment with the A's affiliate in the Arizona Rookie League Aug. 13 and hit .278 with a home run, three RBI and six walks in six games...was transferred to Single-A Stockton Aug. 20 and went 0 for 4 in one game...was reinstated from the DL the next day and started 37 of the A's final 42 games at first base...hit .310 with two home runs, 16 RBI and 19 runs scored in 24 games in September...drove in a run in six consecutive games from Sept. 20 to 26 (nine RBI total)...had his first career four-hit game Sept. 26 at Los Angeles to boost his batting average to a season-high .281...then went 5 for 25 (.200) over his final seven games...led Sacramento with nine hit by pitches and added 45 walks for a .386 on-base percentage...batted .184 with the bases empty and .368 with runners on (including .400 with runners in scoring position)...hit .273 with seven of his nine home runs against right-handed pitching and .239 against left-handers...committed four errors in 67 games at first base for a .994 fielding percentage...had a 10-game hitting streak from May 6 to 16 (12 for 37, .324)... was batting .203 entering play May 18 when he hit his first home run of the season against Round Rock...went 24 for 77 (.312) with three home runs and 12 RBI over his next 20 games to earn his first promotion to Oakland June 8...was optioned back to Sacramento June 28 and hit .321 with six home runs, 16 RBI and 12 walks (.463 on-base percentage) in 15 games before returning to Oakland for good July 20...had a season best 13-game hitting streak over two stints with the River Cats from June 2 to July 7 (19 for 53, .358).

2008—Struggled in his first full season with the A's as he batted .226 with nine home runs and 47 RBI in 140 games...the average was third lowest in the American League and seventh lowest in Oakland

history...also had the third lowest slugging percentage in the AL...led AL rookies in walks (65) and ranked third in triples (5)...the triples tied for third most by a rookie in Oakland history and the walks tied for fifth most...led the A's in triples, sacrifice hits (6) and intentional walks (5)...his batting average included a .208 mark against right-handed pitching and .273 against lefties...hit .218 in night games, which was the lowest in the AL...batted under .200 in three months including .139 in May, .160 in July and .198 in August...hit at least .269 in the other three months, including .278 in April, .269 in June and .279 in September...compiled a .303 batting average when leading off an inning...hit eight of his nine home runs on the road and six came after the All-Star Break...made a team leading 124 starts at first base and committed 13 errors for a .988 fielding percentage...led AL first basemen in errors and lowest fielding percentage and tied for second in double plays (128)...his fielding percentage was the lowest by a first baseman in Oakland history and the errors tied for second most, falling one short of the record of 14 by Jason Giambi in 1998...also appeared in one game at third base...was the A's Opening Day starter at first base March 25 against Boston in Tokyo and at the age of 22 years, 222 days, he was the A's youngest Opening Day starter since Eric Chavez started at third base in 2000 at the age of 22 years, 117 days...walked three times in the game to tie the Oakland Opening Day record for walks, set by Sal Bando in 1975...went 0 for 4 in the A's Coliseum opener April 1 against Boston...that snapped a career opening streak of 20 consecutive games reaching base via hit or walk, which was the longest such streak to start a career in Oakland history...the previous mark was 14 by Bruce Robinson in 1978...went 4 for 49 (.082) over an 18-game stretch from May 3 to 25...finished May with a .139 batting average, which was the second lowest May batting average in Oakland history to John Donaldson, who hit .134 in 1968...walked in all four plate appearances June 1 at Texas, the first four-walk game of his career...was batting .224 with three home runs and 25 RBI in 89 games before he was placed on the 15-day disabled list July 19 retroactive to July 14 with a neck strain...hit .194 with a home run and three RBI during an eight-game rehab assignment with Triple-A Sacramento from July 24 to 31 and was reinstated from the DL Aug. 1...went 8 for 68 (.118) over his first 20 games following his return, but then hit .307 with four home runs and 15 RBI over his final 31 games...snapped a career long 0 for 20 streak with a RBI double in the sixth inning Sept. 16 against Los Angeles...made his Major League debut at third base Sept. 20 against Seattle...had surgery on his right hip Oct. 24.

2007—Spent the entire regular season at Triple-A Sacramento and also played for the River Cats in the first round of the Pacific Coast League playoffs before he was selected by Oakland Sept. 10...started all 18 games at first base for the A's following his promotion and batted .347 in his Major League debut... of his 25 hits, 13 were for extra bases (nine doubles, four home runs) and he had a .639 slugging percentage...added 10 walks for a .429 on-base percentage...based on a minimum of 75 plate appearances, he had the third best single season batting average in Oakland history, the sixth best slugging percentage and the ninth best on-base percentage...reached base safely via hit or walk in all 18 of his games and had nine multiple hit games...hit .378 with three of his four home runs against right-handed pitching compared to .296 against left-handers...batted .419 on the road and .293 in Oakland...did not commit an error in 159 total chances at first base...made his ML debut Sept. 10 at Seattle and went 2 for 3 with a double and two walks...walked in his first two plate appearances before doubling off Ryan Feierabend in the sixth inning for his first ML hit...had nine hits in his first five games, which tied the Oakland record for most hits by a player in his first five ML games...shares the mark with Mitchell Page (1977), Jeff Cox (1980) and Ben Grieve (1997)...hit his first ML home run Sept. 14 against Texas, a two-run shot off Kason Gabbard in the third inning...batted .293 with nine home runs and 70 RBI in 136 games with Sacramento...led the River Cats in games, runs (84), hits (151), doubles (38), RBI and walks (78)...tied for fourth among all Triple-A batters in walks (78)...led the A's farm system in hits...batted .304 with eight of his nine home runs against right-handed pitching...hit .321 before the All-Star break and .246 after the break...batted over .300 in just one month and that was in July when he hit .454 with 14 doubles, two home runs and 20 RBI in 27 games...appeared in 115 games at first base, 18 at third base and five at designated hitter...had a grand slam and a season high five RBI May 3 at Las Vegas... had a 24-game hitting streak from June 5 to 29, which was the longest streak in the PCL in 2007...hit .490 (49 for 100) during the streak with 14 doubles, two home runs, 20 RBI and 24 runs scored...that included a streak of 10 straight multiple hit games from June 15 to 25 (27 for 40, .675)...went 11 for 20 (.550) with four home runs and 10 RBI in five games against Salt Lake in the first round of the PCL playoffs before he was promoted to Oakland.

2006—Batted .259 with two home runs and 22 RBI in 43 games with Triple-A Sacramento...his season was cut short after fracturing the radial head of his left elbow in a game against Iowa May 23...batted

.338 in 22 road games compared to .171 in 21 home games...hit .326 with runners in scoring position... hit .361 against left-handed pitching compared to .225 against right-handers...hit safely in 19 of his first 25 games, going 28 for 90 (.311)...went 10 for 57 (.175) over his next 18 games before going on the disabled list...played two games with the A's affiliate in the Arizona Rookie League Aug. 15 and 16 and went 1 for 5 with a double...batted .500 with three RBI in four games for Este in the Dominican Winter League...also hit .182 with a home run and three RBI in three playoff games.

2005—Split his season between Single-A Stockton and Double-A Midland and batted a combined .317 with 13 home runs and 89 RBI in 135 games...added 97 walks for a .426 on-base percentage...tied for fourth in all of Minor League Baseball in walks...tied for the best batting average in the A's farm system and ranked fourth in RBI...batted .380 with runners in scoring position and two outs...reached base safely via hit or walk in 123 of his 135 games...appeared in 113 games at first base, 20 at designated hitter and one each at catcher, third base, left field and right field...began the year at Stockton and hit .318 with eight home runs and 52 RBI in 79 games with the Ports...batted .404 with 24 RBI, 23 runs scored and 22 walks in 25 games in June...reached base safely via hit or walk in 40 consecutive games from May 3 to June 13...hit .306 with 37 walks for a .451 on-base percentage during the streak...had three four-hit games with the Ports and all came over an eight-game span from June 16 to 23...was promoted to Midland July 4 and hit .316 with five home runs and 37 RBI in 56 games with the RockHounds, including .348 in August...played for the United States team in the Futures Game July 10 at Comerica Park and went 0 for 1...had a season best 20-game hitting streak from August 7 to 28 and batted .390 during the streak, which equaled the second longest hitting streak in the Texas League in 2005...then hit .303 with a home run and two RBI in nine postseason games to help Midland win the Texas League Championship...played for the Arizona Fall League Champion Phoenix Desert Dogs and hit .267 with one home run and 10 RBI in 24 games...tied for the AFL league lead in walks (21) and had a .429 onbase percentage.

2004—Was named to the Midwest League Postseason All-Star team at catcher while playing for Single-A Peoria...led the Midwest League in on-base percentage (.445), ranked third in batting (.313) and was fourth in slugging (.511)...his on-base percentage ranked second among all minor leaguers and his batting average ranked second among all minor league catchers...ranked fourth in the St. Louis farm system in batting and RBI (77)...also ranked fourth in the ML in walks (69) and fewest strikeouts per plate appearance (8.93)...appeared in just 90 games for Peoria, as he did not join the club until May 16, but led the team in RBI, walks, on-base percentage and slugging and tied for the team lead in home runs (13)...batted .409 with runners in scoring position...appeared in 52 games at catcher and had a .975 fielding percentage...tossed out 18 of 71 (25.4%) attempted base stealers...hit safely in each of his first 12 games from May 16 to 29, his longest hitting streak of the season (20 for 41, .488)...was named Midwest League Player of the Week for the week of May 24-30...had his only two homer game of the season June 7 against Battle Creek...had a season high five RBI July 7 at Battle Creek as part of a streak of nine consecutive games with an RBI from July 5 to 17 (14 RBI total)...went 3 for 12 (.250) with two walks and two stolen bases in three playoff games for Peoria.

2003—Was the first round draft pick of St. Louis and signed June 10...was assigned to Johnson City of the Rookie Appalachian League...ranked third in the league in walks (37) and on-base percentage (.420)...batted .294 with four home runs and 29 RBI in 54 games...led Johnson City in walks and ranked second in on-base percentage...appeared in 37 games at catcher and had a .983 fielding percentage...tossed out 16 of 56 (28.6%) attempted base stealers...also appeared in six games at third base... batted .185 over his first 20 games through July 13...then hit .345 over his final 34 games.

PERSONAL/MISCELLANEOUS

Daric W. Barton...graduated from Marina High School (Huntington Beach, CA) in 2003...hit .372 (29 for 78) with 10 home runs and 27 RBI as a senior.

	LIFETIME PLAYING RECORD																			
Year	Club	AVG.	G	AB	R	Н	2B	3B	HR	RBI	SH	SF	HP	ВВ	SO	SB	CS	SLG	OBP	<u>E</u>
2003	Johnson City	.294	54	170	29	50	10	0	4	29	0	3	2	37	48	0	3	.424	.420	4
2004	Peoria	.313	90	313	63	98	23	0	13	77	0	3	8	69	44	4	4	.511	.445	11
2005	Stockton	.318	79	292	60	93	16	2	8	52	0	4	3	62	49	0	1	.469	.438	9
	Midland	.316	56	212	38	67	20	1	5	37	0	2	0	35	30	1	1	.491	.410	5
2006	Sacramento	.259	43	147	25	38	6	4	2	22	0	1	0	32	26	1	0	.395	.389	7
	Arizona A's	.200	2	5	1	1	1	0	0	2	0	0	0	0	0	0	0	.400	.200	0
2007	Sacramento	.293	136	516	84	151	38	5	9	70	0	4	6	78	69	3	4	.438	.389	17
	OAKLAND	.347	18	72	16	25	9	0	4	8	0	1	1	10	11	1	0	.639	.429	0
2008	OAKLAND	.226	140	446	59	101	17	5	9	47	6	3	3	65	99	2	1	.348	.327	13
	Sacramento	.194	8	31	4	6	0	0	1	3	0	0	0	2	0	0	0	.290	.242	0
2009	Sacramento	.261	70	253	48	66	21	1	9	48	2	4	9	45	43	1	0	.458	.386	4
	OAKLAND	.269	54	160	31	43	12	1	3	24	1	3	2	26	25	0	2	.413	.372	1
	Arizona A's	.278	6	18	3	5	1	0	1	3	0	0	0	6	4	0	0	.500	.458	0
	Stockton	.000	1	4	0	0	0	0	0	0	0	0	0	0	0	0	0	.000	.000	0
2010	OAKLAND	.273	159	556	79	152	33	5	10	57	12	5	3	110	102	7	3	.405	.393	10
ML To	otals	.260	371	1234	185	321	71	11	26	136	19	12	9	211	237	10	6	.399	.369	24

CAREER TRANSACTIONS

2003 — Selected by the St. Louis Cardinals organization in the 1st round (28th selection overall) of the First-Year Player Draft. 2004 — Traded to the Oakland Athletics with pitchers Kiko Calero and Dan Haren for pitcher Mark Mulder, December 18. 2008 — On disabled list, July 14 to 31; included rehabilitation assignment to Sacramento, July 24 to 31. 2009 — On disabled list, July 27 to August 20; included rehabilitation assignment to the Arizona A's, August 13 to 19, and Stockton, August 20

VS. THE AMERICAN LEAGUE CAREER H HR RBI AVG. AB vs. TEAM AVG. AΒ H HR RBI .364 .265 Baltimore .333 Boston .246 .303 Chicago .262 .353 Cleveland .311 .300 Detroit .250 .214 Kansas City .266 .219 Los Angeles .279 .200 Minnesota .157 New York .240 .238 Oakland .322 Seattle .331 Tampa Bay .280 .230 Texas .248 .222 Toronto .213

		V:	S. 1	Ш	E NATIONAL	L LEA	GUE			
2010					CAREER					
AVG.	AB	H	HR F	RBI	vs. TEAM	AVG.	AB	Н	HR	RBI
_	0	0	0	0	Arizona	.000	6	0	0	0
_	0	0	0	0	Atlanta	.167	6	1	0	1
.308	13	4	0	1	Chicago	.308	13	4	0	1
.273	11	3	0	0	Cincinnati	.273	11	3	0	0
_	0	0	0	0	Colorado	.333	3	1	0	0
_	0	0	0	0	Florida	.500	4	2	0	0
_	0	0	0	0	Houston	_	0	0	0	0
_	0	0	0	0	Los Angeles	.000	2	0	0	0
_	0	0	0	0	Milwaukee	_	0	0	0	0
_	0	0	0	0	New York	_	0	0	0	0
_	0	0	0	0	Philadelphia	.100	10	1	0	0
.364	11	4	0	6	Pittsburgh	.364	11	4	0	6
.100	10	1	0	0	St. Louis	.100	10	1	0	0
_	0	0	0	0	San Diego	.500	2	1	0	0
.182	22	4	0	0	San Francisco	.214	42	9	0	4
_	0	0	0	0	Washington	_	0	0	0	0

			IVIC	ואכ	IHLY BKE	ANDU	MN			
2010					CAREER					
AVG.	AB	Н	HRI	RBI	by MONTH	AVG.	AB	Н	HR	RBI
_	0	0	0	0	March	.000	5	0	0	0
.299	77	23	1	8	April	.287	174	50	2	19
.267	105	28	2	12	May	.215	177	38	3	18
.284	102	29	1	10	June	.264	197	52	2	18
.247	81	20	1	8	July	.220	123	27	2	11
.311	90	28	3	9	August	.256	219	56	7	25
.226	93	21	0	4	September	.287	317	91	8	37
.375	8	3	2	6	October	.318	22	7	2	8

BATTING BREAKDOWN

MONTHLY DDE AKDOWN

				AU 1	ING BILLAI	(DOI	VIN			
2010 AVG.	AB	Н	HR	RBI	CAREER by CATEGORY	AVG.	AB	Н	HR	RBI
.285	277	79	1	30	Home	.259	622	161	6	63
.262	279	73	9	27	Road	.261	612	160	20	73
.260	181	47	1	17	Day	.256	386	99	5	36
.280	375	105	9	40	Night	.262	848	222	21	100
.272	320	87	5	32	Pre-ASG	.246	614	151	8	58
.275	236	65	5	25	Post-ASG	.274	620	170	18	78
.310	155	48	4	19	vs. LHP	.296	334	99	9	41
.259	401	104	6	38	vs. RHP	.247	900	222	17	95
.233	146	34	2	42	RISP	.239	297	71	7	101
.313	16	5	1	15	Bases Loaded	.214	28	6	1	27
.000	3	0	0	0	Pinch Hitter	.077	13	1	0	2
-	0	0	0	0	Designated Hitte	er —	0	0	0	0

V DV	-AN		/IN	
AVG.	AB	Н	HR	RBI
.315	92	29	2	14
.238	21	5	0	3
.258	62	16	4	8
.100	10	1	0	0
.346	26	9	0	1
.000	6	0	0	0
.171	35	6	1	5
.000	2	0	0	0
.281	32	9		5
.321	28	9		5
	18	_		3
			6	63
	_		0	0
.278				6
.175				3
.326	86			13
	22	4	0	1
	5	0	0	0
.111	9		1	1
.167	6	1	0	1
	34	7	0	2
			0	1
.429	14	6	1	1
	AVG. 315 238 258 100 346 000 171 .000 281 321 .111 .261 .500 .278 .175 .326 .182 .000 .111 .167 .206 .308	AVG. AB .315 92 .238 21 .258 62 .100 10 .346 26 .000 6 .171 35 .000 2 .281 32 .321 28 .111 18 .261 617 .500 2 .278 54 .175 40 .326 86 .182 22 .000 5 .111 9 .167 6 .206 34 .308 13	AVG. AB H .315 92 29 .238 21 5 .258 62 16 .100 10 1 .346 26 9 .000 6 0 .171 35 6 .000 2 0 .281 32 9 .321 28 9 .321 28 9 .321 28 9 .321 28 9 .321 28 9 .321 28 9 .321 28 9 .321 28 9 .321 28 9 .321 28 9 .326 617 161 .500 2 1 .278 54 15 .175 40 7 .326 86 28 .182 <	AVG. AB H HR .315 92 29 2 .238 21 5 0 .258 62 16 4 .100 10 1 0 .346 26 9 0 .000 6 0 0 .171 35 6 1 .000 2 0 0 .281 32 9 3 .321 28 9 2 .111 18 2 1 .261 617 161 6 .500 2 1 0 .278 54 15 1 .175 40 7 1 .326 86 28 3 .182 22 4 0 .000 5 0 0 .111 9 1 1 .167 6 <td< td=""></td<>

BALLPARK BREAKDOWN

First Ba	se						
YEAR	PCT.	G	PO	Α	Е	TC	DP
2007	1.000	18	153	7	0	160	19
2008	.988	134	1021	73	13	1107	128
2009	.998	51	418	25	1	444	39
2010	.993	157	1404	78	10	1492	121
Totals	.993	360	2996	183	24	3203	307

FIELDING STATISTICS

Third Base YEAR PCT. G PO Α Ε TC 1.000 Totals 1.000

BARTON'S CAREER BESTS

Hits: 4, September 26, 2009 at Los Angeles (AL) Home Runs: 2, October 1, 2010 at Seattle Runs Batted In: 6, October 1, 2010 at Seattle Stolen Bases: 1 (10 times), last: September 11, 2010 vs. Boston

Hitting Streak: 11 (twice), last: August 17 to 28, 2010 Hitless Streak (At Bats): 20 (twice), last: July 4 to 10, 2010

Grand Slams: 1, October 1, 2010 at Seattle (Luke French).

Pinch-Hit Home Runs: None. Inside-The-Park Home Runs: None. Game Ending Home Runs: None. Lead Off Home Runs: None

JERRY BLEVINS

LEFT-HANDED PITCHER

Height/Weight: 6-6 / 175 Bats/Throws: Left / Left Birthdate: September 6, 1983 Opening Day Age: 27 Birthplace/Resides: Johnson City, Tennessee / Swanton, Ohio

Major League Service: 1 year, 162 days

Obtained: Acquired from the Chicago Cubs with Rob Bowen in ex-

change for Jason Kendall and cash, July 16, 2007

Contract Status: First year of a one-year contract through 2011.



CAREER HIGHLIGHTS

Has a 3.97 ERA in 125 games over four seasons with the A's...spent his first full season at the Major League level in 2010, posting a 3.70 ERA in 63 games...appeared in 62 games with the A's over the previous three seasons...made his Major League debut with six games in 2007, pitched in 36 games over the final three months of 2008 and had 20 outings over three stints in 2009...was originally drafted by the Cubs in the 17th round of the 2004 draft, but was traded to the A's organization mid-way through the 2007 season as part of the Jason Kendall trade...has 374 strikeouts in 322.1 career minor league innings (10.44 per nine innings)...was named to the Northwest League postseason All-Star team in his first professional season in 2004 while pitching for Boise.

2010 HIGHLIGHTS

The 2010 season was his fourth in the majors but it marked the first time he spent the entire year at the big league level...was 2-1 with a save and a 3.70 ERA in a career-high 63 appearances...the save was the first of his career...allowed seven home runs in 48.2 innings after yielding five home runs in 64.2 innings over his first three seasons combined...four of the seven home runs came against the first batter he faced in an outing, which tied for the American League lead...has surrendered seven of his 12 career home runs to first batters faced...allowed 12 of 34 (35.3%) inherited runners to score, which was the sixth highest percentage in the AL, and first batters faced were 15 for 59 (.254) with four walks...yielded a .274 opponents batting average, including .231 (21 for 91) against left-handed hitters and .311 (33 for 106) against right-handers...issued 14 of his 18 walks and allowed five of his seven home runs to righties...his career splits are .227 (42 for 185) against lefties and .276 (71 for 257) against righties...30 of his 39 walks and nine of his 12 home runs have come against right-handed hitters...had a 5.00 ERA in 38 outings on one day of rest or less compared to a 2.08 ERA in 25 appearances with two days or rest or more...posted a 2.37 ERA and .248 opponents batting average in 41 games at night compared to an 8.44 ERA and .354 opponents average in 22 outings during the day...did not allow a run in five outings against Kansas City (2.2 ip) and has not allowed a run in 11 career appearances against the Royals (9.0 ip)...tossed fewer than one inning in 34 of his 63 outings.

OAKLAND: Tossed a season-high 2.0 scoreless innings in his first outing April 5 against Seattle, a mark he would match May 26 at Baltimore and Aug. 30 at New York...picked up both of his wins over his first seven games of the season, April 7 against Seattle and April 17 against Baltimore...allowed a season-high three runs on a season-high three hits in 0.2 innings May 15 at Los Angeles...that started an eight-batter stretch through May 18 where the opposition went 7-for-7 with a sacrifice hit and scored five runs...finished May with a 7.71 ERA and .406 opponents batting average...struck out a career-high tying four batters in 2.0 innings May 26 at Baltimore (also Sept. 24, 2009 vs. Texas)...issued a careerhigh three walks and was charged with the loss June 17 at Chicago (NL)...had a career-high tying 9.2 inning scoreless streak over a 13-game stretch from June 25 to July 23...allowed six hits, did not walk a batter and struck out nine during the streak...made his 100th career appearance July 7 against New York when he tossed a scoreless seventh inning...posted a 1.00 ERA with no walks in 13 games in July (9.0 ip)...now has a 0.83 ERA (2 er in 21.2 ip) in 25 career appearances in July...was charged with his only blown save of the season Aug. 18 against Toronto when he entered the game with the bases loaded and a 4-2 lead, and allowed a two-run single to Lewis...came back the next day to retire the side in order in the ninth inning of the A's 4-3 win over Tampa Bay for his first Major League save...tossed a career-high 43 pitches over 2.0 shutout innings Aug. 30 at New York...hurled a scoreless sixth inning Sept. 15 at

Kansas City but that would be his last outing of the season due to a left shoulder strain...had surgery to repair a labrum tear in his left hip following the season.

CAREER

2009—Made the A's Opening Day roster for the first time and had three stints with Oakland, compiling a 4.84 ERA in 20 relief appearances...posted a 12.46 ERA in five relief appearances over his first two stints but returned when rosters expanded in September to compile a 3.00 ERA in 15 appearances... allowed a .229 batting average overall, including .218 against right-handed hitters and .250 against lefthanders...walked just six while striking out 23 in 22.1 innings...yielded a .190 average with runners in scoring position...posted a 0.90 ERA and .147 opponents average in 11 outings at night and had an 8.03 ERA and .286 opponents average in nine day games...owned a 2.70 ERA and .167 opponents batting average in seven outings on the road and a 5.74 ERA and .254 opponents average in 13 appearances in Oakland...allowed 2 of 9 (22.2%) inherited runners to score and first batters faced were 4 for 18 (.222) with a pair of walks...was on the A's Opening Day roster and, after walking the only batter he faced in his first outing and allowing four runs on two hits and two walks in his second outing April 15 against Boston, he was optioned to Triple-A Sacramento April 18...was recalled May 4 and allowed two runs on five hits in 3.2 innings (4.91 ERA) over three outings before being sent back to Sacramento May 14...returned for the final time when rosters expanded on Sept. 1...did not allow a run over his first five outings in September (5.2 ip) but then yielded at least one run in five of his final 10 outings (4.38 ERA)...retired 22 of 23 batters from Sept. 20 to Oct. 2, including 13 by strikeout...struck out a careerhigh four in 2.0 perfect innings Sept. 24 against Texas...was 5-3 with two saves and a 3.84 ERA in 45 relief appearances with Sacramento...walked just 18 while striking out 62 in 63.1 innings...allowed a .271 batting average, including .263 by right-handers and .286 by left-handers...yielded four of his five home runs to righties...opponents batted .235 with runners in scoring position, including .189 with RISP and two outs...allowed 7 of 29 (24.1%) inherited runners to score and converted 2 of 6 (33.3%) save opportunities...had a 7.36 ERA in the ninth inning and a 2.57 ERA in innings six through eight...had a 2.76 ERA and .209 opponents batting average in 24 outings at home and a 4.99 ERA and .328 opponents average in 21 appearances on the road...had a 3.72 ERA during his first stint with Sacramento, including April 26 against Las Vegas when he tossed a season-high 3.0 scoreless innings...returned for his second stint following his May 14 option and allowed seven runs in 5.1 innings (11.81 ERA) over his first five outings...then had a season-best 10.0 inning scoreless streak over his next seven games from May 29 to June 14...allowed his first inherited runner to score June 29 after stranding each of his first 12...finished June with a 2-0 record and a 1.32 ERA in 10 relief appearances...recorded his only two saves in backto-back outings Aug. 15 and 17 at Memphis.

2008—Spent the first three months of the season at Triple-A Sacramento where he was 2-2 with a 2.78 ERA and 10 saves in 28 relief appearances...was promoted to Oakland July 4 and spent the remainder of the season with the A's, going 1-3 with a 3.11 ERA in 36 relief appearances...allowed a .230 opponents batting average with Oakland, which included a .193 mark against left-handed hitters and .256 against right-handers...allowed both of his home runs against righties and had a .402 slugging percentage against righties and .228 against lefties...allowed 5 of 24 (20.8%) inherited runners to score but first batters faced were 10 for 31 (.323) with three walks...yielded a .271 batting average with the bases empty and .188 with runners on base...including .179 with runners in scoring position...did not allow a run in 12 outings on no days rest (10.0 ip)...had a 0.81 ERA in 21 outings on one day rest or less and a 6.46 ERA in his other 15 outings...compiled a 0.98 ERA and .133 opponents batting average in 17 outings in Oakland...had a 1.69 ERA in 15 games during the day...was recalled from Sacramento July 4 and did not allow a run over his first eight games and 9.1 innings...that extended his career best scoreless streak to 9.2 innings dating back to 2007...the streak ended July 25 against Texas when he allowed a run in the seventh inning and took the loss...then picked up his first Major League win in his next outing July 27, also against the Rangers, when he tossed 1.1 scoreless innings in a 6-5 A's win...did not allow a run in 12 of his first 13 outings and had a 0.66 ERA at the conclusion of play Aug. 1...then allowed nine runs over his next eight outings through Aug. 22 for a 6.97 ERA...including Aug. 17 against Chicago when he tossed a career high 2.2 scoreless innings and retired all seven batters that he faced...compiled a 2.63 ERA from Aug. 26 until the end of the season...allowed all three of his inherited runners to score over his final four games after allowing just 2 of his first 21 to score (9.5%)...converted 10 of 11 (90.9%) save opportunities in his 28 appearances with Sacramento and led the River Cats in saves...struck out 36 batters and walked just six in 32.1 innings...allowed a .244 opponents batting average, which included a .235 mark by right-handed hitters and .262 by left-handers...allowed 2 of 10 (20.0%) inherited runners to score...had a 1.72 ERA and .182 opponents batting average in 15 outings at home...allowed four runs on five hits in 0.2 innings in his second outing of the season April 7 at Portland...then posted a 1.72 ERA over his final 26 minor league appearances...had a 1.46 ERA in 10 appearances in May and a 1.86 ERA and .147 opponents batting average in nine outings in June.

2007—Began the season with Single-A Daytona of the Florida State League in the Chicago Cubs organization but finished it in the Major Leagues with Oakland...had a loss and a 9.64 ERA in six relief appearances with the A's and allowed a .348 opponents batting average...left-handed hitters were 3 for 9 (.333) and right-handers were 5 for 14 (.357)...stranded all three of his inherited runners and first batters faced were 2 for 6 (.333)...was selected from Triple-A Sacramento Sept. 15 after the River Cats won the Pacific Coast League Championship and made his ML debut with Oakland Sept. 16 against Texas... entered the game in the ninth inning with the A's trailing 11-9 and retired the side in order...struck out the first batter he faced, David Murphy...allowed at least one run in three of his six outings with the A's...was a combined 5-5 with a 1.63 ERA in 56 relief appearances with four minor league teams in two different organizations...converted all 10 of his save opportunities and allowed 5 of 25 (20.0%) inherited runners to score...walked just 18 and struck out 102 in 77.1 innings...had a strikeout to walk ratio of 5.67 and averaged 11.87 strikeouts per nine innings...yielded just three home runs, or one every 25.8 innings...allowed a .200 opponents batting average, which included .198 against right-handed hitters and .205 against left-handers...opponents hit .197 with runners in scoring position...was acquired by the A's from the Chicago Cubs along with Rob Bowen in exchange for Jason Kendall and cash considerations July 16...was assigned to Double-A Midland following the trade and was 1-3 with a save and a 3.32 ERA in 17 relief appearances with the RockHounds...was promoted to Triple-A Sacramento Aug. 31 and made one regular season appearance with the River Cats Sept. 1 at Tucson (2.2 ip, 1 h, 4 so)... then went 1-0 with two saves in four postseason appearances for Sacramento and did not allow a run in 9.0 innings (4 h, 2 bb)...struck out 20 of the 33 batters he faced...did not allow a run over his final 17.2 minor league innings...began the season at Single-A Daytona in the Cubs organization and was 1-0 with six saves and a 0.38 ERA in 15 appearances...was promoted to Double-A Tennessee May 17 and was 2-2 with three saves and a 1.53 ERA in 23 appearances with the Smokies...allowed just one run over an 18-game span from May 20 to July 1 (24.0 ip, 0.38 ERA).

2006—Combined for a 1-3 record, two saves and a 6.13 ERA in 29 games with Single-A Daytona, short season Single-A Boise and Double-A West Tenn...allowed a .301 opponents batting average, which included a .288 mark against right-handed hitters and .341 against left-handers...his opponents average jumped to .375 with runners in scoring position although that number dropped to .190 with RISP and two outs...began the year in extended spring training and was sent to Daytona May 23...was 0-1 with a save and a 9.00 ERA in eight relief appearances with the Cubs...was transferred to Boise of the short season Northwest League June 18 and was 1-2 with a 6.04 ERA in 16 games with the Hawks...was promoted to West Tenn Aug. 23 and ended up posting his best numbers in his Double-A debut...had one save and compiled a 1.42 ERA in five relief appearances with the Diamond Jaxx.

2005—Spent the entire season at Single-A Peoria and was 3-7 with 14 saves a 5.54 ERA in 48 games, including two starts...finished third in the Cubs farm system in saves and was second among Midwest League relievers with 12.21 strikeouts per nine innings...struck out 90 batters in 66.1 innings in relief and fanned 96 batters in 76.1 innings overall (11.32 per nine innings)...led Peoria in appearances and saves...converted 14 of 19 (73.7%) save opportunities...allowed a .260 opponents batting average, which included a .246 mark against left-handed hitters and .263 against right-handers...opponents hit .162 with runners in scoring position and two outs...picked up the win in his first professional start July 27 in the second game of a doubleheader against Daytona (5.0 ip, 3 h, 1 r, 1 er, 1 bb, 5 so).

2004—Made his professional debut at Single-A Boise of the short season Northwest League and was 6-1 with five saves and a 1.62 ERA in 23 relief appearances...was named to the NWL Postseason All-Star Team...tied for the Hawks team lead in wins and saves...held the opposition to a .145 batting average...allowed just one home run in 33.1 innings and struck out 42, an average of 11.34 per nine innings...did not allow a run over his final 15 regular season outings (22.2 ip)...then had three saves in three post season appearances (3.1 ip, 3 h, 1 r, 1 bb, 4 so) as Boise swept Vancouver in the best of five Northwest League Championship Series.

PERSONAL/MISCELLANEOUS

Jerry Blevins was originally signed by Cubs scout Brian Williams...graduated from the University of Dayton...supports the A's Home Run Readers Program...pitched for the 2007 USA World Cup team that won the gold medal in Chinese Taipei.

	LIFETIME PITCHING RECORD																			
Year	Club	W	L	ERA	G	GS	CG S	ЭНО	SV	IP	Н	R	ER	HR	НВ	ВВ	IBB	SO	WP	BK
2004	Boise	6	1	1.62	23	0	0	0	5	33.1	17	7	6	1	3	21	1	42	2	0
2005	Peoria	3	7	5.54	48	2	0	0	14	76.1	75	51	47	6	5	38	0	96	5	0
2006	Daytona	0	1	9.00	8	0	0	0	1	11.0	18	12	11	0	1	4	0	9	0	1
	Boise	1	2	6.04	16	0	0	0	0	22.1	27	22	15	3	3	8	0	19	1	0
	West Tenn	0	0	1.42	5	0	0	0	1	6.1	5	1	1	0	1	1	0	8	0	0
2007	Daytona	1	0	0.38	15	0	0	0	6	23.2	13	1	1	0	1	5	2	32	0	0
	Tennessee	2	2	1.53	23	0	0	0	3	29.1	23	5	5	1	1	8	1	37	1	0
	Midland	1	3	3.32	17	0	0	0	1	21.2	18	10	8	2	0	5	1	29	2	0
	Sacramento	1	0	0.00	1	0	0	0	0	2.2	1	0	0	0	0	0	0	4	0	0
	OAKLAND	0	1	9.64	6	0	0	0	0	4.2	8	6	5	1	0	2	0	3	0	0
2008	Sacramento	2	2	2.78	28	0	0	0	10	32.1	31	16	10	3	2	6	1	36	2	0
	OAKLAND	1	3	3.11	36	0	0	0	0	37.2	32	14	13	2	3	13	2	35	0	0
2009	Sacramento	5	3	3.84	45	0	0	0	2	63.1	65	28	27	5	4	18	4	62	3	0
	OAKLAND	0	0	4.84	20	0	0	0	0	22.1	19	12	12	2	0	6	1	23	0	0
2010	OAKLAND	2	1	3.70	63	0	0	0	1	48.2	54	20	20	7	1	18	1	46	0	0
ML To	tals	3	5	3.97	125	0	0	0	1	113.1	113	52	50	12	4	39	4	107	0	0

CAREER TRANSACTIONS

2004 — Selected by the Chicago Cubs organization in the 17th round of the First-Year Player Draft. **2007** — Traded to the Oakland Athletics with catcher Rob Bowen in exchange for Jason Kendall and cash, July 16.

			٧	S.	TH	E A	MERICA	N LE	ΑG	UE	=			
2010							CAREER							
ERA	W	L	S	G	ΙP	ER	vs. TEAM	ERA	W	L	S	G	ΙP	ER
1.59	1	0	0	5	5.2	1	Baltimore	1.29	1	0	0	6	7.0	1
2.45	0	0	0	5	3.2	1	Boston	13.50	0	1	0	8	5.1	8
13.50	0	0	0	2	0.2	1	Chicago	2.08	0	0	0	8	8.2	2
0.00	0	0	0	4	3.0	0	Cleveland	3.12	0	0	0	8	8.2	3
0.00	0	0	0	1	0.2	0	Detroit	10.13	0	0	0	3	2.2	3
0.00	0	0	0	5	2.2	0	Kansas City	0.00	0	0	0	11	9.0	0
6.23	0	0	0	5	4.1	3	Los Angeles	4.63	0	0	0	13	11.2	6
4.91	0	0	0	4	3.2	2	Minnesota	3.52	0	0	0	8	7.2	3
1.59	0	0	0	5	5.2	1	New York	1.13	0	0	0	7	8.0	1
_	0	0	0	0	0.0	0	Oakland	_	0	0	0	0	0.0	0
8.44	1	0	0	8	5.1	5	Seattle	7.07	1	1	0	18	14.0	11
3.00	0	0	1	4	3.0	1	Tampa Bay	1.17	0	0	1	8	7.2	1
3.60	0	0	0	6	5.0	2	Texas	1.88	1	1	0	15	14.1	3
5.40	0	0	0	2	1.2	1	Toronto	10.80	0	1	0	5	5.0	6

			<u>\</u>	<u>/S.</u>	TH	E 1	IANOITAN	L LEA	٩G	UE				
2010 ERA	W	L	s	G	IP	ER	CAREER vs. TEAM	ERA	W	L	s	G	ΙP	ER
13.50	0	1	0	2	0.2	1	Chicago	13.50	0	1	0	2	0.2	1
INF	0	0	0	1	0.0	1	Cincinnati	INF	0	0	0	1	0.0	1
0.00	0	0	0	1	1.0	0	Pittsburgh	0.00	0	0	0	1	1.0	0
0.00	0	0	0	3	2.0	0	San Francisco	0.00	0	0	0	3	2.0	0

				N	<u>ION</u>	TH	ILY BRE	<u> AKDO</u>	WI	<u> </u>				
2010 ERA	W	L	s	G	ΙP	ER	CAREER by MONTH	ERA	W	L	s	G	ΙP	ER
3.38	2	0	0	10	10.2	4	April	6.35	2	0	0	12	11.1	8
7.71	0	0	0	11	7.0	6	May	6.75	0	0	0	14	10.2	8
3.24	0	1	0	12	8.1	3	June	3.24	0	1	0	12	8.1	3
1.00	0	0	0	13	9.0	1	July	0.83	1	1	0	25	21.2	2
3.86	0	0	1	11	9.1	4	August	4.44	0	2	1	24	24.1	12
4.15	0	0	0	6	4.1	2	September	3.89	0	1	0	36	34.2	15
_	0	0	0	0	0.0	0	October	7.71	0	0	0	2	2.1	2

				Р	ITC	HII	NG BREAK	(DO	1W	١				
2010							CAREER							
ERA	W	L	S	G	ΙP	ER	by CATEGORY	ERA	W	L	S	G	IP	ER
4.13	2	0	1	32	24.0	11	Home	3.60	3	1	1	65	60.0	24
3.28	0	1	0	31	24.2	9	Road	4.39	0	4	0	60	53.1	26
8.44	1	1	0	22	10.2	10	Day	5.53	2	1	0	48	40.2	25
2.37	1	0	1	41	38.0	10	Night	3.10	1	4	1	77	72.2	25
3.77	2	1	0	39	31.0	13	Pre-ASG	4.31	2	1	0	48	39.2	19
3.57	0	0	1	24	17.2	7	Post-ASG	3.79	1	4	1	77	73.2	31
_	0	0	0	0	0.0	0	Starter	_	0	0	0	0	0.0	0
3.70	2	1	1	63	48.2	20	Reliever	3.97	3	5	1	125	113.1	50

BALLPA	<u> RK B</u>	RE.	<u>AK</u>	DC	W	N	
	ERA	W	L	S	G	ΙP	ER
Angel Stadium	7.71	0	0	0	5	4.2	4
AT&T Park	0.00	0	0	0	2	1.2	0
Ballpark in Arlington	0.00	0	0	0	5	4.0	0
Camden Yards	0.00	0	0	0	4	5.0	0
Comerica Park	10.13	0	0	0	3	2.2	3
Fenway Park	18.00	0	1	0	4	2.0	4
Kauffman Stadium	0.00	0	0	0	5	3.0	0
Metrodome	4.50	0	0	0	2	2.0	1
Oakland Coliseum	3.60	3	1	1	65	60.0	24
Old Yankee Stadium	0.00	0	0	0	2	2.1	(
Progressive Field	1.59	0	0	0	6	5.2	1
Rogers Centre	12.00	0	1	0	3	3.0	4
Safeco Field	8.44	0	1	0	6	5.1	5
Target Field	10.80	0	0	0	2	1.2	2
Tropicana Field	0.00	0	0	0	3	3.0	(
U.S. Cellular Field	0.00	0	0	0	4	4.1	(
Wrigley Field	13.50	0	1	0	2	0.2	1
Yankee Stadium	3.86	0	0	0	2	2.1	1

	1 1555	<u>шке</u>	<u> </u>	(110	1100	•	
Pitcher Year	Pct.	G	РО	Α	E	тс	DP
2007	_	6	0	0	0	0	0
2008	.500	36	0	3	3	6	1
2009	1.000	20	0	1	0	1	0
2010	.778	63	2	5	2	9	0
Totals	.688	125	2	9	5	16	1

FIFL DING STATISTICS

BLEVINS' CAREER HIGHS

Low Hit Complete Game: None

Innings Pitched: 2.2, August 17, 2008 vs. Chicago (AI)

Strikeouts: 4 (twice), last: May 26, 2010 at Baltimore

Longest Winning Streak: 2, April 7 to 17, 2010

Longest Losing Streak: 2 (twice), last: August 7 to 22, 2008

Longest Scoreless Streak: 9.2 (twice), last: June 25 to July 23, 2010

DALLAS BRADEN

51

LEFT-HANDED PITCHER

Height/Weight: 6-1 / 185 Bats/Throws: Left / Left
Birthdate: August 13, 1983 Opening Day Age: 27
Birthplace/Resides: Phoenix, Arizona / Stockton, California

Major League Service: 3 years, 39 days

Obtained: Selected in the 24th round of the 2004 First-Year Player Draft

Contract Status: First year of a one-year contract through 2011.



CAREER HIGHLIGHTS

Is 25-35 with a 4.20 ERA in 91 career appearances, including 76 starts, in four seasons with the A's... tossed the 19th perfect game in Major League history May 9, 2010 against Tampa Bay...was 8-9 with a 3.89 ERA in 22 starts in 2009 before missing the final two months of the season with an injury...made his Major League debut with Oakland in 2007 and, after picking up the win in his debut, lost each of his final eight decisions...his debut came after appearing in just 10 games in 2006 because of a humoral defect in his left shoulder...was originally drafted by the A's in the 24th round of the 2004 draft...was named the A's Organizational Pitcher of the Year in 2005 after going 15-5 with a 3.52 ERA in 23 starts with Single-A Stockton and Double-A Midland.

2010 HIGHLIGHTS

Had one of the most memorable performances in Oakland history with his Mother's Day Perfect Game yet finished the season with an 11-14 record despite a 3.50 ERA...the ERA was sixth lowest in Oakland history among pitchers with a losing record and was the lowest since 1978 when Matt Keough went 8-15 with a 3.24 ERA and Rick Langford posted a 7-13 mark and a 3.43 ERA...the last Major Leaguer with an ERA of 3.50 or lower and a winning percentage of .440 or worse was Omar Daal, who was 8-12 with a 2.88 ERA for Arizona in 1998...had the fourth-lowest run support in the American League (3.60)... ranked fifth in the AL in fewest walks per nine innings (2.01) and had the eighth lowest opponents onbase percentage (.294)...also tied for the league lead in shutouts (2), tied for second in pickoffs (8) and ranked fourth in complete games (5)...now has 19 career pickoffs...since 2007, only Mark Buehrle (31) and Andy Pettitte (23) have more pickoffs...opponents were successful in just 1 of 3 (33.3%) stolen base attempts, which tied for the lowest percentage in the AL...has yielded just one stolen base over the last two years, while opponents are 4 for 11 (36.4%) off him in his career...tied for fifth in the AL in losses (14), becoming just the second A's pitcher over the last 12 years to lose at least 14 games (Greg Smith, 16 in 2008)...averaged 14.8 pitches per inning, which was third fewest in the AL...had career bests in nearly every category, including ERA, opponents batting (.249), opponents on-base percentage and opponents slugging (.373)...is now 19-23 with a 3.66 ERA over the last two seasons, with his ERA ninth lowest among AL pitchers with 300 or more innings over that span...opponents hit .249 in 2010, including .242 by right-handed hitters and .271 by left-handers...entered the season with a .295 mark against righties and .236 against lefties...yielded a .239 mark with runners in scoring position after entering the season with a .315 career mark with RISP...was 6-11 with a 4.15 ERA in 18 starts on four days rest and 5-3 with a 2.55 ERA in 12 starts on five days rest or more...yielded 48 of his 83 runs in the fifth through seventh innings...had a 2.18 ERA over the first four innings of a game and 5.70 from the fifth inning on...received run support of two runs or fewer in 17 of his 30 starts...had 17 runs of support in his 14 losses (83.1 ip, 1.84 RSA) and now has 36 runs of support in his 35 career losses (192.0 ip, 1.69 RSA)...is 2-32 in 45 career starts with support of two runs or fewer, compared to 22-3 in 31 starts with run support of three or more...has career run support of 3.62 (181 rs in 450.0 ip) as a starter...made 10 starts with Landon Powell as his catcher, a pairing that produced a 4-6 record with four complete games, two shutouts and a 2.75 ERA (22 er in 72.0 ip) in those starts, including the perfect game...was 7-8 with a 3.95 ERA (53 er in 120.2 ip) in his other 20 starts....was part of four double plays on defense, which tied for second among AL pitchers...the A's were 13-17 (.433) in his starting assignments and are 33-43 (.434) in his 76 career starts...tossed six or more innings in 22 of his 30 starts, allowed two runs or fewer 14 times and walked two batters or fewer 27 times.

OAKLAND: Struck out a career-high 10 batters in his first start of the season, April 6 against Seattle, but had a no decision in a 2-1, 10-inning loss...then won each of his next three starts to give him a career-high four-game winning streak dating back to July 31, 2009...allowed a career-high 11 hits in a 4-2 loss to Texas May 3...matched that hit total May 30 at Detroit and June 9 against Los Angeles...pitched the 19th of the 20 perfect games in Major League history May 9 against Tampa Bay (including Don Larsen's in the 1956 World Series)...it was the second by an Athletic and came 42 years and one day after Catfish Hunter did it against Minnesota May 8, 1968...according to the Elias Sports Bureau, he is the first pitcher to throw a perfect game against a team entering the day with the best record in the majors...it came in his 68th career appearance, which is third fewest among the 20 pitchers with a perfect game...was

AFTER THE PERFECT GAME

- Presented the Top Ten list on the Late Show with David Letterman May 11
- Guest on the CBS Early Show May 13 with his grandmother, Peggy Lindsey
- Cover of Sports Illustrated
- · Featured on HBO's Real Sports With Bryant Gumbel
- Spikes and a game ball are on display in the National Baseball Hall of Fame
- Donated other memorabilia from the game to the Stockton Hall of Fame
- Honored by the Athletics in a pre-game ceremony May 21 when he was presented with home plate from the game and given a ring with 27 diamonds around its base and 51 diamonds on its face
- Honored in an on-field ceremony May 22 at the Stockton Ports game where Stockton Mayor Ann Johnston presented him with a key to the city and a proclamation

named American League Player of the Week for his effort...it was the sixth no-hitter by an Oakland Athletic, the first since Dave Stewart on June 29, 1990 against Toronto...Braden's came at the age of 26 years, 269 days, making him the second oldest pitcher to toss a no-hitter in Oakland history (Stewart was 33 years, 130 days)...it was the 11th nine-inning no-hitter in Athletics history...tossed 109 pitches, 77 for strikes...it was the first complete game of his career, snapping a career-opening streak of 52 consecutive starts without going the distance...that is an Oakland record, topping the previous mark of 51 by Todd Van Poppel from Sept. 11, 1991-Sept. 12, 1995...it was the fourth longest streak at any point in Oakland history...in fact, had tossed fewer than eight innings in each of his first 52 starts, which was the longest streak of consecutive starts of fewer than eight innings in Oakland history... in his first start following the perfect game, May 14 at Los Angeles, he retired the first two batters he faced to extend his consecutive batters retired streak to an Oakland record-tying 29 (also Hunter, May 3-8, 1968)...the streak ended on a two-out double by Abreu in the first inning but he retired 11 straight after that for a stretch where he retired 40 of 41 hitters...blanked the Angels on three hits over the first five innings to extend his scoreless streak to a career-high 16.0 innings...finished with a complete game seven-hitter, but was the losing pitcher in the A's 4-0 loss...of the 16 perfect games since 1922, only Len Barker followed with another complete game and he also lost...is the first A's pitcher to toss back-to-back complete games since Mark Mulder had three straight from May 9-21, 2004...the loss to the Angels began a five-game losing streak as he went nine starts following his complete game without a win...would not win again until July 25 against Chicago...according to the Elias Sports Bureau, the nine consecutive starts without a win following a no-hitter or perfect game is the longest streak in major league history...the previous was eight by Mark Buehrle following his perfect game in 2009...posted a 4.10 ERA and allowed a .319 opponents batting average over the nine starts but received just 12 runs of support (2.05 RSA)...left consecutive starts early May 19 against Detroit (flu-like symptoms) and May 25 at Baltimore (sprained left ankle)...both times the problems were pre-existing conditions...went 1-4 despite a 3.15 ERA in six starts in May, tying for the AL lead in losses...the Twins' Danny Valencia stole second base in the second inning June 4, the first stolen base he allowed since Aug. 20, 2008, also against Minnesota (Punto)...had gone 229.2 innings without allowing a stolen base...was placed on the 15-day disabled list July 3, retroactive to June 23, with left elbow stiffness...it was his second career stint on the DL...made one rehab start for Single-A Stockton July 15, a no decision in the Ports' 10-9 win over Visalia (4.0 ip, 7 h, 3 r, 3 er, 1 bb, 4 so)...was 4-7 with a 3.83 ERA in 15 starts before the injury, then went 7-7 with a 3.19 ERA in 15 starts after he was reinstated July 20...logged a 3-2 record and a 2.19 ERA in five starts in August, ranking eighth in AL in ERA for the month...fired his second shutout of the season Aug. 28 at Texas, a four-hitter in a 5-0 A's win...tossed a career-high 120 pitches, becoming just the second Athletic pitcher with a shutout (or complete game) at Rangers Ballpark (Brett Tomko, Sept. 14, 2009)...then went 1-5 with a 4.42 ERA in six starts in September...became just the second A's pitcher since 1999 to lose five games in one month (Joe Kennedy, Sept., 2005)...tied for the AL lead in losses (Vargas, SEA)...lost his first four starts in September, including Sept. 12 against Boston when he issued a season-high four walks...that snapped a 20-start streak with two walks or fewer from May 3 to

Sept. 7, which tied for the third longest such streak by a starting pitcher in Oakland history...finished the season by going 2-1 with a 2.25 ERA over his final three starts.

CAREER

2009—Was the A's Opening Day starter and went 8-9 with a 3.89 ERA in 22 starts before a rash led to nerve damage in his left foot, ending his season in August...allowed a .268 opponents batting average, including .203 against left-handed hitters and .290 against right-handers...allowed just nine home runs in 136.2 innings, an average of 0.59 per nine innings...that was the fourth lowest mark in the American League among pitchers with 100 or more innings pitched...was 7-7 with a 3.12 ERA and .255 opponents batting average in 18 starts before the All-Star Break and had the seventh lowest ERA in the AL...then went 1-2 with a 7.40 ERA and .324 opponents batting average in four starts after the break before he was placed on the 15-day disabled list Aug. 8 retroactive to Aug. 1 with a rash on his left foot...the rash led to nerve damage and he was transferred to the 60-day DL Sept. 11...received run support of one run or less in 10 of his 22 starts...his season run support of 3.95 was fifth lowest among AL pitchers with 100 or more innings...was 1-8 in his 10 starts with run support of one run or less and 7-1 in his other 12 starts...did not allow a stolen base and his 136.2 innings pitched were the most in the majors among pitchers who did not allow a steal...had a roller coaster season with his ERA as he posted a 2.10 ERA in April, 4.86 in May, 2.51 in June and 5.54 in July...his opponents average increased to .306 with runners in scoring position...allowed a .227 average to batters leading off an inning...opponents batted .240 with three home runs in 325 at bats over his first 60 pitches in a game and .311 with six home runs in 212 at bats after that...compiled a 3.18 ERA in nine starts during the day compared to 4.39 in 13 starts at night...went 0-2 in three interleague starts despite a 2.95 ERA and .211 opponents batting average... committed three errors, which led the A's pitching staff and tied for fifth in the AL...the A's were 9-13 (.409) in his starting assignments...tossed six or more innings in 16 of his 22 starts, allowed two runs or fewer 12 times and walked two batters or fewer 17 times...was named as having the third best pickoff move in the AL in Baseball America's best tools survey...made his first career Opening Day start April 6 at Los Angeles and was the losing pitcher in the A's 3-0 loss...was hit on the left hand and throat by a Vernon Wells line drive in the first inning May 10 against Toronto but remained in the game and tossed 6.0 innings in a 5-0 loss...the A's were shutout in three of his first seven starts...had an eight-start stretch from May 31 to July 11 where he allowed two earned runs or less in each start...that was the longest such streak by a left-handed pitcher in Oakland history, topping the mark of seven by Vida Blue (1970-71), Dave Hamilton (1974) and Barry Zito (2001)...however, was just 3-2 over that stretch despite a 2.45 ERA and .216 opponents batting average...left with the lead in two of his no decisions only to have the bullpen blow the save...allowed one run in 7.0 innings July 1 against Detroit for his sixth win of the

M	AJOR LEAGUE BA	SEBALL PERFEC	CT GAMES (20)	
Date	Pitcher	Team	Opponent	Score
June 12, 1880	Lee Richmond	Worcester	vs. Cleveland	1-0
June 17, 1880	Monte Ward	Providence	vs. Buffalo	5-0
May 5, 1904	Cy Young	Boston (AL)	vs. Philadelphia	3-0
October 2, 1908	Addie Joss	Cleveland	vs. Chicago (AL)	1-0
April 30, 1922	Charlie Robertson	Chicago (AL)	at Detroit	2-0
*October 8, 1956	Don Larsen	New York (AL)	vs. Brooklyn	2-0
June 21, 1964	Jim Bunning	Philadelphia	at New York (NL)	6-0
September 9, 1965	Sandy Koufax	Los Angeles	vs. Chicago (NL)	1-0
May 8, 1968	Catfish Hunter	Oakland	vs. Minnesota	4-0
May 15, 1981	Len Barker	Cleveland	vs. Toronto	3-0
September 30, 1984	Mike Witt	California	at Texas	1-0
September 16, 1988	Tom Browning	Cincinnati	vs. Los Angeles (NL)	1-0
July 28, 1991	Dennis Martinez	Montreal	at Los Angeles (NL)	2-0
July 28, 1994	Kenny Rogers	Texas	vs. California	4-0
May 17, 1998	David Wells	New York (AL)	vs. Minnesota	4-0
July 18, 1999	David Cone	New York (AL)	vs. Montreal	6-0
May 18, 2004	Randy Johnson	Arizona	at Atlanta	2-0
July 23, 2009	Mark Buehrle	Chicago (AL)	vs. Tampa Bay	5-0
May 9, 2010	Dallas Braden	Oakland	vs. Tampa Bay	4-0
May 29, 2010	Roy Halladay	Philadelphia	at Florida	1-0
*Game 5 of 1956 World	Series			

season but missed his next scheduled start July 7 at Boston as he was placed on the bereavement list July 6...reinstated from the BL July 11 and allowed two runs in 6.0 innings for his seventh win...issued a career-high six walks and yielded 10 hits in 5.2 innings in a 7-5 loss at New York July 26...picked up the win in his final start July 31 against Toronto despite allowing five runs in 6.2 innings.

2008—Had four stints with the A's in 2008...made nine relief appearances to start the season, then finished the year with 10 consecutive starts before a strained groin ended his season Sept. 11...was 5-4 with a 4.14 ERA in 19 games, 10 starts...went 1-0 with a 4.80 ERA in his nine relief appearances and was 4-4 with a 3.97 ERA in his 10 starts...tied for third in the American League with seven pickoffs despite spending two months of the season in the minors...allowed a .284 opponents batting aver-

MOST CONSECUTIVE **BATTERS RETIRED, OAKLAND A'S**

- Dallas Braden, May 9-14, 2010
- Catfish Hunter, May 3-8, 1968
- Mike Mohler, April 15-28, 1996
- Cory Lidle, August 21-26, 2002
- 25 Dave Stewart, June 29, 1990 25 Dennis Eckersley, July 2-26, 1990
- Vida Blue, June 29-July 4, 1974
- 25 Colby Lewis, June 1-17, 2007 24
- 24 Vida Blue, May 17, 1977
- Vida Blue, June 15-19, 1974

age, which included a .272 mark against right-handed hitters and .319 against left-handers...his opponents average dropped to .200 with runners in scoring position and two outs...yielded a .363 opponents batting average the first time through the lineup, .244 the second time through and .148 after that...was 3-1 with a 2.35 ERA in five starts on four days rest or less and 1-3 with a 5.88 ERA in five starts on five days rest or more...walked two batters or fewer in seven of his 10 starts...had run support of two runs or fewer seven times as a starter and his run support average was 2.70...had two runs of support in his four losses (0.92 RSA) and 12 in his four wins (4.50 RSA)...first batters faced were 1 for 9 (.111) and he allowed 1 of 3 (33.3%) inherited runners to score...did not pitch during his first stint with the A's as he was on the Opening Day roster in Japan before he was optioned to Sacramento March 29...was recalled for his second stint April 22 and posted a 3.86 ERA in five relief appearances...his only decision during the stint was a win May 7 against Baltimore...that snapped an eight-game losing streak dating back to April 29, 2007...was optioned to Sacramento May 8 and returned again May 19...posted a 7.36 ERA in two relief appearances before he was optioned for a third time June 8...returned to Oakland for good July 8 and went 4-4 with a 3.99 ERA over his final 12 games, 10 starts...allowed one run in 2.0 innings in two relief appearances before moving into the starting rotation July 22 at Tampa Bay...went 3-1 with a 2.63 ERA over a six-start stretch from Aug. 8 to Sept. 5...tossed seven innings and did not walk or strikeout a batter in a 2-1 win at Los Angeles Aug. 25...became the fifth starter in Oakland history to pitch seven or more innings without a walk or strikeout, the first since Bob Welch April 26, 1991, also against the Angels...was 3-1 with a 2.36 ERA in 11 games, nine starts, with Sacramento...walked just 11 while striking out 54 in 53.1 innings...allowed a .246 opponents batting average, which included a .200 mark against left-handed hitters and .262 against right-handers...opponents hit .222 with runners in scoring position...was 2-0 with a 1.21 ERA and .177 opponents batting average in four starts at home and 1-1 with a 3.19 ERA and .292 opponents batting average in seven games, five starts, on the road... had a 1.00 ERA over the first three innings of a game and 3.76 after that...allowed one run or fewer in six of his nine starts and walked two batters or fewer eight times...had no decisions and a 2.50 ERA in four games, three starts, during his first stint with Sacramento...made just one start during his second stay with the River Cats May 12 against New Orleans...then went 3-1 with a 2.51 ERA in six games, five starts, during his third stint from June 11 to July 5...struck out a season high 10 batters in a season high 8.0 innings in a 5-3 win over Portland June 30...tossed his lone complete game of the season in his final start July 5 at Fresno but was the losing pitcher in a 4-1 loss.

2007—Made his Major League debut and had five stints with Oakland...was the winning pitcher in his debut April 24 at Baltimore but then lost each of his final eight decisions to finish 1-8 with a 6.72 ERA in 20 games, 14 starts...based upon a minimum of 70 innings pitched, his ERA was third highest in the American League and third highest in Oakland history...his .111 winning percentage was the lowest in the AL and third lowest in the Majors based on a minimum of seven decisions...using the same minimum, it was fourth lowest in Oakland history and the lowest since Mike Mohler went 1-10 in 1997... the eight-game losing streak tied for the longest in the AL in 2007 and it equaled the seventh longest in Oakland history...was 1-8 with a 7.31 ERA and .315 opponents batting average in his 14 starting assignments and 0-0 with a 2.16 ERA and .200 opponents batting average in six relief appearances... allowed a .303 opponents batting average, which included .214 against left-handed hitters and .324 against right-handers...the mark against righties was fourth highest in the AL...allowed just one of his

nine home runs against lefties...was 0-5 with a 5.65 ERA in 10 games, eight starts, in Oakland compared to 1-3 with an 8.28 ERA in 10 games, six starts on the road...allowed a .230 opponents batting average over his first 30 pitches in a game, .301 over pitches 31 through 75 and .471 after that...had a 1.93 ERA in the first inning of a game and a 7.87 ERA after that...received run support of two runs or fewer in 10 of his 14 starts and had season run support of 3.80 in his starting assignments...the A's scored just nine runs in his eight losses...pitched fewer than five innings in eight of his 14 starts...was selected from Triple-A Sacramento April 23 and made his Major League debut the next day at Baltimore...became the 33rd pitcher in Oakland history to start in his debut and the 10th to win as he defeated the Orioles, 4-2 (6.0 ip, 3 h, 1 r, 1 er, 1 bb, 6 so)...lost his next start April 29 to Tampa Bay and was optioned back to Sacramento following the game...went 0-2 with a 7.71 ERA in two starts during his second stint from May 12 to 17...pitched exclusively in relief during his third stint from June 25 to July 6 and had a 4.50 ERA in three appearances...returned to the rotation during his fourth stint from July 16 to Aug. 12 and was 0-4 with a 6.52 ERA in six starts...allowed a career high eight runs in 1.2 innings Aug. 12 at Detroit, his shortest outing as a starter...returned to Oakland for a fifth time Sept. 1 when rosters expanded and was 0-1 with a 7.78 ERA in seven games, four starts...was 3-3 with a 2.84 ERA in 13 combined starts with Sacramento and Double-A Midland...walked 21 and struck out 87 in 76.0 innings...allowed a .201 opponents batting average, which included .196 against right-handed hitters and .213 against lefthanders...opponents hit .191 with runners in scoring position...began the season at Midland and was promoted to Sacramento April 19...made his first career start at the Triple-A level April 19 at Portland and tossed 6.0 shutout innings...ended up with a no decision in the River Cats 6-5, 10-inning win and was promoted to Oakland...tossed back-to-back complete games in his final two minor league starts... had a five-hitter in a 4-1 loss to Fresno Aug. 22...then tossed a three-hit shutout Aug. 27 against Colorado Springs in a 3-0 Sacramento win...did not walk a batter and struck out a River Cats record 17 to earn Pacific Coast League Pitcher of the Week honors.

2006—Was limited to just 10 appearances, all starts, after recovering from a humoral defect in his left shoulder...was a combined 4-0 with a 4.10 ERA at Double-A Midland, Single-A Stockton and the A's affiliate in the Arizona Rookie League...did not allow a run in three starts (9.0 ip) in rookie ball before being promoted to Single-A Stockton, where he made three starts...made three more starts for the A's in the AZL from Aug. 16-27 and was 2-0 with a 1.50 ERA and 24 strikeouts in 12.0 innings...was then promoted to Double-A Midland and made one start vs. Frisco Sept. 1...was 3-1 with a 1.34 ERA in nine games, six starts, for Mayaguez in the Puerto Rican Winter League.

2005—Was named the A's Organizational Pitcher of the Year after combining for a 15-5 record and a 3.52 ERA in 23 appearances, all starts, for Single-A Stockton and Double-A Midland...the 15 wins were tops among A's minor league pitchers...posted a 6-0 record with a 2.68 ERA in seven starts for Stockton, limiting hitters to a .201 batting average...tossed a complete game, five-hitter with 11 strikeouts vs. San Jose May 11th...was promoted to Double-A Midland where he went 9-5 with a 3.90 ERA in 16 starts for the RockHounds...won five of his first six starts for Midland from May 17-June 12 (1.87 ERA).

2004—Began the season at Single-A Vancouver and was 2-0 with two saves in seven appearances... allowed three earned runs on four hits in his first appearance of the year vs. Tri-City...did not allow a run over his next four appearances (8.0 ip)...finished the season at Single-A Kane County where he went 2-1 with a 4.70 ERA in five appearances, all starts...did not receive a decision in his first two starts and was 2-1 with a 5.40 ERA over his last three outings.

PERSONAL/MISCELLANEOUS

Dallas Lee Braden was originally signed by A's scout Blake Davis...graduated from A.A. Stagg High School (Stockton, CA) where he earned league Pitcher of the Year honors and was named team MVP as a senior...graduated from American River College where he twice earned all-conference honors...attended Texas Tech University...was inducted into the Stockton Athletic Hall of Fame, Nov. 17, 2010... has spent the past three Thanksgiving holidays soliciting, matching and serving food donations at St. Mary's Interfaith Community Services in his home town of Stockton...in 2009 and 2010, has sponsored two children of a single-parent family from his former Hoover Tyler Little League in Stockton...has purchased and donated A's tickets to the Hoover Tyler Little League...supports the A's Community Fund Golf Classic...was the co-recipient of the 2009 Dave Stewart Community Service Award which is given annually to an A's player for outstanding work in the community...served as a guest analyst on MLB Network during the 2010 postseason.

	LIFETIME PITCHING RECORD																			
Year	Club	W	L	ERA	G	GS	CG S	НО	sv	IP	Н	R	ER	HR	НВ	ВВ	IBB	SO	WP	BK
2004	Vancouver	2	0	2.76	7	0	0	0	2	16.1	15	7	5	1	0	3	0	30	0	0
	Kane County	2	1	4.70	5	5	0	0	0	23.0	22	13	12	2	0	6	1	33	1	1
2005	Stockton	6	0	2.68	7	7	1	0	0	43.2	31	14	13	4	3	11	0	64	4	2
	Midland	9	5	3.90	16	16	0	0	0	97.0	104	43	42	5	1	32	1	71	8	3
2006	Arizona A's	2	0	0.86	6	6	0	0	0	21.0	12	2	2	0	0	3	0	36	1	0
	Stockton	2	0	6.23	3	3	0	0	0	13.0	12	9	9	3	2	5	0	17	0	0
	Midland	0	0	16.20	1	1	0	0	0	3.1	9	6	6	1	0	0	0	2	0	0
2007	Midland	1	0	2.25	2	2	0	0	0	12.0	5	3	3	2	0	3	0	13	0	0
	Sacramento	2	3	2.95	11	11	2	1	0	64.0	51	22	21	4	2	18	1	74	2	2
	OAKLAND	1	8	6.72	20	14	0	0	0	72.1	91	59	54	9	2	26	1	55	6	1
2008	Sacramento	3	1	2.36	11	9	1	0	0	53.1	49	19	14	7	0	11	0	54	1	0
	OAKLAND	5	4	4.14	19	10	0	0	0	71.2	77	36	33	8	2	25	2	41	0	1
2009	OAKLAND	8	9	3.89	22	22	0	0	0	136.2	144	63	59	9	2	42	2	81	1	0
2010	OAKLAND	11	14	3.50	30	30	5	2	0	192.2	180	83	75	17	5	43	0	113	2	1
	Stockton	0	0	6.75	1	1	0	0	0	4.0	7	3	3	2	0	1	0	4	0	0
ML To	otals	25	35	4.20	91	76	5	2	0	473.1	492	241	221	43	11	136	5	290	9	3

CAREER TRANSACTIONS

2001 — Selected by the Atlanta Braves organization in the 46th round of the First-Year Player Draft, did not sign. 2004 — Selected by the Oakland Athletics organization in the 24th round of the First-Year Player Draft. 2009 — On disabled list, August 1 to November 3. 2010 — On disabled list, June 23 to July 19; included rehabilitation assignment to Stockton, July 15 to 19.

			٧	S.	TH	ΕA	MERICA	N LE	ΑG	U				
2010							CAREER							
ERA	W	L	S	G	ΙP	ER	vs. TEAM	ERA	W	L	S	G	ΙP	ER
1.64	1	0	0	2	11.0	2	Baltimore	1.41	5	1	0	7	38.1	6
4.35	0	1	0	2	10.1	5	Boston	5.03	1	2	0	4	19.2	11
2.93	2	0	0	2	15.1	5	Chicago	3.22	2	0	0	3	22.1	8
_	0	0	0	0	0.0	0	Cleveland	11.42	0	2	0	3	8.2	11
5.25	0	2	0	2	12.0	7	Detroit	6.75	2	4	0	8	42.2	32
_	0	0	0	0	0.0	0	Kansas City	6.75	0	2	0	2	12.0	9
4.73	1	3	0	4	26.2	14	Los Angeles	4.53	2	6	0	13	59.2	30
5.84	0	1	0	2	12.1	8	Minnesota	3.79	0	2	0	6	38.0	16
2.45	1	1	0	2	11.0	3	New York	4.87	1	2	0	6	20.1	11
_	0	0	0	0	0.0	0	Oakland	_	0	0	0	0	0.0	0
3.46	2	1	0	4	26.0	10	Seattle	4.78	3	2	0	8	43.1	23
4.26	1	2	0	3	19.0	9	Tampa Bay	3.94	4	3	0	9	48.0	21
2.10	2	2	0	4	30.0	7	Texas	2.98	3	4	0	12	60.1	20
1.29	1	0	0	1	7.0	1	Toronto	3.94	2	2	0	5	29.2	13

Ve '	THE	MATION	IAL	EAGUE
vo.		MALION		LEAGUE

2010 ERA	W	L	s	G	ΙP	ER	CAREER vs. TEAM	ERA	W	L	S	G	IP I	ER
1.50	0	0	0	1	6.0	1	Chicago	1.50	0	0	0	1	6.0	1
4.50	0	1	0	1	6.0	3	Cincinnati	4.50	0	1	0	1	6.0	3
_	0	0	0	0	0.0	0	Colorado	3.38	0	1	0	1	5.1	2
_	0	0	0	0	0.0	0	Los Angeles	3.00	0	0	0	1	6.0	2
_	0	0	0	0	0.0	0	San Diego	2.57	0	1	0	1	7.0	2

MONTHLY BREAKDOWN

2010							CAREER						
ERA	W	L	S	G	ΙP	ER	by MONTH	ERA	W	L	S	G	IP ER
4.20	3	1	0	5	30.0	14	April	3.46	7	4	0	15	75.1 29
3.15	1	4	0	6	40.0	14	May	4.48	3	9	0	18	94.1 47
4.50	0	2	0	4	24.0	12	June	3.47	1	4	0	11	59.2 23
2.70	2	0	0	3	20.0	6	July	4.47	6	6	0	17	88.2 44
2.19	3	2	0	5	37.0	9	August	3.71	5	5	0	14	85.0 35
4.42	1	5	0	6	36.2	18	September	5.65	2	7	0	15	65.1 41
3.60	1	0	0	1	5.0	2	October	3.60	1	0	0	1	5.0 2

PITCHING BREAKDOWN

2010							CAREER						
ERA	W	L	S	G	IP	ER	by CATEGORY	ERA	W	L	S	G	IP ER
3.56	6	8	0	17	108.2	43	Home	4.08	13	19	0	47	258.0 117
3.43	5	6	0	13	84.0	32	Road	4.35	12	16	0	44	215.1 104
3.43	6	5	0	12	76.0	29	Day	4.47	11	17	0	38	195.1 97
3.55	5	9	0	18	116.2	46	Night	4.01	14	18	0	53	278.0 124
3.83	4	7	0	15	94.0	40	Pre-ASG	3.76	13	17	0	48	244.0 102
3.19	7	7	0	15	98.2	35	Post-ASG	4.67	12	18	0	43	229.1 119
3.50	11	14	0	30	192.2	75	Starter	4.22	24	35	0	76	450.0 211
_	0	0	0	0	0.0	0	Reliever	3.86	1	0	0	15	23.1 10

BALLPA	RK B	RE	ΑK	DC	W	N	
	ERA	W	L	S	G	IP	ER
Angel Stadium	3.69	2	3	0	8	39.0	16
Ballpark in Arlington	1.38	2	0	0	5	26.0	4
Camden Yards	1.20	2	0	0	3	15.0	2
Comerica Park	9.61	1	3	0	4	19.2	21
Dodger Stadium	3.00	0	0	0	1	6.0	2
Fenway Park	10.80	0	1	0	1	3.1	4
Metrodome	4.76	0	1	0	1	5.2	3
Oakland Coliseum	4.08	13	19	0	47	258.0	117
Old Yankee Stadium	2.45	0	0	0	3	3.2	1
PETCO Park	2.57	0	1	0	1	7.0	2
Progressive Field	15.43	0	1	0	2	4.2	8
Rogers Centre	1.23	0	1	0	1	7.1	1
Safeco Field	4.81	2	1	0	5	24.1	13
Target Field	6.00	0	1	0	1	6.0	4
Tropicana Field	4.91	2	1	0	4	22.0	12
U.S. Cellular Field	2.00	1	0	0	1	9.0	2
Wrigley Field	1.50	0	0	0	1	6.0	1
Yankee Stadium	6.75	0	2	0	2	10.2	8

	<u>FIELD</u>	<u>ING</u>	STA	TIST	rics	3	
Pitcher Year	Pct.	G	РО	Α	Е	тс	DP
2007	.929	20	4	9	1	14	0
2008	.941	19	2	14	1	17	0
2009	.875	22	6	15	3	24	1
2010	.957	30	12	32	2	46	4
Totals	.931	91	24	70	7	101	5

BRADEN'S CAREER BESTS

Low Hit Complete Game: 0, May 9, 2010 vs. Tampa

Innings Pitched: 9.0 (four times), last: August 28, 2010 at Texas. As reliever: 3.0, September 16, 2007 vs. Texas

Strikeouts: 10, April 6, 2010 vs. Seattle. As reliever: 3 (twice), last: May 1, 2008 at Los Angeles (AL) Longest Winning Streak: 4, July 31, 2009 to April 22, 2010

Longest Losing Streak: 8, April 29 to September 23, 2007

Longest Scoreless Streak: 16.0, May 3 to 14, 2010

	BRADEN'S 2010 STARTS Date Opponent Score Dec ERA IP H R ER BB SO HR #PIT													
Date	Opponent	Score	Dec	ERA	IP	Н	R	ER	ВВ	SO	HR	#PIT		
April 6	Seattle	2-1 (10)		1.29	7.0	4	1	1	1	10	0	91		
April 11	at Los Angeles (AL)	9-4	W	2.77	6.0	5	3	3	1	2	1	94		
April 16	Baltimore	4-2	W	2.70	7.0	3	2	2	1	4	1	92		
April 22	New York (AL)	4-2	W	2.77	6.0	6	2	2	1	2	2	81		
April 28	at Tampa Bay	3-10	L	4.20	4.0	8	6	6	3	1	0	88		
May 3	Texas	2-4	L	4.14	7.0	11	3	3	0	3	0	97		
May 9	Tampa Bay	4-0	W	3.33	9.0	0	0	0	0	6	0	109		
May 14	at Los Angeles (AL)	0-4	L	3.50	8.0	7	4	4	1	5	1	98		
May 19	Detroit	1-5	L	3.45	6.0	6	2	2	1	2	1	79		
May 25	at Baltimore	1-5		3.23	4.0	3	1	0	2	4	0	62		
May 30	at Detroit	2-10	L	3.60	6.0	11	5	5	1	5	2	95		
June 4	Minnesota	4-5 (11)		3.77	6.1	6	4	4	1	2	1	108		
June 9	Los Angeles (AL)	1-7	L	3.95	5.2	11	5	4	1	4	0	92		
June 17	at Chicago (NL)	2-3		3.78	6.0	5	1	1	1	4	1	83		
June 22	Cincinnati	2-4	L	3.83	6.0	10	4	3	1	4	0	106		
July 20	Boston	5-4 (10)		3.74	4.2	10	4	1	1	6	0	94		
July 25	Chicago (AL)	6-4	W	3.77	6.1	5	3	3	2	5	0	98		
July 31	at Chicago (AL)	6-2	W	3.63	9.0	8	2	2	1	5	1	111		
Aug. 6	Texas	1-5	L	3.75	6.0	5	4	4	2	1	2	88		
Aug. 11	at Seattle	5-1	W	3.56	9.0	4	1	1	2	6	0	104		
Aug. 17	Toronto	6-2	W	3.44	7.0	3	2	1	2	5	0	104		
Aug. 22	Tampa Bay	2-3	L	3.49	6.0	4	3	3	2	3	0	88		
Aug. 28	at Texas	5-0	W	3.28	9.0	4	0	0	0	1	0	120		
Sept. 2	at New York (AL)	0-5	L	3.23	5.0	2	1	1	2	4	1	79		
Sept. 7	Seattle	5-7	L	3.47	5.0	9	6	6	2	3	1	96		
Sept. 12	Boston	3-5	L	3.56	5.2	6	4	4	4	2	0	97		
Sept. 18	at Minnesota	2-4	L	3.65	6.0	8	4	4	4	2	1	112		
Sept. 23	Texas	5-0	W	3.49	8.0	1	0	0	2	7	0	114		
Sept. 28	at Los Angeles (AL)	2-4	L	3.50	7.0	10	4	3	0	3	1	94		
Oct. 3	at Seattle	4-3	W	3.50	5.0	5	2	2	1	2	0	76		

CRAIG BRESLOW

56

LEFT-HANDED PITCHER

Height/Weight: 5-11 / 190 Bats/Throws: Left / Left Birthdate: August 8, 1980 Opening Day Age: 30

Birthplace/Resides: New Haven, Connecticut / Trumbull, Connecticut

Major League Service: 3 years, 88 days

Obtained: Claimed off waivers from the Minnesota Twins, May 20,

2009

Contract Status: First year of a one-year contract through 2011.



CAREER HIGHLIGHTS

Has pitched for five teams in five seasons in the majors...has a 2.87 ERA in 228 career appearances, including 2.84 in 135 games with the A's over the last two years...has allowed 33 of 151 (21.9%) inherited runners to score in his career, which is the fourth lowest mark among pitchers with 150 or more inherited runners since the stat was tracked beginning in 1974...set an Oakland record for strikeouts by a left-handed reliever with 71 in 2010...combined with the A's and Twins to pitch in a career high 77 games in 2009...pitched for Cleveland and Minnesota in 2008 and Boston in 2006 after making his Major League debut with San Diego in 2005...was named to the International League mid-season All-Star team in 2006 and 2007...was named Most Valuable Pitcher at Pawtucket in 2006.

LOWEST CAREER PERCENTAGE OF INHERITED RUNNERS SCORED, MLB

19.2 Ricardo Rincon, 1997-2008

19.4 Steve Wilson, 1988-93

20.2 Trevor Hoffman, 1993-present

21.9 Craig Breslow, 2005-present

21.9 Al Osuna, 1990-96 (since 1974, min. 150 IR)

2010 HIGHLIGHTS

Made a team-leading 75 appearances for the A's, registering a 4-4 mark with five saves and 3.01 ERA... the games pitched tied for the fifth highest single season total in Oakland history...also set an Oakland record for strikeouts by a left-handed reliever with 71...broke the previous mark of 69 set by Bob Lacey in 1977...ranked second among American League relievers in appearances, tied for fourth in innings pitched (74.2), tied for sixth in strikeouts and 10th in opponents batting average (.194)...the opponents batting average was a career low and marked his second consecutive season under .200...now has a .204 opponents average in his career...also had a career low .272 on-base percentage while posting career-highs in saves, innings pitched, hits (53), strikeouts and home runs (9)...matched his high in walks (29)...the nine home runs tied for eighth most among AL relievers...first batters faced were 9 for 69 (.130) with six walks (.200 on-base percentage)...the batting average was sixth lowest in the AL and the on-base percentage tied for sixth...tied for second in first batter strikeouts (23)...allowed 7 of 33 (21.2%) inherited runners to score, which was the seventh lowest percentage in the AL...his opponents batting average broke down to .181 (17 for 94) against left-handed hitters and .201 (36 for 179) against right-handers...allowed a .236 average with runners in scoring position but opponents were 0 for 11 with no RBI with the bases loaded...the 11 at-bats were the most among major league pitchers that did not allow a RBI with the bases loaded and were the most by an AL pitcher with no RBI since the stat was tracked beginning in 1974...opponents are 2 for 30 (.067) with six RBI with the bases loaded in his career...compiled a 5.17 ERA in 18 appearances on no days rest, a 2.44 ERA in his other 57 games... now has a 3.91 career ERA on no days rest and 2.56 ERA with one day of rest or more...had a 2.48 ERA on the road compared to 3.63 in Oakland, where he allowed six of his nine home runs...did not yield a run in his only appearance against Detroit and has not allowed a run in 11 career outings against the Tigers (11.0 ip)...tossed at least one inning in 56 of his 75 outings, including a season-high 2.0 three times.

OAKLAND: Compiled a 5.06 ERA and .360 opponents batting average over his first eight games through April 24...then held the opposition to a .096 batting average while posting a 2.17 ERA over a 29-game span from April 27 to June 27...had a 0.71 ERA and .100 opponents batting average in 12 outings in May and stranded all five of his inherited runners...that included a 10-game, 10.0-inning scoreless streak from May 7 to 29...stranded 19 of 20 inherited runners over a 51-game stretch from

June 2 to Oct. 2...struck out a career-high four batters in 1.2 innings June 4 against Minnesota...retired 19 consecutive batters from June 13 to 27...pitched in five consecutive games from June 23 to 29, although the stretch included a pair of off-days...appeared in a total of 16 games in June, which are the most in one month by an A's pitcher since Billy Koch pitched in 16 games in Sept., 2002...tossed a scoreless eighth inning July 20 against Boston in the 200th appearance of his career...struck out the final two batters in the A's 3-1 win at Texas July 28 for his first save of the season...had just one career save entering the season and would go on to save four more games...yielded a career-high tying three runs Aug. 21 against Tampa Bay (fourth time, first since Aug. 28, 2009 at Los Angeles), but posted a 1.40 ERA over his final 17 appearances...had a season-best 11.1-inning scoreless streak over a 10-game stretch from Sept. 8 to 29 (3 h, 7 bb, 8 so) and finished September with a 1.29 ERA and .125 opponents

MOST STRIKEOUTS, OAKLAND A'S, LEFT-HANDED RELIEVER

- 71 Craig Breslow, 2010
- 69 Bob Lacey, 1977
- 67 Bob Owchinko, 198264 Mike Mohler, 1996
- 64 Greg Cadaret, 1988
- 64 Paul Lindblad, 1969

batting average...now has a 1.63 ERA (9 er in 49.2 ip) in 52 career appearances in September, his lowest ERA for any month of the season...picked up his third save of the season Sept. 20 against Chicago... had each of the A's final three saves as he also recorded the save in the final two games of the season, Oct. 2 and 3 at Seattle...walked a career-high tying three batters Sept. 29 at Los Angeles (also May 2, 2009 vs. Kansas City).

CAREER

2009—Began the season with Minnesota and had a 6.28 ERA in 17 appearances when he was claimed off waivers by the A's May 20...went 7-5 with a 2.60 ERA in 60 games with Oakland and combined for an 8-7 record and a 3.36 ERA in 77 appearances overall...the games pitched were a career high and second most in the American League...his losses tied for the lead among AL relievers but he ranked second in wins...his .197 opponents batting average tied for 10th lowest...allowed 12 of 50 (24.0%) inherited runners to score, which was 10th lowest in the AL...was 1-4 with a 4.46 ERA in 44 appearances before the All-Star Break but then went 7-3 with a 2.29 ERA in 33 games after the break...the seven post-break wins led the A's pitching staff and tied for eighth among all AL pitchers...the ERA tied for fourth lowest in the AL among pitchers with at least 35.0 post-break innings...his opponents batting average included a .191 mark against right-handed hitters and .204 against left-handers...allowed a .143 average with runners in scoring position...first batters faced hit .302 with 11 walks (.405 on-base percentage)...the walks tied for second most in the AL...tied for the AL lead in first batter grounded into double plays (4) and tied for third in home runs (4)...compiled a 1.35 ERA in 28 games in the Coliseum, fanning 26 in 26.2 innings...had a 4.60 ERA with 29 strikeouts in 43.0 innings in 49 games in all other ballparks... had a 4.29 ERA in 25 outings on no days rest and a 2.96 ERA in 52 appearances with at least one day of rest...tossed less than one inning in 31 of his 77 outings while throwing a season high 2.0 innings four times...was on the Opening Day roster for Minnesota and allowed at least one run in seven of his 17 games...however, allowed just 1 of 8 (12.5%) inherited runners to score...recorded his first Major League win May 14 against Detroit...entered the game in the seventh inning with the Twins trailing 5-0 and tossed 1.2 scoreless innings...Minnesota scored six times in the bottom of the seventh for the win...the win snapped a career-opening five-game losing streak...did not allow a run in 12 of his first 14 outings with the A's through June 16 (1.86 ERA)...appeared in the 100th game of his career June 1 at Chicago (AL), allowing a run in 1.1 innings for his fourth loss of the season...tossed less than 1.0 inning in eight consecutive outings from June 2 to 17...allowed five runs over an eight-game stretch from June 17 to July 3 (5.14 ERA) but posted a 2.33 ERA over his final 38 games, beginning July 4... stranded all 10 of his inherited runners over a 12-game span from July 7 to 29...did not allow a run in eight games and 10.2 innings in September...that was part of a career best 13.2-inning scoreless streak from Aug. 31 to Oct. 4...the streak ended in his final outing of the season Oct. 4 against Los Angeles when he balked in a run.

2008—Compiled a 1.91 ERA, which ranked second best among American League left-handed relievers with 35 or more innings pitched...claimed off waivers by Cleveland from Boston March 23...made his Cleveland debut at Oakland April 4, working 1.1 scoreless innings...tossed 8.1 innings, allowing three runs on 10 hits with five walks and seven strikeouts in seven appearances with the Indians...five of those seven appearances with Cleveland were scoreless...designated for assignment by Cleveland May 23... claimed off waivers by the Twins May 29...made his Twins debut, tossing 1.2 innings with three strikeouts, May 31 vs. New York (AL)...did not allow a run in 11 appearances (10.2 ip) from May 31-June

30...tossed a season-high 3.0 scoreless innings and recorded his first career save, Aug. 29 at Oakland... posted a 0.55 ERA in 18 appearances from Aug. 16-Sept. 25...opponents hit just .148 over that span... did not allow an earned run in 13 appearances in September (9.0 innings)...allowed just eight of his 42 inherited runners to score with the Twins.

2007—Pitched exclusively for Triple-A Pawtucket, earning mid-season International League All-Star honors for the second straight season...ranked third on the club with 49 appearances (all but one as a reliever), going 2-3 with a 4.06 ERA...struck out 73 in 68.2 innings, an average of 9.6 strikeouts per nine innings...was a Sept. 1 call-up to Boston, but did not pitch before being optioned back to Pawtucket the following day...posted a 1.85 ERA in 29 games before the All-Star break and a 7.92 ERA in 20 appearances after the break...had ERAs of 2.13 in April, 0.61 in May and 2.03 in June...had a streak of 12.1 consecutive innings without allowing an earned run from June 14-July 3...worked more than 1.0 inning in 24 of his 48 relief appearances, including a season-high 3.0 innings, three times...recorded a season-high five strikeouts in 2.0 innings June 26 vs. Norwich...allowed one hit in 0.2 scoreless innings in the Triple-A All-Star Game July 11 in Albuquerque...his start Aug. 9 (3.0 ip, 1 er) was the first of his professional career.

2006—Had three separate stints with Boston, going a combined 0-2 with a 3.75 ERA in 13 relief appearances...was originally selected from Pawtucket July 13 and made his Red Sox debut the following night vs. Oakland, allowing just one hit with two strikeouts in 1.2 innings...was optioned back to Pawtucket the next day before being recalled Aug. 14...pitched that night vs. Detroit, but was again optioned to Pawtucket Aug. 18...earned a Sept. 1 call-up to Boston, where he stayed for the remainder of the season...appeared in 11 games with the Sox to close the year, going 0-2 with a 5.19 ERA...went 7-1 with seven saves and a 2.69 ERA in 39 relief appearances with Pawtucket and was selected as the team's Most Valuable Pitcher in a teammate vote...was on the International League team for the 2006 Triple-A All-Star Game but did not pitch...led the PawSox in appearances while holding opponents to a .200 average...had 77 strikeouts in 67.0 innings, an average of 10.3 strikeouts per nine innings.

2005—Made his Major League debut with three separate stints with the Padres, posting no record and a 2.20 ERA in 14 games out of the bullpen...with San Diego, limited left-handed hitters to a .063 average...began the season with Mobile, going 2-1 with a 2.79 ERA in 39 relief appearances to earn a July 23 promotion to San Diego...made his Major League debut that night in Philadelphia, striking out three in 1.2 innings of scoreless relief...was optioned back to Mobile the following day before being recalled by the Padres five days later...was optioned to Triple-A Portland Aug. 11 and made seven appearances before his third recall to San Diego, Sept. 1...pitched for Peoria in the Arizona Fall League and had a loss and a 7.24 ERA in 15 relief appearances.

2004—Began his third season in the Brewers organization with Single-A High Desert, going 1-3 with a 7.19 ERA in 23 games before being released July 6...signed with the New Jersey Jackals of the independent Northeast League in late July, and went on to post a 3-1 record with a save and a 4.10 ERA in 19 games...held NL foes to a .204 average and recorded 37 strikeouts in 26.1 innings, an average of 12.6 strikeouts per nine innings.

2003—Averaged 11.1 strikeouts per nine innings for Single-A Beloit, fanning 80 batters in 65.0 innings...issued only 27 walks for a 3-to-1 strikeout-to-walk ratio...held opponents to a .254 average and gave up four home runs in 65.0 innings, an average of one homer per 16.3 innings.

2002—Ranked fifth in the Pioneer League with six wins in his first professional campaign, going 6-2 with a 1.82 ERA in 23 appearances out of the pen for Rookie-level Ogden...struck out 56 in 54.1 innings and limited the opposition to a .218 average.

PERSONAL/MISCELLANEOUS

Craig Andrew Breslow...graduated from Yale University in 2002...was originally signed by Milwaukee scout Tom Tanous...in 2005 became the first Bulldog to reach the major leagues since Ron Darling...a molecular biophysics and biochemistry major, Breslow earned All-Ivy honors in a junior season that included a 16-strikeout performance vs. Cornell and a one-hit shutout at Harvard...was named captain of the 2002 squad...is a 1998 graduate of Trumbull High School...founded the "Strike 3 Foundation" in 2008 in hopes to heighten awareness, mobilize support, and raise funding for childhood cancer re-

search...has raised over \$450,000 for pediatric cancer research and treatment in three years through various national fundraising events...is currently in year two of a five-year, \$500,000 cumulative pledge to Yale New Haven Children's Hospital as a founding sponsor of the region's first pediatric bone marrow transplantation program...was the 2010 recipient of the Dave Stewart Community Service Award, given annually to an A's player for outstanding work in the community...visits children each year at the Children's Hospital and Research Center Oakland, Connecticut Children's Medical Center, and Yale-New Haven Children's Hospital...supports various A's Community Fund events and initiatives...supports the Major League Baseball Players Trust...was ranked first on *The Sporting News* list of Top 20 Smartest Athletes in Sept. 2010...was named 2010 Most Valuable Jewish Pitcher of the Year by Jewish Major Leaguers, Inc.

	LIFETIME PITCHING RECORD																			
Year	Club	W	L	ERA	G	GS	CG	SHO	sv	IP	Н	R	ER	HR	НВ	ВВ	IBB	SO	WP	вк
2002	Ogden	6	2	1.82	23	0	0	0	2	54.1	42	15	11	2	1	24	0	56	7	0
2003	Beloit	3	4	5.12	33	0	0	0	2	65.0	64	43	37	4	1	27	0	80	1	0
2004	High Desert	1	3	7.19	23	0	0	0	0	41.1	54	39	33	5	2	24	0	41	4	0
	New Jersey (IND	0) 3	1	4.10	19	0	0	0	1	26.1	19	13	12	2	0	13	1	37	3	0
2005	Mobile	2	1	2.75	40	0	0	0	0	52.1	38	16	16	3	1	17	2	47	2	0
	SAN DIEGO	0	0	2.20	14	0	0	0	0	16.1	15	6	4	1	1	13	0	14	1	0
	Portland	0	1	4.00	7	0	0	0	0	9.0	11	4	4	1	0	1	0	9	0	0
2006	Pawtucket	7	1	2.69	39	0	0	0	7	67.0	49	21	20	3	4	24	0	77	6	1
	BOSTON	0	2	3.75	13	0	0	0	0	12.0	12	5	5	0	1	6	1	12	2	1
2007	Pawtucket	2	3	4.06	49	1	0	0	1	68.2	70	38	31	6	2	25	0	73	8	0
2008	CLEVELAND	0	0	3.24	7	0	0	0	0	8.1	10	3	3	1	0	5	0	7	0	0
	MINNESOTA	0	2	1.63	42	0	0	0	1	38.2	24	9	7	0	0	14	2	32	4	1
2009	MINNESOTA	1	2	6.28	17	0	0	0	0	14.1	11	11	10	3	1	11	0	11	3	0
	OAKLAND	7	5	2.60	60	0	0	0	0	55.1	37	20	16	5	2	18	0	44	0	1
2010	OAKLAND	4	4	3.01	75	0	0	0	5	74.2	53	26	25	9	0	29	4	71	0	1
AL Totals		12	15	2.92	214	0	0	0	6	203.1	147	74	66	18	4	83	7	177	9	4
NL Totals		0	0	2.20	14	0	0	0	0	16.1	15	6	4	1	1	13	0	14	1	0
ML Totals		12	15	2.87	228	0	0	0	6	219.2	162	80	70	19	5	96	7	191	10	4

CAREER TRANSACTIONS

2002 — Selected by the Milwaukee Brewers organization in the 26th round of the First-Year Player Draft. 2004 — Released, July 6; signed by New Jersey of the independent Northeast League. 2005 — Signed by the San Diego Padres to a minor league contract, March 6. Elected free agency, December 21 (contract non-tender). 2006 — Signed by the Boston Red Sox to a minor league contract, January 4. 2008 — Claimed off waivers by the Cleveland Indians, March 23. Claimed off waivers by the Minnesota Twins, May 29. 2009 — Claimed off waivers by the Oakland Athletics, May 20.

	VS. THE AMERICAN LEAGUE														
2010							CAREER								
ERA	W	L	S	G	ΙP	ER	vs. TEAM	Е	RA	W	L	S	G	ΙP	ER
4.15	0	0	0	4	4.1	2	Baltimore	1	.53	0	0	0	15	17.2	3
2.70	0	0	0	6	6.2	2	Boston	4	.09	1	1	0	13	11.0	5
0.00	0	0	1	3	3.0	0	Chicago	2	2.20	0	2	1	17	16.1	4
2.25	0	1	0	4	4.0	1	Cleveland	1	.93	0	1	0	14	14.0	3
0.00	0	0	0	1	1.0	0	Detroit	(00.0	1	0	0	11	11.0	0
1.80	1	1	0	5	5.0	1	Kansas City	4	.50	2	4	0	13	12.0	6
5.87	0	1	0	8	7.2	5	Los Angeles	3	3.52	2	1	0	16	15.1	6
3.18	0	0	0	5	5.2	2	Minnesota	2	2.25	1	0	0	9	8.0	2
2.25	0	0	0	3	4.0	1	New York	5	.63	0	2	0	15	16.0	10
_	0	0	0	0	0.0	0	Oakland	(0.90	0	1	1	7	10.0	1
3.52	1	0	2	10	7.2	3	Seattle	4	.42	1	1	2	23	18.1	9
7.36	0	1	1	4	3.2	3	Tampa Bay	5	.68	0	1	1	8	6.1	4
1.80	0	0	1	8	10.0	2	Texas	1	.53	2	0	1	15	17.2	3
3.00	0	0	0	3	3.0	1	Toronto	5	.00	0	0	0	12	9.0	5

			١	/S.	TH	Εľ	NATIONAL	.LE/	٩G	UE	:			
2010							CAREER							
ERA	W	L	S	G	ΙP	ER	vs. TEAM	ERA	W	L	S	G	IP	ER
_	0	0	0	0	0.0	0	Arizona	3.38	0	1	0	3	2.2	1
_	0	0	0	0	0.0	0	Atlanta	_	0	0	0	0	0.0	0
0.00	0	0	0	2	0.2	0	Chicago	0.00	0	0	0	2	0.2	0
0.00	0	0	0	2	2.0	0	Cincinnati	1.59	0	0	0	4	5.2	1
_	0	0	0	0	0.0	0	Colorado	2.57	0	0	0	5	7.0	2
_	0	0	0	0	0.0	0	Florida	_	0	0	0	0	0.0	0
_	0	0	0	0	0.0	0	Houston	_	0	0	0	0	0.0	0
_	0	0	0	0	0.0	0	Los Angeles	2.70	0	0	0	5	3.1	1
_	0	0	0	0	0.0	0	Milwaukee	0.00	0	0	0	2	1.2	0
_	0	0	0	0	0.0	0	New York	4.50	0	0	0	1	2.0	1
_	0	0	0	0	0.0	0	Philadelphia	0.00	0	0	0	1	1.2	0
0.00	1	0	0	3	1.2	0	Pittsburgh	0.00	1	0	0	5	3.0	0
0.00	1	0	0	1	1.2	0	St. Louis	0.00	1	0	0	1	1.2	0
_	0	0	0	0	0.0	0	San Diego	3.38	0	0	0	4	2.2	1
6.00	0	0	0	3	3.0	2	San Francisco	4.91	0	0	0	5	3.2	2
_	0	0	0	0	0.0	0	Washington	0.00	0	0	0	2	1.1	0

				N	ION	ΤH	ILY BREA	KDO	1W	١				
2010 ERA	W	L	s	G	IP	ER	CAREER by MONTH	ERA	W	L	s	G	IP	ER
4.70	0	1	0	10	7.2	4	April	4.05	0	1	0	24	20.0	9
0.71	1	0	0	12	12.2	1	May	3.00	2	3	0	29	30.0	10
3.60	2	0	0	16	15.0	6	June	2.36	2	1	0	41	34.1	9
2.84	1	1	1	12	12.2	4	July	3.58	4	2	1	37	37.2	15
6.10	0	2	1	10	10.1	7	August	3.43	2	6	2	39	42.0	16
1.29	0	0	1	13	14.0	2	September	1.63	2	2	1	52	49.2	9
3.86	0	0	2	2	2.1	1	October	3.00	0	0	2	6	6.0	2

2010 ERA	W	L	s	G	IP	ER	CAREER by CATEGORY	ERA	w	L	S G IP ER
3.63	2	2	2	38	34.2	14	Home	2.73	7	6	2 111 105.2 32
2.48	2	2	3	37	40.0	11	Road	3.00	5	9	4 117 114.0 38
3.42	2	0	1	22	23.2	9	Day	3.43	3	3	1 61 57.2 22
2.82	2	4	4	53	51.0	16	Night	2.67	9	12	5 167 162.0 48
3.32	3	2	0	43	40.2	15	Pre-ASG	3.48	4	6	0 107 95.2 37
2.65	1	2	5	32	34.0	10	Post-ASG	2.40	8	9	6 121 124.0 33
_	0	0	0	0	0.0	0	Starter	_	0	0	0 0.0 0
3.01	4	4	5	75	74.2	25	Reliever	2.87	12	15	6 228 219.2 70

PITCHING BREAKDOWN

BALLPA	KK B	KE.	AK	DC	VV	N	
	ERA	W	L	S	G	IP	ER
Angel Stadium	1.35	1	1	0	7	6.2	1
AT&T Park	6.75	0	0	0	4	2.2	2
Ballpark in Arlington	0.00	1	0	1	8	9.2	0
Busch Stadium	0.00	1	0	0	1	1.2	0
Camden Yards	1.46	0	0	0	9	12.1	2
Chase Field	0.00	0	0	0	1	0.1	0
Citizens Bank Park	0.00	0	0	0	1	1.2	0
Comerica Park	0.00	0	0	0	3	3.1	0
Coors Field	4.91	0	0	0	1	3.2	2
Dodger Stadium	3.00	0	0	0	4	3.0	1
Fenway Park	4.50	1	2	0	18	16.0	8
Kauffman Stadium	1.35	1	1	0	6	6.2	1
Metrodome	2.74	1	1	0	26	23.0	7
Miller Park	0.00	0	0	0	2	1.2	0
Oakland Coliseum	2.57	6	5	3	70	66.2	19
Old Yankee Stadium	11.57	0	1	0	2	2.1	3
PETCO Park	3.00	0	0	0	10	9.0	3
PNC Park	0.00	0	0	0	2	1.1	0
Progressive Field	2.60	0	1	0	15	17.1	5
Rogers Centre	2.25	0	0	0	5	4.0	- 1
Safeco Field	6.43	0	1	2	9	7.0	5
Target Field	2.70	0	0	0	3	3.1	1
Tropicana Field	3.38	0	0	0	4	2.2	1
U.S. Cellular Field	3.38	0	1	0	9	8.0	3
Wrigley Field	0.00	0	0	0	2	0.2	0
Yankee Stadium	9.00	0	1	0	6	5.0	5

BALLBARK BREAKDOWN

	FIELD	ING	STA	TIST	rics	3	
Pitcher	D-4	_	ВО.		_	то.	-
Year	Pct.	G	PO	A_	E	TC	DP
2005	.000	14	0	0	1	1	0
2006	1.000	13	0	1	0	1	0
2008	1.000	49	1	11	0	12	0
2009	1.000	77	5	7	0	12	0
2010	.800	75	2	2	1	5	0
Totals	.935	228	8	21	2	31	0

BRESLOW'S CAREER BESTS

Low Hit Complete Game: None

Innings Pitched: 3.2, September 20, 2005 at Colorado

Strikeouts: 4, June 4, 2010 vs. Minnesota

Longest Winning Streak: 3 (three times), last: May

18 to June 27, 2010

Longest Losing Streak: 5, September 9, 2006 to

May 2, 2009

Longest Scoreless Streak: 13.2, August 31 to Oc-

tober 4, 2009

TREVOR CAHILL

RIGHT-HANDED PITCHER

Height/Weight: 6-4 / 226 Bats/Throws: Right / Right
Birthdate: March 1, 1988 Opening Day Age: 23
Birthplace/Resides: Oceanside, California / Oceanside, California

Major League Service: 2 years

Obtained: Selected in the 2nd round of the 2006 First-Year Player Draft **Contract Status:** First year of a five-year contract through 2015 with

club options for 2016 and 2017.



53

CAREER HIGHLIGHTS

Was drafted by the A's in the second round of the 2006 draft and made his Major League debut in 2009 at the age of 21...has 28 career wins, which are second most in Oakland history by a pitcher before his 23rd birthday...is just the second pitcher in Oakland history to win at least 10 games in each of the first two seasons of his career...won 18 games as a 22-year old in 2010, the most by an American League pitcher under the age of 23 since 1985 (Bret Saberhagen, KC 20)...led ML rookies with 32 games started in 2009...was named the A's Organizational Pitcher of the Year in 2007 and 2008...ranked second in the A's farm system in ERA (2.73) and tied for second in wins (11) in 2007 and had the lowest ERA in 2008 (2.61) while ranking second in strikeouts (136) and tied for second in wins (11)...also pitched in the All-Star Futures Game and the Summer Olympics in Beijing, China in 2008.

2010 HIGHLIGHTS

Began the season on the disabled list and was optioned to Sacramento before returning to Oakland April 30 to lead the A's with 18 wins...posted an 18-8 record in 30 starts with a team-leading 2.97 ERA...ranked third in the American League in opponents batting average (.220), fourth in ERA and opponents on-base percentage (.287), tied for fourth in wins, tied for fifth in winning percentage (.692) and sixth in opponents slugging (.332)... his 18 wins were the most by an Athletic over the last eight years and tied for third most in Athletics history by a pitcher under the age of 23...the last AL pitcher under the age of 23 with at least 18 wins was Bret Saberhagen, who won 20 games for Kansas City in 1985 at the age of 21...the last major leaguer was Mark Prior, who won 18 for the Cubs in 2003...is just the second pitcher in Oakland history to win at least 10 games in each of

MOST CAREER WINS BEFORE 23RD BIRTHDAY, OAKLAND A'S

- 30 Vida Blue
- 28 Trevor Cahill
- 18 Brett Anderson
- 17 Jose Rijo
- 16 Rich Harden

the first two seasons of his career (Tim Hudson, 1999-2000)...is the eighth in franchise history (Jim Nash, Bob Hooper, Lefty Grove, Weldon Henley, Chief Bender and Eddie Plank)...his 2.97 ERA was the lowest by an AL pitcher younger than 23 since 1990 (Kevin Appier, KC 2.76) and was fifth lowest in Athletics history since the earned run became an official stat in 1913...all of his wins came after May 1 and he had the most wins in Oakland history by a pitcher who did not win a game in April...the last Athletics pitcher to win as many as 18 games without winning one in April was Bobby Shantz, who had 18 for the Philadelphia A's in 1951...matched Jon Lester (BOS) and CC Sabathia (NYY) for most wins in the majors beginning May 1...for the season, also tied for second in the AL in grounded into double plays (27), tied for third in shutouts (1) and tied for sixth in pickoffs (5)...his opponents batting average included a .198 mark against right-handed hitters and .237 against left-handers...the average against righties was the lowest in the AL and third lowest in the majors...the opposition hit .209 with a .252 on-base percentage when leading off an inning...the on-base percentage ranked sixth in the AL and the batting average was seventh...allowed a .188 batting average the first time through the lineup, .221 the second time through and .253 after that...the mark the first time through was ninth lowest in the AL...went 1-2 with a 4.37 ERA over his first four starts, 13-3 with a 2.10 ERA over a 19-start stretch from May 21 to Aug. 25 and 4-3 with a 5.05 ERA over his last seven starts...was 11-3 with a 2.18 ERA in 15 starts in Oakland and 7-5 with a 3.86 ERA in 15 starts on the road...tied for second in the AL in home wins and ranked fifth in ERA...is now 18-10 with a 3.26 ERA (76 er in 209.2 ip) in 33 career starts in Oakland compared to 10-11 with a 4.40 ERA (81 er in 165.2 ip) in 29 starts on the road...went 7-2 with a 1.78 ERA in 10 starts against AL West competition and was 11-6 with a 3.57 ERA in 20 starts against all other teams...is 11-6 with a 2.39 ERA (35 er in 131.2 ip) in 21 career starts against the

West, 17-15 with a 4.51 ERA (122 er in 243.2 ip) against everyone else...went 3-0 with a 2.42 ERA in four interleague starts, tying for second in the majors in wins (Buehrle, CWS 4)...compiled a 1.50 ERA and .182 opponents batting average in the first inning...was 6-2 with a 2.20 ERA in nine starts during the day, 12-6 with a 3.29 ERA in 21 starts at night...had the third lowest day ERA in the AL...yielded three grand slams, which tied for the most in the majors (Santana, NYM)...it also tied the Athletics' franchise record set by Ed Rakow in 1961...led AL pitchers with 54 assists and tied for second with 61 total chances...the assists tied for third most in Oakland history...the A's were 21-9 (.700) in his starting assignments and are 37-25 (.597) in his career...tossed at least seven innings in 15 of his 30 starts, allowed one run or fewer 15 times and walked two batters or fewer 20 times...the A's bullpen has never blown a save in his 62 career starts.

OAKLAND: Began the season on the 15-day disabled list with a stress reaction in his left scapula...made one rehab start before he was reinstated from the DL and optioned to Sacramento April 20...was 1-0 with a 1.04 ERA and .226 opponents batting average in two starts with the River Cats before he was recalled by Oakland April 30...allowed a career-high tying eight runs on seven hits in a 10-2 loss at Toronto that day...then allowed six hits or fewer while pitching five innings or more in each of his next 20 starts from May 5 to Aug. 14...that matched the longest such streak in modern Major League history (since 1900)...Nolan Ryan of the California Angels also had a 20-game streak from July 27, 1972 to April 18, 1973... was 4-1 with a 1.96 ERA and .211 opponents batting average in six starts

MOST WINS, MAJORS, AFTER APRIL 30

- 18 Cahill, OAK
- 18 Lester, BOS
- 18 Sabathia, NYY
- 17 Halladay, PHI
- 17 Verlander, DET

in May...the ERA was the lowest single month mark of his career and it was his first four-win month... put together a career-high seven-game winning streak that spanned nine starts from May 21 to July 1... posted a 2.12 ERA and allowed a .194 opponents batting average during the streak...had his first career 10-strikeout game June 26 against Pittsburgh when he combined with Breslow and Bailey on a two-hit shutout in the A's 5-0 win...was named to his first American League All-Star team but was ineligible to pitch because he started on the Sunday before the game...his age of 22 years, 134 days on the date of the game made him the youngest Athletic to be named to an All-Star team since Ben Grieve in 1998 (22 years, 64 days)...is the second youngest Oakland pitcher to Vida Blue, who was 21 years and 350 days in 1971...had his seven-game winning streak snapped July 6 and went 1-2 with a 4.39 ERA over a four-start stretch through July 23...then allowed just two hits in 8.0 shutout innings July 28 at Texas followed by his first career complete game Aug. 2 against Kansas City, a three-hit shutout...at the age of 22 years, 154 days, he became the third youngest A's pitcher to toss a shutout over the last 32 years...the others are Brett Anderson last year (21 years, 155 days) and Barry Zito in 2000 (22 years, 120 days)...is just the fifth pitcher in Athletics franchise history with back-to-back starts of eight innings or more, three hits or fewer and no runs, the first since Bobby Witt (June 23 and 28, 1994)...the other three are Rube Waddell (1907), Jack Coombs (1910) and Eddie Plank (1913)...allowed two unearned runs in the sixth inning Aug. 8 against Texas, ending his scoreless streak at a career-high 23.0 innings...yielded an earned run in the third inning Aug. 14 at Minnesota, snapping a streak of 28.0 consecutive innings without an earned run...went 5-1 with a 0.77 ERA over a six-start stretch from July 28 to Aug. 25...then allowed a career-high tying eight runs in a season-low 4.0 innings in an 11-5 loss at New York Aug. 30...did not allow a run in back-to-back wins Sept. 4 against Los Angeles (6.0 ip) and Sept. 10 against Boston (7.0 ip) but lost two of his next three starts while posting a 7.94 ERA, including Sept. 26 against Texas when he yielded a career-high 12 hits in 4.0 innings...finished the season by tossing 7.0 shutout innings at Seattle Oct. 1 for his 18th win.

CAREER

2009—Was one of two 21-year olds to spend the season in the A's starting rotation and led the Oakland pitching staff in starts (32), innings pitched (178.2) and losses (13)...was 10-13 with a 4.63 ERA...led Major League rookies in games started...ranked second among American League Rookies in innings pitched, tied for seventh in wins and ninth in strikeouts (90)...the games started fell one short of the Oakland rookie record and he is one of eight rookie 10-game winners in Oakland history...set an Oakland rookie record by allowing 27 home runs...it tied the franchise record set by Dan Pfister in 1962... his 13 losses were fourth most by an Oakland rookie...is one of four 21-year olds in Oakland history to win 10 or more games and his 32 starts were fourth most in Athletics history by a pitcher under the age of 22...fellow 21-year old Brett Anderson had 11 wins in 30 starts, making the A's the 13th team since 1900 to have two pitchers under the age of 22 win 10 or more games (last: Kansas City, 1984 with Mark

Gubicza and Bret Saberhagen) and the fourth with 30 or more starts (last: Chicago-AL, 1980)...tied for second among all AL pitchers in losses, tied for sixth in home runs, tied for seventh in walks (72) and tied for eighth in runs (99)...his 4.63 ERA was third highest among the 30 AL qualifiers...had the lowest strikeout to walk ratio in the majors (1.25) and that was the lowest mark by an A's pitcher since Todd Van Poppel in 1994 (0.93)...had the third fewest strikeouts per nine innings in the AL (4.53)...allowed 78 extra base hits, which was fourth most in the AL, and his .471 opponents slugging percentage was second highest in the league...received run support of two runs or less in 17 of his 32 starts and was 1-9 in those starts...however, had five games with run support of nine or more and his season run support of 5.74 was eighth highest in the AL...was a streaky pitcher as he went 2-3 with a 5.01 ERA and .289 opponents batting average over his first eight starts through May 17, 3-2 with a 2.44 ERA and .218 average over next seven starts through June 22, 1-7 with a 7.55 ERA and .328 average over a nine-start stretch from June 27 to Aug. 11 and 4-1 with a 3.38 ERA and .234 average over his final eight starts...allowed a .270 opponents batting average, including .252 against right-handed hitters and .286...allowed 21 of his 27 home runs to lefties, which tied for the most in the AL and were the most by an A's pitcher since Catfish Hunter allowed an Oakland record 26 in 1973...however, 20 were solo shots...20 came at home, which led the AL and set a Coliseum record, breaking the mark of 19 by Hunter in 1973 ... yielded a .218 average with runners in scoring position, which was eighth lowest in the AL...opponents were 13 for 75 (.173) with RISP and two outs and 1 for 9 (.111) with the bases loaded...held the opponents number three hitters to a .200 batting average, which tied for fifth lowest in the AL...compiled a 2.53 ERA and a .207 opponents batting average in the first inning and a 5.09 ERA and a .282 average from the second inning on...tied for fourth among AL pitchers in assists (29)...the A's were 16-16 (.500) in his starting assignments...tossed six or more innings in 16 of his 32 starts, allowed two runs or fewer 16 times and walked two batters or fewer 22 times...was ranked number 11 on Baseball America's Top 100 Prospects lists entering the season...made the A's Opening Day roster at the age of 21 years and 36 days, becoming the sixth youngest player on an O.D. roster in Oakland history...was the youngest since Jose Rijo in 1986 (20 years, 330 days)...made his Major League debut April 7 at Los Angeles in the A's second game of the season and had a no decision in a 6-4 win...according to baseball-reference.com, he became just the 16th pitcher since 1954 to make his debut with a start in one of the first two games of the season (all 16 started game two)...started at the age of 21 years, 37 days, making him the seventh youngest pitcher to debut with a start in Oakland history...no-hit Seattle over the first 6.1 innings April 12 before Adrian Beltre singled with one out in the seventh...became the first Oakland rookie to take a no-hitter into the seventh inning since Mike Warren tossed his no-hitter on Sept. 29, 1983...allowed one run in 7.0 innings but took the loss...yielded two home runs April 24 against Tampa Bay, the first time in his professional career he allowed more than one home run in a start...recorded his first big league win in the A's 9-4 victory over Texas May 7 in Oakland...allowed just one run and did not walk a batter in 7.0 innings... at the age of 21 years, 67 days, he is the fifth youngest pitcher in Oakland history to record his first ML win...singled off Hiroki Kuroda in the third inning June 17 at Los Angeles (NL) for his first major league hit...allowed seven runs in 3.2 innings June 27 against Colorado and eight runs in 3.2 innings in his next start July 3 at Cleveland to become the first pitcher in Oakland history to allow seven or more runs while pitching fewer than 4.0 innings in back-to-back starts...allowed a career-high four home runs in his start against the Rockies as part of a nine-game stretch from June 22 to Aug. 6 where he allowed at least one home run in each start...allowed 15 home runs total over that streak, which equaled the third longest streak of consecutive games allowing a home run in Oakland history...then allowed just two home runs over his final nine starts...lost four consecutive starts from July 27 to Aug. 11 (7.71 ERA, .351 opponents batting average), which was the longest losing streak of his career.

2008—Was named the A's Organizational Pitcher of the Year for the second consecutive season after leading the A's farm system with a 2.61 ERA...also ranked second in strikeouts (136) and tied for second in wins (11)...was a combined 11-5 with a 2.61 ERA in 21 games, 19 starts, with Single-A Stockton and Double-A Midland...pitched for the United States team in the All-Star Futures Game at Yankee Stadium July 13 (1.0 ip, 1 h, 2 so) and for Team USA in the Summer Olympics in Beijing, China...had no decisions and a 2.25 ERA (8.0 ip, 6 h, 2 r, 2 er, 5 bb, 5 so) in two starts during the Olympics...was honored by *Baseball America* as a second team Minor League All-Star, the number one prospect in the California League and the number two prospect in the A's organization following the season...was also tabbed as having the Best Curveball in the magazine's Best Tools survey for A's prospects...allowed a .179 opponents batting average, which included a .169 mark against left-handed hitters and .187 against right-handers...allowed a .179 opponents batting average as a starter, which was second lowest among starting pitchers in all full season minor leagues...yielded just five home runs in 124.1 innings, an aver-

age of one per 24.9 innings...began the season at Stockton where he compiled a 5-4 record and a 2.78 ERA in 14 games, 13 starts...allowed a .174 opponents batting average...went 5-0 with a 1.81 ERA over his first eight starts...was 3-1 with a 0.89 ERA in eight games, seven starts, on the road...struck out a season high 12 in 7.0 innings and allowed just one unearned run in a no decision April 27 at Rancho Cucamonga...his one relief appearance came in relief of a rehabbing Andrew Brown June 4 at Bakersfield and he matched his season high with 12 strikeouts in 6.0 innings...was named to the California League All-Star Team but did not pitch in the game as he was promoted to Midland June 16....went 6-1 with a 2.19 ERA in seven games, six starts, with the RockHounds...won each of his first three starts at Double-A (1.89 ERA), including his third start July 4 against Arkansas when he tossed 8.0 shutout innings and struck out 10 while allowing one walk and two hits...was named Texas League Pitcher of the Week, June 30 to July 6, for his effort against the Travelers...made two starts for Team USA in the Olympics... his first start was a no decision in a 5-4, 11 inning loss to Cuba Aug. 15 (5.0 ip, 6 h, 2 r, 2 er, 4 bb, 3 so)... also had a no decision in a 4-2, 11 inning win over Japan Aug. 20 (3.0 ip, 1 bb, 2 so).

2007—Was named the A's Organizational Pitcher of the Year after posting an 11-4 record and a 2.73 ERA in 20 games, 19 starts, at Single-A Kane County...ranked second in the A's farm system in ERA, tied for second in wins and was sixth in strikeouts (117)...tied for the Cougars team lead in wins and ranked second in strikeouts...was named to the *Baseball America* Low Class-A All-Star Team...allowed a .220 opponents batting average, which broke down to .193 against right-handed hitters and .266 against left-handers...yielded just three home runs in 105.1 innings, an average of one per 35.1 innings...went 7-0 with a 0.97 ERA and .158 opponents batting average over his final nine starts...allowed one run or fewer in each of those nine starts...was 5-0 with a 1.49 ERA in 10 games, nine starts, at home... began the season in extended spring training and was sent to Kane County May 13...recorded his first professional win May 29 at Beloit (6.0 ip, 4 h, 2 r, 1 er, 1 bb, 7 so)...had a 25.1-inning scoreless streak from Aug. 3 to 20 and was 5-0 with a 0.74 ERA and .160 opponents batting average in six starts in the month of August...struck out a season high 10 in 5.2 innings Aug. 20 at Beloit...was rated as the A's sixth best prospect by *Baseball America* following the season.

2006—Made his professional debut with the A's affiliate in the Arizona Rookie League and had no decisions and a 3.00 ERA in four starts...allowed a .071 batting average...right-handed hitters were 0 for 12 and left-handers were 2 for 16 (.125)...his first outing came Aug. 13 at the Cubs (1.0 ip, 2 r, 1 er, 2 bb, 1 so)...tossed 2.0 innings in each of his next two starts before striking out seven and retiring all 12 batters that he faced in 4.0 innings Aug. 30 against the Cubs...was rated as the A's 10th best prospect by *Baseball America* following the season.

PERSONAL/MISCELLANEOUS

Trevor John Cahill was originally signed by A's scout Craig Weissmann...was selected by Oakland in the second round of the 2006 draft but was the A's first pick as their first round choice went to Washington for the signing of free agent Esteban Loaiza...graduated from Vista (CA) High School... was 5-4 with a 2.31 ERA and 109 strikeouts in 66.2 innings as a senior...was part of the A's 2010 Holiday Caravan, which featured many public appearances around the Bay Area, including autograph sessions at a holiday party for Oakland elementary school children and an after school mentoring program, hosting a holiday shopping event for children from the Salvation Army Garden Center Shelter, and visiting a local adolescent substance abuse treatment center

	LIFETIME PITCHING RECORD																			
Year	Club	W	L	ERA	G	GS	CG	SHO	sv	IP	Н	R	ER	HR	НВ	ВВ	IBB	SO	WP	вк
2006	AZL A's	0	0	3.00	4	4	0	0	0	9.0	2	4	3	0	0	7	0	11	3	0
2007	Kane County	11	4	2.73	20	19	0	0	0	105.1	85	38	32	3	9	40	1	117	8	0
2008	Stockton	5	4	2.78	14	13	0	0	0	87.1	52	29	27	3	8	31	0	103	9	0
	Midland	6	1	2.19	7	6	0	0	0	37.0	24	15	9	2	3	19	0	33	3	0
2009	OAKLAND	10	13	4.63	32	32	0	0	0	178.2	185	99	92	27	4	72	1	90	5	0
2010	Sacramento	1	0	1.04	2	2	0	0	0	8.2	7	3	1	0	0	5	0	8	1	0
	OAKLAND	18	8	2.97	30	30	1	1	0	196.2	155	73	65	19	6	63	1	118	2	2
ML To	otals	28	21	3.76	62	62	1	1	0	375.1	340	172	157	46	10	135	2	208	7	2

CAREER TRANSACTIONS

2006 — Selected by the Oakland Athletics organization in the 2nd round of the First-Year Player Draft. **2010** — On disabled list, April 4 to 19; included rehabilitation assignment to Sacramento, April 19.

ALL-STAR GAME RECORD

G GS CG SHO SV ΙP Year Club/Site L ERA Н R ER HR HB BB IBB SO WP BK 2010 A.L./LAA (Did not pitch)

	VS. THE AMERICAN LEAGUE														
2010							CAREER								
ERA	W	L	S	G	ΙP	ER	vs. TEAM	ERA	W	L	S	G	ΙP	ER	
1.38	2	0	0	2	13.0	2	Baltimore	2.42	3	1	0	4	26.0	7	
0.00	1	0	0	1	7.0	0	Boston	5.19	1	2	0	3	17.1	10	
2.40	1	1	0	2	15.0	4	Chicago	3.34	1	1	0	5	29.2	11	
0.00	1	0	0	1	7.0	0	Cleveland	4.22	1	1	0	2	10.2	5	
1.42	1	0	0	1	6.1	1	Detroit	5.74	1	1	0	3	15.2	10	
4.79	1	1	0	3	20.2	11	Kansas City	4.55	3	1	0	5	31.2	16	
1.29	3	1	0	4	28.0	4	Los Angeles	1.81	4	1	0	7	44.2	9	
2.77	0	1	0	2	13.0	4	Minnesota	2.67	1	1	0	4	27.0	8	
12.60	0	2	0	2	10.0	14	New York	12.60	0	2	0	2	10.0	14	
_	0	0	0	0	0.0	0	Oakland	_	0	0	0	0	0.0	0	
0.00	1	0	0	1	7.0	0	Seattle	2.93	1	3	0	5	30.2	10	
3.38	1	0	0	1	8.0	3	Tampa Bay	8.44	1	1	0	2	10.2	10	
2.64	3	1	0	5	30.2	9	Texas	2.56	6	2	0	9	56.1	16	
10.80	0	1	0	1	5.0	6	Toronto	8.04	0	2	0	3	15.2	14	

ERA	W	L	S	G	IP	ER
2.37	1	1	0	3	19.0	5
0.87	2	0	0	3	20.2	2
3.00	0	0	0	1	6.0	2
2.25	2	1	0	3	20.0	5
8.31	1	1	0	2	8.2	8
0.00	1	0	0	1	5.1	0
8.71	0	2	0	2	10.1	10
8.49	0	1	0	2	11.2	11
3.26	18	10	0	33	209.2	76
4.22	1	1	0	2	10.2	5
6.97	0	1	0	2	10.1	8
3.57	1	1	0	3	17.2	7
1.29	0	1	0	1	7.0	1
5.19	0	0	0	2	8.2	5
6.35	1	0	0	1	5.2	4
18.00	0	1	0	1	4.0	8
	2.37 0.87 3.00 2.25 8.31 0.00 8.71 8.49 3.26 4.22 6.97 3.57 1.29 5.19 6.35	2.37 1 0.87 2 3.00 0 2.25 2 8.31 1 0.00 1 8.49 0 3.26 18 4.22 1 6.97 0 3.57 1 1.29 0 5.19 0 6.35 1	2.37 1 1 0.87 2 0 3.00 0 0 2.25 2 1 8.31 1 1 0.00 1 0 8.71 0 2 8.49 0 1 3.26 18 10 4.22 1 1 6.97 0 1 3.57 1 1 1.29 0 1 5.19 0 0 6.35 1 0	2.37 1 1 0 0.87 2 0 0 3.00 0 0 0 2.25 2 1 0 0.00 1 0 0 0.00 1 0 0 8.71 0 2 0 8.49 0 1 0 3.26 18 10 0 4.22 1 1 0 6.97 0 1 0 3.57 1 1 0 5.19 0 1 0 6.35 1 0 0	2.37 1 1 0 3 0.87 2 0 0 3 3.00 0 0 0 1 2.25 2 1 0 3 8.31 1 1 0 2 0.00 1 0 0 1 8.71 0 2 0 2 8.49 0 1 0 2 3.26 18 10 0 3 4.22 1 1 0 2 6.97 0 1 0 2 3.57 1 1 0 3 1.29 0 1 0 1 5.19 0 0 0 2 6.35 1 0 0 1	2.37 1 1 0 3 19.0 0.87 2 0 0 3 20.2 3.00 0 0 0 1 6.0 2.25 2 1 0 3 20.0 8.31 1 1 0 2 8.2 0.00 1 0 0 1 5.1 8.71 0 2 0 2 10.1 8.49 0 1 0 2 11.2 3.26 18 10 0 33 209.2 4.22 1 1 0 2 10.2 6.97 0 1 0 2 10.1 3.57 1 1 0 3 17.0 5.19 0 0 0 2 8.2 6.35 1 0 0 1 5.2

BALLPARK BREAKDOWN

	VS. THE NATIONAL LEAGUE														
2010							CAREER								
ERA	W	L	S	G	IP	ER	vs. TEAM	ERA	W	L	S	G	IP	ER	
_	0	0	0	0	0.0	0	Arizona	2.45	0	1	0	1	7.1	2	
6.35	1	0	0	1	5.2	4	Chicago	6.35	1	0	0	1	5.2	4	
_	0	0	0	0	0.0	0	Colorado	17.18	0	1	0	1	3.2	7	
_	0	0	0	0	0.0	0	Los Angeles	0.00	1	0	0	1	5.1	0	
0.00	1	0	0	1	7.2	0	Pittsburgh	0.00	1	0	0	1	7.2	0	
3.00	0	0	0	1	6.0	2	St. Louis	3.00	0	0	0	1	6.0	2	
1.35	1	0	0	1	6.2	1	San Francisco	1.32	2	0	0	2	13.2	2	

			<u> </u>			_	
Pitcher Year	Pct.	G	РО	Α	Е	тс	DP
2009	.972	32	6	29	1	36	1
2010	.984	30	6	54	1	61	2
Totals	.979	62	12	83	2	97	3

	WONTELY DREAKDOWN														
2010							CAREER								
ERA	W	L	S	G	ΙP	ER	by MONTH	ERA	W	L	S	G	IP ER		
10.80	0	1	0	1	5.0	6	April	6.48	0	3	0	5	25.0 18		
1.96	4	1	0	6	36.2	8	May	2.90	6	4	0	12	71.1 23		
2.70	3	0	0	5	33.1	10	June	3.31	6	1	0	11	68.0 25		
3.02	3	2	0	6	41.2	14	July	4.41	4	5	0	11	67.1 33		
2.51	4	2	0	6	43.0	12	August	3.32	5	5	0	12	81.1 30		
4.50	3	2	0	5	30.0	15	September	4.55	6	3	0	10	55.1 28		
0.00	1	0	0	1	7.0	0	October	0.00	1	0	0	1	7.0 0		

MONTHLY REEAKDOWN

CAHILL'S CAREER BESTS

Low Hit Complete Game: 3, August 2, 1010 vs. Kansas City

Innings Pitched: 9.0, August 2, 2010 vs. Kansas

Strikeouts: 10, June 26, 2010 vs. Pittsburgh Longest Winning Streak: 7, May 21 to July 1, 2010 Longest Losing Streak: 4, July 27 to August 11,

Longest Scoreless Streak: 23.0, July 23 to August 8, 2010

	PITCHING BREAKDOWN														
2010 ERA	W	L	s	G	IP	ER	CAREER by CATEGORY	ERA	w	L	S	G	IP ER		
2.18	11	3	0	15	103.1	25	Home	3.26	18	10	0	33	209.2 76		
3.86	7	5	0	15	93.1	40	Road	4.40	10	11	0	29	165.2 81		
2.20	6	2	0	9	57.1	14	Day	3.18	9	6	0	19	116.0 41		
3.29	12	6	0	21	139.1	51	Night	4.03	19	15	0	43	259.1 116		
2.94	9	3	0	15	95.0	31	Pre-ASG	3.82	14	11	0	33	193.1 82		
3.01	9	5	0	15	101.2	34	Post-ASG	3.71	14	10	0	29	182.0 75		
2.97	18	8	0	30	196.2	65	Starter	3.76	28	21	0	62	375.1 157		

- 0 0 0 0 0.0 0

0 0 0 0 0.0 0 Reliever

			CA	HLL'S 2	2010 S	TARTS	5					
Date	Opponent	Score	Dec	ERA	IP	Н	R	ER	ВВ	so	HR	#PIT
April 30	at Toronto	2-10	L	10.80	5.0	7	8	6	1	3	3	81
May 5	Texas	4-1	W	5.40	5.0	5	1	0	3	4	0	90
May 11	at Texas	7-6 (13)		4.60	5.2	4	2	2	2	1	1	94
May 16	at Los Angeles (AL)	0-4	L	4.37	7.0	5	3	3	0	2	1	106
May 21	San Francisco	6-1	W	3.68	6.2	6	1	1	1	4	0	96
May 26	at Baltimore	6-1	W	3.31	6.0	2	1	1	3	3	1	106
May 31	at Detroit	4-1	W	3.02	6.1	5	1	1	4	3	0	89
June 5	Minnesota	3-4	-	3.21	6.0	5	3	3	4	6	0	100
June 10	Los Angeles (AL)	6-1	W	2.91	8.0	6	1	1	1	4	0	107
June 15	at Chicago (NL)	9-5	W	3.23	5.2	6	4	4	2	5	0	96
June 20	at St. Louis	3-2	-	3.21	6.0	4	2	2	0	7	2	91
June 26	Pittsburgh	5-0	W	2.88	7.2	2	0	0	3	10	0	113
July 1	at Baltimore	8-1	W	2.74	7.0	4	1	1	1	4	0	95
July 6	New York (AL)	1-6	L	3.17	6.0	4	6	6	1	4	2	100
July 11	Los Angeles (AL)	5-2	W	2.94	7.0	5	1	0	2	3	0	108
July 17	at Kansas City	6-5	-	3.19	6.2	5	5	5	4	3	1	108
July 23	Chicago (AL)	1-5	L	3.15	7.0	4	3	2	2	0	0	109
July 28	at Texas	3-1	W	2.93	8.0	2	0	0	3	4	0	113
Aug. 2	Kansas City	6-0	W	2.72	9.0	3	0	0	4	3	0	109
Aug. 8	Texas	3-2	W	2.56	8.0	6	2	0	0	3	0	110
Aug. 14	at Minnesota	0-2	L	2.50	7.0	6	1	1	1	5	0	107
Aug. 19	Tampa Bay	4-3	W	2.54	8.0	7	3	3	2	5	2	113
Aug. 25	at Cleveland	6-1	W	2.43	7.0	7	1	0	2	2	0	104
Aug. 30	at New York (AL)	5-11	L	2.82	4.0	9	8	8	2	2	2	88
Sept. 4	Los Angeles (AL)	3-1	W	2.72	6.0	4	0	0	6	4	0	116
Sept. 10	Boston	5-0	W	2.61	7.0	3	0	0	2	4	0	107
Sept. 15	at Kansas City	3-6	L	2.84	5.0	6	6	6	3	4	2	100
Sept. 21	Chicago (AL)	7-2	W	2.81	8.0	6	2	2	1	7	0	106
Sept. 26	Texas	9-16	L	3.08	4.0	12	7	7	1	3	2	80
Oct. 1	at Seattle	9-0	W	2.97	7.0	5	0	0	2	6	0	96

ATHLETICS 22-YEAR OLD AND UNDER BESTS

 WINS

 24
 Vida Blue, 1971

 21
 Jimmy Dygert, 1907

 18
 Trevor Cahill, 2010

 18
 Harry Krause, 1909

 18
 Chief Bender, 1905

 18
 Andy Coakley, 1905

ERA (since 1913)
1.82 Vida Blue, 1971
2.78 Jing Johnson, 1917
2.81 Catfish Hunter, 1967
2.85 Eddie Rommel, 1920
2.97 Trevor Cahill, 2010

ADRIAN CARDENAS

6

INFIELDER

Height/Weight: 6-0 / 204 Bats/Throws: Left / Right Birthdate: October 10, 1987 Opening Day Age: 23 Birthplace/Resides: Miami Lakes, Florida / Opa Locka, Florida

Major League Service: None

Obtained: Acquired from the Philadelphia Phillies with Josh Outman

and Matt Spencer for pitcher Joe Blanton, July 17, 2008

Contract Status: First year of a one-year contract through 2011



CAREER HIGHLIGHTS

Was one of three players acquired from the Philadelphia Phillies organization in the Joe Blanton trade at the 2008 All-Star Break...in five professional seasons, he has a .300 (595 for 1984) batting average in 516 minor league games...was named to the Texas League midseason and postseason All-Star teams in 2009...was the A's fifth best prospect according *Baseball America* following the 2008 season and ninth best following the 2009 season...honored as a South Atlantic League midseason All-Star in 2007 and played for Team USA in the All-Star Futures Game...rated the second best prospect in the Phillies minor league system by *Baseball America* following the season 2007 season and the third best after 2006.

2010 HIGHLIGHTS

Split his season between Double-A Midland and Triple-A Sacramento, combining for a .304 batting average with four home runs and 53 RBI in 109 games...the batting average was the best of his four full seasons and he added 50 walks for a .379 on-base percentage, which was also a career high...ranked second in the A's farm system in batting...hit .324 (96 for 296) against right-handed pitching and .250 (27 for 108) against left-handers...batted .386 in the first inning...appeared in 52 games at second base and 45 at third base...had a .959 (10 errors in 241 chances) fielding percentage as a second baseman and .877 (13 errors in 106 chances) at third base...hit in every spot in the order except first and fourth and saw his most action with 38 games in the three spot.

SACRAMENTO: Batted .267 with a home run and 21 RBI in 58 games with Sacramento...hit .304 on the road and .231 at home...his average slipped to .211 with runners in scoring position...began the season on the disabled list with a ligament injury to his left thumb...was reinstated April 30 and hit .198 with no home runs and three RBI over his first 21 games...then clubbed a pinch hit grand slam in the seventh inning May 23 against Memphis and ended up going 2 for 2 with a season high five RBI in the game...was batting .228 in 31 games when he was transferred to Midland June 10...returned to Sacramento August 9 and hit .313 (30 for 96) in 27 games during his second stint...had four straight multiple hit games from September 2 to 5 (8 for 15, .533)...then went 2 for 9 (.222) with two walks in three postseason games for the River Cats.

MIDLAND: Hit .345 with three home runs and 32 RBI in 51 games with the Rockhounds...added 33 walks for a .436 on-base percentage...batted .382 against right-handed pitching, .352 at home, .347 during night games and .333 with runners in scoring position...had three straight multiple hit games (6 for 10, .600) to start his campaign with Midland before going 0 for 4 June 14 at Frisco...then reached base safely via hit or walk in 40 consecutive games from June 15 to August 1, which was the longest such streak in the Texas League...hit .353 with 30 runs scored and 29 walks (.459 on-base percentage) during the streak...never hit safely in more than eight consecutive games...had back-to-back four hit games June 26 and 27 at San Antonio, although he went 4 for 8 in the latter contest...added a third four-hit game July 20 at Corpus Christi...hit two of his four home runs for the season in back-to-back games June 28 at San Antonio and July 2 against Arkansas...battted .419 with two home runs and 16 RBI over his first 20 games and .300 with one home run and 16 RBI over his last 31 games.

CAREER

2009—Had two stints with both Double-A Midland and Triple-A Sacramento and combined to hit .299 with 41 doubles, 79 RBI and 79 runs scored in 130 games...tied for 13th in all of Minor League Baseball in doubles...had career highs in games, at bats (508), runs, hits (152), doubles and walks (55) and

matched his best in RBI...ranked second in the A's farm system in doubles and third in hits...was named to the Texas League midseason and postseason All-Star Teams...prior to the season he was ranked number 74 on Baseball America's Top 100 Prospects list and following the season he was listed as the A's ninth best prospect...his batting average included a .311 mark against right-handed pitching and .268 against left-handers...batted .308 with runners in scoring position, including .345 with Midland and .226 with Sacramento...appeared in 73 games at second base, 38 at third base and 14 at shortstop...made 19 errors, including nine at second base (.977 fielding percentage), five at third base (.946) and five at shortstop (.926)...batted .326 with 26 doubles, 55 RBI and 56 runs scored in 79 games with Midland...hit .383 with all three of his home runs and 38 of his 55 RBI at home...hit safely in 10 consecutive games from April 10 to 20...went 18 for 42 (.429) with seven doubles and eight RBI during the streak...had a season high five RBI April 29 against Corpus Christi and batted .372 with 10 doubles and 19 RBI in 19 games in April to earn a May 1 promotion to Sacramento...hit .251 with 24 RBI in 51 games over two stints with Sacramento...went 11 for 62 (.177) with 11 RBI in 18 games during his first stint before he was sent back to Midland May 21...went 4 for 5 with a walk and five runs scored May 22 against Corpus Christi...it was his first of two four-hit games as he went 4 for 6 June 15 against Frisco...hit .391 over his first 22 games of his second stint, boosting his overall Double-A batting average to .382 following his four-hit game June 15...started at second base for the South All-Stars in the Texas League All-Star Game, July 1 at Frisco, and went 0 for 2...then hit safely in a season high 13 consecutive games from July 2 to 16 (22 for 53, .415)...was promoted to Sacramento Aug. 1 and finished the season with the River Cats...went 0 for 15 over his first four games, then batted .330 over his final 29 contests...including a 15 for 29 (.517) surge over a seven-game stretch from Aug. 14 to 20...then hit a team-leading .370 with three doubles, three RBI and seven runs scored in seven postseason games for the River Cats.

2008—Was acquired by Oakland from Philadelphia in the Joe Blanton trade in July and combined to hit .296 with five home runs and 40 RBI in 109 games with Single-A Clearwater in the Phillies organization and Single-A Stockton and Double-A Midland in the A's organization...added six triples and was successful in 17 of 18 (94.4%) stolen base attempts...was named the A's fifth best prospect by Baseball America following the season and was also tabbed as the A's Best Hitter for Average in the magazine's Best Tools survey...batted .296 against left-handed pitchers and .296 against right-handers...hit .303 with runners in scoring position...batted .416 with three of his five home runs, 10 of his 40 RBI and six of his 17 stolen bases in the first inning of a game...committed five errors in 77 games at second base (.984 fielding percentage) and two in 29 contests at shortstop (.985 fielding percentage)...hit .307 with four home runs and 23 RBI in 68 games with Clearwater...was successful in all 16 of his stolen base attempts...all 65 of his defensive appearances came at second base...was batting .347 in 13 games when he was placed on the disabled list April 24 with a strained muscle in his back...was reinstated from the DL May 13...hit all four of his home runs with Dunedin over a 17-game span from May 13 to 30 and batted .323 in 18 games in May...then hit .291 with 11 stolen bases in 25 games in June...was traded to Oakland with Josh Outman and Matt Spencer July 17 in exchange for Joe Blanton...was assigned to Stockton following the trade and batted .278 with a home run and 10 RBI in 15 games...hit .333 over his first 11 games and then went 2 for 18 (.111) over his final four contests before he was promoted to Midland Aug. 5...batted .279 in 26 games with the RockHounds and added 15 walks for a .392 on-base percentage...hit .353 over his first 14 games but went 6 for 35 (.171) over his final 12 contests...all 26 of his appearances came at shortstop...played for the Arizona Fall League Champion Phoenix Desert Dogs following the season and hit .239 with three doubles and nine RBI in 24 games...appeared in 12 games at second base, 11 at shortstop and one at third base.

2007—Spent entire season with Single-A Lakewood...led his team in at bats (499), doubles (30) and RBI (79), was second in hits (147) and tied for second in home runs (9)...had 40 multi-hit games... collected 24 RBI in 27 games in May...named a South Atlantic League midseason All-Star...named Phillies Minor League Player of the Week, May 28-June 3...was Phillies' Minor League Player of the Month for June after batting .360 with 16 runs and 11 RBI...played for Team USA in the Futures Game in San Francisco and was 1 for 1...rated the second best prospect in the Phillies minor league system by *Baseball America* following the season.

2006—Made his professional debut with the Gulf Coast Rookie League Phillies...ranked second in the GCL in average (.318), tied for fourth in triples (4) and fifth in on-base percentage (.384)...was named Phillies Minor League Player of the Week, July 24-30 after batting .650 with four RBI...had a season-high five RBI July 17 at the Indians...had a season-best five hits July 24 vs. the Yankees...hit .368 with

runners in scoring position...led the team in runs (22), hits (49), triples, walks (17) and RBI (21) and tied for the team lead in stolen bases (13)...selected as a postseason GCL All-Star...rated the third best prospect in Phillies minor league system by *Baseball America* following the season.

PERSONAL/MISCELLANEOUS

Adrian Cardenas...graduated from Monsignor Pace (FL) High School in 2006 and was named as *Baseball America*'s High School Player of the Year...hit .647 (75 for 116) with 18 home runs and 65 RBI...was selected by Philadelphia as a sandwich pick following the first round of the 2006 draft as compensation for the loss of free agent Billy Wagner.

					LI	FET	IME	PL/	AYIN	IG R	ECC	ORD)							
Year	Club	AVG.	G	AB	R	Н	2B	3B	HR	RBI	SH	SF	HP	ВВ	SO	SB	CS	SLG	ОВР	Ε
2006	GCL Phillies	.318	41	154	22	49	5	4	2	21	0	4	2	17	28	13	3	.442	.384	15
2007	Lakewood	.295	127	499	70	147	30	2	9	79	4	10	4	47	80	20	7	.417	.354	14
2008	Clearwater	.307	68	261	44	80	11	6	4	23	2	2	0	28	42	16	0	.441	.371	5
	Stockton	.278	15	72	11	20	1	0	1	10	0	0	1	1	14	1	0	.333	.297	0
	Midland	.279	26	86	12	24	4	0	0	7	0	0	1	15	10	0	1	.326	.392	2
2009	Midland	.326	79	325	56	106	26	2	3	55	3	6	1	38	44	5	4	.446	.392	11
	Sacramento	.251	51	183	23	46	15	2	1	24	2	3	2	17	29	3	2	.372	.317	8
2010	Sacramento	.267	58	210	30	56	8	1	1	21	3	1	0	17	28	2	2	.329	.320	12
	Midland	.345	51	194	36	67	15	0	3	32	0	6	3	33	23	4	6	.469	.436	11

CAREER TRANSACTIONS

2006 — Selected by the Philadelphia Phillies as a compensation pick following the 1st round of the First-Year Player draft. 2008 — Traded to the Oakland Athletics with Josh Outman and Matt Spencer for pitcher Joe Blanton, July 17.

CHRIS CARTER

22

OUTFIELDER

Height/Weight: 6-4 / 244
Birthdate: December 18, 1986
Denning Day Age: 24
Birthplace/Resides: Redwood City, California / Las Vegas, Nevada

Major League Service: 28 days

Obtained: Acquired from the Arizona Diamondbacks with pitchers Brett Anderson, Dana Eveland and Greg Smith and outfielders Aaron Cunningham and Carlos Gonzalez for pitchers Dan Haren and Connor Robertson, December 14, 2007 Contract Status: First year of a one-year contract through 2011



CAREER HIGHLIGHTS

Made his Major League debut with Oakland in 2010 after batting .284 (713 for 2512) with 149 home runs and 507 RBI in 673 minor league games in six seasons...added 172 doubles and 12 triples for a .540 slugging percentage and his 358 walks fueled a .380 on-base percentage...was ranked as the A's second best prospect by *Baseball America* following the 2010 season...set an Oakland record for consecutive hitless bats to start a career (0-for-33) before going 13 for 38 (.342) over his final 13 games in his debut...has topped 25 home runs and 90 RBI in each of his last four minor league seasons...named to the Pacific Coast League Postseason All-Star Team in 2010 when he tied for ninth in the minors in home runs (31)...was named the A's Organizational Player of the Year in 2009 and 2009...was named Texas League Player of the Year in 2009 and led all of Minor League Baseball with 179 hits...was also named to the TL Midseason and Postseason All-Star Teams and played for the United States in the All-Star Futures Game at St. Louis...was originally a 15th round pick of the Chicago White Sox in 2005 and was traded to Arizona on Dec. 3, 2007 before being dealt to the A's along with five others players in the Dan Haren trade 11 days later...was a South Atlantic League Postseason All-Star in 2007 and a Pioneer League All-Star in 2006.

2010 HIGHLIGHTS

The A's two-time Organizational Player of the Year made his Major League debut in 2010...after setting an Oakland record for consecutive hitless at bats to start a career (0-for-33), went 13 for 38 (.342) with three home runs and seven RBI over his final 13 games...batted .186 in 24 games overall during two stints with Oakland...hit .389 in Oakland and .115 on the road...was 1 for 14 (.071) with runners in scoring position...made 22 starts in left field and one at designated hitter...also flew out in one pinch hitting appearance...was recalled from Sacramento Aug. 9 and made his ML debut that night at Seattle... started in left field and went 0 for 3 with two strikeouts...started each of his first six games with the A's in left field and went 0 for 19 with nine strikeouts before he was optioned back to Sacramento Aug. 16...struck out in each of those six games to match the Oakland record for consecutive games with a strikeout to start a career (Travis Buck, 2007; Brooks Conrad, 2008)...returned to Oakland Sept. 14 following the conclusion of Sacramento's season...extended his career opening hitless streak to 33 at bats before singling off Scott Linebrink to lead off the seventh inning Sept. 20 against Chicago...it broke the Oakland record of 25 consecutive hitless at bats to start a career (set by Bill McNulty July 9, 1969-Sept. 30, 1972) and was the longest in the majors by a non-pitcher since Vic Harris had a 0-for-36 streak with Texas in 1972...it was the sixth longest hitless streak in Oakland history and was the longest since Jose Canseco set the record with a 0-for-40 streak in 1986 (Aug. 8-23)...hit safely in all six of his games in the Coliseum, including Sept. 22 against Chicago when he belted his first Major League home run, a solo shot off Edwin Jackson in the third inning...extended his road hitless streak to an Oakland-record 38 at bats before singling in the fifth inning Sept. 29 at Los Angeles...broke the previous mark of 34 by Jermaine Dye in 2003...homered twice in the season-ending four-game series at Seattle, going 5 for 12 (.417) with five RBI and three walks...was named the A's second best prospect by Baseball America following the season...was also tabbed as the Best Power Hitter in the A's organization in the magazines' Best Tools survey for prospects following the 2010 season.

SACRAMENTO: Batted .258 with 31 home runs and 94 RBI in 125 games with Sacramento...the batting average was the lowest mark of his career but the home runs were second best...has at least 25 home runs and 93 RBI in each of his last four seasons...was named to the Pacific Coast League Postseason All-Star Team as an outfielder after ranking fourth in the league in home runs and fifth in RBI,

runs scored (92) and walks (73)...was third in strikeouts (138)...his 31 home runs tied for ninth in all of minor league baseball...was also named to the Topps/Minor League Baseball Triple-A All-Star team... led the A's farm system in home runs and ranked second in RBI...led Sacramento in doubles (29), home runs, RBI, total bases (246) and strikeouts, and ranked second in runs, walks and hit by pitches (8)...hit .294 (37 for 126) against left-handed pitching, .245 (83 for 339) against right-handers...batted .224 at home, .291 on the road...combined for a .233 batting average, 15 home runs and 54 RBI in 77 games over the first three months of the season but hit .298 with 16 home runs and 40 RBI in 48 games from July 1 through the end of the season...appeared in 96 games at first base, 23 in left field and five in right field but made 19 of his last 24 appearances in left...hit .229 with 15 home runs in 61 games batting third while hitting .293 with 15 home runs in 58 games batting cleanup...also hit fifth five times and sixth once...batted .284 over his first 19 games through April 29...that included a season-high four-walk game April 27 at Las Vegas...then hit .217 over a 73-game stretch from April 30 to July 18...had his first of three two-homer games May 9 against Colorado Springs and also drove in a season-high six runs... connected for his second two-homer game May 31 at Reno...reached base safely via hit or walk in 29 consecutive games from July 1 to Aug. 1...batted .306 with nine home runs, 22 RBI and a .421 on-base percentage over that span...had two four-hit games over an eight-game span in late July...went 4 for 6 with two home runs and three RBI July 19 at Colorado Springs and 4 for 5 with two doubles and two RBI July 26 at Tacoma...the game on the 19th started a 21-game stretch where he batted .397 with eight home runs and 24 RBI through Aug. 8, earning his first promotion to Oakland Aug. 9...drove in a run in six consecutive games from Aug. 3-8 (13 RBI total)...went 9 for 41 (.220) with four home runs and five RBI in 12 games following his option back to Sacramento Aug. 16 before going on the disabled list Aug. 28 with a sprained left thumb...missed the remainder of the regular season but was reinstated from the DL Sept. 8 and went 1 for 5 (.200) with a home run, RBI and two walks in two postseason games against Tacoma...was ranked 28th on Baseball America's Top 100 Prospects List prior to the start of the season.

CAREER

2009—Was named the A's Organizational Player of the Year for the second consecutive season after batting a combined .329 with 28 home runs and 115 RBI in 138 games with Double-A Midland and Triple-A Sacramento...was also named Texas League Player of the Year after hitting .337 with 24 home runs and 101 RBI in 125 games with Double-A Midland...led all of Minor League Baseball with 179 hits and tied for the lead with 310 total bases...was named to the Baseball America Minor League All-Star Team and was also listed as the A's top prospect by the magazine following the season...also ranked second in the minors in RBI, tied for second in extra base hits (73), third in runs scored (115), tied for eighth in doubles (43), tied for 10th in slugging (.570), 11th in on-base percentage (.422) and tied for 11th in home runs and walks (85)...led the Texas League in runs (108), doubles (41), walks (82), onbase percentage (.435), slugging percentage (.576), extra base hits (67) and total bases (282), ranked second in batting, home runs and hits (165) and third in RBI...was also named to the TL Midseason and Postseason All-Star Teams and the Topps/Minor League Baseball Double-A All-Star Team...had career highs in batting, games, at bats (544), runs, hits, doubles, RBI, walks, stolen bases (13), slugging and on-base percentage...led the A's farm system in runs, hits, doubles, RBI, walks, slugging percentage, extra base hits and total bases and ranked second in batting, home runs and on-base percentage...batted .352 against left-handed pitching and .322 with 24 of his 28 home runs against right-handers...was hitting .302 with 13 home runs and 59 RBI in 76 games before the Double-A All-Star Break and then hit .392 with 11 home runs and 42 RBI in 49 games for Midland after the break and before his promotion to Sacramento...hit .296 in April, .288 in May, .324 in June, .365 in July and .398 in August...hit .396 when leading off an inning...had a .338 average in 102 games batting third...led TL first basemen with a .993 fielding percentage and 107 double plays in 105 games...including his time with Sacramento, he appeared in 112 games at first base, nine in left field, five in right field and one at third base...was named the best batting prospect, best power prospect and third best prospect overall in the Texas League by Baseball America...was ranked #76 on the magazine's Top 100 Prospects list prior to the season...while at Midland, he batted .392 at home and .289 on the road...had six RBI June 28 against San Antonio... played for the United States team in the All-Star Futures game in St. Louis and was 0 for 3...was batting .297 entering play July 17 and he started a 25-game hitting streak that day which ran through Aug. 10 and lifted his season average to .336...hit .474 (46 for 97) with 31 runs scored, 12 doubles, one triple, seven home runs (.835 slugging percentage) and 27 RBI during the streak...was named Texas League Player of the Week three times over his final four weeks with Midland...was honored for the weeks of July 27 to Aug. 3, Aug. 3 to 10 and Aug. 17 to 24...was promoted to Sacramento Aug. 26 and went 3 for 5 with four RBI in his Triple-A debut that day against Fresno...hit three home runs and drove in seven runs Aug. 31 at Reno...hit .296 (8 for 27) with four home runs and six RBI in seven postseason games... added six runs, a double and four walks...played for Guasave in the Mexican-Pacific Winter League and hit .212 with five home runs and 10 RBI in 17 games...homered twice against Culiacan Oct. 17.

2008—Was named the A's Organizational Player of the Year and the A's Minor League Player of the Year by Baseball America after batting .259 with 39 home runs and 104 RBI in 137 games with Single-A Stockton...his home runs tied for second most in all of minor league baseball to Albuquerque's Dallas McPherson (42)...led all minor leaguers with 75 extra base hits and 288 total bases, tied for fourth in runs (101) and was 12th in RBI...led the California League in games, runs, home runs, RBI, slugging percentage (.569), extra base hits and total bases and ranked third in walks (77)...was voted California League Rookie of the Year and was named to the CL postseason All-Star Team...was also named to Baseball America's High Class-A All-Star team...topped the A's farm system in runs, home runs, slugging percentage, extra base hits and total bases, ranked second in RBI and walks and was fourth in doubles (32)...was named the A's sixth best prospect by Baseball America following the season and was also tabbed as the A's Best Power Hitter in the magazine's Best Tools survey...hit .254 against lefthanded pitching and .261 against right-handers...appeared in 46 games at designated hitter, 41 at first base, 41 at third base and 14 in right field...committed 25 errors, including 14 as a third baseman (.846 fielding percentage), 10 at first base (.974) and one in right field (.909)...received his first of three CL Player of the Week honors for the week of April 14-20 when he hit .375 (9 for 24) with five home runs, 14 RBI, nine runs scored and six walks...was 3 for 4 with three home runs, six RBI, five runs scored and two walks April 19 at Rancho Cucamonga...it was his first of four multi-homer games...also homered twice June 4 and July 9 at Bakersfield and June 19 at High Desert...had 11 home runs and 29 RBI in 53 games through the end of May but then hit .319 with nine home runs and 28 RBI in 26 games in June... was named CL Player of the Week, June 16-22, after batting .360 (9 for 25) with five home runs and 11 RBI...batted .298 with eight home runs and 27 RBI in 28 games in July...had a grand slam and a season high tying six RBI July 13 against San Jose...homered in four consecutive games from Aug. 7-10 and was named CL Player of the Week, Aug. 4-10, after batting .476 (10 for 21) with five home runs and 11 RBI...finished August with 11 home runs and 20 RBI in 29 games...hit .318 (14 for 44) with 11 runs, three doubles, a triple, five home runs, 18 RBI and nine walks (.431 on-base percentage) in 12 postseason games to lead Stockton to the California League Championship...then played for North Shore Honu in the Hawaii Winter Baseball League and batted .228 with two home runs and seven RBI in 23 games... added 17 walks for a .386 on-base percentage.

2007—Spent the entire season at Single-A Kannapolis in the Chicago White Sox organization and batted .291 with 25 home runs and 93 RBI in 126 games...was named to the South Atlantic League postseason All-Star Team after finishing third in the league in home runs and tying for third in RBI...was also named a Low Class-A All-Star by Baseball America...tied for the lead in the White Sox farm system in home runs and RBI...led Kannapolis in home runs, walks (67) and slugging percentage (.522) and tied for the team lead in runs (84) and RBI...batted .341 against left-handed pitching, .305 with runners in scoring position and .358 at home...appeared exclusively at first base on defense where he played 73 games...hit safely in a season best 16 consecutive games from April 28 to May 14...batted .409 during the streak with nine doubles, two triples, five home runs and 15 RBI...had his first of two two-homer games May 19 against Lexington...hit .336 with eight home runs and 29 RBI in 30 games in May... added 21 walks for a .440 on-base percentage...was 4 for 5 with two home runs, four RBI, a walk and five runs scored June 16 against Greensboro...started at designated hitter for the South All-Stars in the SAL All-Star Game and was 0 for 2 with a walk...was traded twice over a 12-day span in December... was dealt by Chicago to Arizona Dec. 3 for outfielder Carlos Quentin and was one of six players the Diamondbacks sent to the A's Dec. 14 in the Dan Haren trade...was rated by Baseball America as the eighth best prospect in the Arizona organization before the trade and the 10th best prospect in the A's system following the deal.

2006—Began the season at Single-A Kannapolis of the South Atlantic League and hit .130 with a home run and five RBI in 13 games before he was sent to extended spring training April 28...joined Great Falls of the Pioneer Rookie League when its season opened in June and hit .299 with 15 home runs and 59 RBI in 69 games...combined for a .273 batting average, 16 home runs and 64 RBI in 82 games overall...was named to the PL postseason All-Star Team after leading the league in home runs and extra base hits (37), tying for the lead in total bases (143) and intentional walks (5), ranking second in slug-

ging percentage (.570), third in RBI and fifth in doubles (21)...was named a Rookie League All-Star by *Baseball America*...appeared in a league leading 62 games at first base and also led PL first basemen in total chances (603), putouts (558), errors (16) and double plays (62)...was named PL Player of the Week the first week of the season, June 19-25, after batting .545 with three home runs and nine RBI in six games...had a grand slam and a season high five RBI Aug. 1 at Missoula...was named the 10th best prospect in the White Sox organization by *Baseball America* following the season.

2005—Made his professional debut at Bristol of the Rookie Appalachian League and hit .283 with 10 home runs and 37 RBI in 65 games...led his team in games, home runs, slugging (.485) and strikeouts (64) and ranked second in RBI...batted .302 with nine of his 10 home runs and 35 of his 37 RBI against right-handed pitching compared to .222 against left-handers...appeared in 38 games at third base, 20 at first base and one at shortstop...hit his first professional home run June 26 at Kingsport...went 3 for 5 with two home runs, five RBI and four runs scored Aug. 9 at Johnson City.

PERSONAL/MISCELLANEOUS

Vernon Christopher Carter was originally signed by White Sox scout George Kachigian...graduated from Sierra Vista (NV) High School in 2005...hit .343 with seven home runs and 35 RBI as a senior and .358 with four home runs and 29 RBI during his junior campaign.

					LI	FET	IME	PL/	AIY!	IG R	ECC	DRD)							
Year	Club	AVG.	G	AB	R	Н	2B	3B	HR	RBI	SH	SF	HP	ВВ	SO	SB	CS	SLG	ОВР	Е
2005	Bristol	.283	65	233	33	66	17	0	10	37	2	2	8	17	64	2	1	.485	.350	16
2006	Kannapolis	.130	13	46	4	6	3	0	1	5	0	0	1	5	17	0	0	.261	.231	4
	Great Falls	.299	69	251	37	75	21	1	15	59	0	1	8	34	70	4	4	.570	.398	16
2007	Kannapolis	.291	126	467	84	136	27	3	25	93	0	5	6	67	112	3	2	.522	.383	11
2008	Stockton	.259	137	506	101	131	32	4	39	104	0	6	7	77	156	4	0	.569	.361	25
2009	Midland	.337	125	490	108	165	41	2	24	101	0	10	11	82	119	13	5	.576	.435	7
	Sacramento	.259	13	54	7	14	2	0	4	14	0	1	0	3	14	0	1	.519	.293	1
2010	Sacramento	.258	125	465	92	120	29	2	31	94	0	5	8	73	138	1	1	.529	.365	12
	OAKLAND	.186	24	70	8	13	1	0	3	7	0	1	0	7	21	1	0	.329	.256	2
ML To	otals	.186	24	70	8	13	1	0	3	7	0	1	0	7	21	1	0	.329	.256	2

CAREER TRANSACTIONS

2005 — Selected by the Chicago White Sox organization in the 15th round of the First-Year Player Draft. 2007 — Traded to the Arizona Diamondbacks for outfielder Carlos Quentin, December 3. Traded to the Oakland Athletics with pitchers Brett Anderson, Dana Eveland and Greg Smith and outfielders Aaron Cunningham and Carlos Gonzalez for pitchers Dan Haren and Connor Robertson, December 14.

		VS	3. T	ΉΕ	AMERICA	N LEA	GUE			
2010 AVG.	AB	н	HR F	RBI	CAREER vs. TEAM	AVG.	AB	Н	HR	RBI
.500	8	4	1	1	Chicago	.500	8	4	1	1
.000	5	0	0	0	Kansas City	.000	5	0	0	0
.125	8	1	0	0	Los Angeles	.125	8	1	0	0
.000	18	0	0	0	Minnesota	.000	18	0	0	0
.238	21	5	2	5	Seattle	.238	21	5	2	5
.300	10	3	0	1	Texas	.300	10	3	0	1

			MC	N	THLY BRE	AKDOV	۷N			
2010					CAREER					
AVG.	AB	Н	HRF	RBI	by MONTH	AVG.	AB	Н	HR	RBI
.000	19	0	0	0	August	.000	19	0	0	0
.233	43	10	2	4	September	.233	43	10	2	4
.375	8	3	1	3	October	.375	8	3	1	3

			BA	١T	ING BREAK	(DOV	٧N			
2010					CAREER					
AVG.	AB	Н	HR F	RBI	by CATEGORY	AVG.	AB	Н	HR	RBI
.389	18	7	1	2	Home	.389	18	7	1	2
.115	52	6	2	5	Road	.115	52	6	2	5
.208	24	5	1	2	Day	.208	24	5	1	2
.174	46	8	2	5	Night	.174	46	8	2	5
_	0	0	0	0	Pre-ASG	_	0	0	0	0
.186	70	13	3	7	Post-ASG	.186	70	13	3	7
.200	20	4	0	1	vs. LHP	.200	20	4	0	1
.180	50	9	3	6	vs. RHP	.180	50	9	3	6
.071	14	1	0	2	RISP	.071	14	1	0	2
1.000	1	1	0	1	Bases Loaded	1.000	1	1	0	1
.000	1	0	0	0	Pinch Hitter	.000	1	0	0	0
000	5	0	0	0	Designated Hitte	er 000	5	0	0	0

BALLPAR	K BRE	EAKD	OW	/N	
	AVG.	AB	Н	HR	RBI
Angel Stadium	.125	8	1	0	0
Kauffman Stadium	.000	5	0	0	0
Oakland Coliseum	.389	18	7	1	2
Safeco Field	.238	21	5	2	5
Target Field	.000	18	0	0	0

	FIELL	JING	51/	11151	IUS)	
Outfield							
YEAR	PCT.	G	PO	Α	Ε	TC	DP
2010	.926	22	25	0	2	27	0
Totals	.926	22	25	0	2	27	0

CARTER'S CAREER BESTS

Hits: 2 (three times), last: October 3, 2010 at Seattle Home Runs: 1 (three times), last; October 2, 2010 at Seattle

Runs Batted In: 2 (twice), last: October 2, 2010 at Seattle

Stolen Bases: 1, September 27, 2010 at Los Angeles

Hitting Streak: 6, September 20 to 25, 2010

Hitless Streak (At Bats): 33, August 9 to September 20, 2010

Grand Slams: None.

Pinch-Hit Home Runs: None. Inside-The-Park Home Runs: None. Game Ending Home Runs: None. Lead Off Home Runs: None.

BOBBY CRAMER

LEFT-HANDED PITCHER

Height/Weight: 6-1 / 205 Bats/Throws: Left / Left Birthdate: October 28, 1979 Opening Day Age: 31 Birthplace/Resides: Anaheim, California / Anaheim, California

Major League Service: 24 days

Obtained: Re-signed as a free agent to a minor league contract, January

22, 2009

Contract Status: First year of a one-year contract through 2011.



CAREER HIGHLIGHTS

Began his professional career in 2003 and spent two seasons out of baseball (2005, 2006) before making his Major League debut with Oakland in 2010...went 2-1 with a 3.04 ERA in four September starts... was named Mexican League Pitcher of the Year in 2010 after leading the league in wins (13), strikeouts (123), complete games (5), shutouts (3) and winning percentage (.813)...was originally signed by Tampa Bay as a non-drafted free agent April 18, 2003 and spent two seasons (2003-04) in the Rays farm system...was released at the end of Spring Training in 2005 and was out of baseball before signing a minor league deal with Oakland May 18, 2007.

2010 HIGHLIGHTS

Began the season with Quintana Roo in the Mexican League but finished it in the starting rotation in Oakland... was a combined 15-5 with a 2.71 ERA and 158 strikeouts in 29 games, 27 starts, with Quintana Roo and Triple-A Sacramento when he was selected by Oakland Sept. 10... went 2-1 with a 3.04 ERA in four starts with the A's... allowed five home runs in 23.2 innings, with nine of the 20 hits he yielded going for extra bases (four doubles)... held the opposition to a .233 batting average but had a .453 slugging percentage...his opponents batting average broke down to .214 (15 for 70) against right-handed hitters and .313 (5 for 16) against left-handers...yielded a .283 batting average with the bases empty and .115 with runners on base...opponents were 1-for-11 (.091) with runners in scoring position, including 0-for-6 with RISP and two outs...allowed a .156 average the first time through the

OLDEST PLAYERS TO MAKE THEIR MAJOR LEAGUE DEBUT, OAKLAND A'S

36.193	Keiichi Yabu	April 9, 2005
32.171	Billy Taylor	April 5, 1994
30.344	Webster Garrison	Aug. 2, 1996
30.320	Bobby Cramer	Sept. 13, 2010
30.151	Tom Wilson	May 19, 2001
29.273	Mike Raczka	Aug. 15, 1992
29.167	Jim Bowie	Aug. 3, 1994
29.071	Jose Flores	Sept. 7, 2002
29.016	Andy Abad	Sept. 10, 2001
28.354	Justin James	Sept. 2, 2010

lineup, .242 the second time through and .333 with three of his five home runs after that...all five of his home runs were solo shots, with each of the first four runs he allowed coming on home runs...the A's were 2-2 (.500) in his starting assignments...tossed at least 5.1 innings in all four starts, allowed two runs or fewer three times and walked two batters or fewer three times.

OAKLAND: Made his Major League debut Sept. 13 at Kansas City at the age of 30 years, 320 days, to become the fourth oldest player to make their ML debut in Oakland history...was the oldest Athletics pitcher to make a start in his big league debut since Steve Gerkin started the second game of a doubleheader for the Philadelphia A's against St. Louis May 13, 1945 at the age of 32 years, 175 days...was the winning pitcher against the Royals, allowing just one run on four hits and a walk while striking out four in 5.1 innings...according to the Elias Sports Bureau, he is just the fifth pitcher since 1950 to start and win their Major League debut at age 30 or older...the other four were all Japanese veterans (Masato Yoshiii, Hiroki Kuroda, Koji Uehara and Kenshin Kawakami) making Cramer the first American-born pitcher to start and win his debut at the age of 30 or greater since John "Jocko" Thompson did it for the 1948 Phillies at the age of 31...is the oldest pitcher in Athletics history to start and win his debut...also won his second start Sept. 19 at Minnesota to become the fourth pitcher in Oakland history to win each of the first two games of his career, along with Dave Hamilton (4 in 1972), Bill Krueger (2 in 1983) and Vin Mazzaro (2 in 2009)...lost his third start, his only home game Sept.

24 against Texas, and had a no decision in his final start Sept. 29 at Los Angeles, despite allowing just one run in 6.2 innings.

QUINTANA ROO: Was loaned by the Athletics organization to Quintana Roo March 16 and went 13-3 with a 2.95 ERA in 22 games, 20 starts for the Tigres en route to earning Mexican League Pitcher of the Year honors...led the league in wins, strikeouts (123), complete games (5), shutouts (3) and winning percentage (.813), ranked third in ERA and opponents batting average (.244) and was fourth in innings pitched (128.0)...averaged 1.81 walks per nine innings as a starter, which was the lowest in the ML... pitched in relief in his first two outings before moving into the rotation March 21, finishing the season with 20 starts...was 4-3 with a 3.33 ERA in 10 games, eight starts, through May 2...then finished the regular season with a nine-game winning streak, posting a 2.68 ERA and .226 opponents batting average over that 12-start stretch...the Tigres were 16-4 (.800) in his 20 starting assignments...tossed at least seven innings in 10 of his starts, allowed two runs or fewer 12 times and walked two batters or fewer 18 times...struck out 10 in 6.0 innings March 27 at Oaxaca and followed that by fanning a season-high 11 in a seven-hit shutout over Minatitlan April 2...matched his season-high with 11 strikeouts in a fivehitter June 5 at Veracruz...fired a three-hit shutout in a 3-0 win over Yucatan to begin a 25.0-inning scoreless streak that ran through July 13...tossed a two-hit shutout in a seven-inning game in the second game of a doubleheader July 7 against Tabasco...then went 1-0 with a 4.38 ERA in three games, two starts, in the postseason.

SACRAMENTO: Was returned to the Athletics organization Aug. 3 and assigned to Sacramento where he went 2-2 with a 1.94 ERA in seven starts...allowed a .252 batting average and combined for a .246 batting average with the Tigres and River Cats...that included a .232 (119 for 513) mark against right-handed hitters and .304 (38 for 125) against left-handers...all six of his home runs were hit by right-handers...did not allow a home run in 41.2 innings with Sacramento, holding the opposition to a .179 average with runners in scoring position...the River Cats were 4-3 in his starting assignments... tossed six or more innings four times, allowed two runs or fewer all seven starts and walked one batter or fewer six times...tossed 8.0 scoreless innings and allowed just two hits to defeat Salt Lake Aug. 21... was named Pacific Coast League Pitcher of the Week for his effort...issued six of his 11 walks with Sacramento in one start, Aug. 31 against Las Vegas.

CAREER

2009—Re-signed by the Athletics organization January 22 and combined for a 5-5 record and a 3.88 ERA in 20 games, nine starts, with Triple-A Sacramento, Double-A Midland and Single-A Stockton... allowed just two home runs 62.2 innings...opponents batted .295, including .239 by left-handed hitters and .316 by right-handers...surrendered both of his home runs to righties...yielded a .237 batting average with the bases empty and .361 with runners on base...including .342 with runners in scoring position...was 3-4 with a 3.61 ERA in his nine starting assignments and 2-1 with a 4.43 ERA in 11 relief appearances...allowed 3 of 4 (75.0%) inherited runners to score and was 0 for 1 in save opportunities... began the year at Sacramento and went 1-1 with a 7.20 ERA in five relief appearances before he was transferred to Stockton April 24...had a win and a 1.59 ERA in two relief outings with the Ports and returned to Sacramento May 4...started that day against Reno and had a no decision in a 5-3 River Cats win (4.0 ip, 6 h, 2 r, 2 er, 1 bb, 6 so)...that gave him a 1-1 record and a 6.43 ERA in six games overall with Sacramento and he was transferred to Midland May 9...went 3-4 with a 3.35 ERA in 12 games, eight starts...inserted in the Rockhounds rotation and was 3-4 with a 3.52 ERA in eight starts before landing on the disabled list June 17 with a strained left elbow...was reinstated July 12 and posted a 1.93 ERA in four relief appearances before returning to the DL July 20...missed the remainder of the season...was named Texas League Pitcher of the Week May 25 after striking out a season high eight batters in 6.1 innings in a 5-2 win at Frisco...pitched for Obregon in the Mexican Winter League following the season and was 1-0 with a 2.75 ERA in four games, three starts.

2008—Began the season on the Midland disabled list with right shoulder impingement syndrome...was reinstated from the DL and released May 20...signed with Orange County of the independent Golden Baseball League and went 7-4 with a 3.88 ERA in 19 games, 13 starts...ranked fourth in the league in ERA...struck out 95 and walked just 16 in 92.2 innings...held the opposition to a .266 batting average...pitched for Carolina in the Puerto Rican Winter League and was 1-1 with a 2.08 ERA in 11 games, three starts...did not surrender a home run in 26.0 innings...allowed a .205 opponents batting average,

including .167 against right-handers and .286 against left-handers...yielded a .264 mark with the bases empty and .114 with runners on base.

2007—Was signed by the Athletics organization as a free agent May 18 and combined for a 9-2 record and a 2.77 ERA in 21 games, 15 starts, with Single-A Stockton and Double-A Midland...ranked fourth in the A's farm system in ERA and tied for eighth in wins...allowed four home runs in 97.1 innings, an average of one per 24.3 innings...struck out 91 and walked just 20...averaged 1.8 walks per nine innings...yielded a .239 opponents batting average, including .198 against left-handed hitters and .256 against right-handers...his opponents average dropped to .185 with runners in scoring position...was assigned to Stockton after signing and went 4-1 with a 3.80 ERA in nine games, eight starts, with the Ports...his only loss came June 14 at Modesto and he went 2-0 with a 1.50 ERA over his final three starts before he was transferred to Midland July 4...went 4-0 with a 1.12 ERA over his first 10 appearances with the Rockhounds, giving him a six-game winning streak overall...that streak ended August 26 at Frisco when he struck out a season high nine in 6.0 innings, but yielded five runs in a 6-0 loss...went 5-1 with a 1.89 ERA in 12 game, seven starts, overall with Midland...yielded a .107 average with RISP... was transferred to Sacramento Sept. 4 and made one postseason start for the River Cats, a no decision (2.0 ip, 3 h, 2 r, 2 er, 4 bb, 4 so)...also made two starts for Mexicali in the Mexican Winter League and was 0-2 with an 11.37 ERA.

2006—Was out of baseball for the second consecutive season.

2005—Was released by the Tampa Bay organization April 1 and did not pitch.

2004—Spent the entire season at Single-A Charleston-SC and was 6-4 with four saves a 3.32 ERA in 35 relief appearances...struck out 48 and walked just 12, an average of 1.7 walks per nine innings... allowed a .218 opponents batting average...was named South Atlantic League Pitcher of the Week for the week of July 30-Aug. 5...had two wins in three appearances and did not allow a run (7.1 ip, 3 h, 5 so)...was placed on the disabled list August 18 with a radial nerve injury in his left elbow and missed the remainder of the season.

2003—Split his first professional season between Hudson Valley and Bakersfield and was 0-1 with one save and a 2.70 ERA in 10 games, two starts...held the opposition to a .224 batting average...signed by Tampa Bay April 18 as a non-drafted free agent and began the year in extended spring training... was placed on the disabled list at Hudson Valley of the Short-Season Single-A New York-Penn League June 17 with a left elbow strain...was reinstated July 25 and went 0-1 with a 1.69 ERA in five games, two starts, before he was transferred to Single-A Bakersfield of the California League Aug. 11...posted a 3.55 ERA in five relief appearances.

PERSONAL/MISCELLANEOUS

Robert T. Cramer was originally signed by Tampa Bay scout Craig Weissmann...attended Fullerton College from 1998-99 and also lettered in baseball at Long Beach State in 2000 and 2001.

					L	IFE'	TIME	E PI	ГСН	IING F	RECO	ORD								
Year	Club	W	L	ERA	G	GS	CG :	SHO	SV	IP	Н	R	ER	HR	НВ	ВВ	IBB	SO	WP	вк
2003	Hudson Valley	0	1	1.69	5	2	0	0	1	10.2	9	2	2	1	0	1	0	6	0	0
	Bakersfield	0	0	3.55	5	0	0	0	0	12.2	10	6	5	1	0	5	0	10	0	0
2004	Charleston SC	6	4	3.32	35	0	0	0	4	62.1	52	27	23	4	4	12	0	48	6	1
2005							1)	Did No	t Pla	y)										
2006							1)	Did No	t Pla	y)										
2007	Stockton	4	1	3.80	9	8	0	0	0	45.0	45	23	19	1	5	10	1	41	4	0
	Midland	5	1	1.89	12	7	0	0	0	52.1	45	17	11	3	1	10	1	50	5	0
2008	Midland					(Injured	d – Die	d Not	Pitch)										
	Orange County (Ind.) 7	4	3.88	19	13	5	0	0	92.2	100	53	40	8	6	16	0	95	3	0
2009	Sacramento	´ 1	1	6.43	6	1	0	0	0	14.0	24	11	10	0	0	8	2	14	0	0
	Midland	3	4	3.35	12	8	0	0	0	43.0	48	29	16	1	2	13	0	39	3	0
	Stockton	1	0	1.59	2	0	0	0	0	5.2	4	1	1	1	1	2	0	6	0	0
2010	Quintana Roo (Mex.)	13	3	2.95	22	20	5	3	0	128.0	116	47	42	6	6	27	2	123	11	0
	Sacramento	2	2	1.94	7	7	0	0	0	41.2	41	10	9	0	0	11	0	35	3	0
	OAKLAND	2	1	3.04	4	4	0	0	0	23.2	20	8	8	5	0	6	0	13	0	0
ML To	otals	2	1	3.04	4	4	0	0	0	23.2	20	8	8	5	0	6	0	13	0	0

CAREER TRANSACTIONS

1998 — Selected by the Toronto Blue Jays organization in the 34th round of the June draft, did not sign. 2001 — Selected by the Seattle Mariners organization in the 38th round of the June draft, did not sign. 2003 — Signed by the Tampa Bay Devil Rays organization as a non-drafted free agent, April 18. 2005 — Released, April 1. 2007 — Signed by the Oakland Athletics to a minor league contract, May 18. 2008 — Released, May 20; signed by Orange County of the independent Golden Baseball League. 2009 — Re-signed by the Oakland Athletics to a minor league contract, January 22. 2010 — Loaned to Quintana Roo (Mexican League), March 16; returned to the Oakland Athletics organizaton, August 3.

			٧	S.	TH	E A	MERICA	N LE	ΑG	UE				
2010							CAREER							
ERA	W	L	S	G	ΙP	ER	vs. TEAM	ERA	W	L	S	G	IP	ER
1.69	1	0	0	1	5.1	1	Kansas City	1.69	1	0	0	1	5.1	1
1.35	0	0	0	1	6.2	1	Los Angeles	1.35	0	0	0	1	6.2	1
3.18	1	0	0	1	5.2	2	Minnesota	3.18	1	0	0	1	5.2	2
6.00	0	1	0	1	6.0	4	Texas	6.00	0	1	0	1	6.0	4

CARFFR

IP ER by MONTH

2010

ERA

S G

2 1 0 4 23.2 8 September

			N	ION'	TH	ILY BREA	(KDO	١W	N					District
														FIE
)	1	0	1	6.0	4	Texas	6.00	0	1	0	1	6.0	4	
	0	0	1	5.2	2	Minnesota	3.18	1	0	0	1	5.2	2	Target Field
)	0	0	1	6.2	1	Los Angeles	1.35	0	0	0	1	6.2	1	Oakland Coliseur
	0	0	1	5.1	1	Kansas City	1.69	1	0	0	1	5.1	1	Kauffman Stadiur

ERA W L

3.04 2 1

S G

0 4 23.2 8

				۲	<u> 110</u>	HIII	NG BREAK	(DO	WI	<u> </u>				
2010 ERA	W	L	s	G	IP	ER	CAREER by CATEGORY	ERA	W	L	S	G	IP	ER
6.00	0	1	0	1	6.0	4	Home	6.00	0	1	0	1	6.0	4
2.04	2	0	0	3	17.2	4	Road	2.04	2	0	0	3	17.2	4
2.04	2	0	0	3	17.2	4	Day	2.04	2	0	0	3	17.2	4
6.00	0	1	0	1	6.0	4	Night	6.00	0	1	0	1	6.0	4
_	0	0	0	0	0.0	0	Pre-ASG	_	0	0	0	0	0.0	0
3.04	2	1	0	4	23.2	8	Post-ASG	3.04	2	1	0	4	23.2	8
3.04	2	1	0	4	23.2	8	Starter	3.04	2	1	0	4	23.2	8
_	0	0	0	0	0.0	0	Reliever	_	0	0	0	0	0.0	0

BALLPA	ARK B	RE	AΚ	DO	WI	N .	
	ERA	W	L	S	G	ΙP	ER
Angel Stadium	1.35	0	0	0	1	6.2	1
Kauffman Stadium	1.69	1	0	0	1	5.1	1
Oakland Coliseum	6.00	0	1	0	1	6.0	4
Target Field	3.18	1	0	0	1	5.2	2

	FIELDI	NG	STA	TIST	ICS	6	
Pitcher Year	Pct.	G	РО	Α	Ε	тс	DP
2010	1.000	4	0	4	0	4	0
Totals	1.000	4	0	4	0	4	0

CRAMER'S CAREER BESTS

Low Hit Complete Game: None

Innings Pitched: 6.2, September 29, 2010 at Los Angeles (AL)

Strikeouts: 4 (twice), last: September 29, 2010 at Los Angeles

Longest Winning Streak: 2, September 13 to 19, 2010

Longest Losing Streak: 1, September 24, 2010 to present

Longest Scoreless Streak: 6.1, September 13 to 19, 2010

			CRA	MER'S	2010 S	TART	S					
Date	Opponent	Score	Dec	ERA	IP	Н	R	ER	ВВ	SO	HR	#PIT
Sept. 13	at Kansas City	3-1	W	1.69	5.1	4	1	1	1	4	1	91
Sept. 19	at Minnesota	6-2	W	2.45	5.2	5	2	2	3	2	2	87
Sept. 24	Texas	3-10	L	3.71	6.0	8	4	4	0	3	2	71
Sept. 29	at Los Angeles (AL)	1-2		3.04	6.2	3	1	1	2	4	0	118

COCO CRISP

OUTFIELDER

Height/Weight: 5-10 / 185 Bats/Throws: Switch / Right Birthdate: November 1, 1979 Opening Day Age: 31

Birthplace/Resides: Los Angeles, California / Rancho Mirage, California

Major League Service: 7 years, 158 days

Obtained: Signed as a free agent, December 23, 2009

Contract Status: Second year of a two-year contract through 2011.



CAREER HIGHLIGHTS

Has played for four different teams in nine Major League seasons...is a .277 career hitter with Cleveland (2002-05), Boston (2006-08), Kansas City (2009) and Oakland (2010)...has 169 career stolen bases and has stolen no fewer than 13 bases in each of his last eight seasons...stole a career-high 32 bases with Oakland in 2010, leading the majors in stolen base percentage (91.4%) despite playing in just 75 games due to injuries...stole 28 bases with Boston in 2007 to help the Red Sox to the World Championship and hit .281 (16 for 57) in 20 games over two postseasons with Boston (2007-08)...went 153 games and 429 total chances between errors from July 21, 2006 at Seattle to Aug. 7, 2007 at Los Angeles to established a Boston record for consecutive errorless chances by an outfielder...posted career highs in nearly every offensive category in 2005 with Cleveland, including batting (.300), doubles (42) and home runs (16)... earned St. Louis Cardinals Minor League Player of the Year honors and was a Carolina League All-Star with Single-A Potomac in 2001.

2010 HIGHLIGHTS

Had his season interrupted by injury three times, but when healthy, he posted some of the best numbers on the team...hit .279 with eight home runs and 38 RBI in 75 games and stole a career-high 32 bases...finished second on the club in steals, third in triples (4) and fifth in home runs despite missing over half the season...was on the disabled list from April 3 to May 20 with a fractured left pinky and May 23 to June 21 with a strained right intercostal muscle...fractured his left pinky again Sept. 18, missing the remainder of the season...

SINGLE SEASON STOLEN BASE PERCENTAGE BESTS, OAKLAND A'S

 1. Stan Javier, 1988
 95.2% (20 for 21)

 2. Coco Crisp, 2010
 91.4% (32 for 35)

 3. Rickey Henderson, 1989
 89.7% (52 for 58)

 4. Mitchell Page, 1977
 89.4% (42 for 47)

 5. Bert Campaneris, 1969
 88.6% (62 for 70)

 (min. 20 stolen base attempts)

missed a total of 85 games due to injury...tied for ninth in the American League in stolen bases and had the second highest stolen base total in AL history among players who appeared in fewer than 80 games (Alex Cole had 40 steals in 63 games with Cleveland in 1990)...was caught stealing just three times for a Major League-leading stolen base percentage of 91.4%...that was the second best mark in Oakland history to Stan Javier in 1988 (20 for 21, 95.2%)...matched his career-high with five sacrifice flies... the switch hitter batted .329 with four home runs in 79 at-bats against left-handed pitching, .261 with four home runs in 211 at-bats against right-handers...slugged .570 against southpaws and .389 against righties...batted .302 with six of his eight home runs and 21 of his 32 stolen bases in the Coliseum...hit .300 or better every month except July when he batted .191...batted .239 in 36 games through Aug. 6 and .316 over his final 39 games...had a .317 batting average and .354 on-base percentage when leading off an inning...started 74 games, including 73 in center field and one at designated hitter...made 73 of his starts batting leadoff and tied for third among AL leadoff hitters with his eight home runs...went 9 for 25 (.360) in interleague play and batted .325 against AL West competition.

OAKLAND: Was placed on the 15-day disabled list April 3 with a fractured left pinky, an injury suffered in the third inning April 2 at San Francisco in a caught stealing at second base in a spring training game...went 5 for 6 with a home run and three RBI during a two-game rehab assignment with Single-A Stockton, May 18-19...that raised his career minor league average from .299 to .301...was reinstated from the disabled list May 21 and started two games in center field before straining his right intercostal muscle...went 2 for 3 with a double and two RBI in his first game May 21 against San Francisco and

drove in a run in each of his first three games with the A's...is the third player in Oakland history with an RBI in at least each of his first three games with the club (Dick Allen, first six games in 1977 and David Justice, first four games in 2002)...was placed on the 15-day disabled list for a second time on May 26, retroactive to May 23...it was his fifth career stint on the DL...batted .591 (13 for 22) with five RBI during a six-game rehab assignment with Sacramento from June 15 to 21...that included a 5-for-5 game with five RBI June 18 against Salt Lake...was reinstated from the DL June 22...scored or drove in at least one run in 13 consecutive games from June 25 to July 10, which equaled the fourth longest such streak in Oakland history...had five stolen bases in 18 games before the All-Star Break...then stole 27 bases in 57 games after the break, which was second most in the majors...was ejected from the game July 20 against Boston in the 10th inning by home plate umpire Bob Davidson, his first ejection of the season ...tied an Oakland record with two sacrifice flies Aug. 7 against Texas...scored the 500th run of his career in the first inning Aug. 21 against Tampa Bay...led off the game with a home run Sept. 6 against Seattle, the third leadoff home run of his career...had a pinch-hit two-run single in the ninth inning Sept. 7 against Seattle, the first pinch-RBI of his career...had six stolen bases in the three-game series against Boston, Sept. 10-12, which were the most by an Athletic in a three-game series since Rickey Henderson stole six against New York, May 8-10, 1992...that included a career-high tying three steals on Sept. 10...had a streak of 24 consecutive stolen bases without being caught from July 24 to Sept. 13...that matched the fifth-longest streak in Oakland history and was the longest since Stan Javier set the Oakland record with 28 consecutive steals from May 31, 1995 through the end of the season... had a streak of five consecutive games with a stolen base from Sept. 8 to 13...it was the longest streak of consecutive games with a steal by an Athletic since July 17-22, 1992 when Rickey Henderson also had a five-game streak...had nine steals total during the streak...hit .310 with 10 stolen bases in 16 games in September and now has a .306 (191 for 625) career batting average in the month, his best for any month of the season...fractured his left pinky sliding into third base Sept. 18 at Minnesota and missed the remainder of the season.

CAREER

2009—Batted .228 with 29 walks and 13 stolen bases in 49 games with Kansas City in a season that ended in mid-June due to injuries...was tied for the Major League lead with five triples and tied for seventh in the American League in stolen bases when he was placed on the 15-day disabled list June 14... posted 14 extra-base hits (eight doubles, four triples, two home runs) with 22 runs scored through May 7 with the Royals going 18-11...had just two extra-base hits and eight runs in his final 21 games of the season while playing with his injured shoulders...the Royals, beginning May 8, posted a 47-86 record the remainder of the season...the switch-hitter batted .231 against right-handed pitchers and .222 against left-handers...hit .247 in April, .220 in May and .176 in five games in June...had all five of his triples at Kauffman Stadium and all three of his home runs on the road...made all 49 of his starts with the Royals in center field...hit leadoff 47 times...hit the game-winning two-run home run in the ninth inning April 9 at Chicago to clinch an opening series win...equaled his career high with four walks May 5 against Chicago (also Aug. 1, 2007 vs. Baltimore)...also had two steals that day and swiped nine of his 13 bases over an 11-game span from May 5 to 17...was placed on the bereavement list June 1 and reinstated June 4...was placed on the 15-day DL with a right rotator cuff strain June 14 retroactive to June 13...had surgery to repair a torn labrum in his right shoulder June 24...was transferred to the 60-day DL July 2 and had surgery on his left shoulder later that month...missed the remainder of the season.

2008—Turned it on down the stretch to help the Red Sox to the AL Wild Card and a berth in the American League Championship Series in his final season with Boston...finished his Boston career with 70 stolen bases in 87 attempts for a 80.5 percent success rate, the second-best in Red Sox history (min. 75 stolen base attempts)...started the season fairly slow and was hitting .252 through July 31...proceeded to hit .341 in the months of August and September and then .417 in seven postseason games...tied for fourth in the AL with 10 bunt hits...stole 20 bases, becoming the first Red Sox player since Ellis Burks (1987-89) to record 20 or more steals in his first three seasons with the club...went 84 games between errors on April 24 and Sept. 3...homered in three straight games from June 14-17...served a five-game suspension from June 28-July 2 for his role in Boston's on-field incident with Tampa Bay June 5 at Fenway Park...had 1 hit in 4 at bats in the Red Sox ALDS win over Los Angeles, scoring two runs...turned it on in the ALCS against Tampa Bay, hitting .450 (9 for 20) with two doubles, an RBI and four walks in five games...recorded the game-tying hit with a two-out single in the eighth inning of Game 5 at Boston...the hit capped a historic comeback from a 7-0 deficit for the Red Sox, who won the game, 8-7.

2007—Rebounded from an injury-plagued 2006 season to start 137 games in center for the World Champion Red Sox...committed just one error in 416 total chances for a .998 fielding pct., the sixth-best mark among center fielders in Major League history at the time (min. 400 total chances)...finished third among ML outfielders in total chances...went 153 games and 429 total chances between errors from July 21, 2006 at Seattle to Aug. 7, 2007 at Los Angeles...established a Red Sox outfielder record for consecutive errorless chances...led the club with seven triples and was second in steals with 28...finished among the AL leaders in sac bunts (t-7th), triples (t-9th), bunt hits (t-5th) and steals (9th)...collected his

CONSECUTIVE STOLEN BASES, NO CAUGHT STEALING, OAKLAND A'S

- 28 Stan Javier, May 31-October 1, 1995
- 26 Mitchell Page, April 10-Aug. 13, 1977
- 26 Bert Campaneris, July 10-Sept. 11, 1976
 - 5 Don Baylor, May 7-June 22, 1976
- 24 Coco Crisp, July 24-Sept. 13, 2010
- 24 Rickey Henderson, July 15-Aug. 21, 1989
- 24 Davey Lopes, July 11, 1983-June 26, 1984

first career two-home run game June 18 at Atlanta...equaled his career-best with five RBI July 5 vs. Tampa Bay and July 21 vs. Chicago...hit his second career grand slam July 5 vs. Tampa Bay...started all three of the Red Sox ALDS games and the first five ALCS games...suffered a bruised right knee hitting the wall to catch Casey Blake's fly ball for the final out of Game 7 of the ALCS, sending the Red Sox to the World Series...went 1 for 2 with a run scored in the World Series vs. Colorado, seeing action in 3 of the 4 games.

2006—Played in just 105 games in his first season with Boston as he was bothered by a left index finger fracture suffered in the first week of the regular season...began the season as the Red Sox leadoff man and led the team in steals while tying for first in sacrifice bunts...suffered a broken finger in his fifth game of the same April 8 at Baltimore on a stolen base attempt of third...missed 41 games before being reinstated May 28...the finger continued to bother him the rest of the season and he underwent surgery on his finger Sept. 26 and missed the remainder of the season.

2005—Established career highs in most offensive categories in his final year with Cleveland, including a .300 average, 42 doubles, 16 homers and 86 runs...led the American League with 13 sacrifice bunts and ranked among the league leaders in doubles (t-5th), bunts in play (t-3rd), hitting vs. right-handed pitchers (.324, 5th) and road average (.323, 5th)...had an inside-the-park home run July 4 vs. Detroit... was named American League Player of the Week for Sept. 6-12...hit .517 (15 for 29) with three home runs, seven RBI and eight runs scored during the week...was on the disabled list from May 18 to June 1 with a sprained right thumb.

2004—Made his first Opening Day roster with the Indians...turned it on after a slow start and ranked ninth in the American League with a .318 batting average after the All-Star Break...hit his first career grand slam July 27 vs. Detroit...drove in a career high 71 runs...posted hitting streaks of 14 (July 27-Aug. 13) and 12 (June 11-22) games.

2003—Opened the season with Triple-A Buffalo and was leading the International League in hitting (.360), hits (81) and runs scored (42) when he was recalled to Cleveland June 10...spent the remainder of the season at the big league level...ranked among American League rookie leaders in triples (3rd), stolen bases (3rd), batting average (6th) and runs (7th)...put 37 bunts in play, third overall in the AL... hit .400 during a 13-game hitting streak from July 18 to 31 and batted .351 overall in 26 July games.

2002—Had his contract selected from Double-A Akron Aug. 14 and made his Major League debut the next day...collected his first Major League hit Aug. 16 at Anaheim off John Lackey...was sent to Triple-A Buffalo Aug. 30 to play in the International League playoffs but returned to the Indians after seven games...hit his first Major League home run Sept. 11 vs. Toronto off Scott Wiggins...began the season in the Cardinals organization and hit .301 in 89 games with Double-A New Haven before being acquired as a player to be named by the Cleveland Indians on Aug. 5 to complete a July 19 trade for Chuck Finley...played for Aguilas in the Dominican Winter League following the season.

2001—Earned St. Louis Cardinals Minor League Player of the Year honors and was a Carolina League All-Star after a stellar season with Single-A Potomac…led the Carolina League in hits (162), total bases (224), games played (139) and at bats (530), ranked second in runs scored (80) and stolen bases (39) and was third in batting (.306).

2000—Split the season between short season Single-A New Jersey and Single-A Peoria...began the year in extended spring training making the conversion to an outfielder after playing exclusively at second base during his first pro campaign in 1999...combined to steal 32 bases in 38 attempts between the stops...appeared in 52 games in the outfield and four at second base.

1999—Began his professional career as a second baseman for Johnson City in the Cardinals organization...ranked fourth in the Appalachian League in stolen bases (27)...committed 24 errors in 64 games at second base.

PERSONAL/MISCELLANEOUS

Covelli Loyce Crisp...was originally signed by St. Louis scout Chuck Fick...has three children, daughter, Amailee, and sons Caden and Collin...as a youngster, his great grandmother Wilda Smith called him "Co"...his sister, Sheileah, and godbrother, Marcus, inspired by the character and the name on the Coco Krispies cereal box, lengthened his nickname to "Coco"...was Covelli until the 2002 season when the "Coco" nickname stuck...graduated from Inglewood (CA) High School and attended Pierce Junior College in Los Angeles...played third base in high school...is one of seven MLB RBI (Reviving Baseball in Inner Cities) Program alumni to play in the Majors...was inducted into the RBI League Hall of Fame in 2006...narrated an ESPN special on the MLB RBI Program in August, 2007.

					LI	FET	IME	PL/	AYIN	IG R	EC	ORD)							
Year	Club	AVG.	G	AB	R	Н	2B	3B	HR	RBI	SH	SF	НР	ВВ	SO	SB	CS	SLG	ОВР	Е
1999	Johnson City	.258	65	229	55	59	5	4	3	22	8	2	2	44	41	27	5	.354	.379	24
2000	New Jersey	.239	36	134	18	32	5	0	0	14	5	0	1	11	22	25	3	.276	.301	2
	Peoria	.276	27	98	14	27	9	0	0	7	4	0	0	16	15	7	3	.367	.377	0
2001	Potomac	.306	139	530	80	162	23	3	11	47	7	1	1	52	64	39	21	.423	.368	6
2002	New Haven	.301	89	355	61	107	16	1	9	47	5	1	0	36	56	26	10	.428	.365	3
	Akron	.406	7	32	9	13	1	0	1	4	1	0	0	3	3	4	0	.531	.457	0
	CLEVELAND	.260	32	127	16	33	9	2	1	9	3	2	0	11	19	4	1	.386	.314	1
	Buffalo	.238	4	21	3	5	1	0	0	2	0	0	0	0	2	1	0	.286	.238	0
2003	Buffalo	.360	56	225	42	81	19	6	1	24	9	2	5	26	24	20	8	.511	.434	3
	CLEVELAND	.266	99	414	55	110	15	6	3	27	7	3	0	23	51	15	9	.353	.302	1
2004	CLEVELAND	.297	139	491	78	146	24	2	15	71	9	2	0	36	69	20	13	.446	.344	4
2005	CLEVELAND	.300	145	594	86	178	42	4	16	69	13	5	0	44	81	15	6	.465	.345	5
2006	BOSTON	.264	105	413	58	109	22	2	8	36	7	0	1	31	67	22	4	.385	.317	1
	Pawtucket	.333	1	3	0	1	0	0	0	2	0	0	0	1	0	0	0	.333	.500	0
2007	BOSTON	.268	145	526	85	141	28	7	6	60	9	5	1	50	84	28	6	.382	.330	1
2008	BOSTON	.283	118	361	55	102	18	3	7	41	8	4	1	35	59	20	7	.407	.344	2
2009	KANSAS CITY	.228	49	180	30	41	8	5	3	14	4	1	1	29	23	13	2	.378	.336	3
2010	Stockton	.833	2	6	2	5	0	1	1	3	0	0	0	1	0	0	0	1.667	.857	0
	OAKLAND	.279	75	290	51	81	14	4	8	38	3	5	0	30	49	32	3	.438	.342	2
	Sacramento	.591	6	22	7	13	2	1	0	5	0	0	0	2	3	2	1	.773	.625	0
ML To	otals	.277	907	3396	514	941	180	35	67	365	63	27	4	289	502	169	51	.410	.332	20

CAREER TRANSACTIONS

1999 — Selected by the St. Louis Cardinals organization in the 7th round of the free agent draft. 2002 — Traded to the Cleveland Indians as the player to be named later in the July 19 trade in which Cleveland traded pitcher Chuck Finley for outfielder Luis Garcia, August 5. 2005 — On disabled list, May 18 to June 1. 2006 — Traded to the Boston Red Sox with pitcher David Riske and catcher Josh Bard for pitcher Guillermo Mota, infielder Andy Marte, catcher Kelly Shoppach, cash considerations and a player to be named later, January 27. On disabled list, April 9 to May 27; included rehabilitation assignment to Pawtucket, May 27. 2008 — On suspended list, June 28 to July 2. Traded to the Kansas City Royals for pitcher Ramon Ramirez, November 19. 2009 — On disabled list, June 13 to end of season. Elected free agency, November 9; signed by the Oakland Athletics, December 23. 2010 — On disabled list, April 3 to May 20; included rehabilitation assignment to Stockton, May 18 to 20. On disabled list, May 23 to June 21; included rehabilitation assignment to Sacramento, June 15 to 21.

					D	IVIS	ION	SE	RIE	S RI	ECO	RD								
Year	Club/Opp.	AVG.	G	AB	R	Н	2B	3B	HR	RBI	SH	SF	HP	ВВ	SO	SB	CS	SLG	OBP	Ε
2007	BOS vs. LAA	.200	3	10	0	2	0	0	0	2	0	0	0	1	3	1	0	.200	.273	0
2008	BOS vs. LAA	.250	2	4	2	1	0	0	0	0	0	0	0	1	0	1	0	.250	.400	0
Totals	;	.214	5	14	2	3	0	0	0	2	0	0	0	2	3	2	0	.214	.313	0

CS SLG OBP

0 .500 .500

			LI	EAG	UE (CH/	MP	ION	SHI	P SE	RIE	SR	ECC	DRD	1					
Year	Club/Opp.	AVG.	G	AB	R	Н	2B	3B	HR	RBI	SH	SF	HP	ВВ	SO	SB	CS	SLG	OBP	Е
2007	BOS vs. CLE	.143	7	21	2	3	1	0	0	0	0	0	0	0	6	1	0	.190	.143	0
2008	BOS vs. TB	.450	5	20	2	9	2	0	0	1	0	0	0	4	3	0	0	.550	.542	0
Totals	3	.293	12	41	4	12	3	0	0	1	0	0	0	4	9	1	0	.365	.356	0

WORLD SERIES RECORD

HR RBI

0 0 0

SH SF HP BB SO SB

0 0

0 0

ATHLETICS THREE-HOMER GAMES

Joe Hauser at Cleveland, August 2, 1924
Mickey Cochrane at St. Louis, May 21, 1925
Jimmie Foxx at Cleveland, July 10, 1932
Al Simmons vs. Detroit, July 15, 1932
Jimmie Foxx vs. New York, June 8, 1933
Ed Coleman vs. Chicago, August 17, 1934
Pinky Higgins, vs. Boston, June 27, 1935
Sam Chapman vs. Boston, August 15, 1946
Hector Lopez vs. Washington, June 26, 1958
Preston Ward vs. Baltimore, September 9, 1958
Bob Cerv vs. Boston, August 20, 1959
Manny Jimenez at Baltimore, July 4, 1964
Reggie Jackson vs. Seattle, July 2, 1969

Year Club/Opp.

2007 BOS vs. COL

AVG.

.500

AB

3

Dave Kingman at Seattle, April 16, 1984
Mark McGwire at Cleveland, June 27, 1987
Jose Canseco at Toronto, July 3, 1988
Harold Baines vs. Baltimore, May 7, 1991
Dave Henderson vs. Minnesota, August 3, 1991
Mark McGwire at Boston, June 11, 1995
Ernie Young vs. Minnesota, May 10, 1996
Geronimo Berroa at New York, May 22, 1996
Geronimo Berroa vs. Minnesota, August 12, 1996
Miguel Tejada vs. Los Angeles, June 11, 1999
Miguel Tejada at Texas, June 30, 2001
Erubiel Durazo at Baltimore, August 18, 2004

		VS	3. T	ΉE	AMERICA	N LEA	GUE			
2010					CAREER					
AVG.	AB	H	HR F	RBI	vs. TEAM	AVG.	AB	<u>H</u>	HR	RBI
.500	8	4	1	3	Baltimore	.279	183	51	3	26
.273	22	6	0	0	Boston	.190	79	15	0	3
.167	18	3	0	0	Chicago	.301	272	82	9	37
.160	25	4	1	2	Cleveland	.283	120	34	1	4
_	0	0	0	0	Detroit	.326	288	94	6	33
.222	36	8	0	1	Kansas City	.241	311	75	3	36
.200	25	5	1	6	Los Angeles	.264	182	48	7	21
.333	21	7	0	1	Minnesota	.281	320	90	7	26
.167	24	4	0	3	New York	.257	265	68	3	23
_	0	0	0	0	Oakland	.280	157	44	3	13
.455	22	10	2	8	Seattle	.280	193	54	4	22
.176	17	3	0	0	Tampa Bay	.270	233	63	3	27
.333	36	12	1	5	Texas	.286	185	53	2	19
.545	11	6	1	3	Toronto	.257	226	58	5	19

н	HR F	RBI	CAREER vs. TEAM	AVG.	AB	Н	HR	RE
0	0	0	Arizona	.286	35	10	0	
0	0	0	Atlanta	.367	49	18	3	
0	0	0	Chicago	_	0	0	0	
2	1	2	Cincinnati	.324	71	23	5	2
	0 0 0	0 0 0 0 0 0	0 0 0 0 0 0 0 0 0	H HR RBI vs. TEAM 0 0 0 Arizona 0 0 0 Atlanta 0 0 0 Chicago	H HR RBI vs. TEAM AVG. 0 0 0 Arizona .286 0 0 0 Atlanta .367 0 0 0 Chicago —	H HR RBI vs. TEAM AVG. AB 0 0 0 Arizona .286 35 0 0 0 Atlanta .367 49 0 0 0 Chicago — 0	H HR RBI vs. TEAM AVG. AB H 0 0 0 Arizona .286 35 10 0 0 0 Atlanta .367 49 18 0 0 0 Chicago — 0 0	H HR RBI vs. TEAM AVG. AB H HR 0 0 0 Arizona .286 35 10 0 0 0 0 Atlanta .367 49 18 3 0 0 0 Chicago — 0 0 0

VS. THE NATIONAL LEAGUE

AVG.

.333

.250 Colorado .176 Florida .056 .250 Houston Los Angeles .200 Milwaukee .125 New York .400 Philadelphia .333 .455 Pittsburgh .421 .211 St. Louis San Diego .297

San Francisco

Washington

.296

.385

			M	DИ.	THLY BRE	AKDO \	NN			
2010 AVG	. AB	н	HR	RBI	CAREER by MONTH	AVG.	AB	н	HR	RBI
_	0	0	0	0	March	.333	3	1	0	0
_	0	0	0	0	April	.253	384	97	3	30
.333	6	2	0	3	May	.247	369	91	7	33
.407	27	11	2	6	June	.290	582	169	17	74
.191	89	17	1	8	July	.276	649	179	9	71
.300	110	33	3	12	August	.273	763	208	18	80
.310	58	18	2	9	September	.306	625	191	13	75
_	Λ	Λ	Λ	Λ	October	238	21	5	Λ	2

PATTING PREAKDOWN

			D	AU L	ING DREAD	IDOI	MIA			
2010					CAREER					
AVG.	AB	<u>H</u>	HRI	RBI	by CATEGORY	AVG.	AB	<u>H</u>	HR	RBI
.302	149	45	6	29	Home	.281	1641	461	28	198
.255	141	36	2	9	Road	.274	1755	480	39	167
.268	82	22	3	13	Day	.257	1004	258	16	103
.284	208	59	5	25	Night	.286	2392	683	51	262
.277	65	18	3	17	Pre-ASG	.267	1580	422	33	167
.280	225	63	5	21	Post-ASG	.286	1816	519	34	198
.329	79	26	4	15	vs. LHP	.283	1034	293	27	125
.261	211	55	4	23	vs. RHP	.274	2362	648	40	240
.278	54	15	2	27	RISP	.278	759	211	16	290
.000	5	0	0	1	Bases Loaded	.309	81	25	2	69
1.000	1	1	0	2	Pinch Hitter	.200	10	2	0	2
.000	4	0	0	0	Designated Hitte	r .186	43	8	0	3

DALLPAK	V DK	EAN	DOM	/N	
	AVG.	AB	Н	HR	RBI
Angel Stadium	.322	87	28	4	8
AT&T Park	.143	14	2	0	2
Ballpark in Arlington	.292	113	33	1	11
Busch Stadium	.091	11	1	0	0
Camden Yards	.307	88	27	2	14
Chase Field	.200	15	3	0	0
Citizens Bank Park	.400	5	2	1	2
Comerica Park	.341	129	44	2	12
Fenway Park	.283	633	179	6	68
Great American	.320	25	8	3	11
Kauffman Stadium	.239	243	58	2	19
Metrodome	.228	171	39	4	12
Minute Maid Park	.250	4	1	0	0
Oakland Coliseum	.294	238	70	8	34
Old Yankee Stadium	.283	127	36	2	11
PETCO Park	.375	24	9	1	2
PNC Park	.375	8	3	0	0
Progressive Field	.281	876	246	17	100
Rogers Centre	.213	94	20	2	6
Safeco Field	.277	112	31	1	9
Shea Stadium	.364	11	4	0	2
Sun Life Stadium	.000	11	0	0	0
Target Field	.333	21	7	0	1
Tokyo Dome	.333	3	1	0	0
Tropicana Field	.233	120	28	1	13
Turner Field	.395	38	15	3	7
U.S. Cellular Field	.275	160	44	7	20
Yankee Stadium	.133	15	2	0	1

BALLPARK BREAKDOWN

Outfield YEAR	PCT.	G	PO	Α	E	TC	DP
2002	.988	32	82	1	1	84	1
2003	.995	90	213	5	1	219	2
2004	.986	128	286	5	4	295	1
2005	.985	145	315	3	5	323	0
2006	.996	103	246	3	1	250	3
2007	.998	144	408	7	1	416	4
2008	.992	114	234	4	2	240	1
2009	.976	49	120	0	3	123	0
2010	.989	73	182	2	2	186	0
Totals	.991	878	2086	30	20	2136	12

FIELDING STATISTICS

CRISP'S CAREER HIGHS

Hits: 4 (eight times), last: July 23, 2007 at Cleveland Home Runs: 2, June 18, 2007 at Atlanta

Runs Batted In: 5 (three times), last: July 21, 2007 vs. Chicago (AL)

Stolen Bases: 3 (twice), September 10, 2010 vs. Boston; June 20, 2004 at Atlanta; 2 (16 times), last: September 13, 2010 at Kansas City

Hitting Streak: 14, July 27 to August 13, 2004

Hitless Streak (At Bats): 23 (twice), last: May 21 to June 1, 2008

Grand Slams: 2, July 5, 2007 vs. Tampa Bay (J.P. Howell); July 27, 2004 vs. Detroit (Gary Knotts)

Pinch-Hit Home Runs: None.

Inside-The-Park Home Runs: 1, July 4, 2005 vs. Detroit (Game 2) (Fernando Rodney)

Game Ending Home Runs: None

Lead Off Home Runs: 3, September 6, 2010 vs. Seattle (Jason Vargas); August 18, 2003 vs. Tampa Bay (Rob Bell); August 6, 2003 vs. Seattle (Joel Pineiro).

FAUTINO DE LOS SANTOS

RIGHT-HANDED PITCHER

Height/Weight: 6-2 / 225
Birthdate: February 15, 1986
Bats/Throws: Right / Right
Opening Day Age: 25

Birthplace/Resides: Samana, Dominican Republic / Samana, Dominican

Republic

Major League Service: None

Obtained: Acquired from the Chicago White Sox with pitcher Gio Gonzalez and outfielder Ryan Sweeney for outfielder Nick Swisher, January 3, 2008

Contract Status: First year of a one-year contract through 2011.



CAREER HIGHLIGHTS

Was converted to a reliever in 2010 after going 15-11 with a 2.89 ERA in 48 games, 41 starts, over his first four seasons...was one of three players acquired from the Chicago White Sox in the Nick Swisher trade prior to the 2008 season...however, pitched in just 12 games in his first two seasons with the A's organization due to "Tommy John" surgery in May, 2008...now has a 17-16 record and a 3.31 ERA (93 er in 252.2 ip) in 85 games, 41 starts, in five seasons in the minors...has 87 walks and 329 strikeouts in 252.2 innings (11.7 strikeouts per nine innings)...was named the South Atlantic League Most Outstanding Major League Prospect in 2007...also pitched for the World team in the All-Star Futures Game at San Francisco that year...traded to Oakland following the 2007 season and was named the A's fourth best prospect by *Baseball America*.

2010 HIGHLIGHTS

Began the season on the disabled list for the second consecutive year...after spending his first four professional seasons as a starter, pitched exclusively in relief in 2010...combined for a 2-5 record, one save and a 5.13 ERA in a career-high 37 appearances with Single-A Stockton and Double-A Midland... matched his career high in losses and the save was his first as a professional...struck out 73 in 47.1 innings, an average of 13.9 per nine innings...walked just 19 for a strikeout to walk ratio of 3.8 to 1... yielded just one home run...allowed a .242 opponents batting average, including .223 (23 for 103) against right-handed hitters and .266 (21 for 79) against left-handers...yielded a .167 average with the bases empty, .326 with runners on...including .411 with runners in scoring position...opponents were 4 for 39 (.103) when leading off an inning...combined for a 1.48 ERA in 18 appearances in his home ballparks and a 9.00 ERA in 19 games on the road...had a 1.59 ERA in the ninth inning and 6.25 in the eighth inning or earlier...allowed 5 of 17 (29.4%) inherited runners to score...tossed at least one inning 32 of his 37 appearances, including a season-high 2.0 innings eight times...struck out at least one batter in 36 of his 37 outings, including a season-high three 13 times...was named as having the Best Fastball in the A's organization in *Baseball America*'s Best Tools survey for prospects following the 2010 season.

STOCKTON: Began the season on the disabled list at Single-A Stockton with a strained right elbow... was reinstated May 11 and went 1-0 with a save and a 2.30 ERA in 12 games with the Ports...did not allow a run in seven appearances at home (10.0 ip, 3 h, 1 bb, 13 so)...posted a 7.36 ERA over his first three outings but allowed just one run over his final nine appearances (12.0 ip, 0.75 ERA)...picked up his first win June 7 against Bakersfield and then tossed a scoreless ninth inning June 9 against the Blaze for his first professional save...was promoted to Midland June 18.

MIDLAND: Went 1-5 with a 6.54 ERA in 25 relief appeances...allowed seven runs in 6.2 innings (9.45 ERA) over his first four outings, including June 28 at San Antonio when he allowed his only home run of the season...struck out exactly three batters in five consecutive outings from June 22 to July 8 (15 so in 8.1 ip)...stranded all 11 of his inherited runners over a 22-game stretch from June 26 to Sept. 3... tossed a scoreless ninth inning July 28 against Frisco but did not strike out a batter...it was his only outing in 2010 in which he did not fan a hittter...allowed a season-high four hits in 2.0 innings Aug. 19 at Tulsa and a season-high five runs in 0.2 innings in his next outing Aug. 22 at Northwest Arkansas...was charged with the loss in each appearance...made three postseason appearances for the Rockhounds and posted an 11.57 ERA (2.1 ip, 2 h, 3 r, 3 er, 1 bb, 1 so).

CAREER

2009—Began the season on the disabled list as he continued his recovery from "Tommy John" surgery...was assigned to the A's affiliate in the Arizona Rookie League for a rehab assignment July 5 and started seven games...was 0-1 with a 3.86 ERA and did not pitch more than 2.0 innings in any of his appearances...struck out 16 and walked four in 11.2 innings and did not allow a home run...issued four wild pitches...allowed a .279 opponents batting average, which included a .185 mark against right-handed hitters and .438 against left-handers...opponents hit .182 with the bases empty and .333 with runners in scoring position...began his rehab assignment July 5 at the Dodgers affiliate and tossed 2.0 innings...allowed a run on two hits and a walk while striking out three in his first appearance since April 24, 2008...made another start July 10, tossing 2.0 shutout innings against the Brewers, before his rehab was halted...resumed pitching Aug. 9 and went 0-1 with a 4.70 ERA over his final five starts.

2008—Began his first season in the A's organization at Single-A Stockton of the California League and went 2-2 with a 5.87 ERA in five starts before he was placed on the disabled list May 2 with a strained right elbow...underwent elbow ligament replacement surgery later that month and missed the remainder of the season...struck out 26 in 23.0 innings, an average of 10.17 strikeouts per nine innings... allowed a .309 opponents batting average, including .245 against right-handed hitters and .378 against left-handers...opponents hit .238 when leading off an inning...lost each of his first two starts, including April 8 against Bakersfield when he struck out a season high seven in 5.0 innings...matched his high in strikeouts in his next start April 13 at Modesto and allowed two runs in 5.0 innings for the win...was the winning pitcher in his final start April 24 against San Jose (5.0 ip, 7 h, 2 r, 1 er, 1 bb, 4 so).

2007—Spent most of the season at Single-A Kannapolis and was named the South Atlantic League Most Outstanding Major League Prospect after going 9-4 with a 2.40 ERA and 121 strikeouts in 21 games, 15 starts...was promoted to Single-A Winston-Salem of the Carolina League Aug. 7 and went 1-1 with a 3.65 ERA in five starts...combined for a 10-5 record and a 2.65 ERA in 26 games, 20 starts, overall... struck out 153 in 122.1 innings, an average of 11.26 per nine innings...allowed a .163 opponents batting average, which included a .167 mark against right-handed hitters and .158 against left-handers... opponents hit .175 when leading off an inning and .176 with runners in scoring position...tied for sixth among all Single-A pitchers in strikeouts...was second in the White Sox farm system in ERA, third in strikeouts and fourth in wins...led Kannapolis in strikeouts and tied for the team lead in wins...was named to the SAL Midseason All-Star team... Baseball America named him to their Low Class A All-Star Team and as the third best prospect in the SAL...compiled a 0.87 ERA in five games, three starts, in April...did not allow a home run over the first two months of the season (47.2 ip)...tossed seven scoreless innings May 22 to defeat Hickory and left the game with a no-hitter...had three 10-strikeout games over a six-start stretch from June 8 to July 13 (49 so in 35.0 ip)...including a season high 14 against Greensboro June 29...played for the World Team in the All-Star Futures Game at San Francisco (1.0 ip, 1 h, 1 r, 1 er, 1 bb, 2 so, 1 hr)...was promoted to Winston-Salem Aug. 7...struck out 10 in 6.0 innings Sept. 1 at Frederick...was traded to Oakland in the Nick Swisher deal January 3, 2008 and was named the A's fourth best prospect by Baseball America.

2006—Made his professional debut with the White Sox affiliate in the Dominican Summer League and posted a 3-3 record and a 1.86 ERA in 10 games, nine starts...struck out 61 in 48.1 innings (11.4 per nine innings) and walked just 10...did not allow a home run...yielded a .232 opponents batting average, including .215 against right-handed hitters and .283 against lefties...his opponents average dropped to .164 with runners in scoring position...recorded his first professional win June 29 against the Royals (6.0 ip, 3 h, 2 r, 1 er, 2 bb, 7 so)...struck out 10 July 5 and July 22, both times against the Marlins.

PERSONAL/MISCELLANEOUS

Fautino De Los Santos...was originally signed by the Chicago White Sox organization as a non-drafted free agent, Dec. 2, 2005.

					L	IFE'	TIM	E PI	ГСН	ING F	RECO	ORD)							
Year	Club	w	L	ERA	G	GS	CG	SHO	sv	IP	Н	R	ER	HR	НВ	ВВ	IBB	so	WP	BK
2006	DSL White Sox	3	3	1.86	10	9	0	0	0	48.1	44	20	10	0	5	10	0	61	4	1
2007	Kannapolis	9	4	2.40	21	15	0	0	0	97.2	49	33	26	5	8	36	1	121	18	3
	Winston-Salem	1	1	3.65	5	5	0	0	0	24.2	20	12	10	3	1	7	0	32	1	0
2008	Stockton	2	2	5.87	5	5	0	0	0	23.0	29	17	15	3	1	11	0	26	5	1
2009	AZL A's	0	1	3.86	7	7	0	0	0	11.2	12	6	5	0	1	4	0	16	4	1
2010	Stockton	1	0	2.30	12	0	0	0	1	15.2	13	4	4	0	0	3	0	22	0	0
	Midland	1	5	6.54	25	0	0	0	0	31.2	31	26	23	1	2	16	1	51	5	0

CAREER TRANSACTIONS

2005 — Signed by the Chicago White Sox organization as a non-drafted free agent, December 2. 2008 — Traded to the Oakland Athletics with pitcher Gio Gonzalez and outfielder Ryan Sweeney for outfielder Nick Swisher, January 3.

DAVID DEJESUS

OUTFIELDER


Height/Weight: 5-11 / 192 Bats/Throws: Left / Left Birthdate: December 20, 1979 Opening Day Age: 31 Birthplace/Resides: Brooklyn, New York / Wheaton, Illinois

Major League Service: 6 years, 146 days

Obtained: Acquired from the Kansas City Royals for Vin Mazzaro and

minor leaguer Justin Marks, November 10, 2010

Contract Status: Sixth year of a six-year contract through 2011



CAREER HIGHLIGHTS

Was acquired by Oakland following the 2010 season after spending his first eight seasons with the Kansas City Royals (2003-10)...hit .289 with 61 home runs and 390 RBI in 876 games with the Royals... left Kansas City ranked third on the Royals' career list in hit by pitches (71), tied for seventh in triples (45), eighth in doubles (187), ninth in hits (971), batting average, on-base percentage (.360), total bases (1431) and at bats (3355), tied for ninth in extra base hits (293) and 10th in runs (501)...enters the 2011 season with a 241-game errorless streak, the longest active streak among Major League outfielders...it was also the longest ever by a Kansas City outfielder...led the majors with a .419 average with runners in scoring position in 2008...set a Royals' single-season record with an American League-leading 23 hit by pitches in 2007...was Kansas City's Minor League Player of the Year.

2010 HIGHLIGHTS

Was batting .318 with 23 doubles, three triples, five home runs and 37 RBI in 91 games before thumb surgery ended his season in late July...the batting average was a career high as was his .384 on-base percentage...hit .340 (88 for 259) against right-handed pitching and .258 (24 for 93) against left-handers... batted .354 at Kauffman Stadium and .289 on the road...had 18 of his 23 doubles on the road...compiled a .287 batting average and hit four of his five home runs with two strikes...his two-strike average was the best in the majors...hit .345 with 17 of his 37 RBI with two outs...had a .330 batting average and .394 on-base percentage when leading off an inning...batted .368 during the day and .294 at night... posted a .358 average in 56 games in the three spot and .257 in 33 games hitting leadoff...hit .330 with all five of his home runs with the bases empty...batted .408 in interleague play, which was the fifth best mark in the majors...also ranked second in hits (29) and tied for sixth in doubles (7)...now has a .336 (143 for 425) career average in interleague games, which is fifth best in ML history (min. 300 PA)... started 67 games in right field, 19 in center field and one in left field...did not commit an error in 88 games in the outfield overall and now has a 241-game errorless streak, which is the longest active streak among all Major League outfielders...it is also a Royals record for outfielders, breaking the previous mark of 165 set by Amos Otis from July 18, 1970 to July 29, 1971...last committed an error Sept. 15, 2008 against Seattle in center field...that is his only error over the last three years (365 games, 825 total chances)...also went 2 for 6 (.333) in two games at designated hitter and was 0 for 1 as a pinch hitter.

KANSAS CITY: Was the Royals' Opening Day starter in right field and went 2 for 5 that day against Detroit...it was his sixth consecutive Opening Day start, but his first in right (also has four starts in center and one in left)...hit his third career inside-the-park home run April 23 against Minnesota...led off the game with a home run for the 11th time in his career April 28 against Seattle...four of his five home runs came over a 24-game span from April 13 to May 8...was batting .272 over his first 45 games through May 23...missed two games for the birth of his first child, David Jr., May 25 but then hit .363 over his final 46 games...his average from May 27 through July 22, when his season ended, was second best in the majors behind the Rangers' Josh Hamilton (.415)...had a season-best 11-game hitting streak from May 16 to 29...hit .400 (18 for 45) during the streak...went 0 for 4 May 30 but then hit safely in each of his next 10 games (16 for 38, 421)...matched his career high with four hits May 28 at Boston... went 3 for 3 with a double, home run, two walks and a career-high tying four runs June 13 at Cincinnati...that began a stretch of three straight games of three or more hits (10 for 13, 769), which he capped with his ninth career four-hit game, June 16 against Houston...finished June with a .410 (41 for 100) batting average, which was second best in the majors (Hamilton, TEX .454)...it was the best single-month batting average of his career and it was the best June average by a Royal since 1980 (Clint Hurdle,

.432)...was batting .326 at the All-Star Break with his 107 hits tied for sixth in the AL...it marked the second time he has topped the century mark by the break in his career (also 2007)...sprained his right thumb in a collision with the wall at Yankee Stadium July 22 attempting to make a catch...was placed on the 15-day disabled list the next day and had surgery July 26...the surgery was performed by Dr. Tom Graham at the Cleveland Clinic... was transferred to the 60-day DL Sept. 1 and missed the remainder of the season.

CAREER

2009—Ranked tied for eighth in the majors and tied for third in the American League with nine triples...posted the fifth-best on-base plus slugging numbers (.835) among Major League leadoff hitters with at least 350 at

DAVID DEJESUS' CAREER LEADOFF HOME RUNS

July 16, 2004 vs. Minnesota (Brad Radke)
Aug. 25, 2004 at Anaheim (Ramon Ortiz)
Sept. 22, 2004 at Tampa Bay (Doug Waechter)
April 23, 2005 vs. Chicago-AL (Jose Contreras)
July 16, 2005 at Detroit (Jason Johnson)
July 18, 2005 at Cleveland (Cliff Lee)
May 30, 2006 at Oakland (Brad Halsey)
Aug. 17, 2006 at Chicago-AL (Mark Buehrle)
July 2, 2008 at Baltimore (Daniel Cabrera)
June 19, 2009 vs. St. Louis (Brad Thompson)
April 28, 2010 vs. Seattle (Ryan Rowland-Smith)

bats...started slowly, hitting .231 with just three home runs, 21 RBI and 22 runs scored in 53 games through June 9...rebounded to bat .309 with 10 home runs, 50 RBI and 52 runs scored in his final 91 games...hit .316 in July, .324 in August and .320 in September...batted .316 following the break... struggled early against left-handed pitchers, posting a .189 mark in 47 games through June 29 before hitting .381 the rest of the way to finish at .290...his .381 average from June 30 on against southpaws was the highest in baseball among left-handed hitters...also struggled early hitting with runners in scoring position, batting .205 in those clutch situations through May 17 before compiling a .358 mark the rest of the season, the 10th-highest mark in baseball and the sixth-highest in the AL from May 18 on... was one of four outfielders in MLB to not commit an error...ranked tied for second in the AL and tied for fourth in the Majors with a career-high 13 outfield assists...the 13 outfield assists tied for the eighthmost all-time in Royals history...threw out the winning run at the plate in the bottom of the ninth and 11th in Cleveland on Sept. 11...the Royals won the game, 2-1, in 12 innings...became the first player in the Majors to throw out the potential winning run at home plate in the bottom of the ninth inning or later twice in one game since the Cardinals' Bernard Gilkey at Houston on Aug. 25, 1992.

2008—Had a career year in the Royals outfield, setting personal bests in hits, RBI, stolen bases and slugging percentage...led all of baseball by hitting .419 with runners in scoring position, finishing second only to Hall of Famer George Brett's .469 mark in 1980 in Royals' history...also set a Kansas City record for best average with RISP (.460) at All-Star break, besting Mike Sweeney who hit .438 in 2000...finished fourth in the Majors and second in the American League with a .359 average with runners on base...tied for sixth in the AL with seven triples...sprained his left ankle after one at bat in the season opener on March 31 in Detroit and missed 11 games, returning April 14 in Seattle...batted .359 over a 37-game span from May 27-July 7...had a 16-game hitting streak from June 14-July 4...hit .406 (26-for-64) with five doubles, four home runs and 16 RBI...had an afternoon to remember June 15 at Arizona, going 3-for-5 with an RBI double and his first career grand slam...also drove in a career-high five runs...recorded a two-run walk-off home run with two outs in the ninth July 12 vs. Seattle, giving the Royals a 5-4 win...the walk-off was his first career and the first for the Royals since April 19, 2005 when Alberto Castillo went deep off the Indians...hit .388 in September, the ninth-highest mark in the Majors and fifth-best in the AL...posted a 14-game hitting streak from September 11-23...batted .423 (22-for-52) during the hitting streak...his inside-the-park homer Sept. 20 vs. Chicago was the second of his career...equaled his career high with four hits Sept. 22 at Detroit.

2007—Set a Royals single-season record with 23 hit by pitches, breaking the previous mark of 18 by Mike Macfarlane in 1994 and tied by Angel Berroa in 2003…led the American League and was second in the Majors to the Phillies' Chase Utley (25)...was hit by a pitch just three times through his first 62 games and 20 times in his final 95 games...became the first Royals player to top the century mark in runs scored since Carlos Beltran in 2003 (102)...his nine triples were tied for third in the AL...had a great start to the season as he was named the Royals Player of the Month for April after hitting .308...ranked in the AL top three in April in hits (33, t-3rd) and runs (22, t-3rd)...posted his sixth career four-hit game May 13 at Chicago...hit .342 in Interleague play...recorded his 100th career double July 2 vs. Seattle... posted 100 hits at the All-Star break for the first time in his career...recorded a team season-high 13-game hitting streak from July 22-August 4...hit .400 (20-for-50) with 11 RBI during the streak.

2006—Was hit by a pitch 12 times, which tied for sixth in the American League...his seven triples were tied for the team-high (also Mark Teahen) and tied for seventh in the AL...signed a five-year contract with a club option for 2011, April 8...suffered a strained left hamstring April 18...was placed on the 15-day disabled list April 19...returned May 29 after missing 33 games...caught fire after returning from the DL, including hitting a leadoff homer May 30 at Oakland...was impressive in June, his first full month, hitting .327...earned Royals Player of the Month honors...reached base safely in 19 consecutive games from July 26-August 13...hit safely in 15 of those games, posting a .308 average...ranked fifth among all Major Leaguers with a .436 average during Interleague play...posted seven straight multi-hit games from June 28-July 4, batting .531.

2005—Spent the entire season at the Major League level for the first time in his career...ranked fourth among Major League center fielders (min. 100 games) in average (.293), trailing only Johnny Damon, BOS (.316), Brady Clark, MIL (.306) and Ken Griffey Jr., CIN (.301)...also ranked fifth in on-base percentage (.359)...finished with just four errors in 317 chances for a .987 fielding percentage...led the Royals in hits (92) and triples (6) and tied for the team lead with 134 total bases at the All-Star Break... hit safely in his first four games of 2005 and had a 19-game hitting streak dating back to 2004...hit his second leadoff homer of the season and fifth of his career July 16 at Detroit off Jason Johnson... hit another leadoff homer July 18 at Cleveland...named American League Co-Player of the Week with the Yankees' Gary Sheffield for the week of July 14-17...hit .300 against National League opponents... suffered a strained right shoulder on a diving catch at New York Aug. 28 and made only one appearance in the team's final 30 games, pinch-running vs. Detroit Sept. 21.

2004—Enjoyed a solid rookie campaign and was named the Les Milgram Royals Player of the Year by the Kansas City chapter of the Baseball Writers of America...joined Bob Hamelin (1994) as just the second rookie in club history to win Player of the Year honors...recalled from Triple-A Omaha for the first time April 24...was optioned to Omaha May 11 after going 1-for-23 in his first 11 games for the Royals...was recalled from Omaha June 25 following the Carlos Beltran trade...hit his first career homer with a leadoff shot off Brad Radke vs. Minnesota July 16...recorded a pair of 15-game hitting streaks, matching the longest by a Royal in 2004...his first 15-game streak came from July 30-Aug. 15 and established a club rookie record...batted .418 (23-for-55) during the streak to raise his average from .205 to .269...scored four runs in the first game of a doubleheader at Detroit Sept. 9...teamed with Joe Randa (6) to tie an AL record for most runs scored in a game by two players (10)...Randa and Angel Berroa also combined for 10 runs in the game.

2003—Finished second among all Royals minor leaguers with a .308 combined average with Omaha and Wichita...was a September call-up and appeared in 12 games for the Royals...made his big league debut as a defensive replacement in the eighth inning in center field at Texas Sept. 2...collected his first Major League hit with a triple off Bartolo Colon vs. Chicago Sept. 27...was named the Royals fourth best prospect by *Baseball America* following the season.

2002—Was named the Royals Minor League Player of the year after batting a combined .288 with 27 doubles, eight triples, six home runs and 56 RBI in 112 games with Single-A Wilmington and Double-A Wichita...added 56 walks and was hit by a pitch 18 times for a .390 on-base percentage...was a Carolina League Midseason All-Star and ranked third in the CL in on-base percentage (.400)...was batting .296 in 87 games at Wilmington before he was transferred to Wichita Aug. 1.

2001—Missed the entire season as he was recovering from surgery on his left elbow.

2000—Was drafted by the Royals in the 4th round of the June draft and signed Aug. 17...did not play due to an elbow injury suffered while playing at Rutgers.

PERSONAL/MISCELLANEOUS

David Christopher DeJesus...has one child, David Jr. (5/25/10)...was originally signed by Royals scout Keith Hughes...graduated from Manalapan (NJ) High School in 1997...selected by the New York Mets in the 43rd round of the 1997 draft but did not sign...attended Rutgers University...brother, Michael, was a 15th-round draft pick by the Cincinnati Reds in 2005...was one of 30 nominees for the MLB Players Alumni Association 2008 Heart and Hustle Award...is the spokesperson for Guadalupe Centers, Inc., the longest continually operating organization serving Latinos.

					LI	FET	IME	PL/	AYIN	IG R	REC	ORD)							
Year	Club	AVG.	G	AB	R	Н	2B	3B	HR	RBI	SH	SF	HP	ВВ	SO	SB	CS	SLG	OBP	Е
2000						(1	njured	— Di	d not	play)										
2001						(1	njured	— Di	d not	play)										
2002	Wilmington	.296	87	334	69	99	22	6	4	41	10	5	13	48	42	15	6	.434	.400	1
	Wichita	.253	25	79	7	20	5	2	2	15	1	3	5	8	10	3	1	.443	.347	1
2003	Wichita	.338	17	71	14	24	4	0	2	10	0	1	2	9	8	1	3	.479	.422	1
	Omaha	.298	59	215	49	64	16	3	5	23	5	2	9	34	30	8	4	.470	.412	0
	KANSAS CITY	.286	12	7	0	2	0	1	0	0	1	0	1	1	2	0	0	.571	.444	0
2004	Omaha	.315	50	197	38	62	14	4	6	16	1	0	7	21	30	7	6	.518	.400	1
	KANSAS CITY	.287	96	363	58	104	15	3	7	39	8	0	9	33	53	8	11	.402	.360	4
2005	KANSAS CITY	.293	122	461	69	135	31	6	9	56	5	6	9	42	76	5	5	.445	.359	4
2006	KANSAS CITY	.295	119	491	83	145	36	7	8	56	2	4	12	43	70	6	3	.446	.364	3
	Omaha	.385	3	13	0	5	0	0	0	2	0	0	0	0	2	0	0	.385	.385	0
2007	KANSAS CITY	.260	157	605	101	157	29	9	7	58	7	4	23	64	83	10	4	.372	.351	4
2008	KANSAS CITY	.307	135	518	70	159	25	7	12	73	4	4	5	46	71	11	8	.452	.366	1
2009	KANSAS CITY	.281	144	558	74	157	28	9	13	71	5	5	8	51	87	4	9	.434	.347	0
2010	KANSAS CITY	.318	91	352	46	112	23	3	5	37	3	1	4	34	47	3	3	.443	.384	0
ML To	otals	.289	876	3355	501	971	187	45	61	390	35	24	71	314	489	47	43	.427	.360	16

CAREER TRANSACTIONS

1997 — Selected by the New York Mets organization in the 43rd round of the June Draft; did not sign. 2000 — Selected by the Kansas City Royals organization in the 4th round of the June Draft. 2006 — On disabled list, April 19 to May 28; included rehabilitation assignment to Omaha, May 25 to 28. 2010 — On disabled list, July 23 to November 9. Traded to the Oakland Athletics for pitchers Vin Mazzaro and Justin Marks, November 10.

		V	<u>S. T</u>	ΉΕ	AMERICA	N LEA	GU	E		
2010					CAREER					
AVG.	AB	<u>H</u>	HR F	RBI	vs. TEAM	AVG.	AB	<u>H</u>	HR	RBI
.300	10	3	0	0	Baltimore	.232	142	33	1	9
.375	24	9	0	5	Boston	.252	147	37	3	19
.294	17	5	0	2	Cleveland	.306	363	111	5	40
.205	39	8	0	1	Chicago	.261	395	103	5	37
.350	40	14	1	6	Detroit	.308	344	106	6	46
_	0	0	0	0	Kansas City	_	0	0	0	0
.393	28	11	0	4	Los Angeles	.333	204	68	3	20
.351	37	13	1	4	Minnesota	.319	332	106	11	45
.000	2	0	0	0	New York	.238	122	29	2	9
.154	13	2	0	1	Oakland	.248	161	40	2	9
.360	25	9	1	2	Seattle	.287	230	66	6	32
.154	13	2	0	0	Tampa Bay	.246	187	46	3	19
.250	12	3	1	1	Texas	.305	167	51	4	24
.190	21	4	0	1	Toronto	.235	136	32	1	17

	AVG. AB H HR RBI Vs. TEAM AVG. AB H HR RB Vs. TEAM AVG. AND AVG. AN											
2010 AVG	ΔR	н	HR F	RI		AVG	ΔR	н	HR	RBI		
_					_					15		
.417	12	5	0	0	Atlanta	.417	12	5	0	0		
_	0	0	0	0	Chicago	_	0	0	0	0		
.444	9	4	1	4	Cincinnati	.364	33	12	2	7		
.364	11	4	0	1	Colorado	.306	49	15	0	3		
_	0	0	0	0	Florida	.292	24	7	0	2		
.500	14	7	0	1	Houston	.395	43	17	0	3		
_	0	0	0	0	Los Angeles	.333	12	4	1	2		
_	0	0	0	0	Milwaukee	.423	26	11	0	2		
_	0	0	0	0	New York	_	0	0	0	0		
_	0	0	0	0	Philadelphia	.500	12	6	0	3		
_	0	0	0	0	Pittsburgh	.118	17	2	1	4		
_	0	0	0	0	San Diego	.000	5	0	0	0		
_	0	0	0	0	San Francisco	.318	22	7	0	4		
.462	13	6	0	4	St. Louis	.336	119	40	3	19		
.250	12	3	0	0	Washington	.250	12	3	0	0		

			M	CNC	THLY BRE	AKDOV	٧N			
2010	4.0		un.	001	CAREER	A)/O	4.0			DDI
AVG.	AB	<u>H</u>	HR I	KBI	by MONTH	AVG.	AB	<u>H</u>	HK	RBI
_	0	0	0	0	March	.000	1	0	0	0
.287	94	27	3	11	April	.274	445	122	13	52
.293	99	29	1	8	May	.251	541	136	5	41
.410	100	41	1	16	June	.327	627	205	12	91
.254	59	15	0	2	July	.291	673	196	10	87
_	0	0	0	0	August	.291	581	169	12	62
_	0	0	0	0	September	.289	467	135	9	54
_	0	0	0	0	October	.400	20	8	0	3

			В	ATT	ING BREAK	(DO	ΝN			
2010					CAREER					
AVG.	AB	Н	HRI	RBI	by CATEGORY	AVG.	AB	Н	HR	RBI
.354	158	56	2	20	Home	.301	1633	491	27	205
.289	194	56	3	17	Road	.279	1722	480	34	185
.368	117	43	3	13	Day	.291	1018	296	17	113
.294	235	69	2	24	Night	.289	2337	675	44	277
.326	328	107	5	36	Pre-ASG	.289	1876	543	36	221
.208	24	5	0	1	Post-ASG	.289	1479	428	25	169
.258	93	24	2	11	vs. LHP	.275	1049	288	11	106
.340	259	88	3	26	vs. RHP	.296	2306	683	50	284
.287	87	25	0	28	RISP	.312	677	211	5	299
.250	8	2	0	5	Bases Loaded	.368	57	21	1	58
.000	1	0	0	0	Pinch Hitter	.000	6	0	0	0
.333	6	2	0	0	Designated Hitte	r .400	10	4	0	0

BALLPAR	K BRI	EAKI	DOM	/N	
	AVG.	AB	Н	HR	RBI
Angel Stadium	.273	88	24	1	6
AT&T Park	.250	12	3	0	2
Busch Stadium	.385	52	20	1	5
Camden Yards	.242	66	16	1	5
Chase Field	.400	25	10	2	10
Comerica Park	.340	188	64	4	35
Coors Field	.259	27	7	0	0
Fenway Park	.240	100	24	1	11
Great American	.429	21	9	2	5
Kauffman Stadium	.301	1633	491	27	205
Metrodome	.283	138	39	4	18
Miller Park	.417	12	5	0	0
Minute Maid Park	.316	19	6	0	1
Nationals Park	.250	12	3	0	0
Oakland Coliseum	.250	84	21	2	3
Old Yankee Stadium	.255	55	14	2	6
PETCO Park	.000	5	0	0	0
PNC Park	.083	12	1	1	2
Progressive Field	.276	196	54	2	20
Rangers Ballpark	.277	83	23	3	9
Rogers Centre	.260	73	19	1	6
Safeco Field	.295	95	28	2	10
Sun Life Stadium	.100	10	1	0	0
Target Field	.280	25	7	0	1
Tropicana Field	.259	112	29	3	12
Turner Field	.417	12	5	0	0
U.S. Cellular Field	.242	198	48	2	18
Yankee Stadium	.000	2	0	0	0

	11155		<u> </u>	7110	110	<u> </u>	
Outfield							
YEAR	PCT.	G	PO	Α	Е	TC	DP
2003	1.000	9	2	0	0	2	0
2004	.984	94	246	3	4	253	0
2005	.987	119	306	7	4	317	3
2006	.990	119	287	12	3	302	1
2007	.990	156	401	5	4	410	0
2008	.997	133	310	3	1	314	1
2009	1.000	144	310	13	0	323	3
2010	1.000	88	183	5	0	188	1
Totals	.992	862	2045	48	16	2109	9

FIFI DING STATISTICS

DEJESUS' CAREER BESTS

Hits: 4 (nine times), last: June 16, 2010 vs. Houston Home Runs: 1 (61 times), last: June 13, 2010 at Cincinnati

Runs Batted In: 5, June 15, 2008 at Arizona Stolen Bases: 2, September 3, 2007 at Texas

Hitting Streak: 19, September 19, 2004-April 8, 2005 Hitless Streak (At Bats): 22, July 30 to August 6, 2005

Grand Slams: 1, June 15, 2008 at Arizona (Micah Owings)

Pinch-Hit Home Runs: None.

Inside-The-Park Home Runs: 3, April 23, 2010 vs. Minnesota (Carl Pavano); September 20, 2008 vs. Chicago-AL (Gavin Floyd); August 14, 2005 vs. Detroit-G#1 (Jason Johnson).

Game Ending Home Runs: 1, July 12, 2008 vs. Seattle (Brandon Morrow).

Lead Off Home Runs: 11 times, last: April 28, 2010 vs. Seattle (Ryan Rowland-Smith).

JOEY DEVINE

33

RIGHT-HANDED PITCHER

Height/Weight: 6-0 / 235 Bats/Throws: Right / Right
Birthdate: September 19, 1983 Opening Day Age: 27
Birthplace/Resides: Junction City, Kansas / Roswell, Georgia

Major League Service: 3 years, 171 days

Obtained: Acquired from the Atlanta Braves with Jamie Richmond for

Mark Kotsay and cash considerations, January 14, 2008

Contract Status: First year of a one-year contract through 2011.



CAREER HIGHLIGHTS

Missed the entire 2009 and 2010 seasons after undergoing "Tommy John" surgery...was acquired by the A's from Atlanta prior to the 2008 season in the Mark Kotsay trade and posted a 0.59 ERA in 42 appearances with Oakland...since the earned run became an official stat, his ERA was the lowest in Major League history among pitchers with 25 or more innings pitched...was Atlanta's first round selection in the 2005 draft and spent parts of each of his three professional seasons in the majors with the Braves, compiling a 6.86 ERA in 25 appearances...made his Major League debut Aug. 20, 2005, less than three months after being drafted...also pitched in the NLDS that year against Houston...made 97 career minor league appearances, including four starts, and was 9-9 with 26 saves, a 2.86 ERA and a .202 opponents batting average...had 170 strikeouts in 116.1 innings, an average of 13.16 per nine innings.

2010 HIGHLIGHTS

Missed the entire season for the second consecutive year as he continued his rehab from "Tommy John" surgery on his right elbow April 21, 2009...was one of three Oakland pitchers to miss the entire 2010 season due to "Tommy John" surgery along with Josh Outman and John Meloan.

CAREER

2009— Had "Tommy John" surgery on his right elbow and missed the entire season...made two Spring Training appearances Feb. 26 and March 4 before he was sidelined with right elbow inflammation... returned to make one final spring outing March 27 but began the season on the 60-day disabled list... Dr. James Andrews performed reconstructive surgery on the ulnar collateral ligament in his right elbow April 21...was one of three A's pitchers to have "Tommy John" surgery in 2009, along with Dan Giese (June 9) and Josh Outman (June 30).

2008—The rookie reliever was acquired from Atlanta in the Mark Kotsay trade and posted a 0.59 ERA in 42 relief appearances with the A's...since the earned run became an official stat (1912 in NL, 1913 in AL), his ERA was the lowest in Major League history among pitchers with 25 or more innings pitched... did not allow a home run in 45.2 innings pitched, which set an Oakland record for most innings pitched in a season without a home run...topped the previous mark of 38.2 innings by Vida Blue in 1970...his innings without a home run were second most among American League relievers in 2008 (Jim Johnson, BAL 68.2 ip)...now has a 61-game, 60.0-inning, 241-batter homerless streak...allowed his last home run April 7, 2006 at San Francisco (Moises Alou)...allowed a .150 opponents batting average, which ranked second lowest among AL relievers (Grant Balfour, TB .143)...it was also second lowest in Oakland history to Jim Roland's .134 in 1970...allowed just three extra base hits, all doubles, and his .170 opponents slugging percentage was the lowest by a ML reliever since 1953...issued 15 walks for a .225 on-base percentage, which was second lowest among AL relievers in 2008 and third lowest among relievers in Oakland history...struck out 49 batters for a strikeout to walk ratio of 3.27, which was 10th best among AL relievers...now has 69 strikeouts in 65.1 career innings (9.51 per nine innings)...first batters faced were 6 for 40 (.150) with a walk, a sacrifice fly (.167 on-base percentage) and no extra base hits (.150 slugging percentage)...the on-base percentage was the lowest among ML relievers, the slugging percentage was third lowest in the AL and the batting average was fifth lowest...now has a .158 (9 for 57) average against first batters in his career...allowed 7 of 22 (31.8%) inherited runners to score... compiled a 6-1 record and tied for sixth among AL relievers in wins...was on the disabled list from May 26 to Aug. 1 with a right elbow inflammation...had a 1.23 ERA and .198 opponents batting average in 18 outings when he went on the DL and then did not allow an earned run while holding the opposition

to a .097 batting average in 24 outings and 23.2 innings after he returned from the DL...his opponents batting average included a .120 mark against right-handed hitters and .197 against left-handers...now has a .158 (22 for 139) career average against righties and .244 (22 for 90) against lefties...allowed a .212 average with runners in scoring position, but that dropped to .118 with RISP and two outs...did not allow an earned run in 16 outings and 17.2 innings during the day...did not allow an earned run in 13 outings and 15.1 innings against AL Central teams...began the season at Triple-A Sacramento and did not allow a run in two outings (2.0 ip, 1 h, 1 bb, 4 so) before he was recalled by Oakland April 10... picked up the win that night at Toronto after tossing scoreless 10th and 11th innings (2.0 ip, 4 h, 1 so)... allowed all three of his earned runs over 10 outings from April 26 to May 20 (11.0 ip, 2.45 ERA)... did not allow an earned run over his final 26 outings and 26.1 innings beginning May 23...was placed on the DL May 30 retroactive to May 26 and made two rehab appearances with Sacramento July 28 and 31, both starts (2.0 ip, 3 h, 4 r, 3 er, 4 so)...was reinstated from the DL Aug. 2...had a streak of 9.0 consecutive hitless innings from Aug. 14 to Sept. 4...it was the longest hitless streak by an A's reliever since Gene Nelson also had a 9.0 inning streak from July 29-Aug. 10, 1988...the streak ended Sept. 4 at Kansas City when he allowed the game winning RBI single to Joey Gathright in the bottom of the 10th inning in the first game of a doubleheader...it was his only loss of the season and it also snapped his scoreless streak at a career high tying 13.2 innings...retired 23 of the 26 batters he faced over an eight-game stretch from Sept. 5 to 21...capped that streak with a scoreless ninth inning Sept. 21 against Seattle for his first ML save.

2007—Had six stints with Atlanta and was 1-0 with a 1.08 ERA in 10 relief appearances...was up from May 22 to 25 (no games), June 20 to 22 (one game), July 5 to 18 (two games), Aug. 3 to 7 (one game), Aug. 24 to 27 (one game) and Sept. 19 through the end of the season (five games)...allowed a .241 opponents batting average, which included a .211 mark against right-handed hitters and .300 against left-handers...opponents were 1 for 14 (.071) with runners in scoring position...allowed 1 of 6 (16.7%) inherited runners to score and first batters faced were 1 for 5 (.200) with four walks...recorded his first Major League win Sept. 22 against Milwaukee after escaping a bases loaded jam in the top of the 11th inning in the Braves 4-3 win (0.2 ip, 1 bb)...spent the balance of the season with Double-A Mississippi and Triple-A Richmond where he was a combined 5-4 with 20 saves and a 1.89 ERA in 50 relief appearances...allowed just two home runs in 57.0 innings...walked 19 and struck out 78 for a strikeout to walk ratio of 4.1 and a strikeout per nine inning average of 12.3... allowed a .202 opponents batting average, including .158 against right-handed hitters...converted 20 of 24 (83.3%) save opportunities... was named Pitcher of the Year at Mississippi after going 2-4 with a team leading 16 saves and a 2.06 ERA in 33 relief appearances...also went 3-0 with four saves, a 1.64 ERA and a .188 opponents batting average at Richmond...made six playoff appearances for Richmond and was 0-0 with four saves and a 3.68 ERA to help the Braves to the International League Championship.

2006—Pitched at four different levels in the Braves organization, including 10 games with Atlanta... posted a 9.95 ERA in two stints with the Braves...allowed 3 of 9 (33.3%) inherited runners to score and first batters faced were 1 for 7 (.143) with two walks and a hit by pitch...made two appearances during his first stint from April 6 to 10 and allowed seven runs in 1.0 inning...made his season debut April 7 at San Francisco and allowed three runs in 0.1 inning, including a pinch-homer to Moises Alou...allowed four runs on three hits, four walks and two wild pitches in two-thirds of an inning the next day against the Giants...returned when rosters expanded Sept. 1 and did not allow a run in eight outings (5.1 ip)... pitched one scoreless inning in each game of the Sept. 2 doubleheader at Philadelphia...was a combined 3-3 with a 4.30 ERA in 20 appearances, two starts, at Triple-A Richmond, Single-A Myrtle Beach and Double-A Mississippi...made one appearance with Richmond April 13, was sent to extended spring training April 17 and was transferred to Myrtle Beach June 21...went 1-3 with a 5.89 ERA in 13 games, two starts, with the Pelicans...allowed a .203 opponents batting average, including .105 against righthanders...was transferred to Mississippi Aug. 12 and was 2-0 with a 0.82 ERA and .065 opponents batting average in six games at Double-A...was named the ninth-best prospect in the Braves' organization following the season by Baseball America...pitched for Peoria in the Arizona Fall League and had two saves and a 4.50 ERA in seven relief appearances.

2005—Was the Braves' top selection (27th overall) in the 2005 draft out of North Carolina State and became the first Brave since Bob Horner in 1978 to reach the majors the same season he was drafted... began his professional career at Single-A Myrtle Beach, where he was 0-0 with one save and a 0.00 ERA in four games...made his first appearance with Double-A Mississippi July 4...at the time of his

promotion to Atlanta Aug. 20, he was 1-1 with five saves and a 2.70 ERA in 18 games...made his Major League debut in the 12th inning Aug. 20 against San Diego and allowed a grand slam to Xavier Nady in the 13th...allowed another grand slam to Chicago's Jeromy Burnitz in the fourth inning of his next outing Aug. 23...according the Elias Sports Bureau, he became the first pitcher in major league history to allow a grand slam in each of his first two career games...tallied his first career strikeout (Ryan Shealy) in the ninth inning against Colorado Sept. 27...ended up making five regular season appearances for Atlanta and was 0-1 with a 12.60 ERA...also made three postseason appearances in the NLDS against Houston and posted a 10.80 ERA...in Game 4, he threw a scoreless 17th inning with two strikeouts before allowing Chris Burke's series-ending homer in the bottom of the 18th inning.

PERSONAL/MISCELLANEOUS

Joseph N. Devine was originally signed by Atlanta scout Billy Best...graduated in 2002 from Junction City (Kan.) High School...earned all-state recognition as a senior and was all-conference all four years...also earned first team all-conference honors as a junior and senior in football...attended North Carolina State University, where he became the school's all-time saves leader with 24...earned All-America honors as a freshman and sophomore...went 5-3 with 12 saves and a 2.03 ERA as a junior in 2005, fanning 72 batters and walking just 10 in 48.2 innings pitched...is married, Erin.

					L	.IFE	TIM	E Pl	ТСН	ING F	RECO	ORD								
Year	Club	W	L	ERA	G	GS	CG	SHO	sv	IP	Н	R	ER	HR	НВ	ВВ	IBB	SO	WP	BK
2005	Myrtle Beach	0	0	0.00	4	0	0	0	1	5.0	0	0	0	0	1	3	0	7	0	0
	Mississippi	1	1	2.70	18	0	0	0	5	20.0	19	13	6	2	5	12	0	28	1	0
	ATLANTA	0	1	12.60	5	0	0	0	0	5.0	6	7	7	2	0	5	1	3	0	0
	Richmond	0	0	18.00	1	0	0	0	0	1.0	3	2	2	0	0	1	0	1	0	0
2006	ATLANTA	0	0	9.95	10	0	0	0	0	6.1	8	7	7	1	1	9	1	10	4	1
	Richmond	0	0	0.00	1	0	0	0	0	0.0	1	1	1	0	0	1	0	0	0	0
	Myrtle Beach	1	3	5.89	13	2	0	0	0	18.1	13	12	12	1	1	11	0	28	4	0
	Mississippi	2	0	0.82	6	0	0	0	0	11.0	2	1	1	1	0	4	0	20	0	0
2007	Mississippi	2	4	2.06	33	0	0	0	16	35.0	26	9	8	1	4	13	0	51	4	0
	ATLANTA	1	0	1.08	10	0	0	0	0	8.1	7	1	1	0	0	8	2	7	1	0
	Richmond	3	0	1.64	17	0	0	0	4	22.0	15	5	4	1	0	6	0	27	0	0
2008	Sacramento	0	1	6.75	4	2	0	0	0	4.0	4	4	3	1	0	1	0	8	0	0
	OAKLAND	6	1	0.59	42	0	0	0	1	45.2	23	7	3	0	0	15	2	49	0	0
2009	OAKLAND							(1	njure	did — did	not pit	ch)								
2010	OAKLAND							(1	njure	did — did	not pit	ch)								
AL To	tals	6	1	0.59	42	0	0	0	1	45.2	23	7	3	0	0	15	2	49	0	0
NL To	tals	1	1	6.86	25	0	0	0	0	19.2	21	15	15	3	1	22	4	20	5	1
ML To	otals	7	2	2.48	67	0	0	0	1	65.1	44	22	18	3	1	37	6	69	5	1

CAREER TRANSACTIONS

2005 — Selected by the Atlanta Braves in the 1st round (27th selection overall) of the First-Year Player Draft. **2008** — Traded to the Oakland Athletics with pitcher Jamie Richmond for outfielder Mark Kotsay and cash, January 14. On disabled list, May 26 to August 1; included rehabilitation assignment to Sacramento, July 28 to August 1. **2009** — On disabled list, April 4 to November 4. **2010** — On disabled list, March 26 to November 3.

				DIVISION SERIES RECORD															
Year Club/Opp.	W	L	ERA	G	GS	CG	SHO	SV	IP	Н	R	ER	HR	НВ	ВВ	IBB	so	WP	вк
2005 ATL vs. HOU	0	1	10.80	3	0	0	0	0	1.2	3	2	2	1	1	1	1	3	0	0

VS. THE AMERICAN LEAGUE														
2010							CAREER							
ERA	W	L	S	G	ΙP	ER	vs. TEAM	ERA	W	L	S	G	IP	ER
_	0	0	0	0	0.0	0	Baltimore	0.00	1	0	0	3	3.0	0
_	0	0	0	0	0.0	0	Boston	0.00	0	0	0	4	3.2	0
_	0	0	0	0	0.0	0	Chicago	0.00	0	0	0	2	2.1	0
_	0	0	0	0	0.0	0	Cleveland	0.00	0	0	0	2	2.1	0
_	0	0	0	0	0.0	0	Detroit	0.00	1	0	0	3	3.1	0
_	0	0	0	0	0.0	0	Kansas City	0.00	1	1	0	3	4.1	0
_	0	0	0	0	0.0	0	Los Angeles	0.00	0	0	0	3	2.2	0
_	0	0	0	0	0.0	0	Minnesota	0.00	1	0	0	3	3.0	0
_	0	0	0	0	0.0	0	New York	_	0	0	0	0	0.0	0
_	0	0	0	0	0.0	0	Oakland	_	0	0	0	0	0.0	0
_	0	0	0	0	0.0	0	Seattle	1.29	0	0	1	7	7.0	1
_	0	0	0	0	0.0	0	Tampa Bay	4.91	0	0	0	4	3.2	2
_	0	0	0	0	0.0	0	Texas	0.00	1	0	0	5	5.2	0
_	0	0	0	0	0.0	0	Toronto	0.00	1	0	0	3	4.1	0

Ve :	CLIE N	LATI	ONAL	LEAC	NIE
və.		IAII	UNAL	LEAU	JUE

2010							CAREER							
ERA	W	L	S	G	ΙP	ER	vs. TEAM	ERA	W	L	S	G	ΙP	ER
_	0	0	0	0	0.0	0	Arizona	_	0	0	0	0	0.0	0
_	0	0	0	0	0.0	0	Atlanta	0.00	0	0	0	1	1.1	0
_	0	0	0	0	0.0	0	Chicago	40.50	0	0	0	2	0.2	3
_	0	0	0	0	0.0	0	Cincinnati	9.00	0	0	0	1	1.0	1
_	0	0	0	0	0.0	0	Colorado	0.00	0	0	0	3	2.1	0
_	0	0	0	0	0.0	0	Florida	0.00	0	0	0	2	2.0	0
_	0	0	0	0	0.0	0	Houston	0.00	0	0	0	2	0.2	0
_	0	0	0	0	0.0	0	Los Angeles	_	0	0	0	0	0.0	0
_	0	0	0	0	0.0	0	Milwaukee	0.00	1	0	0	2	1.2	0
_	0	0	0	0	0.0	0	New York	0.00	0	0	0	2	1.1	0
_	0	0	0	0	0.0	0	Philadelphia	0.00	0	0	0	4	3.2	0
_	0	0	0	0	0.0	0	Pittsburgh	_	0	0	0	0	0.0	0
_	0	0	0	0	0.0	0	St. Louis	0.00	0	0	0	1	1.0	0
_	0	0	0	0	0.0	0	San Diego	13.50	0	1	0	2	2.2	4
_	0	0	0	0	0.0	0	San Francisco	63.00	0	0	0	2	1.0	7
_	0	0	0	0	0.0	0	Washington	0.00	0	0	0	1	0.2	0

MONTHLY BREAKDOWN

2010							CAREER							
ERA	W	L	S	G	ΙP	ER	by MONTH	ERA	W	L	S	G	IP	ER
_	0	0	0	0	0.0	0	April	6.55	2	0	0	10	11.0	8
_	0	0	0	0	0.0	0	May	1.50	1	0	0	10	12.0	2
_	0	0	0	0	0.0	0	June	0.00	0	0	0	1	1.0	0
_	0	0	0	0	0.0	0	July	4.50	0	0	0	2	2.0	1
_	0	0	0	0	0.0	0	August	4.02	1	1	0	16	15.2	7
_	0	0	0	0	0.0	0	September	0.00	3	1	1	27	22.2	0
_	0	0	0	0	0.0	0	October	0.00	0	0	0	1	1.0	0

PITCHING BREAKDOWN

2010							CAREER							
ERA	W	L	S	G	ΙP	ER	by CATEGORY	ERA	W	L	S	G	IP	ER
_	0	0	0	0	0.0	0	Home	2.12	5	1	1	29	29.2	7
_	0	0	0	0	0.0	0	Road	2.78	2	1	0	38	35.2	11
_	0	0	0	0	0.0	0	Day	2.81	3	1	1	25	25.2	8
_	0	0	0	0	0.0	0	Night	2.27	4	1	0	42	39.2	10
_	0	0	0	0	0.0	0	Pre-ASG	3.60	3	0	0	22	25.0	10
_	0	0	0	0	0.0	0	Post-ASG	1.79	4	2	1	45	40.1	8
_	0	0	0	0	0.0	0	Starter	_	0	0	0	0	0.0	0
_	0	0	0	0	0.0	0	Reliever	2.48	7	2	1	67	65.1	18

BALLPA	<u> RK B</u>	RE.	<u>AK</u>	<u>DC</u>	W	N	
	ERA	W	L	S	G	IP	ER
Angel Stadium	0.00	0	0	0	2	1.2	0
AT&T Park	63.00	0	0	0	2	1.0	7
Busch Stadium	0.00	0	0	0	1	1.0	0
Camden Yards	0.00	0	0	0	1	0.2	0
Citizens Bank Park	0.00	0	0	0	3	3.0	0
Coliseum	0.87	4	0	1	19	20.2	2
Comerica Park	0.00	1	0	0	3	3.1	0
Coors Field	0.00	0	0	0	1	0.1	0
Dolphin Stadium	0.00	0	0	0	2	2.0	0
Fenway Park	0.00	0	0	0	1	0.0	0
Kauffman Stadium	0.00	0	1	0	2	2.1	0
Metrodome	0.00	0	0	0	1	1.0	0
Minute Maid Park	0.00	0	0	0	2	0.2	0
PETCO Park	0.00	0	0	0	1	1.0	0
Progressive Field	0.00	0	0	0	2	2.1	0
Rangers Ballpark	0.00	0	0	0	2	2.2	0
RFK Stadium	0.00	0	0	0	1	0.2	0
Rogers Centre	0.00	1	0	0	3	4.1	0
Safeco Field	2.25	0	0	0	4	4.0	1
Shea Stadium	0.00	0	0	0	1	0.2	0
Turner Field	4.35	1	1	0	11	10.1	5
U.S. Cellular Field	0.00	0	0	0	1	1.1	0
Wrigley Field	81.00	0	0	0	1	0.1	3

	FIELD	ING	STA	TIST	ICS	5	
Pitcher Year	Pct.	G	РО	Α	Ε	тс	DP
2005	1.000	5	0	1	0	1	0
2006	_	10	0	0	0	0	0
2007	_	10	0	0	0	0	0
2008	1.000	42	2	1	0	3	0
Totals	1.000	67	2	2	0	4	0

DEVINE'S CAREER BESTS

Low Hit Complete Game: None

Innings Pitched: 2.0 (three times), last: May 23, 2008 vs. Boston

Strikeouts: 3 (three times), last: August 10, 2008 at

Longest Winning Streak: 5, September 22, 2007 to August 28, 2008

Longest Losing Streak: 1 (twice), last: September 4, 2008

Longest Scoreless Streak: 13.2 (twice), last: Au-

gust 6 to September 4, 2008

JOSH DONALDSON

CATCHER

Height/Weight: 6-0 / 221 Bats/Throws: Right / Right Birthdate: December 8, 1985 Opening Day Age: 25 Birthplace/Resides: Pensacola, Florida / Daphene, Alabama

Major League Service: 37 days

Obtained: Acquired from the Chicago Cubs with pitcher Sean Gallagher, infielder Eric Patterson and outfielder Matt Murton for pitchers Rich Harden

and Chad Gaudin, July 8, 2008

Contract Status: First year of a one-year contract through 2011



CAREER HIGHLIGHTS

Was acquired from the Chicago Cubs organization in the Rich Harden trade in July of 2008 and made his Major League debut with the A's in 2010, his fourth professional season...hit a career-high 18 home runs in his Triple-A debut with Sacramento in 2010...has a .272 (255 for 937) batting average with 64 doubles, four triples, 36 home runs and 197 RBI in 257 games in the A's farm system...has a .271 (364 for 1345) career average with 51 home runs and 255 RBI in 373 games in four seasons in the minors... played for league champions at Midland in 2009, Stockton in 2008 and Phoenix in the Arizona Fall League in 2008...was originally drafted by the Cubs as a compensation pick following the first round of the 2007 draft.

2010 HIGHLIGHTS

Made his Major League debut in 2010, batting .156 with a home run and four RBI in 14 games over two stints with Oakland...hit .250 (5 for 20) against left-handed pitching, went 0-for-12 against right-handers...hit .143 with the bases empty and .250 with runners in scoring position...appeared in seven games, including five starts, at catcher and two games, one start, at first base...also started three games at designated hitter and was 1 for 4 (.250) with an RBI as a pinch hitter...tossed out 2 of 6 (33.3%) attempted base stealers...was selected from Triple-A Sacramento April 30 and made his ML debut that night at Toronto, striking out as a pinch hitter in the eighth inning...started at catcher the next day, hitting a two-run home run off Dana Eveland in the fourth inning May 1 at Toronto for his first big league hit...then went 0 for his next 17 before singling in the fourth inning May 13 at Texas...had his first career multiple-hit game May 14 at Los Angeles...was batting .154 with a home run and three RBI in 10 games, seven starts (five at catcher, two at designated hitter) when he was optioned back to Sacramento May 16...returned to Oakland following the conclusion of the River Cats' season Sept. 14 and went 1 for 6 (.167) with a RBI in four games, including one start each at designated hitter and first base.

SACRAMENTO: Spent the balance of the season at Sacramento where he batted .238 with 18 home runs and 67 RBI in 86 games in his Triple-A debut...the home runs were a career-high but the batting average was a career low...hit .239 (51 for 213) against right-handed pitching, .235 (19 for 81) against left-handers...had a .187 batting average with the bases empty and hit .292 with 12 of his 18 home runs with runners on base...batted .206 at home and .268 with 12 of his 18 home runs on the road... appeared in 64 games at catcher, eight at third base, three at first base and one in left field...tossed out 33 of 84 (39.3%) attempted base stealers...hit in every spot in the order except first and ninth, seeing his most action with 27 games in the seven spot...also hit .272 in 24 games batting third...hit eight of his 18 home runs in the seventh inning or later...had his first of two two-homer games and his first of five four-RBI contests April 23 against Portland...had a season-high four hits, including two doubles, and drove in four runs April 27 at Las Vegas...that was his final Triple-A contest before he was called up by Oakland April 30...was batting .269 with five doubles, four home runs and 19 RBI in 18 games at the time of his promotion...hit .333 with two home runs and 11 RBI over his first 12 games following his May 16 option...that gave him a .296 average, six home runs and 30 RBI in 30 games through the end of May...then hit a combined .193 with 12 home runs and 37 RBI in 54 games from June 1 through Aug. 3...had his second two-homer game and drove in four runs July 6 at Reno...was named to the Pacific Coast League Midseason All-Star Team at catcher...struck out in his only at-bat against the International League All-Stars, July 14...had a grand slam, July 20 against Colorado Springs...snapped a 0-for-23 streak with a fourth-inning home run, July 30 against Colorado Springs...was on the disabled list from Aug. 4 to Sept. 2 with a sprained right knee...went 3 for 8 (.375) with a pair of doubles over his final two regular season games, then went 0-for-11 with a RBI in three postseason games.

CAREER

2009—Batted .270 with nine home runs and 91 RBI in 124 games for the Texas League Champion Midland RockHounds...added 80 walks for a .379 on-base percentage...ranked second in the Texas League in doubles (37), tied for third in walks and fifth in RBI...was second in the A's farm system in walks, third in doubles, tied for third in RBI, seventh in on-base percentage, eighth in extra base hits (47), ninth in total bases (189) and 10th in hits (123)...was named to the Texas League Midseason All-Star team... hit .288 with four home runs in 132 at bats against left-handed pitching and .263 with five home runs in 323 at bats against right-handers...his average improved to .340 with runners in scoring position... appeared in 102 games at catcher, 15 at third base and four at first base...led TL catchers in total chances (741), assists (80), errors (16) and passed balls (17) and tied for the lead in games caught...tossed out 38 of 96 (39.6%) attempted base stealers, which was second best in the TL...got off to a slow start, batting .167 over his first 12 games and .227 overall for the month of April...then hit .340 with 12 doubles, four home runs, 22 RBI and 20 runs scored in 26 games in May, all his best one-month figures in 2009...had a season high four RBI May 11 against Frisco...went 4 for 6 with two doubles, a home run and a walk May 30 at Tulsa, his lone four-hit game of the season...that boosted his average to a season high .295 but he would go on to hit .217 in June...was hitless in six consecutive games from June 6 to 12 (0 for 19)... played for the South squad in the Texas League All-Star Game July 1 at Frisco and went 1 for 2 with a run scored...matched his season high with four RBI July 22 against Corpus Christi...finished July with a .288 batting average but added 26 walks in 24 games for a .462 on-base percentage...batted .250 (8 for 32) with two doubles, three home runs, six RBI, five walks and five runs scored in eight postseason games for Midland.

2008—Began the season at Single-A Peoria in the Chicago Cubs organization but was traded to Oakland July 8 in the Rich Harden deal and finished the year at Single-A Stockton...hit .217 with six home runs and 23 RBI in 63 games at Peoria but then went on to bat .330 with nine home runs and 39 RBI in 47 games with Stockton...combined for a .267 batting average, 15 home runs and 62 RBI in 110 games overall...batted .297 against left-handed pitching and .258 against right-handers...hit .197 with runners in scoring position at Peoria and .355 at Stockton...appeared in 94 games at catcher and tossed out 41 of 112 (36.6%) attempted base stealers...also appeared in three games at third base and two at first base, all with Stockton...was hitting .198 as late as June 5...then went 18 for 68 (.265) over his final 18 games with Peoria...was traded with pitcher Sean Gallagher, infielder Eric Patterson and outfielder Matt Murton to the Oakland A's for pitchers Rich Harden and Chad Gaudin, July 8...was assigned to Single-A Stockton...reached base safely via hit or walk in each of his first 34 games with the Ports...hit .374 with 15 walks (.446 on-base percentage) over that stretch from July 10 to Aug. 17...reached safely in 43 of 47 games overall with Stockton...had a grand slam July 13 against San Jose...had a season best seven-game hitting streak from July 25 to Aug. 2...hit .452 with 11 runs scored, three doubles, two home runs and 13 RBI during the streak...had back-to-back games with three hits and four RBI July 29 and 30 at Modesto...batted .413 (19 for 46) with four doubles, a triple, four home runs, eight RBI, nine runs scored and 10 walks (.518 on-base percentage) in 12 postseason games to lead Stockton to the California League Championship...then played for Arizona Fall League Champion Phoenix Desert Dogs and batted .288 with four home runs and 21 RBI in 29 games...appeared exclusively at first base on defense (27 games)...went 3 for 5 with a home run and four RBI in the AFL Championship Game.

2007—Made his professional debut and combined to bat .335 in 53 games for the Cubs affiliate in the Arizona Rookie League and Single-A Boise...named a Short-Season All-Star by *Baseball America* after ranking third among all Short-Season leagues in on-base percentage (.460) and ninth in slugging percentage (.590)...led the Northwest League in on-base percentage (.470)...topped NL catchers with a .990 fielding percentage and tied for the lead with five double plays...tossed out 23 of 58 (39.7%) attempted base stealers, which ranked second best in the league...began his professional career in the Arizona Rookie League before he was transferred to Boise July 2...batted .452 against left-handed pitching and .321 against right-handers...hit .358 with runners in scoring position....was named the seventh best Cubs prospect by *Baseball America* following the season.

PERSONAL/MISCELLANEOUS

Joshua Adam Donaldson was originally signed by Cubs scout Bob Rossi...was selected as a sandwich pick following the first round of the 2007 draft as compensation for the loss of free agent Juan Pierre...in his three-year career at Auburn University in Alabama, he hit 28 home runs and batted .307...in 2007, he led the Tigers with a .349 batting average and 54 RBI...in 2006, he led the team with 10 long balls...selected as the third baseman for the NCAA All-Region Tournament Team in 2005...named AISA Player of the Year and Alabama Gatorade Player of the Year during senior year at Faith Academy.

LIFETIME PLAYING RECORD																				
Year	Club	AVG.	G	AB	R	Н	2B	3B	HR	RBI	SH	SF	HP	ВВ	SO	SB	CS	SLG	OBP	Е
2007	AZL Cubs	.182	4	11	1	2	2	0	0	0	0	0	0	2	4	0	1	.364	.308	1
	Boise	.346	49	162	37	56	11	2	9	35	0	1	2	37	34	6	2	.605	.470	4
2008	Peoria	.217	63	235	27	51	13	0	6	23	0	0	2	17	41	7	1	.349	.276	8
	Stockton	.330	47	188	37	62	13	2	9	39	0	0	2	17	29	0	2	.564	.391	10
2009	Midland	.270	124	455	67	123	37	1	9	91	3	2	1	80	92	7	2	.415	.379	20
2010	Sacramento	.238	86	294	52	70	14	1	18	67	0	7	2	45	79	3	1	.476	.336	9
	OAKLAND	.156	14	32	1	5	1	0	1	4	0	0	0	2	12	0	0	.281	.206	2
ML To	otals	.156	14	32	1	5	1	0	1	4	0	0	0	2	12	0	0	.281	.206	2

CAREER TRANSACTIONS

2007 — Selected by the Chicago Cubs organization as a compensation pick following the 1st round (48th selection overall) of the First-Year Player Draft. 2008 — Traded to the Oakland Athletics with pitcher Sean Gallagher, infielder Eric Patterson and outfielder Matt Murton for pitchers Rich Harden and Chad Gaudin, July 8.

VS. THE AMERICAN LEAGUE													
2010					CAREER								
AVG.	AB	н	HRF	RBI	vs. TEAM	AVG.	AB	Н	HR	RBI			
.000	1	0	0	0	Chicago	.000	1	0	0	0			
.667	3	2	0	0	Los Angeles	.667	3	2	0	0			
.000	1	0	0	0	Minnesota	.000	1	0	0	0			
.000	2	0	0	0	Seattle	.000	2	0	0	0			
.000	3	0	0	0	Tampa Bay	.000	3	0	0	0			
.154	13	2	0	2	Texas	.154	13	2	0	2			
.111	9	1	1	2	Toronto	.111	9	1	1	2			

MONTHLY BREAKDOWN												
2010 AVG.	AB	Н	HR F	RBI	CAREER by MONTH	AVG.	AB	Н	HR	RBI		
.000	1	0	0	0	April	.000	1	0	0	0		
.160	25	4	1	3	May	.160	25	4	1	3		
_	0	0	0	0	June	_	0	0	0	0		
_	0	0	0	0	July	_	0	0	0	0		
_	0	0	0	0	August	_	0	0	0	0		
.250	4	1	0	1	September	.250	4	1	0	1		
.000	2	0	0	0	October	.000	2	0	0	0		

BATTING BREAKDOWN													
2010					CAREER								
AVG.	AB	<u>H</u>	HRI	RBI	by CATEGORY	AVG.	AB	<u>H</u>	HR	RBI			
.125	8	1	0	1	Home	.125	8	1	0	1			
.167	24	4	1	3	Road	.167	24	4	1	3			
.167	18	3	1	4	Day	.167	18	3	1	4			
.143	14	2	0	0	Night	.143	14	2	0	0			
.154	26	4	1	3	Pre-ASG	.154	26	4	1	3			
.167	6	1	0	1	Post-ASG	.167	6	1	0	1			
.250	20	5	1	4	vs. LHP	.250	20	5	1	4			
.000	12	0	0	0	vs. RHP	.000	12	0	0	0			
.250	12	3	1	4	RISP	.250	12	3	1	4			
.500	2	1	0	1	Bases Loaded	.500	2	1	0	1			
.250	4	1	0	1	Pinch Hitter	.250	4	1	0	1			
.250	8	2	0	0	Designated Hitte	er .250	8	2	0	0			

BALLPAR	K BRE	EAKD	OW	/N	
	AVG.	AB	Н	HR	RBI
Angel Stadium	.667	3	2	0	0
Ballpark in Arlington	.111	9	1	0	1
Oakland Coliseum	.125	8	1	0	1
Rogers Centre	.111	9	1	1	2
Safeco Field	.000	2	0	0	0
Target Field	.000	1	0	0	0

Catcher YEAR	PCT.	G	РО	Α	Е	TC	DP	PE
2010	.979	7	44	3	1	48	0	
Totals	.979	7	44	3	1	48	0	•

FIELDING STATISTICS

Totals	.667	2	2	0	1	3	1
2010	.667	2	2	0	1	3	1
YEAR	PCT.	G	PO	Α	Е	TC	DP
First Bas	se						

DONALDSON'S CAREER BESTS

Hits: 2, May 14, 2010 at Los Angeles (AL) Home Runs: 1, May 1, 2010 at Toronto Runs Batted In: 2, May 1, 2010 at Toronto

Stolen Bases: None

Hitting Streak: 2, May 13 to 14, 2010

Hitless Streak (At Bats): 17, May 1 to 13, 2010

Grand Slams: None Pinch-Hit Home Runs: None. Inside-The-Park Home Runs: None. Game Ending Home Runs: None. Lead Off Home Runs: None.

SEAN DOOLITTLE

INFIELDER

Height/Weight: 6-3 / 212 Bats/Throws: Left / Left

Birthdate: September 26, 1986 Opening Day Age: 24

Birthplace/Resides: Rapid City, South Dakota / Tabernacle, New Jersey

Major League Service: None

Obtained: Selected as a compensation pick following the first round (41st selection overall) of the 2007 First-Year Player Draft

Contract Status: First year of a one-year contract through 20



CAREER HIGHLIGHTS

Has missed most of the last two seasons due to knee problems...is a .272 (239 for 879) hitter with 58 doubles, 30 home runs and 138 RBI in 233 games as a professional...was named the A's 10th best prospect by *Baseball America* following the 2009 season...led the A's farm system in hits (153) and doubles (40) in 2008...was also named to the midseason California League All-Star Team that year while playing for Stockton...played for the Arizona Fall League Champion Phoenix Desert Dogs in 2008.

2010 HIGHLIGHTS

Spent the entire season on the disabled list at Triple-A Sacramento as he recovered from knee surgery to repair a tear in his left patella tendon...was added to the 40-man roster Nov. 19.

CAREER

2009—Appeared in just 28 games in his first season at Triple-A Sacramento because of knee problems...batted .267 with four home runs and 14 RBI...added 15 walks for a .364 on-base percentage... hit .333 against left-handed pitching and .232 against right-handers...batted .317 at home and .190 on the road...did not commit an error in 24 games in right field and three at third base...had three assists as an outfielder...batted .341 with one home run and seven RBI over his first 10 games and .219 with three home runs and seven RBI over his final 18 contests...had a grand slam and a season high five RBI April 18 at Tacoma...homered twice and drove in four runs April 27 against Los Vegas...was placed on the disabled list May 9 with a strained right knee and missed the remainder of the season...was named the A's 10th best prospect by *Baseball America* following the season.

2008—Split his first full professional season between Single-A Stockton and Double-A Midland and batted a combined .286 with 40 doubles, three triples, 22 home runs and 91 RBI in 137 games...tied for ninth in all of minor league baseball with 65 extra base hits...led the A's farm system in hits (153) and doubles, ranked second in extra base hits and total bases (265), tied for second in runs (89), tied for third in RBI, tied for fourth in walks (63) and tied for fifth in home runs...had a .305 batting average in 86 games at Stockton, which ranked 10th in the California League...led the CL in intentional walks (7), ranked third in slugging percentage (.560) and at bats per home run ratio (18.56) and fifth in on-base percentage (.385)... with both clubs, he combined for a .290 batting average against left-handed pitching and .285 against right-handers...hit .321 when leading off an inning...appeared in 107 games at first base, 17 in right field and eight in left field...began the year at Stockton where he hit .305 with 18 home runs and 61 RBI in 86 games...added 46 walks for a .385 on-base percentage...ranked second on the club in home runs and RBI despite spending the last month and a half of the season with Midland... was named the Best Batting Prospect and Best Defensive First Baseman in the California League by Baseball America...batted .341 at home...hit .368 with 12 home runs and 43 RBI over his first 43 games through May 19 and .246 with six home runs and 18 RBI over his final 43 games before his promotion to Midland...went 4 for 4 in the second game of the season April 4 against Modesto...had two two-homer games over a 10-game span April 10 at Modesto and April 19 against Rancho Cucamonga...had a season high five RBI against Modesto...had his second four-hit game of the season May 11 at Bakersfield and then connected for a grand slam the next day at Lake Elsinore...named to the midseason California League All-Star Team and went 0 for 3 with a walk in a start at first base in the All-Star Game against the Carolina League June 24...was transferred to Midland July 10 and batted .254 with four home runs and 30 RBI in 51 games with the RockHounds...hit all four of his home runs over a seven-game stretch from July 25 to 31...had a season high tying nine game hitting streak from August 16 to 23, going 13

for 34 (.382) with seven doubles...played for the Arizona Fall League Champion Phoenix Desert Dogs following the season and hit .293 with eight home runs and 26 RBI in 32 games...tied for third in the AFL in home runs and was named to the AFL All-Prospects Team as an outfielder.

2007—Made his professional debut with Single-A Vancouver of the Northwest League and batted .283 with no home runs and four RBI in 13 games before he was transferred to Kane County of the Midwest League July 3...hit .233 in with four home runs and 29 RBI in 55 games with the Cougars and combined for a .243 batting average, four home runs and 33 RBI in 68 games overall...hit .272 against left-handed pitching and .235 against right-handers...appeared exclusively at first base on defense (62 games)... went 3 for 5 with a double and two runs scored in his first game June 20 against Tri-Cities...hit his first professional home run July 13 at South Bend while playing for Kane County...hit a grand slam August 20 at Beloit.

PERSONAL/MISCELLANEOUS

Sean Robert Doolittle was originally signed by A's scout Neil Avent...was drafted by the A's as a compensation pick for the loss of free agent Frank Thomas...graduated from Shawnee (NJ) High School... attended the University of Virginia and left as the school's career RBI leader (167)...also compiled 21 wins as a pitcher, which is the best in Cavaliers history...named ACC Player of the Year as a sophomore in 2006 and also earned All-ACC honors in 2007.

					LI	FET	IME	PL/	AYIN	IG R	EC	ORD)							
Year	Club	AVG.	G	AB	R	Н	2B	3B	HR	RBI	SH	SF	HP	ВВ	SO	SB	CS	SLG	OBP	Е
2007	Vancouver	.283	13	46	6	13	3	0	0	4	0	0	2	9	10	0	0	.348	.421	1
	Kane County	.233	55	193	23	45	10	0	4	29	0	3	2	24	40	1	0	.347	.320	3
2008	Stockton	.305	86	334	64	102	25	3	18	61	0	4	0	46	99	7	3	.560	.385	4
	Midland	.254	51	201	25	51	15	0	4	30	0	1	0	17	54	1	1	.388	.311	7
2009	Sacramento	.267	28	105	17	28	5	1	4	14	0	0	1	15	23	0	1	.448	.364	0
2010	Sacramento						(1	Injure	d — C	oid not	play)									

CAREER TRANSACTIONS

2004 — Selected by the Atlanta Braves organization in the 39th round of the First-Year Player Draft, did not sign.
2007 — Selected by the Oakland Athletics organization as a compensation pick following the 1st round of the First-Year Player Draft.

MARK ELLIS

14

SECOND BASEMAN

Height/Weight: 5-10 / 185 Bats/Throws: Right / Right Birthdate: June 6, 1977 Opening Day Age: 33 Birthplace/Resides: Rapid City, South Dakota / Scottsdale, Arizona

Major League Service: 8 years, 136 days

Obtained: Acquired from Kansas City with Johnny Damon and cash as part of a three-team, seven-player deal, January 8, 2001. The A's traded Ben Grieve and cash to Tampa Bay and A.J. Hinch, Angel Berroa and cash to Kansas City. Tampa Bay traded Roberto Hernandez to Kansas City and Cory Lidle to Oakland.

Contract Status: Third year of a three-year contract through 2011.



CAREER HIGHLIGHTS

Completed his eighth season with the A's in 2010 and holds the Oakland record for games played as a second baseman (962)... is the Athletics' franchise leader for home runs as a second baseman (83)...has led Major League second basemen in fielding twice in the last five years and has a .990 career fielding percentage, which is second best in ML history among second basemen with 750 or more games...has yet to win a Gold Glove...has 21 career triples, which is tied for ninth in Oakland history, and 193 doubles, which is 10th best...hit the fifth walk-off grand slam in Oakland history June 8, 2008 against Los Angeles...set an Athletics franchise record for second basemen with a 102-game errorless streak from May 14 to Sept. 10, 2007...set what was then a Major League record for fielding percentage by a

MLB HIGHEST FIELDING PERCENTAGE BY A SECOND BASEMAN

.9927 Placido Polanco, 1998-present .9900 Mark Ellis, 2002-present .9894 Ryne Sandberg, 1981-1997 .9890 Mark Loretta, 1995-2009 .9890 Tom Herr, 1979-91 (min. 750 games at second base, source: Stats, Inc.)

second baseman in 2006 with a mark of .997...hit a career-high .316 in 2005 after missing the entire 2004 season with a torn labrum in his right shoulder...was named to the Topps Major League Rookie All-Star Team as the second baseman in 2002...was acquired by the A's from Kansas City prior to the 2001 season in the trade that also netted the A's Johnny Damon and Cory Lidle.

2010 HIGHLIGHTS

Led the A's in batting for the second time in the last six seasons as he hit .291 in 124 games...the average was the second-best mark of his career (.316 in 2005) but he hit just five home runs, which were the fewest of his career...his batting average has increased in each of the last two seasons but his home runs have decreased in three straight seasons...also scored a career-low 45 runs...committed just three errors in 116 games at second base, ranking second among American League second basemen with a .995 fielding percentage (Cano, NYY .996)...that was the second-best mark in Athletics' history to the record of .997, which he set in 2006...has finished in the top two in fielding among AL second baseman in each of the last four seasons in which he had enough games to qualify (led in 2006 and 2008 and finished second in 2007)...now has a .990 career fielding percentage, which is second-best in Major League history among second baseman with 750 or more games (Placido Polanco, .993)...has appeared in 962 games at second base in his career, which is an Oakland record and fourth most in Athletics history... has turned 653 double plays, which is second in franchise history to Dick Green (712)...batted .297 as a second baseman, which was second best in the AL (Cano, .321) and second best in Oakland history to his .316 average in 2005...has hit 83 of his 85 career home runs as a second baseman, which is an Athletics record...had 24 doubles and now has 193 in his career, which ranks 10th on the Oakland list...did not triple for the second consecutive season and remains in a tie for ninth on the Oakland career triples list (21)...batted .339 with runners in scoring position and owns a .338 (75 for 222) average with RISP over the last two years...also hit .330 against left-handed pitching, .326 during day games, .316 on the road, .315 against AL West teams and .301 after the All-Star Break...now has a .252 career average, 33 home runs and 177 RBI in 476 games before the break, compared to a .282 average, 52 home runs and 241 RBI in 518 games after the break...batted .304 with one home run over his first 22 games through June 6, .230 with one home run over a 68-game stretch from June 7 to Aug. 28 and .394 with three home runs over his final 34 games from Aug. 29 through the end of the season...his average since Aug. 29 was the best in the majors...hit all five of his home runs on the road...in addition to his 113 starts at second base, he also hit .231 in six starts at designated hitter...hit in every spot in the order except fourth and made a team-leading 34 starts batting sixth...hit .333 in 16 starts batting third.

OAKLAND: Made his sixth consecutive Opening Day start at second base April 5 against Seattle, his seventh in the last eight years...the seven starts are an Oakland record for a second baseman, topping the previous best of six by Dick Green...in franchise history, only Green (10) and Max Bishop (9) have more...singled in the winning run in the bottom of the 10th inning April 6 against Seattle, his sixth career walk-off hit (three singles, three home runs)...made his first career start at designated hitter April 11 at Los Angeles...missed seven games with a sore left hamstring from April 12 to 19...went 0-for-2 in a start at second base against New York April 20 but left the game after five innings with the same injury...was placed on the 15-day disabled list April 21 with a strained left hamstring, his fifth career stint on the DL...was hitting .323 in eight games at the time of the injury...went 2 for 9 (.222) with a walk and a RBI during a three-game rehab assignment with Single-A Stockton and Triple-A Sacramento from May 18-21 before being reinstated from the DL May 22...hit .280 over his first 47 games following his return through July 18...committed his first error of the season July 16 at Kansas City to snap a 52game errorless streak at second base, dating back to his last error on Sept. 27, 2009 at Los Angeles...it was the 10th errorless streak of 50 or more games by an Oakland A's second baseman and he has five of them...hit into a triple play in the fourth inning Aug. 9 at Seattle...tied an Oakland record with a career-high three doubles Aug. 11 at Seattle...it was the 24th three-double game in Oakland history and the second in 2010...snapped a career long 57-game, 196-at bat homerless streak in the fourth inning Aug. 29 in Texas...it was his first home run since June 17 at Chicago (NL)...the run that he scored on the home run was the 500th of his career...batted .217 in August but then hit a Major League-leading .413 (43 for 104) in September with 14 multiple hit games in 28 games...set an Oakland record for hits in September, breaking the previous mark of 42 set by Mark Kotsay in 2004...it tied for the fourth-best single month total in Oakland history and was the most since Randy Velarde had 45 in Aug., 1999... became the eighth player in Oakland history to hit .400 in a month (min. 75 plate appearances), the first since Jason Giambi hit .400 in Sept., 2000...now has a .314 (206 for 656) career average in September, his best for any month of the season...had a career-high 13-game hitting streak from Aug. 31 to Sept. 13 (21 for 49, .429)...went 6 for 19 (.316) over his next six games, then matched the hitting streak by hitting safely in each of his final 13 games beginning Sept. 21 (21 for 52, .404).

CAREER

2009—Batted .263 with 10 home runs and 61 RBI in 105 games...missed 55 games while on the disabled list from April 29 to June 27 with a strained left calf...the 105 games were his fewest since appearing in 98 games during his rookie season of 2002, but his 61 RBI were the second best total of his career...had career lows in walks (23) and on-base percentage (.305)...appeared in 105 games at second base and made five errors for a .990 fielding percentage...fell three games short of qualifying for the league leaders in fielding but he had the fourth best fielding percentage among American League second basemen with 100 or more games...batted .337 with runners in scoring position, including .423 with RISP and two outs...the mark with RISP and two outs was the best in the AL in 2009 and the best by an Oakland Athletic since 1974 (min. 50 PA)...hit .331 with two outs and .229 with less than two outs... was batting .219 in 31 games before the All-Star Break and then hit .279 in 74 games after the break... hit .219 over his first 43 games through July 27, .344 over a 42-game stretch from July 28 to Sept. 12 and .182 over his final 20 games...batted .314 with four of his 10 home runs in the ninth inning...hit .294 at night compared to .197 during the day...batted .336 with seven home runs in 30 games against AL Central teams and .233 with three home runs in 75 games against everyone else...started games in every spot in the order except first and fourth but made 93 of his 101 starts in the bottom four spots in the order...had a .344 average in 26 games batting eighth...made his fifth consecutive Opening Day start at second base April 6 at Los Angeles...was batting .206 with no home runs and nine RBI in 18 games when he was placed on the 15-day disabled list April 29 with a strained left calf...was transferred to the 60-day DL May 20...began a rehab assignment with Single-A Stockton June 15 and went 0 for 4 with a walk in two games before he was transferred to Sacramento June 18...hit .182 with a double and three RBI in eight games with the River Cats before being reinstated from the DL June 28...fashioned a 52game errorless streak from April 18 to Aug. 17...had a season best 10-game hitting streak from July 26 to Aug. 5 (15 for 40, .375)...went 4 for 6 with a pair of doubles and four runs scored July 28 at Boston... the runs matched his career-high (June 17, 2008 at Arizona)...it was his eighth career four-hit game but he went a perfect 5 for 5 with four RBI Aug. 10 at Baltimore...tied the Oakland record for hits in a game...at the time, it was the 27th five-hit game in Oakland history and the 19th time an Oakland player went 5 for 5...did not score a run, one of six times in Oakland history a player had five hits and no runs in a game...it was the first time in Oakland history an A's player had five hits in a game while playing the entire game at second base...was named American League Player of the Week for the first time in his career for the week ending Aug. 16 after batting .571 (12 for 21) with three doubles, a home run and 11 RBI in six games...hit his third career walk-off home run Aug. 16 against Chicago and all three have come with two outs...it was his fifth career game-ending hit, his second off Bobby Jenks (single, April 10, 2007)...batted .340 with 22 RBI in 29 games in August... he RBI were his most ever in a month and they tied for seventh most in the AL...had a career best streak of 12 games and 53 plate appearances without a strikeout from Sept. 17 to Oct. 2...hit his 77th career home run as a second baseman Sept. 19, breaking Dick Green's A's franchise record for homers by a second baseman.

2008—Led Major League second basemen in fielding for the second time in the last three years but batted a career low .233...established new career highs with 53 walks and 14 stolen bases...appeared in just 117

MOST HOME RUNS, ATHLETICS SECOND BASEMEN

CAREER

- 83 Mark Ellis
- 76 Dick Green
- 39 Max Bishop
- 37 Jimmy Dykes
- 29 Tony Phillips

SEASON

- 19 Mark Ellis, 2007
- 16 Davey Lopes, 1983
- 16 Jimmy Dykes, 1921
- 15 Dick Green, 1965
- 14 Scott Spiezio, 1997
- 14 Hector Lopez, 1958

games...missed the final month of the season as he had surgery on his right shoulder Sept. 19...committed just four errors in 115 games at second base for a .993 fielding percentage...ranked second on the A's in stolen bases and third in home runs (12)...it was his fourth straight 10-homer season...his 14 stolen bases were the most by an A's second baseman since Lance Blankenship had 15 in 1992...batted .256 with 11 of his 12 home runs against right-handed pitching compared to .176 against left-handers...his mark against lefties was the lowest in the AL and second lowest in the majors (Schumaker, STL .168)...since 1974, the only Athletic with a lower mark against lefties is Scott Brosius, who hit .160 in 1997...hit .282 on the road compared to .189 at home...had the lowest home batting in the majors and it was second lowest in Oakland history to Mark McGwire, who hit .185 in 1991...it was the lowest home average by an AL batter since 1991 when Kevin Maas hit .178 for the Yankees...made a team leading 38 starts in the leadoff spot where he batted .224 with 26 walks for a .349 on-base percentage...homered in the first inning of the opener March 25 against Boston in Tokyo for the first Opening Day home run of his career...then went 0 for his next 18, the longest hitless streak of his career...had four hits April 9 at Toronto and also had the first two-steal game of his career...hit his first career "walk-off" home run in the 10th inning May 7 against Baltimore...was batting .242 with three home runs and 13 RBI in 39 games when he strained his left hamstring May 11 at Texas...did not go on the DL and missed nine games before returning May 23...did not commit an error in his first 58 games following the injury (through Aug. 2), equaling the second longest errorless streak of his career...hit a walk-off grand slam June 8 against Los Angeles, the fifth in Oakland history...it was his third career grand slam and his second walk-off home run...six of his 12 home runs came in the eighth inning or later and five gave the A's the lead...that game started a season best eight-game hitting streak where he batted .457 with three home runs and 10 RBI...capped the streak with his second career two-homer game June 17 at Arizona, going 3 for 4 with four RBI, a double and a career high four runs scored...that lifted his season totals to .265 with eight home runs and 28 RBI in 61 games...would go on to bat .196 with four home runs and 13 RBI over his final 56 games...was ejected from a game for the first time in his career June 22 against Florida after striking out in the seventh inning...hit .170 in July, his lowest batting average ever in a month...broke Dick Green's Oakland record of 721 games played as a second baseman Aug. 1 at Boston...led off the game with a home run Aug. 18 at Minnesota, the third leadoff home run of his career...left the game Aug. 22 at Seattle with his shoulder injury and would not start another game in 2008...pinch ran Aug. 27 at Los Angeles and struck out as a pinch hitter Aug. 30 against Minnesota...had surgery Sept. 19 but was not placed on the disabled list until he was added to the 60-day DL Sept. 21 to clear a spot for Donnie Murphy on the 40-man roster following an injury to Jack Hannahan...agreed to terms on a two-year contract through 2010 with a club option for 2011 Oct. 10.

2007—Had one of the best seasons by a second baseman in Oakland history as he batted .276 with 19 home runs and 76 RBI in 150 games...set an Athletics' franchise record for home runs by a second baseman, topping the previous mark of 16 held by Jimmy Dykes (1921) and Davey Lopes (1983)... set an Oakland record for RBI by a second baseman...tied for second among American League second baseman in home runs and was third in RBI...ranked second among AL second baseman with a .994

fielding percentage, 302 putouts and 499 assists...set Oakland records for assists and double plays (104) by a second baseman...the assists were second most in Athletics history to Jimmy Dykes' 522 with Philadelphia in 1921 and the double plays were the most since Jerry Lumpe had 105 with Kansas City in 1961...committed just five errors in 150 games at second base and set an Athletics franchise record for second basemen with a 102-game errorless streak from May 14 to Sept. 10...had 540 consecutive errorless chances during the streak...had career highs in at bats (583), runs (84), hits (161), doubles (33), home runs (19), RBI (76), hit by pitches (10) and total bases (257) and matched his high in strikeouts (94)...led the A's in at bats and total bases and tied for the team lead in games (150), runs and hit by pitches...batted .313 with 11 of his 19 home runs against left-handed pitching...tied for second in the AL in home runs against left-handers...appeared exclusively at second base where he played in 150 games...made his fourth Opening Day start at second base April 2 at Seattle...tied his career high with five RBI April 4 in Seattle...had the game-ending RBI single in the bottom of the ninth April 10 against Chicago, his second career "walk-off" hit...singled in the third inning May 4 at Tampa Bay for his 500th career hit...committed two errors on one play in the third inning May 13 against Cleveland...it was his third career two-error game, his first since May 18, 2003 at Cleveland...began his 102-game errorless streak the next day...hit his second career grand slam May 18 against San Francisco and matched his career high with five RBI...the home run was the 40th of his career as a second baseman, which broke Dick Green's Oakland record for home runs by a second baseman...became a father for the first time June 1 when his wife, Sarah, gave birth to a boy (Briggs William) and then hit .330 with five home runs, 18 RBI and 12 multiple hit games over his next 28 games from June 2 to July 2...hit for the 17th cycle in Athletics history June 4 against Boston...it was the sixth in Oakland history and the second in Coliseum history...had his first career two homer game July 23 at Los Angeles...had an 11-game hitting streak from Aug. 16 to 26 (13 for 44, .295)...had 10 hits over a three-game span from Sept. 9 to 11 to tie an Oakland record...made his first career start batting fourth Sept. 16 against Texas and was 2 for 5 with a home run and three RBI...batted .351 with 20 RBI in 24 games in September.

2006—Set what was then a Major League record for fielding percentage by a second baseman with a mark of .997...committed just two errors in 123 games and 632 total chances...batted .249 with 11 home runs and 52 RBI in 124 games...had career highs in sacrifice flies (7) and grounded into double plays (13)...led the A's in sacrifice flies and tied for the team lead in sacrifice hits (4)...batted .278 against left-handed pitchers and .242 against right-handers...hit .207 with runners in scoring position, which ranked fourth lowest in the American League...was batting .219 with three home runs and 13 RBI in 53 games at the All-Star Break...then hit .273 with eight home runs and 39 RBI in 71 games after the break...hit eight of his 11 home runs from the nine spot and tied for second in the AL in home runs from the nine spot in the order (Inge, DET 14)...six of his 11 home runs came with runners on base (five two-run, one three-run) and six either tied the game or put the A's ahead...the A's were 9-2 in games in which he homered...appeared in 123 games at second base where he made a team leading 121 starts... had a 58-game errorless streak from May 19 to Aug. 25...was batting .189 entering play May 7 before going 4 for 4 that day against Tampa Bay...followed that with singles in his first three at bats in the next game May 9 at Toronto, giving him seven consecutive hits...had a 10-game hitting streak from May 4 to 16 and hit .450 during the streak...then went 4 for 40 (.100) over his next 11 games before breaking his right thumb May 30 against Kansas City...was placed on the 15-day disabled list June 1, retroactive to May 31, and had a four-game rehab assignment with Triple-A Sacramento before he was reinstated from the DL June 30...had a career high tying five RBI July 14 at Boston...hit his 33rd career home run July 18 at Baltimore, breaking Dave Collins' record for most home runs by a player born in South Dakota... hit .308 with six home runs and 26 RBI over his final 49 games...made his third career appearance at first base Aug. 9 against Texas...batted .284 with five home runs and 16 RBI in 27 games in August... started the first two games of the ALDS against Minnesota and was 2 for 7 (.286) before breaking his right index finger in his ninth inning at bat in Game 2 against Joe Nathan at Minnesota...missed the remainder of the postseason.

2005—Was one of the top comeback stories in baseball as he hit a career high .316 after missing the entire 2004 season with a torn labrum in his right shoulder...did not qualify for the league leaders but, based on a minimum of 400 plate appearances, his batting average ranked fifth in the American League and eighth in Oakland history...led the A's in batting, slugging (.477), on-base percentage (.384) and triples (5) and tied for the team lead in sacrifice hits (4)...in addition to posting career highs in batting, slugging and on-base percentage, he matched his bests in triples...appeared in just 122 games as he shared second base duties the first half of the season...started just 47 of the A's first 92 games at second

base and 62 of the final 70...earned his playing time later in the season as he hit .344 with 38 RBI and 57 runs scored in 66 games after the All-Star break...ranked third in the AL in batting after the All-Star Break and had the fifth best post-break batting average in Oakland history...hit 12 of his 13 home runs after the break...hit .316 as a second baseman which was the second best batting average among Major League second basemen...ranked third among AL second basemen with a .989 fielding percentage... also appeared in seven games (five starts) at shortstop and made his professional debut at first base (two games)...had never hit higher than .300 in one month before hitting .304 in June...followed that up by hitting .323 in July, .310 in August and .368 in September...the A's were 11-2 in games in which he homered...hit .352 during day games and .357 in nine interleague games...made his professional debut at first base May 14 against New York...went 3 for 6 Aug. 6 at Kansas City to boost his average to .300... average never dropped under .300 the rest of the way...had four three-hit games over a five-game span from Aug. 6 to 11...homered in consecutive games Aug. 24 and 25 at Detroit and three straight games from Aug. 27-29 at Baltimore, giving him five home runs and nine RBI over a six-game span...the home run on the 24th led off the game, his second career lead-off home run...had his second career four-hit game Sept. 9 at Texas...that was part of a 13-game stretch from Sept. 6 to 20 where he batted .482 with 10 multiple hit games, including five games of three or more hits...ended up batting .368 with 23 runs in 27 games in September...had the best on-base percentage in the AL in September (.446).

2004—Dislocated his right shoulder during spring training and a subsequent MRI revealed a torn labrum in his right shoulder...missed the entire season...the injury occurred March 25 in Phoenix against the Chicago Cubs when he and Bobby Crosby dived for a hit up the middle by Sammy Sosa and collided... was placed on the 15-day disabled list retroactive to March 26 and was transferred to the 60-day disabled list Sept. 3.

2003—Spent the entire season with the A's and batted .248 with nine home runs and 52 RBI in 154 games...led the A's in sacrifice hits (9)...tied for seventh in the American League in sacrifice hits and was eighth in pitches per plate appearance (4.07)...appeared in 153 games at second base which was third most in Oakland history...led Major League second basemen in total chances (793) and putouts (324)...committed 14 errors which was fourth among AL second basemen and he had the fifth best fielding percentage (.982)...seven of his home runs were solo shots, four either tied the game or put the A's ahead, and the final seven all came in Oakland...batted .217 against left handed pitching which ranked ninth lowest in the AL...hit his first career grand slam Sept. 21 against Seattle (Sasaki)...made a team leading 64 starts batting leadoff and hit .264 with a .324 on-base percentage...set an Oakland record for doubles in April with 11...hit his first career leadoff home run April 25 against Cleveland...had a 10-game hitting streak from July 24 to Aug. 2 (11 for 41, .268)...had a career high five RBI Sept. 21 against Seattle...had a 51-game, 172-at bat homerless streak from June 17 through Aug. 15...started all five games at second base against Boston in the ALDS and was 2 for 17 (.118).

2002—Had two stints with the A's and took over as Oakland's starting second baseman during his second stint...started a team leading 83 games at second base, made seven starts and third base and one start at shortstop...batted .272 in 98 games and added 44 walks for a .359 on-base percentage...was named to the Topps Major League Rookie All-Star team as the second baseman...ranked second among American League rookies in runs scored (58) and fourth in batting, on-base percentage and walks...tied for the A's team lead in triples (4) and led the club with eight sacrifice hits...tied for sixth among all AL players in sacrifice hits...his batting average improved to .324 with runners in scoring position...batted leadoff a team leading 54 times...began the season at Triple-A Sacramento but was called up by Oakland April 7 when Randy Velarde went on the disabled list...made his Major League debut April 9 at Texas as a pinch runner but did not play again until April 18 against Anaheim when he made his first ML start and professional debut at third base...singled off Ramon Ortiz in the seventh inning for his first ML hit... was optioned back to Sacramento April 26 after going 1 for 4 in four games with the A's...had a .298 batting average in 21 games with Sacramento when the A's called again June 6...spent the remainder of the season with Oakland...started 83 of the A's final 102 games at second...hit his first ML home run June 28 against San Francisco off Jay Witasick, a solo shot in the sixth inning...had an Oakland record tying two triples Aug. 3 against Detroit...started all five games of the Division Series against Minnesota at second base and batted .368 with a home run and four RBI...had three hits in Game 2 and the homer was a three-run shot in the bottom of the ninth inning of the A's 5-4 loss in Game 5.

2001—Was acquired by the A's organization prior to the season as part of the Johnny Damon trade and spent the entire season at Triple-A Sacramento...led the River Cats in doubles (38)...his .273 batting average broke down to .269 against left-handers and .274 against right-handers...average improved to .305 with runners in scoring position and two outs...appeared in 131 of Sacramento's 144 games at shortstop...committed 19 errors after making 31 in 2000...batted .317 in June and .311 in July...hit .158 in five playoff games for Sacramento...played for Phoenix in the Arizona Fall League and hit .308 in 30 games...added 21 walks for a .421 on-base percentage and also stole nine bases.

2000—Spent most of the season at Single-A Wilmington but was moved up to Double-A Wichita Aug. 28...batted a combined .302 with 66 RBI and 83 walks in 139 games...added 28 doubles which led the Royals farm system...was named to the Carolina League Post-Season All-Star team after leading the league in hits (146) and on-base percentage (.404) and ranking second in batting (.302)...topped all league shortstops in double plays (78) but also led the league in errors (31)...appeared in 132 games at Wilmington and led the Blue Rocks in runs (83), hits, doubles (27), walks (78) and stolen bases (25)... had a 5 for 5 performance May 9 at Fresno...also hit .318 in seven games with Wichita.

1999—Was named to the Northwest League All-Star team and the Topps Class-A Short Season/Rookie League All-Star team as a shortstop in his first professional season...tied for the league lead in runs scored (67) and led NL shortstops in fielding percentage (.958)...ranked seventh in batting (.327)...led the NL Champion Spokane team in runs, hits (92), walks (47) and stolen bases (21)...had a 13-game hitting streak from June 24 to July 6 (22 for 44, .500).

PERSONAL/MISCELLANEOUS

Mark William Ellis...graduated from Stevens HS (SD) in 1995...attended the University of Florida... played third base as a freshman and sophomore, hitting .351 in 1996 and .326 with 11 HR and 45 RBI in 1997...moved to shortstop as a junior and hit .338 with 14 HR and 51 RBI in 1998 and then hit .344 with 10 HR, 42 RBI and 20 stolen bases as a senior...originally signed by Kansas City scout Cliff Pastornicky...was named the Catfish Hunter award winner in 2005 and 2007...was the recipient of the 2007 Dave Stewart Community Service Award which is given annually to an A's player for outstanding work in the community...organized the Putouts For Diabetes Program in 2006, in which he and Bobby Crosby donated money to the American Diabetes Association for every putout they record during the season...donates hundreds of tickets to various Bay Area Boys & Girls Clubs each season...wife's name is Sarah...the couple has three children, son, Briggs, and daughters, Adelaide and Dylan.

					LI	FET	IME	PL/	AYIN	IG R	ECC	ORD)							
Year	Club	AVG.	G	AB	R	Н	2B	3B	HR	RBI	SH	SF	HP	ВВ	SO	SB	CS	SLG	OBP	E
1999	Spokane	.327	71	281	67	92	14	0	7	47	5	4	3	47	40	21	7	.452	.424	16
2000	Wilmington	.302	132	484	83	146	27	4	6	62	4	3	7	78	72	25	7	.411	.404	31
	Wichita	.318	7	22	4	7	1	0	0	4	0	0	0	5	5	1	0	.364	.444	0
2001	Sacramento	.273	132	472	71	129	38	0	10	53	5	5	5	54	78	21	7	.417	.351	19
2002	Sacramento	.298	21	84	14	25	10	1	0	5	0	0	4	6	13	4	0	.440	.372	3
	OAKLAND	.272	98	345	58	94	16	4	6	35	8	3	4	44	54	4	2	.394	.359	11
2003	OAKLAND	.248	154	553	78	137	31	5	9	52	9	5	7	48	94	6	2	.371	.313	14
2004	OAKLAND						(1	Injure	J — [Did not	play)									
2005	OAKLAND	.316	122	434	76	137	21	5	13	52	4	0	4	44	51	1	3	.477	.384	6
2006	OAKLAND	.249	124	441	64	110	25	1	11	52	4	7	8	40	76	4	0	.385	.319	2
	Sacramento	.167	4	12	1	2	0	0	0	2	0	0	0	4	2	0	0	.167	.375	0
2007	OAKLAND	.276	150	583	84	161	33	3	19	76	2	3	10	44	94	9	4	.441	.336	5
2008	OAKLAND	.233	117	442	55	103	20	3	12	41	5	2	5	53	65	14	2	.373	.321	4
2009	OAKLAND	.263	105	377	52	99	23	0	10	61	3	5	2	23	54	10	3	.403	.305	5
	Stockton	.000	2	4	0	0	0	0	0	0	0	0	0	1	1	0	0	.000	.200	0
	Sacramento	.182	8	33	2	6	1	0	0	3	0	0	0	0	2	0	0	.212	.182	0
2010	OAKLAND	.291	124	436	45	127	24	0	5	49	3	5	8	40	56	7	6	.381	.358	3
	Stockton	.200	2	5	0	1	0	0	0	1	0	1	0	1	0	0	0	.200	.286	0
	Sacramento	.250	1	4	0	1	0	0	0	0	0	0	0	0	1	0	0	.250	.250	0
ML To	tals	.268	994	3611	512	968	193	21	85	418	38	30	48	336	544	55	22	.404	.336	50

CAREER TRANSACTIONS

1999 — Selected by the Kansas City Royals organization in the 9th round of the free agent draft, June 2. 2001 — Traded to Oakland with Johnny Damon and cash as part of a three-team seven-player deal in which the A's traded Ben Grieve and cash to Tampa Bay and A.J. Hinch, Angel Berroa and cash to Kansas City; Tampa Bay traded Roberto

Hernandez to Kansas City and Cory Lidle to Oakland, January 8. **2004** — On disabled list, March 26 to October 20. **2006** — On disabled list, May 31 to June 30; included rehabilitation assignment to Sacramento, June 26 to 30. **2008** — On disabled list, September 21 to November 14. **2009** — On disabled list, April 29 to June 27; included rehabilitation assignment to Stockton, June 15 to 17, and Sacramento, June 18 to 27. **2010** — On disabled list, April 21 to May 21; included rehabilitation assignments to Stockton, May 18 to 20, and Sacramento, May 21.

					D	IVIS	ION	SE	RIE	S RI	ECO	RD								
Year	Club/Opp.	AVG.	G	AB	R	Н	2B	3B	HR	RBI	SH	SF	HP	ВВ	SO	SB	CS	SLG	OBP	Е
2002	OAK vs. MIN	.368	5	19	1	7	2	0	1	4	0	0	0	1	2	0	0	.632	.400	1
2003	OAK vs. BOS	.118	5	17	2	2	0	0	0	0	0	0	1	4	7	0	0	.118	.318	1
2006	OAK vs. MIN	.286	2	7	0	2	0	0	0	0	0	0	0	0	2	0	0	.286	.286	0
Totals	3	.256	12	43	3	11	2	0	1	4	0	0	1	5	11	0	0	.372	.347	2

A'S CONTRACT STATUS

Through 2011 (36): RHP Andrew Bailey, IF Daric Barton, LHP Jerry Blevins, LHP Dallas Braden, LHP Craig Breslow, RHP Trevor Cahill, IF Adrian Cardenas, OF Chris Carter, LHP Bobby Cramer, OF Coco Crisp, OF David DeJesus, RHP Fautino De Los Santos, RHP Joey Devine, C Josh Donaldson, IF Sean Doolittle, IF Mark Ellis, LHP Pedro Figueroa, LHP Gio Gonzalez, RHP Rich Harden, OF Conor Jackson, IF Kevin Kouzmanoff, RHP Trystan Magnuson, OF/DH Hideki Matsui, RHP Brandon McCarthy, RHP Guillermo Moscoso, LHP Josh Outman, IF Cliff Pennington, C Landon Powell, IF Adam Rosales, RHP Tyson Ross, IF Eric Sogard, OF Ryan Sweeney, OF Michael Taylor, OF Josh Willingham, RHP Michael Wuertz (includes club option for 2012), RHP Brad Ziegler.

Through 2012 (2): RHP Grant Balfour (includes club options for 2013), LHP Brian Fuentes (includes club option for 2013). Through 2013 (2): LHP Brett Anderson (includes club options for 2014 and 2015), C Kurt Suzuki (includes club option for 2014.

		V	3. 1	ſΗE	AMERICAN	I LE	AGU	E			В	BALLP	ARK	BR	EAKI	DOV	۷N	
2010					CAREER									AVG.	AB	Н	HR	RBI
AVG.			HRI		vs. TEAM	AVG.	AB	<u>H</u>		RBI	Angel Sta			.260	246	64	6	27
.273	22	6	0	2	Baltimore	.292	161	47	8	27	AT&T Pa			.296	54	16	1	2
.367 .138	30 29	11 4	0	7 2	Boston Chicago	.310 .194	226 191	70 37	5 4	31 23	Ballpark i Busch St		on	.348	221 8	77 2	5 0	27 1
.222	18	4	0	3	Cleveland	.302	205	62	6	29	Camden			.283	99	28	4	18
.600	10	6	1	4	Detroit	.239	213	51	10	28	Chase Fi			.300	10	3	2	4
.393	28	11	0	2	Kansas City	.280	207	58	3	30	Cinergy F	ield		.100	10	1	0	1
.317	60	19	0	6	Los Angeles	.241	473	114	11	44	Comerica			.237	97	23	4	14
.294	34	10	1	4	Minnesota	.255	208	53	7	18	Fenway F			.326	129	42	1	16
.240	25 0	6 0	0	0	New York Oakland	.247	190 0	47 0	1	16 0	Kauffmar Metrodor		1	.295 .198	95 91	28 18	3	18 6
.393	56	22	1	9	Seattle	.277	408	113	7	51	Minute M			.357	14	5	0	4
.250	12	3	0	2	Tampa Bay	.313	176	55	5	16	Oakland				1741	447	45	205
.217	46	10	1	2	Texas	.300	426	128	9	52	Old Yank	ee Stadio	um	.235	68	16	0	5
.167	12	2	0	1	Toronto	.228	193	44	1	14	PNC Par			.267	15	4	0	0
											Progress			.287	108	31	2	14
		V	S.	ТН	E NATIONAL	. LEA	AGU	Ξ			RFK Stac Rogers C			.667 .277	3 94	2 26	0	0 6
2010					CAREER						Safeco F			.292	209	61	4	28
AVG.			<u>HR I</u>		vs. TEAM	AVG.	AB	<u>H</u>		RBI	Shea Sta			.250	12	3	0	0
_	0	0	0	0	Arizona	.316	19	6	2	6 0	Sun Life	Stadium		.500	6	3	0	0
.385	13	0 5	1	0 2	Atlanta Chicago	.167 .385	18 13	3 5	0	2	Target Fi			.318	22	7	1	3
.200	10	2	0	0	Cincinnati	.267	30	8	1	4	Tokyo Do			.143	7	1	1	1
_	0	0	0	0	Colorado	.250	4	1	0	0	Tropicana Turner Fi			.309 .167	94 12	29 2	1	5 0
_	0	0	0	0	Florida	.368	19	7	0	0	U.S. Cell		ł	.146	89	13	1	5
_	0	0	0	0	Houston	.286	21	6	0	5	Veterans			.111	9	1	0	0
_	0	0	0	0	Los Angeles Milwaukee	.500	0 14	0 7	0	0 4	Wrigley F	ield		.385	13	5	1	2
_	0	0	0	0	New York	.313	16	5	0	2	Yankee S	Stadium		.286	35	10	1	6
_	0	0	0	0	Philadelphia	.063	16	1	0	0			NI) I G		A = 10=	-100		
.200	10	2	0	2	Pittsburgh	.240	25	6	0	2		FIEL	DING	5 1/	AHS	IICS		
.250	8	2	0	1	St. Louis	.200	20	4	1	4	First Bas							
	0	0	0	0	San Diego	_	0	0	0	0	YEAR	PCT.	G	PO	<u>A</u> 0	<u>E</u> _	TC	DP
.154	13 0	2	0	0	San Francisco Washington	.234	107 12	25 5	3	9	2005 2006	1.000 1.000	2	3 1	0	0	3 1	0
	O	U	·	Ü	washington	.711	12	0	U		Totals	1.000	3	4	0	0	4	<u>_</u>
			M	INC	THLY BREAK	(DO	WN											
2010					CAREER						Second		_			_		-
AVG.	AB	Н	HRI	RBI	by MONTH	AVG.	AB	Н	HR	RBI	YEAR 2002	.978	G 85	PO 170	A 232	<u>E</u>	TC 411	<u>DP</u> 48
_	0	0	0	0	March	.143	7	1	1	1	2002	.982	153	324	455	14	793	95
.323	31	10	0	3	April	.256	528	135	8	66	2005	.989	115	203	333	6	542	82
.269 .277	26 94	7 26	1	5 10	May June	.234	415	97 146	6 15	26 62	2006	.997	123	273	357	2	632	91
.221	94 77	17	0	8	July	.203		166	14	71	2007	.994	150	302	499	5	806	104
.217	92	20	1	8	August	.273		208	23	96	2008	.993	115	228	336	4	568	88
.413	104	43	1	11	September	.314		206	17	91	2009 2010	.990 .995	105 116	197 218	285 328	5 3	487 549	68 77
.333	12	4	1	4	October	.214	42	9	1	5	Totals	.990		1915			4788	653
			В	A T-	ING BREAK	'DOI	A/NI											
			В	AII		וטעו	VIN				Third Ba		_			_		
2010					CAREER	****					YEAR	PCT.	<u>G</u>	PO 7	A	<u>E</u> 2	TC 27	DP
AVG.		<u>H</u> 54		15			1748		HR	206	2002 Totals	.926 . 926	7 7	7 7	18 18	2	27	0
.263 .316	205	73		34	Home Road		1863			212	iotais	.520	•	•	10	-		٠
.326	135	44		21	Day		1211			143	Shortsto	р						
.276	301	83	2	28	Night		2400			275	YEAR	PCT.	G	PO	Α	E	TC	DP
	180	50		22	Pre-ASG		1703			177	2002	1.000	8	3	13	0	16	4
.301	256	77		27	Post-ASG		1908			241	2005 Totals	1.000 1.000	7 15	6 9	15 28	0	21 37	<u>4</u> 8
.330 .279	106 330	35 92		14 35	vs. LHP vs. RHP		889 2722			114 304	iolais	1.000	13	9	20	U	31	0
.339	118	40		42	RISP	.283	881			324								
.357	14	5		10	Bases Loaded	.311	106	33	3	85								
.000	2	0	0	1	Pinch Hitter	.000	9	0	0	1								
.231	26	6	0	2	Designated Hitte	r .222	27	6	0	2								

ELLIS' CAREER BESTS

Hits: 5, August 10, 2009 at Baltimore; 4 (eight times), last: July 28, 2009 at Boston

Home Runs: 2 (twice), June 17, 2008 at Arizona; July 23, 2007 at Los Angeles (AL)

Runs Batted In: 5 (four times), May 18, 2007 vs. San Francisco; April 4, 2007 at Seattle; July 14, 2006 at Boston; September 21, 2003 vs. Seattle

Stolen Bases: 2, April 9, 2008 at Toronto

Hitting Streak: 13 (twice), last: September 21, 2010 to present

Hitless Streak (At Bats): 18, March 25 to April 5, 2008

Grand Slams: 3, June 8, 2008 vs. Los Angeles (AL) (Bootcheck); May 18, 2007 vs. San Francisco (Kline); September 21, 2003

vs. Seattle (Sasaki).

Pinch-Hit Home Runs: None. Inside-The-Park Home Runs: None.

Game Ending Home Runs: 3, August 16, 2009 vs. Chicago (AL) (Bobby Jenks); June 8, 2008 vs. Los Angeles (AL) (Bootcheck);

May 7, 2008 vs. Baltimore (Cormier).

Lead Off Home Runs: 3, August 18, 2008 at Minnesota (Blackburn); August 24, 2005 at Detroit (Bonderman); April 25, 2003 vs. Cleveland (Davis).

PEDRO FIGUEROA


LEFT-HANDED PITCHER

Height/Weight: 6-0 / 214 Bats/Throws: Left / Left Birthdate: November 23, 1985 Opening Day Age: 25

Birthplace/Resides: Santo Domingo, Dominican Republic / Santo

Domingo, Dominican Republic **Major League Service:** None

Obtained: Signed as a non-drafted free agent, November 20, 2003 **Contract Status:** First year of a one-year contract through 2011.



CAREER HIGHLIGHTS

The Dominican Republic native signed with the A's three days before his 18th birthday and has a 25-27 record and a 3.96 ERA (207 er in 470.1 ip) in 114 games, 76 starts, in seven professional seasons...has 407 strikeouts and 193 walks in 470.1 innings...has yielded just 28 home runs, or one per 16.8 innings... pitched for short-season teams his first five seasons before combining for a 13-6 record and a 3.38 ERA in 27 starts with Single-A Stockton and Kane County in 2009 to earn A's Organizational Pitcher of the Year honors...tied for the Northwest League lead in strikeouts (77) at Vancouver in 2008.

2010 HIGHLIGHTS

Made his Double-A debut with Midland and went 1-6 with a 5.30 ERA in 13 starts before an elbow injury ended his season in mid-June...matched his career-high in losses...was also charged with a career-high five balks, which led the Texas League...opponents hit .295, including .196 (18 for 92) by left-handed hitters and .342 (66 for 193) by right-handers...yielded five of his six home runs to righties...five of the home runs he surrendered were solo shots...allowed a .350 average with runners in scoring position and two outs...was 0-4 with a 6.57 ERA in seven starts at home and 1-2 with a 3.93 ERA in six starts on the road...posted a 3.27 ERA in four starts in April but then had a 6.00 ERA in six starts in May and a 6.61 ERA in three starts in June...compiled a 7.62 ERA and .333 opponents batting average in the first inning...did not commit an error in 26 total chances in his 13 starts, including five putouts and 21 assists... the Rockhounds were 5-8 (.385) in his starting assignments...tossed six or more innings in seven of his 13 starts, allowed two runs or fewer six times and walked two batters or fewer eight times.

MIDLAND: Went 1-1 with a 2.78 ERA and .231 opponents batting average over his first six starts through May 7...allowed just one run in 6.0 innings in back-to-back starts April 16 and 22 but had a loss and a no decision in those two outings...his lone win came May 2 at San Antonio when he struck out a season-high seven in a season-high 7.2 innings...also tossed a season high 104 pitches in that game... charged with his second loss of the season May 13 against San Antonio, which began a season-ending five-game losing streak...posted a 7.82 ERA and allowed a .351 batting average over that seven-start stretch...yielded a season-high seven runs in 3.1 innings in an 8-4 loss to Frisco May 18...walked a season-high five batters in 4.0 innings, May 23 at Corpus Christi...allowed a season high 10 hits in 4.2 innings against Corpus Christi, June 10...was placed on the disabled list June 16 with a left elbow strain and missed the remainder of the season

CAREER

2009—Was named the A's Organizational Pitcher of the Year after combining for a 13-6 record and a 3.38 ERA in 27 starts with both of the A's Single-A affiliates...began the season at Kane County of the Midwest League and went 10-2 with a 3.23 ERA in 16 starts before he was promoted to Stockton of the California League July 10...posted a 3-4 record and a 3.56 ERA in 11 starts with the Ports...tied for seventh among all Single-A pitchers in wins and walks (66)...ranked second in the A's organization in wins, third in strikeouts (145), tied for third in innings pitched (152.0) and fourth in ERA...allowed a .260 opponents batting average, including .256 against right-handed hitters and .271 against left-handers... opponents hit .220 with runners in scoring position...yielded nine home runs in 152.0 innings (0.53 per nine innings) and eight of those were solo shots...combined for a 7-2 record and a 1.99 ERA in 11 starts in his home ballparks and was 6-4 with a 4.50 ERA in 16 starts on the road...his teams were 18-9 (.667) in his starting assignments...tossed six or more innings in 16 of his 27 starts, allowed two runs or fewer 18 times and walked two batters 17 times...led Kane County in wins despite his promotion to Stockton

with eight weeks remaining...the Cougars were 13-3 in his starting assignments...tossed 7.0 shutout innings and struck out a season high nine without walking a batter April 24 at Burlington...finished the Kane County portion of his campaign by winning each of his final six starts...had a 1.46 ERA and .232 opponents batting average over that stretch...tossed 6.0 scoreless innings while matching his season high with nine strikeouts June 25 at Quad Cities...allowed just one hit and one walk...extended his minor league winning streak to seven games by tossing 7.0 shutout innings in his Stockton debut July 11 against Bakersfield (2 h, 2 bb, 7 so)...went 7-0 with a 1.23 ERA during the winning streak, which ran from June 7 to July 11...the streak came to an end in his second start with the Ports when he allowed a season high 10 runs on a season high 12 hits in 3.2 innings at Lake Elsinore July 17...combined on a five-hit shutout against Lake Elsinore Aug. 6 (5 h, 1 bb, 8 so)...that start earned him California League Pitcher of the Week honors for the week of Aug. 3-10...allowed one run or less in five consecutive starts from Aug. 6 to 28 (0.57 ERA)...however, had just one decision, the win against Lake Elsinore...tossed a season high 7.1 innings Aug. 18 against Modesto...matched his season high with nine strikeouts in his final start, Sept. 3 against Bakersfield...was rated as the seventh best prospect in the California League and the A's fifth best prospect by *Baseball America* following the season.

2008—Returned to Vancouver for the second consecutive season and was 2-5 with a 3.93 ERA in 15 games, all starts...it was the first time in his career he was used exclusively as a starting pitcher...tied for the Northwest League lead with 77 strikeouts and his 10.09 strikeouts per nine innings were the best in the NL and ninth best in all short-season leagues...also tied for the NL lead in balks (4) and had the third lowest opponents batting average among starters (.238)...tied for the Canadians team lead in strikeouts...allowed just three home runs in 68.2 innings...his opponents batting average included a .236 mark against left-handed hitters and .239 against right-handers...went 0-4 with a 4.57 ERA over his first 11 starts before posting his first win Aug. 15 against Boise when he allowed a run on five hits in 6.0 innings...allowed one run or less in three of his final four starts and was named Northwest League Pitcher of the Week for the week of Aug. 25-Sept. 1 after going 1-0 with a 0.00 ERA in two starts (13.0 in, 7 h, 1 r, 1 bb, 19 so)...struck out a season high 10 and combined on a three-hit shutout in his final start Aug. 30 against Eugene but had a no decision...allowed just one of the hits in a season high 7.0 innings...pitched for Licey in the Dominican Winter League following the season and posted a 16.87 ERA in five relief appearances.

2007—Was 2-2 with a save and a 4.30 ERA in 17 games, seven starts, for Vancouver...yielded just two home runs in 44.0 innings...walked 31 and struck out 35...allowed a .252 opponents batting average, which broke down to .250 by left-handed hitters and .252 by right-handers...opponents hit .195 with runners on base...posted a 1-1 record, a 4.56 ERA and .271 opponents batting average in his seven starts and was 1-1 with a 3.93 ERA and .224 opponents average in 10 relief appearances...was 2-1 with a 2.25 ERA in eight games and home...picked up the win in his first start when he combined on a seven-hit shutout June 22 against Tri-City (6.0 ip, 4 h, 4 bb, 1 so)...tossed 4.0 hitless innings for the save Aug. 5 against Yakima.

2006—Made one start for the A's affiliate in the Dominican Summer League, a win June 10 against the Phillies, before he was transferred to the Arizona Rookie League June 13...went 1-6 with a 6.07 ERA in 13 games, eight starts...combined for a 2-6 record and a 5.88 ERA...allowed a .311 opponents batting average, including .303 by right-handed hitters and .333 by left-handers...his average dropped to .290 with runners in scoring position...allowed 1 of 6 (16.7%) inherited runners to score in relief.

2005—Pitched for the A's Dominican Summer League team for the second consecutive season and went 3-0 with a save and a 2.27 ERA in 13 games, three starts...did not allow a home run in 35.2 innings and held opponents to a .215 batting average.

2004—Made his professional debut with the A's affiliate in the Dominican Summer League and was 2-2 with one save and a 2.90 ERA in 15 games, including two starts...struck out 40 and walked just 11 for a strikeout to walk ratio of 3.64 to 1...opponents hit .261.

PERSONAL/MISCELLANEOUS

Pedro Jose Figueroa (Vizcaino)...was originally signed by Juan Carlos De La Cruz.

					L	IFE	TIME	E PI	ГСН	ING F	RECO	DRD)							
Year	Club	W	L	ERA	G	GS	CG :	SHO	sv	IP	Н	R	ER	HR	НВ	ВВ	IBB	so	WP	BK
2004	DSL A's-2	2	2	2.90	15	2	0	0	1	49.2	52	21	16	3	3	11	0	40	7	2
2005	DSL A's-2	3	0	2.27	13	3	0	0	1	35.2	29	14	9	0	3	12	0	25	3	0
2006	DSL A's-1	1	0	4.50	1	1	0	0	0	6.0	5	3	3	1	1	1	0	1	0	0
	AZL A's	1	6	6.07	13	8	0	0	0	43.0	59	39	29	4	4	11	0	27	2	0
2007	Vancouver	2	2	4.30	17	7	0	0	1	44.0	41	26	21	2	4	31	1	35	4	2
2008	Vancouver	2	5	3.93	15	15	0	0	0	68.2	62	37	30	3	3	32	0	77	3	4
2009	Kane County	10	2	3.23	16	16	0	0	0	86.1	89	37	31	6	4	31	0	78	6	2
	Stockton	3	4	3.56	11	11	0	0	0	65.2	62	27	26	3	1	35	1	67	4	0
2010	Midland	1	6	5.30	13	13	0	0	0	71.1	84	45	42	6	2	29	1	57	4	5

CAREER TRANSACTIONS

2003 — Signed by the Oakland Athletics organization as a non-drafted free agent, November 20.

BRIAN FUENTES

LEFT-HANDED PITCHER

Height/Weight: 6-4 / 230 Bats/Throws: Left / Left Birthdate: August 9, 1975 Opening Day Age: 35 Birthplace/Resides: Merced, California / Merced, California

Major League Service: 8 years, 125 days

Obtained: Signed as a free agent, January 19, 2011

Contract Status: First year of a two-year contract through 2012 with a

club option for 2013.



CAREER HIGHLIGHTS

Has saved 187 games in 551 appearance over 10 seasons with Seattle (2001), Colorado (2002-08), Los Angeles (2009-10) and Minnesota (2010)...183 of those saves have come since 2005, which is eighth most in the majors over that span...they are the most among left-handed relievers...his 187 career saves are second most among active left-handers to Billy Wagner (422)...is a four-time All-Star as he was named to the National League squad in three consecutive seasons from 2005 to 2007 with Colorado and the American League team in 2009 with Los Angeles...led the majors with 48 saves in 2009 with Los Angeles...saved 115 games with Colorado from 2002-08, which is a Rockies' franchise record...pitched for Team USA in the 2006 World Baseball Classic.

2010 HIGHLIGHTS

Started the season as the closer with Los Angeles (AL) but finished it in a set-up role with Minnesota following a late August trade...combined for a 4-1 record, 24 saves and a 2.81 ERA in 48 relief appearances...allowed a .181 opponents batting average, which ranked fifth lowest among American League relievers...it was his lowest mark since posting a .171 opponents average in 10 games in his rookie season of 2001...issued 20 walks for a .273 opponents on-base percentage, which is a career low...first batters faced hit .122, which was fifth lowest in the AL...now has a .202 (99 for 489) average against first batters in his career, which ranks fifth best among active pitchers...his opponents batting average broke down to .128 (6 for 47) against left-handed hitters and .202 (25 for 124) against right-handers...allowed just one extra base hit to lefties (double) for a .149 slugging percentage...righties slugged .403...posted a 4.26 ERA and .219 opponents batting average in 26 outings before the All-Star Break, a 1.19 ERA and .133 opponents average in 22 appearances after the break...converted 24 of 28 (85.7%) save opportunities and allowed 1 of 3 (33.3%) inherited runners to score...compiled a 0.90 ERA in 10 outings on no days rest...yielded a .144 average with the bases empty, .239 with runners on... did not allow a run and converted all 10 of his save opportunities in 15 outings against AL West teams (14.0 ip, 2 h, 2 bb, 15 so).

LOS ANGELES: Started the season on the Angels' roster as the closer...made his first appearance Opening Day, April 5 vs. Minnesota, saving the game with a scoreless ninth inning...was placed on the disabled list the next day with a strained muscle in his back...made one rehab start with Single-A Rancho Cucamonga (1.0 ip, 1 so) before he was reinstated April 21...suffered the loss with a blown save that day against Detroit, allowing two runs in 0.2 innings...earned his first win April 28 vs. Cleveland, tossing 1.0 scoreless inning...was the winner in two consecutive appearances, May 26 vs. Toronto and May 29 vs. Seattle...converted nine straight save opportunities from June 3 to July 1...eight of the saves were scoreless appearances...allowed just one earned run over a 20-game stretch from June 22 to Aug. 21 (20.0 ip, 0.45 ERA), including 12 consecutive scoreless appearances from June 22-July 25 (12.0 ip)...converted eight consecutive save opportunities, July 9 to Aug. 10 before being traded to Minnesota for a player to be named later, Aug. 27...ranked 10th in the AL in saves at the time of the trade.

MINNESOTA: Earned a one-out save in his first appearance with the Twins Aug. 28 at Seattle, striking out his only batter, Russell Branyan...appeared in five games for the Twins (4.1 ip) before allowing his first hit, Sept. 22 vs. Cleveland...pitched a season-high 2.0 innings Sept. 25 at Detroit...the 2.0 innings tied a career-high, last done July 27, 2006 (with Colorado)...allowed just three earned runs in his final 30 appearances (30.2 ip) after June 21 for an ERA of 0.88...held opponents to a .139 batting average in that span with no home runs...did not allow a run while with the Twins in nine appearances (9.2 ip) with

just three hits allowed...Minnesota went 8-1 in games in which he appeared...did not allow a run in two American League Division Series appearances against New York (2.2 ip, 1 h, 2 so).

CAREER

2009—In first season as an Angel, was 1-5 with 48 saves (55 chances) and a 3.93 ERA in 65 games... the saves led the Majors and ranked second most in Angels' history... became just the second left-hander in Major League history to have a 30-save season in both leagues (Randy Myers)...set an American League record for most saves by a pitcher in his first season with a team...broke the mark of 45 set by Joe Borowski (Cleveland, 2007)...made his Angels' debut, April 6 vs. Oakland, earning the save with a perfect ninth...tossed 17.0 consecutive scoreless innings from June 4 to July 23, posting a 1-0 record with 17 saves during that span...was named to his fourth All-Star team, his first for the AL squad, but did not make an appearance...recorded his 500th career strikeout, June 4 at Toronto...appeared in five post-season games, converting 3 of 4 save opportunities...tossed 1.2 scoreless innings while registering two saves in the Division Series vs. Boston...in the League Championship Series vs. New York, appeared in three games, posting a 3.00 ERA with one save in two chances...blew his first save opportunity, giving up a solo home run to Alex Rodriguez in the 11th inning of Game 2.

2008—Reemerged as the Rockies closer and went 1-5 with 30 saves and a 2.73 ERA...tied for sixth among National League relievers in saves...finished the season as the Rox all-time franchise leader in saves (115)...converted each of his last 17 save opportunities...went 24-for-his-last 25 in save opportunities and was 30-for-34 in saves overall...his 88.2 save percentage tied for second in the NL...struck out 54 of the final 118 batters he faced from July 3 through the end of the season...his strikeouts per nine innings rate (15.85) led all MLB pitchers in that span (min. 20 ip)...overall, averaged 11.78 strikeouts per nine innings, the third-best mark among NL relievers...finished the season as the Rockies' all-time leader in strikeouts by a reliever (470)...retired 23 consecutive batters from July 3-23, a new franchise record...was unscored upon in 56 of 67 games...allowed just five earned runs in the second half (1.75 ERA) after allowing 17 runs, 14 earned, prior to the All-Star Break...limited left-handed hitters to a .184 batting average...notched his 100th career save July 17 vs. Pittsburgh, striking out the side...recorded his 103rd career save July 30 at Pittsburgh, becoming the Rockies' all-time franchise saves leader... passed Jose Jimenez (102 saves from 2000-03).

2007—Started the season as Colorado's closer, but by season's end was pitching primarily in the eighth inning...went 3-5 with a 3.08 ERA in 64 relief appearances, converting 20 of 27 save opportunities... named to the National League All-Star team for the third straight season, but was replaced on the roster due to a mild lat strain...held opposing batters to a .206 average, including .204 by lefties and .207 by righties...compiled a 3-1 record with a 1.72 ERA in 32 outings at home...retired 19 consecutive batters over a seven-game span from April 9-22...recorded 11 May saves, which tied for the major league lead and set a franchise record for any single month...posted a 0.81 ERA in 23 games from April 29-June 21...placed on the 15-day disabled list July 13 retroactive to July 4 with a mild strain of his left latissimus dorsi muscle (left lat)...made one rehab appearance with Asheville July 17 and two with Colorado Springs Aug. 10 and 12...reinstated Aug. 14 and pitched 0.2 inning that night at San Diego, allowing one hit, one walk, and two strikeouts...after returning from the DL, posted a 1.52 ERA in his final 24 games...appeared in 10 of 11 postseason contests and was 1-0 with a 6.52 ERA...did not allow a run over his first six contests, but was charged with seven runs in 4.1 innings over his next four outings... appeared in all four NLCS contests vs. Arizona...did not allow a run in his first three games, but gave up a three-run home run to Chris Snyder in his final appearance Oct. 15...made three outings during the Fall Classic and combined to allow four runs in 3.2 frames...made his World Series debut in Game 2, Oct. 25 at Fenway Park, tossing 2.0 scoreless innings while allowing just one hit.

2006—In his first full season as a closer with Colorado, posted his second consecutive 30-save campaign, ranking seventh in the league in that category...went 3-4 with a 3.44 ERA in 66 relief appearances, converting 30 of 36 save opportunities...became the first pitcher in franchise history with multiple 30-save seasons...selected to the All-Star Game roster for the second consecutive season, making his first career All-Star appearance with a scoreless sixth inning July 11 in Pittsburgh...became just the second Rockies pitcher to appear in the Midsummer Classic, joining Mike Hampton (2001)...had 73 strikeouts, which tied for eighth-most among National League relievers...opposing batters hit just .209, which ranked fifth lowest...was a member of Team USA in the World Baseball Classic, posting three strikeouts in 2.1 innings...beginning July 22, had a 2.17 ERA over his final 29 outings, converting 14

of 16 save chances...combined with Jason Jennings and Tom Martin on the first one-hitter in Rockies franchise history June 20 vs. Oakland...was selected to pitch for a team of MLB players touring Japan from Nov. 2-8, making two appearances...tossed a shutout ninth inning to save MLB's 8-6 win Nov. 4 in Tokyo...blew the save in his final game Nov. 8 in Fukuoka, allowing one run on three hits in 0.2 innings.

2005—Spent the season in the Rockies' bullpen, emerging as one of the National League's top closers after being moved to that role in mid-May...was the team's lone All-Star representative...was selected to the National League team in his first career appearance on an All-Star roster for the July 12 game in Detroit...did not appear in the game, but became the first reliever in franchise history to be selected to the NL roster...went 2-5 with a 2.91 ERA in 78 relief appearances...finished the year with 31 saves, which was ninth-most in the NL...was successful in 31 of 34 (91.2%) save opportunities, which ranked sixth in the majors...converted each of his final 17 save chances beginning July 25, setting a single season franchise record...led the Rockies with 78 appearances, which tied for fourth-most in the NL...had 91 strikeouts, which was the second-highest total among NL relievers...opposing batters hit just .218... established career highs in games and strikeouts...lefties hit just .167...from May 1-July 9, his last outing prior to the All-Star break, compiled a 1.72 ERA over 31 appearances.

2004—Missed 62 games with a strained back muscle and landed on the disabled list for the first time in his major league career, June 7 to Aug. 14...when healthy, was used primarily in late situations, never making an appearance before the seventh inning...41 of his 47 appearances came in the eighth inning or beyond...finished with the highest ERA (5.64) of his professional career but still had 48 strikeouts in 44.2 innings...retired 35 of 47 first batters faced (.745)...made Colorado's Opening Day roster for the second straight year and began the season by pitching scoreless baseball in 14 of his first 16 appearances, allowing just 17 baserunners while holding the opposition to a .183 average...was especially tough on left-handed batters before the back injury, holding them to a .143 clip throughout April and May...after a rehab stint at Triple-A Colorado Springs from Aug. 3-14, returned to the Rockies and made four appearances in his first week back.

2003—Led the Rockies' staff in ERA (2.75), opponents average (.231) and relief innings (75.1) and tied for the team lead in appearances (75)...the opposition hit just .205 with runners on base...totaled 82 strikeouts in 75.1 innings (9.8 per nine innings)...beginning July 1, took the mound from eighth inning on in 34 of his final 39 appearances...was 4-for-6 in save opportunities...posted a 2.40 ERA and three saves at Coors Field while allowing just two home runs...held right-handed batters to a .227 average and left-handers to a .238 mark with only one home run...retired 52 of 75 first batters faced (.693) and stranded 76% of his inherited runners (31 of 41)...was on his first Opening Day roster and was with the club all season...had at least one strikeout in 13 straight appearances from April 23-May 26, during which he posted 21 strikeouts in 13.0 innings...was named "co-closers" in late June...notched his first Major League save July 2 vs. Arizona...did not allow a run during the entire month of August, covering 13 games and 13.0 innings.

2002—Split time between Triple-A Colorado Springs and the Rockies...with Colorado, he retired 20 of 31 first batters faced...allowed 6 of 16 (37.5%) inherited runners to score...limited righties to a .155 average but lefties hit .381...opened the season at Colorado Springs, appearing in 21 games before being recalled May 29...after three games with the Rockies, was optioned to Colorado Springs June 5... recalled just two days later June 7 to replace an injured Kent Mercker...saw action in four interleague contests before again being optioned back to Triple-A June 18...called up for the third time July 5 and was sent down after seven appearances, July 30...recalled for the fourth and final time Aug. 23 and was stellar the rest of the year...from Aug. 23 to Sept. 26, yielded just three earned runs in 16.2 innings (1.62 ERA)...posted an 8.0-inning scoreless streak, Sept. 17-22, covering six appearances with 12 strike-outs...tied a club record by recording five consecutive strikeouts Sept. 21 vs. Arizona.

2001—Spent most of season at Triple-A Tacoma but had two stints at the major league level with Seattle...made the transition from starter to a reliever...recalled from Tacoma May 31 and made his Major League debut June 2 vs. Tampa Bay in relief (0.2 ip)...made three more relief appearances, earning his first win June 12 at Colorado...optioned to Tacoma June 15 and recalled June 23...after six more games with the Mariners, was optioned to Tacoma July 20, where he remained for the rest of the year...went on

the Rainiers' disabled list with a left shoulder strain Aug. 26 and was reinstated Sept. 17...at Triple-A, had 70 strikeouts in 52.0 innings (12.11 strikeouts per nine innings).

2000—Remained at Double-A New Haven for the second straight year...led Eastern League starters with 9.80 strikeouts per nine innings...was second in the league with 152 strikeouts...also tied for third in losses (12) and tied for fifth in walks (70)...tossed a two-hitter Aug. 3 at Akron, his lone career complete game...helped the Ravens win the Eastern League title, going 2-0 with a 2.45 ERA in a pair of postseason starts (11.0 ip, 8 h, 3 r, 3 er, 4 bb, 17 so).

1999—Spent the entire season with New Haven...recorded a season-high 10 strikeouts April 21 at Trenton (6.0 ip)...won back-to-back starts, April 21 at Trenton and April 27 at New Britain...was on the disabled list, June 9-Aug. 21...his only relief appearance was his first outing off the DL.

1998—Began the year on the disabled list (April 2-20) with left shoulder tendinitis...rebounded to start 22 games for Single-A Lancaster with two relief appearances...finished second in the California League in walks (81) and third in strikeouts per nine innings among starters (10.56)...had 12 strikeouts in three separate starts, May 16 vs. High Desert, July 7 vs. Visalia and Aug. 19 vs. San Bernardino.

1997—Started 22 games with Wisconsin...had 153 strikeouts in 118.2 innings...beat Quad City 1-0 July 28, posting 12 strikeouts in 8.0 innings...retired the first 12 batters and had faced the minimum 20 hitters before allowing a single with two outs in the seventh inning...it was the only hit he yielded.

1996—Spent his first professional season with Everett...recorded 26 strikeouts in 26.2 innings pitched.

PERSONAL/MISCELLANEOUS

Brian Christopher Fuentes was originally signed by Mariners' scout Rodney Davis...graduated from Merced Junior College in 1996 where he was a two-time all-league performer...played for the United States in the inaugural World Baseball Classic in 2006...was given the nickname "Tito" by his high school baseball coach...married, Barbara...has four children: Giovanni, Benicio & Gabriella (twins), and Farrah.

					-	155	T184	E DI	TOL	IINO F) F O	0 D E								
						IFE	I IIVI	E PI	ICH	IING F	KEC	UKL)							
Year	Club	W	L	ERA	G	GS	CG	SHO	SV	IP	Н	R	ER	HR	НВ	BB	IBB	SO	WP	BK
1996	Everett	0	1	4.39	13	2	0	0	0	26.2	23	14	13	2	0	13	0	26	5	0
1997	Wisconsin	6	7	3.56	22	22	0	0	0	118.2	84	52	47	6	8	59	0	153	11	3
1998	Lancaster	7	7	4.17	24	22	0	0	0	118.2	121	73	55	8	9	81	0	137	14	2
1999	New Haven	3	3	4.95	15	14	0	0	0	60.0	53	36	33	5	11	46	0	66	1	1
2000	New Haven	7	12	4.51	26	26	1	0	0	139.2	127	80	70	7	13	70	0	152	14	0
2001	Tacoma	3	2	2.94	35	0	0	0	6	52.0	35	19	17	4	6	25	0	70	3	0
	SEATTLE	1	1	4.63	10	0	0	0	0	11.2	6	6	6	2	3	8	0	10	1	0
2002	Colorado Springs	3	3	3.70	41	0	0	0	1	48.2	44	25	20	0	4	32	1	61	3	2
	COLORADO	2	0	4.73	31	0	0	0	0	26.2	25	14	14	4	3	13	0	38	1	0
2003	COLORADO	3	3	2.75	75	0	0	0	4	75.1	64	24	23	7	6	34	2	82	2	1
2004	COLORADO	2	4	5.64	47	0	0	0	0	44.2	46	30	28	5	4	19	6	48	3	0
	Colorado Springs	0	0	0.00	5	5	0	0	0	5.0	1	0	0	0	0	3	0	6	0	0
2005	COLORADO	2	5	2.91	78	0	0	0	31	74.1	59	25	24	6	10	34	4	91	8	0
2006	COLORADO	3	4	3.44	66	0	0	0	30	65.1	50	25	25	8	6	26	4	73	6	0
2007	COLORADO	3	5	3.08	64	0	0	0	20	61.1	46	26	21	6	7	23	0	56	2	0
	Asheville	0	0	0.00	1	0	0	0	0	1.0	0	0	0	0	0	0	0	2	0	0
	Colorado Springs	0	0	0.00	2	1	0	0	0	2.0	2	0	0	0	0	0	0	2	0	0
2008	COLORADO	1	5	2.73	67	0	0	0	30	62.2	47	22	19	3	1	22	1	82	1	0
2009	LOS ANGELES (A	L) 1	5	3.93	65	0	0	0	48	55.0	53	24	24	6	5	24	2	46	1	0
2010	LOS ANGELES (A	L) 4	1	3.52	39	0	0	0	23	38.1	28	17	15	5	1	18	1	39	2	1
	Rancho Cucamon	ga 0	0	0.00	1	1	0	0	0	1.0	0	0	0	0	0	0	0	1	0	0
	MINNESOTA	0	0	0.00	9	0	0	0	1	9.2	3	0	0	0	1	2	0	8	1	0
AL To		6	7	3.53	123	0	0	0	72	114.2	90	47	45	13	10	52	3	103	5	1
NL To		16	26	3.38	428	0	0	0	115	410.1	337	166	154	39	37	171	17	470	23	1
ML To	otals	22	33	3.41	551	0	0	0	187	525.0	427	213	199	52	47	223	20	573	28	2

CAREER TRANSACTIONS

1995 — Selected by the Seattle Mariners organization in the 25th round of the June draft. 2001 — Traded to the Colorado Rockies with pitchers Jose Paniagua and Denny Stark for infielder Jeff Cirillo, December 15. 2004 — On disabled list, June 7 to August 14; included rehabilitation assignment to Colorado Springs, August 3 to 14. 2007 — On disabled list, July 4 to August 13; included rehabilitation assignments to Asheville, July 17 to 18, and Colorado Springs, August 10 to 13. 2008 — Elected free agency, November 1. 2009 — Signed by the Los Angeles Angels, January 5. 2010 — On disabled list, April 6 to 20; included rehabilitation assignment to Rancho Cucamonga, April 19 to 20. Traded to the Minnesota Twins for a player to be named later (pitcher Loek Van Mil on Sept. 1), August 27. Elected free agency, November 1. 2011 — Signed by the Oakland Athletics, January 19.

Nove	inder 1. 2011	— SI	gne	u by tii	e Oa	Kianc	ı Auı	netics,	, Januai	y 19.										
						DIV	ISIC	ON S	ERIE	S RE	COF	₹D								
Year	Club/Opp.	W	L	ERA	G	GS	CG	SHO	SV	IP	Н	R	ER	HR	НВ	вв	IBB	so	WP	вк
2007	COL vs. PHI	1	0	0.00	3	0	0	0	0	2.1	1	0	0	0	0	3	0	4	1	0
2009	LAA vs. BOS	0	0	0.00	2	0	0	0	2	1.2	0	0	0	0	0	1	0	0	0	0
2010	MIN vs. NYY	0	0	0.00	2	0	0	0	0	2.2	1	0	0	0	0	0	0	2	0	0
Totals	3	1	0	0.00	7	0	0	0	2	6.2	2	0	0	0	0	4	0	6	1	0
				LEA	GUE	E CH	IAN	IPIO	NSHII	P SE	RIES	R	ECO	RD						
Year	Club/Opp.	W	L	ERA	G	GS	CG	SHO	SV	ΙP	Н	R	ER	HR	НВ	ВВ	IBB	SO	WP	вк
2007	COL vs. ARI	0	0	7.36	4	0	0	0	0	3.2	7	3	3	1	0	0	0	6	0	0
2009	LAA vs. NYY	0	0	3.00	3	0	0	0	1	3.0	1	1	1	1	1	3	2	3	0	0
Totals	i	0	0	5.40	7	0	0	0	1	6.2	8	4	4	2	1	3	2	9	0	0
						WC	DRL	D SE	ERIES	RE	COR	D								
Year	Club/Opp.	W	L	ERA	G	GS	CG	SHO	SV	IP	Н	R	ER	HR	НВ	ВВ	IBB	SO	WP	BK
2007	COL vs. BOS	0	0	9.82	3	0	0	0	0	3.2	6	4	4	1	0	2	0	1	0	0
						ALI	S	TAR	GAMI	E RE	COR	RD								
Year	Club/Site	W	L	ERA	G	GS	CG	SHO	SV	IP	Н	R	ER	HR	НВ	ВВ	IBB	SO	WP	BK
2005	NL/Det.						(Did no	t pitch)											
2006	NL/Pit.	0	0	0.00	1	0	0	0	0	1.0	0	0	0	0	0	0	0	1	0	0
2007	NL/S.F.						(Did no	t pitch)											
2009	AL/StL.						(Did no	t pitch)											
				W	ORL	.DE	BAS	EBA	LL CI	LAS	SIC F	REC	OR	D						

				- 46	<u> </u>	<u> </u>	<i>,</i> – 10 L	1-/-		LAC	,,,,,,,,,,,,,,,,,,,,,,,,,,,,,,,,,,,,,,,	100	OI.	_						
Year	Club	W	L	ERA	G	GS	CG S	SHO	sv	IP	Н	R	ER	HR	НВ	ВВ	IBB	SO	WP	BK
2006	United States	0	0	0.00	3	0	0	0	0	2.1	1	0	0	0	0	0	0	3	0	0

ear	Date	Game No.	Opponent	Score	Winner	Loser
971	September 15	149	at Chicago	3-2	Grant	Wood
972	September 28	150	Minnesota	8-7	Fingers	LaRoche
973	September 23	156	at Chicago	10-5	Blue	Wood
974	September 27	158	Chicago	2-3	Bahnsen	Holtzman
975	September 24	158	Chicago	13-2	Blue	Jefferson
988	September 19	151	Minnesota	5-3	Stewart	Toliver
1989	September 27	158	Texas	5-0	Moore	Moyer
1990	September 25	154	at Kansas City	5-0	Stewart	Appier
1992	September 28	156/157	Off Day*			
2000	October 1	161	Texas	3-0	Hudson	Glynn
2001	September 23	150	Seattle	7-4	Mulder	Garcia
2002	September 20 (Playoff)	154	Texas	4-2	Mecir	Kolb
	September 26 (Division)	159	at Seattle	5-3 (10)	Koch	Hasegawa
2003	September 23	158	Texas	4-3 (10)	Foulke	Cordero
2006	September 26	157	at Seattle	12-3	Harden	Woods

			٧	S.	TH	E A	MERICA	N LE	٩G	U	<u> </u>			
2010 ERA	w	L	s	G	ΙP	ER	CAREER vs. TEAM	ERA	W	L	S	G	IP	ER
_	0	0	0	0	0.0	0	Baltimore	3.24	0	0	8	9	8.1	3
9.00	0	0	0	2	2.0	2	Boston	6.75	0	1	2	8	6.2	5
0.00	1	0	1	4	4.0	0	Cleveland	5.40	1	1	4	14	11.2	7
2.08	0	0	2	4	4.1	1	Chicago	2.70	0	1	6	11	10.0	3
4.91	0	1	1	3	3.2	2	Detroit	3.38	0	2	5	13	13.1	5
2.84	1	0	3	6	6.1	2	Kansas City	1.45	1	0	11	19	18.2	3
_	0	0	0	0	0.0	0	Los Angeles	0.00	0	0	0	2	2.0	0
0.00	0	0	1	2	2.0	0	Minnesota	0.00	1	0	2	5	5.1	0
0.00	0	0	1	1	1.0	0	New York	3.60	0	1	6	7	5.0	2
0.00	0	0	2	3	2.2	0	Oakland	2.81	0	2	11	17	16.0	5
0.00	1	0	4	6	5.1	0	Seattle	3.21	2	0	7	15	14.0	5
22.50	0	0	0	2	2.0	5	Tampa Bay	7.94	0	0	2	7	5.2	5
0.00	0	0	4	6	6.0	0	Texas	3.29	0	0	9	13	13.2	5
0.00	1	0	0	2	2.0	0	Toronto	4.26	1	1	2	7	6.1	3

2010							CAREER							
ERA	W	L	S	G	ΙP	ER	vs. TEAM	ERA	W	L	S	G	ΙP	ER
_	0	0	0	0	0.0	0	Arizona	3.26	3	4	13	57	58.0	21
_	0	0	0	0	0.0	0	Atlanta	1.76	0	0	4	15	15.1	3
40.50	0	0	0	1	0.2	3	Chicago	4.70	0	1	3	16	15.1	8
_	0	0	0	0	0.0	0	Cincinnati	4.76	0	3	7	17	17.0	9
0.00	0	0	1	2	2.0	0	Colorado	0.00	1	0	2	4	4.2	0
_	0	0	0	0	0.0	0	Florida	2.93	1	0	4	17	15.1	5
_	0	0	0	0	0.0	0	Houston	11.20	0	3	5	15	13.2	17
0.00	0	0	4	4	4.0	0	Los Angeles	2.11	3	2	17	57	55.1	13
_	0	0	0	0	0.0	0	Milwuakee	0.77	0	0	4	13	11.2	1
_	0	0	0	0	0.0	0	New York	1.15	0	0	2	16	15.2	2
_	0	0	0	0	0.0	0	Philadelphia	0.00	1	0	2	13	9.2	0

2.00 1 1 5 18 18.0 4

5.02 1 4 13 59 57.1 32

3.72 2 4 20 51 46.0 19

3.79 1 1 5 20 19.0 8

3.31 2 1 6 16 16.1 6

0.0 0 Pittsburgh

0.0 0 San Diego

0.0

0.0

0 San Francisco

0 St. Louis

0 Washington

0 0 0 0

0 0 0 0

0 0 0 0

0 0 0

0 0 0 0.0

VS. THE NATIONAL LEAGUE

MONTHLY BREAKDOWN														
2010 ERA	W	ı	s	G	ΙP	ER	CAREER by MONTH	ERA	w	ı	S	G	IP	ER
3.86	1	1	3	5	4.2	2	April	3.47	2	5	19	84		31
5.63	2	0	3	8	8.0	5	May	2.85	4	4	35	94	88.1	28
4.66	0	0	8	10	9.2	5	June	3.71	3	9	39	95	89.2	37
1.00	0	0	5	9	9.0	1	July	4.79	5	4	32	81	77.0	41
2.45	1	0	5	8	7.1	2	August	1.74	3	2	32	87	82.2	16
0.00	0	0	0	7	8.1	0	September	3.92	5	9	28	106	103.1	45
0.00	0	0	0	1	1.0	0	October	2.45	0	0	2	4	3.2	1

	PITCHING BREAKDOWN													
2010							CAREER							
ERA	W	L	S	G	ΙP	ER	by CATEGORY	ERA	W	L	S G	IP.	ER	
2.63	4	1	14	28	27.1	8	Home	3.50	16	16	92 291	280.2	109	
3.05	0	0	10	20	20.2	7	Road	3.32	6	17	95 260	244.1	90	
3.29	4	0	4	15	13.2	5	Day	4.03	11	8	45 184	174.0	78	
2.62	0	1	20	33	34.1	10	Night	3.10	11	25	142 367	351.0	121	
4.26	3	1	16	26	25.1	12	Pre-ASG	3.68	11	19	106 305	288.1	118	
1.19	1	0	8	22	22.2	3	Post-ASG	3.08	11	14	81 246	236.2	81	
_	0	0	0	0	0.0	0	Starter	_	0	0	0 0	0.0	0	
2.81	4	1	24	48	48.0	15	Reliever	3.41	22	33	187 551	525.0	199	

	ERA	W	L	S	G	IP	ER
Angel Stadium	4.11	5	4	35	56		23
AT&T Park	3.52	0	2	15	27		9
Busch Stadium	0.00	0	0	2	5		0
Busch Stadium II	0.00	0	0	1	5	4.2	0
Camden Yards	4.26	0	0	6	7	6.1	3
Chase Field	2.93	0	1	9	29	27.2	9
Citizens Bank Park	0.00	0	0	2	6	4.2	0
Comerica Park	2.70	0	1	2	6	6.2	2
Coors Field	3.39	12	11	57		225.1	85
Dodger Stadium	1.98	1	1	11	29	27.1	6
Fenway Park	7.36	0	1	1	5	3.2	3
Great American	9.95	0	3	2	7	6.1	7
Kauffman Stadium	2.00	0	0	5	8	9.0	2
Metrodome	0.00	0	0	0	1	1.1	0
Miller Park	1.29	0	0	2	7	7.0	1
Minute Maid Park	14.09	0	3	1	8	7.2	12
Nationals Park	0.00	0	0	1	1	1.0	0
Oakland Coliseum	0.00	0	0	8	8	7.1	0
Olympic Stadium	0.00	1	0	0	3	3.0	0
PETCO Park	3.66	0	2	4	21	19.2	8
PNC Park	2.35	1	0	2	8	7.2	2
Progressive Field	2.25	0	0	1	3	4.0	1
Qualcomm Stadium	1.42	0	0	0	6	6.1	1
Rangers Ballpark	6.43	0	0	2	6	7.0	5
RFK Stadium	3.00	0	0	3	3	3.0	1
Rogers Centre	11.57	0	1	1	3	2.1	3
Safeco Field	1.54	1	1	4	13	11.2	2
Shea Stadium	1.59	0	0	0	6	5.2	1
Sun Life Stadium	4.50	1	0	3	8	6.0	3
Target Field	0.00	0	0	0	4	3.2	0
Tropicana Field	0.00	0	0	1	1	1.0	0
Turner Field	2.08	0	0	1	5	4.1	1
U.S. Cellular Field	2.45	0	0	4	7	7.1	2
Veterans Stadium	0.00	0	0	0	1	0.1	0
Wrigley Field	5.63	0	1	1	9	8.0	5
Yankee Stadium	INF	0	1	0	1	0.0	2

BALLPARK BREAKDOWN

	FIELD	ING	STA	ATIS'	TICS	3	
Pitcher							
Year	Pct.	G	PO	Α	Е	TC	DP
2001	1.000	10	1	3	0	4	0
2002	.800	31	2	2	1	5	0
2003	.923	75	3	9	1	13	1
2004	.857	47	0	6	1	7	0
2005	1.000	78	0	8	0	8	0
2006	.875	66	1	6	1	8	0
2007	.857	64	0	6	1	7	0
2008	1.000	67	1	9	0	10	0
2009	1.000	65	1	6	0	7	0
2010	1.000	48	0	5	0	5	0
Totals	.932	551	9	60	5	74	1

FUENTES' CAREER HIGHS

Low Hit Complete Game: None

Innings Pitched: 2.0 (14 times), last: September 25, 2010 at Detroit

Strikeouts: 5 (twice), last: June 15, 2005 at Cleveland

Longest Winning Streak: 4 (twice), last: April 28, 2010 to present

Longest Losing Streak: 6, September 4, 2006 to August 20, 2007

Longest Scoreless Streak: 17.0, June 4 to July 23, 2009

GIO GONZALEZ


LEFT-HANDED PITCHER

Height/Weight: 6-0 / 206 Bats/Throws: Right / Left Birthdate: September 19, 1985 Opening Day Age: 25 Birthplace/Resides: Hialeah, Florida / Hialeah, Florida

Major League Service: 1 year, 162 days

Obtained: Acquired from the Chicago White Sox with Fautino De Los Santos and Ryan Sweeney in exchange for Nick Swisher, January 3, 2008.

Contract Status: First year of a one-year contract through 2011



47

CAREER HIGHLIGHTS

Completed his third season with Oakland in 2010 and went 15-9 with a 3.23 ERA in 33 starts after going 7-11 with a 6.24 ERA in 30 games, 24 starts over his first two seasons...has 314 strikeouts (8.5 per nine innings) and 173 walks (4.7 per nine innings) in 333.1 career innings pitched...posted a 43-36 record and a 3.54 ERA in 126 appearances, 123 starts, in six minor league seasons...struck out 776 in 676.1 innings (10.33 per nine innings) and held minor league opponents to a .221 batting average...ranked eighth in the American League in ERA in 2010 (3.23) and tied for 10th in wins (15)...ranked fifth among AL rookies with 109 strikeouts in 2009...was named to the Pacific Coast League Postseason All-Star Team in 2008...was a Southern League Postseason All-Star in 2007 after leading all of minor league baseball with 185 strikeouts...has been traded three times in his career...was originally drafted by the Chicago White Sox as a compensation pick following the first round of the 2004 draft and was dealt to Philadelphia in the Jim Thome trade following the 2005 season...was reacquired by the White Sox following the 2006 season and was dealt to Oakland in the Nick Swisher trade in January, 2008.

2010 HIGHLIGHTS

Began the season as the A's fifth starter but ended up finishing second on the team in wins, posting a 15-9 record with a 3.23 ERA in a team-leading 33 starts...was the only Athletic to spend the entire season in the starting rotation...entered the season with a 7-11 record and 6.24 ERA in 30 games, 24 starts, over his first two seasons...tied for fourth in the American League in games started, ranked fifth in opponents slugging (.329), eighth in ERA, 10th in opponents batting average (.229) and tied for 10th in wins...led the A's with 171 strikeouts and 92 walks...his walk total was second highest in the AL...also led the A's in innings pitched (200.2)...yielded just 15 home runs for an average of 0.67 per nine innings, which was 10th lowest in the AL...also ranked 10th in the AL in pitches (3369)...was 7-6 with a 3.79 ERA in 18 starts before the All-Star Break...then went 8-3 with a 2.59 ERA in 15 starts after the break...ranked fourth in the AL in post-break ERA and tied for fourth in wins...had an 8-3 record, a 2.56 ERA and .199 opponents batting average in 16 starts in Oakland, compared to 7-6 with a 3.92 ERA and .257 opponents average in 17 starts on the road...had the lowest home opponents batting average in the majors and ranked eighth in the AL in ERA and tied for ninth in wins...his opponents batting average broke down to .209 (37 for 177) against left-handed hitters and .235 (134 for 571) against right-handers...yielded a .188 batting average and .234 on-base percentage to hitters leading off an inning...the on-base percentage was second lowest in the AL while the batting average was third lowest...allowed a .204 batting average with the bases empty and .267 with runners on, although that dropped to .239 with runners in scoring position...held the opponents number three hitter to a .176 average, which was second lowest in the AL...posted a 7-1 record and a 2.58 ERA in 11 starts against AL West teams, 8-8 with a 3.55 ERA in 22 starts against everyone else...his career numbers are 10-3 with a 2.94 ERA (38 er in 116.1 ip) against divisional foes and 12-17 with a 5.23 ERA (126 er in 217.0 ip) against all other teams...was 7-1 with a 2.17 ERA and .192 opponents average in 11 starts during the day, 8-8 with a 3.86 ERA and .249 opponents average in 22 starts at night...ranked second in the AL in day ERA, tied for third in wins and fourth in opponents average...is now 10-4 with a 3.69 ERA (49 er in 119.2 ip) in 20 career appearances during the day, compared to 12-16 with a 4.84 ERA (115 er in 213.2 ip) in 43 games at night...received run support of two runs or fewer in each of his nine losses and had just six total runs of support in those starts (45.2 ip, 1.18 RSA)...has 18 runs of support in his 20 career losses (94.0 ip, 1.72 RSA)...is 21-4 in 36 career starts with run support of two or more and 1-16 in 21 starts with support of one run or fewer...the A's were 19-14 (.576) in his starting assignments and are 30-27 (.526) in his career...tossed six or more innings in 25 of his 33 starts, allowed two runs or fewer 19 times and walked two batters or fewer 13 times...did not allow a run in eight starts...since 1975, the only A's pitcher with eight starts in a season without allowing a run is Mike Moore in 1989.

OAKLAND: Went 3-3 with a 4.08 ERA over his first seven starts through May 12...then enjoyed a three-game winning streak from May 17 to June 6...compiled a 2.97 ERA and .208 opponents batting average during the five-start stretch...combined with Andrew Bailey on a three-hit shutout in the A's 1-0 win over San Francisco May 22 in Oakland...tossed a career-high 8.0 innings and allowed two hits while walking one...retired each of the final 20 batters he faced and the first two in his next start May 27 at Baltimore...lost consecutive interleague starts June 11 at San Francisco and June 16 at Chicago, allowing a combined 10 runs on 14 hits in 10.1 innings...that increased his overall record at 6-5 with a 4.21 ERA...then went 9-4 with a 2.53 ERA over his final 19 starts beginning June 21...had the third lowest ERA in the AL over that stretch (Hernandez, SEA 1.48; Scherzer, DET 2.20)...was 3-1 with a 3.34 ERA in five starts in July...the ERA was his lowest of any month until he went 3-2 with a 1.98 ERA in six starts in August...tossed his first career complete game, a six-hitter in the A's 4-1 loss at Chicago Aug. 1...struck out a career-high 11, his second career 10-strikeout game...allowed all four runs in the fifth inning...won four consecutive starts from Aug. 24 to Sept. 8 to match the longest winning streak of his career...had a 1.75 ERA and .208 opponents average during the streak...combined with Wuertz and Blevins on a five-hit shutout in the A's 5-0 win at Cleveland Aug. 24...won all three of his starts against Cleveland in 2010, not allowing a run in 20.2 innings...the last pitcher to make at least three starts against the Indians without allowing a run is Bob Welch, who did it for Oakland in 1989 (21.0 innings)...is now 4-0 with a 0.89 ERA in five career starts against the Indians...also combined with Wuertz, Rodriguez and Ziegler on a five-hit shutout in the A's 8-0 win over Los Angeles Sept. 3...had his winning streak snapped Sept. 14 at Kansas City when he allowed a season-high seven runs in a seasonlow 2.0 innings...picked up his 15th win in his final start of the season at Seattle Sept. 30, pitching 7.0 shutout innings and tossing a career-high 118 pitches.

CAREER

2009—Began the season at Triple-A Sacramento and had two one-game stints with Oakland before returning for a third time June 24...spent the remainder of the season in the starting rotation and was 6-7 with a 5.75 ERA in 20 games, 17 starts, overall...had 109 strikeouts, which ranked fifth among American League rookies and was the seventh-best total by a rookie in Oakland history...tossed just 98.2 innings for an average of 9.94 strikeouts per nine innings...based on a minimum of 90 innings pitched, that is the best ratio in Athletics history, topping the previous high of 9.77 by Wes Stock of the 1964 Kansas City A's...using the same minimum, he ranked third in the AL and fifth in the majors in 2009 in strikeouts per nine innings...however, he issued 56 walks for an average of 5.11 per nine innings, which led the AL and was second highest in the majors...allowed a .288 batting average, including .271 against right-handed hitters and .340 against left-handers...yielded six home runs in 94 at-bats against lefties (1 per 15.7 at-bats) and eight in 299 at-bats against righties (1 per 37.4 at-bats)...allowed a .269 opponents batting average over his first 60 pitches in a game and .321 after that...was 4-2 with a 4.69 ERA in 10 games on the road, compared to 2-5 with a 6.75 ERA in 10 starts at home...allowed 11 of his 14 home runs in Oakland...compiled a 7.27 ERA in both May and June and a 7.48 ERA in July, giving him an ERA over 7.00 in each of the first five months of his career...then went 2-3 with a 4.54 ERA in six starts in August and 2-1 with a 4.50 ERA in four starts in September...was 6-4 with a 3.84 ERA in 14 starts on five days rest or less and 0-3 with a 16.97 ERA in three starts on six or more days rest...the Florida native was 5-2 with a 2.84 ERA in seven starts with a game time temperature of 72 and above and 1-5 with a 7.88 ERA in his other 10 starts, including 0-2 with 12.42 ERA in four starts with a temperature of 62 or less...had a 6.49 ERA and allowed 12 of his 14 home runs in the first through third innings...the A's were 9-8 (.529) in his starting assignments...tossed at least 6.0 innings in just seven of his 17 starts, allowed two runs or fewer six times and walked two or fewer seven times...as a reliever, he allowed all three of his inherited runners to score and first batters faced were 1 for 3 with two RBI...was recalled from Sacramento for the first time May 2 and made his 2009 debut the next day at Seattle...entered the game in the 10th inning and tossed 5.0 innings and 108 pitches...the pitches were the most by a reliever since Esteban Loaiza on Sept. 26, 2004 for New York against Boston (109)...they are the most by an Oakland reliever since pitch count data first became available in 1988...was optioned to Sacramento the next day but returned May 18...pitched 3.2 innings of relief that day at Tampa Bay (91 pitches) and was optioned back to Sacramento again the next day...returned for good June 24 when he took Josh Outman's spot in the starting rotation...lost each of his first two starts and was 0-2 with a 7.27 ERA over his first four games overall...then spliced together a career best four-game winning streak from July 5 to Aug. 10...had a 4.72 ERA over that seven-game, six-start stretch, because he allowed a career-high 11 runs on a career-high tying 10 hits in 2.2 innings July 20 against Minnesota...however, ended up with a no decision as the A's overcame an Oakland record 10-run deficit to win 14-13...is the sixth pitcher in Oakland history to allow 11 or more runs in a game, the first to do it in less than 3.0 innings...according to the Elias Sports Bureau, he is just the second starting pitcher since 1900 to avoid a loss in a game in which he pitched fewer than three innings and gave up at least 11 runs (Scott Feldman, TEX, Aug. 12, 2008 at Boston)...combined with Ziegler, Wuertz and Breslow on a five-hit shutout in the A's 6-0 win over Texas Aug. 4 in Oakland and then tossed 6.0 scoreless innings in his next start Aug. 10 at Kansas City...had his scoreless streak snapped at a career-high 14.2 innings Aug. 15 against Chicago...allowed six runs on six hits and a career-high six walks for the loss...struck out a career-high 10 in his final start Oct. 2 against the Angels in Oakland...went 4-1 with a 2.51 ERA in 12 games, all starts, with the Sacramento...held the opposition to a .194 batting average, including .188 against right-handed hitters and .209 against left-handers...allowed all five of his home runs to righties...his opponents batting average dropped to .160 with runners in scoring position...struck out 71 in 61.0 innings, an average of 10.48 per nine innings...also issued 34 walks (5.02 per nine innings)...was 3-1 with a 1.54 ERA in seven starts at home and 1-0 with a 3.81 ERA in five starts on the road...went 1-0 with a 2.12 ERA in four starts before the A's called for the first time May 2...made two more starts May 9 and 14, going 0-1 with a 9.82 ERA, before returning to Oakland May 18...then went 3-0 with a 1.23 ERA in six starts with the River Cats during his third stint...did not allow a run over his final three Triple-A starts for a 19.1-inning scoreless streak and allowed just one run over his final five starts and 30.1 innings (0.30 ERA)...ranked fourth in the Pacific Coast League in ERA at the time of his final promotion to Oakland June 24...had the PCL's lowest opponents batting average and ranked second in strikeouts.

2008—Spent the first four months of the season at Triple-A Sacramento before making his Major League debut with the A's in August...was named the A's seventh best prospect by Baseball America following the season...was selected Aug. 6 and placed in the A's starting rotation where he went 1-4 with a 9.32 ERA and .265 opponents batting average in seven starts...was moved to the bullpen following his start Sept. 8 at Detroit and did not allow a run while holding the opposition to a .105 batting average in three relief appearances (6.0 ip)...was 1-4 with a 7.68 ERA in 10 games, seven starts, overall...the ERA was fourth highest in Oakland history among pitchers with 30 or more innings pitched and was the highest since Willie Adams had an 8.18 ERA in 1997...held the opposition to a .242 batting average but 19 of the 32 hits he allowed were for extra bases...yielded a .538 slugging percentage...struck out 34 batters in 34.0 innings but also issued 25 walks...his opponents batting average broke down to .194 against left-handed hitters and .260 against right-handers...allowed all nine of his home runs to righties...allowed a .194 opponents batting average the first time through the lineup and .292 after that...compiled a 10.50 ERA over the first four innings of a game and 0.90 ERA from the fifth inning on...opponents hit .200 with the bases empty and .308 with runners on base...tossed more than five innings in just one of his seven starts and allowed fewer than four runs once...took the loss in his debut, a 5-1 loss at Toronto Aug. 6 (6.0 ip, 4 h, 4 r, 4 er, 2 bb, 4 so)...then picked up his first Major League win in his second start Aug. 12, a 2-1 A's win over Tampa Bay (5.0 ip, 5 h, 1 r, 1 er, 4 bb, 5 so)...Blevins, Devine and Ziegler preserved the win, marking just the fourth time in ML history that a starting pitcher earned his first career win with help from at least three rookie relievers but no veterans...then went 0-3 with a 12.71 ERA over his next five starts...allowed nine runs in 1.2 innings in a 14-8 loss at Detroit Sept. 8 and was moved to the bullpen for the remainder of the season...retired 17 of the 20 batters he faced in relief...went 8-7 with a 4.24 ERA in 23 games, 22 starts, with Sacramento...struck out 128 batters in 123.0 innings... ranked fourth in the Pacific Coast League in strikeouts and ninth in ERA...was named to the PCL Postseason All-Star Team...led the River Cats in strikeouts and walks (61) and tied for the team lead in games started...ranked fourth in the A's farm system in strikeouts and was 10th in ERA...allowed a .233 opponents batting average, which included a .198 mark against left-handed hitters...was 5-3 with a 2.09 ERA, .160 opponents batting average and one home run in 60.1 innings in 10 games at home...went 0-2 with a 4.85 ERA over his first eight starts...had his first 10-strikeout game of the season June 18 against Fresno when he fanned 12 in 8.0 scoreless innings (1 h, 0 bb)...was named Pacific Coast League Pitcher of the Week for the week of June 16-23 after going 1-1 with a 5.07 ERA (10.2 ip, 8 h, 6 r, 6 er, 4 bb, 17 so)...went 5-1 with a 1.74 ERA over his final seven starts...began that stretch with a season best fourgame winning streak from June 29 to July 14 (0.95 ERA)...tossed his first career complete game July 4 at Fresno, a one-hitter in the River Cats 5-1 win...walked two and struck out a season high 13.

2007—Was named to the Southern League Postseason All-Star Team after leading the league in strikeouts (185) and ranking fourth in ERA (3.18) while posting a 9-7 record in 27 games, all starts, at Double-A Birmingham...his strikeout total led all of minor league baseball and he had the eighth best strikeout per nine inning ratio among starters (11.10)...had the lowest opponents batting average (.216), fewest base runners per nine innings (10.50) and the highest ratio of strikeouts per nine innings (11.10) among starters in the SL...was named to *Baseball America's* and Topps Double-A All-Star teams and the SL midseason All-Star team...his .216 opponents batting average included a .212 mark against righthanded hitters and .224 against left-handers...allowed a .218 average with runners in scoring position... eight of the 10 home runs he yielded were solo shots...allowed two runs or fewer in 20 of his 27 starts and had five games of at least 10 strikeouts...tossed 5.0 scoreless and hitless innings in his first start of the season April 6 against Carolina...struck out 12 batters in 6.0 innings April 22 at Mississippi...fanned a season high 13 in a season high 7.0 innings April 27 against Huntsville, a 6-3 win...finished April with a 4-1 record and 1.91 ERA in five starts...went 5-6 with a 3.48 ERA over his final 22 starts...fanned 12 batters in 6.0 innings but allowed one unearned run in a 2-1, 11-inning loss at Carolina May 24...had a pair of 11-strikeout games July 26 at West Tenn and Aug. 7 at Mobile.

2006—Was 7-12 with a 4.66 ERA and 166 strikeouts in 27 starts with Double-A Reading...was named to the Eastern League midseason All-Star Team...his 166 strikeouts ranked second in the EL and tied for 12th among all minor-leaguers...also led the EL in walks (81) and tied for the lead in home runs (24)... allowed a .239 opponents batting average, including .236 against right-handers and .246 against left-handers...opponents hit .125 with runners in scoring position and two outs...participated in the All-Star Futures Game at PNC Park in Pittsburgh and tossed a scoreless third inning for the United States team (1.0 ip, 1 so)...was named Phillies Minor League Pitcher of the Week for April 6-16...was 1-0 with a 1.48 ERA in four starts in April...struck out a season high 12 in 7.0 innings June 13 at Erie...played for Peoria of the Arizona Fall League, going 0-0 with a 2.81 ERA in six games, five starts...was the starting pitcher in the AFL inaugural Rising Stars Showcase.

2005—Split the season between Single-A Kannapolis and Single-A Winston-Salem, going 13-6 with a 2.82 ERA and 163 strikeouts in 24 games, 23 starts...led all White Sox farmhands in strikeouts and tied for second in ERA...was named to the South Atlantic League mid-season All-Star Team...twice was named SAL Pitcher of the Week (April 7-17 and May 30-June 5).

2004—Combined to go 2-3 with a 2.70 ERA in 13 games, 12 starts, between Advanced Rookie Bristol and Single-A Kannapolis...was rated by *Baseball America* as the No. 7 prospect in the organization... among the Sox 2004 draft class, was cited by the same publication as having the Best Breaking Ball, Best Fastball and Closest to the Majors (with Josh Fields).

PERSONAL/MISCELLANEOUS

Giovany A. Gonzalez...ranked by *Baseball America* as the No. 28 Prospect in the 2004 draft out of Monsignor Pace High School...was drafted by the White Sox following the first round as compensation for the loss of free agent Tom Gordon...was recommended/signed by Jose Ortega...was a two-time selection to the Miami Herald All-Dade Baseball Team, as well as the Florida Sports Writers Association's Florida All-State Team...pitched in back-to-back state championship games as a freshman and sophomore...participates in the A's Amigos community program...was part of the A's off-season community caravan in December 2008, visiting the George Mark Children's House, International Community After School Academy, the Hamilton Family Center, and the San Francisco Firefighter's Toy Drive at Old Station 30...supports various A's Community Fund events and initiatives.

	LIFETIME PITCHING RECORD																			
Year	Club	W	L	ERA	G	GS	CG	SHO	SV	IP	Н	R	ER	HR	НВ	ВВ	IBB	so	WP	BK
2004	Bristol	1	2	2.25	7	6	0	0	0	24.0	17	8	6	0	0	8	0	36	4	1
	Kannapolis	1	1	3.03	6	6	0	0	0	32.2	30	13	11	1	0	13	0	27	1	1
2005	Kannapolis	5	3	1.87	11	10	0	0	0	57.2	36	16	12	3	2	22	0	84	2	3
	Winston-Salem	8	3	3.56	13	13	0	0	0	73.1	61	33	29	5	1	25	0	79	2	3
2006	Reading	7	12	4.66	27	27	0	0	0	154.2	140	88	80	24	8	81	0	166	9	2
2007	Birmingham	9	7	3.18	27	27	0	0	0	150.0	116	57	53	10	2	57	1	185	5	2
2008	Sacramento	8	7	4.24	23	22	1	0	0	123.0	106	65	58	12	2	61	1	128	5	0
	OAKLAND	1	4	7.68	10	7	0	0	0	34.0	32	34	29	9	3	25	1	34	1	0
2009	Sacramento	4	1	2.51	12	12	0	0	0	61.0	42	21	17	5	3	34	2	71	6	0
	OAKLAND	6	7	5.75	20	17	0	0	0	98.2	113	68	63	14	1	56	2	109	2	0
2010	OAKLAND	15	9	3.23	33	33	1	0	0	200.2	171	75	72	15	4	92	1	171	4	1
ML To	Totals 22 20 4.43 63 57 1 0 0 333.1 316 177 164 38 8 173 4 314 7 1																			

CAREER TRANSACTIONS

2004 — Selected by the Chicago White Sox organization as a compensation pick following the 1st round (38th selection overall) of the First-Year Player Draft. 2005 — Traded with outfielder Aaron Rowand and pitcher Daniel Haigwood to the Philadelphia Phillies for first baseman Jim Thome and cash, November 25. 2006 — Traded with pitcher Gavin Floyd to the Chicago White Sox for pitcher Freddy Garcia, December 7. 2008 — Traded with pitcher Fautino De Los Santos and outfielder Ryan Sweeney to the Oakland Athletics for first baseman/outfielder Nick Swisher, January 3.

VS. THE AMERICAN LEAGUE														
2010							CAREER							
ERA	W	L	S	G	ΙP	ER	vs. TEAM	ERA	W	L	S	G	ΙP	ER
4.26	0	0	0	1	6.1	3	Baltimore	2.19	1	0	0	2	12.1	3
5.73	1	0	0	2	11.0	7	Boston	5.51	1	0	0	3	16.1	10
2.57	0	1	0	2	14.0	4	Chicago	6.45	0	3	0	4	22.1	16
0.00	3	0	0	3	20.2	0	Cleveland	0.89	4	0	0	5	30.1	3
_	0	0	0	0	0.0	0	Detroit	10.22	0	3	0	3	12.1	14
8.00	1	1	0	2	9.0	8	Kansas City	7.85	1	2	0	4	18.1	16
1.50	2	0	0	2	12.0	2	Los Angeles	3.29	3	1	0	5	27.1	10
2.77	1	1	0	2	13.0	4	Minnesota	10.61	1	2	0	4	18.2	22
10.80	0	2	0	2	8.1	10	New York	6.60	1	2	0	3	15.0	11
_	0	0	0	0	0.0	0	Oakland	_	0	0	0	0	0.0	0
2.84	3	0	0	4	25.1	8	Seattle	3.40	4	1	0	9	50.1	19
3.86	0	1	0	1	7.0	3	Tampa Bay	4.86	1	1	0	4	16.2	9
2.79	2	1	0	5	29.0	9	Texas	2.09	3	1	0	8	38.2	9
1.98	1	0	0	2	13.2	3	Toronto	3.20	1	1	0	3	19.2	7

VS. THE NATIONAL LEAGUE	
CAREER	

ERA G IP ER vs. TEAM ERA W G S 0 5.0 6 Chicago 10.80 0 0 5.0 6 0.00 0.00 0 0 0 1 7.0 0 Cincinnati 0 0 0 1 7.0 0 1.50 1.50 0 0 0 1 6.0 1 Pittsburgh 0 0 0 1 6.0 1 2.70 0 2 13.1 4 San Francisco 4.24 1 2 0 3 17.0 8

2010

MONTHLY BREAKDOWN

2010							CAREER							
ERA	W	L	S	G	IP	ER	by MONTH	ERA	W	L	S	G	IP	ER
3.68	2	1	0	4	22.0	9	April	3.68	2	1	0	4	22.0	9
3.46	3	2	0	6	39.0	15	May	4.15	3	2	0	8	47.2	22
4.08	1	2	0	6	35.1	16	June	4.70	1	4	0	8	44.0	23
3.34	3	1	0	5	29.2	11	July	5.08	5	1	0	10	51.1	29
1.98	3	2	0	6	41.0	9	August	4.08	6	7	0	17	97.0	44
3.21	3	1	0	6	33.2	12	September	4.55	5	4	0	15	65.1	33
_	0	0	0	0	0.0	0	October	6.00	0	1	0	1	6.0	4

PITCHING BREAKDOWN

2010							CAREER							
	W	1	c	c	ID	ED	by CATEGORY	EDA	14/	1		c	ID	ED
ERA	VV		0	U	IF	ΕK	Dy CATEGORI	ERA	VV	L	0	U	IF	ER
2.56	8	3	0	16	102.0	29	Home	4.14	11	9	0	29	163.0	75
3.92	7	6	0	17	98.2	43	Road	4.70	11	11	0	34	170.1	89
2.17	7	1	0	11	74.2	18	Day	3.69	10	4	0	20	119.2	49
3.86	8	8	0	22	126.0	54	Night	4.84	12	16	0	43	213.2	115
3.79	7	6	0	18	107.0	45	Pre-ASG	4.25	8	8	0	24	131.1	62
2.59	8	3	0	15	93.2	27	Post-ASG	4.54	14	12	0	39	202.0	102
3.23	15	9	0	33	200.2	72	Starter	4.42	22	20	0	57	317.2	156
_	0	0	0	0	0.0	0	Reliever	4 60	0	0	0	6	15.2	8

BALLPA	RK B	RE.	<u>AK</u>	DC	W	N	
	ERA	W	L	S	G	ΙP	ER
Angel Stadium	3.52	2	0	0	3	15.1	6
AT&T Park	6.75	0	1	0	1	5.1	4
Ballpark in Arlington	3.71	1	1	0	4	17.0	7
Camden Yards	2.19	1	0	0	2	12.1	3
Comerica Park	43.20	0	1	0	1	1.2	8
Fenway Park	5.23	0	0	0	2	10.1	6
Kauffman Stadium	7.62	1	2	0	3	13.0	11
Metrodome	21.00	0	1	0	1	3.0	7
Oakland Coliseum	4.14	11	9	0	29	163.0	75
Progressive Field	0.92	3	0	0	3	19.2	2
Rogers Centre	4.26	1	1	0	2	12.2	6
Safeco Field	3.34	1	1	0	6	29.2	11
Target Field	3.00	0	1	0	1	6.0	2

	FIELD	ING	STA	TIST	rics	}	
Pitcher							
Year	Pct.	G	PO	Α	Е	TC	DP
2008	1.000	10	1	5	0	6	1
2009	.938	20	1	14	1	16	1
2010	.976	33	7	33	1	41	0
Totals	.968	63	9	52	2	63	2

9.64 0 0 0 2 4.2 5

4.50 0 1 0 1 8.0 4

10.80 0 1 0 1 5.0 6

1.35 1 0 0 1 6.2 1

Tropicana Field

Wrialev Field

Yankee Stadium

U.S. Cellular Field

GONZALEZ' CAREER HIGHS

Low Hit Complete Game: 6, August 1, 2010 at Chicago (AL).

Innings Pitched: 8.0 (twice), last: August 1, 2010 at Chicago (AL). As reliever: 5.0, May 3, 2009 at Seattle

Strikeouts: 11, August 1, 2010 at Chicago (AL); 10, October 2, 2009 vs. Los Angeles (AL). As reliever: 6, May 18, 2009 at Tampa Bay

Longest Winning Streak: 4 (twice), last: August 24 to September 8, 2010

Longest Losing Streak: 5, August 17, 2008 to June 30, 2009

Longest Scoreless Streak: 14.2, August 4 to 15, 2009

LONGEST WINNING STREAKS BY OAKLAND A'S PITCHERS

13 11	Jim Hunter Mark Mulder	June 2 to September 5, 1973 May 9 to July 18, 2004	9 9	Barry Zito Barry Zito	May 5 to June 22, 2002 August 20 to October 7, 2001
			1 -		
10	Dan Haren	April 18 to July 1, 2007	9	Tim Hudson	April 25 to July 2, 2000
10	Barry Zito	August 13, 2002 to April 8, 2003	9	T.J. Mathews	June 27, 1998 to May 15, 1999
10	Bob Welch	May 11 to June 30, 1990	9	Mike Moore	September 5, 1991 to April 28, 1992
10	Storm Davis	July 8 to September 5, 1988	9	Dave Stewart	September 19, 1988 to May 5, 1989
10	Vida Blue	April 9 to May 23, 1971	9	Rick Langford	July 5 to August 15, 1980
9	Dan Haren	May 31 to August 7, 2005	9	Paul Lindblad	April 11 to September 6, 1975
9	Tim Hudson	August 3, 2002 to April 1, 2003	9	Chuck Dobson	May 12 to July 20, 1971

GONZALEZ' 2010 STARTS													
Date	Opponent	Score	Dec	ERA	IP	Н	R	ER	ВВ	so	HR	#PIT	
April 9	at Los Angeles (AL)	10-4	W	3.00	6.0	6	2	2	1	6	1	95	
April 14	at Seattle	2-4		3.38	4.2	6	2	2	4	5	0	98	
April 20	New York (AL)	3-7	L	5.40	4.1	3	5	5	5	5	0	97	
April 25	Cleveland	11-0	W	3.68	7.0	5	0	0	2	3	0	100	
May 1	at Toronto	4-3	W	3.45	6.2	3	2	2	2	8	0	103	
May 7	Tampa Bay	1-4	L	3.53	7.0	3	3	3	5	7	0	103	
May 12	at Texas	1-10	L	4.08	4.0	9	4	4	0	3	1	97	
May 17	Seattle	8-4	W	4.05	7.0	4	3	3	4	4	1	104	
May 22	San Francisco	1-0	W	3.46	8.0	2	0	0	1	5	0	95	
May 27	at Baltimore	7-5		3.54	6.1	6	3	3	3	6	0	108	
June 1	at Boston	4-9		3.68	5.0	7	3	3	4	5	1	108	
June 6	Minnesota	5-4	W	3.58	7.0	6	2	2	1	4	0	117	
June 11	at San Francisco	2-6	L	3.79	5.1	6	4	4	4	4	2	105	
June 16	at Chicago (NL)	2-6	L	4.21	5.0	8	6	6	3	3	1	89	
June 21	Cincinnati	4-6 (10)		3.89	7.0	4	1	0	1	9	0	105	
June 27	Pittsburgh	3-2		3.74	6.0	4	1	1	4	2	1	87	
July 2	at Cleveland	3-0	W	3.50	6.2	5	0	0	4	5	0	107	
July 7	New York (AL)	2-6	L	3.79	4.0	8	5	5	5	5	1	90	
July 16	at Kansas City	5-1	W	3.63	7.0	7	1	1	1	3	0	99	
July 21	Boston	6-4	W	3.75	6.0	7	4	4	2	3	1	107	
July 27	at Texas	1-3 (10)		3.64	6.0	5	1	1	3	6	0	111	
Aug. 1	at Chicago (AL)	1-4	L	3.69	8.0	6	4	4	0	11	0	99	
Aug. 7	Texas	6-2	W	3.51	7.0	4	0	0	3	2	0	113	
Aug. 13	at Minnesota	3-4	L	3.49	6.0	3	4	2	4	7	0	110	
Aug. 18	Toronto	5-4		3.39	7.0	2	1	1	4	6	0	110	
Aug. 24	at Cleveland	5-0	W	3.24	7.0	5	0	0	1	7	0	109	
Aug. 29	at Texas	8-2	W	3.23	6.0	5	2	2	1	4	1	95	
Sept. 3	Los Angeles (AL)	8-0	W	3.12	6.0	4	0	0	3	6	0	103	
Sept. 8	Seattle	4-3	W	3.16	6.2	6	3	3	2	9	2	117	
Sept. 14	at Kansas City	3-11	L	3.47	2.0	7	7	7	3	1	1	55	
Sept. 20	Chicago (AL)	3-0		3.36	6.0	4	0	0	4	7	0	109	
Sept. 25	Texas	3-4		3.35	6.0	7	2	2	3	2	1	106	
Sept. 30	at Seattle	8-1	W	3.23	7.0	4	0	0	5	8	0	118	

RICH HARDEN

RIGHT-HANDED PITCHER

Height/Weight: 6-1 / 195Bats/Throws: Left / RightBirthdate: November 30, 1981Opening Day Age: 29

Birthplace/Resides: Victoria, British Columbia / Scottsdale, Arizona

Major League Service: 7 years, 74 days

Obtained: Signed as a free agent, December 21, 2010

Contract Status: First year of a one-year contract through 2011.



18

CAREER HIGHLIGHTS

Was originally drafted by the A's in the 17th round of the 2000 draft and compiled a 36-19 record and a 3.42 ERA in 97 games, 89 starts, over six seasons with Oakland from 2003-08...was traded to Chicago July 8, 2008 and went 14-10 with a 3.31 ERA in 38 games, all starts, over one and one-half seasons with the Cubs before signing with Texas as a free agent following the 2009 season...went 5-5 with a 5.58 ERA in 20 games, 18 starts, with the Rangers in 2010...has 858 career strikeouts in 845.2 innings and his ratio of 9.13 strikeouts per nine innings is second best among all pitchers with 800 or more innings pitched since 2003... has a .224 opponents batting average, which is fourth lowest...has nine career stints on the disabled list, including six with the A's...made his Major League debut in 2003 at the age of 21 years, 233 days...retired

MOST STRIKEOUTS PER NINE INNINGS SINCE 2003

10.07 Tim Lincecum

9.13 Rich Harden

9.09 Oliver Perez

9.02 Randy Johnson 8.99 Pedro Martinez

(min. 800 innings pitched)

the first 47 batters he faced at Double-A Midland and Triple-A Sacramento in 2003, giving him a streak of 57 consecutive batters retired dating back to 2002...was named Minor League Pitcher of the Year by *SportsTicker* in 2003 and A's Organizational Pitcher of the Year in 2002 and 2003.

2010 HIGHLIGHTS

Was 5-5 with a 5.58 ERA in 20 games, 18 starts in a season where he was bothered by injuries and control problems much of the season, which resulted in two stints on the disabled list...the ERA was the highest of his major league career...issued 62 walks in 92.0 innings, an average of 6.07 per nine innings...that was the highest ratio in the majors among pitchers with 90 or more innings pitched...it was also sixth highest in team history and the highest since 1987 (Bobby Witt, 8.81; Mitch Williams, 7.79)...walked five or more batters in six of his 18 starts, including a season high six April 18 at New York and May 14 at Toronto...tied for 10th in the American League in hit batters (9)...tied for fourth on the club in strikeouts (75), was fifth in starts and pitched the sixth most innings (92.0)...was also second on the team in hit batters and third in walks...allowed a .256 opponents batting average, including .238 (40-for-168) against right-handed hitters and .273 (51-for-187) against left-handers...yielded a .228 opponents batting average the first time through the lineup, .220 the second time and .372 after that... his career numbers are .197 (237 for 1205), .223 (245 for 1100) and .266 (212 for 797)...posted a 4.40 ERA at home and 6.70 on the road...was 2-3 with a 4.41 ERA in nine starts on four days rest and 3-2 with a 6.47 ERA in his other nine starts...compiled a 0-3 record and a 7.43 ERA in six outings during the day and was 5-2 with a 4.96 ERA in 14 night games...went 5-5 with a 5.34 ERA in 18 starts and 0-0 with a 13.50 ERA in two relief appearances...his longest outing was 7.0 innings twice and he tossed six or more innings in six of his 18 starts...the Rangers were 11-7 (.611) in his starting assignments...went 2-0 in four starts with run support of four or more and is 41-0 in 55 such starts in his career.

TEXAS: Opened the season as Texas' number two starter, going 0-1 with a 4.58 ERA in his first four outings...recorded his first win as a Ranger April 28 against Chicago (AL)...two of his five wins came against the White Sox...worked 7.0 shutout innings and struck out a season-high nine to win at Oakland in next start May 3...went 2-0 with a 2.50 ERA over a three-start stretch from April 28 to May 8... then went 1-2 with an 8.28 ERA over his next six starts before going on the disabled list June 12 with a left gluteal muscle strain...surrendered a career high four home runs in his final start before the injury, June 11 at Milwaukee...went 0-2 with a 5.19 ERA in four starts at Triple-A Oklahoma City on a rehab assignment...was reinstated July 31 and allowed one earned run in 7.0 innings in a win at Los Angeles

(AL) that night...lasted just 2.1 innings in his next outing Aug. 7 at Oakland and returned to the DL Aug. 15, retroactive to Aug. 8 with right shoulder tendinitis...made another rehab start Aug. 18 against Reno, allowing one unearned run in 6.0 innings...was reinstated Aug. 23, working 6.2 no-hit innings that day against Minnesota before leaving the game with five walks and 111 pitches...Matt Harrison recorded the final out in the seventh and Darren O'Day worked a hitless eighth before Joe Mauer singled off Neftali Feliz with one out in ninth for the Twins' only hit in a 4-0 Rangers win...it was the longest hitless outing ever by a Texas starter who did not finish the game and second longest in majors in 2010 to the Twins' Kevin Slowey who tossed 7.0 hitless innings against Oakland Aug. 15...prior to that pair, no pitcher had posted at least 6.2 hitless innings in a non-complete game since Braves' Damian Moss (7.0 ip) May 3, 2002 at St. Louis...was 1-1 with a 3.27 ERA in two starts following his return from the DL before going to the bullpen at the start of September...pitched twice in relief (4 er in 2.2 ip) before completing the season with a no decision in a spot start Sept. 29 vs. Seattle...was not on the Rangers postseason roster.

CAREER

2009—Went 9-9 with a 4.09 ERA in 26 games, all starts for Chicago, his only full season in the National League...had the second-highest starts total of his career (31 in 2004) and his third-highest innings total (141.0)...the Cubs were 13-13 in his starts...worked at least 6.0 frames in 15 starts and 7.0-or-more innings five times...allowed two-or-fewer earned runs in 18 of 26 outings...had an ERA nearly three times higher at Wrigley (5.99) than on the road (2.00)...went 6-2 in 11 starts on road, 3-7 over 15 starts at home...had a 2.55 ERA in 12 starts after the All-Star break after posting a 5.47 figure before the break... his 2.81 ERA in 14 night games was more than three runs lower than his 5.93 mark in 12 day games... was the team's fourth starter to open the year...his 171 strikeouts marked the second-highest singleseason total of his career (181 in 2008)...averaged 10.91 strikeouts per nine innings, which was the best in the majors among pitchers with 25 or more starts...tallied a season-high 11 strikeouts in 5.0 innings in a no decision July 31 at Florida, matching career high for strikeouts (third time)...also had a pair of 10-strikeout contests, April 10 at Milwaukee and Sept. 5 at New York (NL)...had 26 strikeouts in his first 15.0 innings pitched from April 10-21...according to the Elias Sports Bureau, no other pitcher since 1900 has recorded that many strikeouts in as few innings in a span of three starts in one season...was on the disabled list May 18 to June 12 with a mid-back strain...placed on the DL May 22...made one rehab start with Triple-A Iowa June 8 vs. Round Rock, tossing 70 pitches...it was the seventh DL stint of his career...was also shut down at the end of the season due to arm fatigue, as his last outing was Sept. 16 vs. Milwaukee...posted a career high in wild pitches (7)...was 8-for-43 (.186) at the plate...earned his 50th career win in a 5-3 victory Sept. 5 at New York (NL), his final victory of the year.

2008—Combined to go 10-2 with a 2.07 ERA in 25 games, all starts for Oakland and Chicago (NL)... was acquired by the Cubs in a six-player trade July 8...the 2.07 ERA was the lowest figure in any season in his professional career (majors or minors)...it was the lowest ERA of any pitcher in baseball with at least 25 starts, the lowest such figure in any year since Roger Clemens had a 1.87 mark with Houston in 2005...had the best ratio of strikeouts per nine innings (11.01) among all big league pitchers with 25 or more starts, as that figure was a career best...also posted the highest total of strikeouts (181) in his career, with his best strikeout-to-walk ratio (2.97) in any season...opponents batted just .183, the lowest single-season figure for any pitcher with 25 or more starts since Pedro Martinez had a .167 mark with Boston in 2000...had 10-or-more strikeouts in six contests, including five with the Cubs...compiled a 1.061 WHIP figure that was lowest of his career...was on disabled list from April 3 to May 10 with a right shoulder strain, making rehab appearances with Single-A Stockton and Triple-A Sacramento... went 5-0 with a 2.25 ERA in his first 12 starts with Oakland...joined Chuck Dobson in 1971 and Dick Bosman in 1976 as the only Oakland pitchers to go undefeated through their first 12 starts...following the trade, posted 10 strikeouts in each of his first three starts for the Cubs...according to Elias, he was the first pitcher since 1900 to strike out 10-or-more in each of his first three career starts for a team... had 39 strikeouts in his first four starts for the Cubs...since 1900, just three other pitchers have had that many strikeouts in their first four starts for a club: Randy Johnson (44, Arizona, 1999), Pedro Martinez (44, Boston, 1998), and Herb Score (40, Cleveland, 1955)... was unbeaten in his last 10 starts (5-0, 1.99 ERA)...was unbeaten in five of six calendar months, with his only two losses coming in July...started for the Cubs in Game 3 of the NLDS, Oct. 4 at Los Angeles, and was tagged with the 3-1 loss.

2007—Had his season interrupted by injury for the third consecutive year as two stints on the disabled list limited him to seven games, including four starts...was 1-2 with a 2.45 ERA...went 1-1 with a

1.42 ERA in three starts before going on the DL for the first time April 23 retroactive to April 16 with a strained right shoulder...was reinstated June 21 and made three relief appearances and one start...was placed back on the DL July 12 retroactive to July 8 with a strained right shoulder and missed the remainder of the season...was 1-2 with a 2.91 ERA in his four starting assignments and 0-0 with a 0.00 ERA in his three relief appearances...allowed a .202 opponents batting average, which included a .098 mark against right-handed hitters...opponents were just 1 for 14 (.071) with runners in scoring position...did not allow a run (11.0 ip) and held the opposition to a .086 batting average in four games on the road... first batters faced were 0 for 3 with two strikeouts in his three relief appearances and he did not inherit any runners...took the loss in his second start, the A's home opener on April 9 against Chicago...it marked his first loss since Aug. 9, 2005 against Los Angeles and snapped his winning streak at a career high tying six games...left his third start April 15 against New York in the seventh inning with tightness in his right shoulder...went on the disabled list and made one rehab appearance with Triple-A Sacramento before he was reinstated from the DL...was placed in the bullpen upon his return...did not allow a run or hit in three relief appearances and retired 12 of the 14 batters that he faced...made his fourth and final start of the season July 7 against Seattle, a loss in the A's 4-0 decision...left after 2.2 innings...went back on the DL and continued to rehab towards a possible late season return...was transferred to the 60day DL on Aug. 22 and was eventually shut down for the remainder of the season in late September.

2006—Had his season interrupted by injury twice for the second consecutive year and was limited to just nine starts...was 4-0 with a 4.24 ERA in those starting assignments...had two stints on the disabled list, missing 34 games from April 27 to June 3 with a muscle strain in his back and 94 games from June 5 to Sept. 20 with a sprained ligament in his right elbow...allowed a .191 opponents batting average, which broke down to .176 against left-handed hitters and .211 against right-handers...his opponents average dropped to .179 with runners in scoring position...opponents were 6 for 44 (.136) with five walks (.224 on-base percentage) when leading off an inning...did not allow a run in the first two innings of his first start on April 4 against New York to extend his career high scoreless streak to 18.1 innings dating back to Aug. 14, 2005...left his April 26 start at Texas after 3.1 innings with a muscle strain in his back and was placed on the 15-day disabled list the next day...made one rehab start for Triple-A Sacramento and was reinstated from the DL June 4...started that day against Minnesota and had a no decision in the A's 5-1 win...was placed back on the DL June 8, retroactive to June 5, with a sprained ligament in his right elbow...the A's were 9-0 in his starting assignments and 8-11 in games started by his replacements...was reinstated from the DL for the second time Sept. 21 and went 1-0 with a 5.40 ERA over his final three starts...was the winning pitcher in the A's division clinching 12-3 victory at Seattle Sept. 26... tossed five shutout innings (2 h, 1 bb, 5 so)...made one postseason start and was the losing pitcher in the A's 3-0 loss at Detroit in Game 3 of the ALCS Oct. 13 (5.2 ip, 5 h, 3 r, 3 er, 5 bb, 4 so)...did not pitch in the ALDS against Minnesota as he was scheduled to start Game 4 in the A's three-game sweep.

2005—Was 10-5 with a 2.53 ERA but appeared in just 22 games, including 19 starts, as his season was interrupted by injury twice...began the season by going 2-3 with a 2.80 ERA over his first seven starts before he was placed on the disabled list retroactive to May 14 with a strained left oblique muscle...returned June 21 and went 8-2 with a 2.54 ERA and .184 opponents batting average over his next 12 starts through Aug. 19...did not pitch from Aug. 20 through Sept. 24 because of a right lat strain...pitched exclusively in relief following his return and did not allow a run in three outings (5.0 ip)...was 10-5 with a 2.63 ERA in his 19 starts...the A's went 12-7 (.632) in his 19 starting assignments but were a combined 3-11 (.214) in games started by the pitchers who took his turn in the rotation...held opponents to a .201 batting average, .271 on-base percentage and .294 slugging percentage...tossed just 128.0 innings and, based on a minimum of 100 innings pitched, he had the lowest opponents batting average and slugging percentage and the fewest home runs per nine innings (7 hr, 0.49 per nine innings) in the American League...also had the second lowest ERA and the third lowest opponents on-base percentage...his batting average broke down to .179 against left-handed hitters and .221 against right-handers...the mark against lefties was fourth lowest in the AL...his opponents average dropped to .191 with runners in scoring position, including .083 with RISP and two outs...the A's scored just 12 runs while he was pitching in his five losses and four no decisions (58.1 ip, 1.85 per nine innings)...agreed to terms on a four-year contract through the 2008 season with a club option for 2009 on April 2...tossed his first career complete game in the A's 3-2 loss to Texas May 2...allowed a solo home run to Dellucci in the third inning to snap a 48.1 inning, 195-batter homerless streak dating back to his last home run Sept. 11, 2004...left his start May 13 against New York after 3.1 innings with a strained left oblique muscle...was on the disabled list from May 14 to June 20...fired his first career shutout, a two-hitter in the A's 6-0 win over Texas on July 14...tossed just 80 pitches which was the fewest by an Oakland pitcher in a nine-inning complete game since pitch counts were tracked starting in 1988...retired each of the first 22 hitters before Soriano singled with one out in the eighth...allowed a career high 12 hits in an 8-4 win over Detroit July 29... went 5-1 with a 2.77 ERA in six starts in July...those were his most wins ever in a month.

2004—Was one of the top pitchers in the American League after the All-Star Break as he went 8-2 with a 3.49 ERA and a .229 opponents batting average in 15 starts...tied for fifth in the AL in wins after the break and ranked sixth in opponents batting average and ERA...was 3-5 with a 4.52 ERA and .254 opponents batting average before the break...was 11-7 with a 3.99 ERA and .242 opponents batting average in 31 starts overall...ranked eighth in the AL in strikeouts with a team leading 167 and tied for seventh with 81 walks...allowed just 16 home runs in 189.2 innings, an average of 0.76 per nine innings which was fourth lowest in the AL...tied for second in opponents slugging (.366) and tied for the fifth in opponents batting (.242)...had a 2.65 ERA in the first four innings of a game and 6.42 after that...had 13 no decisions which tied for third most among AL starting pitchers...allowed one run or fewer in nine of his starts but was just 3-0 with six no decisions in those starts...including two no decisions in two starts when he did not allow a run...was 6-3 with a 3.02 ERA in 15 starts in Oakland and had the fourth best home ERA in the AL...ranked seventh in the AL with a 3.74 ERA during night games...his opponents batting average broke down to .227 against right-handers and .254 against left-handers...allowed a .213 opponents batting average when leading off an inning which was fourth lowest in the AL...came out of spring training as the A's fifth starter and was optioned to Triple-A Sacramento April 3 as the A's had two off days over the first eight days of the season...made one start for the River Cats and was recalled to Oakland April 15...left his start June 26 against San Francisco after just 2.1 innings with a left shoulder subluxation...was injured covering first base on a Ray Durham ground ball...began the second half of the season with a career high six-game winning streak from July 15 to Aug. 31...went 6-0 with a 2.55 ERA and .208 opponents batting average over that 10-start stretch...tossed a career high 125 pitches in 8.2 innings July 20 against Toronto and did not allow a run but ended up with a no decision in the A's 1-0 win in 14 innings...went 4-0 with a 2.97 ERA in six starts in August.

2003—Began the season at Double-A Midland and made two starts there and 16 games, 14 starts, at Sacramento before he was promoted to Oakland July 17...went 5-4 with a 4.46 ERA in 15 games, 13 starts, with the A's...was 3-0 with a 1.33 ERA and .213 opponents batting average over his first four starts and 2-4 with a 6.23 ERA and .280 opponents batting average over his last 11 games, nine starts...allowed a .169 average with runners in scoring position...was selected from Sacramento July 17 and made his ML debut July 21 in Kansas City...at the age of 21 years, 233 days, he became the youngest A's pitcher to start a game since Steve Karsay on Aug. 17, 1993 (21 years, 146 days)...had a no decision in the A's 6-1 win...shutout the Royals on three hits and a walk over the first five innings before allowing his only run in the sixth...first ML win came in his second start, an 8-1 A's win at Anaheim July 26 (7.0 ip, 7 h, 1 r, 1 er, 1 bb, 3 so)...walked a career high seven Aug. 21 at Boston...made two relief appearances in the ALDS against Boston...picked up the win in the A's 5-4, 12 inning win in Game 1, tossing a scoreless 12th inning...took the loss in the A's 3-1 loss in Game 3 at Boston, allowing a two-run pinch-hit home run to Nixon in the bottom of the 11th...was named Minor League Pitcher of the Year by SportsTicker and was also named Organizational Pitcher of the Year by the A's for the second consecutive season... was 11-4 with a 2.74 ERA in 18 games, 16 starts, at Midland and Sacramento...allowed a .201 opponents batting average...did not allow a base runner in his two starts at Midland, retiring all 39 batters that he faced, and retired the first nine batters faced with Sacramento for a season-opening stretch of 47 consecutive batters retired...the streak was 57 in a row dating back to his final start of 2002...was on the disabled list from April 26 to May 9 with a right ankle sprain...tossed a season high 7.1 shutout innings on June 20 against Salt Lake and earned Pacific Coast League Pitcher of the Week honors on June 23... started for the World Team in the Futures Game on July 13 in Chicago and had a no decision (1.0 ip, 1 h, 1 r, 1 er, 2 bb, 3 so)...did not pitch in the Triple-A All-Star Game on July 16 as he was called up to Oakland the next day.

2002—Split his season between Single-A Visalia and Double-A Midland and combined for 187 strikeouts, the second best figure in all of minor league baseball...ranked sixth among minor league starters in strikeouts per nine innings (11.00)...added a 12-6 record and a 2.94 ERA in 28 starts...led the A's farm system in ERA and strikeouts...allowed six home runs in 153.0 innings or one per 25.5 innings... yielded a .210 opponents batting average, including .179 with runners in scoring position...began the year at Single-A Visalia...was named California League Pitcher of the Week for the week of April 15-21 as he did not allow a run in two starts that week (11.0 ip, 5 h, 3 bb, 14 so)...was the lone Visalia player named to the Carolina/California League All-Star Game but was promoted to Midland June 4 and did not play in the game...led the RockHounds with 102 strikeouts despite joining the club two months into the season.

2001—Began his professional career with Vancouver in the Short-Season Single-A Northwest League and was 2-4 with a 3.39 ERA in 18 games, 14 starts...tied for the league lead in strikeouts (100) and was first among starters in strikeouts per nine innings (11.94)...finished second in walks (38)...led Vancouver in strikeouts...allowed just three home runs in 74.1 innings...yielded a .179 opponents batting average...had a season high 12 strikeouts in his last start Sept. 4 against Everett.

PERSONAL/MISCELLANEOUS

James Richard Harden was originally signed by A's scout John Kuehl on May 28, 2001 after being selected in the 17th round of the June, 2000 draft...graduated from Claremont Secondary (Victoria, BC) in 1999 and was selected by Seattle in the 38th round of the June draft...did not sign and attended Central Arizona Junior College where he graduated in 2001...led all Division I Junior College pitchers with 127 strikeouts in 2001 and tied for fifth with a 2.14 ERA...was born in Victoria, British Columbia and is the sixth Canadian to play for the Oakland A's...joins Mike Kilkenny (1972), Dave McKay (1980-82) Vince Horsman (1992-94), Matt Stairs (1996-2000) and Cody McKay (2002).

	LIFETIME PITCHING RECORD																			
Year	Club	W	L	ERA	G	GS	CG	SHO	sv	IP	Н	R	ER	HR	НВ	ВВ	IBB	SO	WP	BK
2001	Vancouver	2	4	3.39	18	14	0	0	0	74.1	47	29	28	3	4	38	0	100	8	1
2002	Visalia	4	3	2.93	12	12	1	0	0	67.2	49	27	22	4	1	24	0	85	3	1
	Midland	8	3	2.95	16	16	1	0	0	85.1	67	33	28	2	3	52	1	102	1	1
2003	Midland	2	0	0.00	2	2	0	0	0	13.0	0	0	0	0	0	0	0	17	0	0
	Sacramento	9	4	3.15	16	14	0	0	0	88.2	72	34	31	6	1	35	0	91	5	0
	OAKLAND	5	4	4.46	15	13	0	0	0	74.2	72	38	37	5	1	40	1	67	6	0
2004	Sacramento	0	0	5.40	1	1	0	0	0	5.0	6	3	3	0	0	3	0	6	0	0
	OAKLAND	11	7	3.99	31	31	0	0	0	189.2	171	90	84	16	3	81	6	167	4	1
2005	OAKLAND	10	5	2.53	22	19	2	1	0	128.0	93	42	36	7	2	43	0	121	6	0
	Sacramento	0	0	0.00	1	1	0	0	0	3.0	1	0	0	0	0	0	0	7	0	0
2006	OAKLAND	4	0	4.24	9	9	0	0	0	46.2	31	22	22	5	1	26	0	49	0	0
	Sacramento	0	0	0.00	1	1	0	0	0	2.0	1	0	0	0	0	0	0	3	1	0
2007	OAKLAND	1	2	2.45	7	4	0	0	0	25.2	18	7	7	3	0	11	1	27	0	0
	Sacramento	0	0	0.00	1	0	0	0	0	1.0	1	0	0	0	0	0	0	1	0	0
2008	Sacramento	0	0	2.45	1	1	0	0	0	3.2	3	1	1	0	0	0	0	4	0	0
	Stockton	1	0	0.00	1	1	0	0	0	6.0	3	0	0	0	3	0	0	9	0	0
	OAKLAND	5	1	2.34	13	13	0	0	0	77.0	57	21	20	5	1	31	1	92	1	0
	CHICAGO (NL	,	1	1.77	12	12	0	0	0	71.0	39	17	14	6	2	30	1	89	2	0
2009	CHICAGO (NL) 9	9	4.09	26	26	0	0	0	141.0	122	74	64	23	6	67	5	171	7	0
	lowa	0	0	1.93	1	1	0	0	0	4.2	3	2	1	0	0	2	0	6	0	0
2010	TEXAS	5	5	5.58	20	18	0	0	0	92.0	91	61	57	18	9	62	0	75	4	0
	Oklahoma City		2	3.86	5	5	0	0	0	23.1	21	13	10	3	1	8	0	34	0	0
AL Totals		41	24	3.74	117	107	2	1	0	633.2	533	281	263	59	17	294	9	598	21	1
NL To		14	10	3.31	38	38	0	0	0	212.0	161	91	78	29	8	97	6	260	9	0
ML To	tals	55	34	3.63	155	145	2	1	0	845.2	694	372	341	88	25	391	15	858	30	1

CAREER TRANSACTIONS

1999 — Selected by the Seattle Mariners organization in the 38th round of the free agent draft, June 2. 2000 — Selected by the Oakland Athletics organization in the 17th round of the free agent draft, June 5. 2005 — On disabled list, May 14 to June 20; included rehabilitation assignment to Sacramento, June 17 to 20. 2006 — On disabled list, April 27 to June 3; included rehabilitation assignment to Sacramento, May 31 to June 3. On disabled list, June 5 to September 20. 2007 — On disabled list, April 16 to June 20; included rehabilitation assignment to Sacramento, June 20. On disabled list, July 8 to end of season. 2008 — On disabled list, April 3 to May 10; included rehabilitation assignments to Sacramento, May 1 to 5, and Stockton, May 6 to 10. Traded to the Chicago Cubs with pitcher Chad Gaudin for pitcher Sean Gallagher, catcher Josh Donaldson, infielder Eric Patterson and outfielder Matt Murton, July 8. 2009 — On disabled list, May 18 to June 12; included rehabilitation assignment to Iowa, June 8 to 12. Elected free agency, November 5; signed by the Texas Rangers, December 11. 2010 — On disabled list, June 12 to July 30; included rehabilitation assignment to Oklahoma City, August 18 to 22. Released, October 8; signed by the Oakland Athletics, December 21.

Year	Club/Opp.	W	L	ERA	G	GS	CG S	ОНЗ	SV	IP	Н	R	ER	HR	НВ	ВВ	IBB	SO	WP	BK
2003	OAK vs. BOS	1	1	13.50	2	0	0	0	0	1.1	2	2	2	1	0	2	1	1	1	0
2006	2006 OAK vs. MIN (Did not pitch) 2008 CHI vs. LAD																			
2008	CHI vs. LAD	0	1	6.23	1	1	0	0	0	4.1	5	3	3	0	0	3	2	4	0	0
Totals	3	1	2	7.94	3	1	0	0	0	5.2	7	5	5	1	0	5	3	5	1	0
				ΙFΔ	SUIF	- CI	IΔM	PIO	NSH	IP SE	RIE!	S RE	-ററ	RD						

DIVISION SERIES RECORD

TOtals	•		2	1.94	J	'	U	U	U	3.2	'	3	3	'	U	3	3	3	'	U
				LEA	GUE	E CH	IAM	PIO	NSH	IP SE	RIES	S RE	CO	RD						
Year	Club/Opp.	W	L	ERA	G	GS	CG S	ВНО	SV	IP	Н	R	ER	HR	НВ	ВВ	IBB	so	WP	BK
2006	OAK vs. DET	0	1	4 76	1	1	0	0	0	52	5	3	3	1	0	5	0	4	0	0

			٧	<u>'S.</u>	TH	E A	MERICA	N LE	ΑG	UE	<u> </u>			
2010							CAREER							
ERA	W	L	S	G	ΙP	ER	vs. TEAM	ERA	W	L	S	G	IP	ER
3.38	0	0	0	1	5.1	2	Baltimore	1.47	0	0	0	3	18.1	3
_	0	0	0	0	0.0	0	Boston	6.57	2	1	0	5	24.2	18
3.00	0	0	0	1	6.0	2	Cleveland	4.36	1	0	0	7	33.0	16
5.73	2	0	0	2	11.0	7	Chicago	3.57	5	3	0	9	53.0	21
4.15	0	0	0	1	4.1	2	Detroit	3.54	3	2	0	7	40.2	16
6.10	0	0	0	2	10.1	7	Kansas City	2.78	2	0	0	6	35.2	11
1.29	1	0	0	1	7.0	1	Los Angeles	3.76	6	3	0	15	91.0	38
3.12	1	0	0	2	8.2	3	Minnesota	2.48	2	1	0	7	40.0	11
10.38	0	1	0	2	4.1	5	New York	5.10	1	3	0	9	42.1	24
4.61	1	2	0	3	13.2	7	Oakland	4.61	1	2	0	3	13.2	7
9.00	0	0	0	1	4.0	4	Seattle	2.41	5	2	0	12	56.0	15
5.40	0	1	0	1	5.0	3	Tampa Bay	5.01	3	2	0	6	32.1	18
_	0	0	0	0	0.0	0	Texas	4.21	5	2	0	12	66.1	31
11.37	0	0	0	2	6.1	8	Toronto	5.74	0	3	0	8	42.1	27

			١	/S.	TH	ΕI	IANOITAN	L LE	٩G	UE			
2010							CAREER						
ERA	W	L	S	G	ΙP	ER	vs. TEAM	ERA	W	L	S	G	IP ER
_	0	0	0	0	0.0	0	Arizona	1.29	0	1	0	1	7.0 1
_	0	0	0	0	0.0	0	Atlanta	0.75	2	0	0	2	12.0 1
_	0	0	0	0	0.0	0	Chicago	_	0	0	0	0	0.0 0
_	0	0	0	0	0.0	0	Cincinnati	2.62	4	1	0	6	34.1 10
_	0	0	0	0	0.0	0	Colorado	12.00	0	1	0	1	3.0 4
_	0	0	0	0	0.0	0	Florida	4.19	0	0	0	4	19.1 9
_	0	0	0	0	0.0	0	Houston	6.08	1	2	0	4	23.2 16
_	0	0	0	0	0.0	0	Los Angeles	_	0	0	0	0	0.0 0
9.00	0	1	0	1	6.0	6	Milwaukee	5.59	1	3	0	6	29.0 18
_	0	0	0	0	0.0	0	New York	2.25	1	0	0	3	12.0 3
_	0	0	0	0	0.0	0	Philadelphia	1.33	1	0	0	4	27.0 4
_	0	0	0	0	0.0	0	Pittsburgh	1.29	1	0	0	1	7.0 1
_	0	0	0	0	0.0	0	San Diego	1.38	2	0	0	2	13.0 2
_	0	0	0	0	0.0	0	San Francisco	0.68	2	0	0	5	26.2 2
_	0	0	0	0	0.0	0	St. Louis	4.24	2	2	0	4	23.1 11
-	0	0	0	0	0.0	0	Washington	1.42	2	0	0	3	19.0 3

				N	ION	TH	ILY BRE	<u> AKDO</u>	WI	<u> </u>				
2010							CAREER							
ERA	W	L	S	G	ΙP	ER	by MONTH	ERA	W	L	S	G	IP	ER
_	0	0	0	0	0.0	0	March	1.50	1	0	0	1	6.0	1
4.56	1	1	0	5	23.2	12	April	3.42	9	5	0	25	142.0	54
5.68	1	0	0	5	25.1	16	May	4.27	7	5	0	22	128.2	61
7.31	1	2	0	3	16.0	13	June	3.43	7	6	0	23	118.0	45
1.29	1	0	0	1	7.0	1	July	2.90	13	6	0	29	173.2	56
4.73	1	2	0	3	13.1	7	August	3.60	12	8	0	29	170.0	68
10.80	0	0	0	3	6.2	8	September	4.43	6	4	0	24	101.2	50
_	0	0	0	0	0.0	0	October	9.53	0	0	0	2	5.2	6

	PITCHING BREAKDOWN														
2010							CAREER								
ERA	W	L	S	G	IP	ER	by CATEGORY	ERA	W	L	S	G	IP ER		
4.40	2	2	0	10	45.0	22	Home	3.48	26	18	0	82	457.2 177		
6.70	3	3	0	10	47.0	35	Road	3.80	29	16	0	73	388.0 164		
7.43	0	3	0	6	23.0	19	Day	3.99	19	15	0	63	326.2 145		
4.96	5	2	0	14	69.0	38	Night	3.40	36	19	0	92	519.0 196		
5.68	3	3	0	13	65.0	41	Pre-ASG	3.94	25	21	0	81	441.1 193		
5.33	2	2	0	7	27.0	16	Post-ASG	3.29	30	13	0	74	404.1 148		
5.34	5	5	0	18	89.1	53	Starter	3.63	55	34	0	145	832.0 336		
13.50	0	0	0	2	2.2	4	Reliever	3.29	0	0	0	10	13.2 5		

BALLPA	KK B	RE	<u>AK</u>	טע	VV	N	
	ERA	W	L	S	G	IP	ER
Angel Stadium	3.60	4	1	0	8	50.0	20
AT&T Park	1.50	1	0	0	2	12.0	2
Busch Stadium	3.00	2	0	0	2	12.0	4
Busch Stadium II	4.26	0	1	0	1	6.1	3
Chase Field	1.29	0	1	0	1	7.0	1
Citi Field	1.80	1	0	0	1	5.0	1
Citizens Bank Park	1.29	0	0	0	1	7.0	1
Comerica Park	2.45	2	1	0	3	18.1	5
Fenway Park	17.61	0	1	0	2	7.2	15
Great American	3.00	0	1	0	1	6.0	2
Kauffman Stadium	4.38	0	0	0	2	12.1	6
Metrodome	2.70	1	0	0	2	13.1	4
Miller Park	3.79	1	1	0	3	19.0	8
Minute Maid Park	3.86	1	0	0	1	7.0	3
Nationals Park	0.00	1	0	0	1	6.0	0
Oakland Coliseum	2.98	19	10	0		302.1	100
Old Yankee Stadium	3.52	0	1	0	3	15.1	6
PETCO Park	0.00	1	0	0	1	7.0	0
PNC Park	1.29	1	0	0	1	7.0	1
Progressive Field	3.75	0	0	0	3	12.0	5
Rangers Ballpark	5.48	3	3	0	15	67.1	41
Rogers Centre	13.50	0	2	0	3	12.0	18
Safeco Field	0.86	5	0	0	9	42.0	4
Shea Stadium	2.57	0	0	0	2	7.0	2
Sun Life Stadium	3.60	0	0	0	1	5.0	2
Target Field	13.50	0	0	0	1	2.0	3
Tokyo Dome	1.50	1	0	0	1	6.0	1
Tropicana Field	5.31	2	1	0	4	20.1	12
Turner Field	0.75	2	0	0	2	12.0	1
U.S. Cellular Field	3.68	2	2	0	4	22.0	9
Wrigley Field	4.51	5	7	0	22	113.2	57
Yankee Stadium	9.82	0	1	0	1	3.2	4

BALLPARK BREAKDOWN

	FIELD	ING	SIA	IIIS	HCS	•	
Pitcher							
Year	Pct.	G	PO	Α	Ε	TC	DP
2003	.941	15	5	11	1	17	3
2004	.971	31	15	18	1	34	2
2005	.952	22	12	8	1	21	2
2006	1.000	9	6	7	0	13	0
2007	1.000	7	3	0	0	3	0
2008	1.000	25	9	6	0	15	0
2009	.889	26	7	9	2	18	2
2010	.909	20	5	5	1	11	1
Totals	.955	155	62	64	6	132	10

FIEL DING STATISTICS

HARDEN'S CAREER HIGHS

Low Hit Complete Game: 2, July 14, 2005 vs. Texas

Innings Pitched: 9.0 (twice), last: July 14, 2005 vs. Texas. As reliever: 2.0 (four times), last: September 4, 2010 at Minnesota

Strikeouts: 11 (three times), July 31, 2009 at Florida; August 24, 2008 vs. Washington, June 26, 2008 vs. Philadelphia; 10 (seven times), last: September 5, 2009 at New York (NL). As reliever: 5, October 1, 2005 at Seattle

Longest Winning Streak: 6 (twice), last: August 19, 2005 to April 4, 2007

Longest Losing Streak: 3 (three times), last: May 17 to June 24, 2009

Longest Scoreless Streak: 18.1, August 14, 2005 to April 4, 2006

	HARDEN'S 2010 STARTS														
Date	Opponent	Score	Dec	ERA*	IP	Н	R	ER	ВВ	SO	HR	#PIT			
April 7	Toronto	4-7		2.45	3.2	1	3	1	5	8	1	90			
April 12	at Cleveland	4-2 (10)		2.79	6.0	5	2	2	3	2	1	104			
April 18	at New York (AL)	2-5	L	4.73	3.2	5	4	4	6	5	1	94			
April 23	Detroit	5-4		4.58	4.1	6	2	2	4	5	0	99			
April 28	Chicago (AL)	6-5	W	4.56	6.0	4	3	3	5	2	1	87			
May 3	at Oakland	4-2	W	3.52	7.0	2	0	0	0	9	0	108			
May 8	Kansas City	3-2	-	3.53	5.0	6	2	2	2	3	1	95			
May 14	at Toronto	10-16	-	4.93	2.2	4	7	7	6	3	2	86			
May 19	Baltimore	4-3	-	4.74	5.1	8	2	2	1	6	0	103			
May 25	at Kansas City	8-7	-	5.14	5.1	7	6	5	2	5	0	104			
June 1	at Chicago (AL)	9-6	W	5.33	5.0	7	4	4	3	1	1	95			
June 6	Tampa Bay	5-9	L	5.34	5.0	4	4	3	3	6	2	111			
June 11	at Milwaukee	2-6	L	5.68	6.0	7	6	6	3	4	4	120			
July 31	at Los Angeles (AL)	2-1	W	5.25	7.0	5	1	1	2	3	1	88			
Aug. 7	at Oakland	2-6	L	5.45	2.1	2	3	3	5	2	1	65			
Aug. 23	Minnesota	4-0	W	5.00	6.2	0	0	0	5	6	0	111			
Aug. 28	Oakland	0-5	L	5.17	4.1	8	4	4	2	2	1	72			
Sept. 29	Seattle	6-5	-	5.58	4.0	6	4	4	3	2	1	73			
*indicates	s overall ERA														

CONOR JACKSON

28

OUTFIELDER

Height/Weight: 6-2 / 215
Birthdate: May 7, 1982
Birthplace/Resides: Austin, Texas / Scottsdale, Arizona

Major League Service: 5 years, 67 days

Obtained: Acquired from the Arizona Diamondbacks with cash consid-

erations for minor league pitcher Sam Demel, June 15, 2010 **Contract Status**: First year of a one-year contract through 2011.



CAREER HIGHLIGHTS

Completed his sixth season in the Majors in 2010...hit .292 with 42 home runs and 214 RBI in 414 games in three seasons with Arizona from 2006-08 but has appeared in just 90 games over the last two years with a .218 average, three home runs and 30 RBI...has four stints on the disabled list over the last two years...in 2008, established career-highs in nearly every offensive category and was the ninth-hardest player to strikeout in the league, fanning once every 10.03 plate appearances...was honored by the Arizona chapter of the BBWAA with the D-backs' Good Guy Award in a 2008 season that saw him split time between first base and left field...the D-backs' first-round pick in 2003, Jackson was named NL Player of the Week twice in 2008.

2010 HIGHLIGHTS

Combined to hit .236 with two home runs and 16 RBI in 60 games with Arizona and Oakland in a season that was interrupted by three stints on the disabled list...was on the Diamondbacks' DL from April 19 to May 7 with a strained right hamstring and the A's DL from July 1 to Aug. 15 with the same injury... was placed on the DL a third time Aug. 20 with a lower abdominal strain...had season-ending surgery for a sports hernia Sept. 1...now has four stints on the DL over the last two years...has a .218 average with three home runs and 30 RBI in 90 games over the last two seasons after hitting .292 with 42 home runs and 214 RBI in 414 games over the previous three seasons...had more walks (31) than strikeouts (27) for the third time in his six seasons...was 6-for-7 (85.7%) in stolen bases attempts and is 24-for-29 (82.8%) in his career...batted .346 (9 for 26) with runners in scoring position with Arizona and .125 (3 for 24) with RISP with the A's for a .240 mark overall...had a .316 average with RISP and two outs... hit both of his home runs in the seventh inning or later...batted .181 against a pitcher the first two times he saw him in a game, .396 with both of his home runs and nine of his 16 RBI after that...started 49 games in left field (34 with Arizona, 15 with Oakland) and three at first base (all with Arizona)...was also 1-for-6 (.167) with a strikeout as a pinch hitter and is now 7-for-49 (.143) in his career...hit .304 in 14 games batting first and .196 in 16 games hitting third.

ARIZONA: Was the Diamondbacks' Opening Day starter in left field...hit safely in 10 of his first 11 games, going 12-for-45 (.267) with a double and two RBI before he was placed on the 15-day disabled list April 19 with a strained right hamstring...went 3-for-11 (.273) with four runs, a home run and two RBI in a three-game rehab assignment with Triple-A Reno from May 5 to 7...was reinstated from the DL May 8 and hit safely in his first two contests to extend his hitting streak to a season-high nine games (11-for-37, .297)...however, hit .192 over his first 21 games following his return...doubled in six consecutive games from May 19-25, tying the Diamondbacks franchise record, which he accomplished twice previously... then went 1-for-18 over his next six contests to drop his overall batting average to .220...finished May with a .191 batting average...hit safely in eight of his final 10 games with the Diamondbacks (10-for-33, .303) from June 4 to 13...was batting .238 with 11 doubles, one home run and 11 RBI in 42 games with Arizona when he was traded to Oakland with cash considerations for minor league pitcher Sam Demel, June 15.

OAKLAND: Batted .228 with a home run and five RBI in 18 games with the A's...arrived during the game June 15 at Chicago (NL) and went 0-for-1 as a defensive replacement in left field that night...then started each of the next eight games (seven in left field, one at designated hitter), batting .345 (10 for 29) with two doubles and three RBI over his first nine games with the A's through June 23...went 2-for-16 (.125) over his next five contests...was batting .267 in 14 games overall with Oakland when he was placed on the 15-day disabled list July 5, retroactive to July 1, with a strained right hamstring...went 2-for-22 (.091) with three

RBI on a seven-game rehab assignment with the A's affiliate in the Arizona Rookie League (Aug. 8-10), Single-A Stockton (Aug. 11-12) and Triple-A Sacramento (Aug. 13-15) before he was reinstated from the DL Aug. 16...homered in the seventh inning in his first game back that night against Toronto for the A's only hit and was the second player in Oakland history to homer for the A's only hit in a game (Ken Phelps, April 20, 1990 vs. Seattle)...matched his career-high with three walks, Aug. 17 against Toronto...started four games in left field, going 1-for-12 with five walks before he was placed back on the disabled list Aug. 20 with a lower abdominal strain...had surgery for a sports hernia Sept. 1 in Philadelphia...the surgery was performed by Dr. William Meyers...was transferred to the 60-day DL Sept. 13 and missed the remainder of the season.

CAREER

2009—Played in 30 games prior to being diagnosed with Valley Fever, an ailment that cost him the rest of his season...hit a pinch-hit, three-run homer April 14 against St. Louis, the third pinch blast of his career and first homer in 230 at-bats...hit his third career walk-off hit in the 12th inning of a 5-4 win April 26 against San Francisco...placed on the 15-day disabled list May 12 with general illness, later diagnosed as Valley Fever...in an attempted comeback, played in three games for Single-A Visalia (0-for-10) before being shut down for the remainder of the season...following the season, played for Leones del Escogido in the Dominican Winter League...in 23 games, he hit .425 (31 for 73) with six doubles, two home runs, 16 RBI, 21 walks, and .561 on-base and .589 slugging percentages.

2008—Established career-bests in nearly every offensive category including batting average (.300), games played (144), at-bats (540), runs (87), hits (162), doubles (31) and triples (6)...was the ninthhardest player to strikeout in the National League, fanning once every 10.03 plate appearances...honored by the Arizona chapter of the Baseball Writers Association of America with the D-backs' Good Guy Award...started at first base in 53 of the team's first 65 games before making his first start of the season in leftfield on June 11 at New York...went back-and-forth between making starts in left field and at first base (13 starts at first, 11 in left) during a 25-game span from June 11-July 8 before settling in as the starting leftfielder at Washington July 9...started 64 of the final 72 games in left...earned NL Player of the Week honors twice; from April 14-20 after batting .480 (12 for 25) with 10 runs scored, two doubles, two triples, three home runs and 10 RBI and from July 21-27 after hitting .542 (13 for 24) with nine runs scored, two doubles, one triple, three home runs and seven RBI...got off to a hot start by batting .331 with 27 runs scored and 32 RBI in his first 37 games through May 14...tied a career-best with four hits, four RBI and three runs scored April 18 against San Diego...had two triples in the game...had his second career walk-off hit July 3 vs. Milwaukee, driving in two runs with a single to cap the D-backs six-run comeback victory in the ninth inning...hit in a season-high 11 straight games from July 22-Aug. 2, batting .422 with five doubles, a triple, three home runs and eight RBI during that stretch...also collected multiple hits in a career-high five straight games from July 22-27.

2007—Was the D-backs' Opening Day first baseman for the second straight year...hit a team-leading .308 after the All-Star break, collecting 15 doubles, 10 home runs and 34 RBI...his .555 slugging percentage and .371 on-base percentage ranked second on the team...strung together a season-high ninegame hitting streak from May 24-June 5, batting .417 with eight doubles, a home run and nine RBI...hit his second career pinch-hit home run on July 26 vs. Florida, a game-tying two-run shot in the seventh inning...on July 28 against Atlanta, he lined a 10th-inning single to score Chris Young and cap the D-backs third consecutive walk-off victory...made his first career appearance at third base Aug. 14 at Florida...hit .125 (1 for 8) with a RBI in three NLDS games against Chicago...batted .333 (3 for 9) with a run scored and RBI in three NLCS games against Rockies.

2006—Entered the season ranked by *Baseball America* as the 17th-best prospect in baseball...hit .310 during August and .341 with seven doubles, three home runs and 17 RBI in September...had 38 multihit games, including nine in September...set a career-high with four RBI April 25 at San Diego and Sept. 8 vs. St. Louis...had a career-high 13-game hitting streak from April 25-May 13, hitting .365 with 11 RBI during that stretch...hit the game-winning pinch-hit homer in the ninth July 30 at Houston... the homer was his first hit as a pinch hitter, having gone 0 for 17 to begin his career...hit .404 over his last 12 starts.

2005—Had a banner year with Triple-A Tucson as he was selected the starting first baseman for the PCL at the Triple-A All-Star Game (2 for 2, run, RBI, walk) and the USA Team at the All-Star Futures Game (0-for-2) in Detroit...entered the season ranked by *Baseball America* as the 40th-best prospect

in baseball...chosen as the first baseman for the 2005 All-Pacific Coast League Team at the end of the season...finished second in the PCL with a .457 on-base percentage and fourth with a .354 batting average...named organizational Player of the Month for April after batting .385...reached base via a hit or walk in 86 of 93 games with Tucson...excelled with runners in scoring position, batting .398...had his contract selected by the D-backs July 28 and made his Major League debut that day at Chicago, popping out as a pinch-hitter...went 2 for 4 as the starting first baseman in his first big league start July 30 at the Cubs, collecting his first hit with a second-inning single off of Rich Hill then propelling D-backs to a 3-2 win with a go-ahead, RBI double in the eighth...clubbed his first career home run in his first career multi-homer affair Aug. 6 vs. Colorado, taking Jeff Francis deep twice.

2004—Posted a composite .324 batting average with 97 runs, 157 hits, 32 doubles, four triples, 17 home runs, 91 RBI, 69 walks, a .406 on-base and .512 slugging percentages in 127 games...led D-backs' farmhands in hits, RBI and walks...recognized by *Baseball America* as the California League's Best Batting Prospect...selected to the Minor League All-Star Second Team and the High-Class A All-Star Team at the end of the season...was the California League Player of the Week for May 10-16...ended his stay in Lancaster with a 19-game hitting streak from May 30-June 20 during which he hit at a .440 pace...selected to the California/Carolina League All-Star Game but was unable to participate due to a June 21 promotion to Double-A El Paso...participated in the All-Star Futures Game July 11 in Houston and doubled and scored for the USA Team...following the season, played for the Scottsdale Scorpions in the Arizona Fall League...tied for the league lead in home runs (8), tied for third in runs (27) and tied for fourth in RBI (26), spanning 32 games...batted .324 with a .586 slugging percentage.

2003—Named the Northwest League's Most Valuable Player...selected to NWL Postseason All-Star team and earned SportsTicker Star of Stars honors for overall statistical excellence...chosen as an out-fielder on *Baseball America*'s short-season All-Star team...established a league record with 35 doubles while also pacing the circuit with 60 RBI and 42 extra-base hits...also ranked second with 82 hits, 137 total bases and a .533 slugging percentage, third with a .319 average and tied for fourth with a .410 on-base percentage...clubbed his first professional home run July 25 at Salem-Keiser...named Player of the Week for Aug. 4-10.

PERSONAL/MISCELLANEOUS

Conor S. Jackson...was a 2000 graduate of El Camino Real High School in Woodland Hills, CA...had his jersey retired by his high school, Jan. 11, 2011...attended the University of California, where he was named a third-team All-American by *Baseball America* following his senior season after batting .388 with 14 doubles, a triple, 10 home runs, 44 RBI and a Pac-10 leading .538 on-base percentage... played for the USA National Team in 2002...was also one of four players to maintain an Arizona Fall League journal for MLB.com during his time in the 2004 AFL...his father, John, is an actor and played Admiral A.J. Chegwidden on the television series "JAG"...made a cameo on "General Hospital" as part of an ESPN The Magazine feature, portraying a physical therapist for Sonny and Carly's son Michael Corinthos, who was recovering from a year-long coma.

					LI	FET	IME	PL/	11Y	IG R	ECC	ORD)							
Year	Club	AVG	G	AB	R	Н	2B	3B	HR	RBI	SH	SF	HP	ВВ	SO	SB	CS	SLG	OBP	Ε
2003	Yakima	.319	68	257	44	82	35	1	6	60	0	2	5	36	41	3	0	.533	.410	0
2004	Lancaster	.345	67	258	64	89	19	2	11	54	0	7	3	45	36	4	3	.562	.438	3
	El Paso	.301	60	226	33	68	13	2	6	37	0	4	2	24	36	3	3	.456	.367	3
2005	Tucson	.354	93	333	66	118	38	2	8	73	0	7	0	69	32	3	2	.553	.457	9
	ARIZONA	.200	40	85	8	17	3	0	2	8	0	1	1	12	11	0	0	.306	.303	5
2006	ARIZONA	.291	140	485	75	141	26	1	15	79	1	7	9	54	73	1	0	.441	.368	12
2007	ARIZONA	.284	130	415	56	118	29	1	15	60	2	3	4	53	50	2	2	.467	.368	11
2008	ARIZONA	.300	144	540	87	162	31	6	12	75	1	3	9	59	61	10	2	.446	.376	7
2009	ARIZONA	.182	30	99	8	18	4	0	1	14	0	0	0	11	16	5	0	.253	.264	2
	Visalia	.000	3	10	1	0	0	0	0	1	0	0	0	1	1	0	0	.000	.091	0
2010	ARIZONA	.238	42	151	19	36	11	0	1	11	0	1	0	20	18	4	1	.331	.326	1
	Reno	.273	3	11	4	3	0	0	1	2	0	0	1	0	2	0	0	.545	.333	0
	OAKLAND	.228	18	57	6	13	2	0	1	5	0	0	1	11	9	2	0	.316	.362	0
	AZL A's	.000	3	7	0	0	0	0	0	1	0	1	0	0	2	0	0	.000	.000	0
	Stockton	.286	2	7	1	2	1	0	0	2	0	1	0	0	1	0	0	.429	.250	0
	Sacramento	.000	2	8	1	0	0	0	0	0	0	0	0	1	1	0	0	.000	.111	0
AL To	tals	.228	18	57	6	13	2	0	1	5	0	0	1	11	9	2	0	.316	.362	0
NL To	tals	.277	526	1775	253	492	104	8	46	247	4	15	23	209	229	22	5	.423	.358	38
ML To	otals	.276	544	1832	259	505	106	8	47	252	4	15	24	220	238	24	5	.419	.358	38

CAREER TRANSACTIONS

2000 — Selected by the Cleveland Indians organization in the 26th round of the June Draft, did not sign. 2003 — Selected by the Arizona Diamondbacks organization in the 1st round (19th selection overall) of the First-Year Player Draft. 2009 — On disabled list, May 12 to November 19; included rehabilitation assignment to Visalia, August 11 to 13. 2010 — On disabled list, April 19 to May 7; included rehabilitation assignment to Reno, May 5 to 7. Traded to the Oakland Athletics with cash considerations for minor league pitcher Sam Demel, June 15. On disabled list, July 1 to August 15; included rehabilitation assignments to Arizona A's, August 8 to 10, Stockton, August 11 to 12, and Sacramento, August 13 to 15. On disabled list, August 20 to November 3.

YEAR TEAM	AVG	G	AB	R	Н	2B	3B	HR	RBI	SH	SF	HP	ВВ	SO	SB	CS	SLG	OBP	Ε
2007 ARZ vs. CHC	.125	3	8	0	1	1	0	0	1	0	1	0	0	3	0	0	.250	.111	0
		LE	EAG	UE (CHA	MP	ION	SHI	P SE	RIE	SR	ECC	ORD						
YEAR TEAM	AVG	G	AB	R	Н	2B	3B	HR	RBI	SH	SF	НР	ВВ	SO	SB	cs	SLG	ОВР	Ε

0 .333 .333 2

DIVISION SERIES RECORD

2007 ARZ vs. COL

333

CAREER AVG. AB H HR RB Ws. TEAM AVG. AB H HR RB AVG. AB			V	S. 1	THE	AMERICAI	N LE	E			В	ALLP	ARK	(BRI	EAKI	DOV	VN		
AVG. AB	2010					CARFER									AVG.	AB	н	HR	RBI
250		AB	Н	HRI	RBI		AVG.	AB	Н	HR	RBI	AT&T Par	k						
			2	0	1	Baltimore	.259	27	7	0	3	Ballpark is	n Arlingto	on	.000	6	0	0	1
Camden Yards	_	0			0	Boston	.200	15	3		0	Busch Sta	adium		.362		17		
Chase Field	_					Chicago	_				-	Busch Sta	adium I			3	-		
Children Bank Park 3.24 37 12 2 9 1 2 1 1 2 1 2 2 1 2 3 3 3 2 4 0 1 2 3 3 3 2 4 0 1 2 3 3 3 3 3 3 3 3 3	_						_												
Description Constraint Co	-	-	-	-	-					-	-								
Dodger Stadium	_													k					
Color	_																		
	_											-							
Metrodome	_											,		all Pa					
Miller Park				-	-									uii i u					
Nationals Park 1	.000																		
VS. THE NATIONAL LEAGUE	_	0	0	0	0			6		0	1	Minute M	aid Park			25		1	
VS. THE NATIONAL LEAGUE	.190	21	4	1	2	Toronto	.190	21	4	1	2	Nationals	Park		.364	11	4	0	0
CAREER												Oakland (Coliseun	ı					
CARLELR AVG. AB H HR RB vs. TEAM AVG. AB H R RB			٧	s. ⁻	THI	E NATIONAI	L LEA	I GUI	Ξ					um		-			
ANG. AB	2010																		
Shea Stadium		AB	Н	HRI	RBI		AVG.	AB	н	HR	RBI								
333 21 7 0 3 Atlanta 3.49 86 30 1 10 3.75 8 3 0 0 Chicago 341 82 28 2 13 3	_						_												
375	.333	21	7	0	3	Atlanta	.349	86	30	1	10								
336		8				Chicago	.341	82	28										
Monthly BreakDown		11			-	Cincinnati													
Third Thir																			
Principle Prin					-										.020			·	·
286										-			FIEL	DINC	3 ST/	ATIS	TICS	3	
New York 18						•						Circt Dec							
					-									G	PΩ	Λ	E	TC	ΠĐ
100 20 2 0 0 Pittsburgh .226 93 21 2 14 2006 .990 129 1110 81 12 1203 111 217 23 5 0 2 St. Louis .313 96 30 3 18 2007 .988 108 859 48 11 918 86 263 19 5 0 0 San Diego .276 214 59 6 31 2008 .993 68 533 30 4 567 34 34 2 2 0 0 San Francisco .301 186 56 7 25 2009 .977 6 42 1 1 44 5 5 5 2 2 2 4 1 1 44 5 5 2 2 2 4 1 2 2 2 2 2 4 2 2 2 2																			
217 23 5 0 2 St. Louis .313 96 30 3 18 2007 .988 108 859 48 11 918 86 .263 19 5 0 0 San Diego .276 214 59 6 31 2008 .993 68 533 30 4 567 34 .143 14 2 0 0 San Francisco .301 186 56 7 25 2009 .977 6 42 1 1 1 44 5 .2010 .000 3 2 7 2 0 29 4 .2010 .000 3 2 7 2 0 0 29 4 .2010 .000 3 2 7 2 0 0 29 4 .2010 .2010 .000 3 2 7 2 0 0 29 4 .2010 .2010 .000 3 2 7 2 0 0 29 4 .2010 .2010 .000 3 2 1 0 0 0 0 2 .2010 .2	.100			-	-														
2010				0	2	•		96			18								
MONTHLY BREAKDOWN	.263	19	5	0	0	San Diego	.276	214	59	6	31	2008	.993	68	533	30	4	567	34
Totals .989 334 2742 174 33 2949 259	.143	14	2	0	0	San Francisco	.301	186	56	7	25	2009	.977	6	42	1	1		5
Third Base YEAR PCT. G PO A E TC DP	_	0	0	0	0	Washington	.377	53	20	4	11						-		
CAREER AVG. AB H HR RBI by MONTH AVG. AB H HR RBI L267 329 88 9 57												Totals	.989	334	2742	174	33	2949	259
AVG. AB H HRRBI by MONTH AVG. AB H HR RBI — 0 0 0 0 0 March				MC	JN.	THLY BREA	KDO	WN				Third Day							
AVG. AB H HRRBI by MONTH AVG. AB H HR RBI — 0 0 0 0 March .333 3 1 0 1 .267 45 12 0 2 April .267 329 88 9 57 .191 68 13 0 5 May .257 338 87 7 47 .277 83 23 1 8 June .273 322 88 4 29 — 0 0 0 0 0 July .307 257 79 11 44 .083 12 1 1 1 1 August .248 323 80 8 35 — 0 0 0 0 September .316 253 80 7 38 — 0 0 0 0 October .286 7 2 1 1 BATTING BREAKDOWN CAREER AVG. AB H HRRBI by CATEGORY AVG. AB H HR RBI .231 121 28 2 8 Home .285 924 263 27 144 .241 87 21 0 8 Road .267 908 242 20 108 .233 60 14 1 3 Day .260 549 143 10 57 .236 148 35 1 13 Night .282 1283 362 37 195	2010					CAREER								G	PΩ	٨	_	TC	DΒ
	AVG.													_				_	
267 45 12 0 2 April .267 329 88 9 57 .191 68 13 0 5 May .257 338 87 7 47 .277 83 23 1 8 June .273 322 88 4 29 — 0 0 0 0 0 July .307 257 79 11 44 .083 12 1 1 1 August .248 323 80 8 35 — 0 0 0 0 September .316 253 80 7 38 — 0 0 0 0 0 Cotober .286 7 2 1 1 BATTING BREAKDOWN 2010 CAREER AVG. AB H HR RBI by CATEGORY AVG. AB H HR RBI .231 121 28 2 8 Home .285 924 263 27 144 .241 87 21 0 8 Road .267 908 242 20 108 .233 60 14 1 3 Day .260 549 143 10 57 .236 148 35 1 13 Night .282 1283 362 37 195	_																		
277 83 23 1 8 June														_		•	•		٠
0 0 0 0 0 July .307 257 79 11 44 2005 1 0 0 0 0 0 0 0 0 0 0 0 0 0 0 0 0 0												Outfield							
.083 12 1 1 1 August .248 323 80 8 35	.211											YEAR	PCT.	G	PO	Α	Е	TC	
0 0 0 0 0 September 316 253 80 7 38 2008 981 77 146 5 3 154 3 2008 981 77 146 5 3 154 3 2009 972 23 35 0 1 36 0 2009 972 23 23 2009 972 23 2009 972 23 23 2009 972 23 23 2009 972 23 23 2009 972 23 23 20	U83			-									_		-	-	-		
BATTING BREAKDOWN CAREER AVG. AB H HR RBI by CATEGORY AVG. AB H HR RBI 231 121 28 2 8 Home	.003					•													
BATTING BREAKDOWN 2010 .990 52 95 3 1 99 0	_																		
2010 CAREER AVG. AB H HR RBI by CATEGORY AVG. AB H HR RBI 231 121 28 2 8 Home .285 924 263 27 144 2.41 87 21 0 8 Road .267 908 242 20 108 2.33 60 14 1 3 Day .260 549 143 10 57 2.36 148 35 1 13 Night .282 1283 362 37 195		·	·	·	·	Colobol	.200		_										
2010 CAREER AVG. AB H HR RBI by CATEGORY AVG. AB H HR RBI .231 121 28 2 8 Home .285 924 263 27 144 .241 87 21 0 8 Road .267 908 242 20 108 .233 60 14 1 3 Day .260 549 143 10 57 .236 148 35 1 13 Night .282 1283 362 37 195				В	ATT	ING BREA	KDOV	۷N											
AVG. AB H HR RBI by CATEGORY AVG. AB H HR RBI .231 121 28 2 8 Home .285 924 263 27 144 .241 87 21 0 8 Road .267 908 242 20 108 .233 60 14 1 3 Day .260 549 143 10 57 .236 148 35 1 13 Night .282 1283 362 37 195	2010											iotais	.303	100	213	٠	,	LJL	J
.231 121 28 2 8 Home .285 924 263 27 144 .241 87 21 0 8 Road .267 908 242 20 108 .233 60 14 1 3 Day .260 549 143 10 57 .236 148 35 1 13 Night .282 1283 362 37 195		AB	н	HR	RBI		AVG	AR	н	HR	RBI								
.241 87 21 0 8 Road .267 908 242 20 108 .233 60 14 1 3 Day .260 549 143 10 57 .236 148 35 1 13 Night .282 1283 362 37 195																			
.236 148 35 1 13 Night .282 1283 362 37 195																			
	.233	60	14	1	3	Day	.260	549	143	10	57								

.265 1085 288

.269 1321 355

20 4 1 3

.290

.294

.279 473 132

.316 38 12

.143 49 7 3 12

747 217

511 150

21 145

26 107

16 66

31 186

9 190

0 41

Pre-ASG

Post-ASG

vs. RHP

Bases Loaded

Designated Hitter .200

Pinch Hitter

RISP

1 14

1 0 0

5

2 0 0

.245

.083 12 1 1 1

.243 37 9 0 2 vs. LHP

.234 171 40 2 14

.240 50 12

.333 3 1 0 1

.167 6

.400

196 48 1 15

JACKSON'S CAREER BESTS

Hits: 4 (four times), last: September 21, 2008 at Colorado

Home Runs: 2 (three times), August 10, 2007 vs. Washington; July 15, 2006 vs. Milwaukee; August 6, 2005 vs. Colorado

Runs Batted In: 4 (five times), last: April 18, 2008 vs. San Diego

Stolen Bases: 1 (24 times), last: August 17, 2010 vs. Toronto

Hitting Streak: 13, April 25 to May 13, 2006

Hitless Streak (At Bats): 19, August 6 to 24, 2005

Grand Slams: None.

Pinch-Hit Home Runs: 3, April 14, 2009 vs. St. Louis (Kinney); July 26, 2007 vs. Florida (Miller); July 30, 2006 at Houston (Lidge)

Inside-The-Park Home Runs: None. Game Ending Home Runs: None. Lead Off Home Runs: None.

KEVIN KOUZMANOFF

THIRD BASEMAN

Height/Weight: 6-1 / 210 Bats/Throws: Right / Right Birthdate: July 25, 1981 Opening Day Age: 29

Birthplace/Resides: Newport Beach, California / Evergreen, Colorado

Major League Service: 4 years, 30 days

Obtained: Acquired from the San Diego Padres with infielder Eric Sogard for outfielders Scott Hairston and Aaron Cunningham, January 16, 2010

Contract Status: First year of a one-year contract through 2011.



5

CAREER HIGHLIGHTS

Has played for three teams in five Major League seasons...has at least 30 doubles, 15 home runs and 70 RBI in each of his last four seasons...led the A's in home runs (16) and tied for the lead in RBI (71) in his first season with Oakland in 2010...spent three seasons with San Diego from 2007-09...set the National League record for fielding percentage by a third baseman with a .990 mark in 2009...set a Padres single season record with 15 hit by pitches in 2008...tied the San Diego rookie record with 18 home runs in 2007...was originally drafted by Cleveland in the sixth round of the 2003 draft and made his Major League debut with the Indians in 2006...became the first player in ML history to hit a grand slam on the first pitch of his first career plate appearance, Sept. 2, 2006 at Texas.

2010 HIGHLIGHTS

Led the A's in home runs (16) and extra base hits (49), and tied for the team lead in RBI (71)...however, all three figures were the lowest totals over his four full seasons, as were his .247 batting average, .283 on-base percentage and .396 slugging percentage...had career-highs in doubles (32) and stolen bases (2)...the 16 home runs were the fewest by a team leader in Oakland history...the previous low was 17 by Mitchell Page in 1978, and Dwayne Murphy and Davey Lopes in 1983...the 71 RBI were second lowest by an Oakland team leader to Page's 70 in 1978...his .283 on-base percentage ranked fourth lowest in the American League and was the lowest by an Athletic since Scott Brosius had a .259 mark in 1997... hit .214 with runners in scoring position...was batting .266 at the All-Star Break but then hit .216 after the break, which ranked fifth lowest in the AL...combined for a .244 batting average in April and May, .303 in June and July, and .182 from Aug. 1 through the end of the season...batted .228 over the first six innings of a game, .289 with seven of his 16 home runs in the seventh inning or later...hit 11 of his 16 home runs on the road, 10 were solo shots...had eight first-pitch home runs, which tied for third most in the AL...24 of his 78 career home runs have come on the first pitch...had a .336 batting average when leading off an inning...hit .343 in 17 interleague games, compared to a .233 batting average against AL competition...now has a .320 (70 for 219) career average in interleague play...appeared exclusively at third base, where he made 140 starts...committed 12 errors for a .968 fielding percentage, which ranked fourth among the eight AL qualifiers at third base...had a career-high 278 assists...hit in every spot in the order from third through seventh...led the A's with 57 starts batting clean-up and 42 hitting fifth... batted .270 when hitting fourth, .220 from the five spot.

OAKLAND: Made his fourth consecutive Opening Day start at third base, his first with the A's... grounded into two double plays that day, tying the Oakland Opening Day record set by Scott Hatteberg in 2002 and also matched in 2010 by Ryan Sweeney...hit safely in 16 consecutive home games from May 8 to June 21 (24 for 64, .375), which tied for the third-longest home hitting streak in Oakland history...his fourth inning double May 12 at Texas was the 100th of his career...had a career-high 15-game hitting streak from May 31 to June 15...hit .458 (27 for 59) with three doubles, three home runs and 11 RBI during the streak...made his only pinch-hitting appearance of the season June 2 at Boston, hitting a solo home run off Papelbon in the ninth inning of a 6-4 A's loss...it was his first career pinch homer...is now a .333 (4 for 12) career hitter in the pinch with seven RBI...homered in three straight games for the first time in his career, June 2-4...singled off Fernando Rodney in the eighth inning June 7 against Los Angeles for his 500th career hit...had a career-best streak of five consecutive multiple hit games from June 8 to 12 (12-for-22, .545)...went 4-for-4 June 20 at St. Louis, his fifth career game of four or more hits...all five of those games have come on the road against NL teams...had two hits the next day against Cincinnati to lift his batting average to .293...then hit .200 over his final 73 games...batted .336 (36-for-

107) with five home runs in June, his best one-month figures in 2010...had a career-long 0-for-30 streak from June 25 to July 5...at the time, it was the longest hitless streak by an Athletic since Scott Brosius also had a 0 for 30 streak from Aug. 26-Sept. 19, 1995...set an Oakland record with five consecutive games with a grounded-into-double play from June 29 to July 3...the previous mark was four (three times, last by Scott Hatteberg from Sept. 13-16, 2005)...had his first walk-off hit as an Athletic with a RBI single in the bottom of the 10th inning July 20 against Boston...it was his fourth career gamending RBI (three singles, one walk)...scored a career-high tying three runs July 31 at Chicago (fourth time)...went 6-for-53 (.113) over a 17-game stretch from Aug. 6 to 24 before going 9-for-20 (.450) with four multiple hit games over his next five games...finished August with a .206 batting average...missed 13 games from Sept. 6 to 20 with lower back spasm...returned Sept. 21, starting 11 of the A's final 13 games at third base...went 6-for-44 (.136) over that span, but two of the hits were home runs.

CAREER

2009—Played in 141 games for the Padres, including 134 starts at third base...tallied a career-best 88 RBI...ranked among the club leaders in hits (3rd), doubles (t-1st), home runs (2nd), and RBI (2nd)... set the National League record for fielding percentage by a third baseman with a .990 mark...made just three errors in 311 total chances...no previous NL third baseman had committed fewer than six errors in a season with at least 300 total chances...previous record was .987 by Vinny Castilla in 2004...donated one of his game-used gloves to the National Baseball Hall of Fame following the season...committed his first error of the season May 29 at Colorado, snapping a 72-game errorless streak dating back to Aug. 30, 2008...his final error came July 16 and he finished the season with a 53-game errorless streak...hit .274 after the All-Star break after hitting .244 over the first half...posted a .335 on-base percentage and a .443 slugging percentage in the second half...went 47 for 155 (.303) with runners in scoring position... hit lefties at a .291 clip while batting .241 against right-handers...recorded 33 multi-hit games, including a career-high five-hit effort Aug. 13 at Milwaukee, a four-hit game and 10 three-hit games...missed time during the last month of the season while suffering from a strained left calf and back tightness... was not placed on the disabled list.

2008—Set single-season career highs in nearly every offensive category in his second year with the Padres, hitting .260 with 31 doubles, 23 home runs and 84 RBI in 154 games...set single-season marks in games, at-bats, runs, hits, triples and home runs...after the season, underwent successful arthroscopic surgery on his right shoulder in November...the procedure was performed by Dr. Heinz Hoenecke and Dr. Jan Fronek at Scripps Green Hospital...his 624 at-bats paced the Padres and ranked sixth in the National League...had a team-best 47 multiple-hit contests...played 154 games at third base, all in a starting role...posted a .974 fielding percentage, which ranked third-best among Major League third basemen...led ML third basemen with 128 putouts and 34 double plays...tied for first with 416 total chances, was second with 1379.0 innings played and third with 277 assists...19 of his 23 home runs came off right-handed pitching...scored San Diego's only run in a 22-inning loss to Colorado April 17, playing all 22 frames at third base...his nine at-bats in that game tied the club record for extra-inning contest...also played all 18 innings at third base May 25 vs. Cincinnati...cracked five long balls during a 10-game homestand from May 19 to 29...hit a career-high two homers May 25 vs. Cincinnati... grounded into a 5-4-3 triple play in the eighth inning May 30 at San Francisco...had a 10-game hit streak from June 13-30, hitting .390 (16 for 41) with three homers and nine RBI during that stretch...belted his third-career grand slam June 14 at Cleveland...scratched from the lineup June 17 at New York (AL) due to a sore lower back sustained while fielding ground balls during batting practice...missed six games with the injury...drove in 45 runs after the All-Star break, which tied for 10th in NL...turned an unassisted double play to close out an 8-3 Padres win Aug. 9 at Colorado, becoming the first third baseman to turn a game-ending, unassisted double play since the Astros Bill Spiers vs. the Braves, April 2, 1997 (Elias)...established a single-season club record when he was hit by a pitch for the 14th time Sept. 17 at Colorado, passing Gene Tenace's 13 hit by pitches in 1977...had 15 hit by pitches overall, which ranked second in the NL.

2007—Rookie third baseman finished with a .275 average, 30 doubles, 18 home runs and 74 RBI in 145 games...the 18 homers tied the Padres rookie record (Benito Santiago, 1987) and his 74 RBI marked the second most in club history for a rookie (Santiago, 79)...following the season, was named the 2007 Favorite New Padre by The Madres, a group of volunteers who have assisted the Padres front office and served local youth baseball since 1972...ranked among NL rookie leaders in doubles (t-2nd), RBI (3rd), multi-hit games (4th, 35), home runs (5th), hits (5th), extra-base hits (5th, 50) and total bases (5th,

221)...also placed among all-time Padres rookie leaders in doubles (4th), batting average (5th) and hits (7th)...set marks for a San Diego rookie third baseman in games, at-bats, runs, hits, doubles, homers, RBI, walks, batting average, on-base percentage (.329) and slugging (.457)...played in 136 games at third base, including 128 starts...hit at a .356 clip off left-handed pitching, ninth among NL batters... was the fourth San Diego rookie to start at third base on Opening Day...batted .309 over his last 118 games beginning May 10...knocked his second career grand slam May 25 vs. Milwaukee...hit .352 over 50 games from Aug. 7 through the end of the season, the fifth best mark in the NL during that span... batted a team-best .380 in September...reached base in 20 consecutive contests from Sept. 5-26, batting .464 with eight walks and two hit by pitches...collected 14 RBI over the 20-game span...reached base safely in 10 straight plate appearances, Sept. 9-13, with eight hits and two walks...notched eight consecutive hits during the span, tying Dave Winfield (July 29-31, 1979), Tony Gwynn (April 22-24, 1994) and Brian Giles (June 19-22, 2005) for the club record for hits without making an out.

2006—Was selected by the Indians from Triple-A Buffalo Sept. 2 and made his Major League debut that night at Texas...hit a grand slam on the first pitch of his first at-bat in the first inning off Edinson Volquez...became only the third Major Leaguer to hit a grand slam in his first plate appearance and the first ever on the first pitch...is also the fourth Major Leaguer and first American League player to hit a grand slam in his debut...homered in his second game Sept. 3 (off Kevin Millwood)...became the third Indians player to homer in his first two games, joining Earl Averill and Josh Bard...made 13 starts at designated hitter and two at third base...hit safely in nine of his 16 games, going 12 for 56 (.214) with three homers and 11 RBI...compiled a .379 combined average between Double-A Akron and Triple-A Buffalo, the second best mark in all of minor league baseball...honored with the Indians organization's 2006 Lou Boudreau Award as the top position player in their minor league system...had the highest on-base percentage (.437) in the club's farm system...between Akron and Buffalo, hit .450 off lefthanders and .346 off righties...batted .336 with runners in scoring position and .387 with runners on base...began the season at Akron and hit .440 in May with six home runs and 26 RBI in 23 games to earn Topps Eastern League Player of the Month honors...missed three weeks from June 16-July 4 with a strained left hamstring...promoted to Triple-A July 28 and hit safely in 23 of 27 tilts...played for the Peoria Javelinas in the Arizona Fall League and hit .382 with two home runs and 10 RBI in 15 games... was named to the AFL All-Prospects Team.

2005—Season was limited to 71 games due to a lower back injury...began the campaign at Single-A Kinston...named to the Carolina League All-Star Team prior to his injury...was leading the league in batting average before going on the shelf...was on the disabled list from June 3-Aug. 8...played three games at Short-A Mahoning Valley on a rehab stint, Aug. 4-8...returned to Kinston and finished with a .339 average with 20 doubles, 12 home runs and 58 RBI in 68 games overall.

2004—Spent most of the season at Single-A Lake County in his first full professional season...finished second in the South Atlantic League in batting average (.330), fourth in hits (156) and tied for fourth in doubles (35)...named to the SAL Midseason and Postseason All-Star teams...played in the Arizona Fall League after the season and injured his back after falling down the dugout steps while chasing a foul ball.

2003—Gained his first experience in the professional ranks at Short-A Mahoning Valley after signing June 3...his eight home runs tied for third in the New York-Penn League.

PERSONAL/MISCELLANEOUS

Kevin Kouzmanoff...graduated from Evergreen (CO) High School in 1999 where he wrestled, played football and baseball...played two years at Cochise (AZ) Junior College and one at the University of Arkansas-Little Rock...played one year at the University of Nevada-Reno and was Western Athletic Conference Player of the Year in 2003...signed by Indians scout Don Lyle.

					LI	FET	IME	PL/	AIY	IG R	ECC	DRD)							
Year	Club	AVG.	G	AB	R	Н	2B	3B	HR	RBI	SH	SF	HP	ВВ	SO	SB	CS	SLG	OBP	Ε
2003	Mahoning Valle	y.272	54	206	31	56	8	1	8	33	0	4	3	21	36	2	1	.437	.342	6
2004	Lake County	.330	123	473	74	156	35	5	16	87	0	5	9	44	75	5	4	.526	.394	14
	Akron	.208	7	24	3	5	1	1	1	6	0	1	0	2	5	0	0	.458	.259	3
2005	Kinston	.339	68	254	47	86	20	4	12	58	0	4	5	24	51	3	1	.591	.401	12
	Mahoning Valle	y .143	3	7	0	1	0	0	0	0	0	0	0	1	2	0	0	.143	.250	2
2006	Akron	.389	67	244	46	95	19	1	15	55	0	3	6	23	34	2	3	.660	.449	10
	Buffalo	.353	27	102	22	36	9	0	7	20	0	2	1	10	12	2	1	.647	.409	5
	CLEVELAND	.214	16	56	4	12	2	0	3	11	0	0	0	5	12	0	0	.411	.279	1
2007	SAN DIEGO	.275	145	484	57	133	30	2	18	74	2	6	10	32	94	1	0	.457	.329	22
2008	SAN DIEGO	.260	154	624	71	162	31	4	23	84	0	6	15	23	139	0	0	.433	.299	11
2009	SAN DIEGO	.255	141	529	50	135	31	1	18	88	0	6	11	27	106	1	0	.420	.302	3
2010	OAKLAND	.247	143	551	59	136	32	1	16	71	0	5	6	24	96	2	1	.393	.283	12
AL To	tals	.244	159	607	63	148	34	1	19	82	0	5	6	29	108	2	1	.397	.283	13
NL To	tals	.263	440	1637	178	430	92	7	59	246	2	18	36	82	339	2	0	.436	.309	36
ML To	otals	.258	599	2244	241	578	126	8	78	328	2	23	42	111	447	4	1	.425	.302	49

CAREER TRANSACTIONS

2003 — Selected by the Cleveland Indians organization in the sixth round of the First-Year Player Draft. 2006 — Traded to the San Diego Padres with pitcher Andrew Brown for infielder Josh Barfield, November 8. 2010 — Traded to the Oakland Athletics with infielder Eric Sogard for outfielders Scott Hairston and Aaron Cunningham, January 16.

		V	3. 1	HE	<u> AMERICA</u>	N LEA	GUE			
2010					CAREER					
AVG.	AB	Н	HRI	RBI	vs. TEAM	AVG.	AB	Н	HR	RBI
.105	38	4	0	5	Baltimore	.119	42	5	0	6
.333	18	6	2	4	Boston	.250	28	7	2	4
.233	30	7	1	2	Chicago	.243	37	9	2	5
.320	25	8	0	9	Cleveland	.368	38	14	2	15
.130	23	3	0	1	Detroit	.130	23	3	0	1
.360	25	9	1	10	Kansas City	.345	29	10	1	10
.257	74	19	3	8	Los Angeles	.267	86	23	5	12
.273	22	6	1	3	Minnesota	.268	41	11	1	4
.184	38	7	1	3	New York	.184	38	7	1	3
_	0	0	0	0	Oakland	.348	23	8	1	7
.180	61	11	2	5	Seattle	.242	128	31	4	14
.200	35	7	0	2	Tampa Bay	.224	49	11	1	5
.278	72	20	3	9	Texas	.263	99	26	5	14
.261	23	6	0	3	Toronto	.226	31	7	0	3

		V	S. ⊺		E NATIONAI	_ LEA	GUE			
2010 AVG.	AB	н	HR F	ום	CAREER vs. TEAM	AVG.	AB	н	HR	RBI
AVG.										
_	0	0	0	0	Arizona	.260	173	45	5	25
_	0	0	0	0	Atlanta	.262	65	17	2	14
.364	11	4	0	0	Chicago	.243	74	18	3	12
.250	12	3	1	2	Cincinnati	.376	85	32	8	24
-	0	0	0	0	Colorado	.279	183	51	5	22
-	0	0	0	0	Florida	.306	62	19	1	6
_	0	0	0	0	Houston	.172	64	11	2	6
-	0	0	0	0	Los Angeles	.235	187	44	6	33
_	0	0	0	0	Milwaukee	.309	81	25	4	15
-	0	0	0	0	New York	.205	73	15	1	7
_	0	0	0	0	Philadelphia	.273	77	21	3	6
.167	12	2	0	1	Pittsburgh	.234	77	18	2	9
.333	12	4	1	1	St. Louis	.234	77	18	3	12
_	0	0	0	0	San Diego	_	0	0	0	0
.500	20	10	0	3	San Francisco	.265	211	56	6	20
_	0	0	0	0	Washington	.254	63	16	2	14

			IVI	<u> N</u>	INLI DRE	ANDU	VIN			
2010 AVG.	ΔR	н	HRI	RRI	CAREER by MONTH	AVG.	AB	н	HR	RBI
_	0	0	0	0	March	.200	5	1	0	0
.256	90	23	1	13	April	.226	363	82	5	33
.234	107	25	2	12	May	.257	385	99	14	56
.336	107	36	5	14	June	.281	359	101	17	59
.261	88	23	2	12	July	.278	363	101	13	59
.206	97	20	2	14	August	.260	400	104	12	59
.157	51	8	3	5	September	.252	345	87	16	61
.091	11	1	1	1	October	.125	24	3	1	1

MONTHLY PREAKDOWN

			В	<u> </u>	ING BREAK	KDOV	MN			
2010					CAREER					
AVG.	AB	Н	HR	RBI	by CATEGORY	AVG.	AB	Н	HR	RBI
.261	261	68	5	35	Home	.242	1066	258	30	141
.234	290	68	11	36	Road	.272	1178	320	48	187
.256	176	45	5	22	Day	.264	610	161	23	87
.243	375	91	11	49	Night	.255	1634	417	55	241
.266	338	90	8	40	Pre-ASG	.256	1252	320	39	163
.216	213	46	8	31	Post-ASG	.260	992	258	39	165
.261	138	36	3	14	vs. LHP	.281	630	177	20	78
.242	413	100	13	57	vs. RHP	.248	1614	401	58	250
.214	154	33	3	53	RISP	.261	624	163	20	241
.308	13	4	0	14	Bases Loaded	.286	70	20	3	56
1.000	1	1	1	1	Pinch Hitter	.333	12	4	1	7
_	0	0	0	0	Designated Hitte	er .184	49	9	3	9

BALLPAR	K BRE	EAKI	DOM	/N	
	AVG.	AB	Н	HR	RBI
Angel Stadium	.229	48	11	4	8
AT&T Park	.295	122	36	3	14
Ballpark in Arlington	.269	67	18	4	9
Busch Stadium	.265	49	13	2	8
Camden Yards	.087	23	2	0	3
Chase Field	.300	90	27	4	13
Citi Field	.154	13	2	0	1
Citizens Bank Park	.372	43	16	3	5
Comerica Park	.063	16	1	0	1
Coors Field	.275	91	25	3	10
Dodger Stadium	.284	95	27	4	21
Fenway Park	.400	10	4	2	2
Great American	.314	35	11	3	12
Kauffman Stadium	.385	13	5	1	7
Miller Park	.340	50	17	2	9
Minute Maid Park	.188	32	6	1	4
Nationals Park	.346	26	9	1	8
Oakland Coliseum	.267	273	73	5	38
PETCO Park	.239	787	188	25	106
PNC Park	.296	27	8	1	4
Progressive Field	.250	48	12	2	10
RFK Stadium	.222	9	2	0	1
Rogers Centre	.261	23	6	0	2
Safeco Field	.229	70	16	2	7
Shea Stadium	.208	24	5	1	4
Sun Life Stadium	.321	28	9	0	5
Target Field	.091	11	1	0	0
Tropicana Field	.316	19	6	1	3
Turner Field	.242	33	8	1	7
U.S. Cellular Field	.294	17	5	2	4
Wrigley Field	.194	36	7	0	0
Yankee Stadium	.125	16	2	1	2

FIELDING STATISTICS

Third Ba	se						
YEAR	PCT.	G	PO	Α	Е	TC	DP
2006	.857	2	2	4	1	7	0
2007	.932	136	91	209	22	322	12
2008	.974	154	128	277	11	416	34
2009	.990	139	94	214	3	311	24
2010	.968	142	90	278	12	380	29
Totals	.966	573	405	982	49	1436	99

KOUZMANOFF'S CAREER BESTS

Hits: 5, August 13, 2009 at Milwaukee; 4 (four times), last: June 20, 2010 at St. Louis

Home Runs: 2, May 25, 2008 vs. Cincinnati

Runs Batted In: 4 (five times), last: June 8, 2009 vs. Arizona

Stolen Bases: 1 (four times), last: August 28, 2010 at Texas

Hitting Streak: 15, May 31 to June 15, 2010

Hitless Streak (At Bats): 30, June 25 to July 5, 2010

Grand Slams: 3, June 14, 2008 at Cleveland (Edward Mujica); May 25, 2007 vs. Milwaukee (David Bush); September 2, 2006 at Texas (Edinson Volquez).

Pinch-Hit Home Runs: 1, June 2, 2010 at Boston (Jonathan Papelbon)

Inside-The-Park Home Runs: None Game Ending Home Runs: None Lead Off Home Runs: None.

TRYSTAN MAGNUSON

64

RIGHT-HANDED PITCHER

Height/Weight: 6-7 / 210 Bats/Throws: Left / Right Birthdate: June 6, 1985 Opening Day Age: 25

Birthplace/Resides: Vancouver, British Columbia / Louisville, Kentucky

Major League Service: None

Obtained: Acquired from the Toronto Blue Jays with Danny Farquhar

for Rajai Davis, November 17, 2010

Contract Status: First year of a one-year contract through 2011.



CAREER HIGHLIGHTS

Was acquired by the A's after going 8-10 with six saves and a 3.53 ERA (89 er in 226.2 ip) in 113 games, 24 starts, in three professional seasons in the Toronto organization...all 24 of his starts came in his first season in 2008, as he has pitched exclusively in relief the last two seasons...has allowed just three home runs in 145.0 innings over the last two years...led Eastern League relievers with an average of 1.23 walks per nine innings in 2010...pitched for the World Team in the 2010 Futures Games.

2010 HIGHLIGHTS

Spent the entire season at Double-A New Hampshire, where he was 3-0 with five saves and a 2.58 ERA in 46 appearances, all in relief...had career highs in games, saves and strikeouts (63)...yielded just one home run in 73.1 innings...issued 10 walks for an average of 1.23 walks per nine innings, which was the lowest mark among Eastern League relievers...finished second on the Fisher Cats pitching staff in appearances...allowed a .256 opponents batting average, including .237 (36 for 152) against right-handed hitters and .281 (34 for 121) against left-handers...surrendered his only home run and issued seven of his 10 walks to lefties...opponents hit .317 with runners in scoring position...posted a 1.96 ERA and .217 opponents batting average at home and did not allow a home run in 36.2 innings...compiled a 3.19 ERA and .292 opponents average on the road...had a 5.19 ERA in the ninth inning and a 1.77 ERA in all other innings...converted 5 of 7 (71.4%) save opportunities and allowed 15 of 29 (51.7%) inherited runners to score.

NEW HAMPSHIRE: Struck out a season-high four batters in 1.2 shutout innings April 15 against Binghamton...allowed a run in 2.0 innings April 22 at Binghamton but would not yield another run until June 12...had a 16-game, 24.2-inning scoreless streak from April 25 to June 12...issued a season-high two walks May 15 against Portland, his only outing where he walked more than one batter...finished May with a 0.00 ERA (17.1 ip) and .196 opponents batting average...then compiled a 5.54 ERA and .345 opponents average in eight games in June...his season ERA was 0.96 entering play June 20 but he allowed a season high five runs on a season high six hits in 1.0 inning that day against Erie...yielded his only home run of the season in his next outing June 24 at Harrisburg...was charged with his first blown save of the season in that game but ended up with the win...matched his season high with four strikeouts June 28 against Reading...pitched for the World Team in the Futures Game, July 11 at Anaheim (0.2 ip, 2 h, 1 r, 1 er, 2 bb, 0 so)...was also named to the EL Midseason All-Star team and pitched for the East All-Stars in the game at Harrisburg, July 14...retired the only two batters he faced in the seventh inning...tossed a season high 3.0 scoreless innings for his fifth and final save of the season, July 18 against Binghamton...made two postseason appearances for the Fisher Cats and had a loss and a 5.40 ERA (3.1 ip, 3 h, 2 r, 2 er, 0 bb, 6 so, 2 hr).

CAREER

2009—Began the year at Single-A Dunedin and was 4-1 with a save and a 2.77 ERA in 38 relief appearances before earning a promotion to Double-A New Hampshire Aug. 18...had a win and did not allow a run in five games and 10.0 innings for the Fisher Cats...combined for a 4-1 record and a 2.39 ERA in 43 appearances...the wins were a career high...surrendered just two home runs in 71.2 innings... allowed a .231 opponents batting average, including .228 against left-handed hitters and .233 against right-handers...opponents hit .230 with runners in scoring position, including .189 with RISP and two outs...allowed 12 of 28 (42.9%) inherited runners to score...tossed 2.0 scoreless and hitless innings May 2 at Tampa for his first professional win...had a 14.1-inning scoreless streak from June 13 to July

11...retired the final two batters in the second game of a doubleheader June 27 against Charlotte for his first career save...finished June with a 0.68 ERA in eight relief appearances and yielded a .133 batting average.

2008—Began his professional career at Single-A Lansing and went 0-9 with a 5.40 ERA in 24 games, all starts…had career highs in losses, starts and innings pitched (81.2)…led the Lugnuts in games started and ranked second in losses…allowed a .282 opponents batting average, including .272 against right-handed hitters and .291 against lefties…had a 6.80 ERA in 14 starts before the All-Star Break and a 3.98 ERA in 10 starts after the break…posted a 3.70 ERA at home, 7.14 on the road…tossed fewer than four innings in each of his first 11 starts and had just four outings where he pitched enough innings to qualify for the win…tossed a season high 5.0 innings four times, including Aug. 6 at South Bend when he did not allow a run…ended up with a no decision in a 3-1, 10-inning win…was placed on the disabled list Aug. 19 with a right shoulder inflammation and missed the remainder of the season.

PERSONAL/MISCELLANEOUS

Trystan Stewart Gwyn Magnuson was originally signed by Toronto scout Steve Miller...graduated from duPont Manual High School in 2002...attended the University of Louisville and made the baseball team as a walk-on...posted a 3.04 ERA in four seasons with the Cardinals, including 1.09 as a senior in 2007 when he helped Louisville to the College World Series...was drafted as a supplemental pick following the first round of the 2007 First-Year Draft as compensation for the loss of free agent Ted Lilly.

					L	IFE'	ТІМЕ	Pľ	ГСН	ING F	RECO	DRD	1							
Year	Club	W	L	ERA	G	GS	CG S	НО	sv	IP	Н	R	ER	HR	НВ	ВВ	IBB	SO	WP	BK
2008	Lansing	0	9	5.40	24	24	0	0	0	81.2	91	57	49	6	7	35	0	49	8	0
2009	Dunedin	4	1	2.77	38	0	0	0	1	61.2	56	23	19	2	4	27	1	45	3	0
	New Hampshire	1	0	0.00	5	0	0	0	0	10.0	4	0	0	0	0	1	0	7	0	0
2010	New Hampshire	3	0	2.58	46	0	0	0	5	73.1	70	22	21	1	2	10	0	63	2	1

CAREER TRANSACTIONS

2007 — Selected by the Toronto Blue Jays organization as a compensation pick (56th selection overall) following the first round of the First-Year Player Draft. 2010 — Traded to the Oakland Athletics with pitcher Danny Farquhar for outfielder Rajai Davis, November 17.

HIDEKI MATSUI

55

DESIGNATED HITTER/OUTFIELDER

Height/Weight: 6-2 / 210 Bats/Throws: Left / Right
Birthdate: June 12, 1974 Opening Day Age: 36

Birthplace/Resides: Ishikawa, Japan / Tokyo, Japan

Major League Service: 8 years

Obtained: Signed as a free agent, December 14, 2010

Contract Status: First year of a one-year contract through 2011.



CAREER HIGHLIGHTS

Is a .290 career hitter with 161 home runs and 681 RBI in 1,061 games over eight seasons in the Major Leagues after batting .304 with 332 home runs and 889 RBI in 1,268 games over 10 seasons with the Yomiuri Giants of the Japanese Leagues...has combined for a .297 average, 493 home runs and 1570 RBI in 2,329 games in Japan and the United States...needs seven home runs for 500 career...25 players have reached that plateau in the Major Leagues and another eight have done it in Japan but no one has combined for 500 in both leagues...was a nine-time All-Star in Japan (1994-2002) and a two-time American League All-Star (2003-04)...hit .321 (25 for 78) with eight home runs and 18 RBI in 22 career All-Star Series games in Japan...played for three Japan Series Champions with Yomiuri (1994, 2000 and 2002) and one World Series Champion with the Yankees (2009)...batted .286 with four home runs and 14 RBI in 21 career Japan Series games...was a three-time Central League Most Valuable Player (1996, 2000 and 2002) and a three-time home run champ (1998, 2000 and 2002)...spent his first seven seasons in the Majors with the New York Yankees (2003-09) and has also played for the Los Angeles Angels (2010)...has the most home runs, RBI and walks by a Japanese player in ML history...has 12 career grand slams, including six in the majors...did not miss a game in his first three seasons with Yankees, putting together a streak of 518 games to set the record for longest streak of consecutive games to start a Major League career...prior to that stretch, played in 1,250 consecutive games with Yomiuri, for a total professional baseball streak of 1,768 straight contests...was named World Series MVP in 2009 after hitting .615 (8 for 13) with three home runs and eight RBI, including a World Series record-tying six-RBI performance in Game 6 clincher.

2010 HIGHLIGHTS

Batted .274 with 21 home runs and 84 RBI in 145 games in his only season with Los Angeles...topped 20 home runs for the fifth time in his last seven seasons and it was the sixth time in eight Major League seasons he drove in 80 or more runs...the games played were his most since playing all 162 games for New York in 2005 but the batting average matched his lowest as a Major Leaguer (2009)...led the Angels with a .361 on-base percentage, was second in RBI and walks (67) and third in home runs... also topped the club with 24 go-ahead RBI and 22 multi-RBI games and ranked second with 35 two-out RBI...tied for fourth in the American League with 15 game-winning RBI...nine of his 21 home runs gave the Angels the lead...his batting average improved to .293 with runners on base and 14 of his 21 home runs came in that situation...tied for ninth in the AL in homers with runners on base...hit .289 (99 for 342) against right-handed pitching, .236 (33 for 140) against left-handers...drew 60 of his 67 walks against righties for a .394 on-base percentage, compared to .270 against lefties...the on-base percentage against righties was seventh best in the AL...batted .252 before the All-Star Break and .309 after the break...had a .238 average against a pitcher the first two times he saw him in a game and .421 after that...made 119 starts at designated hitter and 17 in left field...batted .263 with 16 home runs and 61 RBI in 120 games overall as a DH...ranked second among designated hitters in walks (60), third in RBI and sixth in home runs...did not commit an error in 18 games overall in left field (17 total chances)... also went 2 for 6 (.333) with two intentional walks as a pinch hitter...has a .333 (12 for 36) career average in the pinch with one home run, seven RBI and seven walks...hit in every spot in the order except first and third and saw his most action batting fifth (78 games) and fourth (38 games).

LOS ANGELES: Homered on Opening Day, April 5 against Minnesota, to become the 25th Angel to homer in his first game with the club...it was his fourth career Opening Day home run and he is now a .375 (12 for 32) hitter in eight MLB Opening Days with four home runs and 13 RBI...collected a pair

of doubles April 18 at Toronto and the first was his 200th in the majors... singled off David Huff in the fifth inning April 26 against Cleveland for his 1,000th ML hit...finished April with a .273 batting average but then hit .184 in May...had the game winning RBI single in the 10th inning of the Angels 4-3 win at Seattle May 8...it was the 1500th RBI of his career, including his time in Japan...hit his sixth Major League grand slam June 26 against Colorado...now has 12 grand slams in his professional career...batted .318 with a season best 19 RBI in the month of June but then hit .228 in July...was batting .243 through August 13...then had a season high in hits Aug. 14 against Toronto when he went 4 for 4 with three runs, a double, home run and two RBI...that began a season-ending stretch where he hit a Major League-leading .371 with seven home runs and 27 RBI...hit safely in a season high 10 consecutive games from Aug. 11 to 25...batted .486 (18 for 37) during the streak with 11 runs, six doubles, two home runs and 12 RBI...drove in a season high tying four runs Aug. 19 at Boston...finished August with a .304 batting average and then hit .344 in September.

CAREER

2009—Batted .274 with 28 home runs and 90 RBI in 142 games, including 116 starts at designated hitter...27 of his 28 home runs came as a DH, which led the majors set a Yankees record for a DH...batted .354 with runners in scoring position after the All-Star Break...hit a two-run home run on Opening Day at Baltimore, his third career Opening Day home run...hit a three-run home run in a June 12 win against the Mets, homering on his birthday for the second straight year...hit a three-run home run July 5 against Toronto for his 500th ML run...became just the second Japanese-born player to reach that plateau (also Ichiro)...hit his second career "walk-off" home run July 20 against Baltimore...named "MLB's Clutch Performer of the Month" for August, as he hit .281 with eight HR and 25 RBI...had six home runs and 18 RBI over an eight-game span from Aug. 13-25...went 10-for-32 (.313) with six home runs and 15 RBI in seven games on a road trip from Aug. 13-23...had three multi-homer games on trip, becoming just the second player in club history to accomplish the feat (also Mickey Mantle in 1966)...hit two three-run homers and drove in a career-high seven runs in an Aug. 21 win vs. Boston... hit two solo home runs Aug. 23 at Boston, his sixth career multi-homer game, second in three games and third in seven games...became the first Yankee to collect three multi-homer games over a personal seven-game span since Mickey Mantle in 1966...hit four home runs over a six-game span from Sept. 16-22...was named World Series MVP after hitting .615 (8 for 13) with three home runs and eight RBI, including a World Series record-tying six-RBI performance in the Game 6 clincher...also became the third player in ML history to bat .500 or above and hit three home runs in the same World Series, joining Babe Ruth and Lou Gehrig...missed the first 10 games of spring training rehabbing his left knee after arthroscopic surgery.

THE 500 HOME **RUN CLUB**

MLB (25)

762 Barry Bonds 755 Hank Aaron

714 Babe Ruth 660 Willie Mays

630 Ken Griffey, Jr.

613 Alex Rodriguez

609 Sammy Sosa 589 Jim Thome

586 Frank Robinson

583 Mark McGwire 573 Harmon Killebrew

569 Rafael Palmeiro

563 Reggie Jackson 555 Manny Ramirez

548 Mike Schmidt 536 Mickey Mantle

534 Jimmie Foxx 521 Willie McCovey

521 Frank Thomas 521 Ted Williams

512 Ernie Banks 512 Eddie Mathews

511 Mel Ott 509 Gary Sheffield

JAPAN (8)

504

868 Sadaharu Oh 657 Katsuya Nomura

Eddie Murray

Hiromitsu Kadota 567 536 Koji Yamamoto

525 Kazuhiro Kiyohara Hiromitsu Ochiai 504 Isao Harimoto

504 Sachio Kinugasa

Notes:

*Although Negro League statistics are incomplete and unofficial, Josh Gibson is widely credited as hitting over 500 home runs. *Japanese list courtesy of Wayne Graczky

2008—Hit .294 with nine home runs and 45 RBI in 93 games, including 66 starts at designated hitter, 20 in left field and two in right field...limited to 93 games due to a stint on the disabled list from June 23 to Aug. 18 with left knee inflammation...hit in six different spots in lineup from third through eighth... hit safely in 34 of 44 home games for a .323 average...batted safely in a career-high 17 straight games from April 18 to May 8, batting .365 (23 for 63)...reached base safely in 22 straight games from April 18-May 14...celebrated his 34th birthday, June 12 with a sixth-inning grand slam in the Yankees' 4-1 victory at Oakland...it was his fifth career grand slam...drove in his 500th Major League run with a solo home run in a Aug. 23 win at Baltimore, becoming the first Japanese-born player to reach the 500 RBI plateau...underwent arthroscopic surgery on his left knee on Sept. 22.

2007—Hit .285 with 100 runs, 25 home runs and 103 RBI in 143 games...made 111 starts in left field and 32 at designated hitter...drove in 100 runs for fourth time in the majors and scored 100 runs for third time...was on the 15-day disabled list from April 8 to 22 with a strained left hamstring and missed 12 games...recorded the 2,000th hit of his professional career with a double in a May 6 win vs. Seattle... became the 46th member honored into Japanese "Golden Players Club"...award is akin to Hall of Fame for professional baseball players in Japan...drove in at least one run in six consecutive games from June 5-10, matching the longest streak of career...named American League "Player of Month" for July after leading the majors with 13 home runs, 31 runs and a .735 slugging percentage while batting .345...the runs and home runs were the most in any month of career...homered in three straight games July 21-22 for the second time in his ML career...established a career-high with five hits in a July 22 win vs. Tampa Bay...hit the 100th home run of his ML career in an Aug. 5 win against Kansas City, becoming the first Japanese-born player to reach the 100 plateau in ML history...started all four Division Series games against Cleveland at designated hitter and batted .182...underwent arthroscopic surgery to clean the inside of his right knee Nov. 14.

2006—Despite missing four months with a fractured left wrist, he hit .302 with eight home runs and 29 RBI in 51 games, including 36 starts in left field and 13 at designated hitter...had played in 1,768 consecutive professional games before injury, May 11 against Boston (1,250 with Yomiuri Giants, 518 with Yankees)...set a Major League record with 518 consecutive games to start a career, surpassing the mark previously held by Ernie Banks (424, Chicago Cubs, 1953-56)...it was the longest streak by any Yankee since Lou Gehrig's 2,130-game streak...in an Opening Day win at Oakland, he reached base six times, going 4-for-4 with a home run, four RBI and two walks...removed from the May 11 loss to Boston in the top of the first inning after he suffered a fractured left wrist while diving for a fly ball... was on the 15-day disabled list from May 12-Sept. 11 and missed 110 games...underwent surgery, May 12...hit .273 with a double and a RBI during a four-game rehab assignment with Trenton during the Eastern League playoffs...reinstated from the DL Sept. 12 and went 4-for-4 vs. Tampa Bay that day... in his final 19 games after being reinstated from the DL, he hit .396 with three home runs and 10 RBI... batted .250 with one RBI in four ALDS games against Detroit

2005—Hit .305 with 108 runs, 45 doubles, 23 home runs and 116 RBI in 162 games...started 110 games in left field, 28 in center field, 19 at designated hitter, and four in right field...set career-highs in hits, doubles and RBI and his batting average was his best as a Major Leaguer...according to the Elias Sports Bureau, he became one of only two players who debuted since 1940 to have had at least 100 RBI in each of first three seasons in Majors (also Albert Pujols)...only one other Yankee had as many runs batted in as Matsui (330) over his first three seasons in the Majors (Joe DiMaggio, 432 from 1936-38)...tied for second in the American League with 45 doubles...also ranked second with a .354 average against left-handed pitching...was one of 10 Major Leaguers to play all 162 games...named AL Player of Week for the period ending June 19, batting .455 (10-for-22) with three home runs 22 total bases...reached base safely in a career-high 36 straight games from May 31-July 10...recorded the 500th hit of MLB career with a first-inning single Aug. 25 vs. Toronto...hit the 400th home run of his pro career Sept. 7 vs. Tampa Bay...hit .200 with four runs, one home run and one RBI in five ALDS games vs. the Angels.

	JAPANESE-BOR	N MAJOR	LEAGUE BASEB	ALL CAREE	R LEADERS
Home R	luns	Runs Ba	atted In	Walks	
161	Hideki Matsui	681	Hideki Matsui	483	Hideki Matsui
90	Ichiro Suzuki	558	Ichiro Suzuki	457	Ichiro Suzuki
48	Kenji Johjima	213	Dave Roberts	307	Dave Roberts
44	Tadahito Iguchi	211	Kazuo Matsui	238	Kosuke Fukudome
34	Kosuke Fukudome	205	Tadahito Iguchi	189	Tadahito Iguchi
Games		Hits		Doubles	•
1588	Ichiro Suzuki	2244	Ichiro Suzuki	258	Ichiro Suzuki
1061	Hideki Matsui	1109	Hideki Matsui	220	Hideki Matsui
832	Dave Roberts	721	Dave Roberts	124	Kazuo Matsui
672	So Taguchi	615	Kazuo Matsui	95	Dave Roberts
630	Kazuo Matsui	494	Tadahito Iguchi	91	Tadahito Iguchi

2004—Hit .298 with 109 runs, 31 home runs and 108 RBI in 162 games...started 160 games in left field and two in right field...the home runs were his best in the majors...was one of only four Major Leaguers to play in all 162 games...his 325 consecutive games played over his first two seasons were most by any player in Yankees history, surpassing the 323 straight games played by Bobby Richardson in 1961 and 1962...selected to the American League All-Star team, his second consecutive All-Star Game appearance (selected by Internet voting for the 32nd and final roster spot)...named AL Player of the Week from May 24-30, batting .524 (11-for-21) with 12 runs, two homers, seven RBI, 20 total bases, a .952 slugging percentage and a .655 on-base percentage...hit a grand slam, July 25 at Boston, his second of the season (also June 27 against the Mets)...homered in five of six games from Sept. 24-30...established a ML record for most extra-base hits in a post-season series of any length with nine in the ALCS against Boston...also tied the LCS record for most runs in a series (9) and established LCS records for most hits (14), total bases (28) and doubles (6)...all told, hit .412 (21-for-51) with three home runs and 13 RBI in 11 post-season games...in Game 3 of the ALCS at Boston, was 5-for-6 with 5 runs, two doubles, two home runs and five RBI, matching the MLB single-game post-season record for runs scored and RBI.

2003—Batted .287 with 16 home runs and 106 RBI in 163 games in his first season with the Yankees... made 110 starts in left field, 46 in center and two at designated hitter...led ML rookies in RBI, which was the highest single-season total by a Yankee rookie since 1936 (DiMaggio, 125)...his 42 doubles were the second-highest total by a rookie in franchise history (DiMaggio, 44 in 1936)...played in each of the Yankees' 163 games, setting an all-time single-season record by a rookie...tied for second in the AL with 13 outfield assists...elected to start the 2003 All-Star Game at U.S. Cellular Field...batted .493 in Interleague games...had a RBI single in the first inning in his Major League debut, Opening Day at Toronto, March 31...hit a grand slam in the home-opener against the Twins to become the first Yankee to hit a grand slam in his first game at Yankee Stadium...also became the fifth Yankee whose first Major League home run was a slam...named American League Player of Week June 23-29, batting .500 (14-for-28) with three doubles, two home runs and 14 RBI...named AL Rookie of Month for June after leading all rookies in average (.394), hits (41), doubles (11) and RBI (29)...hit his second career grand slam and had five RBI in Game 1 of the June 28 doubleheader against. New York (NL), then went 4-for-4 in Game 2...hit a walk-off home run, July 17 vs. Cleveland...batted .281 with a team-high 11 RBI in 17 post-season games, collecting at least one RBI in five consecutive post-season games.

2002—Won his third Central League Most Valuable Player Award, batting a career-high .334 with a league-leading and career-best 50 home runs for Yomiuri in his final season in Japan...also led the league with 107 RBI, 112 runs, a .461 on-base percentage and a .692 slugging percentage in 140 games...fell nine points shy of the Triple Crown as he finished second to Chunichi's Kosuke Fukudome in batting (.343)...also had career highs in slugging and extra base hits (78)...it was his seventh consecutive season with 30 or more home runs and his third straight 100-RBI season...extended his consecutive gamesplayed streak to 1,250, which was the longest active streak and second only to that of the Japanese "Iron Man" Sachiyo Kinugasa (2,215)...named to his ninth consecutive All-Star team...led the Giants to the Japan Series Championship over the Seibu Lions, batting .333 with four RBI in four games.

2001—Led the Central League with a .333 batting average and 107 runs scored...ranked second in home runs (36) and placed third in RBI (104)...added a career-high 120 walks for a career-best .463 on-base percentage...named to his eighth consecutive All-Star team.

2000—Earned his second Central League Most Valuable Player award after leading the league in runs (116), home runs (42) and RBI (108)...the runs scored were a career high as were his 108 strikeouts... hit .316, which was third best in the CL, and tied for second in doubles (32)...led Yomiuri to the Japan Series Championship, beating defending champions Fukuoka in six games...homered three times in the series...named to the All-Star team for the seventh time...honored with the Golden Spirit Award for the second consecutive season.

1999—Batted .304 with 42 home runs and 95 RBI in 135 games with Yomiuri...finished second in the Central League in home runs and ranked fifth in RBI...selected to his sixth All-Star team...honored with the Golden Spirit Award, given to the Japanese Professional Baseball Player who combines on-field accomplishments and off-field service in the community.

1998—Led the Central League in home runs (34) and RBI (100) and tied for the league lead in runs (103)...hit .292 and walked 104 times for a .421 on-base percentage...named to his fifth consecutive All-Star team.

1997—Ranked second in the Central League in home runs (37) and RBI (103) and fourth in runs (93)... batted .298 and walked 100 times for the first time in his career...was a perfect 9 for 9 in stolen base attempts, matching his career high in steals...was an All-Star for the fourth time.

1996—Was named Central League Most Valuable Player for the first time...led the league in runs scored (97) while batting .314 with 38 home runs and 99 RBI...tied for second in the CL in home runs, ranked third in RBI and doubles (34) and seventh in batting...led Yomiuri to the CL Championship but lost to Orix in five games in the Japan Series...selected to the All-Star team for the third consecutive season.

1995—Batted .283 with 22 home runs and 80 RBI in 131 games in his third season...tied for fourth in the Central League in RBI and tied for eighth in home runs (22)...stole a career high nine bases... honored as an All-Star for the second straight year

1994—Helped Yomiuri to the Japan Series Championship in his first full season, batting .294 with 20 home runs and 66 RBI in 130 games...the Giants defeated Seibu in six games...tied for fifth in the Central League in home runs...had a career high four triples...named to his first All-Star team at the age of 20.

1993—Was the number one draft pick by the Yomiuri Giants in 1992 and made his Central League debut in 1993, batting .223 with 11 home runs and 27 RBI in 57 games.

PERSONAL/MISCELLANEOUS

Hideki Matsui (pronounced "He-DECK-ee" "Mat-SOO-ee")...married in March of 2008...nickname "Godzilla" began and grew in 1992 after making the last of four appearances in the National High School Baseball Championships for Seiryo High School...developed a fearsome and legendary reputation with a record 60 home runs...the pitchers of Meitoko High were so intimidated by Matsui that they deliberately walked him five times, a feat unheard of in high school baseball...was so good at yakyu (Japanese baseball) as a child, even playing against boys several years his senior, that he handicapped himself by batting left-handed, which he eventually adopted as his now "natural" side...is a first-degree black belt in Judo and won a city-wide sumo tournament as a youth...does not charge admission to the Hideki Matsui House of Baseball in his hometown of Neagari...acts as a foster parent for 10 kids in Vietnam...donated 50 million Yen (\$481,000) to the Japanese Red Cross Society for Asia's tsunami victims...has donated over \$600,000 to aid victims and relief of earthquakes in Japan and surrounding areas, including the Hanshin Awaji earthquake in 1995, the Niigata Chuestu earthquake in 2004, the Indonesia Sumatra earthquake in 2004 and the Ishikawa/Noto earthquake in 2007...worked with Japan's Eco-Safety Drive campaign in 2008, encouraging citizens to decrease their car pollution.

					LIF	ETIN	<u> 1E P</u>	LA'	YIN	3 RE	CO	RD								
Year	Club	AVG.	G	AB	R	Н	2B	3B	HR	RBI	SH	SF	НР	ВВ	so	SB	cs	SLG	OBP	Е
1993	Yomiuri	.223	57	184	27	41	9	0	11	27	0	0	2	17	50	1	0	.451	.296	1
1994	Yomiuri	.294	130	503	70	148	23	4	20	66	1	4	4	57	101	6	3	.475	.368	5
1995	Yomiuri	.283	131	501	76	142	31	1	22	80	2	2	2	62	93	9	7	.481	.363	3
1996	Yomiuri	.314	130	487	97	153	34	1	38	99	0	7	4	71	98	7	2	.622	.401	6
1997	Yomiuri	.298	135	484	93	144	18	0	37	103	0	6	6	100	84	9	0	.564	.419	7
1998	Yomiuri	.292	135	487	103	142	24	3	34	100	0	4	8	104	101	3	5	.563	.421	4
1999	Yomiuri	.304	135	471	100	143	24	2	42	95	0	6	2	93	99	0	4	.631	.416	1
2000	Yomiuri	.316	135	474	116	150	32	1	42	108	0	7	2	106	108	5	2	.654	.438	2
2001	Yomiuri	.333	140	481	107	160	23	3	36	104	0	7	3	120	96	3	3	.617	.463	6
2002	Yomiuri	.334	140	500	112	167	27	1	50	107	0	0	6	114	104	3	0	.692	.461	2
2003	NEW YORK (AL)	.287	163	623	82	179	42	1	16	106	0	6	3	63	86	2	2	.435	.353	8
2004	NEW YORK (AL)	.298	162	584	109	174	34	2	31	108	0	5	3	88	103	3	0	.522	.390	7
2005	NEW YORK (AL)	.305	162	629	108	192	45	3	23	116	0	8	3	63	78	2	2	.496	.367	3
2006	NEW YORK (AL)	.302	51	172	32	52	9	0	8	29	0	2	0	27	23	1	0	.494	.393	1
2007	Tampa	.333	2	6	1	2	0	0	0	0	0	0	0	0	0	0	0	.333	.333	0
	NEW YORK (AL)	.285	143	547	100	156	28	4	25	103	0	10	3	73	73	4	2	.488	.367	3
2008	NEW YORK (AL)	.294	93	337	43	99	17	0	9	45	0	0	3	38	47	0	0	.424	.370	1
	Tampa	.250	3	8	1	2	0	0	1	1	0	0	0	2	0	0	0	.635	.400	0
2009	NEW YORK (AL)	.274	142	456	62	125	21	1	28	90	0	2	4	64	75	0	1	.509	.367	0
2010	LOS ANGELES (AL		145	482	55	132	24	1	21	84	0	4	1	67	98	0	1	.459	.361	0
ML To		.290	1061	3830	591	1109	220	12	161	681	0	37	20	483	583	12	8	.479	.369	23
JL To		.304	1268	4572	901	1390	245	16	332	889	3	43	39	844	934	46	26	.582	.413	37
Comb	ined Totals	.297	2329	8402	1492	2499	465	28	493	1570	3	80	59	1327	1517	58	34	.535	.394	60

CAREER TRANSACTIONS

1992 — Selected by the Yomiuri Giants organization in the 1st round of the Japanese Draft. 2003 — Signed by the New York Yankees, January 14. 2006 — On disabled list, May 12 to September 11; included rehabilitation assignment to Trenton, September 6 to 11. 2007 — On disabled list, April 8 to 22; included rehabilitation assignment to Tampa, April 20 to 22. 2008 — On disabled list, June 23 to August 18; included rehabilitation assignment to Tampa, August 15 to 18. On disabled list, September 22 to November 13. 2009 — Elected free agency, November 9; signed by the Los Angeles Angels, December 16. 2010 — Elected free agency, November 1; signed by the Oakland Athletics, December 14

December 14.	,							Č				ĺ	Ü	,					ĺ
				DI۱	/ISIC	ON S	SER	RIES	RE	COF	RD								
Year Club/Opp. AVG. G AB R H 2B 3B HR RBI SH SF HP BB SO SB CS SLG OBP E																			
2003 NYY vs. MIN	Company Comp																		
2004 NYY vs. MIN	.412	4	17	3	7	1	0	1	3	0	1	0	3	4	0	0	.647	.476	0
2005 NYY vs. LAA	.200	5	20	4	4	1	0	1	1	0	0	0	2	3	0	0	.400	.273	1
2006 NYY vs. DE	T .250	4	16	1	4	1	0	0	1	0	0	0	0	2	0	0	.313	.250	0
2007 NYY vs. CLE	.182	4	11	4	2	0	0	0	0	0	0	0	5	2	0	0	.182	.438	0
2009 NYY vs. MIN	.222	3	9	1	2	0	0	1	2	0	0	0	3	3	0	0	.556	.417	0
Totals	.261	24	88	15	23	4	0	4	10	0	1	0	15	17	0	0	.443	.365	1
											_	-							
		LE	AGU	JE C	HAN	IPIC)NS	HIP	SE	RIE	S R	ECC	DRD						
Year Club/Opp. AVG. G AB R H 2B 3B HR RBI SH SF HP BB SO SB CS SLG OBP E																			
Year Club/Opp. AVG. G AB R H 2B 3B HR RBI SH SF HP BB SO SB CS SLG OBP E																			
2004 NYY vs. BO	S .412	7	34	9	14	6	1	2	10	0	0	0	2	4	0	0	.824	.444	0
2009 NYY vs. LAA	.238	6	21	1	5	1	0	0		0	0	0	5		0	0	.286	.385	
Totals	.333	20	81	13	27	10	1	2	17	0	1	0	8	11	0	0	.556	.389	1
				100	0.01	D 0		I=0	D=4		_								
				W	OKL	.บ ร	ΕK	ES	REC	OR	ט								
Year Club/Opp.	AVG.	G	AB	R	Н	2B	3B	HR	RBI	SH	SF	HP	BB	SO	SB	CS	SLG	OBP	Е
		6			6	0	0		4	0	0	1	3		0	•			0
2009 NYY vs. PHI	.615	-	13		-		_						1		0	0			0
Totals	.389	12	36	4	14	1	0	4	12	0	0	1	4	5	0	0	.750	.463	0
				ΑI	1 67		CA	ME	DE	COL	D .								
NYY vs. MIN 1/22 3 9 1 2 0 0 1 2 0 0 0 3 3 0 0 0 0 0																			
			2	•		-	-	-	-	-	-	-	-	-	0	-			-
			1		-														
Totals	.333	2	3	0	1	0	0	0	0	0	0	0	0	1	0	0	.333	.333	0

		V	S. 1	ΓHE	AMERICA	N LEA	(GU	Ε		
2010					CAREER					
AVG.	AB	Н	HR	RBI	vs. TEAM	AVG.	AB	Н	HR	RBI
.063	16	1	0	0	Baltimore	.276	395	109	16	66
.219	32	7	2	6	Boston	.287	407	117	14	63
.050	20	1	0	1	Chicago	.209	148	31	2	18
.321	28	9	1	3	Cleveland	.305	154	47	4	18
.156	32	5	1	4	Detroit	.262	183	48	5	29
.351	37	13	0	3	Kansas City	.259	193	50	5	25
_	0	0	0	0	Los Angeles	.241	199	48	10	33
.391	23	9	1	2	Minnesota	.336	149	50	7	28
.219	32	7	3	5	New York	.219	32	7	3	5
.333	60	20	2	12	Oakland	.302	222	67	8	38
.291	55	16	6	15	Seattle	.307	257	79	15	52
.292	24	7	0	8	Tampa Bay	.313	448	140	20	90
.245	53	13	2	5	Texas	.271	225	61	11	38
.480	25	12	2	6	Toronto	.316	434	137	19	85

	VS. THE NATIONAL LEAGUE													
2010					CAREER									
AVG.	AB	н	HR F	RBI	vs. TEAM	AVG.	AB	Н	HR	RBI				
_	0	0	0	0	Arizona	.389	18	7	1	7				
_	0	0	0	0	Atlanta	.000	1	0	0	0				
.429	7	3	0	1	Chicago	.500	26	13	2	8				
_	0	0	0	0	Cincinnati	.375	24	9	1	3				
.400	5	2	1	5	Colorado	.207	29	6	2	8				
_	0	0	0	0	Florida	.500	2	1	0	0				
_	0	0	0	0	Houston	.409	22	9	0	3				
.278	18	5	0	6	Los Angeles	.300	30	9	2	11				
.091	11	1	0	0	Milwaukee	.111	18	2	0	0				
_	0	0	0	0	New York	.310	116	36	9	31				
_	0	0	0	0	Philadelphia	.100	10	1	0	0				
_	0	0	0	0	Pittsburgh	.391	23	9	3	9				
_	0	0	0	0	San Diego	.125	16	2	1	1				
_	0	0	0	0	San Francisco	.167	12	2	0	2				
.250	4	1	0	2	St. Louis	.407	27	11	1	10				
_	0	0	0	0	Washington	.100	10	1	0	0				

	MONTHLY BREAKDOWN														
2010 AVG.	AB	н	HRI	RBI	CAREER by MONTH	AVG.	AB	н	HR	RBI					
_	0	0	0	0	March	.308	13	4	1	4					
.273	88	24	4	13	April	.271	628	170	20	98					
.184	87	16	3	14	May	.281	740	208	24	113					
.318	88	28	3	19	June	.300	603	181	29	129					
.228	79	18	4	9	July	.307	567	174	35	111					
.304	69	21	3	16	August	.282	632	178	28	119					
.344	64	22	3	11	September	.298	620	185	22	104					
.429	7	3	1	2	October	.333	27	9	2	3					

	BATTING BREAKDOWN														
2010					CAREER										
AVG.	AB	Н	HRI	RBI	by CATEGORY	AVG.	AB	H	HR	RBI					
.277	235	65	10	42	Home	.290	1927	559	85	361					
.271	247	67	11	42	Road	.289	1903	550	76	320					
.275	142	39	5	26	Day	.279	1319	368	44	232					
.274	340	93	16	58	Night	.295	2511	741	117	449					
.252	294	74	10	47	Pre-ASG	.289	2198	635	87	387					
.309	188	58	11	37	Post-ASG	.290	1632	474	74	294					
.236	140	33	7	20	vs. LHP	.287	1189	341	47	218					
.289	342	99	14	64	vs. RHP	.291	2641	768	114	463					
.287	129	37	7	61	RISP	.299	1079	323	42	512					
.333	9	3	1	16	Bases Loaded	.296	125	37	6	128					
.333	6	2	0	2	Pinch Hitter	.333	36	12	1	7					
.263	418	110	16	61	Designated Hitte	r .277	1348	374	65	237					

BALLPAR	K BR	EAKI	DOV	/N	
	AVG.	AB	Н	HR	RBI
Angel Stadium	.275	338	93	18	61
AT&T Park	.167	12	2	0	2
Busch Stadium	.250	4	1	0	2
Busch Stadium II	.333	12	4	0	2
Camden Yards	.284	201	57	7	33
Chase Field	.111	9	1	0	1
Citi Field	.000	3	0	0	0
Comerica Park	.229	96	22	2	13
Coors Field	.167	12	2	1	3
Dodger Stadium	.400	20	8	2	10
Fenway Park	.316	196	62	9	36
Great American	.385	13	5	1	3
Kauffman Stadium	.263	99	26	3	11
Metrodome	.300	70	21	0	10
Miller Park	.143	7	1	0	0
Minute Maid Park	.400	10	4	0	1
Oakland Coliseum	.294	119	35	4	20
Old Yankee Stadium	.297	1439	427	62	270
Progressive Field	.263	80	21	2	9
Rangers Ballpark	.302	106	32	6	18
Rogers Centre	.274	197	54	7	30
Safeco Field	.319	135	43	9	25
Shea Stadium	.420	50	21	2	9
Sun Life Stadium	.500	2	1	0	0
Target Field	.375	8	3	0	0
Tokyo Dome	.333	9	3	1	3
Tropicana Field	.297	209	62	8	40
Turner Field	.000	1	0	0	0
U.S. Cellular Field	.224	85	19	0	13
Wrigley Field	.533	15	8	1	2
Yankee Stadium	.260	273	71	16	54

FIELDING STATISTICS													
Outfield YEAR	PCT.	G	РО	Α	Е	TC	DP						
2003	.977	159	320	13	8	341	4						
2004	.978	160	307	8	7	322	2						
2005	.990	142	279	7	3	289	1						
2006	.988	36	82	1	1	84	1						
2007	.986	112	213	6	3	222	0						
2008	.978	23	42	2	1	45	1						
2010	1.000	18	16	1	0	17	0						
Totals	.983	650	1259	38	23	1320	9						

MATSUI'S CAREER BESTS

Hits: 5, July 22, 2007 vs. Tampa Bay; 4 (nine times), last: August 14, 2010 vs. Toronto

Home Runs: 2 (six times), August 23, 2009 at Boston; August 21, 2009 at Boston; August 13, 2009 at Seattle; May 27, 2009 at

Texas; July 31, 2007 vs. Chicago (AL); August 6, 2004 vs. Toronto Runs Batted In: 7, August 21, 2009 at Boston; 6, August 6, 2004 vs. Toronto; 5 (five times), last: September 13, 2009 vs. Balti-

Stolen Bases: 1 (12 times), last: September 12, 2007 at Toronto

Hitting Streak: 17, April 18 to May 8, 2008

Hitless Streak (At Bats): 16 (five times), last: May 3 to 8, 2010

Grand Slams: 6, June 26, 2010 vs. Colorado (Aaron Cook); June 12, 2008 at Oakland (Joe Blanton); July 25, 2004 at Boston (Mike Timlin); June 27, 2004 vs. New York-NL (G#1) (Mike Stanton); June 28, 2003 vs. New York-NL (Jeremy Griffiths); April 8, 2003 vs.

Minnesota (Joe Mays)

Pinch-Hit Home Runs: 1, September 21, 2009 at Los Angeles-AL (Joe Saunders)

Inside-The-Park Home Runs: None

Game Ending Home Runs: 2, July 20, 2009 vs. Baltimore (Jim Johnson); July 17, 2003 vs. Cleveland (David Riske)

Lead Off Home Runs: None.

BRANDON MCCARTHY

RIGHT-HANDED PITCHER

Height/Weight: 6-7 / 200 Bats/Throws: Right / Right
Birthdate: July 7, 1983 Opening Day Age: 27

Birthplace/Resides: Glendale, California / Dallas, Texas

Major League Service: 4 years, 122 days

Obtained: Signed as a free agent, December 13, 2010

Contract Status: First year of a one-year contract through 2011.



CAREER HIGHLIGHTS

Was originally drafted by the Chicago White Sox in the 17th round of the 2002 draft and made his Major League debut in 2005...went 7-9 with a 4.39 ERA in 65 games, including 12 starts, in two seasons with the White Sox before he was traded to Texas in a five-player deal following the 2006 season...compiled a 13-15 record and a 4.68 ERA in 45 games, 44 starts, with Texas from 2007 through 2009 but had four stints on the disabled list...has a 20-24 career record and a 4.56 ERA in 110 games, including 56 starts... ranked by *Baseball America* as the number three prospect in the White Sox organization prior to the 2006 season...named by *Baseball America* as a starting pitcher on the Minor League All-Star First Team in 2004 after leading all of Minor League Baseball with 202 strikeouts.

2010 HIGHLIGHTS

Was 4-2 with a 3.36 ERA in 11 games, nine starts, at Triple-A Oklahoma City in a season interrupted by right shoulder problems...had three stints on the DL with the RedHawks and was added to the Rangers' 60-day disabled list July 29...struck out 44 and walked just 11 in 56.1 innings...allowed a .234 opponents batting average, which broke down to .227 (22 for 97) against left-handed hitters and .240 (29 for 121) against right-handers...yielded six of his eight home runs to righties and six were solo shots... opponents batted .190 with runners in scoring position and .208 when leading off an inning...was 4-1 with a 1.99 ERA in seven games at home and 0-1 with a 6.89 ERA in four outings on the road...tossed 7.0 innings in each of his first four starts but would reach that mark just once over his final five starts... allowed two runs or fewer in six of his nine starts and walked two batters or fewer all nine times...made four starts for Toros del Este in the Dominican Winter League following the season and was 2-0 with a 1.96 ERA and .227 opponents batting average.

OKLAHOMA CITY: Spent most of the spring with Texas, going 1-3 with an 8.03 ERA in four spring training starts before he was optioned to Oklahoma City March 27...went 1-0 with a 2.51 ERA over his first four starts with the Red Hawks before he was placed on the disabled list April 26 with a right scapula stress reaction...was reinstated June 3 and made two relief appearances (2.0 ip, 3 h, 1 so) before returning to the DL June 8 with right shoulder inflammation...reinstated June 18 and had a no decision in a start June 19 at Nashville (2.0 ip, 3 h, 1 r, 1 er, 1 bb, 4 so) before returning to the DL June 22 with the same injury...was recalled by Texas July 29 and immediately added to the Major League 60-day DL...returned to Oklahoma City on a rehab assignment Aug. 20 and went 2-2 with a 4.56 ERA over his final four starts...picked up the win in his first start to lower his season ERA to 2.39 but then allowed a season-high nine runs in 5.0 innings in an 11-3 loss at Albuquerque Aug. 25...struck out a season-high nine in 7.0 innings Aug. 30 against Nashville...allowed just one run in that game for the win...made one postseason start Sept. 9 and was the losing pitcher in a 3-2 loss to Memphis in Game 2 of the first round of the playoffs (6.0 ip, 8 h, 3 r, 3 er, 1 bb, 4 so).

CAREER

2009—Opened the year as the Rangers' number three starter and made every scheduled outing before getting diagnosed with a stress fracture in his right shoulder blade for the second time in three years... wound up missing nearly three months with Texas, as he was on the disabled list June 5-Aug. 31...spent the month of August on a rehabilitation assignment with Triple-A Oklahoma City and made five starts for the RedHawks...still managed to win a career-high seven games for the Rangers...went 7-4 with a 4.62 in 17 starts...opponents batted .255...compiled 5.92 ERA over first his first seven starts, despite a 3-1 record...then went 4-3 with a 3.79 ERA in his final 10 starts spanning his DL stint...of his 13 home

runs allowed, nine were solo shots...enjoyed a 7.30 run support average, highest among any major league pitcher with at least 95.0 innings...made at least five starts and posted sub-4.00 ERA's in both May (3.79) and September (3.45)...tossed his first career complete game shutout in a 5-0 win over the Astros May 24 at Minute Maid Park in Houston...allowed nine hits and walked one while striking out six in a 124 pitch effort...it marked the first individual shutout ever by a Texas pitcher in Interleague play...was his first career complete game...established career highs for innings and pitches...it was just the fifth time in team history for a Texas pitcher to allow nine-or-more hits in a shutout, the first in over 15 years (last: Rick Helling, May 6, 1994 vs. Minnesota)...won a career-best four consecutive decisions over five starts from May 24-Sept. 8...took a no-decision in his 50th career start, an 8-6 Texas loss June 4 at New York (AL)...was placed on the disabled list the next day with a stress fracture in his right shoulder blade...was initially placed on the 15-day DL before getting transferred to the 60-day DL July 7...had a five-start rehab assignment with Triple-A Oklahoma City from August 8-27, working on no more than four days' rest at a time...went 0-1 with a 4.15 ERA, 22 strikeouts and nine walks over those five outings and 21.2 innings...was reinstated from the DL to the Rangers roster Sept. 1 and re-inserted into rotation after earning the win Sept. 1 vs. Toronto (G2) to cap a doubleheader sweep...also won next start Sept. 8 at Cleveland (G2) despite allowing five runs in 6.1 innings...was 0-2 with a 3.92 ERA in his final four starts despite not allowing a home run in that span.

2008—After being slotted for the season-opening rotation, suffered a setback with forearm inflammation in spring training and did not pitch for Texas until late August...recalled Aug. 23 and went 1-1 with a 4.09 in five games, all starts, for the Rangers before a strained flexor tendon in his right middle finger would end his season...battled right forearm inflammation throughout much of the spring and was placed on the 60-day disabled list with the injury March 30...spent the majority of the season's first three months at the Rangers' facility in Surprise, Arizona...did not begin throwing bullpen sessions until June 21...began a rehab assignment July 12...was activated from the disabled list Aug. 7 and optioned to Oklahoma...subsequently posted 13.0 shutout innings over his next two starts, going 1-0 with 11 strikeouts and just two walks...recalled Aug. 23 to join the Rangers...suffered what would eventually be diagnosed as a strained flexor tendon in his right middle finger during final start on Sept. 15 vs. Detroit, an injury which would end his season...exited that final start after throwing just seven pitches and facing two batters.

2007—Went 5-10 with a 4.87 ERA in 23 games, 22 starts, in his first season in the Texas organization... established career highs for starts and innings...allowed just nine home runs in 101.2 innings after yielding 30 in 151.2 innings over his first two seasons...made one rehab start for Oklahoma...averaged just 4.33 runs of support per nine innings, the lowest of any pitcher on the Texas staff with more than two starts...received two runs of support or less in 15 of his 22 starts, including no support on seven different occasions...was the Rangers' number three starter to open the season...made his lone relief outing April 25 at Cleveland, tossing 2.0 shutout innings...returned to the rotation April 29 at Toronto...left his start May 25 vs. Boston after 2.0 innings with a blister on his right middle finger, and did not pitch again until June 9 vs. Milwaukee...was on the DL June 10-July 1 with the blister problem...was activated for his start July 2 at Boston, taking the loss...was also on the DL Aug. 11-Sept. 10 with a stress fracture in his right shoulder blade...made three starts before being shut down for the season.

2006—Appeared in 53 games, including two starts, in his first full season in the major leagues...worked primarily out of the bullpen for the first time in his career...led all Sox relievers and ranked 10th in the American League with 75.1 relief innings...had eight strikeouts in winning his second start Sept. 27 at Cleveland...ranked by *Baseball America* as the number three prospect and having the best control in the White Sox organization prior to the season.

2005—Split the season between Chicago and Triple-A Charlotte...went 3-1 with a 1.69 ERA in seven games, five starts after being recalled from Charlotte for the final time Aug. 30, but was left off the postseason roster in favor of Orlando Hernandez...threw 7.2 scoreless innings for his first major league victory Aug. 30 in the second game of a doubleheader at Texas, allowing just two hits...won his final start Oct. 2 at Cleveland, eliminating the Indians from playoff contention...his 10 starts came over three stints with the Sox...ranked second in the International League in strikeouts...named IL Pitcher of the Week for the week of May 2-8.

2004—Named by *Baseball America* as a starting pitcher on the Minor League All-Star First Team, the number six prospect in the Carolina League and the number eight prospect in the South Atlantic League...led the entire minor leagues with 202 strikeouts while combining to go 17-6 with a 3.14 ERA in 27 starts with Single-A Kannapolis, Single-A Winston-Salem and Double-A Birmingham...won 12 consecutive decisions from June 15-Aug. 27...named to the SAL midseason All-Star Team...posted a season-high 16 strikeouts July 31 at Myrtle Beach...named Carolina League Pitcher of the Week for July 25-Aug. 1.

2003—Led the Pioneer League in innings (101.0) and strikeouts (125) at Great Falls (Rookie)...tied for the PL lead in complete games (one) and ranked second in wins (9)...averaged 11.1 strikeouts and 1.3 walks per nine innings...compiled an 8.3 to 1 strikeout-to-walk ratio...produced six double-digit strikeout games, including Aug. 29 vs. Billings when he fanned a season-high 13...named PL Pitcher of the Week for June 23-29.

2002—Ranked by *Baseball America* as the number 20 prospect in the Arizona League...led the AZL in strikeouts (79) and innings (78.1), tied for the lead in starts (14) and finished seventh in ERA (2.76).

PERSONAL/MISCELLANEOUS

Brandon Patrick McCarthy...attended Lamar (Colo.) Community College...went 12-0 with a 2.34 ERA and eight complete games in 16 appearances in 2002...had 130 strikeouts against 16 walks...helped team reach the Junior College World Series in Grand Junction, Colo...graduated in 2001 from Cheyenne Mountain High School in Colorado Springs, Colo., where he was an All-State selection...has made financial contributions to The Beacon Group, a non-profit organization whose mission is to provide rehabilitation, work training, and emotional support for people with disabilities of all ages so that they can lead fulfilling lives...participated in Haitian earthquake relief efforts.

	LIFETIME PITCHING RECORD																			
Year	Club	W	L	ERA	G	GS	CG	SHO	SV	IP	Н	R	ER	HR	НВ	ВВ	IBB	SO	WP	BK
2002	AZL White Sox	4	4	2.76	14	14	0	0	0	78.1	78	40	24	6	2	15	1	79	5	3
2003	Great Falls	9	4	3.65	16	15	1	0	0	101.0	105	49	41	7	3	15	0	125	3	3
2004	Kannapolis	8	5	3.64	15	15	3	1	0	94.0	80	41	38	10	7	21	0	113	3	2
	Winston-Salem	6	0	2.08	8	8	0	0	0	52.0	31	12	12	3	1	3	0	60	1	2
	Birmingham	3	1	3.46	4	4	0	0	0	26.0	23	10	10	2	2	6	1	29	1	0
2005	Charlotte	7	7	3.92	20	19	1	1	0	119.1	104	53	52	16	2	32	0	130	5	1
	CHICAGO (AL)	3	2	4.03	12	10	0	0	0	67.0	62	30	30	13	2	17	0	48	1	1
2006	CHICAGO (AL)	4	7	4.68	53	2	0	0	0	84.2	77	44	44	17	0	33	9	69	5	0
2007	TEXAS	5	10	4.87	23	22	0	0	0	101.2	111	62	55	9	3	48	0	59	4	1
	Oklahoma	0	0	0.00	1	1	0	0	0	4.1	3	0	0	0	0	0	0	6	0	0
2008	AZL Rangers	0	0	3.60	2	2	0	0	0	5.0	7	2	2	0	0	1	0	5	1	0
	Oklahoma	1	1	3.38	5	5	0	0	0	26.2	21	10	10	2	0	8	0	23	1	0
	TEXAS	1	1	4.09	5	5	0	0	0	22.0	20	11	10	3	1	8	0	10	0	0
2009	TEXAS	7	4	4.62	17	17	1	1	0	97.1	96	55	50	13	3	36	0	65	0	0
	Oklahoma City	0	1	4.15	5	5	0	0	0	21.2	20	10	10	1	1	9	0	22	0	0
2010	Oklahoma City	4	2	3.36	11	9	0	0	0	56.1	51	22	21	8	3	11	0	44	0	0
ML To	otals	20	24	4.56	110	56	1	1	0	372.2	366	202	189	55	9	142	9	251	10	2

CAREER TRANSACTIONS

2002 — Selected by the Chicago White Sox organization in the 17th round of the June Draft. 2006 — Traded to the Texas Rangers with outfielder David Paisano for pitchers John Danks, Nick Masset and Jacob Rasner, December 23. 2007 — On disabled list, June 10 to July 1; included rehabilitation assignment to Oklahoma, June 24 to July 1. On disabled list, August 11 to September 10. 2008 — On disabled list, March 30 to August 6; included rehabilitation assignments to AZL Rangers, July 12 to 17, and to Oklahoma, July 18 to August 6. 2009 — On disabled list, June 5 to August 31; included rehabilitation assignment to Oklahoma City, August 8 to 31. 2010 — On disabled list, July 29 to November 2. Elected free agency, November 5; signed by the Oakland Athletics, December 13.

VS. THE AMERICAN LEAGUE														
2010							CAREER							
ERA	W	L	S	G	ΙP	ER	vs. TEAM	ERA	W	L	S	G	ΙP	ER
_	0	0	0	0	0.0	0	Baltimore	4.70	0	1	0	6	23.0	12
_	0	0	0	0	0.0	0	Boston	6.29	1	3	0	7	24.1	17
_	0	0	0	0	0.0	0	Chicago	1.80	1	0	0	1	5.0	1
_	0	0	0	0	0.0	0	Cleveland	5.01	6	2	0	15	46.2	26
_	0	0	0	0	0.0	0	Detroit	4.83	1	3	0	12	31.2	17
_	0	0	0	0	0.0	0	Kansas City	6.23	1	0	0	9	13.0	9
_	0	0	0	0	0.0	0	Los Angeles	3.82	0	1	0	7	30.2	13
_	0	0	0	0	0.0	0	Minnesota	1.33	0	0	0	6	20.1	3
_	0	0	0	0	0.0	0	New York	7.36	1	0	0	4	11.0	9
_	0	0	0	0	0.0	0	Oakland	7.27	1	5	0	8	26.0	21
_	0	0	0	0	0.0	0	Seattle	6.67	1	2	0	7	28.1	21
_	0	0	0	0	0.0	0	Tampa Bay	4.18	1	2	0	7	32.1	15
_	0	0	0	0	0.0	0	Texas	3.94	1	2	0	4	16.0	7
_	0	0	0	0	0.0	0	Toronto	3.62	3	2	0	8	32.1	13

	VS. THE NATIONAL LEAGUE														
2010							CAREER								
ERA	W	L	S	G	ΙP	ER	vs. TEAM	ERA	W	L	S	G	ΙP	ER	
_	0	0	0	0	0.0	0	Chicago	2.45	0	0	0	2	7.1	2	
_	0	0	0	0	0.0	0	Cincinnati	0.00	0	0	0	1	0.2	0	
_	0	0	0	0	0.0	0	Houston	1.00	2	1	0	4	18.0	2	
_	0	0	0	0	0.0	0	Milwaukee	1.80	0	0	0	1	5.0	1	
_	0	0	0	0	0.0	0	Pittsburgh	0.00	0	0	0	1	1.0	0	

	MONTHLY BREAKDOWN														
2010 ERA	W	L	S	G	IP	ER	CAREER by MONTH	ERA	W	L	S	G	IP EF	2	
	0	0	0	0	0.0	0	April	6.51	4	5	0	18	55.1 40)	
_	0	0	0	0	0.0	0	May	4.48	7	4	0	21	88.1 44	4	
_	0	0	0	0	0.0	0	June	5.40	1	2	0	14	33.1 20)	
_	0	0	0	0	0.0	0	July	4.62	1	3	0	17	50.2 26	ò	
_	0	0	0	0	0.0	0	August	2.25	1	2	0	14	44.0 11	l	
_	0	0	0	0	0.0	0	September	4.24	5	8	0	24	91.1 43	3	
_	0	0	0	0	0.0	0	October	4.66	1	0	0	2	9.2	5	

PITCHING BREAKDOWN														
2010							CAREER							
ERA	W	L	S	G	ΙP	ER	by CATEGORY	ERA	W	L	S	G	IP ER	
_	0	0	0	0	0.0	0	Home	4.22	10	9	0	54	177.0 83	
_	0	0	0	0	0.0	0	Road	4.88	10	15	0	56	195.2 106	
_	0	0	0	0	0.0	0	Day	4.66	7	9	0	34	125.2 65	
_	0	0	0	0	0.0	0	Night	4.52	13	15	0	76	247.0 124	
_	0	0	0	0	0.0	0	Pre-ASG	5.39	12	13	0	59	197.0 118	
_	0	0	0	0	0.0	0	Post-ASG	3.64	8	11	0	51	175.2 71	
_	0	0	0	0	0.0	0	Starter	4.58	17	18	0	56	286.2 146	
_	0	0	0	0	0.0	0	Reliever	4 50	3	6	0	54	86.0 43	

BALLPA	RK B	RE.	<u>AK</u>	DC	W	N	
	ERA	W	L	S	G	IP	ER
Angel Stadium	4.34	0	1	0	4	18.2	9
Ballpark at Disney	4.50	0	0	0	1	6.0	3
Camden Yards	9.00	0	0	0	2	6.0	6
Comerica Park	4.55	0	3	0	9	27.2	14
Fenway Park	4.22	1	2	0	3	10.2	5
Great American	0.00	0	0	0	1	0.2	0
Kauffman Stadium	5.40	0	0	0	3	3.1	2
Metrodome	3.00	0	0	0	- 1	3.0	1
Minute Maid Park	0.60	2	0	0	2	15.0	1
Oakland Coliseum	7.07	0	3	0	4	14.0	11
Old Yankee Stadium	1.59	1	0	0	2	5.2	1
PNC Park	0.00	0	0	0	1	1.0	0
Progressive Field	4.73	4	0	0	7	26.2	14
Rangers Ballpark	3.84	8	6	0	25	122.0	52
Rogers Centre	4.95	1	2	0	6	20.0	11
Safeco Field	13.50	0	2	0	3	7.1	11
Tropicana Field	6.75	0	1	0	1	4.0	3
U.S. Cellular Field	4.78	3	4	0	32	69.2	37
Wrigley Field	2.45	0	0	0	2	7.1	2
Yankee Stadium	13.50	0	0	0	1	4.0	6

		<u> </u>	<u> </u>			_	
Pitcher Year	Pct.	G	РО	Α	E	тс	DP
2005	1.000	12	3	4	0	7	1
2006	1.000	53	4	11	0	15	2
2007	.889	23	10	6	2	18	1
2008	1.000	5	0	1	0	1	0
2009	.944	17	8	9	1	18	1
Totals	.949	110	25	31	3	59	5

FIELDING STATISTICS

McCARTHY'S CAREER BESTS

Low Hit Complete Game: 9, May 24, 2009 at Hous-

Innings Pitched: 9.0, May 24, 2009 at Houston. As reliever: 5.2, September 11, 2005 vs. Los Angeles (AL)

Strikeouts: 8 (twice), last: September 27, 2006 at Cleveland. As reliever: 8, September 11, 2005 vs. Los Angeles (AL)

Longest Winning Streak: 4, May 24 to September 8, 2009

Longest Losing Streak: 4, June 25 to September 10, 2006

Longest Scoreless Streak: 17.2, August 30 to September 11, 2005

OAKLAND A'S CONSECUTIVE STARTS, NO COMPLETE GAMES

- 113 Barry Zito, August 12, 2003-Sept. 28, 2006
- 67 Mike Oquist, June 11, 1997-Sept. 21, 1999
- 64 Bob Welch, August 27, 1991-May 16, 1994
- 52 Dallas Braden, April 24, 2007-May 3, 2010
- 51 Todd Van Poppel, Sept. 11, 1991-Sept. 12, 1995

GUILLERMO MOSCOSO

52

RIGHT-HANDED PITCHER

Height/Weight: 6-1 / 200 Bats/Throws: Right / Right Birthdate: November 14, 1983 Opening Day Age: 27 Birthplace/Resides: Maracay, Venezuela / Lakeland, Florida

Major League Service: 76 days

Obtained: Acquired from the Texas Rangers for minor leaguer Ryan

Kelly, January 8, 2011.

Contract Status: First year of a one-year contract through 2011.



CAREER HIGHLIGHTS

Has pitched in 11 games with Texas over the last two seasons and has a 4.30 ERA...made his Major League debut with 10 games in 2009 and pitched once in 2010...is 41-25 with a 3.14 ERA (218 er in 625.1 ip) in 132 career minor league appearances, including 94 starts...has 627 strikeouts in 625.1 innings...has walked just 157 for a strikeout-to-walk ratio of 3.99...was named Pitcher of the Year at Oneonta in 2007...threw a nine-inning perfect game in the New York-Penn League July 15, 2007...was originally signed by the Detroit Tigers as a non-drafted free agent in 2003 and spent two seasons in the Dominican Summer League before coming to the United States in 2005...traded to Texas following the 2008 season as part of the Gerald Laird trade.

2010 HIGHLIGHTS

Spent most of the season at Triple-A Oklahoma City but did appear in one game in the majors with Texas...was recalled May 15 and made his one appearance May 20 against Baltimore (0.2 ip, 2 h, 2 r, 2 er, 2 bb, 2 so, 1 hbp, 27.00 ERA)...was optioned back to Oklahoma City May 29 and spent the remainder of the season with the RedHawks...was called back up to Texas Sept. 29 to be placed on the 60-day disabled list with a right finger contusion...went 7-7 with a 5.18 ERA in 23 games, 22 starts at the Triple-A level...the games and games started were minor league bests as were his 123.1 innings pitched...struck out 104 batters in his starting assignments for an average of 7.74 per strikeouts per nine inning...that was the third best figure among Pacific Coast League starting pitchers...also tied for the PCL lead with four balks...tied for the team lead in games started and ranked second in wins, strikeouts (107) and innings pitched...allowed a .283 opponents batting average, including .274 (76 for 277) against right-handed hitters and .295 (66 for 224) against left-handers...issued 35 of his 49 walks to lefties...surrendered 17 home runs after yielding just 26 minor league home runs over his first seven seasons...opponents hit .313 when leading off an inning...had a .220 opponents average with runners in scoring position and two outs...compiled a 6.05 ERA in 11 games at home, a 4.25 ERA in 12 games on the road...had an ERA above 5.50 in each of the final three months, posting a 5.66 ERA in June, 5.52 in July and 6.98 in August...pitched for Caracas in the Venezuelan Winter League following the season and was 3-0 with a 2.66 ERA and .197 opponents batting average in 10 games, eight starts...also went 2-0 in two postseason starts and did not allow an earned run in 12.0 innings.

OKLAHOMA CITY: Went 1-2 with a 4.30 ERA over his first five starts...then allowed just one run over his next two starts (13.2 ip) to earn a promotion to Texas...allowed the one run in 6.2 innings at Omaha May 6 but had a no decision in a 3-1 loss...then combined on a five-hit shutout to defeat Sacramento 1-0 May 12...struck out a season-high nine in a season-high 7.0 scoreless innings and yielded four of the hits while walking four...was optioned back to Oklahoma City May 29 and went 5-5 with a 6.13 ERA in 16 games, 15 starts, following his return...tossed 2.1 scoreless innings at Nashville June 18 in his only relief appearance of the season...allowed at least three runs in nine consecutive starts from June 22 to Aug. 6 (7.20 ERA)...issued a season-high six walks in 4.0 innings July 17 against Iowa...allowed nine runs on a season-high 13 hits in 6.0 innings Aug. 1 against Iowa...then yielded a season-high 10 runs on 10 hits in 4.2 innings in his next start Aug. 6 at Salt Lake...tossed 6.0 scoreless innings and matched his season-high with nine strikeouts in a no decision at Round Rock Aug. 24...fired his only complete game of the season in his final start, a 5-4 loss to Nashville in the second game of a double-header Sept. 2 (7.0 ip, 7 h, 5 r, 5 er, 1 bb, 7 so)...made one postseason start and was the losing pitcher in the RedHawks' 7-5 loss to Memphis in Game 1 of the first round of the PCL Playoffs (4.2 ip, 9 h, 7 r, 6 er, 3 bb, 5 so, 3 hr, 11.57 ERA).

CAREER

2009—Made his major league debut in 2009, appearing in 10 games across five separate stints out of the Rangers bullpen...was with the club from May 29 (Game 2)-June 1, June 9-19, July 28-29, Aug. 18-19 and Sept. 1 to the end of season...spent the bulk of the year used primarily as a starter in the minor leagues and had notable success against left-handers, who combined to hit just .172...began the season at Double-A Frisco and was promoted directly to Texas before getting optioned back to Triple-A Oklahoma City...combined to make 10 relief appearances with Texas, posting no record and a 3.21 ERA... recorded 12 strikeouts against six walks...opposition batted .268 with six doubles and one homer...held right-handers to a .205 clip...lefties hit .412...opponents went just 4-for-23 (.174) with runners in scoring position...logged at least 1.0 full inning in all but one of his appearances...entered a game with the Rangers trailing in eight of his 10 outings, all losses...made his major league debut with 1.0 scoreless inning of relief May 30 vs. Oakland...worked the ninth inning of that 14-1 victory over the Athletics, allowing two hits with one strikeout (Landon Powell)...threw a season-high 3.1 innings of relief July 29 vs. Detroit...half of his outings came following his fifth and final recall by Texas on Sept. 1...split the majority of his season between Double-A Frisco and Triple-A Oklahoma City...combined to go 8-5 with a 3.12 ERA over 21 games, 18 starts...made his Triple-A debut after being optioned from Texas June 1 and went 5-4 with a 2.31 ERA over 12 games, 11 starts...won his RedHawks debut June 3 vs. Memphis (6.0 ip, 1 er)...allowed his only two home runs with Oklahoma City in back-to-back at bats in the 4th inning July 23 at New Orleans...began the season with Frisco, going 3-1 with a 4.46 ERA over nine games, seven starts, leading up to his promotion to Texas May 29...struck out 11 in 8.1 innings in winning his final start for Frisco May 25 vs. San Antonio...went 2-1 with a 3.38 ERA in 16 games, three starts, for Caracas in the Venezuelan Winter League, allowing just one home run in 26.2 innings.

2008—After a DL stint to open the season, combined to go 5-4 with a 2.70 ERA in 21 games, including 12 starts for Single-A Lakeland and Double-A Erie...recorded 122 strikeouts against just 21 walks, as opponents batted a combined .194...opened the season on the disabled list with a right shoulder strain, but was activated May 15...had three different 10-strikeout games in his 12 starts for the year...was promoted from Lakeland to Erie July 30 and struck out 50 of 135 (37.0%) total batters faced in his Double-A debut, as Eastern League opponents hit just .190...each of his six starts came in August, as his 50 strikeouts ranked second in the league for the month, his first month at Double-A...pitched for Caracas in the Venezuelan Winter League, posting a 2-1 record and a 5.57 ERA in 11 games, two starts.

2007—Spent the bulk of year with Oneonta, but made spot starts with both Single-A Lakeland and West Michigan...named Oneonta's Pitcher of the Year...selected to the New York-Penn League's mid-season All-Star squad...tied for second in the NYP with eight wins...also ranked among the league leaders in ERA (4th, 2.37) and innings (4th, 79.2)...ranked third among all league starters with 10.28 baserunners per nine innings...named NYP Pitcher of the Week for July 9-15 after he won both of his starts and tossed 15.0 scoreless innings...tossed a perfect game July 15 vs. Batavia (9.0 ip, 7 so), a 6-0 Oneonta win...did not allow a run over 24.2 innings in a four-start stretch from July 3-20...made a start for Lakeland June 14 vs. Tampa (3.0 ip, 0 r) before joining Oneonta...finished the year with a start for West Michigan Aug. 31 vs. Great Lakes, a no decision (8.0 ip, 5 h, 1 r, 1 er, 0 bb, 7 so)...did not pitch for West Michigan in the club's Midwest League championship run...made 10 relief appearances for Caracas in the Venezuelan Winter League and was 1-1 with a 3.32 ERA.

2006—Spent the season with Detroit's Gulf Coast League entry, compiling a 2.03 ERA over his final six games, one start...had a 2.19 ERA in his 10 relief appearances.

2005—In his first year pitching in the United States, he spent the season with Oneonta in the New York-Penn League...tossed a season-high 7.0 innings in earning his final win of the season July 25 at Aberdeen (7.0 ip, 3 h, 1 r, 1 er, 0 bb, 10 so).

2004—Tied for second in the Dominican Summer League with three complete games...was 6-3 with a 1.90 ERA in 15 games, 11 starts.

2003—Spent his first year as a professional in the Dominican Summer League, compiling a 1.85 ERA in 12 games, two starts, for the Tigers DSL affiliate.

PERSONAL/MISCELLANEOUS

Guillermo A. Moscoso...he and his wife, Jaclyn, were married on June 9, 2009...originally signed by Tigers scout Ramon Pena.

	LIFETIME PITCHING RECORD																			
Year	Club	W	L	ERA	G	GS	CG S	ЭНО	SV	IP	Н	R	ER	HR	НВ	ВВ	IBB	SO	WP	BK
2003	DSL Tigers	2	0	1.85	12	2	0	0	1	39.0	29	9	8	2	4	7	0	44	4	0
2004	DSL Tigers	6	3	1.90	15	11	3	0	2	90.0	58	23	19	2	1	16	1	102	5	1
2005	Oneonta	2	2	4.37	11	10	0	0	0	47.1	49	27	23	4	1	11	0	44	4	0
2006	GCL Tigers	3	2	2.50	13	3	0	0	0	36.0	37	14	10	3	0	8	2	33	2	1
2007	Lakeland	0	0	0.00	1	1	0	0	0	3.0	2	0	0	0	0	1	0	4	0	0
	Oneonta	8	2	2.37	14	14	2	1	0	79.2	75	25	21	3	1	15	0	68	1	1
	West Michigan	0	0	1.13	1	1	0	0	0	8.0	5	1	1	1	0	0	0	7	0	0
2008	Lakeland	2	3	2.42	15	6	0	0	1	52.0	36	16	14	4	2	13	0	72	2	0
	Erie	3	1	3.12	6	6	0	0	0	34.2	24	17	12	4	0	8	0	50	1	0
2009	Frisco	3	1	4.46	9	7	0	0	0	42.1	41	23	21	1	0	14	0	36	3	0
	Oklahoma City	5	4	2.31	12	11	0	0	0	70.0	56	20	18	2	3	15	0	60	1	0
	TEXAS	0	0	3.21	10	0	0	0	0	14.0	15	7	5	1	1	6	0	12	4	0
2010	Oklahoma City	7	7	5.18	23	22	1	0	0	123.1	142	82	71	17	4	49	0	107	4	4
	TEXAS	0	0	27.00	1	0	0	0	0	0.2	2	2	2	0	1	2	0	2	0	0
ML To	tals	0	0	4.30	11	0	0	0	0	14.2	17	9	7	1	2	8	0	14	4	0

CAREER TRANSACTIONS

2003 — Signed by the Detroit Tigers as a non-drafted free agent, March 19. 2008 — Traded to the Texas Rangers with pitcher Carlos Melo for catcher Gerald Laird, December 8. 2010 — On disabled list, September 29 to November 9. 2011 — Traded to the Oakland Athletics for minor league pitcher Ryan Kelly, January 8.

			٧	<u>′S.</u>	TH	E <i>A</i>	MERICA	N LE	ΑG	UE				
2010							CAREER							
ERA	W	L	S	G	ΙP	ER	vs. TEAM	ERA	W	L	S	G	IP I	ER
27.00	0	0	0	1	0.2	2	Baltimore	16.20	0	0	0	2	1.2	3
_	0	0	0	0	0.0	0	Detroit	4.15	0	0	0	2	4.1	2
_	0	0	0	0	0.0	0	Los Angeles	0.00	0	0	0	1	2.1	0
_	0	0	0	0	0.0	0	Oakland	0.00	0	0	0	4	3.1	0
_	0	0	0	0	0.0	0	Toronto	9.00	0	0	0	1	2.0	2

			١	/S.	TH	ΕI	ANOITAN	L LE	٩G	UE				
2010							CAREER							
ERA	W	L	S	G	ΙP	ER	vs. TEAM	ERA	W	L	S	G	ΙP	ER
	٨	Λ	٨	٨	ΛΛ	١	Loc Angoles	0.00	٨	n	٨	1	1 በ	

				M	ION	TH	ILY BRE	<u>AKDO</u>	WI	1				
2010 ERA	W	L	s	G	IP	ER	CAREER by MONTH	ERA	W	L	S	G	ΙP	ER
_	0	0	0	0	0.0	0	April	_	0	0	0	0	0.0	0
27.00	0	0	0	1	0.2	2	May	10.80	0	0	0	2	1.2	2
_	0	0	0	0	0.0	0	June	6.00	0	0	0	2	3.0	2
_	0	0	0	0	0.0	0	July	4.15	0	0	0	2	4.1	2
_	0	0	0	0	0.0	0	August	_	0	0	0	0	0.0	0
-	0	0	0	0	0.0	0	September	1.59	0	0	0	5	5.2	1

				Р	ITC	HII	NG BREA	(DO	1W	<u> </u>				
2010 ERA	W	L	s	G	IP	ER	CAREER by CATEGORY	ERA	W	L	S	G	ΙP	ER
27.00	0	0	0	1	0.2	2	Home	5.40	0	0	0	7	10.0	6
_	0	0	0	0	0.0	0	Road	1.93	0	0	0	4	4.2	1
_	0	0	0	0	0.0	0	Day	6.75	0	0	0	2	1.1	1
27.00	0	0	0	1	0.2	2	Night	4.05	0	0	0	9	13.1	6
27.00	0	0	0	1	0.2	2	Pre-ASG	7.71	0	0	0	4	4.2	4
_	0	0	0	0	0.0	0	Post-ASG	2.70	0	0	0	7	10.0	3
_	0	0	0	0	0.0	0	Starter	_	0	0	0	0	0.0	0
27.00	0	0	0	1	0.2	2	Reliever	4.30	0	0	0	11	14.2	7

BALLPA	RK B	RE.	<u>AK</u>	<u>DO</u>	W	N	
	ERA	W	L	S	G	IP	ER
Angel Stadium	0.00	0	0	0	1	2.1	0
Camden Yards	9.00	0	0	0	1	1.0	1
Oakland Coliseum	0.00	0	0	0	2	1.1	0
Rangers Ballpark	5.40	0	0	0	7	10.0	6

	IILLD	IIVO	<u> </u>		100	,	
Pitcher		_			_		
Year	Pct.	G	PO	Α_	E	TC	DP
2009	1.000	10	0	1	0	1	0
2010	_	1	0	0	0	0	0
Totals	1.000	11	0	1	0	1	0

FIELDING STATISTICS

MOSCOSO'S CAREER BESTS

Low Hit Complete Game: None Innings Pitched: 3.1, July 29, 2009 vs. Detroit Strikeouts: 2 (five times), last: May 20, 2010 vs. Baltimore Longest Winning Streak: None

Longest Losing Streak: None

Longest Scoreless Streak: 2.2 (twice), last: September 24-29, 2009

JOSH OUTMAN

88

LEFT-HANDED PITCHER

Height/Weight: 6-1 / 185 Bats/Throws: Left / Left Birthdate: September 14, 1984 Opening Day Age: 26 Birthplace/Resides: St. Louis, Missouri / Imperial, Missouri

Major League Service: 2 years, 27 days

Obtained: Acquired from the Philadelphia Phillies with Adrian Carde-

nas and Matt Spencer for pitcher Joe Blanton, July 17, 2008 Contract Status: First year of a one-year contract through 2011.



CAREER HIGHLIGHTS

Made his Major League debut with Oakland in 2008 as a September call-up and then went 4-1 with a 3.48 ERA in 14 games, 12 starts, in 2009 before undergoing "Tommy John" surgery in June...missed the entire 2010 season as he continued his recovery...compiled a 35-18 record and a 2.99 ERA (147 er in 442.1 ip) in 107 career appearances, including 67 starts, in four seasons in the minor leagues... allowed a .228 (374 for 1637) opponents batting average...was originally drafted by Philadelphia in the 10th round of the 2005 draft and was dealt to the A's in the Joe Blanton trade in July of 2008...led all Philadelphia minor leaguers with 151 strikeouts in 2007 and ranked second with a 2.99 ERA...led the Florida State League in ERA in 2007 (2.45)...was rated the sixth best prospect in the Phillies' minor league system following the 2006 season.

2010 HIGHLIGHTS

Missed the entire season as he continued his rehab from June 30, 2009 "Tommy John" surgery on his left elbow...was one of three Oakland pitchers to miss the entire 2010 season due to "Tommy John" surgery, along with Joey Devine and John Meloan.

CAREER

2009—Began the season as the A's fifth starter...the rookie left-hander solidified his spot in the rotation by May and was 4-1 with a 3.48 ERA in 14 games, 12 starts, before an elbow injury in mid-June led to season-ending "Tommy John" surgery June 30...held the opposition to a .212 batting average, including .123 (7 for 57) against left-handed hitters and .238 (46 for 193) against right-handers...had a .180 onbase percentage and .193 slugging percentage against lefties, while allowing eight of his nine home runs and 21 of his 25 walks to righties...his career splits are .150 (12 for 80) against left-handers and .274 (75 for 274) against righties...has yielded nine of his 10 career home runs to right-handers...allowed a .188 average to batters leading off an inning and .211 with runners in scoring position...has yielded a .197 (14 for 71) career mark with RISP...opponents hit .270 with seven home runs over his first 45 pitches in a game and .153 with two home runs after that...now has a .310 (57 for 184) career opponents average over his first 45 pitches in a game and .176 (30 for 170) after that...held the opponents three and four hitters to a .180 batting average...the A's were 8-4 (.667) in his starting assignments...tossed six or more innings in eight of his 12 starts, allowed two runs or fewer five times and walked two batters or fewer eight times...began the season in the A's starting rotation and had no decisions and a 6.48 ERA in two starts...made relief appearances on consecutive days April 21 and 22 at New York (2.0 ip, 1 h, 3 so)... returned to the rotation May 3 and went 4-1 with a 3.16 ERA and .198 opponents batting average over his final 10 starts...had a career best four-game winning streak over a six-start stretch from May 13 to June 8 (2.31 ERA, .176 opponents batting average)...tossed 6.0 shutout innings May 19 at Tampa Bay to extend his scoreless streak to a career-high 10.0 innings, but ended up with a no decision in the A's 4-1, 11-inning win...tossed a career-high 7.2 innings and also issued a career-high five walks without striking out a batter in a 6-2 win over Arizona May 24...struck out a career-high nine batters in his next start in the first game of the doubleheader May 29 at Texas...finished May 2-0 with a 2.45 ERA in six starts and had the ninth lowest May ERA in the AL...was charged with his only loss of the season June 13 at San Francisco and then lasted just 1.2 innings June 19 at San Diego...was placed on the 15-day disabled list June 24 retroactive to June 20 and had ligament replacement surgery on his left elbow June 30...also had a bone spur removed from the elbow.

2008—Began the season with Double-A Reading in the Philadelphia organization but finished it in the starting rotation for Oakland...was selected by the A's following the conclusion of Triple-A Sacramento's regular season Sept. 2 and went 1-2 with a 4.56 ERA in six games, four starts...his first two appearances with the A's came in relief (6.23 ERA) but his final four outings were starts and he was 1-2 with a 4.22 ERA in his starting assignments...did not allow a home run in 21.1 innings as a starter... his .327 opponents batting average broke down to .217 against left-handed hitters and .358 against right-handers...opponents batted .380 with the bases empty and .182 with runners in scoring position... yielded a .387 batting average over his first 60 pitches in a game and .172 after that...made his Major League debut in relief Sept. 2 at Kansas City and pitched 2.0 scoreless innings (2 h, 2 so)...struck out the first batter he faced, Mark Teahen...picked up his first ML win in his first start Sept. 13 against Texas, a 7-1 A's victory...allowed just one run on four hits and two walks in 5.0 innings...his first loss came in start number two Sept. 18 against Los Angeles...combined for a 7-4 record, one save and a 3.11 ERA in 42 games, 11 starts, with Reading, Double-A Midland and Sacramento...allowed a .244 opponents batting average, which included a .202 mark against left-handed hitters and .260 against right-handers... opponents hit .221 with runners in scoring position...yielded just five home runs in 98.1 innings, or one per 0.46 per nine innings...was 3-2 with a 3.21 ERA in his 11 starting assignments and 4-2 with a 3.02 ERA in 31 relief appearances...was 5-4 with a save and a 3.20 ERA in 33 games, five starts, with Reading...went 1-2 with a 3.16 ERA in his five starts...his lone win as a starter came in his final start April 26 against Connecticut when he struck out a season high nine in 5.0 innings...went 4-0 with a save and a 2.03 ERA over his final 16 appearances...was credited with his first professional save July 3 against New Britain when he tossed the final 2.1 innings (2 h, 1 bb, 2 so) of Reading's 6-2 win...was traded to Oakland along with Adrian Cardenas and Matt Spencer July 17 and was assigned to Double-A Midland...went 1-0 with a 4.26 ERA in four starts for the RockHounds...was promoted to Sacramento Aug. 12 and went 1-0 with a 1.76 ERA in five games, two starts, with the River Cats.

2007—Went a combined 12-7 with a 2.99 ERA in 27 games, 25 starts, for Single-A Clearwater and Double-A Reading...led all Phillies minor leaguers in strikeouts (151) and finished second in ERA... began his season with Clearwater and finished with the best ERA (2.45) in the Florida State League... named to the FSL Postseason All-Star Team...allowed one or zero earned runs in 11 of his 18 starts with Clearwater...pitched 6.0 no-hit innings July 7 against Ft. Myers and had a season-high 12 strikeouts July 18 vs. St. Lucie...had a 1.72 ERA in his final six starts before being promoted to Reading July 24...held Double-A left-handed hitters to a .209 average...batted .364 (4 for 11) with two RBI...pitched for Peoria in Arizona Fall League following the season and was 0-1 with a 5.87 ERA in three starts...also pitched for the World Cup-winning Team USA, going 1-0 with a 1.50 ERA in two starts.

2006—Spent the season with Single-A Lakewood and ranked second in the South Atlantic League in strikeouts (161), third in wins (14) and fourth in ERA (2.95)...was named Phillies Minor League Pitcher of the Week three times: June 12-18 (1-0, 0.00 ERA), July 31-Aug. 6 (2-0, 0.00 ERA) and Aug. 21-27 (2-0, 0.75 ERA)...won Phillies Minor League Pitcher of the Month honors for August when he went 5-0 with a 0.28 ERA...tossed his first career shutout, a one-hitter, Aug. 5 at Kannapolis (7.0 ip, 3 bb, 9 so)...won six straight decisions from July 31 to Aug. 27 (0.23 ERA)...struck out 10 or more batters three times, including a season high 12 June 16 vs. Lake County...held opponents to a .213 average...rated the sixth best prospect in the Phillies minor league system by *Baseball America* following the season.

2005—Made his professional debut at Batavia and was 2-1 with a 2.76 ERA in 11 games, four starts.

PERSONAL/MISCELLANEOUS

Joshua S. Outman...he and his wife Ashley have a daughter, Sawyer Kathleen (12/22/2010)...is a 2002 graduate of Lindbergh High School where he played baseball and ran cross country...attended Central Missouri State and majored in dietetics...was 10-2 as a junior and led the Mules to the NCAA Division II World Series.

	LIFETIME PITCHING RECORD																			
Year	Club	W	L	ERA	G	GS	CG S	ЭНО	SV	IP	Н	R	ER	HR	НВ	ВВ	IBB	SO	WP	BK
2005	Batavia	2	1	2.76	11	4	0	0	0	29.1	23	14	9	1	2	14	0	31	3	0
2006	Lakewood	14	6	2.95	27	27	1	1	0	155.1	119	61	51	5	8	75	0	161	12	1
2007	Clearwater	10	4	2.45	20	18	0	0	0	117.1	104	35	32	7	5	54	0	117	4	0
	Reading	2	3	4.50	7	7	1	1	0	42.0	38	25	21	5	1	23	1	34	2	0
2008	Reading	5	4	3.20	33	5	0	0	1	70.1	68	27	25	3	2	37	0	66	3	0
	Midland	1	0	4.26	4	4	0	0	0	12.2	13	7	6	1	0	3	0	5	1	0
	Sacramento	1	0	1.76	5	2	0	0	0	15.1	9	3	3	1	0	5	1	15	2	0
	OAKLAND	1	2	4.56	6	4	0	0	0	25.2	34	14	13	1	2	8	1	19	1	0
2009	OAKLAND	4	1	3.48	14	12	0	0	0	67.1	53	30	26	9	0	25	0	53	1	0
2010	OAKLAND								(1	njured -	– Did r	not pit	ch)							
ML To	otals	5	3	3.77	20	16	0	0	0	93.0	87	44	39	10	2	33	1	72	2	0

CAREER TRANSACTIONS

2005 — Selected by the Philadelphia Phillies organization in the 10th round of the First-Year Player Draft. **2008** — Traded with Adrian Cardenas and Matt Spencer to the Oakland Athletics for pitcher Joe Blanton, July 17. **2009** — On disabled list, June 20 to November 3. **2010** — On disabled list, March 26 to November 3.

			٧	S.	TH	ΕA	MERICA	N LE	ΑG	UE	=			
2010							CAREER							
ERA	W	L	S	G	ΙP	ER	vs. TEAM	ERA	W	L	S	G	IP	ER
_	0	0	0	0	0.0	0	Baltimore	_	0	0	0	0	0.0	0
_	0	0	0	0	0.0	0	Boston	_	0	0	0	0	0.0	0
_	0	0	0	0	0.0	0	Chicago	2.70	1	0	0	1	6.2	2
_	0	0	0	0	0.0	0	Cleveland	_	0	0	0	0	0.0	0
_	0	0	0	0	0.0	0	Detroit	11.57	0	0	0	1	2.1	3
_	0	0	0	0	0.0	0	Kansas City	1.13	1	0	0	2	8.0	1
_	0	0	0	0	0.0	0	Los Angeles	6.23	0	1	0	1	4.1	3
_	0	0	0	0	0.0	0	Minnesota	4.50	1	0	0	1	6.0	3
_	0	0	0	0	0.0	0	New York	0.00	0	0	0	2	2.0	0
_	0	0	0	0	0.0	0	Oakland	_	0	0	0	0	0.0	0
_	0	0	0	0	0.0	0	Seattle	4.41	0	1	0	3	16.1	8
_	0	0	0	0	0.0	0	Tampa Bay	0.00	0	0	0	1	6.0	0
_	0	0	0	0	0.0	0	Texas	3.57	1	0	0	3	17.2	7
-	0	0	0	0	0.0	0	Toronto	6.48	0	0	0	2	8.1	6

VS. THE NATIONAL LEAGU

2010 ERA	W	L	S	G	ΙP		CAREER vs. TEAM	ERA	W	L	S	G	IP	ER
_	0	0	0	0	0.0	0	Arizona	1.17	1	0	0	1	7.2	1
_	0	0	0	0	0.0	0	San Diego	5.40	0	0	0	1	1.2	1
-	0	0	0	0	0.0	0	San Francisco	6.00	0	1	0	1	6.0	4

MONTHLY BREAKDOWN

2010							CAREER							
ERA	W	L	S	G	ΙP	ER	by MONTH	ERA	W	L	S	G	IP E	R
_	0	0	0	0	0.0	0	April	5.23	0	0	0	4	10.1	6
_	0	0	0	0	0.0	0	May	2.45	2	0	0	6	36.2	10
_	0	0	0	0	0.0	0	June	4.43	2	1	0	4	20.1 1	10
_	0	0	0	0	0.0	0	July	_	0	0	0	0	0.0	0
_	0	0	0	0	0.0	0	August	_	0	0	0	0	0.0	0
_	0	0	0	0	0.0	0	September	4.56	1	2	0	6	25.2 1	13

PITCHING BREAKDOWN

2010							CAREER							
ERA	W	L	S	G	IP	ER	by CATEGORY	ERA	W	L	S	G	IP E	R
_	0	0	0	0	0.0	0	Home	3.58	4	1	0	7	37.2 1	5
_	0	0	0	0	0.0	0	Road	3.90	1	2	0	13	55.1 2	4
_	0	0	0	0	0.0	0	Day	3.41	2	2	0	7	34.1 1	3
_	0	0	0	0	0.0	0	Night	3.99	3	1	0	13	58.2 2	6
_	0	0	0	0	0.0	0	Pre-ASG	3.48	4	1	0	14	67.1 2	6
_	0	0	0	0	0.0	0	Post-ASG	4.56	1	2	0	6	25.2 1	3
_	0	0	0	0	0.0	0	Starter	3.74	5	3	0	16	86.2 3	6
_	0	0	0	0	0.0	0	Reliever	4.26	0	0	0	4	6.1	3

BALLPARK BREAKDOWN									
	ERA	W	L	S	G	ΙP	ER		
AT&T Park	6.00	0	1	0	1	6.0	4		
Comerica Park	11.57	0	0	0	1	2.1	3		
Kauffman Stadium	0.00	0	0	0	1	2.0	0		
Oakland Coliseum	3.58	4	1	0	7	37.2	15		
PETCO Park	5.40	0	0	0	1	1.2	1		
Rangers Ballpark	4.26	0	0	0	2	12.2	6		
Rogers Centre	6.75	0	0	0	1	4.0	3		
Safeco Field	3.75	0	1	0	2	12.0	5		
Tropicana Field	0.00	0	0	0	1	6.0	0		
U.S. Cellular Field	2.70	1	0	0	1	6.2	2		
Yankee Stadium	0.00	0	0	0	2	2.0	0		

	FIELDING	STATISTICS	
itchor			

Pitcher Year	Pct.	G	РО	Α	Ε	тс	DP
2008	.750	6	1	2	1	4	0
2009	.833	14	2	3	1	6	0
Totals	.800	20	3	5	2	10	0

OUTMAN'S CAREER BESTS

Low Hit Complete Game: None

Innings Pitched: 7.2, May 24, 2009 vs. Arizona. As reliever: 2.1, September 8, 2008 at Detroit

Strikeouts: 9, May 29, 2009 at Texas. As reliever: 2 (twice), last: April 21, 2009 at New York (AL)

Longest Winning Streak: 4, May 13 to June 8,

2009 Longest Losing Streak: 2, September 18 to 28,

2008 Longest Scoreless Streak: 10.0, May 13 to 19,

2009

CLIFF PENNINGTON

SHORTSTOP

Height/Weight: 5-10 / 213 Bats/Throws: Switch / Right Birthdate: June 15, 1984 Opening Day Age: 26 Birthplace/Resides: Corpus Christi, Texas / Missouri City, Texas

Major League Service: 1 year, 114 days

Obtained: Selected in the 1st round (21st selection overall) of the 2005

First-Year Player Draft

Contract Status: First year of a one-year contract through 2011.



CAREER HIGHLIGHTS

Completed his first full season in the majors in 2010...is a .256 career hitter in 252 games with Oakland over the last three years...stole 29 bases in 2010, the most by an A's infielder in 21 years...made his Major League debut in 2008, hitting .242 in 36 games...improved to .279 in 60 games in 2009, finishing the season as the A's starting shortstop following the Orlando Cabrera trade...was originally selected by the A's in the first round of the 2005 draft...had a .263 average and 107 stolen bases in 476 games in five seasons in the minors...tied for fourth in all of minor league baseball with 93 walks in 2008... played for Team USA in the 2008 Futures Game at Yankee Stadium...led the A's farm system in runs (91) in 2007 and played for Phoenix in the Arizona Fall League following the season...missed most of the 2006 season with a hamstring injury...was named the third best prospect in the A's farm system following the 2005 season.

2010 HIGHLIGHTS

Hit .250 with six home runs and 46 RBI in 156 games in his first full season at the Major League level... ranked fourth in the American League with eight triples and tied for fourth with 12 sacrifice hits...led the A's in triples and tied for the team lead in sacrifice hits...the triples tied for the sixth-best single season total in Oakland history and were second-best over the last 23 years (Eric Byrnes, 9 in 2003)...five of the triples came at home, which tied the Coliseum record set by Bill North in 1976 and matched by Tony Armas in 1980...the sacrifice hits were the most by an Athletic since A.J. Hinch had 13 in 1998...was successful in 29-of-34 (85.3%) stolen base attempts, which was the fifth-best percentage in the AL and ninth best in Oakland history (min. 20 attempts)...the 29 steals were the most by an A's infielder since 1989 when Carney Lansford had 35 of his 37 steals while playing the infield...since 1977, the only A's shortstop with more steals is Alfredo Griffin, who had 33 in 1986...tied for sixth in the AL in bunt hits (7)...led all AL fielders and ranked third in the majors with 25 errors...those were the most errors by an Oakland shortstop since Miguel Tejada had 26 in 1998...committed just five errors over his first 56 games (.981 fielding percentage) but had 20 over his final 100 contests (.958)...tied for the lead among AL shortstops in games played (156) and ranked second in total chances (739), assists (496) and double plays (100)...had the third lowest fielding percentage (.966) among AL qualifiers at shortstop, the lowest mark by an Athletic since Alfredo Griffin fielded .963 in 1987...the switch-hitter batted .258 against left-handed pitching and .247 against right-handers...his career splits are .249 against lefties and .259 against righties...hit .197 with runners in scoring position and two outs and was 3-for-17 (.176) with the bases loaded...is now 4-for-28 (.143) in his career with the bases full...four of his six home runs came with runners on base (two three-run, two two-run)...hit three home runs over his first 21 games and three over his final 29 contests...had a career long 105-game, 353-at bat homerless streak in between (April 27-Sept. 2)...batted .229 over the first five innings, .275 with five of his six home runs in the sixth inning or later...had a .206 batting average and .253 on-base percentage when leading off an inning...batted .396 in interleague play...tied for the interleague lead with two triples and ranked sixth in batting...had the third best interleague average in Oakland history...hit just .233 against the AL...made a team-leading 107 starts batting ninth but also hit .210 with a .291 on-base percentage in 26 starts in the leadoff spot...ranked third in the AL in RBI (36) from the ninth spot in the batting order and tied for fourth in home runs (5).

OAKLAND: Walked a career-high three times in the second game of the season, April 6 against Seattle...hit .214 over his first 18 games through April 23...then went 16-for-47 (.340) over his next 13 games from April 24 to May 8...established career-highs with four hits and four RBI April 27 at Tampa Bay and matched his best with two doubles...had another four-hit game July 1 at Baltimore...had a

streak of 13 consecutive stolen bases without a caught stealing from May 17 to Aug. 4...at the time, it was the longest streak by an Athletic since Rickey Henderson had 15 consecutive steals from July 22 to Aug. 19, 1998...went 11-for-92 (.120) over a 25-game stretch from May 11 to June 9...that included a career long 0-for-27 streak from May 22 to June 1...snapped the hitless streak with a second-inning bunt single June 2 at Boston...then hit .414 (41-for-99) over a 31-game stretch from June 10 to July 19, which was the second best mark in the majors over that span (Hamilton, TEX .434)...scored a career-high three runs June 15 at Chicago (NL)...batted .338 in June, which was the best month of his career... his previous best was a .313 mark in Sept., 2009...was batting .271 in 88 games through July 19 and then hit .220 over his final 68 contests, somewhat hampered by an injured left shoulder that required surgery following the season...had his second career two-steal game, Aug. 4 against Kansas City...also stole two bases Sept. 27 at Los Angeles...his home run Sept. 3 against Los Angeles was his first since April 27 at Tampa Bay, a 105-game homerless streak...it was the third longest homerless streak by an Athletic over the last 14 years...committed an error in back-to-back games Sept. 20 and 21, the fifth time he made an error in consecutive games.

CAREER

2009—Began the season at Triple-A Sacramento but was promoted to Oakland July 31 following the Orlando Cabrera trade...started 60 of the A's final 61 games at shortstop...was hitting .264 with three home runs, 40 RBI and 27 stolen bases in 99 games with Sacramento when the A's called and went on to bat .279 with four home runs, 21 RBI and seven stolen bases in 60 games with Oakland...the switch hitter batted .307 against right-handed pitching and .200 against left-handers...also had a .340 batting average when leading off an inning, .333 during day games and .317 on the road...did not commit an error in his first 32 games at shortstop, giving him a 35-game errorless streak dating back to 2008...that equaled the fifth longest errorless streak by a shortstop in Oakland history and was the longest since Rafael Bournigal had a 41-game streak from Sept. 21, 1997 to Sept. 18, 1998...then made eight errors over his final 28 games and finished with a .971 fielding percentage...the A's won all four games in which he homered...made a team-leading 55 starts hitting ninth with his other five starts batting eighth...his .295 batting average in the nine spot was second best in the American League (min. 150 PA)...hit .309 with three of his four home runs against a pitcher the first time he saw him in a game and .217 after that...had a career-high tying seven-game hitting streak from Aug. 2 to 8 (9 for 25, .360) and hit .320 over his first 14 games...then hit .161 over his next 19 games from Aug. 15 to Sept. 4...finished the season by batting .333 with seven doubles, three triples and two home runs over his final 27 games...hit his first Major League home run Aug. 5 against Texas, a solo shot in the fourth inning off Vicente Padilla...tripled three times over a 10-game span from Sept. 15 to 24...committed an error in four straight games from Sept. 23 to 26...batted .313 with a .394 on-base percentage and a .510 slugging percentage in 27 games in September...stole 27 bases at Sacramento, which ranked second on the River Cats and fifth in the A's farm system...was successful in 27 of 31 (87.1%) stolen base attempts...hit .323 against left-handed pitching and .242 with all three of his home runs against right-handers...batted .232 over his first 22 games, .308 over his next 55 contests from May 6 to July 4 and .198 over his final 22 games...appeared in 77 games at shortstop, 16 at second base, three at third base and one in left field...committed 19 errors, including 15 at shortstop for a .959 fielding percentage...hit .429 in the first inning...saw most of his action with 50 games batting ninth...stole a season-high three bases May 17 against Round Rock and added two May 19 against the Express...had three multi-steal games for the season...collected a season-high four hits June 27 at Las Vegas to start a season-best 10-game hitting streak...hit .436 (17 for 39) with six doubles and 11 RBI during the streak...had a grand slam and a season-high five RBI July 4 at Reno.

2008—Began the season at Double-A Midland but finished it in Oakland where he started each of the A's final 19 games...was selected by the A's Aug. 12 and went 6 for 35 (.171) with two walks and two RBI over his first 17 games...then started at shortstop Sept. 8 at Detroit and hit .281 with seven RBI and 11 walks (.397 on-base percentage) over his final 19 games, all starts...four of those starts came at shortstop and 15 came at second base...batted .242 with no home runs and nine RBI in 36 games overall in his Major League debut...the switch-hitter batted .289 against left-handed pitchers and .213 against right-handers...hit .293 during the day...made a total of 29 starts with the A's, including 15 at second base, eight at third base and six at shortstop...did not commit an error in 16 games total at second base (77 chances), but had one error as a third baseman for a .950 fielding percentage and four errors at shortstop for a .867 percentage...made his debut Aug. 12 against Tampa Bay with a start at third base...doubled in the eighth inning off Javier Vazquez Aug. 17 against Chicago for his first Major League hit...had a two-run single Aug. 22 at Seattle for his first RBI...compiled a career best seven-game hitting streak

from Aug. 31 to Sept. 12 (9 for 22, .409)...had the first two steal game of his career Sept. 22 at Texas... batted a combined .280 with two home runs, 34 RBI and 31 stolen bases in 115 games with Midland and Triple-A Sacramento...his 93 walks fueled a .404 on-base percentage...tied for fourth in all of minor league baseball in walks...led the A's farm system in walks and on-base percentage, tied for second in runs (89) and was fourth in stolen bases...was rated as having the Best Strike-Zone Discipline, Best Defensive Infielder and Best Infield Arm among A's prospects in *Baseball America*'s Best Tools survey... hit .302 against left-handed pitching and .310 with runners in scoring position...appeared in 80 games at shortstop, 32 games at second base and three at third base...committed 14 errors as a shortstop for a .966 fielding percentage, eight errors at second base for a .952 percentage and two errors at third base for a .818 percentage...began the season at Midland where he batted .260 with a .379 on-base percentage in 50 games...was successful in 20 of 21 (.952) stolen base attempts...scored four runs in a game twice over a three-game span April 28 against San Antonio and April 30 against Corpus Christi...had a seasonhigh three steals May 8 at San Antonio...was promoted to Sacramento May 30 and went on to hit .297 with a .426 on-base percentage in 65 games...had a season best 14-game hitting streak from June 11 to 24 (19 for 53, .358)...played for Team USA in the Futures game at Yankee Stadium and was 0 for 2... was a perfect 4 for 4 with a walk Aug. 9 at Las Vegas...was leading all of minor league baseball in walks (93) and was tied for sixth in runs scored (89) when he was promoted to Oakland Aug. 12.

2007—Split his season between Single-A Stockton and Double-A Midland and combined for a .253 batting average, 30 doubles, five triples, eight home runs and 57 RBI in 138 games...added 81 walks for a .346 on-base percentage...led the A's farm system in runs, ranked second in walks, third in hits (141), fourth in doubles and fifth in stolen bases (17)...batted .272 against right-handed pitching and .187 against left-handers...committed 27 errors in 130 games at shortstop for a .957 fielding percentage...also appeared in eight games as a second baseman...batted leadoff 125 times...began the year at Stockton and hit .255 with six home runs and 36 RBI in 68 games with the Ports...was transferred to Midland June 19 and batted .251 with two home runs and 21 RBI in 70 games with the RockHounds... played for the Arizona Fall League Champion Phoenix Desert Dogs following the season and batted .241 with one home run and 10 RBI in 23 games...ranked second in the AFL with 18 walks and had a .410 on-base percentage...was a perfect 9 for 9 in stolen base attempts.

2006—Began his first full season as a professional at Single-A Stockton and hit .203 with two home runs and 21 RBI in 46 games before going on the disabled list June 25 with a strained right hamstring that effectively ended his season...was sent to the A's affiliate in the Arizona Rookie League for a rehab assignment from Aug. 10 to 27 and hit .464 with six RBI in nine games before being shut down for the remainder of the season...committed 10 errors in 46 games at shortstop for a .947 fielding percentage...at Stockton, he batted .222 with both of his home runs and 18 of his 21 RBI against right-handed pitching compared to .157 against left-handers...his average improved to .286 with runners in scoring position, including .357 with RISP and two outs...batted .340 in 12 games in June.

2005—Batted .276 with 25 stolen bases in 69 games in his professional debut with Single-A Kane County...added 39 walks for a .364 on-base percentage...finished second in the A's farm system in stolen bases despite missing nearly three months of the season...was rated as the number five prospect in the Midwest League and the third best prospect in the A's farm system by *Baseball America*...made all of his defensive appearances at shortstop where he committed 13 errors in 65 games for a .958 fielding percentage...collected his first professional hit June 25 at Clinton...hit his first home run July 10 at Lansing...had back-to-back three steal games Aug. 1 against Quad Cities and Aug. 2 at Peoria...was transferred to Single-A Stockton Sept. 6 and went 1 for 7 (.143) in two postseason games with the Ports.

PERSONAL/MISCELLANEOUS

Clifton Randoulph Pennington was signed by A's scout Blake Davis...graduated from Mary Carroll (Corpus Christi, TX) High School...attended Texas A&M University where he batted .340 as a freshman, .339 as a sophomore and .363 as a junior...finished his career with a .345 batting average, 115 RBI and 53 stolen bases...was the Aggies' Team MVP, an All-Big 12 selection and a third team *Baseball America* All-American in 2005...he and wife Missy have a son, Brady Matthew (11/4/09).

					LI	FET	IME	PL/	AYIN	IG R	EC	ORD)							
YEAR	TEAM	AVG	G	AB	R	Н	2B	3B	HR	RBI	SH	SF	HP	ВВ	SO	SB	CS	SLG	ОВР	Е
2005	Kane County	.276	69	290	49	80	15	0	3	29	2	1	2	39	47	25	6	.359	.364	13
2006	Stockton	.203	46	177	36	36	7	0	2	21	0	0	1	24	35	7	1	.277	.302	10
	AZL A's	.464	9	28	3	13	3	1	0	6	0	0	0	4	2	0	0	.643	.531	2
2007	Stockton	.255	68	286	50	73	17	3	6	36	0	4	0	43	54	9	2	.399	.348	14
	Midland	.251	70	271	41	68	13	2	2	21	2	2	1	38	35	8	2	.336	.343	14
2008	Midland	.260	50	204	42	53	7	2	0	18	1	0	0	39	36	20	1	.314	.379	11
	Sacramento	.297	65	236	47	70	9	3	2	16	3	1	0	54	34	11	5	.386	.426	13
	OAKLAND	.242	36	99	14	24	5	0	0	9	2	1	2	13	18	4	1	.293	.339	5
2009	Sacramento	.264	99	360	48	95	22	3	3	40	6	4	2	45	54	27	4	.367	.345	19
	OAKLAND	.279	60	208	27	58	11	3	4	21	1	0	1	19	46	7	5	.418	.342	8
2010	OAKLAND	.250	156	508	64	127	26	8	6	46	12	3	3	50	96	29	5	.368	.319	25
ML To	tals	.256	252	815	105	209	42	11	10	76	15	4	6	82	160	40	11	.372	.327	38

CAREER TRANSACTIONS

2005 — Selected by the Oakland Athletics organization in the 1st round (21st selection overall) of the First-Year Player Draft, June 7.

		V	S. T	ΉΕ	AMERICA	N LEA	GUE			
2010					CAREER					
AVG.	AB	<u>H</u>	<u>HR F</u>	RBI	vs. TEAM	AVG.	AB	<u>H</u>	HR	RBI
.303	33	10	0	6	Baltimore	.341	44	15	0	7
.129	31	4	0	0	Boston	.129	31	4	0	0
.185	27	5	0	3	Chicago	.244	45	11	0	4
.212	33	7	0	3	Cleveland	.239	46	11	0	6
.063	16	1	0	1	Detroit	.250	36	9	1	4
.269	26	7	0	2	Kansas City	.260	50	13	0	4
.270	63	17	2	6	Los Angeles	.263	114	30	2	7
.318	22	7	0	1	Minnesota	.310	42	13	1	4
.107	28	3	0	0	New York	.108	37	4	0	0
_	0	0	0	0	Oakland	_	0	0	0	0
.237	59	14	2	6	Seattle	.217	120	26	3	11
.367	30	11	1	6	Tampa Bay	.306	36	11	1	6
.206	63	13	1	6	Texas	.252	127	32	2	17
.292	24	7	0	2	Toronto	.265	34	9	0	2
		V	S. 1	ΉI	E NATIONA	L LEA	GUE			

2010 AVG.	AB	н	HR F	RBI	CAREER vs. TEAM	AVG.	AB	н	HR
.400	10	4	0	1	Chicago	.400	10	4	0

.600 3 0 0 Cincinnati .600 5 3 0 0 .444 4 3 .444 4 9 0 Pittsburgh 9 0 3 .500 10 5 0 0 St. Louis .500 10 5 0 0 .263 19 San Francisco .263 0 0 0 19

			M	<u>ЭИ.</u>	THLY BRE	AKDOV	NN			
2010					CAREER					
AVG.	AB	Н	HR	RBI	by MONTH	AVG.	AB	Н	HR	RBI
.250	80	20	3	16	April	.250	80	20	3	16
.175	97	17	0	2	May	.175	97	17	0	2
.338	77	26	0	5	June	.338	77	26	0	5
.293	75	22	0	8	July	.295	78	23	0	8
.241	83	20	0	4	August	.232	211	49	2	14
233	86	20	3	10	September	.276	250	69	5	29

.227

	DEVKI	

October

.200 10

2	010					CAREER					
Α	VG.	AB	Н	HRI	RBI	by CATEGORY	AVG.	AB	Н	HR	RBI
.2	253	249	63	2	23	Home	.248	400	99	5	40
.2	247	259	64	4	23	Road	.265	415	110	5	36
.2	254	177	45	2	10	Day	.277	278	77	3	21
.2	248	331	82	4	36	Night	.246	537	132	7	55
.2	264	288	76	3	27	Pre-ASG	.264	288	76	3	27
.2	232	220	51	3	19	Post-ASG	.252	527	133	7	49
.2	258	124	32	2	10	vs. LHP	.249	217	54	3	17
.2	247	384	95	4	36	vs. RHP	.259	598	155	7	59
.2	246	126	31	3	41	RISP	.261	207	54	3	66
.1	76	17	3	0	6	Bases Loaded	.143	28	4	0	10
.(000	2	0	0	0	Pinch Hitter	.000	2	0	0	0
_	_	0	0	0	0	Designated Hitte	er —	0	0	0	0

BALLPAR	K BRE	EAKE	OW	/N	
	AVG.	AB	Н	HR	RBI
Angel Stadium	.231	65	15	1	3
AT&T Park	.300	10	3	0	0
Ballpark in Arlington	.228	57	13	0	6
Busch Stadium	.500	10	5	0	0
Camden Yards	.344	32	11	0	3
Comerica Park	.278	18	5	0	2
Fenway Park	.111	9	1	0	0
Kauffman Stadium	.281	32	9	0	4
Metrodome	.333	15	5	1	3
Oakland Coliseum	.248	400	99	5	40
Progressive Field	.217	23	5	0	2
Rogers Centre	.313	16	5	0	1
Safeco Field	.188	69	13	2	6
Target Field	.333	15	5	0	0
Tropicana Field	.556	9	5	1	4
U.S. Cellular Field	.385	13	5	0	1
Wrigley Field	.400	10	4	0	1
Yankee Stadium	.083	12	1	0	0

Second	Base						
YEAR	PCT.	G	PO	Α	Ε	TC	DP
2008	1.000	16	33	44	0	77	17
Totals	1.000	16	33	44	0	77	17

FIELDING STATISTICS

YEAR	PCT.	G	PO	Α	Е	TC	DP
2008	.950	9	8	11	1	20	2
Totals	.950	9	8	11	1	20	2

Totals	.965	226	318	693	37	1048	146
2010	.966	156	218	496	25	739	100
2009	.971	60	90	181	8	279	41
2008	.867	10	10	16	4	30	5
YEAR	PCT.	G	PO	Α	Е	TC	DP
Snortsto)p						

PENNINGTON'S CAREER BESTS

Hits: 4 (twice), last: July 1, 2010 at Baltimore Home Runs: 1 (10 times), last: September 30, 2010 at Seattle

Runs Batted In: 4, April 27, 2010 at Tampa Bay Stolen Bases: 2 (three times), last: September 27, 2010 at Los Angeles (AL)

Hitting Streak: 7 (twice), last: August 2 to 8, 2009 Hitless Streak (At Bats): 27, May 22 to June 1, 2010 Grand Slams: None.

Pinch-Hit Home Runs: None. Inside-The-Park Home Runs: None. Game Ending Home Runs: None. Lead Off Home Runs: None.

OAKLAND A'S HIGHEST INTERLEAGUE BATTING AVERAGE

RBI

Ch - - 4 - 4 - - -

.413 Matt Stairs, 1998

.397 Scott Hatteberg, 2004

.396 Cliff Pennington, 2010

.393 Bobby Kielty, 2005

.392 Travis Buck, 2007 *minimum 50 PA

LANDON POWELL

11

CATCHER

Height/Weight: 6-3 / 265
Birthdate: March 19, 1982
Bats/Throws: Switch / Right
Opening Day Age: 29

Birthplace/Resides: Raleigh, North Carolina / Greenville, South Carolina

Major League Service: 1 year, 153 days

Obtained: Selected in the 1st round (24th selection overall) of the 2004

First-Year Player Draft

Contract Status: First year of a one-year contract through 2011.



CAREER HIGHLIGHTS

Has a .222 career average with nine home runs and 41 RBI in 87 games over the last two seasons with Oakland...had four stints with the A's in 2010 after spending the entire 2009 season with Oakland as a rookie...was a first round draft pick of the A's in 2004 and appeared in just 292 games in his four seasons in the Oakland farm system before making his debut in 2009...missed the entire 2005 season after tearing his left ACL in January and had his 2007 season end July 3 with a left knee strain...had 49 home runs and 167 RBI in 306 games in his minor league career...tossed out 96 of 200 (48.0%) attempted base stealers from 2006-08...had a 20-game hitting streak in 2007, which was the longest in the Texas League...was named to the California League Postseason All-Star Team in 2006.

2010 HIGHLIGHTS

Had four stints with Oakland and batted .214 with two home runs and 11 RBI in 41 games...spent all but five weeks of the season with the A's, seeing limited action as the back-up catcher to Kurt Suzuki... made a total of 29 starts behind the plate, including just 14 over the A's final 97 games beginning June 15...had career-highs in walks (15) and on-base percentage (.305) and also stole the first base of his career...the switch-hitter batted .232 (19-for-82) against right-handed pitchers, .167 (5-for-30) against left-handers...now has a .251 (46-for-183) career average against righties, with seven of his nine home runs, compared to .145 (10 for 69) against lefties...had a .250 batting average before the All-Star Break and hit .167 after the break...batted .163 with runners on base but had a .269 average with runners in scoring position...is a .297 (19-for-64) career hitter with RISP...went 8-for-27 (.296) when leading off an inning after going 1-for-33 (.030) in that situation in 2009...committed six errors in his 38 games at catcher for a .972 fielding percentage...tied for sixth among American League catchers in errors... tossed out 4 of 21 (19.0%) attempted base stealers and has now thrown out 13 of 41 (31.7%) in his career...also appeared in one game at first base and was 0 for 3 with a strikeout as a pinch hitter...is now 0-for-5 in the pinch for his career.

OAKLAND: Began the season at Triple-A Sacramento before being recalled for the first time April 21 when Mark Ellis went on the disabled list...was optioned back to Sacramento two days later without appearing in a game...returned to Oakland April 27 when Brett Anderson went on the DL and spent nearly a month with the A's during his second stint...started 12 of the A's 22 games, hitting .231 (9 for 39) with two doubles and three RBI...caught the 19th perfect game in Major League history as he was behind the plate for Dallas Braden's Mother's Day gem May 9...snapped a career-long 0-for-14 streak in the game with a second-inning RBI single that gave the A's a 1-0 lead...added a double in the eighth and went 2-for-4...was presented with his mitt from the perfect game in a pre-game ceremony honoring Braden May 21...stole the first base of his career and second as a professional May 11 at Texas...matched his career-high with three hits May 15 at Los Angeles (also May 3, 2009 at Seattle)...was optioned to Sacramento May 21 when Coco Crisp was reinstated from the DL but returned May 26 when Crisp went back on the DL...appeared in just two games, both starts at catcher, during his third stint...was 3 for 7 (.429) with a home run and two RBI when he was optioned June 4...appeared in 12 games in May, his most in any month in 2010, and hit .297 with a home run, five RBI and seven walks for a .400 on-base percentage...recalled again June 11, spending the remainder of the season with Oakland, batting .182 (12 for 66) with a home run and six RBI in 26 games, including 16 starts at catcher...started two of the A's three games behind the plate at San Francisco from June 11-13 while Suzuki was on the bereavement list, going 2 for 9 (.222)...appeared in just 23 of the A's final 97 games beginning June 20 and went 10for-57 (.175) with a home run and five RBI over that span...went 2-for-13 (.154) in five games in July, 3-for-20 (.150) in eight games in August and 4-for-20 (.200) in eight games in September.

SACRAMENTO: Spent the balance of the season with the River Cats, batting .200 with a home run and two RBI in 14 games...added 10 walks for a .345 on-base percentage...hit .304 with the bases empty but was 0-for-12 with runners in scoring position...was 4-for-9 (.444) when leading off an inning... appeared in seven games at catcher and two at first base...was also 3-for-15 (.200) in four games at designated hitter and 1-for-1 as a pinch hitter...tossed out 2 of 8 (25.0%) attempted base stealers.

CAREER

2009—The rookie catcher spent the entire season on the A's roster but appeared in just 46 games as the back-up to Kurt Suzuki...hit .229 with seven home runs and 30 RBI...the RBI were second most in Oakland history by a player with 50 or fewer games played...Rico Carty had 31 RBI in 41 games in 1978... added seven doubles and 14 of his 32 hits were for extra bases, fueling a .429 slugging percentage... appeared in 36 games at catcher, including 30 starts, and tossed out 9 of 20 (45.0%) attempted base stealers...among catchers with 20 or more games, that was the second-best percentage in the majors in 2009 (Johjima, SEA 50.0%) and it was the best by an Oakland catcher since Jamie Quirk tossed out 10 of 20 (50.0%) in 37 games in 1990...the switch-hitter batted .267 with six of his seven home runs and 26 of his 30 RBI against right-handed pitchers, compared to .128 against left-handers...had a .505 slugging percentage against righties and .231 against lefties...hit .190 with the bases empty and .279 with runners on, including .316 with runners in scoring position...four of his seven home runs came on the first pitch and he batted .478 (11 for 23) with eight RBI when putting the first pitch in play...five of his seven home runs came after the All-Star Break and the A's won all seven games in which he homered...in addition to 36 games behind the plate, he also appeared in six games (four starts) at first base, his first professional appearances at a position other than catcher...made his Major League debut April 11 against Seattle and had a two-run double off Felix Hernandez in the second inning in his first at bat for his first big league hit... with two RBI, became the third player in Oakland history to have a multiple-RBI game in his debut...then made his professional debut at first base with a start in his second game April 15 against Boston, going 1 for 3...collected a career-high three hits May 3 at Seattle...hit his first major league home run May 24 against Arizona, a two-run shot in the sixth inning off Jon Garland...started back-to-back games four times, but the only time both starts came at catcher was June 11-12...put together a career-high nine-game hitting streak from June 27 to July 30...hit .429 (12 for 28) during the streak...hit .474 in July but then went 10 for 57 (.175) with five home runs and 12 RBI over his final 18 games...belted five of his seven home runs over a 10-game stretch from Aug. 12 to Sept. 16...drove in a career-high four runs Sept. 2 against Kansas City and hit his first career grand slam off Yasuhiko Yabuta in the second inning...had at least one RBI in 16 of his 46 games and 10 of those were multiple RBI contests...drove in his 30th and final run of the season Sept. 27 at Los Angeles (AL) in his 44th game...the only player in Oakland history to reach 30 career RBI in fewer games is Ben Grieve, who did it in his 36th career game April 15, 1998.

2008—Batted .230 with 15 home runs and 53 RBI in 88 games in his first full season at Triple-A Sacramento...added 63 walks for a .360 on-base percentage...tied for fourth in the A's farm system and led the River Cats in walks...his batting average included a .276 mark against left-handed pitching and .211 against right-handers...had six home runs in 87 at bats against lefties and nine home runs in 213 at bats against righties...batted under .200 in each of the first two months of the season as he hit .182 in April and .174 in May...hit .310 with five home runs, 13 RBI and 20 walks in 22 games in July for a .457 on-base percentage...hit seven of his 15 home runs in the seventh inning or later...tossed out 21 of 55 (38.2%) attempted base stealers, which was the second best percentage in the Pacific Coast League... for the lead among PCL catchers with nine errors...was rated as the Best Defensive Catcher in Baseball America's Best Tools survey for A's prospects following the season...had six home runs and 12 RBI over a nine-game span from April 22 to May 8...that included a grand slam April 26 at Colorado Springs and his lone two-homer game May 1 against Omaha...had a season high four RBI in each of those two games plus July 1 against Portland...was hitting .208 through July 7 but then batted .284 over his final 26 games...had his only three-hit game of the season July 25 at Albuquerque when he went 3 for 5...was placed on the disabled list Aug. 16 with a strained right knee and missed the remainder of the season.

2007—Began the season at Double-A Midland and earned a late June promotion to Triple-A Sacramento before a strained left knee ended his season after just a week with the River Cats...combined for a .292 batting average, 14 home runs and 42 RBI in 64 games...hit .302 against left-handed pitching and .289

with 11 of his 14 home runs against right-handers...appeared in 61 games at catcher and tossed out 20 of 37 (54.1%) attempted base stealers...batted .292 with 11 home runs and 39 RBI in 60 games at Midland...added 36 walks for a .391 on-base percentage...hit .425 with eight home runs and 26 RBI in 21 games in June...had a grand slam and a season high five RBI May 27 against Wichita...had the longest hitting streak in the Texas League in 2007 as he hit safely in 20 consecutive games from June 1 to 20...hit .442 during the streak with eight home runs, 26 RBI and 25 runs scored...had a season high tying four hits June 10 at Frisco...homered twice and drove in a season high tying five runs June 19 against Frisco...was promoted to Sacramento June 28 and homered in each of his first three games in his Triple-A debut...was placed on the disabled list July 3 with a left knee strain that caused him to miss the remainder of the season.

2006—Was named to the California League Postseason All-Star team...played 90 games at Single-A Stockton before moving up to Double-A Midland for 12 games late in the year...batted .264 with 16 home runs and 51 RBI in a combined 102 games...hit .264 with 15 home runs and 47 RBI at Stockton... made 82 appearances behind the plate and committed just four errors for a .994 fielding percentage, which was the best mark in the CL...tossed out 51.5 percent (50 of 97) of attempted base stealers, which was the third best in the CL...batted .290 against right-handed pitchers and .200 against left-handers at Stockton...was promoted to Double-A Midland Aug. 18 and made his debut with the RockHounds Aug. 19 at Arkansas...batted .268 with one home run and four RBI in 12 games for Midland...hit .170 with two RBI in 16 games with the Phoenix Desert Dogs in the Arizona Fall League.

2005—Spent the entire season on the Stockton disabled list after tearing his left ACL in January.

2004—Began his professional career at Single-A Vancouver of the Northwest League...batted .237 with three home runs and 19 RBI in 38 games...added 26 walks for a .362 on-base percentage...batted .128 over his first 11 games, put together a 10-game hitting streak from Aug. 9 to 18 (16 for 36, .444) and then went 11 for 60 (.183) over his final 17 games...committed just one error in 20 games at catcher for a .994 fielding percentage...hit his first professional home run July 24 at Spokane...hit .250 with three doubles and three RBI in three playoff games for the Canadians.

PERSONAL/MISCELLANEOUS

Landon Reed Powell was signed by A's scout Michael Holmes...was selected with the first round pick of the Boston Red Sox as compensation for the loss of free agent Keith Foulke...graduated from Apex (NC) High School in 2000 and was a second team *Baseball America* High School All-America selection in 2000 after leading his team to the North Carolina 4-A State Championship...played American Legion baseball...attended the University of South Carolina...helped the Gamecocks to three straight College World Series appearances from 2002-04, earning CWS All-Tournament honors in 2002...was named to the NCAA College World Series Legends Team May 6, 2010...played for the USA National Team in 2002...was an All-SEC selection in 2003 and 2004...hit .339 with 10 home runs, 61 RBI and a league leading 46 walks in 67 games in 2003 and then hit .330 with 19 home runs, 66 RBI and 47 walks in 70 games as a senior in 2004...is married to Allyson, the granddaughter of NBA Hall-of-Famer Bob Davies whose No. 11 Rochester Royals jersey is retired by the Sacramento Kings, the present holder of the franchise...they have one son, Holden (6/10/09) ...along with his wife, raised over \$40,000 for Donate Life South Carolina at their 2010 Donor on the Diamond event in Greenville, SC, to raise awareness about the importance of registering to be an organ donor.

					LII	ET	ME	PL/	AYIN	IG R	ECC	ORD)							
Year	Club	AVG	G	AB	R	Н	2B	3B	HR	RBI	SH	SF	HP	ВВ	SO	SB	CS	SLG	ОВР	Е
2004	Vancouver	.237	38	135	24	32	6	1	3	19	0	1	1	26	22	0	0	.363	.362	1
2005								(Injure	d — D	id not	play)								
2006	Stockton	.264	90	326	44	86	12	0	15	47	1	3	2	43	77	0	0	.439	.350	4
	Midland	.268	12	41	4	11	0	0	1	4	0	0	1	3	12	0	0	.341	.333	2
2007	Midland	.292	60	219	46	64	9	2	11	39	0	1	0	36	40	1	0	.502	.391	3
	Sacramento	.294	4	17	3	5	0	0	3	3	0	0	0	0	4	0	0	.824	.294	1
2008	Sacramento	.230	88	300	42	69	11	0	15	53	0	4	0	63	85	0	1	.417	.360	9
2009	OAKLAND	.229	46	140	19	32	7	0	7	30	0	1	0	14	36	0	0	.429	.297	4
2010	Sacramento	.200	14	45	6	9	2	0	1	2	0	0	0	10	9	0	0	.311	.345	1
	OAKLAND	.214	41	112	13	24	4	0	2	11	1	1	0	15	29	1	0	.304	.305	6
ML To	otals	.222	87	252	32	56	11	0	9	41	1	2	0	29	65	1	0	.373	.300	10

CAREER TRANSACTIONS

2003 — Selected by the Chicago White Sox organization in the 25th round of the First-Year Player Draft; did not sign. 2004 — Selected by the Oakland Athletics organization in the 1st round (24th selection overall) of the First-Year Player Draft.

Playe			Sele	ciec	i by the Oakian	u Aune	iics or	gam	zauc)II III t
		VS	3. T	HE	AMERICA	N LEA	GUE			
2010					CAREER					
AVG.	AB	H	HR F	RBI	vs. TEAM	AVG.	AB	Н	HR	RBI
_	0	0	0	0	Baltimore	.250	4	1	1	2
_	0	0	0	0	Boston	.333	6	2	0	1
.000	4	0	0	0	Chicago	.250	8	2	1	2
.000	4	0	0	0	Cleveland	.167	12	2	0	0
.429	7	3	1	2	Detroit	.381	21	8	2	8
.333	6	2	0	1	Kansas City	.273	11	3	1	5
.313	16	5	0	2	Los Angeles	.323	31	10	0	3
.500	4	2	1	1	Minnesota	.231	13	3	1	2
.000	2	0	0	0	New York	.154	13	2	0	2
	0	0	0	0	Oakland		0	0	0	0
.333	3	1	0	1	Seattle	.292	24	7	1	6
.357	14	5	0	1	Tampa Bay	.286	21	6	0	1
.100	30	3	0	2	Texas	.085	47	4	1	4
.000	9	0	0	0	Toronto	.000	15	0	0	0
		V	S. 1	ГΗΙ	E NATIONAL	L LEA	GUE			
2010					CAREER					
AVG.			HR F		vs. TEAM	AVG.	AB	<u>H</u>		RBI
_	0	0	0	0	Arizona	.500	2	1	1	2
_	0	0	0	0	Colorado	.400	5	2	0	2
.250	4	1	0	0	St. Louis	.250	4	1	0	0
_	0	0	0	0	San Diego	.000	2	0	0	0
.222	9	2	0	1	San Francisco	.154	13	2	0	1
			MC	N	THLY BREA	KDOV	٧N			
2010 AVG.	AB	ш	HR F	ום	CAREER by MONTH	AVG.	AB	Н	ШΡ	RBI
.111	9	1	0	0	April	.111	27	3	0	4
.297	37	11	1	5	May	.274	62	17	2	12
.231	13	3	0	1	June	.235	34	8	1	5
.154	13	2	0	1	July	.344	32	11	0	4
.150	20	3	0	i	August	.186	43	8	2	6
.200	20	4	1	3	September	.180	50	9	4	10
_	0	0	Ö	0	October	.000	4	0	0	0
			B	١T	ING BREA	KDOV	/N _			
2010					CAREER					
AVG.	AB	HI	HR F	RBI	by CATEGORY	AVG.	AB	Н	HR	RBI

Angel Stadium .316 19 6 0 AT&T Park .154 13 2 0 Ballpark in Arlington .129 31 4 1 Busch Stadium .250 4 1 0 Camden Yards .250 4 1 1 Comerica Park .385 13 5 1 Fenway Park .333 3 1 0 Kauffman Stadium .286 7 2 0 Metrodome .000 5 0 0 Oakland Coliseum .211 90 19 4 1 PETCO Park .000 2 0 0 Progressive Field .250 8 2 0 Rogers Centre .000 7 0 0 Safeco Field .313 16 5 0 Target Field .500 4 2 1 1 1 1 Tropicana Field .250 8 2 0 0 1 2 0 Ly	BALLPAR	K BRE	AKE	<u>NOC</u>	/N	
AT&T Park		AVG.	AB	Н	HR	RBI
Ballpark in Arlington .129 31 4 1 Busch Stadium .250 4 1 0 Camden Yards .250 4 1 1 Comerica Park .385 13 5 1 Fenway Park .333 3 1 0 Kauffman Stadium .286 7 2 0 Metrodome .000 5 0 0 0 Oakland Coliseum .211 90 19 4 1 PETCO Park .000 2 0 0 Progressive Field .250 8 2 0 Rogers Centre .000 7 0 0 0 0 1	Angel Stadium	.316	19	6	0	2
Busch Stadium .250 4 1 0 Camden Yards .250 4 1 1 Comerica Park .385 13 5 1 Fenway Park .333 3 1 0 Kauffman Stadium .286 7 2 0 Metrodome .000 5 0 0 0 Oakland Coliseum .211 90 19 4 1 PETCO Park .000 2 0 0 Progressive Field .250 8 2 0 Rogers Centre .000 7 0 0 Safeco Field .313 16 5 0 Target Field .500 4 2 1 Tropicana Field .250 8 2 0 U.S. Cellular Field .250 8 2 1	AT&T Park	.154	13	2	0	1
Camden Yards 250 4 1 1 Comerica Park 385 13 5 1 Fenway Park 333 3 1 0 Kauffman Stadium 286 7 2 0 Metrodome .000 5 0 0 Oakland Coliseum .211 90 19 4 1 PETCO Park .000 2 0 0 Progressive Field .250 8 2 0 Rogers Centre .000 7 0 0 Safeco Field .313 16 5 0 Target Field .500 4 2 1 Tropicana Field .250 8 2 0 U.S. Cellular Field .250 8 2 1	Ballpark in Arlington	.129	31	4	1	4
Comerica Park .385 13 5 1 Fenway Park .333 3 1 0 Kauffman Stadium .286 7 2 0 Metrodome .000 5 0 0 Oakland Coliseum .211 90 19 4 1 PETCO Park .000 2 0 0 Progressive Field .250 8 2 0 Rogers Centre .000 7 0 0 Safeco Field .313 16 5 0 Target Field .500 4 2 1 Tropicana Field .250 8 2 0 U.S. Cellular Field .250 8 2 1	Busch Stadium	.250	4	1	0	0
Fenway Park .333 3 1 0 Kauffman Stadium .286 7 2 0 Metrodome .000 5 0 0 Oakland Coliseum .211 90 19 4 1 PETCO Park .000 2 0 0 0 Progressive Field .250 8 2 0 Rogers Centre .000 7 0 0 Safeco Field .313 16 5 0 Target Field .500 4 2 1 Tropicana Field .250 8 2 0 U.S. Cellular Field .250 8 2 1	Camden Yards	.250	4	1	1	2
Kauffman Stadium 286 7 2 0 Metrodome .000 5 0 0 Oakland Coliseum .211 90 19 4 1 PETCO Park .000 2 0 0 Progressive Field .250 8 2 0 Rogers Centre .000 7 0 0 Safeco Field .313 16 5 0 Target Field .500 4 2 1 Tropicana Field .250 8 2 0 U.S. Cellular Field .250 8 2 1	Comerica Park	.385	13	5	1	5
Metrodome .000 5 0 0 Oakland Coliseum .211 90 19 4 1 PETCO Park .000 2 0 0 Progressive Field .250 8 2 0 Rogers Centre .000 7 0 0 Safeco Field .313 16 5 0 Target Field .500 4 2 1 Tropicana Field .250 8 2 0 U.S. Cellular Field .250 8 2 1	Fenway Park	.333	3	1	0	0
Oakland Coliseum .211 90 19 4 1 PETCO Park .000 2 0 0 Progressive Field .250 8 2 0 Rogers Centre .000 7 0 0 Safeco Field .313 16 5 0 Target Field .500 4 2 1 Tropicana Field .250 8 2 0 U.S. Cellular Field .250 8 2 1	Kauffman Stadium	.286	7	2	0	1
PETCO Park .000 2 0 0 Progressive Field .250 8 2 0 Rogers Centre .000 7 0 0 Safeco Field .313 16 5 0 Target Field .500 4 2 1 Tropicana Field .250 8 2 0 U.S. Cellular Field .250 8 2 1	Metrodome	.000	5	0	0	0
Progressive Field 250 8 2 0 Rogers Centre .000 7 0 0 Safeco Field .313 16 5 0 Target Field .500 4 2 1 Tropicana Field .250 8 2 0 U.S. Cellular Field .250 8 2 1	Oakland Coliseum	.211	90	19	4	18
Rogers Centre .000 7 0 0 Safeco Field .313 16 5 0 Target Field .500 4 2 1 Tropicana Field .250 8 2 0 U.S. Cellular Field .250 8 2 1	PETCO Park	.000	2	0	0	0
Safeco Field .313 16 5 0 Target Field .500 4 2 1 Tropicana Field .250 8 2 0 U.S. Cellular Field .250 8 2 1	Progressive Field	.250	8	2	0	0
Target Field .500 4 2 1 Tropicana Field .250 8 2 0 U.S. Cellular Field .250 8 2 1	Rogers Centre	.000	7	0	0	0
Tropicana Field .250 8 2 0 U.S. Cellular Field .250 8 2 1	Safeco Field	.313	16	5	0	3
U.S. Cellular Field .250 8 2 1	Target Field	.500	4	2	1	1
	Tropicana Field	.250	8	2	0	0
Yankee Stadium .200 10 2 0	U.S. Cellular Field	.250	8	2	1	2
	Yankee Stadium	.200	10	2	0	2

Catcher								
YEAR	PCT.	G	PO	Α	Ε	TC	DP	PB
2009	.987	36	214	13	3	230	4	2
2010	.972	38	198	8	6	212	1	0
Totals	.980	74	412	21	9	442	5	2

FIELDING STATISTICS

First Ba	se						
YEAR	PCT.	G	PO	Α	Е	TC	DP
2009	.977	6	39	4	1	44	5
2010	1.000	1	4	0	0	4	1
Totals	.979	7	43	4	1	48	6

POWELL'S CAREER BESTS

Hits: 3 (twice), last: May 15, 2010 at Los Angeles (AL)

Home Runs: 1 (nine times), last: September 18, 2010 at Minnesota

Runs Batted In: 4, September 2, 2009 vs. Kansas City

Stolen Bases: 1, May 11, 2010 at Texas Hitting Streak: 9, June 27 to July 30, 2009

Hitless Streak (At Bats): 14, April 27 to May 8, 2010 Grand Slams: 1, September 2, 2009 vs. Kansas City

(Yasuhiko Yabuta).

Pinch-Hit Home Runs: None. Inside-The-Park Home Runs: None. Game Ending Home Runs: None. Lead Off Home Runs: None.

			,,	<u> </u>	ING DIXEAR	CDOV	VIN			
2010					CAREER					
AVG.	AB	Н	HRF	RBI	by CATEGORY	AVG.	AB	Н	HR	RBI
.207	29	6	0	2	Home	.211	90	19	4	18
.217	83	18	2	9	Road	.228	162	37	5	23
.226	53	12	1	5	Day	.242	153	37	6	30
.203	59	12	1	6	Night	.192	99	19	3	11
.250	64	16	1	6	Pre-ASG	.237	135	32	3	21
.167	48	8	1	5	Post-ASG	.205	117	24	6	20
.167	30	5	1	3	vs. LHP	.145	69	10	2	7
.232	82	19	1	8	vs. RHP	.251	183	46	7	34
.269	26	7	0	9	RISP	.297	64	19	3	34
_	0	0	0	1	Bases Loaded	.375	8	3	1	11
.000	3	0	0	0	Pinch Hitter	.000	5	0	0	0
.000	4	0	0	0	Designated Hitte	er .111	18	2	0	2

DAVID PURCEY

29

LEFT-HANDED PITCHER

Height/Weight: 6-4 / 242 Bats/Throws: Left / Left Birthdate: April 22, 1982 Opening Day Age: 28 Birthplace/Resides: St. Charles, Illinois / Dallas, Texas

Major League Service: 1 year, 83 days

Obtained: Acquired from the Toronto Blue Jays for minor league

pitcher Danny Farquhar, April 18, 2011

Contract Status: First year of a one-year contract through 2011.

CAREER HIGHLIGHTS

Was originally drafted by Toronto in the first round of the 2004 First-Year Player Draft and spent parts of each of the last three seasons with the Blue Jays...went 4-9 with a 5.81 ERA in 21 games, all starts, over his first two seasons in 2008 and 2009...made 33 appearances, all in relief, in 2010 and posted 3.71 ERA...tied a Toronto rookie record with 11 strikeouts Aug. 27, 2008 at Tampa Bay...led the International League with a 2.69 ERA at Triple-A Syracuse in 2008...was named the Blue Jays fifth best prospect by *Baseball America* following the 2004 season and the third best in 2005.

2010 HIGHLIGHTS

Appeared in 33 games with the Blue Jays...held opponents to a .210 batting average as right-handers hit .235 (19 for 81) and lefties hit .163 (7 for 43)...stranded 16 of 19 inherited runners (84.2%)...made his first career relief appearance May 25 at Los Angeles (AL) pitching a perfect eighth inning...tossed a career high 2.1 innings in relief July 9 vs. Boston allowing two hits, walking two and striking out three... recorded his first career save July 26 vs. Baltimore, pitching a perfect 1.1 innings with a strikeout... had a career high 10.0 inning scoreless streak over 10 games from July 8 to Aug. 2 allowing five hits, walking three and striking out 11 over the stretch...was placed on the disabled list Aug.13 with a right foot injury (strained ligaments) and was not activated until Sept. 1...was sent on a rehab assignment to Double-A New Hampshire where he pitched in three games (2.2 ip, 4 er)...in 17 games with the Triple-A Las Vegas 51s was 2-1 with a 3.38 ERA allowing only 14 hits, while striking out 23...allowed a run in only three of his 17 appearances with the 51s.

CAREER

2009—Broke camp with the Blue Jays for the first time in his career... made nine starts with the Blue Jays over two separate stints with the club...made five starts in April before being optioned to Triple-A Las Vegas of the Pacific Coast League...in those five starts, posted a 0-2 record with a 7.01 ERA... fanned 26 in his 25.2 innings, although he did add 18 walks...spent the majority of the season with the 51s, making 24 starts...led the club in wins (9), ERA (4.46) and strikeouts (109)...won his final three decisions, going 3-0 with a 2.08 ERA...returned to the big leagues, making four starts in the seasons final month... posted a 1-1 record with a 5.24 ERA over that span...picked up his first win of the season in a 9-2 win Sept. 21...made four of his nine starts on the road, suffering all three losses to go with a 9.00 ERA in 19.0 innings...was 1-0 with a 4.34 ERA at home...held left-handed batters to a .156 average, right-handed batters hit .329...all six home runs he allowed were to right-handed hitters.

2008—Made his Major League debut Apr. 18 against Detroit...tossed 4.1 innings, holding the Tigers to two hits...however, walked seven and had a no decision in an 8-4 loss...recorded 11 strikeouts Aug. 27 at Tampa Bay...only Ted Lilly had more strikeouts as a left-handed starter for the Blue Jays...the 11 strikeouts tied a Blue Jays mark by a rookie...shares the record with Jose Nunez (1987) and David Bush (2004)...it also marked a season-high by a rookie in the Major Leagues, tied with John Lannan (WASH) and Hiroki Kuroda (LAD)...picked up his first Major League win July 26 against Seattle, allowing three earned runs in six innings in an 8-3 win...tossed his first complete game Aug. 27 at Tampa Bay, a loss in a 1-0 decision...was selected as the R. Howard Webster Award winner as the club's top player in Triple-A (Syracuse)...his 2.69 ERA led the International League...was selected for and pitched in the International League All-Star game...named Pitcher of the Month at Syracuse for April and July.

2007—Spent the entire season at Double-A New Hampshire...began the season 3-0 with a 0.89 ERA earning Organizational Pitcher of the Month honors...finished 0-5 with a 7.56 ERA before landing on the disabled list June 15 for the remainder of the season (Cyst in his throwing arm)...pitched in the Arizona Fall League, posting a 1-2 record with a 1.23 ERA in six starts...allowed only 13 hits in 22.0 innings, while walking just nine and adding 25 strikeouts...was honored as the AFL Pitcher-of-the-Week Nov. 12...did not allow an earned run in any of his last four starts.

2006—Began the season with Triple-A Syracuse of the International League, posting a 2-7 record with a 5.40 ERA...held opponents to a .249 average, although he walked 38 batters in only 51.2 innings... in six road starts, was 0-5 with a 7.40 ERA...was optioned to Double-A New Hampshire of the Eastern League in June...made 16 starts for the FisherCats, allowing three earned runs or less in eight of his starts...finished with a 3.57 ERA in his final three starts.

2005—Combined for a 9-7 record with a 3.47 ERA in 29 starts between Single-A Dunedin of the Florida State League and Double-A New Hampshire of the Eastern League...at Dunedin, posted a 5-4 record with a 3.63 ERA in 21 starts and was tabbed to participate in the All-Star Game...recorded 116 strikeouts in 94.1 innings which ranked second on the team and third in the league at the time of his promotion to New Hampshire...was promoted to New Hampshire July 26...was selected by *Baseball America* as the third best prospect in the organization

2004—Made just three regular season starts for Auburn after signing July 23...was 1-0 with a 1.50 ERA...pitched six perfect innings on the road in Oneonta Sept. 1, for his first win as a professional... was the starting pitcher in Game One of Auburn's New York-Penn League semifinal series with Mahoning Valley, but did not figure in the decision after giving up two earned runs on seven hits in 6.0 innings of work...struck out six batters without a walk in that game, after collecting 13 strikeouts and one walk during the regular season...was selected by *Baseball America* as the fifth best prospect in the organization.

PERSONAL/MISCELLANEOUS

David Kent Purcey...was drafted by the Blue Jays in the first round (16th selection overall) of the 2004 First-Year Player Draft... agreed to terms July 23 after posting a 9-5 record and a 3.11 ERA in 18 starts in his junior season at the University of Oklahoma...following a standout freshman season and an even more successful summer campaign, was named to *Baseball America*'s preseason All-American team as a second team selection in January 2003...helped lead his Anchorage Glacier Pilots team to the championship game of the National Baseball Congress World Series in September of 2002...was named to the "Louisville Slugger Freshmen All-American Baseball Team" June 5, 2002.

	LIFETIME PITCHING RECORD																			
Year	Club	W	L	ERA	G	GS	CG	SHO	SV	IP	Н	R	ER	HR	НВ	ВВ	IBB	SO	WP	BK
2004	Auburn	1	0	1.50	3	2	0	0	0	12.0	6	2	2	0	1	1	0	13	0	0
2005	Dunedin	5	4	3.63	21	21	0	0	0	94.1	80	51	38	8	10	56	0	116	8	0
	New Hampshire	4	3	2.93	8	8	1	0	0	43.0	32	17	14	2	1	25	0	45	4	0
2006	Syracuse	2	7	5.40	12	12	1	0	0	51.2	49	41	31	7	2	38	0	45	2	0
	New Hampshire	4	5	5.60	16	16	0	0	0	88.1	101	59	55	9	12	44	0	81	6	0
2007	New Hampshire	3	5	5.37	11	11	1	1	0	62.0	67	41	37	4	4	16	0	55	4	1
2008	Syracuse	8	6	2.69	19	19	0	0	0	117.0	97	41	35	8	4	34	0	121	11	1
	TORONTO	3	6	5.54	12	12	1	0	0	65.0	67	41	40	9	4	29	0	58	3	0
2009	Las Vegas	9	6	4.46	24	24	1	1	0	139.1	132	83	69	7	9	78	0	109	9	0
	TORONTO	1	3	6.19	9	9	0	0	0	48.0	54	35	33	6	1	30	1	39	3	0
2010	New Hampshire	0	1	13.50	3	0	0	0	0	2.2	3	4	4	1	0	1	0	5	1	0
	Las Vegas	2	1	3.38	17	0	0	0	0	18.2	14	9	7	2	0	15	0	23	2	0
	TORONTO	1	1	3.71	33	0	0	0	1	34.0	26	16	14	3	0	15	1	32	3	0
ML To	tals	5	10	5.33	54	21	1	0	1	147.0	147	92	87	18	5	74	2	129	9	0

CAREER TRANSACTIONS

2004 — Selected by the Toronto Blue Jays organization in the 1st round (16th selection overall) of the First-Year Player Draft. 2010 — On the disabled list, August 13 to 31; included rehabilitation assignment to New Hampshire, August 26 to 30. 2011 — Traded to the Oakland Athletics for minor league pitcher Danny Farquhar, April 18.

	VS. THE AMERICAN LEAGUE													
2010							CAREER							
ERA	W	L	S	G	ΙP	ER	vs. TEAM	ERA	W	<u>L</u>	S	G	IP	ER
3.86	1	0	1	5	4.2	2	Baltimore	6.86	2	1	1	8	21.0	16
0.00	0	0	0	5	6.2	0	Boston	2.03	0	1	0	6	13.1	3
-	0	0	0	0	0.0	0	Chicago	_	0	0	0	0	0.0	0
0.00	0	0	0	2	2.0	0	Cleveland	4.97	0	2	0	4	12.2	7
_	0	0	0	0	0.0	0	Detroit	1.96	1	0	0	4	23.0	5
0.00	0	0	0	2	1.1	0	Kansas City	8.53	0	1	0	3	6.1	6
0.00	0	0	0	1	1.0	0	Los Angeles	0.00	0	0	0	1	1.0	0
0.00	0	0	0	2	2.0	0	Minnesota	9.00	0	0	0	3	5.0	5
5.40	0	1	0	5	3.1	2	New York	8.59	0	2	0	6	7.1	7
_	0	0	0	0	0.0	0	Oakland	12.27	0	0	0	1	3.2	5
_	0	0	0	0	0.0	0	Seattle	4.76	1	0	0	2	11.1	6
7.20	0	0	0	4	5.0	4	Tampa Bay	2.14	1	1	0	6	21.0	5
27.00	0	0	0	1	1.0	3	Texas	8.74	0	1	0	3	11.1	11
_	0	0	0	0	0.0	0	Toronto	_	0	0	0	0	0.0	0

VS. THE NATIONAL LEAGUE	

2010							CAREER						
ERA	W	L	S	G	ΙP	ER	vs. TEAM	ERA	W	L	S	G	IP ER
0.00	0	0	0	1	1.0	0	Colorado	0.00	0	0	0	1	1.0 0
9.00	0	0	0	2	2.0	2	Philadelphia	18.00	0	1	0	3	5.0 10
0.00	0	0	0	1	1.0	0	San Diego	0.00	0	0	0	1	1.0 0
0.00	0	0	0	1	2.0	0	San Francisco	0.00	0	0	0	1	2.0 0
9.00	0	0	0	1	1.0	1	St. Louis	9.00	0	0	0	1	1.0 1

MONTHLY BREAKDOWN

2010 ERA	W	L	s	G	ΙP	ER	CAREER by MONTH	ERA	W	L	S	G	IP	ER
_	0	0	0	0	0.0	0	April	6.30	0	2	0	6	30.0	21
0.00	0	0	0	1	1.0	0	May	18.00	0	1	0	2	4.0	8
2.45	0	0	0	9	11.0	3	June	2.45	0	0	0	9	11.0	3
0.96	0	1	1	9	9.1	1	July	2.35	1	1	1	10	15.1	4
8.31	0	0	0	5	4.1	4	August	4.86	1	4	0	10	33.1	18
6.48	1	0	0	9	8.1	6	September	4.71	3	1	0	16	49.2	26
_	0	0	0	0	0.0	0	October	17.18	0	1	0	1	3.2	7

PITCHING BREAKDOWN

2010							CAREER							
ERA	W	L	S	G	ΙP	ER	by CATEGORY	ERA	W	L	S	G	IP	ER
4.58	1	0	1	15	17.2	9	Home	4.99	4	2	1	27	83.0	46
2.76	0	1	0	18	16.1	5	Road	5.77	1	8	0	27	64.0	41
3.21	1	1	0	13	14.0	5	Day	3.55	3	2	0	17	38.0	15
4.05	0	0	1	20	20.0	9	Night	5.94	2	8	1	37	109.0	72
2.12	0	1	0	14	17.0	4	Pre-ASG	5.94	0	4	0	21	50.0	33
5.29	1	0	1	19	17.0	10	Post-ASG	5.01	5	6	1	33	97.0	54
_	0	0	0	0	0.0	0	Starter	5.81	4	9	0	21	113.0	73
3.71	1	1	1	33	34 0	14	Reliever	3 71	1	1	1	33	34 0	14

BALLPA	ARK B	RE.	ΑK	DC	W	N	
	ERA	W	L	S	G	ΙP	ER
Angel Stadium	0.00	0	0	0	1	1.0	0
Camden Yards	15.19	0	1	0	3	5.1	9
Citizens Bank Park	18.00	0	1	0	3	5.0	10
Comerica Park	1.54	1	0	0	2	11.2	2
Coors Field	0.00	0	0	0	1	1.0	0
Fenway Park	3.68	0	1	0	2	7.1	3
Kauffman Stadium	8.53	0	1	0	3	6.1	6
PETCO Park	0.00	0	0	0	1	1.0	0
Progressive Field	6.35	0	1	0	2	5.2	4
Rangers Ballpark	9.00	0	1	0	1	5.0	5
Rogers Centre	4.99	4	2	1	27	83.0	46
Target Field	0.00	0	0	0	1	1.0	0
Tropicana Field	0.82	0	1	0	3	11.0	1

FIELDING STATISTICS

3.38

Yankee Stadium

2.2

Pitcher Year	Pct.	G	PO	Α	Е	TC	DP
2008	1.000	12	2	4	0	6	0
2009	.875	9	2	5	1	8	1
2010	1.000	33	2	1	0	3	0
Totals	.941	54	6	10	1	17	1

PURCEY'S CAREER BESTS

Low Hit Complete Game: 5, August 27, 2007 at Tampa Bay

Innings Pitched: 8.0 (twice), last: September 7, 2008 vs. Tampa Bay. As reliever: 2.1, July 9, 2010 vs. Boston

Strikeouts: 11, August 27, 2008 at Tampa Bay. As reliever: 3 (twice), last: September 11, 2010 vs. Tampa Bay

Longest Winning Streak: 1 (five times), last: September 25, 2010 to present

Longest Losing Streak: 3, September 12, 2008 to April 27, 2009

Longest Scoreless Streak: 10.0, July 8 to August 2, 2010

ADAM ROSALES

INFIELDER

Height/Weight: 6-1 / 195 Bats/Throws: Right / Right Birthdate: May 20, 1983 Opening Day Age: 27 Birthplace/Resides: Chicago, Illinois / Phoenix, Arizona

Major League Service: 2 years, 25 days

Obtained: Acquired from the Cincinnati Reds with Willy Taveras for

Aaron Miles and cash, February 1, 2010

Contract Status: First year of a one-year contract through 2011.



CAREER HIGHLIGHTS

Batted .271 with seven home runs and 31 RBI in 80 games with Oakland in 2010 after hitting .212 with four home runs and 21 RBI in 105 games with Cincinnati in 2008 and 2009...started at least one game at six different positions in 2010, including 45 at second base...made his Major League debut with Cincinnati in 2008...appeared at first base, second base, third base and shortstop with the Reds, with most of his action coming as a third baseman (61 games)...saw most of his minor league action at shortstop (169 games)...has a .289 (481 for 1662) career average, 56 home runs and 246 RBI in 438 minor league games...was the Reds' Minor League Hitter of the Year and a Florida State League Midseason All-Star in 2007 when he ranked eighth among all minor league players with 70 extra-base hits.

2010 HIGHLIGHTS

Filled the utility role for the A's in 2010 as he made 45 starts at second base, 10 at shortstop, five at third base, three at first base, three in left field and one at designated hitter before a stress fracture in his right ankle ended his season in mid-August...became the first Athletic to start at least one game at six different positions since Scott Brosius in 1995...batted .271 with seven home runs and 31 RBI in 80 games overall...entered the season with a .212 career average, four home runs and 21 RBI in 105 games over two seasons with Cincinnati...hit four home runs in 90 at bats against left-handed pitching, three in 165 at bats against right-handers...the home runs off southpaws were the first of his career...six of his seven home runs came on the road...batted .371 with a .426 on-base percentage when leading off an inning... hit .224 with runners in scoring position and is a .217 (26-for-120) career hitter with RISP...grounded into just one double play in 255 at bats...in the majors, only Seattle's Michael Saunders had more at bats with one GIDP or fewer (289)...was 3-for-10 (.300) with a triple, home run and two RBI as a pinch hitter... committed two errors on defense, both coming during his 14 games as a shortstop...did not make an error in 47 games at second base and has not committed an error in 53 career games at second...started games at every spot in the order except first, third and fourth...hit .474 in seven games batting ninth and .298 in 17 games hitting fifth.

OAKLAND: Was on an Opening Day roster for the first time in his three seasons in the majors...started 35 of the A's 37 games at second base from April 11 to May 21 while Mark Ellis was out with a strained left hamstring...hit .266 with three home runs and 15 RBI over that stretch...would make just 31 starts the rest of the way...drove in a career-high four runs April 11 at Los Angeles in his first start as an Athletic (second base)...also had a four-RBI game May 26 at Baltimore....hit safely in a career-high tying six consecutive games from April 23 to 29 (10-for-22, .455)...that included his first career four-hit game April 27 at Tampa Bay...it was the 19th four-hit game by a player hitting ninth in Oakland history... finished April with a .305 batting average...went 2-for-2 with two walks May 2 at Toronto to boost his average to .323....then went 5-for-42 (.119) over his next 11 games to fall to .243...started all three games of the San Francisco series, May 21-23, at three different positions (second base, third base, left field)...his start in left on the 23rd was his first major league appearance in the outfield...it was his third professional appearance in the outfield as he played two games in left field for Double-A Chattanooga in 2007...hit his second career pinch hit home run June 12 at San Francisco, the 100th pinch hit home run in Oakland history...that capped a 20-game stretch from May 16 to June 12 where he batted .344 with three home runs and 10 RBI...went 0 for his next 17 following the pinch hit home run, which was the longest hitless streak of his career...snapped the hitless skid with a pinch-hit triple June 25 against Pittsburgh...it was just the second pinch hit triple by an Athletic over the last 14 years (Rajai Davis, Aug. 3, 2009 vs. Texas)...finished June with a .209 batting average but then hit .321 in July...batted .429

(15-for-35) with seven RBI over an 11-game stretch from June 25 to July 17 before going 6-for-33 (.182) over his next 11 games through Aug. 11...was placed on the 15-day disabled list Aug. 13, retroactive to Aug. 12, with a stress fracture in his right ankle...it was his first career stint on the DL...was transferred to the 60-day DL Sept. 10 and missed the remainder of the season.

CAREER

2009— Batted .213 with four home runs and 19 RBI in 87 games over two stints with Cincinnati...also hit .349 with five home runs and 20 RBI in 30 games with Triple-A Louisville...for the Reds, appeared in 57 games (44 starts) at third base, 11 games (seven starts) at first base, six games (four starts) at shortstop and four games (one start) at second base...began the season with Louisville and was hitting .431 in 17 games before he was promoted to Cincinnati April 28...returned to Louisville June 27 but returned to the Reds July 12...spent the rest of the season in Cincinnati and appeared in 45 games...hit his first career home run, a solo shot off Adam Wainwright, May 10 against St. Louis...connected for his first career pinch hit home run, a three shot off Mike Ekstrom, July 30 against San Diego...made his first career start at first base, May 17 at San Diego...made four starts at that position from May 17 to 25... made his first career appearance at shortstop, July 18 vs. Milwaukee...while with Louisville, he was the organization's Player of the Month for April after hitting .431 with seven doubles, a triple, four home runs, 15 RBI and two stolen bases in 17 games...following the season played for Mexicali in the Mexican Winter League and hit .285 with 13 doubles, six triples, six home runs, 34 RBI, seven stolen bases and 56 runs scored in 60 games.

2008—In his Major League debut, appeared in 18 games during three stints with the Reds (Aug. 9-15, Aug. 20-29, Sept. 9-rest of the season)...made five starts (three at third base, two at second base)...in 117 games for Louisville, he hit .287 and appeared in 66 games at third base, 25 at shortstop, 19 at first base and nine at second base...ranked 10th among all Reds farmhands in hitting...was promoted for the first time Aug. 9, when Joey Votto went on the bereavement list...made five pinch-hitting appearances (1 for 5, .200) before returning to Louisville Aug. 16, when Votto was reinstated...made his big league debut Aug. 9 vs. Houston and flied out off Brian Moehler...recorded his first career hit Aug. 12 at Pittsburgh, a pinch-hit single off Sean Burnett...made his first career start Aug. 28 at Houston after eight pinch-hit appearances and played third base (0 for 2, 1 bb)...recorded his first career RBI and first career stolen base, Sept. 18 against St. Louis...while with the Bats he was hit by a pitch 14 times, which tied for the International League lead...homered twice June 24 vs. Rochester...had a season-high 12-game hitting streak from July 11-25 (.458)...played for Arecibo in the Puerto Rican Winter League and hit .295 with two home runs, 19 RBI and three stolen bases in 19 games.

2007—Was the Reds Minor League Hitter of the Year and a Florida State League Midseason All-Star... in 136 games at Single-A Sarasota and Double-A Chattanooga, he combined to hit .286 with 41 doubles, 11 triples, 18 home runs, 79 RBI, 13 stolen bases and 98 runs scored...ranked eighth among all minor league players with 70 extra-base hits...began the season at Sarasota and was promoted June 21...was Chattanooga's Player of the Month for August...following the season played for Surprise in the Arizona Fall League and hit .292 with one home run, 10 RBI and two stolen bases in 14 games.

2006—In 89 games at Single-A Dayton and Single-A Sarasota, he combined to hit .250 with eight home runs, 43 RBI and eight stolen bases...was Dayton's Player of the Month for July...produced two-homer games July 10 vs. Quad Cities (3 RBI) and July 29 at Peoria (4 RBI, 4 runs).

2005—Spent his first professional season at rookie Billings and Single-A Dayton...combined to hit .325 with 14 home runs and 46 RBI in 66 games...recorded a season-high 15-game hitting streak from Aug. 6-22 (.299, 4 HR, 6 RBI)...homered in three consecutive games, Aug. 17-19...hit two solo homers Aug. 31 vs. Wisconsin...was named Midwest League Player of the Week for the week of Aug. 29-Sept. 5.

PERSONAL/MISCELLANEOUS

Adam M. Rosales...was originally signed by Reds scout Rick Sellers...graduated from Maine (Park Ridge, IL) High School in 2001...majored in physical education at Western Michigan University, where he earned All-MAC first team and All-MAC academic team honors.

					LI	FET	IME	PL/	AYIN	IG R	ECC	ORD)							
Year	Club	AVG	G	AB	R	Н	2B	3B	HR	RBI	SH	SF	HP	ВВ	SO	SB	CS	SLG	OBP	E
2005	Billings	.321	34	140	29	45	14	0	5	25	0	1	5	13	37	2	2	.529	.396	3
	Dayton	.328	32	134	24	44	8	0	9	21	0	2	2	10	24	3	1	.590	.378	6
2006	Sarasota	.213	34	122	15	26	8	2	2	14	1	2	2	20	27	3	3	.361	.329	5
	Dayton	.270	55	222	36	60	9	3	6	29	0	2	5	15	40	5	1	.419	.328	11
2007	Sarasota	.294	69	248	47	73	23	5	5	48	2	6	13	31	46	9	2	.488	.393	4
	Chattanooga	.278	67	255	51	71	18	6	13	31	2	3	5	37	66	4	4	.549	.377	6
2008	Louisville	.287	117	432	70	124	29	7	11	58	1	4	14	22	82	7	1	.463	.339	12
	CINCINNATI	.207	18	29	0	6	1	0	0	2	0	0	0	1	4	1	0	.241	.233	0
2009	Louisville	.349	30	109	27	38	8	2	5	20	0	3	1	12	15	4	0	.596	.408	3
	CINCINNATI	.213	87	230	23	49	10	1	4	19	2	3	5	26	46	1	2	.317	.303	7
2010	OAKLAND	.271	80	255	31	69	8	2	7	31	2	2	1	19	65	2	2	.400	.321	2
AL To	tals	.271	80	255	31	69	8	2	7	31	2	2	1	19	65	2	2	.400	.321	2
NL To	tals	.212	105	259	23	55	11	1	4	21	2	3	5	27	50	2	2	.309	.296	7
ML To	otals	.241	185	514	54	124	19	3	11	52	4	5	6	46	115	4	4	.354	.308	9

CAREER TRANSACTIONS

2005 — Selected by the Cincinnati Reds organization in the 12th round of the First-Year Player Draft. 2010 — Traded to the Oakland Athletics with outfielder Willy Taveras for infielder Aaron Miles and cash, February 1. On disabled list, August 12 to November 3.

		V:	S. 1	THE	AMERICAN	l LEA	GUE				BALLPARK BREAKDOWN
2010					CAREER						AVG. AB H HR RBI
AVG.	AB	н	HRI	RBI	vs. TEAM	AVG.	AB	н	HR	RBI	Angel Stadium .250 12 3 1 4
.323	31	10	1	5	Baltimore	.323	31	10	1	5	AT&T Park .357 14 5 2 3
.111	9	1	0	0	Boston	.111	9	1	0	0	Ballpark in Arlington .190 21 4 0 0
.250	8	2	0	0	Chicago	.118	17	2	0	0	Busch Stadium .077 26 2 0 2
.300	20	6	1	3	Cleveland	.321	28	9	1	4	Camden Yards .375 16 6 1 4
.154	13	2	0	1	Detroit	.154	13	2	0	1	Chase Field .313 16 5 1 2
.417	12	5	1	4	Kansas City	.294	17	5	1	4	Citi Field .333 3 1 0 1
.310	29	9	1	7	Los Angeles	.310	29	9	1	7	Comerica Park .125 8 1 0 0
.429	7	3	0	2	Minnesota	.429	7	3	0	2	Coors Field .000 4 0 0 0
.200	10	2	0	1	New York	.200	10	2	0	1	Dodger Stadium .250 4 1 0 0 Fenway Park .250 4 1 0 0
.389	0 18	0 7	1	0	Oakland Seattle	.389	0 18	0 7	1	0 2	Fenway Park .250 4 1 0 0 Great American Ball Park 219 128 28 2 12
.309	19	8	1	2	Tampa Bay	.421	19	8	1	2	Kauffman Stadium .286 14 4 1 4
.135	37	5	0	0	Texas	.135	37	5	0	0	Miller Park .200 5 1 0 0
.308	13	4	0	2	Toronto	.267	15	4	0	3	Minute Maid Park .143 7 1 0 0
.000		Ċ	·	-	TOTOTILO	.201			·	Ŭ	Nationals Park .250 4 1 0 0
		V	s. ·	THE	NATIONAL	LEA	GUE				Oakland Coliseum .254 126 32 1 13
0040		Ť									PETCO Park .125 8 1 0 0
2010	۸D		HRI	וחח	CAREER vs. TEAM	AVC	AB		un	DDI	PNC Park .304 23 7 0 1
AVG.	0 0	0	0	0	Arizona	.313	16	n 5	<u>пк</u> 1	RBI 2	Progressive Field .300 10 3 1 1
_	0	0	0	0	Atlanta	.200	5	1	0	0	Rogers Centre .267 15 4 0 3
.000	3	0	0	0	Chicago	.192	26	5	0	1	Safeco Field .222 9 2 0 0
.000	4	0	0	0	Cincinnati	.000	4	0	0	0	Sun Life Stadium .091 11 1 0 0
_	0	0	0	0	Colorado	.125	8	1	0	0	Tropicana Field .750 8 6 1 2
_	0	0	0	0	Florida	.083	12	1	0	0	Turner Field .000 2 0 0 0 U.S. Cellular Field .400 5 2 0 0
_	0	0	0	0	Houston	.174	23	4	0	3	U.S. Cellular Field .400 5 2 0 0 Wrigley Field .182 11 2 0 0
_	0	0	0	0	Los Angeles	.200	5	1	0	0	Wrigiey Field 102 11 2 0 0
_	0	0	0	0	Milwaukee	.250	20	5	0	1	FIELDING STATISTICS
_	0	0	0	0	New York	.333	3	1	0	1	
_	0	0	0	0	Philadelphia	.000	7	0	0	1	First Base
1.000	1 5	1	0	1	Pittsburgh	.290	31 43	9 10	0	2	YEAR PCT. G PO A E TC DP 2009 1.000 11 68 11 0 79 5
.000	0	0	0	0	St. Louis San Diego	.233	43 12	2	1	3	2010 1.000 7 34 1 0 35 4
.250	16	4	1	1	San Francisco	.303	33	10	2	3	Totals 1.000 / 54 / 0 55 4
	0	0	0	0	Washington	.125	16	2	0	0	10tais 1.000 10 102 12 0 114 3
					_						Second Base
			M	INC	THLY BREAI	KDO\	ΝN				YEAR PCT. G PO A E TC DP
2010					CAREER						2008 1.000 2 6 6 0 12 4
AVG.	AB	Н	HRI	RBI	by MONTH	AVG.	AB	Н	HR	RBI	2009 1.000 4 2 3 0 5 1
.305	59	18	2	10	April	.311	61	19	2	12	2010 1.000 47 72 126 0 198 30 Totals 1.000 53 80 135 0 215 35
.253	91	23	2	9	May	.247	178	44	4	16	Totals 1.000 55 60 155 0 215 55
.209	43	9	1	4	June	.148	81	12	1	8	Third Base
.321	53	17	2	8	July	.307	75	23	3	12	YEAR PCT. G PO A E TC DP
.222	9	2	0	0	August	.177	79	14	1	2	2008 1.000 4 2 1 0 3 1
_	0	0	0	0	September	.270	37	10	0	2	2009 .944 57 37 81 7 125 8
_	0	0	0	0	October	.667	3	2	0	0	2010 1.000 5 4 12 0 16 1
			В	A T T	INC BREAK	'DOV	VNI				Totals .951 66 43 94 7 144 10
0040			D)	a III	ING BREAK	(DOV	AIA				Shortstop
2010 AVG	۸D	ш	UP!	DDI	CAREER by CATEGORY	AV/C	۸Þ	ш	UР	DDI	YEAR PCT. G PO A E TC DP
<u>AVG.</u> .254	126	32	1	13	Home	.236	254	60	3	RBI 25	2009 1.000 6 4 12 0 16 2
	129	37		18	Road	.246	260	64	8	27	2010 .943 14 7 26 2 35 3
.250	84	21		14	Day	.244	168	41	6	24	Totals .961 20 11 38 2 51 5
.281	171	48		17	Night	.240	346	83	5	28	
	217	60		27	Pre-ASG	.248	347	86	8	41	Outfield
.237	38	9	1	4	Post-ASG	.228	167	38	3	11	YEAR PCT. G PO A E TC DP
.289	90	26	4	14	vs. LHP	.276	156	43	4	20	2010 1.000 5 4 0 0 4 0
.261	165	43			vs. RHP	.226	358	81	7	32	Totals 1.000 5 4 0 0 4 0
.224	58	13	1	22	RISP	.217	120	26	3	41	
.000	3	0	0	2	Bases Loaded	.000	7	0	0	3	
.300	10	3	1	2	Pinch Hitter	.189	37	7	2	7	

9 2 0 1

.222

9 2 0 1 Designated Hitter .222

ROSALES' CAREER BESTS

Hits: 4, April 27, 2010 at Tampa Bay

Home Runs: 1 (11 times), last: July 18, 2010 at Kansas City Runs Batted In: 4 (twice), last: May 26, 2010 at Baltimore

Stolen Bases: 1 (four times), last: July 11, 2010 vs. Los Angeles (AL)

Hitting Streak: 6 (twice), last: April 23 to 29, 2010 Hitless Streak (At Bats): 17, June 12 to 23, 2010

Grand Slams: None.

Pinch-Hit Home Runs: 2, June 12, 2010 at San Francisco (Barry Zito); July 30, 2009 vs. San Diego (Ekstrom)

Inside-The-Park Home Runs: None. Game Ending Home Runs: None. Lead Off Home Runs: None.

RIGHT-HANDED PITCHER

Height/Weight: 6-6 / 230 Bats/Throws: Right / Right
Birthdate: April 22, 1987 Opening Day Age: 23
Birthplace/Resides: Berkeley, California / Oakland, California

Major League Service: 95 days

Obtained: Selected in the 2nd round of the 2008 First-Year Player Draft

Contract Status: First year of a one-year contract through 2011.



CAREER HIGHLIGHTS

Had no Triple-A experience and just nine games at Double-A when he made the A's Opening Day roster in 2010...his debut came in his third professional season...pitched mostly in relief with the A's (26 games, two starts) after making 31 starts among his 33 professional appearances entering the season...is now 12-12 with a 4.08 ERA (82 er in 181.0 ip) in 39 games, 37 starts, in three seasons in the minors... was the A's second round selection in the 2008 draft...was named as the A's number six prospect by *Baseball America* following the 2009 season and fourth best following the 2010 season.

2010 HIGHLIGHTS

The A's second-round pick in the 2008 draft made the Opening Day roster as a non-roster invitee and spent half of the season with Oakland...went 1-4 with a save and a 5.49 ERA in 26 games, including two starts, before he was optioned to Sacramento July 7...was 2-1 with a 3.55 ERA in six games, all starts, with the River Cats before he was shut down Aug. 10 with a strained right elbow...with the A's, he struck out 32 in 39.1 innings but also issued 20 walks (4.6 per nine innings)...had a 3.32 ERA over his first 11 appearances, a 7.52 ERA over his final 15 contests...allowed a .271 opponents batting average, including .258 (17-for-66) against left-handed hitters and .282 (22-for-78) against right-handers... surrendered three of his four home runs and issued 14 of his 20 walks to right-handers...opponents batted .323 with runners in scoring position...compiled a 2.49 ERA and .221 opponents batting average in 13 appearances in Oakland compared to a 9.17 ERA and .328 opponents average in 13 games on the road...yielded three of his four home runs on the road...went 0-2 with a 7.04 ERA in his two starting assignments and 1-2 with a 5.12 ERA in 24 relief appearances...yielded a .368 batting average to the first four hitters in the batting order, a .207 mark against the bottom five...allowed 4-of-10 (40.0%) inherited runners to score...first batters faced were 8-for-21 (.381) with three walks (.458 on-base percentage)... tossed two or more innings in nine of his 24 relief appearances... was named the A's fourth best prospect by Baseball America following the season...was also tabbed as having the Best Slider in the magazines' Best Tools survey for prospects.

OAKLAND: Was the only non-roster invitee to make the A's Opening Day roster...made his Major League debut in the sixth inning, April 7 against Seattle...struck out the first batter he faced (Rob Johnson) in tossing 2.1 scoreless innings (1 h, 1 bb, 2 so)...his debut came in his third professional season, 15 days before his 23rd birthday...had pitched just nine games above the Single-A level entering the season...made his second appearance April 11 at Los Angeles, logging 3.0 innings in the A's 9-4 win for his first career save...was credited with his first big league win May 11 at Texas in a game he was also charged with a blown save...entered the game in the 11th inning with a 6-5 lead but allowed a two-out RBI single to Borbon to tie the game...the A's then scored a run in the 13th and he retired three of four in the bottom of the inning for the win...struck out in the 12th inning to become the first A's pitcher to bat in a non-interleague game since Todd Stottlemyre also struck out Aug. 16, 1985 at Kansas City...made his first Major League start May 15 at Los Angeles after Justin Duchscherer was scratched minutes before first pitch...retired each of the first 11 batters he faced before allowing three straight hits, capped by a three-run home run by Morales...allowed a career-high three runs in 3.2 innings and was charged with his first career loss...started and lost again May 20 against Detroit, allowing three runs on a career-high seven hits in a career-high 4.0 innings...also struck out a career-high four...returned to the bullpen May 25, allowing two runs in each of his next three outings (1.2 ip, 3 h, 6 r, 6 er, 6 bb, 0 so, 32.40 ERA)... did not retire a batter in two of those outings, including June 1 at Boston when he was charged with the

loss, his fourth in five games...then posted a 4.09 ERA and held the opposition to a .184 batting average over his final 10 games before he was optioned to Sacramento July 7.

SACRAMENTO: Walked 13 and struck out 30 in 25.1 innings in his Triple-A debut...allowed just one home run...opponents batted .253, including .241 (13 for 54) by right-handed hitters and .273 (9 for 33) by left-handers...allowed a .350 batting average to hitters leading off an inning...yielded five of his 10 runs in the fifth inning, as he posted a 2.08 ERA over the first four innings and a 12.27 ERA in the fifth... had made just two professional relief appearances before being used mostly as a reliever during his stay with Oakland...returned to the starters role with Sacramento, but never pitched more than 5.0 innings as he built up his pitch count...held the opposition to one run or less in four of his first five starts...including consecutive starts of 5.0 shutout innings of two-hit ball on both July 21 at Colorado Springs (2 bb, 7 so) and July 26 at Tacoma (3 bb, 8 so)...had a 2.21 ERA over his first five starts and then allowed five runs on eight hits in 5.0 innings Aug. 6 at Albuquerque...notched the win in that game, but it would be his final start of the season...was placed on the disabled list Aug. 10 with a strained right elbow.

CAREER

2009—Began his first full professional season at Single-A Stockton but earned a late season promotion to Double-A Midland and combined for a 10-10 record and a 4.09 ERA in 27 games, all starts...tied for fifth in the A's farm system in wins (10) and ranked seventh in ERA (4.09), strikeouts (113) and innings (136.1)...allowed a .233 opponents batting average, including .224 against right-handed hitters and .245 against left-handers...had a 1.38 strikeout to walk ratio (36 so, 26 bb) against lefties and 2.85 against righties (77 so, 27 bb)...opponents hit .216 with runners in scoring position and were 10 for 59 (.169) with RISP and two outs...compiled a 2.73 ERA over the first three innings of a game and a 5.97 ERA from the fourth inning on...tossed six or more innings in just eight of his 27 starts, allowed two runs or fewer 14 times and walked two batters or fewer 18 times...was named as the A's number six prospect by Baseball America following the season and was also tabbed as having the Best Slider...went 5-6 with a 4.17 ERA in 18 starts with Stockton...was 0-2 with a 4.40 ERA over his first three starts before being placed on the disabled list April 27 with a strained right shoulder...was reinstated May 5 and had no decisions and a 3.38 ERA in five starts in May...lost each of his first two starts in June to extend his season-opening losing streak to four games...picked up his first professional win June 12 at Visalia (5.2 ip, 3 h, 3 r, 3 er, 3 bb, 7 so)...compiled a season best four-game winning streak from June 30 to July 16 (2.19 ERA)...struck out a season high eight in 5.2 innings and combined on a three-hit shutout in a 5-0 win over Bakersfield, July 10...matched his strikeout best two starts later in his final Single-A start at Lancaster, July 21...was promoted to Midland the next day and posted a 5-4 record and a 3.96 ERA in nine starts with the RockHounds...tossed his first career complete game in his second Double-A start, a seven-inning seven-hitter in the first game of a doubleheader against Corpus Christi Aug. 1...however, was the losing pitcher in the RockHounds 4-0 loss...went 2-3 with a 6.33 ERA over his first five starts... then did not allow a run in three of his final four regular season starts, going 3-1 with a 1.17 ERA...made two postseason starts for the RockHounds and had a win and a 1.46 ERA...struck out 19 and walked just three in 12.1 innings.

2008—Was selected by the A's in the second round of the draft and was assigned to Single-A Kane County...went 0-1 with a 4.66 ERA in six games, four starts, for the Cougars...held the opposition to a 219 batting average, including .208 against right-handed hitters and .240 against lefties...allowed his only home run to a left-handed hitter and issued just one of his five walks against righties...opponents hit .186 with the bases empty and .267 with runners on...however, they were 0 for 7 with runners in scoring position and two outs...pitched 2.0 scoreless and hitless innings of relief and struck out two in his professional debut June 24 at Quad Cities...then had a no decision in his first starting assignment June 28 at Peoria (3.0 ip, 2 h, 1 r, 1 er, 3 so)...had a 1.80 ERA in two outings before he was placed on the disabled list June 29 with a strained right shoulder...was reinstated from the DL Aug. 13 and was 0-1 with a 5.65 ERA in four games, three starts, following his return...struck out a season high seven in 3.2 innings Aug. 24 at Clinton, but was the losing pitcher in the Cougars 3-1 loss.

PERSONAL/MISCELLANEOUS

Tyson William Ross was originally signed by A's scout Jermaine Clark...graduated from Bishop O'Dowd (Oakland, CA) High School in 2005...was named North Coast Section Player of the Year as a senior after going 12-1 with a 0.71 ERA and 130 strikeouts...was a member of the USA Junior National

Team in 2004 and 2005...attended the University of California and was All-Pac-10 in 2007 and 2008... left Cal ranked third on the Bears' career strikeout list (271)...was part of the A's 2010 Community Caravan, which featured autograph sessions at a holiday party for Oakland elementary school children and an after school mentoring program and hosting a holiday shopping event for children from the Salvation Army Garden Center Shelter...supports various A's Community Fund events and initiatives.

					L	IFE'	TIMI	E PI	ГСН	ING F	RECO	ORD	1							
Year	Club	W	L	ERA	G	GS	CG	SHO	SV	IP	Н	R	ER	HR	НВ	ВВ	IBB	so	WP	BK
2008	Kane County	0	1	4.66	6	4	0	0	0	19.1	16	11	10	1	2	5	0	16	1	0
2009	Stockton	5	6	4.17	18	18	0	0	0	86.1	78	49	40	10	8	33	1	82	5	0
	Midland	5	4	3.96	9	9	1	0	0	50.0	40	22	22	3	1	20	0	31	4	0
2010	OAKLAND	1	4	5.49	26	2	0	0	1	39.1	39	24	24	4	0	20	0	32	5	0
	Sacramento	2	1	3.55	6	6	0	0	0	25.1	22	10	10	1	4	13	0	30	1	0
ML To	otals	1	4	5.49	26	2	0	0	1	39.1	39	24	24	4	0	20	0	32	5	0

CAREER TRANSACTIONS

2008 — Selected by the Oakland Athletics organization in the 2nd round of the First-Year Player Draft.

			٧	<u>'S.</u>	TH	E A	MERICA	N LE	AG	UE				
2010 ERA	W	L	s	G	ΙP	ER	CAREER vs. TEAM	ERA	W	L	S	G	ΙP	ER
11.12	0	1	0	5	5.2	7	Baltimore	11.12	0	1	0	5	5.2	7
54.00	0	1	0	2	0.1	2	Boston	54.00	0	1	0	2	0.1	2
_	0	0	0	0	0.0	0	Chicago	_	0	0	0	0	0.0	0
0.00	0	0	0	1	2.0	0	Cleveland	0.00	0	0	0	1	2.0	0
6.75	0	1	0	1	4.0	3	Detroit	6.75	0	1	0	1	4.0	3
-	0	0	0	0	0.0	0	Kansas City	_	0	0	0	0	0.0	0
4.70	0	1	1	3	7.2	4	Los Angeles	4.70	0	1	1	3	7.2	4
13.50	0	0	0	2	0.2	1	Minnesota	13.50	0	0	0	2	0.2	1
2.45	0	0	0	2	3.2	1	New York	2.45	0	0	0	2	3.2	1
-	0	0	0	0	0.0	0	Oakland	_	0	0	0	0	0.0	0
0.00	0	0	0	1	2.1	0	Seattle	0.00	0	0	0	1	2.1	0
27.00	0	0	0	1	0.2	2	Tampa Bay	27.00	0	0	0	1	0.2	2
1.50	1	0	0	3	6.0	1	Texas	1.50	1	0	0	3	6.0	1
27.00	0	0	0	1	0.1	1	Toronto	27.00	0	0	0	1	0.1	1

			١	<u>/S.</u>	TH	E 1	IANOITAN	L LEA	٩G	UE	<u> </u>			
2010 ERA	W		c	c	ID	ED	CAREER vs. TEAM	ERA	w	L	c	c	IP	ED
			_	_				ERA	VV		<u> </u>	U	IF	ΕK
0.00	0	0	0	1	2.0	0	Chicago	0.00	0	0	0	1	2.0	0
0.00	0	0	0	1	2.0	0	Cincinnati	0.00	0	0	0	1	2.0	0
0.00	0	0	0	1	1.0	0	St. Louis	0.00	0	0	0	1	1.0	0
18.00	0	0	0	1	1.0	2	San Francisco	18.00	0	0	0	1	1.0	2

MONTHLY RPEAKDOWN

				IV	IUN	Ш	LI DKE	HADO	W	<u> </u>				
2010 ERA	W	L	S	G	IP	ER	CAREER by MONTH	ERA	W	L	s	G	IP	ER
3.55	0	0	1	7	12.2	5	April	3.55	0	0	1	7	12.2	5
6.89	1	3	0	8	15.2	12	May	6.89	1	3	0	8	15.2	12
7.00	0	1	0	10	9.0	7	June	7.00	0	1	0	10	9.0	7
0.00	0	0	0	1	2.0	0	July	0.00	0	0	0	1	2.0	0
_	0	0	0	0	0.0	0	August	_	0	0	0	0	0.0	0
_	0	0	0	0	0.0	0	September	_	0	0	0	0	0.0	0

				Р	ITC	ΗІ	NG BREAK	(DO	WI	1				
2010							CAREER							
ERA	W	L	S	G	ΙP	ER	by CATEGORY	ERA	W	L	S	G	IP	ER
2.49	0	1	0	13	21.2	6	Home	2.49	0	1	0	13	21.2	6
9.17	1	3	1	13	17.2	18	Road	9.17	1	3	1	13	17.2	18
5.23	0	1	1	6	10.1	6	Day	5.23	0	1	1	6	10.1	6
5.59	1	3	0	20	29.0	18	Night	5.59	1	3	0	20	29.0	18
5.49	1	4	1	26	39.1	24	Pre-ASG	5.49	1	4	1	26	39.1	24
_	0	0	0	0	0.0	0	Post-ASG	_	0	0	0	0	0.0	0
7.04	0	2	0	2	7.2	6	Starter	7.04	0	2	0	2	7.2	6
5.12	1	2	1	24	31.2	18	Reliever	5.12	1	2	1	24	31.2	18

*indicates overall ERA

	ERA	W	L	S	G	ΙP	ER
Angel Stadium	5.40	0	1	1	2	6.2	4
AT&T Park	18.00	0	0	0	1	1.0	2
Ballpark in Arlington	3.00	1	0	0	1	3.0	1
Busch Stadium	0.00	0	0	0	1	1.0	0
Camden Yards	20.25	0	1	0	3	2.2	6
Fenway Park	54.00	0	1	0	2	0.1	2
Oakland Coliseum	2.49	0	1	0	13	21.2	6
Rogers Centre	27.00	0	0	0	1	0.1	1
Tropicana Field	27.00	0	0	0	1	0.2	2
Wrigley Field	0.00	0	0	0	1	2.0	0

	FIELD	IING	SIA		100	,	
Pitcher	ъ.	•			_		
Year	Pct.	G	PO	Α	E	TC	DP
2010	1.000	26	2	8	0	10	0
Totals	1.000	26	2	8	0	10	0

ROSS' CAREER BESTS

Low Hit Complete Game: None Innings Pitched: 4.0, May 20, 2010 vs. Detroit. As reliever: 3.0 (twice), last: May 11, 2010 at Texas Strikeouts: 4, May 20, 2010 vs. Detroit. As reliever: 3 (twice), last: June 16, 2010 at Chicago (NL) Longest Winning Streak: 1, May 11, 2010 Longest Losing Streak: 4, May 15, 2010 to present Longest Scoreless Streak: 5.0 (twice), June 16 to 22, 2010

			R	OSS' 20	10 STA	ARTS						
Date	Opponent	Score	Dec	ERA*	IP	Н	R	ER	ВВ	SO	HR	#PIT
May 15	at Los Angeles (AL)	3-12	L	3.97	3.2	3	3	3	0	3	1	62
May 20	Detroit	2-5	L	4.39	4.0	7	3	3	1	4	0	78

INFIELDER

Height/Weight: 6-0 / 185 Bats/Throws: Right / Right
Birthdate: January 4, 1985 Opening Day Age: 26

Birthplace/Resides: Virginia Beach, Virginia / Chesapeake, Virginia

Major League Service: 78 days

Obtained: Acquired from the Detroit Tigers for pitcher David Purcey,

May 27, 2011

Contract Status: First year of a one-year contract through 2011.

CAREER HIGHLIGHTS

Made his Major League debut with Detroit last year, hitting .224 in 48 games...was originally drafted by the Tigers in the 5th round of the 2006 First-Year Player Draft and hit .296 (519 for 1754) in 454 minor league games over his first five professional seasons...also drew 224 walks for a .382 on-base percentage...named the Tigers Minor League Player of the Year and was a *Baseball America* First-Team Minor League All-Star in 2009 after hitting .308 with 88 runs, 39 doubles, 17 home runs and 66 RBI in 130 games with Double-A Erie and Triple-A Toledo...selected to participate in the Futures Game that year...was named the Tigers seventh best prospect by *Baseball America* following the 2008 season, the third best in 2007 and the 10th best in 2006.

2010 HIGHLIGHTS

Opened the season as the Tigers starting second baseman before he split time between Detroit and Triple-A Toledo...made his Major League debut April 5 at Kansas City...became the first Tigers player to make his debut as the club's starting second baseman on Opening Day since Jake Wood did so in 1961...collected his first ML hit April 9 against Cleveland, a single in the fifth inning off David Huff... belted his first home run April 30 against Los Angeles, a solo shot off Joel Pineiro...optioned to Toledo May 15...compiled a 13-game hitting streak May 23-June 5, batting .434 with five doubles, a home run and five RBI...was sidelined from June 22 to July 6 with a right groin strain...recalled by the Tigers July 21 and saw action in six games with Detroit before he was optioned back to Toledo July 29...posted a 10-game hitting streak Aug. 21-31, batting .342 with four doubles, a home run and eight RBI...recalled by the Tigers for the remainder of the season Sept. 7...belted a game-winning, pinch-hit, three-run home run in the eighth inning Sept. 18 at Chicago's U.S. Cellular Field as the Tigers defeated the White Sox 6-3...he became the first Tigers rookie to connect for a game-winning, pinch-hit home run since Tim Corcoran did so Aug. 14, 1977 as he belted a solo home run in the eighth inning to lead the Tigers to a 6-5 win over the Twins at Tiger Stadium.

CAREER

2009—Tabbed the Tigers Minor League Player of the Year as he combined to hit .308 with 88 runs scored, 39 doubles, five triples, 17 home runs, 66 RBI and 21 stolen bases in 130 games with Double A Erie and Triple-A Toledo...selected to Baseball America's First-Team Minor League all-star squad following the season...earned a spot on the U.S. Team for the Futures Game held at Busch Stadium prior to Major League Baseball's All-Star Game...collected a single and scored a run in the game...collected a season-high four hits for Erie April 16 at Altoona...tied for the lead in the Eastern League with seven home runs during May, while he finished second with 66 total bases...hit .307 with 10 doubles and 20 RBI in 29 games during the month...transferred Toledo June 15...at the time of his promotion, he was tied for second in the Eastern League with four triples, third with 30 extra-base hits, tied for third with 70 hits, tied for fifth with 39 runs scored and 10th with a .307 batting average...drove in a season-best four runs for Toledo June 30 at Indianapolis...connected for a season-high two home runs Aug. 1 versus Buffalo...batted .315 with eight doubles, four home runs and 14 RBI in 28 games during August... fared better against right-handed pitchers with both Erie and Toledo, hitting .317 with Erie and .314 with Toledo...hit .279 against lefties with Erie, while he hit .298 with Toledo...batted .348 with runners in scoring position with the SeaWolves and .358 with the Mud Hens...named the 10th-best prospect in the Tigers organization and 16th-best prospect in the Eastern League following the season by Baseball America...tabbed the best hitter for average and rated as possessing the best strike-zone discipline in the organization by the publication...batted .368 with seven runs scored, two doubles, three home runs and nine RBI in six games with Peoria in the Arizona Fall League following the season before his stint in the league was cut short due to injury...underwent surgery on his left ankle for his fractured fibula and the associated instability, a procedure performed by Dr. Stephen Lemos at the Detroit Medical Center on October 27.

2008—Selected to the Florida State League's mid-season all-star squad with Single-A Lakeland, before being sidelined for the remainder of the season after landing on the disabled list June 3 with a left wrist fracture...fared better against left-handed pitchers, hitting .344...batted .261 versus right-handed pitchers...hit .316 with runners in scoring position...hit .370 with five doubles, two home runs and nine RBI over a 13-game stretch from April 4-16...collected a season-high four RBI April 15 versus Sarasota... matched the RBI May 4 at St. Lucie...named the seventh-best prospect and best hitter for average in the Tigers organization following the season by *Baseball America*.

2007—Finished fourth in the Midwest League with 33 doubles for Single-A West Michigan...also ranked fifth with 73 walks and tied for fifth with 78 runs scored...was the third-hardest batter to strike out in the ML, fanning once every 8.83 plate appearances...tabbed the best defensive second baseman in the league by Baseball America...collected a season-best four hits April 15 at South Bend...matched that May 11 vs. Cedar Rapids, May 28 vs. Fort Wayne, July 14 vs. Beloit and August 16 vs. South Bend...garnered Midwest League Player of the Week honors for June 25-July 1 after hitting .400 with six runs scored, three doubles, a triple, home run and seven RBI in seven games...posted a season-high 10-game hitting streak July 7-19, batting .422 with 10 runs scored, six doubles, a triple and seven RBI... hit .322 with 16 runs scored, 11 doubles, a triple, home run and 12 RBI in 22 games during July...saw action in all nine of West Michigan's games during the Midwest League playoffs, hitting .303 with 10 runs scored, two home runs and four RBI...named the third-best prospect, best hitter for average and rated as possessing the best strike-zone discipline in the Tigers organization following the season by Baseball America...played with Peoria in the Arizona Fall League following the season, hitting .356 with 18 runs scored, six doubles, four triples, two home runs and 18 RBI in 21 games...led the league in triples, finished third in batting and was fourth in hits (32) and RBI...tied for the lead among all league shortstops with 34 putouts and 13 double plays.

2006—Selected to participate in the New York-Penn League's all-star game in his professional debut with Single-A Oneonta after being selected by the Tigers in the fifth round of the June 2006 draft...led the New York-Penn League with 294 at-bats, 49 runs scored and 96 hits, while he was second with a .327 batting average and 128 total bases and fifth with a .394 on-base percentage...topped all league shortstops with 42 double plays...named to *Baseball America*'s Short-Season Single A all-star squad... was sixth in the New York-Penn League with a .372 batting average in 10 games during June...selected the New York-Penn League Player of the Week for July 10-16 after hitting .333 with four runs scored, a double, triple, two home runs and 11 RBI in six games...posted a season-best 14-game hitting streak July 13-29, batting .444 with nine runs scored, four doubles, a triple, two home runs and 13 RBI... collected a season-high five hits on July 20 at Brooklyn...hit .322 with 17 runs scored, seven doubles, a triple, two home runs and 17 RBI in 26 games during July...was third in the New York-Penn League with 53 total bases during the month...ranked ninth in the New York-Penn League with a .327 batting average in 27 games during August...named the ninth-best prospect in the New York-Penn League and 10th-best prospect in the Tigers organization following the season by *Baseball America*.

PERSONAL/MISCELLANEOUS

Scott Daniel Sizemore was originally signed by Detroit scout Bill Buck...is married, Brooke...attended Virginia Commonwealth University and hit .334 with 142 runs scored, 107 RBI and 40 stolen bases in 156 games...was a Second-Team All-Colonial Athletic Association selection as a junior in 2006 after hitting .302 with 43 runs and 13 stolen bases in 47 games...earned first team honors in 2005 and was tabbed a Third-Team All-American by the National Collegiate Baseball Writers Association and Louisville Slugger after hitting .364 with 57 runs, 24 doubles, 56 RBI and 19 stolen bases in 55 games...hit .332 in 54 games as a freshman...played with Harwich in the Cape Cod League during the summer of 2005, earning all-star honors after hitting .303.

					LI	FET	IME	PL/	AYIN	IG R	ECC	ORD)							
Year	Club	AVG	G	AB	R	Н	2B	3B	HR	RBI	SH	SF	НР	ВВ	SO	SB	CS	SLG	ОВР	Е
2006	Oneonta	.327	70	294	49	96	15	4	3	37	3	2	2	32	47	7	5	.435	.394	16
2007	West Michigan	.265	125	438	78	116	33	5	4	48	4	6	9	73	60	16	10	.390	.376	15
2008	Lakeland	.286	53	203	32	58	11	1	4	20	1	3	3	24	44	14	3	.409	.365	8
2009	Erie	.307	59	228	39	70	17	4	9	33	3	1	2	35	46	7	3	.535	.402	12
	Toledo	.308	71	292	49	90	22	1	8	33	5	0	4	29	49	14	1	.473	.378	9
2010	Toledo	.298	76	299	49	89	23	1	9	37	1	2	9	31	77	2	2	.472	.378	7
	DETROIT	.224	48	143	19	32	7	0	3	14	4	1	0	15	40	0	0	.336	.296	8
ML To	tals	.224	48	143	19	32	7	0	3	14	4	1	0	15	40	0	0	.336	.296	8

CAREER TRANSACTIONS

2006 — Selected by the Detroit Tigers organization in the fifth round of the First-Year Player Draft. 2011 — Traded to the Oakland Athletics for pitcher David Purcey, May 27.

		VS	3. T	ΉE	AMERICA	N LEA	GUE			
2010					CAREER					
AVG.	AB	Н	HR F	RBI	vs. TEAM	AVG.	AB	Н	HR	RBI
.000	6	0	0	0	Baltimore	.000	6	0	0	0
.000	5	0	0	0	Boston	.000	5	0	0	0
.500	4	2	2	4	Chicago	.500	4	2	2	4
.318	22	7	0	5	Cleveland	.318	22	7	0	5
_	0	0	0	0	Detroit	_	0	0	0	0
.250	12	3	0	1	Kansas City	.250	12	3	0	1
.286	21	6	1	1	Los Angeles	.286	21	6	1	1
.182	22	4	0	0	Minnesota	.182	22	4	0	0
.000	9	0	0	0	New York	.000	9	0	0	0
_	0	0	0	0	Oakland	_	0	0	0	0
.300	10	3	0	1	Seattle	.300	10	3	0	1
.375	8	3	0	0	Tampa Bay	.375	8	3	0	0
.250	12	3	0	1	Texas	.250	12	3	0	1
.083	12	1	0	1	Toronto	.083	12	1	0	1

	MONTHLY BREAKDOWN														
2010 AVG.	AB	Н	HR F	RBI	CAREER by MONTH	AVG.	AB	Н	HR	RBI					
.254	63	16	1	5	April	.254	63	16	1	5					
.118	34	4	0	3	May	.118	34	4	0	3					
_	0	0	0	0	June	_	0	0	0	0					
.200	20	4	0	1	July	.200	20	4	0	1					
_	0	0	0	0	August	_	0	0	0	0					
.400	20	8	2	5	September	.400	20	8	2	5					
.000	6	0	0	0	October	.000	6	0	0	0					

	BATTING BREAKDOWN													
2010					CAREER									
AVG.	AB	Н	HRI	RBI	by CATEGORY	AVG.	AB	Н	HR	RBI				
.214	70	15	1	5	Home	.214	70	15	1	5				
.233	73	17	2	9	Road	.233	73	17	2	9				
.233	60	14	1	9	Day	.233	60	14	1	9				
.217	83	18	2	5	Night	.217	83	18	2	5				
.206	97	20	1	8	Pre-ASG	.206	97	20	1	8				
.261	46	12	2	6	Post-ASG	.261	46	12	2	6				
.224	49	11	2	5	vs. LHP	.224	49	11	2	5				
.223	94	21	1	9	vs. RHP	.223	94	21	1	9				
.222	36	8	1	11	RISP	.222	36	8	1	11				
.333	3	1	0	4	Loaded	.333	3	1	0	4				
.250	4	1	1	3	Pinch Hitter	.250	4	1	1	3				
.000	4	0	0	0	Designated Hitte	er .000	4	0	0	0				

BALLPAR	K BRE	EAKE	OW	/N	
	AVG.	AB	Н	HR	RBI
Angel Stadium	.273	11	3	0	0
Camden Yards	.000	6	0	0	0
Comerica Park	.214	70	15	1	5
Kauffman Stadium	.000	4	0	0	0
Progressive Field	.300	10	3	0	3
Rangers Ballpark	.250	12	3	0	1
Safeco Field	.300	10	3	0	1
Target Field	.000	8	0	0	0
Tropicana Field	.375	8	3	0	0
U.S. Cellular Field	.500	4	2	2	4

	-			_	1	
Base						
PCT.	G	PO	Α	Ε	TC	DP
.955	40	59	90	7	156	24
.955	40	59	90	7	156	24
	PCT. .955	PCT. G .955 40	PCT. G PO .955 40 59	PCT. G PO A .955 40 59 90	PCT. G PO A E .955 40 59 90 7	PCT. G PO A E TC .955 40 59 90 7 156

FIELDING STATISTICS

Third Ba	PCT.	G	РО	Α	Ε	TC	DP
2010	.933	6	7	7	1	15	1
Totals	.933	6	7	7	1	15	1

SIZEMORE'S CAREER BESTS

Hits: 3, April 11, 2010 vs. Cleveland

Home Runs: 1 (three times), last: September 19, 2010 at Chicago (AL)

Runs Batted In: 3 (twice), last: September 18, 2010 at Chicago (AL)

Stolen Bases: None

Hitting Streak: 4, September 18 to 24, 2010

Hitless Streak (At Bats): 18, May 10 to July 22,

Grand Slams: None.

Pinch-Hit Home Runs: 1, September 18, 2010 at

Chicago (Chris Sale)

Inside-The-Park Home Runs: None. Game Ending Home Runs: None. Lead Off Home Runs: None.

ERIC SOGARD

36

INFIELDER

Height/Weight: 5-10 / 188 Bats/Throws: Left / Right Birthdate: May 22, 1986 Opening Day Age: 24 Birthplace/Resides: Phoenix, Arizona / Phoenix, Arizona

Major League Service: 20 days

Obtained: Acquired from the San Diego Padres with Kevin Kouzmanoff

for Scott Hairston and Aaron Cunningham, January 16, 2010 Contract Status: First year of a one-year contract through 2011.



CAREER HIGHLIGHTS

Made his Major League debut in 2010 during a September call-up, going 3 for 7 (.429) in four games with Oakland...was acquired by the A's in the Kevin Kouzmanoff trade in January, 2010 and hit .300 with Sacramento...now has a .295 average (506 for 1718) with 106 doubles and 285 runs scored in 441 games in four minor league seasons...also has 237 walks for a .380 on-base percentage...was named to the California League Postseason All-Star team in 2008 after leading the league and tying for sixth in the minors with 42 doubles.

2010 HIGHLIGHTS

Spent the entire season with Triple-A Sacramento before he was brought up to Oakland following the conclusion of the River Cats' season Sept. 14...went 3-for-7 (.429) with two walks in four games with the A's...made his Major League debut Sept. 14 at Kansas City, walking as a pinch hitter for Mark Ellis in his first plate appearance in the fourth inning of an 11-3 A's loss...remained in the game at second base and singled off Dusty Hughes in the eighth inning for his first big league hit...struck out as a pinch hitter the next day against the Royals and did not play again until Sept. 22 against Chicago when he made his first start at second base (1-for-3)...all three of his defensive appearances came at second base...had a single and a walk Sept. 26 against Texas but did not play on the final road trip of the season.

SACRAMENTO: Spent the balance of the season at Triple-A Sacramento where he hit .300 with five home runs and 65 RBI in 137 games...added 75 walks to fuel a .391 on-base percentage...struck out just 68 times and has finished with fewer strikeouts than walks in each of his last three seasons...stole 14 bases, his third straight season in double figures...had career-highs in games, triples (6) and strikeouts... ranked fourth in the Pacific Coast League in walks and was fifth in games played...led Sacramento in games, hits (154) and walks, finished second in doubles (28) and total bases (209) and tied for second in triples...ranked third in the A's farm system in hits, fourth in batting, fifth in walks and on-base percentage, tied for sixth in triples, eighth in total bases (209) and tied for ninth in runs (82)...hit .303 against right-handed pitching and .291 against left-handers...had a .326 batting average with runners in scoring position...batted .324 with 21 of his 28 doubles on the road...hit .339 during the day but belted all five of his home runs at night...batted .350 in the first inning...committed 10 errors in 95 games as a second baseman for a .979 fielding percentage... also made four errors in 25 contests at shortstop (.968) but went errorless in 14 games as a third baseman...hit in every spot in the batting order except fourth...saw his most action hitting second, where he batted .337 in 62 games...got off to a slow start, hitting .164 over his first 17 games...then had a 12-game hitting streak from April 25 to May 8 (22-for-47, .468) to lift his average over .300 for the first time (.304)...followed the hitting streak with a season-long 0 for 19 skid...hit safely in 19 consecutive road games from May 14 to June 24 (31-for-76, .408), which was the longest road hitting streak in the PCL...went 4-for-5 May 30 at Reno, his first of two four-hit games... that was part of streak of five consecutive multiple hit games from May 27 to 31 (12-for-21, .571)...hit his first home run May 29, his 49th game of the season...batted .343 in May, his best month in 2010... hit safely in a season-high 17 consecutive games from June 5 to 24 (25-for-66, .379) to lift his batting average back over .300 (.309)...went 2-for-23 (.087) over his next six games but then had three straight three-hit games at Reno, July 5-7...had his lone two-steal game of the season, July 18 at Salt Lake... had a 10-game hitting streak from Aug. 2 to 11 (14-for-43, .326) and scored at least one run in each of the first nine games during that streak (12 runs total)...drove in a season-high four runs Aug. 22 at Salt Lake...his average slipped to .291 Aug. 30 but he went 12-for-26 (.462) over his final seven games to finish the year at .300...homered in back-to-back games, Sept. 2-3...was 4-for-6 with two doubles, a

home run and three RBI Sept. 3 at Colorado Springs...went 6-for-19 (.316) with seven runs, two RBI, five walks and two stolen bases in five postseason games for the River Cats.

CAREER

2009—Made his Double-A debut at San Antonio and batted .293 with six home runs and 51 RBI in 117 games...ranked ninth in the Texas League in batting...led the Missions in runs (79) and sacrifice flies (7) and ranked second in doubles (25) and total bases (183)...had 58 walks and 47 strikeouts and his average of 11.28 plate appearances per strikeout was fourth best in the TL...batted .325 against right-handed pitchers and .214 against left-handers...hit .299 or better in four of the first five months of the season, with the exception being a .212 mark in 14 games in May ...batted .340 when leading off an inning and .320 at home...appeared exclusively at second base on defense and led Texas League second basemen in games (107), total chances (516), putouts (223) and errors (15)...had a .971 fielding percentage... hit second 77 times but also batted leadoff 18 times and third 18 times...batted .311 with one home run and six RBI over his first 21 games before he was placed on the disabled list May 2 with a strained right groin...was reinstated from the DL May 15...compiled an 11-game hitting streak from May 29 to June 10 (17 for 42, .405), his first of three hitting streaks of 10 or more games...had his first of two four-RBI games against Corpus Christi, June 17...was named to the Texas League Midseason All-Star team and went 0 for 2 for the South All-Stars in the July 1 game at Frisco...matched his season high with an 11game hitting streak from July 18 to 28 (18 for 49, .367)...had a two-homer game Aug. 20 at Springfield and belted a grand slam Aug. 24 at Arkansas...had his only four-hit game of the season in the contest against Springfield and matched his season high with four RBI against Arkansas...hit safely in 10 consecutive games from Aug. 26 to Sept. 4 (15 for 39, .385)...then went 5 for 16 (.313) with a triple and two RBI in four postseason games for the Missions.

2008—Was named to the California League Postseason All-Star team after batting .308 with 10 home runs and 87 RBI in 133 games for Lake Elsinore...led the CL in doubles (42), ranked second in at bats (536), hits (165), walks (79) and strikeouts per plate appearance (10.03), third in games, runs (97) and total bases (243), fourth in RBI and on-base percentage (.394) and ninth in batting...tied for sixth in all of minor league baseball in doubles...led the Storm in doubles, RBI and walks...batted .316 against left-handed pitching and .306 with nine of his 10 home runs against right-handers...hit eight of his 10 home runs on the road and nine came after the All-Star Break...led Cal League second baseman with a .973 fielding percentage, 110 games, 563 total chances, 200 putouts, 348 assists and 58 double plays... also appeared in one game at third base...saw most of his action with 96 games in the three spot in the order...got off to a fast start, batting .388 with 15 doubles, 20 RBI, 23 walks and 24 runs scored in 27 games in April...added a .333 batting average in June and hit .344 with 15 doubles, four home runs and 26 RBI in 29 games in August...reached base safely via hit or walk in 30 consecutive games from April 6 to May 8...hit safely in a season high 16 consecutive games, Aug. 11 to 27...batted .414 (29 for 70) with 12 doubles and 19 RBI during the streak...that included a three-double game, Aug. 14 at Inland Empire, and his second four-hit game of the season, Aug. 16 at Inland Empire...then hit .467 (14 for 30) with 10 runs, three doubles, a triple, six RBI and four walks in seven postseason games for the Storm.

2007—Played for three different teams in his first season and batted a combined .251 with four home runs and 33 RBI in 54 games...was assigned to Single-A Eugene of the Northwest League after signing and hit .256 with two home runs and 18 RBI in 31 games...was transferred to Triple-A Portland July 7 and went 0 for 3 in one game before returning to the Emeralds July 9...moved up to Single-A Fort Wayne of the Midwest League Aug. 11 and hit .253 with two home runs and 15 RBI in 22 games with the Wizards...appeared in 42 games at second base and four at shortstop...hit his first professional home run July 25 against Tri-City and then belted a grand slam the next day against the Dust Devils.

PERSONAL/MISCELLANEOUS

Eric Sidney Sogard was originally signed by San Diego scout Dave Lottsfeldt...was drafted by the Padres with Houston's second round pick as compensation for the loss of free agent Woody Williams... graduated from Thunderbird (Phoenix, AZ) High School...attended Arizona State University.

	LIFETIME PLAYING RECORD																			
Year	Club	AVG.	G	AB	R	Н	2B	3B	HR	RBI	SH	SF	НР	ВВ	SO	SB	CS	SLG	ОВР	Е
2007	Eugene	.256	31	125	20	32	9	0	2	18	1	0	0	19	16	4	2	.376	.354	7
	Portland	.000	1	3	0	0	0	0	0	0	0	0	1	0	3	0	0	.000	.250	0
	Fort Wayne	.253	22	83	7	21	2	0	2	15	1	1	1	6	13	2	2	.349	.308	1
2008	Lake Elsinore	.308	133	536	97	165	42	3	10	87	0	6	1	79	62	16	7	.453	.394	15
2009	San Antonio	.293	117	457	79	134	25	3	6	51	6	7	2	58	47	10	6	.400	.370	15
2010	Sacramento	.300	137	514	82	154	28	6	5	65	1	3	4	75	68	14	9	.407	.391	14
	OAKLAND	.429	4	7	0	3	0	0	0	0	0	0	0	2	1	0	1	.429	.566	0
ML To	otals	.429	4	7	0	3	0	0	0	0	0	0	0	2	1	0	1	.429	.556	0

CAREER TRANSACTIONS

2007 — Selected by the San Diego Padres organization in the 2nd round of the First-Year Player Draft. 2010 — Traded to the Oakland Athletics with infielder Kevin Kouzmanoff for outfielders Scott Hairston and Aaron Cunningham, January 16.

		V	S. T	ΉΕ	AMERICA	AN LEA	GUE			
2010					CAREER					
AVG.	AB	Н	HR F	RBI	vs. TEAM	AVG.	AB	Н	HR	RBI
.333	3	1	0	0	Chicago	.333	3	1	0	0
.333	3	1	0	0	Kansas City	.333	3	1	0	0
1.000	1	1	0	0	Texas	1.000	1	1	0	0

	MONTHLY BREAKDOWN												
2010 AVG.	AB	AB	н	HR	RBI								
_			H HR RBI 3 0 0		September	AVG. .429	7	3	0	0			

			B	\TT	ING BREAK	(DOV	/N			
2010					CAREER					
AVG.	AB	Н	HRF	RBI	by CATEGORY	AVG.	AB	Н	HR	RBI
.500	4	2	0	0	Home	.500	4	2	0	0
.333	3	1	0	0	Road	.333	3	1	0	0
.500	4	2	0	0	Day	.500	4	2	0	0
.333	3	1	0	0	Night	.333	3	1	0	0
_	0	0	0	0	Pre-ASG	_	0	0	0	0
.429	7	3	0	0	Post-ASG	.429	7	3	0	0
1.000	2	2	0	0	vs. LHP	1.000	2	2	0	0
.200	5	1	0	0	vs. RHP	.200	5	1	0	0
.000	2	0	0	0	RISP	.000	2	0	0	0
_	0	0	0	0	Bases Loaded	_	0	0	0	0
.000	1	0	0	0	Pinch Hitter	.000	1	0	0	0
_	0	0	0	0	Designated Hitte	er —	0	0	0	0

BALLPAR	K BRE	EAKD	OW	/N	
	AVG.	AB	Н	HR	RBI
Kauffman Stadium	.333	3	1	0	0
Oakland Coliseum	.500	4	2	0	0

	FIELD	III	3 17	(1131	103	,	
Second	Base						
YEAR	PCT.	G	PO	Α	Ε	TC	DP
2010	1.000	3	4	5	0	9	4
Totals	1.000	3	4	5	0	9	4

SOGARD'S CAREER BESTS
Hits: 1 (three times), last: September 26, 2010 vs.

Home Runs: None Runs Batted In: None Stolen Bases: None

Hitting Streak: 2, September 22, 2010 to present Hitless Streak (At Bats): 2, September 15 to 22, 2010

Grand Slams: None.

Pinch-Hit Home Runs: None. Inside-The-Park Home Runs: None. Game Ending Home Runs: None. Lead Off Home Runs: None.

ROOKIE RULE

The Baseball Writers Association of America considers a player a rookie unless during the previous season or seasons he has (a) exceeded 130 at-bats or 50 innings pitched in the major leagues; or (b) accumulated more than 45 days on the active roster of a major league club (excluding military service), during the 25-player limit. The 25-player limit is in effect from Opening Day until August 31.

There are 11 rookies on the A's 40-man roster: Adrian Cardenas, Chris Carter, Bobby Cramer, Fautino De Los Santos, Josh Donaldson, Sean Doolittle, Pedro Figueroa, Trystan Magnuson, Guillermo Moscoso, Eric Sogard and Michael Taylor.

KURT SUZUKI

8

CATCHER

Height/Weight: 5-11 / 196 Bats/Throws: Right / Right Birthdate: October 4, 1983 Opening Day Age: 27 Birthplace/Resides: Wailuku, Hawaii / Torrance, California

Major League Service: 3 years, 113 days

Obtained: Selected in the 2nd round of the 2004 First-Year Player Draft Contract Status: Second year of a four-year contract through 2013 with

a club option for 2014.



CAREER HIGHLIGHTS

Completed his fourth Major League season in 2010...has started 445 of the A's 555 (80.2%) games behind the plate since Jason Kendall was traded July 16, 2007...his 389 starts over the last three seasons are second most among ML catchers to Kendall (398)...has 465 games caught in his career, which ranks fourth in Oakland history...has led the A's in RBI in each of the last two seasons and is just the second catcher in Athletics history to lead the club in RBI...had two pinch homers in 2008 and is 7 for 15 (.467) with a double, two home runs, six RBI, two walks and a hit by pitch in his career in the pinch...made his Major League debut with 68 games in 2007...named to the Texas League All-Star team in 2006 at Midland...played for United States in the All-Star Futures Game that year at Pittsburgh...was originally drafted by the A's in the second round of the 2004 draft...is the fourth Hawaiian born player to play for the Athletics, joining Shane Komine (2006), Ron Darling (1991-95) and Lenn Sakata (1986).

2010 HIGHLIGHTS

Continued to be one of the most durable catchers in the American League, tying for second among AL backstops with 121 starts, despite missing 19 games while on the disabled list and three on the bereavement list...has started 389 games at catcher over the last three seasons, which is second most in the majors behind Jason Kendall (398)...tied with Kevin Kouzmanoff for the team lead in RBI (71) and tied for second in home runs (13)...it marked the second consecutive season he led the club in RBI, as he became the first catcher in Athletics history to lead the team in RBI more than once...the only other time an A's catcher led the team in RBI was in 1944 (Frankie Hayes)... however, the RBI were second fewest by a team leader in Oakland history (Mitchell Page, 70 in 1978)...had career-highs in triples (2) and hit by pitches (12) but posted career lows with a .242 batting average, .303 on-base percentage and .366 slug-

MOST RBI AS A CATCHER*, OAKLAND A'S

- 96 Steinbach, 1996 (100)
- 83 Suzuki, 2009 (88)
- 78 Hernandez, 2003 (78)
- 66 Suzuki, 2010 (71)
- 64 Steinbach, 1995 (65)
- 64 Tenace, 1975 (87)

*Only includes RBI in games when catching. Number in parentheses is total RBI for that season.

ging percentage...the batting average was ninth lowest in the AL and the on-base percentage was 10th lowest...ranked fourth in the AL in plate appearances per strikeout (11.10) and tied for fifth in hit by pitches and grounded into double plays (22)...in addition to RBI, he also led the team in hit by pitches, grounded into double plays and go-ahead RBI (21)...A's pitchers had a 3.27 ERA with him behind the plate, which was the lowest mark in the AL and third lowest in the majors...they had a 4.46 ERA with the other three catchers...ranked second among AL catchers in total chances (868) and putouts (825) and was third in games (123)...committed a career-high eight errors for a .991 fielding percentage, which ranked fourth lowest among the 14 AL qualifiers behind the plate...tossed out 10-of-76 (13.2%) attempted base stealers, which was the lowest percentage in Oakland history...the previous low was 15.1% by Jason Kendall in 2005...his caught stealing percentage was third lowest in the AL...has thrown out 50-of-281 (17.8%) in his career...ranked second among AL catchers in RBI (66) and tied for third in home runs (13)...the RBI were fourth best by a catcher in Oakland history...was batting .266 with 12 home runs and 46 RBI in 76 games over the first four months of the season...then hit .207 with one home run and 25 RBI over his final 55 games since Aug. 1...now has a .281 (305-for-1087) career average through July 31, .239 (172-for-721) from Aug. 1 through the end of the season...hit .213 against left-handed pitching and .253 with 11 of his 13 home runs against right-handers...now has a .228 (108-for-474) career average against lefties, compared to .277 (369-for-1334) against righties...was just 1-for-10 (.100) with the bases loaded...hit three home runs with an 0-2 count, which tied for the most in the majors...now has six career 0-2 homers...since pitch counts were tracked in 1988, only Mark McGwire and Miguel Tejada, with seven each, have more 0-2 homers as an Athletic ...batted .241 against the National League but has a .315 (57-for-181) career average in interleague play...in addition to his 121 starts at catcher, he also hit .259 in seven starts at designated hitter and was 0-for-1 as a pinch hitter...hit .222 in 59 starts batting third and .272 with nine of his 13 home runs in 48 starts hitting clean-up...also batted fifth 21 times...had a .338 average with one out and .198 with zero or two outs.

OAKLAND: Made his third straight Opening Day start at catcher, April 5 against Seattle...committed two errors, the first two-error game of his career...had his seventh career walk-off hit April 7 against Seattle, a double...it was his third walk-off double, which ties Terrence Long for the most in Oakland history...hit a three-run home run in the first inning April 22 against New York, then grounded into a triple play in the sixth inning...it was the seventh triple play turned against the A's in Oakland history, the first since Geronimo Berroa hit into one May 14, 1994 at Kansas City...was batting .254 with four home runs and 11 RBI in 17 games when was placed on the 15-day disabled list April 30, retroactive to April 24, with an intercostal strain...it was his first career stint on the DL and it marked the first time over the last three years he has gone more than two consecutive games without starting at catcher...went 3-for-8 (.375) with four runs, two doubles, a home run, five RBI and two walks in three starts at catcher on a rehab assignment with Triple-A Sacramento from May 11 to 15...was reinstated from the DL May 16 and started each of the A's first 11 games at catcher following his return, matching the longest consecutive games started streak at catcher of his career (June 6-18, 2008 and July 21-Aug. 2, 2008)...started 11 straight behind the plate again from June 21 to July 3...drove in the winning run May 18 against Seattle with a RBI single in the bottom of the 10th inning...it was his second walk-off hit of the season and eighth of his career (three singles, three doubles, two home runs)...the eight walk-off hits are tied for third most in Oakland history...had a career best streak of four consecutive multiple hit games from June 1-4 (8-for-19, 421), including June 3 at Boston when he had his first career two-homer game...matched his career-high with four hits June 8 against Los Angeles and Aug. 28 at Texas and now has five career four-hit games....was placed on the bereavement list June 11, missing the three-game series at San Francisco before returning to action June 15...started 83 of the A's final 97 games at catcher but hit just .228 following his return...batted .292 with six home runs in June...the home runs tied for seventh in the AL and were his most ever in a month... is a .311 (88-for-283) career hitter in June with 13 home runs, both of those marks his best for any month of the season...agreed to terms on a four-year contract through the 2013 season with a club option for 2014, July 23...hit .128 (10 for 78) over a 22-game stretch from July 31 to Aug. 26, including a 0-for-22 streak from Aug. 19 to 26...the hitless streak was one short of his career-high (23, May 7-14, 2008)...batted .185 in August, which tied for third lowest in the AL and was the lowest one month average of his career...his previous low was .204 in July, 2007...homered in the final game of the season, Oct. 3 at Seattle, to snap a career long 56-game homerless streak...it was his first home run since July 28 at Texas.

CAREER

2009—Led American League catchers in games started for the second consecutive season (132) and continued to improve offensively...had career-highs in runs (74), hits (156), doubles (37), home runs (15), RBI (88), stolen bases (8) and slugging percentage (.421)...led the A's in hits, doubles, RBI, slugging, hit by pitches (8), sacrifice flies (7), multiple RBI games (20) and go-ahead RBI (18)...became just the second catcher in Athletics history to lead the club in RBI...the other was Frankie Hayes, who had 78 RBI for Philadelphia in 1944...the last A's catcher to lead the team in doubles was Hal Smith of the 1957 Kansas City A's (26)...led the A's in hits for the second consecutive season but his slugging percentage was the lowest ever by an Oakland team leader at the time...struck out 59 times for an average of 10.41 plate appearances per strikeout...that was the sixth best ratio in the American League...however, walked just 28 times for an average of 21.93 plate appearances per walk, which was fifth highest in the AL...also tied for ninth in the AL in sacrifice flies and reaching base on an error (8)...in addition to games started, he also led AL catchers in innings (1173.1), putouts (923) and total chances (996)...tied for the lead in games (135), ranked second in assists (68) and was fourth in fielding percentage (.995)... the total chances were second most in Oakland history to Jason Kendall's record of 1044 in 2005 and the assists and fielding percentage were fourth best...however, tossed out just 17 of 98 (17.3%) attempted base stealers...was named as the third best defensive catcher in the AL in Baseball America's best tools survey...led AL catchers in doubles (34), RBI (83) and stolen bases (8), ranked second in runs (71) and third in hits (144)...the doubles were an Oakland record for a catcher, topping the previous mark of 31

set by Terry Steinbach in 1991...they were the most by an Athletics catcher since Mickey Cochrane had 35 in 1932...the RBI were second best by a catcher in Oakland history and the steals tied for third best...batted .311 on the road compared to .234 in Oakland...had 10 home runs and 51 RBI in 68 games after the All-Star Break...ranked eighth in the AL in post-break RBI...combined for a .333 batting average in the eighth and ninth innings...batted .230 with six of his 15 home runs with two strikes...was 1 for 4 (.250) with two walks, a hit by pitch and two RBI as a pinch hitter...started games at every spot in the order except ninth and saw his most action with 33 games in the five spot, where he hit .299... matched his career-high with four hits April 21 at New York...drove in a run in each of his first seven games against the Yankees, matching the Oakland record for consecutive games with a RBI against New York (Jose Canseco, Aug. 24, 1988-Aug. 30, 1989)...finished April with a .343 batting average, his best single month mark in 2009...was hitting .331 with 12 doubles over his first 30 games through May 15... struck out in the first inning May 19 at Tampa Bay, snapping a streak of nine games and 41 plate appearances without a strikeout...stole a career-high two bases June 10 against Minnesota to become the fourth catcher in Oakland history to steal two bases in a game, joining Jason Kendall (three times), Mike Heath (twice) and Mickey Tettleton (once)...went back-to-back games without starting for the only time June 11 and 12...had three assists in the fifth inning June 18 at Los Angles (NL) and all were putouts to different players (first base, second base and shortstop)...not since 1976 had a catcher recorded three assists in an inning, with the putouts going to three different positions...the last catcher to do it was Atlanta's Vic Correll, also in the fifth inning against the Dodgers, Sept. 17, 1976...had a career-high 10-game hitting streak from July 1 to 12 (16 for 42, .381)...went a career-high 26 consecutive games without a walk from July 6 to Aug. 5...lined out as a pinch hitter July 30 against Boston, snapping a careeropening 21-game hitting streak against the Red Sox (29 for 83, .349)...it was the longest hitting streak in Oakland history against Boston...committed an error Aug. 2 against Toronto, snapping a career best 84-game errorless streak dating back to April 10...it was the sixth longest errorless streak by a catcher in Oakland history...made his first career start batting cleanup Aug. 19 against New York and was 1 for 4...had the game-ending RBI single in the bottom of the ninth inning Aug. 22 against Detroit...hit .264 in September, but had 24 RBI, which tied for third in the AL.

2008—In his first full season in the majors, he led American League catchers in games (141) and games started (136) while hitting a team leading .279 for the A's...that was the lowest batting average by an A's team leader since Jeff Burroughs hit .277 in 1982...also led the A's in hits (148), hit by pitches (11) and multiple hit games (36) while tying Jack Cust for the team lead in games played (148)...became the first catcher to top the club in games since Jeff Newman in 1979 (143) and his games played were the fewest by an A's team leader since Scott Spiezio led the club with 147 games in 1997...had the fewest hits by an A's team leader in a non-strike season since Rickey Henderson in 1982 (143)...tied for seventh in the AL in hit by pitches and tied for 10th in grounded into double plays (20)...batted .241 over his first 45 games through May 24, hit .358 over a 51-game stretch from May 25 to July 28 and finished the year by compiling a .237 average over his final 52 games...hit .291 with six of his seven home runs and 37 of his 42 RBI against right-handed pitching...batted .318 at home, which was the ninth best home batting average in Oakland history...was 1 for 13 (.077) with the bases loaded, the third lowest mark in the AL...was 5 for 8 (.625) with a double, two home runs and four RBI as a pinch hitter...tied for the AL lead in pinch home runs and tied for fifth in pinch hits...his batting average was the best among AL pinch hitters with five or more plate appearances...hit .389 with two home runs and 10 RBI in 15 interleague games... in addition to leading AL catchers in games and games started, he also ranked first in innings caught (1215.0), total chances (986) and putouts (927)...his putout total was second best in Athletics history by a catcher to the record of 986 set by Jason Kendall in 2005...his innings were third best in Oakland history...tossed out 16 of 71 (22.5%) attempted base stealers...started games at every spot in the batting order except clean-up...had his first career four-hit game April 14 at Chicago...was batting .327 over his first 16 games before being inserted into the leadoff spot in the order April 18...batted leadoff in each of his next 20 starts through May 13 and hit .200 over that span...had a career long 0 for 23 streak from May 7 to 14...was 4 for 5 with two doubles, a home run and five RBI June 20 against Florida...the RBI were a career high and he matched his best in hits (second time)...became the second catcher in Oakland history with four hits and five RBI in one game (Gene Tenace, Sept. 14, 1973 vs. Texas)...three of the five RBI gave the A's the lead, including his third career walk-off RBI, a double in the 11th inning...is the first Oakland Athletic to have three go-ahead RBI in one game since the stat was tracked beginning in 1974...finished June with a .370 batting average, which ranked third best in the American League... then hit .326 in July...connected for his first career pinch hit home run July 10 against Seattle...had the game-ending pinch hit home run Aug. 15 against Chicago...it was his second career walk-off home run...the A's were 6-1 in games in which he homered...had the game-ending pinch hit double Aug. 28 against Minnesota, his second game-ending pinch hit of the season...is just the second player in Oakland history with two game-ending pinch hits in the same season (Frank Fernandez, 1970)... it was the second game-ending pinch hit double in Oakland history (Tommy Davis, April 10, 1971 vs. Kansas City)...missed consecutive games Sept. 23 and 24 at Texas following a collision at home plate Sept. 22...it marked the first time he went back-to-back games without a start since Jason Kendall was traded July 16, 2007.

OAKLAND A'S MOST CAREER WALK-OFF HITS

- 4 Rickey Henderson
- 9 Carney Lansford
- 8 Kurt Suzuki
- 8 Marco Scutaro
- 7 Sal Bando7 Miguel Tejada

2007—Made his Major League debut with Oakland in June and spent five weeks as the back-up to Jason Kendall before starting 56 of the A's final 70

games at catcher following the trade of Kendall July 16...made 61 starts total behind the plate...since 1988, the only Oakland rookie to start more games at catcher is A.J. Hinch, who started 109 games in 1998...batted .249 with seven home runs and 39 RBI in 68 games with the A's...hit .281 against right-handed pitching and .290 with runners in scoring position...five of his seven home runs came with runners on base (three two-run, one three-run and one grand slam)...batted .288 with five of his seven home runs in the seventh inning or later...hit .333 during the day...had six home runs from the nine spot in the order, which was third most in the American League...appeared in 66 games at catcher and tossed out 7 of 36 (19.4%) attempted base stealers...hit .185 over his first 21 games through July 28, .312 over his next 28 games through Sept. 2 and .212 over his final 19 games...was selected from Triple-A Sacramento June 10 and made his Major League debut June 12 at Houston...grounded out as a pinch hitter in his first at bat in the 10th inning...collected his first ML hit June 14 at Houston, a pinch hit single off Brian Moehler in the 11th inning of the A's 6-5 win...hit his first home run in his fourth game June 19 against Cincinnati, a solo shot off Todd Coffey in the eighth inning...had a 0 for 21 streak from July 2 to 20...caught Shane Komine July 17 against Texas to become the first Hawaiian born battery in Major League history...hit his first career walk-off home run Aug. 16 against Chicago, a three-run shot off Matt Thornton with two outs in the bottom of the 10th inning in an 8-5 win...hit his first career grand slam in the second inning Sept. 10 at Seattle...closed out the A's season with a walk-off single in the bottom of the ninth inning in the A's 3-2 win over Los Angeles Sept. 30...began the year at Sacramento where he batted .280 with three home runs and 27 RBI in 55 games...hit .344 against left-handed pitching and .327 on the road...tossed out 16 of 42 (38.1%) attempted base stealers...batted .306 over his first 32 games through May 11, went 5 for 39 (.128) over his next 10 games through May 23 and then hit .333 over his final 13 games.

2006—Spent the entire season at Double-A Midland where he batted .285 with seven home runs and 55 RBI in 99 games...named to the Texas League All-Star team...hit .382 against left-handers and .254 against right-handers...hit .330 with runners in scoring position and .356 with RISP and two outs... tossed out 33 of 70 attempted base stealers (47.1%), which was the second best mark in the Texas League...led all Texas League catchers in fielding percentage (.997) and games (91)...played for the United States in the All-Star Futures game July 9 at Pittsburgh and was 0 for 1...batted .362 over the first 18 games of the season and was hitting .287 at the end of May...hit .341 with two home runs and 17 RBI in 24 games in June to boost his average to .306...then batted .234 with one home run and 13 RBI over his last 30 games...went 3 for 5 with a home run and eight RBI June 22 at Tulsa...was named to the U.S. Olympic Qualifying team...suffered a bruised left wrist while playing for the U.S. team in Cuba and did not return to action with the RockHounds.

2005—Spent his first full professional season with Single-A Stockton and batted .277 with 12 home runs and 65 RBI in 114 games...added 63 walks for a .378 on-base percentage...made 104 appearances at catcher which led the California League...also topped CL catchers in total chances (947), putouts (882), errors (15) and passed balls (19)...tossed out 32 of 86 (37.2%) attempted base stealers...was a perfect 4 for 4 April 23 at Visalia...had two home runs and five RBI May 20 against Bakersfield...reached base safely in 27 consecutive games from June 1 to July 5...hit .286 over that span and added 20 walks for a .409 on-base percentage...had a grand slam June 17 against Rancho Cucamonga...homered in three straight games from Aug. 28 to 30...hit .222 with a home run and two RBI in two postseason games for Stockton...then played for the Arizona Fall League Champion Phoenix Desert Dogs and batted .342 with seven RBI in 13 games...added eight walks for a .447 on-base percentage.

2004—Batted .297 with three home runs and 31 RBI in 46 games in his professional debut at Single-A Vancouver of the Northwest League...added 18 walks and was hit by a pitch a team leading 12 times for a .394 on-base percentage...batted .323 with all three of his home runs and 27 of his 31 RBI against right-handers...hit .304 with runners in scoring position...appeared in 27 games at catcher where he committed just one error for a .995 fielding percentage...tossed out 4 of 24 (16.7%) attempted base stealers...began his professional career by hitting safely in each of his first 12 games from July 17 to 29...batted .362 during the streak with two home runs and eight RBI...went 0 for 13 with a walk in three postseason games for Vancouver.

PERSONAL/MISCELLANEOUS

Kurt Kiyoshi Suzuki was signed by Randy Johnson...he and his wife, Renee, have a daughter, Malia (4/28/11)...graduated from H.P. Baldwin HS (Wailuku, Maui, Hawaii) in 2001...majored in Kinesiology at Cal State Fullerton...won the Johnny Bench Award following the 2004 season, given annually to the nation's top collegiate catcher...was also an All-America selection by *Baseball America* and *Collegiate Baseball* and was named Big West Player of the Year after batting .413 with 16 HR and 87 RBI... led Fullerton to the College World Series championship as his two-out RBI single in the bottom of the seventh inning broke a 2-2 tie to lead the Titans to a 3-2 win over Texas in the championship game... along with his wife, raised over \$61,000 for the Jon Wilhite Recovery Fund, to help alleviate medical costs accrued by his friend and former Cal State Fullerton teammate who was injured in the tragic car accident that took the lives of Angels' pitcher Nick Adenhart and three others in 2009...was named the co-recipient of the 2009 Dave Stewart Community Service Award which is given annually to an A's player for outstanding work in the community.

	LIFETIME PLAYING RECORD																			
Year	Club	AVG.	G	AB	R	Н	2B	3B	HR	RBI	SH	SF	HP	ВВ	SO	SB	CS	SLG	ОВР	Е
2004	Vancouver	.297	46	175	27	52	10	3	3	31	3	3	12	18	26	0	1	.440	.394	1
2005	Stockton	.277	114	441	85	122	26	5	12	65	2	5	12	63	61	5	3	.440	.378	15
2006	Midland	.285	99	376	64	107	26	1	7	55	0	1	9	58	50	5	3	.415	.392	2
2007	Sacramento	.280	55	211	32	59	9	0	3	27	1	3	4	21	41	0	0	.365	.351	3
	OAKLAND	.249	68	213	27	53	13	0	7	39	3	5	3	24	39	0	0	.408	.327	2
2008	OAKLAND	.279	148	530	54	148	25	1	7	42	2	1	11	44	69	2	3	.370	.346	6
2009	OAKLAND	.274	147	570	74	156	37	1	15	88	1	7	8	28	59	8	2	.421	.313	5
2010	OAKLAND	.242	131	495	55	120	18	2	13	71	0	4	12	33	49	3	2	.366	.303	8
	Sacramento	.375	3	8	4	3	2	0	1	5	0	0	0	2	1	0	0	1.000	.500	0
ML To	tals	.264	494	1808	210	477	93	4	42	240	6	17	34	129	216	13	7	.389	.322	21

CAREER TRANSACTIONS

2004 — Selected by the Oakland Athletics organization in the 2nd round of the First-Year Player Draft. **2010** — On disabled list, April 24 to May 15; included rehabilitation assignment to Sacramento, May 11 to 15.

	VS. THE AMERICAN LEAGUE											
2010					CAREER							
AVG.	AB	Н	HRI	RBI	vs. TEAM	AVG.	AB	H	HR	RBI		
.176	34	6	0	4	Baltimore	.222	81	18	1	10		
.294	34	10	3	7	Boston	.331	118	39	4	13		
.419	31	13	1	9	Chicago	.300	100	30	4	22		
.154	26	4	1	2	Cleveland	.244	86	21	4	11		
.158	19	3	0	2	Detroit	.286	98	28	1	14		
.179	28	5	0	3	Kansas City	.237	93	22	1	7		
.254	59	15	1	10	Los Angeles	.218	238	52	3	25		
.250	32	8	0	3	Minnesota	.260	104	27	2	20		
.273	33	9	2	6	New York	.352	91	32	4	17		
_	0	0	0	0	Oakland	_	0	0	0	0		
.234	77	18	2	10	Seattle	.233	232	54	5	29		
.000	10	0	0	1	Tampa Bay	.284	88	25	1	13		
.275	51	14	1	9	Texas	.266	203	54	4	30		
.286	7	2	0	1	Toronto	.189	95	18	0	5		

	VS. THE NATIONAL LEAGUE									
2010					CAREER					
AVG.	AB		HRF	KRI	vs. TEAM	AVG.	AB	Н	HR	RBI
_	0	0	0	0	Arizona	.353	17	6	1	2
_	0	0	0	0	Atlanta	.125	8	1	0	0
.167	12	2	0	0	Chicago .167 12		12	2	0	0
.167	12	2	0	0	Cincinnati	.200	15	3	1	1
_	0	0	0	0	Colorado	.385	13	5	1	3
_	0	0	0	0	Florida	.500	12	6	1	8
_	0	0	0	0	Houston	.500	2	1	0	0
_	0	0	0	0	Los Angeles	.308	13	4	0	1
_	0	0	0	0	Milwaukee	_	0	0	0	0
_	0	0	0	0	New York	_	0	0	0	0
_	0	0	0	0	Philadelphia	.286	7	2	0	0
.231	13	3	2	2	Pittsburgh	.231	13	3	2	2
.429	7	3	0	1	St. Louis	.455	11	5	0	1
_	0	0	0	0	San Diego	.400	10	4	0	2
.300	10	3	0	1	San Francisco	.313	48	15	2	4
_	0	0	0	0	Washington	_	0	0	0	0

	MONTHLY BREAKDOWN											
2010		CAREER										
AVG.	AB	Н	HRI	RBI	by MONTH	AVG.	AB	Н	HR	RBI		
_	0	0	0	0	March	.375	8	3	0	0		
.254	59	15	4	11	April	.293	215	63	5	27		
.222	54	12	0	7	May	.229	253	58	2	21		
.292	96	28	6	17	June	.311	283	88	13	47		
.273	88	24	2	11	July	.284	328	93	5	39		
.185	92	17	0	10	August	.233	361	84	10	44		
.226	93	21	0	14	September	.242	335	81	6	60		
.231	13	3	1	1	October	.280	25	7	1	2		

	BATTING BREAKDOWN											
2010	2010 CAREER											
AVG.	AB	Н	HRI	RBI	by CATEGORY	AVG.	AB	Н	HR	RBI		
.263	259	68	8	46	Home	.267	900	240	25	135		
.220	236	52	5	25	Road	.261	908	237	17	105		
.218	142	31	6	24	Day	.266	473	126	15	72		
.252	353	89	7	47	Night	.263	1335	351	27	168		
.252	246	62	10	37	Pre-ASG	.278	893	248	21	105		
.233	249	58	3	34	Post-ASG	.250	915	229	21	135		
.213	127	27	2	21	vs. LHP	.228	474	108	12	63		
.253	368	93	11	50	vs. RHP	.277	1334	369	30	177		
.269	145	39	4	55	RISP	.284	496	141	14	197		
.100	10	1	0	6	Bases Loaded	.240	50	12	1	41		
.000	1	0	0	0	Pinch Hitter	.467	15	7	2	6		
.259	27	7	0	5	Designated Hitte	r .288	73	21	0	9		

BALLPAR	K BRE	EAKI	DOW	/N	
	AVG.	AB	Н	HR	RBI
Angel Stadium	.239	113	27	1	12
AT&T Park	.313	16	5	1	1
Ballpark in Arlington	.245	98	24	1	13
Busch Stadium	.429	7	3	0	1
Camden Yards	.220	41	9	0	6
Chase Field	.500	8	4	1	2
Comerica Park	.265	49	13	0	2
Dodger Stadium	.308	13	4	0	1
Fenway Park	.344	61	21	4	11
Kauffman Stadium	.275	40	11	1	2
Metrodome	.214	28	6	2	7
Minute Maid Park	.500	2	1	0	0
Oakland Coliseum	.266	892	237	25	135
Old Yankee Stadium	.429	14	6	0	1
PETCO Park	.400	10	4	0	2
Progressive Field	.158	57	9	1	4
Rogers Centre	.191	47	9	0	2
Safeco Field	.221	131	29	3	15
Target Field	.211	19	4	0	2
Tokyo Dome	.375	8	3	0	0
Tropicana Field	.314	51	16	1	8
Turner Field	.125	8	1	0	0
U.S. Cellular Field	.286	49	14	0	5
Wrigley Field	.167	12	2	0	0
Yankee Stadium	.441	34	15	1	8

	LIEF		G 3	IAI	IO I	1103		
Catcher YEAR	PCT.	G	РО	Α	Е	TC	DP	РВ
2007	.996	66	431	32	2	465	0	7
2008	.994	141	927	53	6	986	4	5
2009	.995	135	923	68	5	996	7	3
2010	.991	123	825	35	8	868	5	7
Totals	.994	465	3106	188	21	3315	16	22

FIELDING STATISTICS

SUZUKI'S CAREER BESTS

Hits: 4 (five times), last: August 28, 2010 at Texas Home Runs: 2, June 3, 2010 at Boston Runs Batted In: 5, June 20, 2008 vs. Florida Stolen Bases: 2, June 10, 2009 vs. Minnesota Hitting Streak: 10, July 1 to 12, 2009

Hitless Streak (At Bats): 23, May 7 to 14, 2008 Grand Slams: 1, September 10, 2007 at Seattle (Ramirez).

Pinch-Hit Home Runs: 2, August 15, 2008 vs. Chicago-AL (Carrasco), July 10, 2008 vs. Seattle (Morrow). Inside-The-Park Home Runs: None.

Game Ending Home Runs: 2, August 15, 2008 vs. Chicago-AL (Carrasco), August 16, 2007 vs. Chicago-AL (Thornton).

Lead Off Home Runs: None.

RYAN SWEENEY

15

OUTFIELDER

Height/Weight: 6-4 / 224 Bats/Throws: Left / Left Birthdate: February 20, 1985 Opening Day Age: 26 Birthplace/Resides: Cedar Rapids, Iowa / Cedar Rapids, Iowa

Major League Service: 3 years, 53 days

Obtained: Acquired from the Chicago White Sox with Gio Gonzalez and Fautino De Los Santos in exchange for Nick Swisher, January 3, 2008

Contract Status: First year of a one-year contract through 2011.



CAREER HIGHLIGHTS

Improved his batting average for the third consecutive season in 2010...has a .291 average in 331 games with the A's over the last three seasons...hit .294 in 2010 after batting a team-leading .293 in 134 games in 2009... made his Major League debut with Chicago (AL) in 2006 and hit .213 in 33 games over two seasons with the White Sox...had an Oakland record-tying three doubles on Sept. 4, 2008 and Sept. 14, 2009...was ranked by *Baseball America* as the No. 1 Prospect in the Sox organization entering the 2007 season,

LONGEST ERRORLESS STREAK, OAKLAND OUTFIELDER

- 165 Jermaine Dye, September 25, 2002 to August 6, 2004
- 162 Travis Buck, April 2, 2007 to August 21, 2010*
- 162 Stan Javier, June 26, 1994 to October 1, 1995*
- 126 Johnny Damon, May 4, 2001 to October 7, 2001*
- 120 Dave Henderson, May 16, 1991 to September 29, 1992
- 117 Ryan Sweeney, August 17, 2009 to present

*indicates end of Oakland career

the No. 3 Prospect prior to 2006, the No. 2 Prospect in 2005 and the No. 4 Prospect in 2004...was originally a second round pick out of high school by the White Sox in the 2003 draft...was named Louisville Slugger National Player of the Year at Xavier High School in Cedar Rapids, Iowa.

2010 HIGHLIGHTS

Was batting a team-leading .294 with one home run and 36 RBI in 82 games when he was placed on the 15-day disabled list after the All-Star Break with right patella tendinitis...had surgery July 30 and missed the remainder of the season...his batting average has improved each of his three seasons with Oakland as he hit .286 in 2008 and .293 in 2009...walked 24 times and his .342 on-base percentage was his lowest in three seasons with the A's...batted .307 (73-for-238) against right-handed pitching, .246 (16-for-65) against left-handers...now has a .298 (290-for-973) career average against righties with 12 of his 13 home runs, compared to .245 (68-for-278) against lefties...hit .321 with his only home run and 26 of his 36 RBI at home, compared to .261 on the road...batted .298 with runners in scoring position but was 6-for-31 (.194) with RISP and two outs...hit .375 when leading off an inning...had a .188 batting average with two outs but .347 with fewer than two outs...hit .214 in interleague play, .312 against the American League, including .337 against AL West competition...had a .309 batting average in the seventh inning or later, including .476 in the ninth inning...batted .248 against a pitcher the first time he saw him in a game, .340 after that...started 76 games in right field and one in center field...did not commit an error in 81 games overall in the outfield...now has a 117-game errorless streak dating back to his last miscue Aug. 15, 2009...that is the sixth longest errorless streak by an outfielder in Oakland history...the longest errorless streak of his career is a career-opening 123-game streak...was also 2-for-2 with two walks as a pinch hitter after entering the season 0-for-14 in the pinch...tied for the team lead with 59 starts batting third, hitting .283 in those games.

OAKLAND: Was the A's Opening Day starter in right field April 5 against Seattle...it was his third consecutive Opening Day start for the A's...the previous two were in center field...grounded into two double plays, tying the Oakland Opening Day record set by Scott Hatteberg in 2002 and matched the same night by Kevin Kouzmanoff...began the season with a career-high tying 13-game hitting streak (16-for-50, .320)...it tied for the second longest season-opening hitting streak in Oakland history and his fourth career hitting streak of 10 or more games...reached base safely in each of his first 23 games, which tied for the sixth longest season-opening streak in Oakland history...it matched his career-high (Aug. 30-Sept. 26, 2009)...had his first career walk-off hit April 17 against Baltimore, a two-run single

in the A's 4-3 win...had a career-high five RBI May 4 against Texas when he hit his only home run of the season...that snapped a 51-game homerless streak dating back to his last home run Aug. 27, 2009 at Los Angeles...at the time, it was the longest homerless streak of his career but he finished the season with a 54-game streak...has hit just one home run over his last 108 games...reached base safely in 37 consecutive home games from Aug. 14, 2009 to May 4, 2010...that tied for the second longest such streak in Oakland history...matched his career-high with four hits May 18 against Seattle...finished May with a .316 batting average, his best mark in 2010...had back-to-back three-hit games June 7-8 against Los Angeles to lift his batting average to a season-high .324...then went 6-for-42 (.143) over his next 13 games through June 22...had his second four-hit game of the season and fifth of his career July 1 at Baltimore to inch his average back over .300 (.303)...then went 6-for-29 (.207) over his final eight games...was placed on the 15-day disabled list, July 19 retroactive to July 12, with right patella tendinitis and was transferred to the 60-day DL July 30 when he underwent season-ending surgery...it was his fourth career stint on the DL.

CAREER

2009—The 24-year old outfielder batted a team-leading .293 with 53 RBI in 134 games in his second full season...the batting average is fifth best in Oakland history by a player younger than 25 years of age...finished second on the club with 31 doubles but had just six home runs...averaged 80.67 at-bats per home run, which ranked fourth highest in the American League...hit .326 with 23 of his 31 doubles on the road...had the sixth best road batting average in the AL and tied for fifth in doubles...also hit four of his six home runs on the road and slugged .469 in away games, compared to .336 in Oakland...batted .319 with 20 doubles after the All-Star Break...had the 10th best batting average in the AL after the break and tied for eighth in doubles...hit .301 with five of his six home runs and 46 of his 53 RBI against righthanded pitching...his home run June 29 off Detroit's Fu-Te Ni is the only one of his 13 career home runs off a southpaw...batted .314 in the seventh inning and later...hit .325 in interleague play...batted .314 when leading off an inning...his average slipped to .258 with runners in scoring position, including .220 with RISP and two outs...started a team-leading 63 games in right field but also made 53 starts in center field and five in left field for a team-leading 121 starts in the outfield overall...had 11 assists, which tied for fourth among AL outfielders...the breakdown included five assists in right field, four in center field and two in left field...hit .341 in 85 games overall while playing right field and .246 in 57 games in center field...started games at every spot in the order except second, fourth and ninth...compiled a season-best 12-game hitting streak from April 18 to May 3 (17 for 56, .304)...was batting .246 in 49 games when he was placed on the 15-day disabled list June 8, retroactive to June 3, with a sprained left knee...was reinstated June 18 and hit .324 in 85 games following his return...had the seventh-best batting average in the AL from June 18 through the end of the season...homered June 29 against Detroit to snap a 32-game homerless streak and then went another 31 games before his next home run, giving him one home run over a 64-game span from May 9 to Aug. 6...walked July 24 at New York to snap a 27game streak without a walk...that was the longest such streak by an Athletic since Miguel Tejada had a 29-game streak from May 29 to June 29, 2001...however, batted .311 during the streak...homered twice in a three-game series at Kansas City, Aug. 7 to 9, to start a season-ending stretch where he collected 21 extra base hits (16 doubles, two triples, three home runs) over his final 44 games...had just 11 extra base hits over his previous 64 contests...reached base safely via hit or walk in an A's season-high 23 consecutive games from Aug. 30 to Sept. 26...hit .367 (33 for 90) with 10 doubles and 10 walks (.427 on-base percentage) during the streak...matched his career-high with four hits Sept. 8 at Chicago (third time)... tied an Oakland record with three doubles Sept. 14 at Texas...hit .360 with 19 runs scored, 10 doubles and 16 RBI in 22 games in September...tied for second in the AL in doubles in September and ranked sixth in batting...his batting average was the highest one-month batting average of his career.

2008—Batted .286 with five home runs and 45 RBI in 115 games in a season interrupted by two stints on the disabled list...ranked third among American League rookies in on-base percentage (.350), tied for fourth in multiple hit games (31) and fifth in batting and stolen bases (9)...his stolen bases were the most by an A's rookie since 1997 when Jason McDonald had 13 and Scott Spiezio had nine...had just one caught stealing and was successful in 90.0% of his attempts...missed 13 games while he was on the DL from May 29 to June 12 with a left toe contusion and 15 games during a DL stint from Aug. 13 to 27 with a sprained right thumb...also missed three games from June 27 to 29 with a sprained left ankle and three games from July 11 to 13 with a dislocated left pinkie...batted .307 with all five of his home runs against right-handed pitching...hit four of his five home runs on the road, four at night and four with the bases empty...batted .330 with runners in scoring position...started a team leading 102 games

in the outfield, including 54 in right field, 46 in center field and two in left field...committed just one error in 110 games overall in the outfield for a .996 fielding percentage, which ranked sixth among AL outfielders...had six assists, which tied for third among AL rookie outfielders...started games in every spot in the batting order...was on his first Opening Day roster and went 0 for 3 as the A's Opening Day starter in center field March 25 against Boston in Tokyo...had his first career four-hit game April 4 against Cleveland...stole the first base of his career April 25 at Seattle...had a career and A's season best 13-game hitting streak from May 19 to June 19...it was the second longest hitting streak by an AL rookie in 2008...hit .327 (17 for 52) during the streak, which was interrupted by his first stint on the DL...was batting .293 with two home runs and 22 RBI in 46 games when he was placed on the 15-day disabled list May 30 retroactive to May 29 with a left toe contusion...that included a .333 batting average in the month of May...had an eight-game rehab assignment with Triple-A Sacramento from June 5 to 12 and was reinstated from the DL June 13...hit .327 over his first 29 games following his return from the DL...had a 10-game hitting streak from July 10 to 28 (14 for 37, .378)...was placed on the 15-day DL for the second time Aug. 13 with a sprained right thumb...made a one-game rehab assignment with the A's affiliate in the Arizona Rookie League Aug. 27 and was reinstated from the DL Aug. 28...hit .284 in 27 games following his return...had three doubles in the second game of the doubleheader Sept. 4 at Kansas City to tie the Oakland record...committed the first error of his career Sept. 8 at Detroit in right field...began his career with a 123-game errorless streak, including 94 games with the A's...matched his career high with four hits Sept. 16 against Los Angeles.

2007—Batted .200 with one home run and five RBI in 15 games with the White Sox...made 11 appearances in left field and three in center field...was recalled from Triple-A Charlotte April 29...connected on his first Major League home run May 12 against Kansas City, a solo shot off Scott Elarton...was 1 for his last 16 (.063) before being optioned to Charlotte May 20...hit .270 with 10 home runs and 47 RBI in 105 games with the Knights...made 46 appearances in center field, 36 in right field and 29 in left field...did not commit an error and led International League outfielders with 13 assists...went 5 for 5 with a home run and three RBI May 25 against Ottawa...compiled an 11-game hitting streak from June 6-17, going 21 for 45 (.467)...connected for a grand slam July 16 against Buffalo...was on the disabled list from Aug. 2 to 9 with a sprained right wrist...had a 10-game hitting streak from Aug. 16-27 (12 for 36, .333)...was ranked by *Baseball America* as the No. 1 Prospect in the Sox organization entering the season...hit .286 with two doubles, a home run and 13 RBI with Phoenix of the Arizona Fall League following the season...participated in the AFL Rising Stars Showcase game and drove in the winning run with a single in the 10th inning.

2006—Hit .229 with five RBI in 18 games with the White Sox...his contract was selected from Triple-A Charlotte Sept. 1...made seven appearances in center field (three starts), six in right field (three starts) and six in left field...made his Major League debut as a defensive replacement in center field Sept. 1 at Kansas City...singled off Kason Gabbard in the sixth inning Sept. 5 at Boston for his first ML hit... picked up his first RBI Sept. 6 at Boston with a groundout...rated by *Baseball America* as the Best Hitter For Average and Best Defensive Outfielder in the White Sox organization following the season...was also tabbed by the same publication as the No. 5 Prospect in the International League...hit .296 with 13 home runs and 70 RBI with the Knights...ranked fourth in the organization in hits (133) and tied for fourth in RBI...was named the IL Batter of the Week for April 24-30...played in 14 games for LaGuaira in the Venezuelan Winter League, hitting .260 with one homer and seven RBI...was ranked by *Baseball America* entering the season as the No. 3 Prospect and Best Outfield Arm in the Sox organization.

2005—Batted .298 with 22 doubles, one home run and 47 RBI with Double-A Birmingham...ranked among the organizational leaders in average (6th) and triples (t-9th, 3)...hit his only home run Aug. 28 at Jacksonville (105th game)...was ranked by *Baseball America* as the No. 2 Prospect, Best Hitter for Average and Best Outfield Arm in the White Sox organization entering the campaign...also was cited as the No. 7 Prospect in the Carolina League by the same publication...was honored as the White Sox Midwest Player of the Year at the annual Pitch and Hit Club awards dinner in January 2005.

2004—Ranked among the organizational leaders in hits (3rd, 146) and runs scored (9th, 71) and finished second in the CL in hits at Winston-Salem...played in 14 games for Chicago in spring training, hitting .367 with three doubles and four RBI...was ranked by *Baseball America* as the No. 4 Prospect in the Sox organization entering the season.

2003—Hit a combined .327 between Advanced Rookie Bristol and Advanced Rookie Great Falls... recorded his first professional home run Aug. 21 vs. Kingsport...was cited by *Baseball America* as the Best Pure Hitter and Best Athlete (along with Brian Anderson) from the Sox 2003 draft class.

PERSONAL/MISCELLANEOUS

Ryan Joseph Sweeney was recommended/signed by White Sox scouts Paul Provas and Nathan Durst... graduated from Xavier High School in Cedar Rapids, Iowa...was named Louisville Slugger National Player of the Year...was a First-Team All State selection in 2001-02...posted a 9-0 record with a 0.35 ERA with 82 strikeouts as a junior...committed to San Diego State University before signing with the White Sox...took part in the A's Caravan following the 2008 season, visiting Special Olympics, a health clinic, the San Jose Holiday Parade and the Fremont Toys for Tots drive.

					LI	FET	IME	PL/	AYIN	IG R	ECC	ORD)							
Year	Club	AVG.	G	AB	R	Н	2B	3B	HR	RBI	SH	SF	HP	ВВ	SO	SB	CS	SLG	OBP	Е
2003	Bristol	.313	19	67	11	21	3	0	2	5	1	0	1	7	10	3	0	.448	.387	4
	Great Falls	.353	10	34	0	12	2	0	0	4	0	0	0	2	3	0	2	.412	.389	1
2004	Winston-Salem	.283	134	515	71	146	22	3	7	66	3	2	7	40	65	8	6	.379	.342	7
2005	Birmingham	.298	113	429	64	128	22	3	1	47	7	5	7	35	53	6	6	.371	.357	3
2006	Charlotte	.296	118	449	64	133	25	3	13	70	3	2	3	35	73	7	7	.452	.350	3
	CHICAGO (AL)	.229	18	35	1	8	0	0	0	5	0	0	0	0	7	0	0	.229	.229	0
2007	Charlotte	.270	105	397	50	107	17	2	10	47	2	2	1	48	71	8	5	.398	.348	0
	CHICAGO (AL)	.200	15	45	5	9	3	0	1	5	0	0	0	4	5	0	1	.333	.265	0
2008	OAKLAND	.286	115	384	53	110	18	2	5	45	2	6	3	38	67	9	1	.383	.350	1
	Sacramento	.412	8	34	5	14	4	0	1	5	0	0	0	3	4	0	0	.618	.459	0
	AZL A's	.000	1	3	0	0	0	0	0	0	0	0	0	2	0	0	0	.000	.400	0
2009	OAKLAND	.293	134	484	68	142	31	3	6	53	2	5	3	40	67	6	5	.407	.348	3
2010	OAKLAND	.294	82	303	41	89	20	2	1	36	1	3	0	24	41	1	1	.383	.342	0
ML To	tals	.286	364	1251	168	358	72	7	13	144	5	14	6	106	187	16	8	.386	.341	4

CAREER TRANSACTIONS

2003 — Selected by the Chicago White Sox organization in the 2nd round of the First-Year Player Draft. 2008 — Traded to the Oakland Athletics with pitchers Fautino De Los Santos and Gio Gonzalez for Nick Swisher, January 3. On disabled list, May 29 to June 12; included rehabilitation assignment to Sacramento, June 5 to 12. On disabled list, August 13 to 27, included rehabilitation assignment to Arizona (Rookie), August 27 to 28. 2009 — On disabled list, June 3 to 17. 2010 — On disabled list, July 12 to November 3.

	OA	KLAND ATHLETICS 2	20 OR M	ORE HITS IN A	GAME
Oppor	nent	Date	Hits	Opponent	Date
at Texa	S	July 1, 1979	21	at Boston	July 28, 2009
at	Boston	June 14, 1969	20	New York	June 12, 1971
1	at Cleveland	August 28, 1998	20	at Cleveland	August 3, 1980
	Texas	September 30, 2000	20	Cleveland	August 24, 1981
	San Francisco	June 26, 2005	20	at California	July 30, 1983
	at Texas	May 10, 1973	20	at Texas	October 2, 1985
	at Minnesota	April 27, 1980	20	at Minnesota	April 10, 1994
	Cincinnati	June 9, 2004	20	at Kansas City	May 3, 2000
	Minnesota	July 20, 2009	20	at Tampa Bay	September 15, 2000
	at Baltimore	April 26, 1974	20	at Cleveland	August 2, 2001
	at Seattle	April 13, 1990	20	at Los Angeles	May 1, 2008
	at Detroit	August 15, 1998	20	at Chicago (AL)	September 8, 2009
	at Kansas City	June 18, 2000			

		V	<u>S. T</u>	HE	AMERICA	N LEA	GUE	=		
2010					CAREER					
AVG.	AB	Н_	HR F	RBI	vs. TEAM	AVG.	AB	Н	HR	RBI
.424	33	14	0	8	Baltimore	.364	55	20	0	11
.364	11	4	0	1	Boston	.226	93	21	1	6
_	0	0	0	0	Chicago	.385	39	15	1	6
.292	24	7	0	3	Cleveland	.333	54	18	0	7
.150	20	3	0	2	Detroit	.273	77	21	2	7
_	0	0	0	0	Kansas City	.253	75	19	3	17
.326	46	15	0	4	Los Angeles	.345	145	50	1	16
.300	10	3	0	1	Minnesota	.288	73	21	0	6
.176	17	3	0	0	New York	.209	67	14	0	4
_	0	0	0	0	Oakland	1.000	1	1	0	0
.394	33	13	0	3	Seattle	.240	150	36	0	9
.350	20	7	0	2	Tampa Bay	.319	72	23	0	7
.273	22	6	1	6	Texas	.310	129	40	2	22
.182	11	2	0	0	Toronto	.250	68	17	2	9

		V	S. 1	H	E NATIONAI	_ LEA	GUE			
2010 AVG.	AB	Н	HR F	RBI	CAREER vs. TEAM	AVG.	AB	Н	HR	RBI
_	0	0	0	0	Arizona	.320	25	8	0	1
_	0	0	0	0	Atlanta	.444	9	4	1	3
.222	9	2	0	1	Chicago	.182	11	2	0	1
.111	9	1	0	1	Cincinnati	.111	9	1	0	1
_	0	0	0	0	Colorado	.444	9	4	0	1
_	0	0	0	0	Florida	.154	13	2	0	1
_	0	0	0	0	Houston	_	0	0	0	0
_	0	0	0	0	Los Angeles	.000	1	0	0	0
_	0	0	0	0	Milwaukee	_	0	0	0	0
_	0	0	0	0	New York	_	0	0	0	0
-	0	0	0	0	Philadelphia	.250	8	2	0	1
.273	11	3	0	1	Pittsburgh	.273	11	3	0	1
.200	10	2	0	1	St. Louis	.200	10	2	0	1
_	0	0	0	0	San Diego	.333	9	3	0	2
.235	17	4	0	2	San Francisco	.289	38	11	0	4
_	0	0	0	0	Washington	_	0	0	0	0

			M	ואכ	THLY BRE	<u> AKDO\</u>	MN			
2010					CAREER					
AVG.	AB	Н	HRI	RBI	by MONTH	AVG.	AB	Н	HR	RBI
_	0	0	0	0	March	.000	3	0	0	0
.295	88	26	0	11	April	.275	236	65	1	27
.316	95	30	1	13	May	.277	296	82	5	39
.267	86	23	0	8	June	.296	179	53	1	18
.294	34	10	0	4	July	.298	191	57	1	20
_	0	0	0	0	August	.276	145	40	4	11
_	0	0	0	0	September	.306	196	60	1	29
_	0	0	0	0	October	.200	5	1	0	0

BATTING BREAKDOWN

2010					CAREER					
AVG.	AB	Н	HRI	RBI	by CATEGORY	AVG.	AB	Н	HR	RBI
.321	165	53	1	26	Home	.274	598	164	5	66
.261	138	36	0	10	Road	.297	653	194	8	78
.273	88	24	0	13	Day	.275	389	107	2	48
.302	215	65	1	23	Night	.291	862	251	11	96
.294	303	89	1	36	Pre-ASG	.283	809	229	8	93
_	0	0	0	0	Post-ASG	.292	442	129	5	51
.246	65	16	0	6	vs. LHP	.245	278	68	1	20
.307	238	73	1	30	vs. RHP	.298	973	290	12	124
.298	84	25	0	32	RISP	.287	328	94	3	123
.250	8	2	0	6	Bases Loaded	.242	33	8	0	24
1.000	2	2	0	0	Pinch Hitter	.125	16	2	0	0
-	0	0	0	0	Designated Hitte	er .000	1	0	0	0

BALLPAR	K BRE	EAKI	DOW	/N	
	AVG.	AB	Н	HR	RBI
Angel Stadium	.375	96	36	1	12
AT&T Park	.190	21	4	0	1
Ballpark in Arlington	.295	61	18	1	11
Busch Stadium	.200	10	2	0	1
Camden Yards	.359	39	14	0	6
Chase Field	.417	12	5	0	0
Comerica Park	.279	43	12	1	5
Dodger Stadium	.000	1	0	0	0
Fenway Park	.258	62	16	0	4
Kauffman Stadium	.250	24	6	2	7
Metrodome	.267	30	8	0	5
Oakland Coliseum	.286	567	162	4	63
Old Yankee Stadium	.417	12	5	0	4
PETCO Park	.333	9	3	0	2
Progressive Field	.261	23	6	0	1
Rogers Centre	.261	46	12	1	4
Safeco Field	.224	58	13	0	3
Tokyo Dome	.000	3	0	0	0
Tropicana Field	.333	36	12	0	3
Turner Field	.444	9	4	1	3
U.S. Cellular Field	.233	60	14	2	8
Wrigley Field	.182	11	2	0	1
Yankee Stadium	.222	18	4	0	0

	FIEL	DING	ST/	ATIST	<u>ICS</u>	<u> </u>	
Outfield YEAR	PCT.	G	РО	Α	Е	тс	DP
2006	1.000	15	23	0	0	23	0
2007	1.000	14	25	1	0	26	1
2008	.996	110	243	6	1	250	0
2009	.991	132	319	11	3	333	2
2010	1.000	81	149	4	0	153	1
Totals	.995	352	759	22	4	785	4

SWEENEY'S CAREER HIGHS

Hits: 4 (five times), last: July 1, 2010 at Baltimore Home Runs: 1 (13 times), last: May 4, 2010 vs. Texas

Runs Batted In: 5, May 4, 2010 vs. Texas

Stolen Bases: 1 (16 times), last: June 26, 2010 vs.

Hitting Streak: 13 (twice), last: April 5 to 18, 2010 Hitless Streak (At Bats): 14, April 20 to 27, 2008

Grand Slams: None.

Pinch-Hit Home Runs: None. Inside-The-Park Home Runs: None. Game Ending Home Runs: None. Lead Off Home Runs: None.

MICHAEL TAYLOR

23

OUTFIELDER

Height/Weight: 6-5 / 256 Bats/Throws: Right / Right
Birthdate: December 19, 1985 Opening Day Age: 25
Birthplace/Resides: Cheverly, Maryland / Apopka, Florida

Major League Service: None

Obtained: Acquired from the Toronto Blue Jays for Brett Wallace,

December 16, 2009

Contract Status: First year of a one-year contract through 2011.



CAREER HIGHLIGHTS

Was acquired by the A's Dec. 16, 2009 from Toronto after the Blue Jays acquired him in a three-team trade in which they sent Roy Halladay to Philadelphia and the Phillies sent Cliff Lee to Seattle...has a .301 (486 for 1617) batting average, 107 doubles, 15 triples, 51 home runs and 283 RBI in 441 games over four seasons in the minors...also has 60 stolen bases...was ranked 29th on *Baseball America*'s Top 100 Prospects List prior to the start of the 2010 season...was named Eastern League Rookie of the Year in 2009...led the Phillies farm system in batting in 2008 (.346) and 2009 (.320)...had a pair of five-hit games in 2009, including Aug. 12 when he hit for the cycle.

2010 HIGHLIGHTS

Batted .272 with six home runs and 78 RBI in 127 games for Triple-A Sacramento in his first season in the Athletics organization...had career highs in runs (79), triples (6), walks (51) and strikeouts (92)... however, his batting average, home runs and RBI were the lowest of his three full seasons as were his .392 slugging percentage and .348 on-base percentage...ranked sixth in the A's farm system in RBI, tied for sixth in triples and was eighth in stolen bases (16)...grounded into 22 double plays, which led the Pacific Coast League...finished second with the River Cats in RBI and stolen bases and tied for second in triples...batted .275 (95 for 345) against right-handed pitching and .261 (31 for 119) against left-handers...compiled a .231 batting average with the bases empty and .310 with runners on, including .340 with runners in scoring position...was 5 for 10 (.500) with 14 RBI with the bases loaded...hit .223 with two home runs and 32 RBI over the first five innings of a game, .329 with four home runs and 46 RBI in the sixth inning or later...appeared in 95 games in right field, 20 in center field and 12 in left field...had 12 assists in 120 games overall in the outfield, but also made nine errors for a .961 fielding percentage...tied for the lead among PCL outfielders in double plays (5) and ranked third in assists... hit in every spot in the order except first and second and saw his most action with 36 games batting eighth and 32 hitting fifth...was 0 for 3 as a pinch hitter...ranked 29th on Baseball America's Top 100 Prospects List prior to the start of the season...was tabbed as the A's #10 prospect by the same magazine following the season...hit .278 with eight doubles, two home runs and 15 RBI in 30 games for Phoenix in the Arizona Fall League...led the AFL in games and hit by pitches (4).

SACRAMENTO: Had three straight two-hit games to start the season (6 for 12, .500)...stole a season-high three bases, April 18 against Reno...collected two triples, April 27 at Las Vegas to lift his batting average to .269 over his first 20 games...then went 8 for 47 (.170) over his next 13 games and was batting .232 overall when he was placed on the disabled list May 14 with a strained left calf...was reinstated May 29 and batted .286 with four home runs and 56 RBI over his final 94 games...had his first of three four-hit games, June 25 at Las Vegas...also had four hits July 15 at Salt Lake and Sept. 4 at Colorado Springs...had a season-best 17-game hitting streak from July 3 to 22...hit .373 (25 for 67) with 17 runs scored and 19 RBI during the streak...homered and drove in a season high five runs, July 19 at Colorado Springs...finished July with a .324 batting average, two home runs, 24 RBI, 19 runs and 15 walks, all his best single-month figures in 2010...then hit .238 with no home runs and 10 RBI in 30 games in August...scored a run in 10 consecutive games from Aug. 26 to Sept. 4 (14 runs total)...his batting average was at .259 at the conclusion of play Aug. 26, but he went 16 for 39 (.410) over his final 11 regular season games to finish the year at .272...went 3 for 19 (.158) with a double, home run and three RBI in five postseason games.

CAREER

2009—Spent most of the season at Double-A Reading where he was named Eastern League Rookie of the Year after batting .333 with 15 home runs and 65 RBI in 86 games...was promoted to Triple-A Lehigh Valley July 16 and hit .282 with five home runs and 19 RBI in 30 games for the IronPigs... combined for a .320 average, 20 home runs and 84 RBI in 116 games overall...led the Phillies farm system in batting for the second consecutive season and also ranked second in home runs and third in RBI...had career highs in home runs and stolen bases...was successful in 21 of 26 (80.8%) stolen base attempts...was also named to the EL Postseason All-Star team and tied for the league lead with seven intentional walks...batted .338 against right-handed pitching and .279 against left-handers...had a .359 average with runners on base, including .356 with runners in scoring position...appeared in 67 games in left field and 38 in right field...also batted .405 with seven home runs and 22 RBI in 20 games at designated hitter...hit .324 in 88 games batting in the three spot...began the year at Reading and had his only two-homer game of the season April 23 against Bowie when he went 4 for 6 with three RBI...had a season-high five RBI April 30 against Altoona...drove in a run in eight consecutive games from May 20 to 26 (10 RBI total)...went 5 for 6 with a home run and four RBI, May 29 against New Hampshire... finished May with six home runs and 23 RBI in 27 games, his best one-month totals in 2009...then hit .369 with five home runs, 19 RBI and 12 walks (.445 on-base percentage) in 28 games in June...was named Eastern League Player of the Week for the week of June 1-7 after batting .462 (12 for 26)...belted a grand slam June 20 against Harrisburg to start a streak of three consecutive games with a home run... stole a season high three bases, July 7 at Akron...was named to the Eastern League Midseason All-Star team and played the entire game in right field, going 1 for 4 with a walk and a RBI...was promoted to Lehigh Valley the next day...hit for the only cycle in the International League in 2009 on Aug. 12 against Louisville...went 5 for 5 with a single, two doubles, triple, home run and four RBI...was named IL Player of the Week for the week of Aug. 10-16 after going 10 for 24 (.417) with two home runs and eight RBI in six games...was placed on the disabled list Aug. 24 with a strained right oblique and missed the remainder of the regular season...was reinstated from the DL Sept. 9 and transferred to Reading that day...went 3 for 12 (.250) with a RBI in three playoff games...was named as Philadelphia's third best prospect by Baseball America following the season and was honored as the A's second best prospect after being traded to Oakland Dec. 16...played for Obregon in the Mexican Winter League following the season and hit .308 with a home run and 11 RBI in 19 games.

2008—Played for the Phillies' two Single-A affiliates at Lakewood and Clearwater and combined to hit .346 with 39 doubles, 19 home runs and 88 RBI in 132 games...the batting average was third best among all Single-A hitters and was eighth highest among all full season minor leaguers...also tied for eighth in the minors in total bases (274) and tied for ninth in hits (170)...led the Phillies farm system in batting and RBI and tied for second in home runs...batted .366 with 18 of his 19 home runs and 71 of his 88 RBI against right-handed pitching...appeared in 92 games in left field and 26 in right field and had 18 assists...hit clean-up 75 times and third 37 times...began the season at Lakewood and batted .395 on the road for the BlueClaws...hit safely in 27 consecutive road games from April 24 to June 20...earned Phillies Minor League Player of the Month honors after hitting .354 in April...followed that up by batting .363 with seven home runs and 31 RBI in 27 games in May...was named South Atlantic League Player of the Week for the week of May 5-11...homered in all four of his games that week and batted .421 (8 for 19) with four home runs and 12 RBI...named to the SAL Midseason All-Star team but did not play in the game as he was promoted to Clearwater June 19...was leading the SAL in batting (.361) at the time of his promotion...had a season best 14-game hitting streak from June 5 to 20 (.380)...belted a grand slam, July 1 against Lakeland...hit safely in 11 consecutive games from Aug. 5 to 17 and batted .581 (25 for 43) with 11 doubles, three home runs, nine RBI and 10 multiple hit games during the streak...homered twice against Lakeland, Aug. 13...named Phillies Minor League Player of the Month for a second time in August after hitting .376 with 17 doubles, six home runs and 19 RBI in 28 games... played for Honolulu in the Hawaiian Winter League and hit .247 with two home runs and 10 RBI in 25 games...was named as the Phillies sixth best prospect by Baseball America following the season.

2007—Made his professional debut with Single-A Williamsport and batted .227 with six home runs and 33 RBI in 66 games...combined for a .179 batting average, two home runs and 17 RBI in 34 games in June and July and then hit .322 with four home runs and 14 RBI in 25 games in August...appeared in 47 games in left field and 13 in right field...had his first career two homer game and drove in five runs, July 1 at Jamestown...was named NYPL Batter of the Week for the week of Aug. 13-19 after going 8 for 14 (.571) with two doubles, two home runs and four RBI in four games.

PERSONAL/MISCELLANEOUS

Michael D. Taylor...graduated from Apopka High School in 2004, earning First Team All-American honors from *USA Today* and *Collegiate Baseball*...attended Stanford University where he earned All-Pac-10 honors as a junior in 2007...hit .316 with 21 home runs and 126 RBI in 174 games in three seasons as a Cardinal

					LI	FET	IME	PL/	AYIN	IG R	ECC	ORD)							
Year	Club	AVG.	G	AB	R	Н	2B	3B	HR	RBI	SH	SF	HP	ВВ	SO	SB	CS	SLG	OBP	Е
2007	Williamsport	.227	66	233	30	53	14	0	6	33	1	2	2	23	53	8	2	.365	.300	5
2008	Lakewood	.361	67	249	40	90	12	3	10	50	0	2	6	31	43	10	3	.554	.441	3
	Clearwater	.329	65	243	36	80	27	1	9	38	0	2	2	19	46	5	6	.560	.380	2
2009	Reading	.333	86	318	59	106	22	4	15	65	0	3	7	35	51	18	4	.569	.408	1
	Lehigh Valley	.282	30	110	15	31	6	1	5	19	0	3	2	13	19	3	1	.491	.359	2
2010	Sacramento	.272	127	464	79	126	26	6	6	78	0	3	5	51	92	16	5	.392	.348	9

CAREER TRANSACTIONS

2007 — Selected by the Philadelphia Phillies organization in the 5th round of the First-Year Player Draft. 2009 — Traded to the Toronto Blue Jays with pitcher Kyle Drabek and catcher Travis D'Arnaud in a three-team trade in which Toronto sent Roy Halladay to Philadelphia, Philadelphia sent Cliff Lee to Seattle and Seattle sent pitchers Phillippe Aumont and Juan Ramirez and outfielder Tyson Gillies to Philadelphia, December 16. Traded to the Oakland Athletics for infielder Brett Wallace, December 16.

JIM "CATFISH" HUNTER AWARD

In 2004, the Oakland Athletics implemented the Jim "Catfish" Hunter Award, which is given annually to an A's player whose play on the field and conduct in the clubhouse best exemplifies the courageous, competitive and inspirational spirit demonstrated by the A's late Hall of Fame pitcher.

A native of Hertford, North Carolina, Hunter posted a 224-166 record to go along with a 3.26 ERA in his 15-year Major League career with the Kansas City/Oakland Athletics and New York Yankees. He holds Oakland's all-time career mark for wins (131) and won 20 or more games in five consecutive seasons (1971-75). In 1974, he won the American League's Cy Young Award after winning a career-high 25 games.

"Catfish" earned five World Series rings during his career and was 4-0 with one save in seven World Series appearances with the A's. An eight-time All-Star, he made his major league debut in 1965 with the Kansas City Athletics and did not miss a start until the 1977 season. He was inducted to the National Baseball Hall of Fame in 1987.

"Catfish" was diagnosed with amyotrophic lateral sclerosis (Lou Gehrig's Disease) in September of 1998 and died of complications from the disease on September 9, 1999 at the age of 53.

Winners of the Jim "Catfish" Hunter Award include Tim Hudson (2004), Mark Ellis (2005; 07), Jason Kendall (2006), Mike Sweeney (2008), Kurt Suzuki (2009) and Ben Sheets (2010).

JOSH WILLINGHAM

OUTFIELDER

Height/Weight: 6-2 / 215
Birthdate: February 17, 1979
Birthplace/Resides: Florence, Alabama / Florence, Alabama

Major League Service: 5 years, 123 days

Obtained: Acquired from the Washington Nationals for Henry Rodri-

guez and Corey Brown, December 16, 2010

Contract Status: First year of a one-year contract through 2011.



CAREER HIGHLIGHTS

Has spent seven seasons in the majors with two teams...was originally drafted in the 17th round of the 2000 draft by Florida and played five seasons with the Marlins from 2004-08 before he was traded to Washington following the 2008 season...spent the last two seasons with the Nationals...has hit at least 15 home runs in each of the last five seasons...his on-base percentage has not decreased over the last five years, going from .356 in 2006 to a career-high .389 in 2010...hit two grand slams in the same game, July 27, 2009 at Milwaukee, tying the Nationals franchise record with eight RBI...was a Baseball America Double-A All-Star in 2004...was a Florida State League All-Star in back-to-back seasons (2002-03) and a Midwest League All-Star (2001).

2010 HIGHLIGHTS

Batted .268 with 16 home runs and 56 RBI in 114 games in a season that ended early following knee surgery in late August...had career highs in walks (67) and on-base percentage (.389) and matched his best in steals (8)...has improved his on-base percentage in each of the last four seasons...was a perfect 8-for-8 in stolen base attempts...hit .264 (73 for 276) against right-handed pitching and .277 (26 for 94) against left-handers...hit six of his 16 home runs off southpaws for a .500 slugging percentage...was batting .281 with 15 home runs and 46 RBI in 87 games before the All-Star Break but knee problems after the break limited him to a .225 average, one home run and 10 RBI in 27 games...batted .294 with 11 of his 16 home runs at home, .242 on the road...made a team-leading 105 starts in left field... committed just one error in 108 games overall in the outfield (.994 fielding percentage)...tied for second among National League left fielders with seven assists...also started two games at designated hitter and was 2 for 5 (.400) with a double, walk, hit by pitch and two RBI as a pinch hitter...hit fifth 103 times.

WASHINGTON: Was the Nationals' sixth Opening Day left fielder in as many years...hit his fifth career grand slam, a first-inning blast off Johan Santana, and drove in all five runs in a 5-2 win at New York (NL), April 11...collected the 500th hit of his career with a fourth-inning single off Yovani Gallardo, April 16...hit the game-tying solo homer in the seventh inning in a 5-4 win May 8 against Florida...one day later, he hit the game-winning solo shot in 3-2 decision over the Marlins...drove in at least one run in six consecutive games from May 22 to 28 and had four home runs and 11 RBI over that span...hit the game-ending solo home run off Cla Meredith in the 10th inning of a 4-3 win, May 23 against Baltimore...tied for second in the NL in home runs (7) and RBI (22) in May and hit .280 in 29 games...hit safely in a season-high seven consecutive games, June 3 to 10 (9 for 25, .360)...clubbed his 100th career home run June 22 against Kansas City, a solo shot off Anthony Lerew...added a pair of doubles in the game, a 4-3 Nationals win... in the midst of a Strasburg-Nolasco 0-0 pitchers duel, stroked an opposite-field three-run double in the sixth inning to trigger Washington's 4-0 win at Florida, July 16...was placed on the disabled list Aug. 16 with a left medial meniscus injury and had season-ending surgery Aug. 25...the surgery was performed by Dr. Wiemi Douoguih at Washington Hospital Center... was transferred to the 60-day DL Sept. 3.

CAREER

2009—Hit 24 home runs in his first season with Nationals...began the season on the bench, but earned consistent playing time by the beginning of May...posted a .367 on-base percentage and matched his personal best with a .496 slugging percentage...joined Adam Dunn (38 home runs) and Ryan Zimmerman (33) to form the Nationals' second trio of 20-homer teammates...made MLB history by becoming just the 13th big leaguer and third National League player to hit two grand slams in the same game, July

27 at Milwaukee...went deep off Jeff Suppan and Mark DiFelice in the Nationals' 14-6 win...had eight RBI to set a Nationals (2005-present) single-game record and match the franchise single-game mark... established a new Nationals record with five multi-homer games...tied for seventh in the NL with 12 hit by pitches...from May 5-July 12, hit .340 with 15 doubles, 11 homers and 24 RBI in 50 contests... missed a week in early June with an illness, then went on bereavement list for a week in mid-June... went 11-for-26 (.423) with three doubles, three homers, 11 RBI and five walks in six games and was named NL Co-Player of the Week for the period ending Aug. 2...went 4-for-4 with two homers and six RBI to trigger a 15-6 victory, Aug. 25 at Chicago (NL)...scored five runs in that game to match the Nationals (2005-present) single-game club mark...according to the Elias Sports Bureau, only five other players have gone 4-for-4 or better in a single game, yet posted more runs and more RBI than hits: Sean Casey (4-for-4, 6 RBI, 5 runs, May 19, 1999 at Colorado), Ken Griffey Jr. (4-for-4, 6 RBI, 5 runs, May 24, 1996 vs. New York-AL), George Foster (4-for-4, 7 RBI, 5 runs, April 25, 1977 at Atlanta), Rocky Colavito (4-for-4, 6 RBI, 5 runs, June 10, 1959 at Baltimore) and Lou Gehrig (4-for-4, 5 RBI, 5 runs, June 12, 1928 at Chicago-AL).

2008—Hit 15 long balls in 102 games in his final season with Florida, averaging a home run every 23.4 at-bats...was batting .341 with six home runs and 16 RBI in 25 games before missing 50 games due to a stint on the disabled list with a lower back strain...hit the first Opening Day homer of his career, March 31 against New York (NL) off Johan Santana...hit .409 with 4 home runs and 11 RBI during a career-best 12-game hitting streak, April 12-24...blasted two home runs, including a game-ending 10th-inning solo blast in a 6-5 win, June 30 against Washington...homered in four straight games for the first time in his career, Sept. 22-26.

2007—Had career highs with 75 runs, 32 doubles, 89 RBI, eight stolen bases and 144 games in his sophomore campaign...hit .345 with runners in scoring position, which ranked eighth in the National League...posted six RBI Aug. 23 at St. Louis...had 37 RBI after the sixth inning, which ranked fourth in the NL...hit two grand slams, including the first of his career Aug. 11 at New York (NL) off Guillermo Mota...hit Florida's only game-ending long ball of season May 10 against Los Angeles (NL)...laced the game-ending RBI single in the 10th inning July 1 against Florida and finished the game 5-for-5...posted a hit in six straight at-bats, June 30-July 1...doubled, tripled, homered and finished with four RBI, April 7 against Philadelphia...tied for eighth in the NL with a team-leading nine outfield assists.

2006—Fashioned a spectacular rookie campaign, hitting .277 with 28 doubles, 26 home runs, 74 RBI and 54 walks in 142 games with Florida...garnered Rookie of the Year consideration along with teammates Hanley Ramirez (winner), Dan Uggla and Josh Johnson and Scott Olsen...teamed with Uggla (27) and Mike Jacobs (20) to form the second trio of rookie teammates to hit 20 or more homers... the other trio was Gary Gaetti, Kent Hrbek and Tom Brunansky of the 1982 Twins...joined Uggla as only the second pair of rookie teammates to hit 25-plus home runs (Al Rosen and Luke Easter, 1950 Indians)...hit the game-ending two-run pinch hit home run, Aug. 1 against New York (NL)...endured a two-week stint on the disabled list with a sprained left hand...started two games at catcher.

2005—Dominated Triple-A for half of the season and was recalled by Florida in June...paced the Pacific Coast League with 19 home runs at time of promotion...hit .375 in September for the Marlins...spent two months on Florida's disabled list with a stress fracture in left forearm...with Albuquerque, hit .344 with six doubles, 12 home runs, 29 RBI and 20 walks in May and was named Florida's Organizational Player of the Month...was also Topps Minor League Player of the Month in May...earned PCL Player of the Week honors for the period ending June 12...hit .550 with three doubles, three home runs and eight RBI to earn the citation...was named a PCL Mid-Season All-Star and was selected to play in the XM Futures Game...however, his promotion to Florida precluded his participation in either contest.

2004—Hit 24 home runs for Carolina of the Double-A Southern League to earn his first taste of the big leagues...was recalled for the first time July 6 and made his Major League debut that night against Pittsburgh...went 2-for-2 with two walks in his second big league contest, July 7 against Pittsburgh... singled off Brian Meadows in the sixth inning for his first hit...blasted his first career homer, July 18 at Pittsburgh off Oliver Perez...following the season, was named a Double-A All-Star by *Baseball America* as a catcher.

2003—Was a Florida State League All-Star for the second consecutive season...hit 12 home runs in just 59 FSL contests...endured a couple of DL stints due to right knee inflammation...participated in the Arizona Fall League and hit .313 with three home runs and 11 RBI in 22 games with the Peoria Saguaros.

2002—Was a Single-A Florida State League All-Star with Jupiter and ranked among the FSL leaders in slugging (t-3rd, .487) and on-base percentage (t-5th, .394)...blasted 17 home runs or four more than the total posted in his first two professional seasons.

2001—With Kane County, earned Single-A Midwest League All-Star honors...stole a team-leading 24 bags in just 26 attempts (92.3%)...successfully swiped 23 consecutive bags from April 30-August 22.

2000—Began his professional career with a .400 on-base percentage thanks to 39 walks in 65 games with Utica of the short-season Single-A New York-Penn League.

PERSONAL/MISCELLANEOUS

Joshua David Willingham was originally signed by Marlins scout Larry Keller...is married, Ginger, and has two sons, Rhett and Ryder...is a 1997 graduate of Mars Hill (AL) High...attended college at the University of North Alabama...played shortstop and was a two-time All-Gulf South Conference selection (1999, 2000) and a two-time American Baseball Coaches Association All American...was a career .424 hitter with 30 home runs and 70 stolen bases for the Lions...posted .535 and .715 career onbase and slugging percentages, respectively, during college days...led the Lions to the 1999 Division II College World Series and subsequently earned a spot on the Division II Baseball Championship Team All-Tournament Team...also in 1999, as a sophomore, was a First-Team Division II All-America...was a Second-Team All-America in 2000 as a junior...majored in biology.

					LI	FET	IME	PL	AYIN	IG F	ECC	ORD)							
Year	Club	AVG.	G	AB	R	Н	2B	3B	HR	RBI	SH	SF	HP	ВВ	SO	SB	CS	SLG	OBP	Е
2000	Utica	.263	65	205	37	54	16	0	6	29	1	2	9	39	55	9	5	.429	.400	2
2001	Kane County	.259	97	320	57	83	20	2	7	36	0	4	13	53	85	24	2	.400	.382	15
2002	Jupiter	.274	107	376	72	103	21	4	17	69	0	2	13	63	88	18	5	.487	.394	9
2003	Jupiter	.264	59	193	46	51	17	1	12	34	0	3	9	46	42	9	2	.549	.422	2
	Carolina	.299	22	67	15	20	2	1	5	14	0	0	3	13	20	0	0	.582	.434	0
	GCL Marlins	.429	2	7	3	3	1	0	1	3	0	0	0	1	2	0	0	1.000	.500	0
2004	Carolina	.281	112	338	81	95	24	0	24	76	1	7	18	91	87	6	3	.565	.449	5
	FLORIDA	.200	12	25	2	5	0	0	1	1	0	0	0	4	8	0	0	.320	.310	1
2005	Albuquerque	.324	66	219	56	71	14	3	19	54	0	4	9	47	54	5	1	.676	.455	5
	FLORIDA	.304	16	23	3	7	1	0	0	4	1	0	2	2	5	0	0	.348	.407	0
	Jupiter	.222	2	9	1	2	1	0	0	1	0	0	1	0	2	0	0	.333	.300	0
2006	FLORIDA	.277	142	502	62	139	28	2	26	74	0	6	11	54	109	2	0	.496	.356	7
	Carolina	.250	2	8	0	2	0	0	0	0	0	0	0	0	3	0	0	.250	.250	0
2007	FLORIDA	.265	144	521	75	138	32	4	21	89	0	1	16	66	122	8	1	.463	.364	3
2008	FLORIDA	.254	102	351	54	89	21	5	15	51	1	2	14	48	82	3	2	.470	.364	0
	Carolina	.231	8	26	6	6	2	0	0	5	0	0	2	2	5	0	0	.308	.333	1
2009	WASHINGTON	.260	133	427	70	111	29	0	24	61	0	2	12	61	104	4	3	.496	.367	7
2010	WASHINGTON	.268	114	370	54	99	19	2	16	56	0	4	9	67	85	8	0	.459	.389	_1
ML To	otals	.265	663	2219	320	588	130	13	103	336	2	15	64	302	515	25	6	.475	.367	19

CAREER TRANSACTIONS

2000 — Selected by the Florida Marlins organization in the 17th round of the June Draft. 2005 — On disabled list, June 30 to September 1; included rehabilitation assignment to Jupiter, August 24 to 26, and Albuquerque, August 27 to September 1. 2006 — On disabled list, June 7 to 21; included rehabilitation assignment to Carolina, June 21. 2008 — On disabled list, April 28 to June 22; included rehabilitation assignment to Carolina, June 13 to 22. Traded to the Washington Nationals with pitcher Scott Olsen for pitcher PJ Dean and infielders Emilio Bonifacio and Jake Smolinksi, November 10. 2010 — On disabled list, August 16 to November 9. Traded to the Oakland Athletics for pitcher Henry Rodriguez and outfielder Corey Brown, December 16.

		V:	R T	THE	AMERICAN	JIFA	\GII	F			В	ALLP	ΔR	(BR	FAKI	ON	/N	
2010			J		CAREER	· LL/	100	_				ALLI	A1X1	AVG.	AB	Н	HR	RBI
AVG		н	HRF	RRI	vs. TEAM	AVG.	AB	Н	HR	RBI	AT&T Par	k		.354	48	17	<u>пк</u> 4	11
.364	22	8	2	4	Baltimore	.386	44	17	2	5	Busch Sta			.255	51	13	4	8
_	0	0	0	0	Boston	.250	16	4	0	4	Camden \			.444	27	12	0	2
.182	11	2	0	0	Chicago	.250	24	6	1	1	Chase Fie	eld		.339	62	21	3	6
.091	11	1	0	0	Cleveland	.105	19	2	0	0	Citi Field			.256	43	11	2	6
.286	7	2	0	1	Detroit	.286	7	2	0	1	Citizens E		k	.240	125	30	10	22
.300	10	3	1	1	Kansas City	.318	22	7	1	2	Comerica			.286	7	2	0	1
_	0	0	0	0	Los Angeles	_	0	0	0	0	Coors Fie			.260	50	13	1	6
_	0	0	0	0	Minnesota	.000	9	0	0	0	Dodger S			.188	48	9 13	2	6 9
_	0	0	0	0	New York Oakland	.250	12 0	0	0	0	Great Am Kauffman		n	.277	47 12	4	0	1
_	0	0	0	0	Seattle	_	0	0	0	0	Miller Par			.328	58	19	4	13
_	0	0	0	0	Tampa Bay	.254	59	15	0	8	Minute Ma			.365	52	19	5	13
_	0	0	0	0	Texas		0	0	0	0	Nationals			.264	402	106	20	50
_	0	0	0	0	Toronto	1.000	1	1	0	1	Old Yanke	e Stadi	um	.250	12	3	0	1
											Olympic S	Stadium		.200	5	1	0	0
		V	S . 1	ΤНΙ	E NATIONAL	. LEA	I GUI	Ξ			PETCO P			.119	42	5	2	5
2010					CAREER						PNC Park			.294	51	15	3	9
AVG		Н	HRE	RBI	vs. TEAM	AVG.	AB	Н	HR	RBI	Progressi			.091	11	1	0	0
.375	24	9	1	3	Arizona	.328	116	38	5	14	RFK Stad Shea Sta			.424	66 80	28 24	3 4	13 20
.192	26	5	2	5	Atlanta	.211	223	47	5	29	Sun Life S			.247	721	178	27	101
.182	11	2	0	1	Chicago	.232	82	19	4	19	Tropicana			.280	25	7	0	2
.200	20	4	0	0	Cincinnati	.284	88	25	3	12	Turner Fie			.140	107	15	2	12
.263	19	5	0	3	Colorado	.275	109	30	3	16	U.S. Cellu	ılar Field	ł	.308	13	4	1	1
.200	35 13	7 4	2	8	Florida	.215 .310	79 84	17 26	3 5	12 15	Wrigley F			.333	54	18	4	18
.150	20	3	0	0	Houston Los Angeles	.171	82	14	3	10								
.389	18	7	1	2	Milwaukee	.305	105	32	6	17		FIEL	DIN	ST	ATIS	rics	;	
.342	38	13	2	8	New York	.295	241	71	14	46	Catcher							
.242	33	8	1	7	Philadelphia	.255	231	59	15	40	YEAR	PCT.	G	PO	A E	TC	DP	PB
.400	10	4	2	2	Pittsburgh	.261	111	29	6	13	2004	.938	5	15	0 1	16		2
.158	19	3	1	3	San Diego	.182	88	16	4	14	2005	1.000	8	22	0 0	22		1
.471	17	8	1	5	San Francisco	.306	85	26	5	14	2006	1.000	2	11	1 0	12	0	1
.167	6	1	0	0	St. Louis	.202	84	17	5	9	Totals	.980	15	48	1 1	50	0	4
_	0	0	0	0	Washington	.328	198	65	13	33	Einst Das							
			MC	NI.	THLY BREA	V D O	A/NI				First Bas YEAR	e PCT.	G	РО	Α	Е	тс	DP
			IVIC	אוע		אטטי	VVIN				2006	1.000	2	5	0	0	5	0
2010					CAREER						2009	-	1	0	0	0	0	0
AVG			HR F		by MONTH	AVG.	AB	<u>H</u>		RBI	Totals	1.000	3	5	0	0	5	0
.284	0 74	0 21	0	0 13	March	.250	4 363	1 106	1 17	2 67								
.280	82	23	3 7	22	April May	.292	362	96	21	63	Outfield							
.258	93	24	4	9	June	.261	287	75	10	34	YEAR	PCT.	G	PO	Α_	E	TC	DP
.260	77	20	1	9	July	.264	455	120	21	72	2004	1.000	3	6	0	0	6	0
.250	44	11	1	3	August	.277	405	112	19	62	2005	-	1 132	0	0 5	0 7	0 218	0
	0	0	0	0	September	.234	325	76	14	34	2006 2007	.968 .987	132	206 211	5 9	3	218	0
_		0	0	0	October	.111	18	2	0	2	2007	1.000	98	166	7	0	173	0
_	0	U										1.000						
_	0	U					_				2009	.971	118			7	242	
	0	U	В	ΔTΊ	TING BREAK	(DOV	VN				2009 2010	.971 .994	118 108	233 164	2 7	-		2
2010		0	В	4 T1	TING BREAK	(DOV	VN							233	2	7	242	2
2010 AVG	. AB		B,				VN AB	Н	HR	RBI	2010	.994	108	233 164	2 7	7	242 172	2
					CAREER	AVG.		H 271 317	45	RBI 142 194	2010	.994	108	233 164	2 7	7	242 172	2

.275 626 172

.267

.258

.317 63 20

.239

.261 1593 416

.275 1202 331

.264 1673 442

598

46

29 7

257

154

11 2 10

546 146

.253 1017

70 240

57 195

46 141

32 90

71 246

21 221

5 61

3

0

Night

Pre-ASG

Post-ASG

vs. LHP

vs. RHP

Bases Loaded

Designated Hitter .241

Pinch Hitter

73 10 41

0

0

2

2

0

.259 135 35 8 22 Day

.272 235 64 8 34

.281 281 79 15 46

.225 89 20 1 10

.277 94 26 6 15

.264 276

.263 99 26 3 39 RISP

.364 11 4 1 13

.400 5 2

.222 9

WILLINGHAM'S CAREER HIGHS

Hits: 5, July 1, 2007 vs. Atlanta; 4 (five times), last: August 25, 2009 at Chicago (NL)

Home Runs: 2 (nine times), August 25, 2009 at Chicago (NL); July 27, 2009 at Milwaukee; July 11, 2009 at Houston, May 31, 2009 at Philadelphia; May 10, 2009 at Arizona; June 30, 2008 vs. Washington; August 23, 2007 at St. Louis; July 30, 2006 at Philadelphia, April 4, 2006 at Houston

Runs Batted In: 8, July 27, 2009 at Milwaukee; 6, August 25, 2009 at Chicago (NL); 6, August 23, 2007 at St. Louis; 5 (three times), last: April 11, 2010 at New York (NL)

Stolen Bases: 2 (twice), last: April 15, 2008 vs. Atlanta

Hitting Streak: 12, April 12 to 24, 2008

Hitless Streak (At Bats): 14 (five times), last: July 16 to 21, 2009

Grand Slams: 5, April 11, 2010 at New York-NL (Johan Santana); July 27, 2009 at Milwaukee (Jeff Suppan, Mark DiFelice); August 23, 2007 at St. Louis (Anthony Reyes); August 11, 2007 at New York-NL (Guillermo Mota).

Pinch-Hit Home Runs: 2, April 16, 2009 vs. Philadelphia (Chad Durbin); August 1, 2006 vs. New York-NL (Billy Wagner).

Inside-The-Park Home Runs: None.

Game Ending Home Runs: 4, May 23, 2010 vs. Baltimore (Cla Meredith); June 30, 2008 vs. Washington (Jon Rauch); May 10, 2007 vs. Los Angeles-NL (Derek Lowe); August 1, 2006 vs. New York-NL (Billy Wagner).

Lead Off Home Runs: None.

MICHAEL WUERTZ

48

RIGHT-HANDED PITCHER

Height/Weight: 6-3 / 212 Bats/Throws: Right / Right Birthdate: December 15, 1978 Opening Day Age: 32 Birthplace/Resides: Austin, Minnesota / Scottsdale, Arizona

Major League Service: 5 years, 139 days

Obtained: Acquired from the Chicago Cubs for outfielder Richie Rob-

nett and infielder Justin Sellers, February 2, 2009

Contract Status: Second year of a two-year contract through 2011 with

a club option for 2012.



CAREER HIGHLIGHTS

Spent the first 11 seasons of his professional career with the Chicago Cubs organization before he was dealt to Oakland prior to the start of Spring Training in 2009...has a 3.19 ERA and 10 saves in 122 games over two seasons with the A's after compiling a 3.57 ERA with one save in 265 games in five seasons with the Cubs...led American League relievers and tied for second in the majors with a career-high 102 strikeouts in 2009...made his major league debut with Chicago in 2004 and spent all or parts of five seasons from 2004-08 in the Cubs bullpen...his 265 relief appearances for Chicago ranked eighth-most in franchise history prior to the trade...allowed just five of 38 inherited runners to score in 2007, the second-best rate of success in the National League (13.2%)...appeared in a team-leading 75 games with the Cubs in 2005.

2010 HIGHLIGHTS

Was 2-3 with a career-high six saves and a 4.31 ERA in 48 relief appearances with the A's...that was a drop of 26 games from 2009 as he spent the first month of the season on the disabled list with right shoulder tendinitis...tossed just 39.2 innings, which were his fewest since his rookie season of 2004 (29.0)...his ERA was the second highest of his career as were his opponents batting average (.240), on-base percentage (.335) and slugging percentage (.411)...matched his career-high in losses...struck out 40 batters in 39.2 innings, the sixth time in his seven seasons he finished with more strikeouts than innings pitched...now has 412 career strikeouts in 380.2 innings, an average of 9.74 per nine innings... has 10 saves in two seasons with the A's after recording just one save over his first five seasons with the Cubs...allowed just 3-of-26 (11.5%) inherited runners to score, which was the lowest percentage among American League relievers with 25 or more inherited runners...has allowed just 11-of-66 (16.7%) inherited runners to score in his two seasons with Oakland...first batters faced were 9-for-42 (.214) with five walks...converted all six of his save opportunities and has a streak of seven consecutive saves without a blown save...his opponents average included a .227 (22-for-97) mark against right-handed hitters, .265 (13-for-49) against left-handers...yielded a .182 average with runners in scoring position and has held the opposition to a .171 (21 for 123) average with RISP in his two seasons with the A's...had a 5.60 ERA and .290 opponents average in 24 appearances before the All-Star Break, a 3.27 ERA, .195 opponents average and five of his six saves after the break...now has a 4.14 ERA (91 er in 198.0 ip) in his career before the break and a 2.71 ERA (55 er in 182.2 ip) after the break...compiled an 8.64 ERA in 11 outings on no days rest, a 3.16 ERA in his other 37 appearances...recorded all six of his saves in Oakland, where he had a 3.57 ERA and .192 opponents batting average...had a 5.29 ERA and .294 opponents average on the road...posted a 3.44 ERA during the day, a 5.06 ERA at night...did not allow a run in two appearances against the Angels and has not allowed a run while striking out 20 in 9.2 innings over nine career appearances against Los Angeles...tossed 1.0 inning or fewer in 44 of his 48 outings...his season-high for innings pitched was 1.1 on four occasions.

OAKLAND: Appeared in just two games during Spring Training (March 21 and 25) and was placed on the 15-day disabled list April 3, retroactive to March 26, with right shoulder tendinitis...it was his first career stint on the DL...began a rehab assignment with Triple-A Sacramento April 16...was transferred to Single-A Stockton April 25...did not allow a run in six rehab appearances overall (7.2 ip, 7 h, 3 bb, 6 so) and was reinstated from the DL May 3...also did not yield a run over his first four outings with the A's (3.2 ip) to extend his scoreless streak to a career-high 17.0 innings dating back to Sept. 5, 2009... the streak ended May 19 against Detroit when he allowed two runs in the seventh inning...was credited with wins May 23 against San Francisco and May 27 at Baltimore to extend his winning streak to seven

games dating back to May 8, 2009...the winning streak is a career-high and tied for fourth longest in Oakland history by a reliever...allowed an inherited runner to score in the game against the Orioles but stranded each of his 17 inherited runners over his final 40 games...his winning streak came to an end June 21 against Cincinnati when he allowed two runs in the 10th inning of a 6-4 A's loss...two of his three losses came in extra inning games...had a 7.71 ERA and .327 opponents batting average in 16 games following the loss to the Reds...then compiled a 2.89 ERA and .196 opponents average over his final 32 appearances...posted five of his six saves over a nine-game stretch from July 21 to Aug. 17... had lowered his season ERA to 4.03 at that point but then logged a 5.06 ERA over his final 12 appearances...his last outing was Sept. 25, as he did not pitch in the final eight games.

CAREER

2009—Was one of the top set-up men in the American League as he went 6-1 with four saves and a 2.63 ERA in a team-leading 74 appearances for the A's...led American League relievers and tied for second in the majors with a career-high 102 strikeouts (Broxton, LAD 114)...that was the sixth-highest strikeout total by a reliever in Oakland history...joins Rollie Fingers (1972-73, 75-76) and Dennis Eckersley (1987) as the only Oakland relievers to fan 100 in a season...tossed 78.2 innings for an average of 11.67 strikeouts per nine innings...that was the second-highest mark by a reliever in Oakland history to Octavio Dotel, who had a 12.79 average in 2004...in addition to strikeouts, he also had a career-high in innings pitched and matched his best in wins...his ERA and .188 opponents batting average were career lows...his appearances fell one short of his career-high of 75 in 2005...tied for fourth among AL relievers in games, ranked fifth in opponents batting average, tied for fifth in wild pitches (5), sixth in opponents on-base percentage (.248), percent of inherited runners scored (20.0%) and strikeout to walk ratio (4.43), and tied for eighth in innings pitched and wins...first batters faced hit .145, which was sixth lowest in the AL...his 25 first-batter strikeouts ranked second in the AL and were the most by an A's reliever since 1974...his opponents batting average broke down to .183 against left-handed hitters and .193 against right-handers...allowed a .165 average with runners in scoring position...posted a 1.45 ERA and .161 opponents batting average over his first 17 games through May 13, a 4.88 ERA and .246 opponents average over his next 31 games through July 30 and a 0.94 ERA and .135 opponents average over his final 26 games...first batters faced were hitting .250 at the All-Star Break but they went 0 for 29 with four walks and 14 strikeouts after the break...did not allow any of his first 10 inherited runners to score through May 19 or any of his final 10 inherited runners to score, beginning Aug. 23...did not allow a run in 31 of his 34 outings in Oakland for a 0.98 ERA and .125 opponents batting average...had a 4.07 ERA and .237 opponents average in 40 games on the road...yielded a .216 opponents average over his first 15 pitches in a game and .111 after that...compiled a 5.57 ERA and .263 opponents average in 21 day games and a 1.56 ERA and .158 opponents average in 53 games at night...did not allow a run over his first seven games and 7.0 innings as an Athletic...converted the save in consecutive outings April 30 at Texas and May 2 at Seattle...had just one save over the first 276 games of his career...retired 19 consecutive batters from April 30 to May 13...made the 300th appearance of his career June 27 against Colorado...struck out two or more batters in seven consecutive games from July 5 to 21...the streak matched the longest by a reliever in Oakland history (eighth time, last: Huston Street from Aug. 21-Sept. 5, 2007)...fanned 19 in 9.0 innings over that stretch...that was part of a 15-game stretch from June 20 to July 29 where he struck out 36 of the 77 batters he faced in 18.2 innings (17.36 per nine innings)... did not allow a run over his final 11 outings and 13.1 innings, beginning Sept. 5...opponents were 3 for 42 (.071) with four walks over that span...matched his career-high with five strikeouts in 1.2 innings Sept. 25 at Los Angeles (AL).

2008—Split the campaign between the Cubs and Triple-A Iowa, compiling a 1-1 record and a 3.63 ERA in 45 big league outings...allowed a .267 opponents batting average, including .230 by left-handed hitters and .288 by right-handers...yielded three of his four home runs to lefties...stranded 28 of 40 inherited runners...produced a 2.96 ERA in 21 games at Wrigley Field, compared to a 4.43 ERA in 24 road contests...hurled a season-high 3.0 innings of relief May 13 vs. San Diego...finished May with a 1.35 ERA and a .200 batting average against in 10 outings...recorded a 1.37 ERA in 25 appearances for Chicago from April 26-July 3...was optioned to Iowa July 11...recalled once rosters expanded Sept. 1...recorded a 4.05 ERA in eight games to end the season...with Iowa, had a 0-1 mark with four saves and a 3.60 ERA in 17 appearances after being optioned July 11...hurled a minor-league, season-high 3.0 innings of hitless relief July 30 against Colorado Springs, fanning seven...converted three-straight save opportunities Aug. 15-22, tossing 3.1 hitless innings, while fanning three...held opponents scoreless in eight of his last nine outings with Iowa, compiling a 0.90 ERA with 14 punchouts.

2007—Was second on the Cubs with 73 relief appearances behind Bob Howry (78)...posted a 3.48 ERA with a 2-3 record...stranded 33 of 38 inherited runners, the second-best rate of success in the National League (86.8%)...teammate Carlos Marmol led the NL with an 87.8% success rate...posted a 2.48 road ERA compared to a 4.15 ERA at Wrigley Field...lasted at least 2.0 innings on nine occasions, including a season-high 2.1 innings Aug. 31 against the Astros...limited hitters to a .210 batting average with runners on base...had a season-opening, 11.0-inning scoreless streak snapped April 25 vs. Milwaukee... allowed his first inherited runner to score July 17 vs. San Francisco, snapping a streak of 20 runners stranded to begin the season...pitched 1.2 shutout innings in two post-season appearances for the Cubs in the NLDS against Arizona, with a walk and two strikeouts.

2006—Posted a 2.66 ERA in 41 relief appearances and finished the season with a 3-1 record...appeared in 30 games for Triple-A Iowa and was 6-0 with 10 saves and a 1.73 ERA...stranded 21 of 37 inherited runners and retired 28 of 41 first batters faced with Chicago...started the season with a 6.75 ERA in three appearances for the Cubs before being optioned to Iowa April 15...also had a one-game stint from May 21-27...was recalled to the big league club July 23 and remained there through the end of the season... recorded a 1.95 ERA in 37 outings after his final promotion...tossed 11.1-consecutive scoreless innings from Aug. 18-Sept. 2...ended the season with a 0.87 ERA in his final 10 games (Sept. 9-30)...his 1.73 ERA at Iowa led all I-Cubs relievers...went 1-0 with two saves and a 1.23 ERA in 10 relief appearances for Iowa before being called up May 21.

2005—Spent his first full season with the Cubs, going 6-2 with a 3.81 ERA in a team-leading 75 relief appearances...held opponents to a .219 batting average...retired the first batter he faced in 54 of his outings...stranded 36 of 50 (72.0%) inherited runners...worked more than 1.0 inning in 20 of his appearances, including a season-high 3.0-inning stint Aug. 31 against Los Angeles (NL)...had a season-high 7.0 scoreless-inning streak, Aug. 29-Sept. 5...allowed three hits and struck out 13 batters in the four-game span.

2004—Had four stints on the Cubs roster (April 2-30, May 20-June 4, June 27-July 11 and Sept. 6 through the end of the season), going 1-0 with one save and a 4.34 ERA in 31 games...made his major league debut Opening Day, April 5 at Cincinnati, retiring all three batters he faced...earned a hold in the 7-4 Cub win, striking out Jason LaRue and Ryan Freel before inducing a groundout from Juan Castro... struck out 30 batters in 29.0 innings, a ratio of 9.3 strikeouts per nine innings...was unscored upon in 23 of his 31 games, including a 14.0-scoreless inning streak June 2-Sept. 26.

2003—After beginning his career as a starter, he saw action both as a starter (16 starts) and as a reliever (27 appearances) for Triple-A Iowa...threw 124.0 innings, going 3-9 with his first professional save and a 4.57 ERA...in his starts, he went 2-9 with a 5.40 ERA...as a reliever, he posted a 2.77 ERA in 39.0 innings...earned his first save July 29 against Omaha, working 2.0 innings.

2002—Spent most of the campaign in Triple-A Iowa's starting rotation, going 9-5 with a 5.55 ERA... struck out 131 batters, the fifth-highest total in the Pacific Coast League...made his first professional relief appearance May 30 at Oklahoma – and picked up the win (11-1) by allowing one run in 6.0 innings...struck out a season-high 10 batters in a 4.0-inning stint July 29 against Omaha.

2001—Spent the season at Double-A West Tenn, going 4-9 with a 3.99 ERA in 27 starts...was fifth in the Southern League in strikeouts (135) and tied for fifth in starts...threw a 7.0-inning complete-game two-hit shutout May 16 at Greenville...struck out eight in the 3-0 win.

2000—Went 12-7 with a 3.78 ERA in 28 starts for Single-A Daytona...tied for the Florida State League lead in starts, tied for second in wins and complete games (3), ranked third in innings pitched (171.1) and fifth in strikeouts (142)...fanned a season-high 11 batters July 18 at Sarasota.

1999—Tied for the Midwest League lead in starts (28) at Single-A Lansing, going 11-12 with a 4.80 ERA...struck out a season-high 12 batters June 18 against Clinton.

1998—Began his pro career at Single-A Williamsport, where he went 7-5 with a 3.44 ERA.

PERSONAL/MISCELLANEOUS

Michael James Wuertz was originally signed by Cubs scout Mark Servais...is married, Megan, and has one child, Braxton...is a 1997 graduate of Austin (MN) High School.

					L	IFE'	TIM	E PI	ТСН	ING F	REC	ORD)							
Year	Club	W	L	ERA	G	GS	CG	SHO	sv	IP	Н	R	ER	HR	НВ	ВВ	IBB	SO	WP	вк
1998	Williamsport	7	5	3.44	14	14	1	0	0	86.1	79	36	33	4	0	19	0	59	1	2
1999	Lansing	11	12	4.80	28	28	1	0	0	161.1	191	104	86	11	1	44	0	127	11	0
2000	Daytona	12	7	3.78	28	28	3	2	0	171.1	166	79	72	15	3	64	1	142	7	1
2001	West Tenn	4	9	3.99	27	27	1	1	0	160.0	160	80	71	20	6	58	2	135	10	0
2002	Iowa	9	5	5.55	28	27	0	0	0	154.0	185	109	95	24	4	69	3	131	11	0
2003	lowa	3	9	4.57	43	16	0	0	1	124.0	140	70	63	16	5	35	8	92	2	0
2004	CHICAGO (NL)	1	0	4.34	31	0	0	0	1	29.0	22	14	14	4	0	17	1	30	2	1
	lowa	1	1	2.42	37	0	0	0	19	44.2	30	13	12	4	0	15	2	59	0	0
2005	CHICAGO (NL)	6	2	3.81	75	0	0	0	0	75.2	60	36	32	6	0	40	7	89	7	0
2006	CHICAGO (NL)	3	1	2.66	41	0	0	0	0	40.2	35	14	12	5	1	16	2	42	1	0
	Iowa	6	0	1.73	30	0	0	0	10	41.2	30	10	8	2	1	9	0	67	3	0
2007	CHICAGO (NL)	2	3	3.48	73	0	0	0	0	72.1	64	30	28	8	0	35	6	79	6	0
2008	CHICAGO (NL)	1	1	3.63	45	0	0	0	0	44.2	44	23	18	4	0	20	2	30	2	0
	Iowa	0	1	3.60	17	0	0	0	4	20.0	13	8	8	2	0	14	2	29	4	0
2009	OAKLAND	6	1	2.63	74	0	0	0	4	78.2	52	25	23	6	0	23	1	102	6	0
2010	Sacramento	0	0	0.00	4	3	0	0	0	4.2	4	0	0	0	1	3	0	3	0	0
	Stockton	0	0	0.00	2	2	0	0	0	3.0	3	0	0	0	0	0	0	3	0	0
	OAKLAND	2	3	4.31	48	0	0	0	6	39.2	35	21	19	6	0	21	5	40	6	0
AL To		8	4	3.19	122	0	0	0	10	118.1	87	46	42	12	0	44	6	142	12	0
NL To		13	7	3.57	265	0	0	0	1	262.1	225	117	104	27	1	128	18	270	18	1
ML To	otals	21	11	3.45	387	0	0	0	11	380.2	312	163	146	39	1	172	24	412	30	1

CAREER TRANSACTIONS

1997 — Selected by the Chicago Cubs organization in the 11th round of the June draft. 2009 — Traded to the Oakland Athletics for outfielder Richie Robnett and infielder Justin Sellers, February 2. 2010 — On disabled list, March 26 to May 2; included rehabilitation assignments to Sacramento, April 16 to 24, and Stockton, April 25 to May 2.

						DIV	ISION	SER	IES RI	ECO	RD								
Year	Club/Opp.	W	L	ERA	G	GS	CG SH	o sv	IP	Н	R	ER	HR	НВ	ВВ	IBB	so	WP	BK
2007	CHLvs ARI	0	0	0.00	2	0	0	0 0	12	0	0	0	0	0	1	0	2	1	0

			٧	S.	TH	E A	MERICA	N LE	ΑG	UE				
2010 ERA	w	1	s	G	ΙP	ER	CAREER vs. TEAM	ERA	w	L	S	G	IP	ER
6.00	1	0	0	4	3.0	2	Baltimore	3.86	1	0	0	8	7.0	3
6.75	0	0	1	5	4.0	3	Boston	6.10	0	0	1	12	10.1	7
0.00	0	0	1	2	2.0	0	Chicago	2.70	1	1	2	14	13.1	4
0.00	0	0	0	2	1.2	0	Cleveland	1.42	0	0	1	6	6.1	1
10.80	0	0	0	2	1.2	2	Detroit	6.75	0	0	0	6	6.2	5
0.00	0	0	1	4	4.1	0	Kansas City	0.00	0	0	1	8	8.1	0
0.00	0	0	0	2	1.1	0	Los Angeles	0.00	1	0	0	9	9.2	0
0.00	0	0	1	5	3.1	0	Minnesota	1.17	0	0	2	10	7.2	1
9.00	0	0	0	3	3.0	3	New York	12.27	0	0	0	8	7.1	10
_	0	0	0	0	0.0	0	Oakland	_	0	0	0	0	0.0	0
_	0	0	0	0	0.0	0	Seattle	1.04	0	0	1	8	8.2	1
0.00	0	0	0	2	1.1	0	Tampa Bay	1.69	1	0	0	10	10.2	2
3.52	0	2	1	8	7.2	3	Texas	3.50	1	3	2	19	18.0	7
16.20	0	0	1	2	1.2	3	Toronto	2.70	1	0	1	9	10.0	3

			١,	/5.	Ші	ΕI	IANOITAN	L LE#	٩G	UE				
2010							CAREER							
ERA	W	L	S	G	ΙP	ER	vs. TEAM	ERA	W	L	S	G	ΙP	ER
_	0	0	0	0	0.0	0	Arizona	4.38	0	0	0	14	12.1	6
_	0	0	0	0	0.0	0	Atlanta	2.38	0	0	0	11	11.1	3
27.00	0	0	0	1	0.1	1	Chicago	27.00	0	0	0	1	0.1	1
13.50	0	1	0	2	1.1	2	Cincinnati	8.89	1	2	0	31	26.1	26
_	0	0	0	0	0.0	0	Colorado	3.29	1	0	0	15	13.2	5
_	0	0	0	0	0.0	0	Florida	11.88	0	0	0	8	8.1	11
_	0	0	0	0	0.0	0	Houston	4.21	2	1	0	27	25.2	12
_	0	0	0	0	0.0	0	Los Angeles	1.32	1	0	0	11	13.2	2
_	0	0	0	0	0.0	0	Milwaukee	3.51	0	0	0	30	25.2	10
_	0	0	0	0	0.0	0	New York	1.00	0	1	0	9	9.0	1
_	0	0	0	0	0.0	0	Philadelphia	2.45	1	0	0	12	14.2	4
0.00	0	0	0	1	1.0	0	Pittsburgh	2.62	4	2	0	33	34.1	10
	0	0	0	1	0.0	0	St. Louis	0.95	1	0	0	26	28.1	3
_	0	0	0	0	0.0	0	San Diego	1.42	2	0	0	10	12.2	2
0.00	1	0	0	2	2.0	0	San Francisco	4.66	2	1	0	12	9.2	5
_	0	0	0	0	0.0	0	Washington	0.84	0	0	0	10	10.2	1

				N	ION	TH	ILY BREA	KDO	1W	N.				
2010							CAREER							
ERA	W	L	S	G	ΙP	ER	by MONTH	ERA	W	L	S	G	ΙP	ER
_	0	0	0	0	0.0	0	April	4.24	2	3	1	66	63.2	30
4.50	2	0	0	9	8.0	4	May	3.99	7	3	1	61	58.2	26
9.00	0	1	1	10	6.0	6	June	3.76	3	1	1	61	55.0	23
2.89	0	1	2	12	9.1	3	July	4.77	2	1	4	58	54.2	29
3.00	0	0	3	9	9.0	3	August	2.58	2	1	3	60	69.2	20
3.68	0	1	0	8	7.1	3	September	2.17	5	2	1	76	74.2	18
_	0	0	0	0	0.0	0	October	0.00	0	0	0	5	4.1	0

				P	ITC	HII	NG BREAK	(DO	W	N			
2010 ERA	W	L	s	G	IP	ER	CAREER by CATEGORY	ERA	W	L	S G	IP	ER
3.57	1	2	6	26	22.2	9	Home	3.16	10	5	9 191	199.1	70
5.29	1	1	0	22	17.0	10	Road	3.77	11	6	2 196	181.1	76
3.44	1	1	5	22	18.1	7	Day	3.62	9	3	8 177	181.2	73
5.06	1	2	1	26	21.1	12	Night	3.30	12	8	3 210	199.0	73
5.60	2	1	1	24	17.2	11	Pre-ASG	4.14	13	7	4 210	198.0	91
3.27	0	2	5	24	22.0	8	Post-ASG	2.71	8	4	7 177	182.2	55
_	0	0	0	0	0.0	0	Starter	_	0	0	0 0	0.0	0
4.31	2	3	6	48	39.2	19	Reliever	3.45	21	11	11 387	380.2 1	146

	ERA	W	L	s	G	ΙP	ER
Angel Stadium	0.00	1	0	0	5	5.2	0
AT&T Park	1.69	1	0	0	5	5.1	1
Ballpark in Arlington	5.23	0	2	1	12	10.1	6
Busch Stadium	1.13	0	0	0	8	8.0	1
Busch Stadium I	3.38	0	0	0	6	5.1	2
Camden Yards	4.50	1	0	0	5	4.0	2
Chase Field	3.86	0	0	0	6	4.2	2
Citizens Bank Park	3.68	1	0	0	7	7.1	3
Comerica Park	5.40	0	0	0	2	1.2	1
Coors Field	8.10	0	0	0	5	3.1	3
Dodger Stadium	3.18	1	0	0	5	5.2	2
Fenway Park	13.50	0	0	0	5	4.2	7
Great American Ball Park	4.15	0	0	0	12	8.2	4
Kauffman Stadium	0.00	0	0	0	4	4.0	0
Metrodome	0.00	0	0	0	1	1.0	0
Miller Park	4.63	0	0	0	16	11.2	6
Minute Maid Park	6.75	0	1	0	13	10.2	8
Nationals Park	0.00	0	0	0	2	1.2	0
Oakland Coliseum	1.97	3	2	8	60	59.1	13
Old Yankee Stadium	10.80	0	0	0	2	1.2	2
PETCO Park	0.00	2	0	0	5	4.2	0
PNC Park	3.31	2	2	0	16	16.1	6
Progressive Field	2.08	0	0	0	4	4.1	1
RFK Stadium	0.00	0	0	0	4	5.1	0
Rogers Centre	0.00	0	0	0	3	3.1	0
Safeco Field	0.00	0	0	1	3	3.0	0
Shea Stadium	1.29	0	1	0	7	7.0	1
Sun Life Stadium	11.25	0	0	0	4	4.0	5
Target Field	0.00	0	0	0	3	2.0	0
Tropicana Field	2.84	1	0	0	6	6.1	2
Turner Field	2.00	0	0	0	9	9.0	2
U.S. Cellular Field	1.23	1	0	0	7	7.1	1
Wrigley Field	3.72	7	3	1		140.1	58
Yankee Stadium	21.00	0	0	0	3	3.0	7

BALLPARK BREAKDOWN

	FIELD	ING	STA	TIST	ICS	3	
Pitcher							
Year	Pct.	G	PO	Α	Ε	TC	DP
2004	1.000	31	0	4	0	4	0
2005	1.000	75	2	7	0	9	2
2006	.833	41	2	3	1	6	0
2007	1.000	73	2	9	0	11	0
2008	.917	45	5	6	1	12	0
2009	1.000	74	4	7	0	11	0
2010	1.000	48	4	5	0	9	0
Totals	.968	387	19	41	2	62	2

WUERTZ' CAREER HIGHS

Low Hit Complete Game: None

Innings Pitched: 3.0 (twice), last: May 13, 2008 vs.

San Diego

Strikeouts: 5 (twice), last: September 25, 2009 at

Los Angeles (AL)

Longest Winning Streak: 7, May 8, 2009 to May

27, 2010

Longest Losing Streak: 3, June 21, 2010 to pres-

ent

Longest Scoreless Streak: 17.0, September 5,

2009 to May 13, 2010

BRAD ZIEGLER

31

RIGHT-HANDED PITCHER

Height/Weight: 6-4 / 207
Birthdate: October 10, 1979
Birthplace/Resides: Pratt, Kansas / Springfield, Missouri

Major League Service: 2 years, 122 days

Obtained: Signed as a free agent to a minor league contract, June 18,

2004

Contract Status: First year of a one-year contract through 2011.



CAREER HIGHLIGHTS

Has a 2.51 ERA and 18 saves in 180 relief appearances over three seasons with the A's...pitched for the United States in the 2009 World Baseball Classic...made his Major League debut in 2008 and started his career with a 39.0-inning scoreless streak, which is a modern ML record to start a career, an American League rookie record and the Oakland record...was named to the Topps Major League All-Rookie team and the Baseball Digest Major League Rookie All-Star team in 2008...has been the epitome of perseverance during his six-year professional career, overcoming two skull fractures (2004, 2008) and an arm injury, and undergoing a transformation to submariner...began his career as a starter and was 33-17 with a 4.05 ERA in 78 games, 73 starts, over his first four years as a professional...converted to reliever in 2007 and was 14-3 with 10 saves and a 1.93 ERA in 69 minor league appearances from 2007-08...was originally drafted by Philadelphia in the 20th round of the 2003 draft but was released prior to the 2004 season and pitched in an independent league before signing with the A's organization June 18, 2004...was named to the Texas League Postseason All-Star team in 2006 after ranking second in the TL in ERA (3.37).

2010 HIGHLIGHTS

Was 3-7 with a 3.26 ERA in 64 relief appearances...the losses were a career-high and tied for most among American League relievers...his .300 winning percentage ranked second lowest among AL relievers...had the highest ERA of his career and matched his career-high in wins and walks (28)...nine of the walks were intentional, which led all AL pitchers...yielded four home runs in 60.2 innings after allowing just four home runs in 133.0 innings over the first two seasons of his career...did not save a game for the first time in his three seasons...combined for a 2.19 ERA and .200 opponents batting average in 24 games in April and May, posted a 6.57 ERA and .339 opponents average in 15 games in June, and had a 2.66 ERA and .217 opponents average in 25 games over the final three months of the season...allowed a .241 opponents batting average, which broke down to .213 (35-for-164) against right-handed hitters and .317 (19-for-60) against left-handers...surrendered three of his four home runs to lefties...had 17 walks and five strikeouts against lefties, 11 walks and 36 strikeouts against righties...his career splits are .230 (101-for-440) with two home runs, 30 walks and 95 strikeouts against right-handers, .312 (82for-263) with six home runs, 48 walks and 30 strikeouts against left-handers...opponents were 5-for-28 (.179) with runners in scoring position and two outs...first batters faced were 11-for-60 (.183) with three walks...allowed 7 of 31 (22.6%) inherited runners to score...had a 1.69 ERA and .195 opponents batting average in 33 appearances in Oakland, compared to a 5.02 ERA and .288 opponents average in 31 games on the road...now has a 1.82 ERA (21 er in 103.2 ip) in 95 career outings in Oakland and a 3.30 ERA (33 er in 90.0 ip) in 85 games on the road...allowed all four of his home runs on the road, at night and before the All-Star Break...three came with runners on base...all eight of his career home runs have come at night, six have been hit on the road and six have come with runners on base...did not yield a run in four games and 5.0 innings against New York and now has not allowed a run in 10 career appearances against the Yankees (12.0 ip).

OAKLAND: Issued a career-high tying two walks in his first outing April 5 against Seattle, his first of four two-walk games...allowed two unearned runs in the ninth and was tagged with the loss...worked in each of the first three games of the season...since 1995, the only A's pitcher to appear in each of the teams first three games was Keith Foulke in 2008, but that was the year the A's opened in Japan and had five days off between games two and three...the last prior to Foulke was Bill Taylor in 1994...allowed three runs at Seattle April 13 for his second loss of the season but did not allow a run in nine of his next

10 appearances (0.87 ERA, .125 opponents average)...compiled a 1.93 ERA in 13 appearances in May, winning each of his two decisions...tossed a season-high 2.1 scoreless innings May 29 at Detroit, his second career outing over 2.0 innings (3.0 vs. Kansas City, July 30, 2008)...was charged with the blown save in back-to-back outings June 27 against Pittsburgh and June 30 at Baltimore...had appeared in 39 of the A's 79 games through the end of June but pitched in just 25 of 83 games the rest of the way... committed the first error of his career Aug. 6 against Texas, snapping a career opening 163-game error-less streak...the error came on a pickoff attempt and he followed it up with a balk to force in a run... did not pitch again until Aug. 15, but started a season best 12-game, 11.1-inning scoreless streak that day which ran through Sept. 22...the scoreless streak fueled a 1.50 ERA in August but it came to an end Sept. 22 against Chicago when he allowed two runs in the ninth inning for the blown save and loss in a 4-3 decision...took the loss in three of his final four appearances...the three-game losing streak matches the longest of his career.

CAREER

2009—Was 2-4 with seven saves and a 3.07 ERA in 69 relief appearances...allowed two home runs in 73.1 innings for an average of 0.25 per nine innings, the third lowest mark among American League relievers...led AL relievers and ranked second in the majors with 14 grounded into double plays (Affeldt, SF 18)...ranked third among AL relievers in most hits allowed (82) and had a .293 opponents batting average...that included a .265 mark against right-handed hitters and .336 against left-handers...had 10 walks and 40 strikeouts against righties and 18 walks and 14 strikeouts against lefties...opponents hit .384 with runners in scoring position...first batters were 19 for 64 (.297) with four walks and he allowed 12 of 31 (38.7%) inherited runners to score...converted 7 of 10 (70.0%) save opportunities...posted a 2.41 ERA in 37 appearances in Oakland and had a 3.90 ERA in 32 outings on the road...had a 4.44 ERA and .354 opponents batting average in 22 day games and a 2.39 ERA and .260 opponents average in 47 games at night...compiled a 1.86 ERA in interleague play...the opponents number four hitter was 3 for 31 (.097) off him...did not commit an error in 23 total chances, which were the second most chances among AL relievers with no errors...pitched for the United States in the World Baseball Classic and posted an 8.10 ERA (3.1 ip, 8 h, 3 r, 3 er, 1 bb, 1 hr, 1 hb) in four appearances...began the season as the A's closer and converted 4 of 5 save opportunities over his first nine games while compiling a 1.59 ERA...then allowed six runs on 10 hits in 3.0 innings over a three-game stretch from May 7 to 15... picked up his fifth save of the season May 20 at Tampa Bay but would have just one ninth inning save opportunity over his final 55 games...compiled a 1.03 ERA and a .234 opponents batting average over a 25-game stretch from June 20 to Aug. 21...opponents were batting .559 with runners in scoring position over his first 26 games and he had allowed 8 of 10 inherited runners to score...then yielded a .095 average with RISP and allowed just 1 of 14 inherited runners to score from June 20 to Aug. 21...had a season best 11.1-inning scoreless streak from June 20 to July 12...struck out a career-high four batters in 2.0 scoreless innings June 22 against San Francisco for his sixth save of the season...made his 100th career appearance Aug. 28 at Los Angeles but allowed a career-high four runs on a career-high five hits in 0.2 innings for the blown save and loss...finished the season with a 2.20 ERA over his final 16 games, beginning Aug. 29.

2008—Began his career with a 39.0 inning scoreless streak, which set three records and tied another...it set the modern (since 1900) Major League record to start a career (previously 25.0 by George McQuillan in 1907, PHI-N), the American League record for a rookie (37.0 by Hank Thormahlen in 1918, NYY), and the Oakland record (37.0 by Mike Torrez in 1976)...it tied the modern ML record for the longest single season streak by a reliever (39.0 by Al Benton in 1949, CLE)...the streak tied Christy Mathewson (NYG, 1901) for the second longest streak by an ML rookie and fell two innings short of the record of 41.0 set by Grover Alexander (PHI-N, 1911)...it equaled the longest by an AL pitcher in the designated hitter era (since 1973), matching Kenny Rogers' 39.0 inning streak with Texas in 1995...it was the third longest in Athletics history (53.0, Jack Coombs in 1910; 43.2, Rube Waddell in 1905)...had his ERA under 1.00 until his final outing of the season and finished the year with a 1.06 ERA, which was the lowest among all ML relievers (min. 50 ip)...using the 50 inning minimum, his ERA was sixth lowest in AL history since the earned run became an official stat in 1913...it was second lowest by an Athletic to Dennis Eckersley's 0.61 in 1990...compiled a 3-0 record in 47 games and converted 11 of 13 (84.6%) save opportunities and was named to the Topps Major League All-Rookie team and the Baseball Digest Major League Rookie All-Star team...led ML rookies in saves...took over as closer Aug. 8 and his 11 saves thereafter tied for third most in the AL during that final seven week period...opponents grounded into 20 double plays, which tied Texas' Josh Rupe for the lead among ML relievers...those were the

most GIDP by an A's reliever since the statistic was tracked beginning in 1974...topped the previous mark of 17 by Jim Todd in 1975...averaged 3.02 GIDP per nine innings, which is the highest mark by any ML pitcher with 30 or more innings since 1974...allowed just two home runs in 59.2 innings for an average of 0.30 per nine innings, which ranked seventh lowest among AL relievers...struck out just 30 batters for an average of 4.53 per nine innings, which was fifth lowest among AL relievers...allowed a .236 opponents batting average, which included a .198 mark against right-handed hitters and .280 against left-handers...opponents hit .290 with the bases empty and .174 with runners on base...including .116 with runners in scoring position...first batters faced hit .250 and he allowed 5 of 22 (22.7%) inherited runners to score...did not allow a run in 41 of his 47 outings...began the season at Triple-A Sacramento and was selected by Oakland May 30...made his Major League debut the next day at Texas, allowed a RBI single to the only batter he faced (Kinsler) and then picked him off for his first ML out... according to Retrosheet, he became the 13th pitcher since 1956 to record his first ML out on a pickoff... is the second Athletic (Mike Norris April 10, 1975 against Chicago)...recorded his first ML win June 8 against Los Angeles when he tossed 1.2 scoreless innings...retired 19 consecutive batters from June 20 to July 7...tossed a career high 3.0 innings July 30 against Kansas City...recorded his first save Aug. 8 at Detroit by tossing 2.0 scoreless innings...posted a 2.55 ERA in 20 outings after taking over as closer Aug. 8...extended his scoreless streak to 39.0 innings with a scoreless eighth inning Aug. 14 against Tampa Bay but then allowed a RBI double to B.J. Upton in the ninth inning to end the streak... the double was the first extra base hit he allowed in his career and the 122-at bat streak without an extra base hit to start his career was the longest such streak since Cisco Carlos had a 145-at bat streak for the White Sox from 1967-68...converted each of his first nine save opportunities before he was charged with his first blown save Sept. 17 against Los Angeles...allowed a two-run home run to Mark Teixeira in the ninth inning to snap a career opening 41-game, 54.0-inning, 204-batter faced homerless streak... it was his first home run allowed as a professional since Sept. 3, 2006 against Frisco while pitching for Double-A Midland, snapping a streak of 110 games, 156.2 innings and 610 batters faced without home run in both the majors and minors...went 2-0 with a 0.37 ERA in 19 appearances with Sacramento and converted 8 of 10 (80.0%) save opportunities...did not allow a home run in 24.1 innings and struck out 20 while walking just four...allowed a .174 opponents batting average, which included a .118 mark against right-handed hitters and .257 against lefties.

2007—Pitched exclusively in relief for the first time since joining the Athletics organization and combined for a 12-3 record, two saves and a 2.41 ERA in 50 appearances with Double-A Midland and Triple-A Sacramento...did not allow a home run in 78.1 innings...the 12 wins led the A's farm system... walked 18 and struck out 62 for a strikeout to walk ratio of 3.4...allowed a .227 batting average, including .174 against right-handed hitters and .324 against left-handers...opponents hit .208 with runners in scoring position...allowed 8 of 28 (28.6%) inherited runners to score and converted 2 of 4 (50.0%) save opportunities...began the year at Midland and went 4-0 with a 1.14 ERA and one save in 15 appearances...was transferred to Sacramento May 25 and was 8-3 with a 2.96 ERA and one save in 35 appearances...tied for second on the River Cats pitching staff in wins...recorded his first professional save May 3 against Corpus Christi (2.0 ip, 3 h, 2 r, 1 er, 1 so)...did not allow a run in 20 of his final 26 outings with Sacramento and compiled a 1.47 ERA over that stretch...went 1-1 with two saves and a 2.45 ERA in five postseason appearances for the Pacific Coast League Champion River Cats (7.1 ip, 6 h, 3 r, 2 er, 2 bb, 6 so)...sustained a mild skull fracture in January 2008 during a freak offseason workout accident.

2006—Was named to the Texas League Postseason All-Star Team after going 9-6 with a 3.37 ERA in 23 games, 22 starts at Double-A Midland...ranked second in the TL in ERA...also went 0-1 with a 6.00 ERA in four starts with Triple-A Sacramento and was a combined 9-7 with a 3.71 ERA in 27 games, 26 starts...the ERA was fourth lowest in the A's farm system...allowed a .290 opponents batting average, which included a .289 mark against right-handed hitters and .292 against left-handers...allowed 15 of his 20 home runs against righties and 12 of his round trippers were solo shots...tied for the lead among TL pitchers in double plays (5)...began the season at Midland and went 2-0 with a 1.09 ERA in four starts in April...the two wins came in his first two starts April 9 at Frisco (1 r in 7.0 ip) and April 15 at San Antonio (1 r in 6.0 ip), earning him TL Pitcher of the Week honors for the week of April 6-16...was transferred to Sacramento July 12...was sent back to Midland Aug. 10 and went 2-1 with a 3.95 ERA over his final five appearances with the RockHounds.

2005—Spent most of the season at Single-A Stockton where he was 9-7 with a 4.66 ERA in 24 games, all starts…ranked second in the California League in strikeouts (144) and led CL starters in strikeouts

per nine innings (9.19) and fewest walks per nine innings (1.28)...led the Ports in starts, innings pitched (141.0) and strikeouts...was promoted to Double-A Midland Aug. 15 and went 2-1 with a 6.86 ERA in four starts with the RockHounds...combined at both stops for an 11-8 record and a 4.94 ERA in 28 starts...led the A's farm system with 164 strikeouts and tied for fourth in wins...issued just 24 walks for a strikeout to walk ratio of 6.8...allowed a .291 opponents batting average, including .287 against left-handers and .294 against right-handers...went 4-1 with a 1.85 ERA over his final seven starts before his promotion to Midland...struck out a season high 10 Aug. 7 against Lake Elsinore...helped Midland to the Texas League Championship by going 1-0 with a 3.27 ERA in two postseason starts (11.0 ip, 12 h, 4 r, 4 er, 2 bb, 13 so).

2004—Was released by the Phillies organization March 28 and signed with Schaumburg of the independent Northern League...went 3-0 with a 1.50 ERA and .150 opponents batting in four starts for the Flyers...walked just one and did not allow a home run in 24.0 innings...was signed by the Oakland organization to a minor league contract June 18 and went 9-2 with a 3.90 ERA in 16 games, 15 starts, with Single-A Modesto...combined at both stops for a 12-2 record, a 3.40 ERA and a .241 opponents batting average in 20 games, 19 starts...during a California League playoff game, he was struck by a line drive above his right temple, fracturing his skull and keeping him in intensive care for six days.

2003—Was selected by the Philadelphia Phillies in the 20th round of the draft and began his professional career on the disabled list with right bicep tendinitis...was reinstated from the DL Aug. 26 and made three relief appearances for Single-A Batavia of the short season New York-Penn League...was 1-0 with a 1.50 ERA and .227 opponents batting average in three relief appearances.

PERSONAL/MISCELLANEOUS

Brad Gregory Ziegler...graduated from Odessa (MO) High School in 1998...graduated from Southwest Missouri State University in 2003...participated in the A's 2009 Holiday Caravan, which featured many public appearances around the Bay Area and a Christmas shopping event for children from the Henry Robinson Shelter in Oakland...supports members of the U.S. military and their families through his foundations "Pastime for Patriots," which was announced in May, 2010...visited with United States troops stationed near Djibouti, Africa, during a week-long autograph tour in December, 2010...supports various A's Community Fund events and initiatives...supports the Major League Baseball Players Trust...has a daughter, Kaylin Brooke.

	LIFETIME PITCHING RECORD																			
Year	Club	W	L	ERA	G	GS	CG	SHO	SV	IP	Н	R	ER	HR	НВ	ВВ	IBB	SO	WP	BK
2003	Batavia	1	0	1.50	3	0	0	0	0	6.0	5	1	1	0	0	1	0	6	0	0
2004	Schaumburg (Ind	.) 3	0	1.50	4	4	1	0	0	24.0	12	5	4	0	2	1	0	26	0	0
	Modesto	9	2	3.90	16	15	0	0	0	92.1	94	51	40	11	2	22	0	77	0	1
2005	Stockton	9	7	4.66	24	24	0	0	0	141.0	166	84	73	13	6	20	0	144	4	0
	Midland	2	1	6.86	4	4	0	0	0	21.0	27	16	16	1	3	4	0	20	1	0
2006	Midland	9	6	3.37	23	22	1	0	0	141.2	151	60	53	17	7	37	0	88	3	1
	Sacramento	0	1	6.00	4	4	0	0	0	21.0	32	17	14	3	1	5	0	11	1	0
2007	Midland	4	0	1.14	15	0	0	0	1	23.2	19	6	3	0	0	4	0	18	0	0
	Sacramento	8	3	2.96	35	0	0	0	1	54.2	46	20	18	0	2	14	0	44	0	1
2008	Sacramento	2	0	0.37	19	0	0	0	8	24.1	15	2	1	0	0	4	1	20	0	0
	OAKLAND	3	0	1.06	47	0	0	0	11	59.2	47	8	7	2	1	22	3	30	0	0
2009	OAKLAND	2	4	3.07	69	0	0	0	7	73.1	82	27	25	2	1	28	4	54	0	0
2010	OAKLAND	3	7	3.26	64	0	0	0	0	60.2	54	24	22	4	3	28	9	41	0	1
ML To	tals	8	11	2.51	180	0	0	0	18	193.2	183	59	54	8	5	78	16	125	0	1

CAREER TRANSACTIONS

2000 — Selected by the Oakland Athletics organization in the 31st round of the First-Year Player Draft, did not sign.
 2003 — Selected by the Philadelphia Phillies organization in the 20th round of the First-Year Player Draft.
 2004 — Released, March 28; signed with Schaumburg (Independent). Signed by the Oakland Athletics to a minor league contract, June 18.

				W	DRL	D E	ASEB	ALL	CLAS	SIC I	REC	OR	D						
Year	Club	W	L	ERA	G	GS	CG SH	o sv	IP	Н	R	ER	HR	НВ	ВВ	IBB	so	WP	вк
2009	United States	0	0	8 10	4	0	0	0 0	3 1	8	3	3	1	1	1	0	0	0	

			٧	S.	TH	E A	MERICA	N LE	٩G	U				
2010							CAREER							
ERA	W	L	S	G	ΙP	ER	vs. TEAM	ERA	W	L	S	G	ΙP	ER
6.00	0	0	0	4	3.0	2	Baltimore	6.00	0	0	0	7	6.0	4
4.50	0	0	0	4	4.0	2	Boston	2.08	0	0	0	11	13.0	3
3.86	0	1	0	4	4.2	2	Chicago	1.74	0	1	0	8	10.1	2
0.00	0	0	0	2	2.0	0	Cleveland	4.50	0	0	1	5	4.0	2
0.00	1	0	0	2	3.1	0	Detroit	1.00	1	0	3	13	18.0	2
27.00	0	0	0	2	0.2	2	Kansas City	3.00	0	0	0	6	6.0	2
2.57	0	2	0	7	7.0	2	Los Angeles	3.58	3	3	4	25	27.2	11
2.70	0	1	0	4	3.1	1	Minnesota	2.70	1	1	1	9	10.0	3
0.00	0	0	0	4	5.0	0	New York	0.00	0	0	0	10	12.0	0
_	0	0	0	0	0.0	0	Oakland	_	0	0	0	0	0.0	0
5.79	0	2	0	6	4.2	3	Seattle	2.70	1	2	3	19	20.0	6
0.00	0	0	0	3	3.1	0	Tampa Bay	2.70	0	1	3	11	13.1	4
4.32	1	0	0	8	8.1	4	Texas	3.15	1	0	1	21	20.0	7
0.00	1	0	0	3	2.0	0	Toronto	2.08	1	0	1	8	8.2	2

2010							CAREER							
ERA	W	L	S	G	ΙP	ER	vs. TEAM	ERA	W	L	S	G	IP	ER
_	0	0	0	0	0.0	0	Arizona	0.00	0	0	0	4	4.1	0
_	0	0	0	0	0.0	0	Atlanta	_	0	0	0	0	0.0	0
3.86	0	0	0	2	2.1	1	Chicago	3.86	0	0	0	2	2.1	1
0.00	0	0	0	2	1.0	0	Cincinnati	0.00	0	0	0	2	1.0	0
_	0	0	0	0	0.0	0	Colorado	0.00	0	0	0	2	1.2	0
_	0	0	0	0	0.0	0	Florida	0.00	0	0	0	2	1.0	0
_	0	0	0	0	0.0	0	Houston	_	0	0	0	0	0.0	0
_	0	0	0	0	0.0	0	Los Angeles	6.00	0	2	0	3	3.0	2
_	0	0	0	0	0.0	0	Milwaukee	_	0	0	0	0	0.0	0
_	0	0	0	0	0.0	0	New York	_	0	0	0	0	0.0	0
_	0	0	0	0	0.0	0	Philadelphia	_	0	0	0	0	0.0	0
5.40	0	0	0	2	1.2	1	Pittsburgh	5.40	0	0	0	2	1.2	1

13.50 0 1 0 1

0.00

1.1

3.0

0 0 0 0 0.0

0 0 0 0 0.0

0 0 0 4

2 St. Louis

0 San Diego

0 San Francisco

0 Washington

13.50 0 1

0.00 0 0

0.00 0

0 1 1.1 2

1 8

1.0 0

7.1 0

0.0 0

0 0 1

0 0 0 0

VS. THE NATIONAL LEAGUE

				N	ION	TH	ILY BRE	<u> KDO</u>	<u>1W</u>	N				
2010 ERA	W	L	s	G	IP	ER	CAREER by MONTH	ERA	W	L	s	G	IP E	ER
2.53	0	2	0	11	10.2	3	April	2.14	0	2	4	19	21.0	5
1.93	2	0	0	13	14.0	3	May	3.65	2	1	1	25	24.2	10
6.57	0	2	0	15	12.1	9	June	2.97	2	4	1	39	39.1	13
2.45	0	0	0	8	7.1	2	July	1.21	0	0	0	32	37.1	5
1.50	1	0	0	7	6.0	1	August	2.34	2	1	6	29	34.2	9
3.48	0	3	0	10	10.1	4	September	3.21	2	3	6	33	33.2	12
_	0	0	0	0	0.0	0	October	0.00	0	0	0	3	3.0	0

				P	<u> ITC</u>	Н	NG BREAK	<u>(DO</u>	W	N_				
2009 ERA	W	L	s	G	IP	ER	CAREER by CATEGORY	ERA	W	L	s	G	IP	ER
1.69	2				32.0		Home	1.82	6	3	7	95	103.2	21
5.02	1	4	0	31	28.2	16	Road	3.30	2	8	11	85	90.0	33
2.70	1	2	0	25	23.1	7	Day	2.87	4	3	4	64	69.0	22
3.62	2	5	0	39	37.1	15	Night	2.31	4	8	14	116	124.2	32
3.43	2	4	0	41	39.1	15	Pre-ASG	2.66	4	7	6	97	101.1	30
2.95	1	3	0	23	21.1	7	Post-ASG	2.34	4	4	12	83	92.1	24
_	0	0	0	0	0.0	0	Starter	_	0	0	0	0	0.0	0
3.26	3	7	0	64	60.2	22	Reliever	2.51	8	11	18	180	193.2	54

BALLPA	KKV B	KE.	<u>AN</u>	טע	<u> </u>	N	
	ERA	W	L	S	G	IP	ER
Angel Stadium	5.93	1	3	4	12	13.2	9
AT&T Park	0.00	0	0	0	3	1.2	0
Ballpark in Arlington	4.50	0	0	0	8	6.0	3
Busch Stadium	13.50	0	1	0	1	1.1	2
Camden Yards	5.40	0	0	0	4	3.1	2
Chase Field	0.00	0	0	0	2	2.1	0
Comerica Park	0.84	1	0	3	7	10.2	1
Dodger Stadium	6.00	0	2	0	3	3.0	2
Fenway Park	3.38	0	0	0	7	8.0	3
Kauffman Stadium	9.00	0	0	0	4	2.0	2
Metrodome	4.50	0	0	1	1	2.0	1
Oakland Coliseum	1.82	6	3	7	95	103.2	21
Old Yankee Stadium	0.00	0	0	0	1	1.0	0
PETCO Park	0.00	0	0	0	1	1.0	0
Progressive Field	0.00	0	0	0	3	2.1	0
Rogers Centre	0.00	0	0	1	5	5.1	0
Safeco Field	7.20	0	1	1	4	5.0	4
Target Field	0.00	0	0	0	3	2.2	0
Tropicana Field	4.05	0	1	1	6	6.2	3
U.S. Cellular Field	0.00	0	0	0	4	4.2	0
Wrigley Field	3.86	0	0	0	2	2.1	1
Yankee Stadium	0.00	0	0	0	4	5.0	0

BALLDARK BREAKDOWN

	FIELD	ING	STA	ATIST	rics	3	
Pitcher Year	Pct.	G	РО	Α	Е	тс	DP
2008	1.000	47	0	14	0	14	2
2009	1.000	69	10	13	0	23	3
2010	.938	64	2	13	1	16	2
Totals	.981	180	12	40	1	53	7

ZIEGLER'S CAREER HIGHS

Low Hit Complete Game: None

Innings Pitched: 3.0, July 30, 2008 vs. Kansas City Strikeouts: 4, June 22, 2009 vs. San Francisco

Longest Winning Streak: 3, June 8 to September 21, 2008

Longest Losing Streak: 3 (twice), last: September 22, 2010 to present

Longest Scoreless Streak: 39.0, May 31 to August 14, 2008

NON-ROSTER PLAYERS

JOE BATEMAN

68

RIGHT-HANDED PITCHER

Height/Weight: 6-1 / 185Bats/Throws: Right / RightBirthdate: May 6, 1980Opening Day Age: 30

Birthplace/Resides: Pittsfield, Massachusetts / Morrisville, Pennsylvania

Major League Service: None

Obtained: Signed as a free agent to a minor league contract, December

7, 2010

Contract Status: First year of a one-year contract through 2011.



CAREER HIGHLIGHTS

Begins his 10th professional season in 2011 but has yet to reach the majors...is 42-27 with 54 saves and a 2.77 ERA (189 er in 614.2 ip) in 378 games, 12 starts, in his minor league career...has allowed just 28 home runs, an average of one per 22.0 innings...was originally drafted by the Giants in the 32nd round of the 2002 draft, was selected by the Brewers in the minor league Rule 5 draft following the 2007 season and spent the last two seasons in the Rays' farm system...played for league champions at Durham in 2009 and San Jose in 2005...led the Giants' farm system in ERA in 2004 (2.30).

2010 HIGHLIGHTS

Spent the entire season at Triple-A Durham, where he was 7-0 with four saves and a 1.66 ERA in a team-leading 54 appearances...the ERA was the lowest of his career...held opponents to a .206 batting average, which ranked fourth lowest among International League relievers...that included a .181 (26 for 144) mark against right-handed hitters and .233 (31 for 133) against left-handers...yielded just three home runs in 76.0 innings, an average of one per 25.3 innings...surrendered all three of his home runs to lefties...allowed a .262 batting average with the bases empty and .144 with runners on...posted a 1.16 ERA on the road and a 2.17 ERA at home...compiled a 2.03 ERA in 33 games before the All-Star Break and a 0.99 ERA with all four of his saves in 21 games after the break...had a sub-1.00 ERA in both June (0.59) and August (0.53)...logged a 0.69 ERA in the ninth inning...allowed just 1 of 23 (4.3%) inherited runners to score and converted 4 of 5 (80.0%) save opportunities...tossed at least one inning in 49 of his 54 outings and did not allow a run in 43 of his contests...was 2-1 with a 2.70 ERA in 18 relief appearances for Caracas in the Venezuelan Winter League...allowed one home run in 20.0 innings this winter.

DURHAM: Allowed his first home run of the season May 14 at Columbus...it was his first home run since July 18, 2008 at Iowa, snapping a 73-game, 104.2-inning, 444-batter homerless streak...had a nine-game, 13.1-inning scoreless streak from May 19 to June 13...the streak ended with his only blown save of the season June 14 at Gwinett...allowed a season-high four runs in 1.2 innings against Louisville July 2, his only outing where he surrendered more than two runs...also struck out a season-high four batters in that contest...had a 2.26 ERA at the conclusion of play July 23 but allowed just one earned run over his final 18 games (24.1 ip, 0.37 ERA)...picked up his fourth win of the season Aug. 8 against Indianapolis and had four wins and three saves over his final 12 contests...tossed a season-high 2.1 scoreless innings for the win Aug. 16 against Charlotte...was credited with the victory in his final outing of the regular season after tossing 1.1 scoreless innings Sept. 5 against Norfolk...that extended his winning streak to eight games dating back to Sept. 3, 2009...had a blown save and a 1.59 ERA (5.2 ip, 3 h, 1 r, 1 er, 8 so) in three postseason appearances.

CAREER

2009—Went to spring training with the Brewers but was released April 3...signed with the Rays April 29 and was assigned to Triple-A Durham...went 6-2 with four saves and a 3.02 ERA in 44 appearances, including two starts...did not allow a home run in 62.2 innings...held opponents to a .193 batting average, including .192 against right-handers and .194 against lefties...allowed a .171 average with runners in scoring position...compiled a 1.29 ERA over his first 11 games, allowed 11 runs over a five-game

stretch from June 7 to 19 (7.0 ip, 14.14 ERA), and then had a 1.73 ERA over his final 28 contests...had a nine-game, 14.1-inning scoreless streak from July 27 to Aug. 20...went 2-0 with a 1.59 ERA in three postseason appearances (5.2 ip, 4 h, 1 r, 1 er, 2 bb, 7 so) to help the Bulls to the International League Championship...pitched for Caracas in the Venezuelan Winter League following the season, posting a 2-2 mark with a save and a 3.41 ERA in 25 relief appearances.

2008—Split his season between Double-A Huntsville and Triple-A Nashville, combining for a 3-1 record, eight saves and a 2.09 ERA in 49 appearances...allowed a .221 opponents batting average, including .194 against right-handed hitters and .267 against left-handers...was named to the Southern League Midseason All-Star team...was promoted to Nashville June 26 and posted a 4.15 ERA over his first eight contests...then did not allow a run over his final 15 games and 20.2 innings...was 4-0 with a 2.88 ERA and .213 opponents batting average in 22 relief appearances for Azucareros del Este in the Dominican Winter League.

2007—Began the season in extended spring training before he was assigned to Double-A Connecticut... went 4-1 with a 2.88 ERA in 29 relief appearances for the Defenders...allowed a .245 batting average, including .235 against lefties and .252 against righties...surrendered all five of his home runs to lefties... tossed 2.0 or more innings in 20 of his 29 outings but never more than 3.1 innings...had a 10-game, 19.2 inning scoreless streak from July 24 to Sept. 3...was selected by the Milwaukee Brewers organization in the Triple-A phase of the Rule 5 Draft Dec. 6.

2006—Spent the entire season at Double-A Connecticut where he was 4-6 with 10 saves and a 3.75 ERA in a team-leading 53 relief appearances...tied for third in the Eastern League in games pitched... struck out 77 in 72.0 innings and allowed just three home runs (1 per 24.0 innings)...allowed a .238 opponents batting average, including .204 against right-handed hitters...converted 10 of 13 (76.9%) save opportunities and allowed 8 of 36 (22.2%) inherited runners to score...appeared in one game at second base May 26.

2005—Spent the entire season with the California League Champion San Jose Giants, going 3-4 with 21 saves and a 1.91 ERA in 56 appearances...the saves and games pitched were both career highs... ranked third in the CL in games and fourth in saves...allowed just one home run in 75.1 innings...finished second among league relievers with a .196 opponents batting average...that included a .189 mark against right-handed hitters and .169 with runners in scoring position...converted 21 of 22 (95.5%) save opportunities, including each of his final 19...was named to the CL Midseason All-Star team...had one save in three postseason appearances but posted a 12.00 ERA (3.0 ip, 7 h, 6 r, 4 er, 1 bb, 3 so, 1 hr).

2004—Combined for an 8-8 record, one save and a 2.30 ERA in 48 games, one start, with Single-A Hagerstown and Double-A Norwich...had career highs in wins, innings pitched and strikeouts (97)...led the Giants farm system in ERA...allowed a .194 opponents batting average...spent most of the season at Hagerstown where he went 7-5 with a 2.14 ERA in 36 appearances...was named to the South Atlantic League Midseason All-Star team...promoted to Norwich Aug. 2 and went 1-3 with a 2.78 ERA in 12 games, one start.

2003—Returned to Salem-Keizer for the second consecutive season, registering a 3-2 record with four saves and a 6.63 ERA in 26 games, two starts...yielded a .305 opponents batting average...walked just three batters in 28.0 relief innings for an average of 0.96 per nine innings...that was the lowest mark among Northwest League relievers.

2002—Made his professional debut with Salem-Keizer of the Short-Season Northwest League, posting a 4-3 ledger with two saves and a 2.86 ERA in 19 games, seven starts…held the opposition to a .228 batting average and allowed just two home runs in 63.0 innings.

PERSONAL/MISCELLANEOUS

Jamie William Joseph Bateman was originally signed by Giants scout Glenn Tufts...attended Massachusetts College of Liberal Arts...graduated from Pittsfield High School (MA)...Pittsfield is home to historic Wahconah Park, one of the last remaining ballparks in the United States with a wooden grandstand.

					L	IFE'	ТІМ	E PI	ГСН	ING F	RECO	DRD)							
Year	Club	W	L	ERA	G	GS	CG	SHO	SV	IP	Н	R	ER	HR	НВ	ВВ	IBB	SO	WP	BK
2002	Salem-Keizer	4	3	2.86	19	7	0	0	2	63.0	55	31	20	2	2	13	0	51	1	2
2003	Salem-Keizer	3	2	6.63	26	2	0	0	4	38.0	47	31	28	6	3	10	1	30	1	0
2004	Hagerstown	7	5	2.14	36	0	0	0	1	71.1	48	19	17	3	5	20	2	80	1	0
	Norwich	1	3	2.78	12	1	0	0	0	22.2	20	7	7	1	0	8	1	17	0	0
2005	San Jose	3	4	1.91	56	0	0	0	21	75.1	54	20	16	1	3	22	0	80	1	0
2006	Connecticut	4	6	3.75	53	0	0	0	10	72.0	65	37	30	3	4	23	2	77	1	0
2007	Connecticut	4	1	2.88	29	0	0	0	0	56.1	52	21	18	5	2	21	1	47	1	0
2008	Huntsville	2	1	2.47	26	0	0	0	4	43.2	40	16	12	3	5	13	0	39	1	0
	Nashville	1	0	1.60	23	0	0	0	4	33.2	22	6	6	1	1	9	0	37	0	0
2009	Durham	6	2	3.02	44	2	0	0	4	62.2	43	21	21	0	9	35	4	64	0	0
2010	Durham	7	0	1.66	54	0	0	0	4	76.0	57	16	14	3	5	25	0	66	1	0

CAREER TRANSACTIONS

2002 — Selected by the San Francisco Giants organization in the 32nd round of the First-Year Player Draft. 2007 — Selected by the Milwaukee Brewers in the minor league portion of the Rule 5 draft, December 6. 2009 — Released, April 3; signed by the Tampa Bay Rays to a minor league contract, April 29. Elected free agency, November 9; resigned by the Rays to a minor league contract, November 20. 2010 — Elected free agency, November 6; signed by the Oakland Athletics to a minor league contract, December 7.

FERNANDO CABRERA

RIGHT-HANDED PITCHER

Height/Weight: 6-4 / 225 Bats/Throws: Right / Right
Birthdate: November 16, 1981 Opening Day Age: 29


Birthdate: November 16, 1981 **Opening Day Age:** 29 **Birthplace/Resides:** Toa Baja, Puerto Rico / Dorado, Puerto Rico

Major League Service: 3 years, 110 days

Obtained: Signed as a free agent to a minor league contract, December

14, 2010

Contract Status: First year of a one-year contract through 2011.



CAREER HIGHLIGHTS

Has made 132 career appearances, all in relief, over parts of seven Major League seasons with Cleveland (2004-07), Baltimore (2007-08) and Boston (2009-10)...has a 5.24 ERA and 193 strikeouts in 175.1 innings...has appeared in just seven big league games over the last two years with Boston but did lead the Red Sox farm system with 22 saves in each of those seasons...saw his most extended action with Cleveland in 2006 when he posted a 5.19 ERA in 51 games...pitched in the World Baseball Classic for his native Puerto Rico in 2006 and 2009...named to the World team in the All-Star Futures Game in 2005 but did not pitch as he was promoted to Cleveland before the game.

2010 HIGHLIGHTS

Spent the entire season at Triple-A Pawtucket with the exception of a one-game stint with Boston...was selected by the Red Sox July 16 and pitched that day against the Rangers (1.1 ip, 2 h, 3 r, 3 er, 2 bb, 0 so, 1 hr, 20.25 ERA)...was designated for assignment the next day and was sent outright to Pawtucket July 24...was 2-5 with 22 saves and a 3.86 ERA in 54 relief appearances with Pawtucket...the saves led the Red Sox farm system for the second consecutive year and matched his professional best from 2009... led the team in saves and tied for the team lead in appearances...struck out 76 in 60.2 innings for an average of 11.27 strikeout per nine innings...that was the third best mark among International League relievers...allowed a .277 opponents batting average, including .229 (30 for 131) against right-handed hitters and .340 (34 for 100) against left-handers...opponents hit .209 with runners in scoring position, including .188 with RISP and two outs...converted 22 of 26 (84.6%) save opportunities and allowed 6 of 16 (37.5%) inherited runners to score...tossed at least one inning in 48 of his 54 outings, including a season high 2.0 innings eight times...posted a 2.70 ERA with a win and a save in four relief appearances for Ponce in the Puerto Rican Winter League following the season...also had no decisions and a 3.38 ERA in three postseason starts.

PAWTUCKET: Got off to a slow start as he allowed at least one run in seven of his first 12 outings for a 7.50 ERA...then held the opposition scoreless in 19 of his next 23 outings (1.41 ERA) through July 24 to lower his ERA to 3.35...had a season best seven-game, 8.0-inning scoreless streak from June 14 to 27...finished the month of June with a 1.93 ERA in 12 appearances...also struck out 23 batters in 13.2 innings...had a season-high four strikeouts June 5 at Louisville and June 17 against Columbus...was 0-3 with 13 saves and a 3.41 ERA in 34 appearances when he was promoted to Boston July 16...compiled a 2-2 record with nine saves and a 4.56 ERA in 20 outings following his return...allowed a season-high seven runs on five hits and two walks Aug. 1 against Durham and did not retire a batter...that lifted his Triple-A ERA to 5.09 but he compiled a 1.35 ERA over his final 16 games to finish the year at 3.86.

CAREER

2009—Spent most of the year with Triple-A Pawtucket but made six relief appearances over two stints with the Red Sox...selected to the Major League roster Aug. 9 and made four appearances with Boston from Aug. 11-20 before being designated for assignment Aug. 21...was outrighted to Pawtucket Aug. 27 and selected back to Boston Sept. 29...made two appearances in his second stint with the Sox...struck out at least one batter in five of his six Major League outings, fanning the side Aug. 13 vs. Detroit...led the Red Sox farm system and finished second in the International League with 22 saves, converting all 22 of his chances...allowed runs in just 8 of 43 relief appearances for the PawSox...threw a season-high 12.0 consecutive scoreless innings over eight games from April 11-27...earned a save in seven straight outings from May 5-27...allowed one run but earned the save in the International League's 6-5 win over

the Pacific Coast League in the Triple-A All-Star Game in Portland, Ore. July 15...went 2-0 with 3 saves and a 5.14 ERA in eight relief outings for Leones de Ponce of the Puerto Rican Winter League.

2008—Had 22 outings with the Orioles but began the season on rehab with Triple-A Norfolk while recovering from right elbow surgery...rehabbed with Norfolk from May 29-June 24...activated from the disabled list June 26 and began the season without allowing a run in his first seven Big League outings, a span of 9.1 innings...won consecutive appearances Aug. 14 at Cleveland and Aug. 17 at Detroit... owned a 3.96 ERA in his first 20 games before allowing seven runs, six earned, in 3.1 innings over his final two games of the year...released by Baltimore Sept. 5.

2007—Split the season between the Indians and Orioles organizations, combining to go 1-2 with a 7.21 ERA in 33 games at the Major League level...began the season with the Indians and did not allow a run in his first five appearances (10.2 ip)...gave up six earned runs over his final three games (3.1 IP) before being designated for assignment Aug. 1...released by Cleveland Aug. 9...signed to a minor league contract by the Orioles Aug. 21 and was assigned to Triple-A Norfolk...joined the Orioles Sept. 4 when his contract was selected from Norfolk...made his Orioles debut Sept. 5 at Tampa Bay...entered with one on and no out and ended up yielding a two-out grand slam to Carlos Pena later in the inning.

2006—Led the Indians with a career-high 51 appearances while spending the entire season on the Major League roster…landed on the disabled list April 14 with a bruised right heel and returned April 30 following a rehab assignment at Triple-A Buffalo…after his DL stint, posted a 4.18 ERA with 65 strikeouts in 47 games.

2005—Split the season between Triple-A Buffalo and the Cleveland bullpen...was 0-0 with a 1.93 ERA in a five-game Major League stint from July 5-25...recalled Aug. 5, appeared in 10 games for the Indians with a 1.27 ERA and spent the remainder of the season in the Majors...recorded his first Major League win Aug. 19 vs. the Orioles...selected to the MLB Futures Game and the Triple-A All-Star Game but did not pitch as he was in the majors at the time...beginning May 5, posted a 0.86 ERA for Buffalo, including a 25.1-inning scoreless streak from May 5-June 13.

2004—Made his Major League debut in August and appeared in four games over two stints with the Indians, but spent most of the season with Triple-A Buffalo...recalled by Cleveland Aug. 18 and debuted with 1.0 scoreless relief innings Aug. 20 at Minnesota...led Buffalo relievers with 76.0 innings and 93 strikeouts and held International League batters to a .208 average...after the season, was named the No. 7 prospect in the Indians organization by *Baseball America*.

2003—Spent the year with Double-A Akron, making 36 appearances, including 15 starts...it was his last season seeing work as a starter...helped the club to the Eastern League Championship...finished third in the Eastern League with 115 strikeouts in 109.0 innings despite pitching exclusively out of the bullpen beginning June 28...tossed 5.0 hitless innings with nine strikeouts and three walks in his first start April 8 vs. Harrisburg...combined with two other pitchers (Aaron Myette and Jose Vargas) for the first no-hitter in Aeros history...named EL Pitcher of the Week for the week of May 26-June 1, going 2-0 with a 1.80 ERA in two starts...did not allow a run or hit over three playoff outings (3.0 ip).

2002—Split the season between Single-A Kinston and Double-A Akron and finished third in the Indians organization with 136 strikeouts in 137.0 innings...led Kinston with 110.0 innings pitched, making 21 straight starts before being promoted to Akron July 26...added to Cleveland's 40-man roster November 20.

2001—Spent the year in the starting rotation at Single-A Columbus, holding South Atlantic League batters to a .242 average...missed all of June with a broken nose after being hit in the face by line drive at Hickory May 24...struck out 12 May 18 against Charleston.

2000—Ranked among the Appalachian League leaders in starts (t-1st, 13), losses (1st, 7) and earned runs (4th, 35) in his first professional season at Single-A Burlington…lost six straight decisions from July 16-Aug. 22.

PERSONAL/MISCELLANEOUS

Fernando Jose Cabrera was originally signed by Indians scout Henry Cruz...attended Discipulos De Cristo High School in Puerto Rico...played basketball and volleyball.

					L	IFE'	TIM	E PI	ГСН	IING F	REC	ORD)							
Year	Club	W	L	ERA	G	GS	CG	SHO	sv	IP	Н	R	ER	HR	НВ	ВВ	IBB	SO	WP	вк
2000	Burlington	3	7	4.61	13	13	0	0	0	68.1	64	42	35	4	4	20	0	50	14	0
2001	Columbus	5	6	3.61	20	20	0	0	0	94.2	89	49	38	7	2	37	1	96	10	0
2002	Kinston	6	8	3.52	21	21	0	0	0	110.0	83	48	43	7	2	40	2	107	3	1
	Akron	1	2	5.33	7	4	0	0	1	27.0	26	16	16	1	3	12	0	29	0	0
2003	Akron	9	4	2.97	36	15	0	0	5	109.0	96	41	36	8	2	40	0	115	3	1
2004	Buffalo	4	3	3.84	44	0	0	0	5	75.0	57	37	32	9	3	43	3	92	5	1
	CLEVELAND	0	0	3.38	4	0	0	0	0	5.1	3	3	2	0	0	1	0	6	0	0
2005	Buffalo	6	1	1.23	30	0	0	0	3	51.1	36	8	7	3	0	11	2	68	1	0
	CLEVELAND	2	1	1.47	15	0	0	0	0	30.2	24	7	5	1	0	11	1	29	1	1
2006	Buffalo	1	0	1.08	4	0	0	0	0	8.1	8	1	1	1	0	2	0	13	1	0
	CLEVELAND	3	3	5.19	51	0	0	0	0	60.2	53	36	35	12	1	32	2	71	5	0
2007	Norfolk	0	0	3.00	3	0	0	0	0	3.0	1	1	1	0	0	2	0	2	0	0
	CLEVELAND	1	2	5.61	24	0	0	0	0	33.2	38	22	21	7	0	22	3	39	1	0
	BALTIMORE	0	0	12.60	9	0	0	0	1	10.0	12	14	14	2	0	9	0	9	1	0
2008	Norfolk	0	0	0.69	11	0	0	0	0	13.0	11	1	1	0	0	7	0	13	0	1
	BALTIMORE	2	1	5.40	22	0	0	0	0	28.1	32	18	17	9	0	17	2	31	3	0
2009	Pawtucket	0	3	1.71	43	0	0	0	22	52.2	40	11	10	3	0	22	4	51	4	0
	BOSTON	0	0	8.44	6	0	0	0	0	5.1	7	5	5	0	1	4	1	8	0	0
2010	Pawtucket	2	5	3.86	54	0	0	0	22	60.2	64	29	26	5	1	24	1	76	3	0
	BOSTON	0	0	20.25	1	0	0	0	0	1.1	2	3	3	1	0	2	0	0	0	0
ML To	otals	8	7	5.24	132	0	0	0	1	175.1	171	108	102	32	2	98	9	193	11	1

CAREER TRANSACTIONS

1999 — Selected by the Cleveland Indians organization in the 10th round of the June Draft. 2006 — On disabled list, April 14 to 29; included rehabilitation assignment to Buffalo, April 17 to 29. 2007 — Released, August 9; signed by the Baltimore Orioles to a minor league contract, August 21. 2008 — On disabled list, March 21 to June 25; included rehabilitation assignment to Norfolk, May 29 to June 25. Released, September 5; signed by the Boston Red Sox to a minor league contract, December 18. 2009 — Elected free agency, November 11; re-signed by the Red Sox to a minor league contract, December 4. 2010 — Elected free agency, October 4; signed by the Oakland Athletics to a minor league contract, December 14.

				W	DRL	D E	BASI	EBA	LL (CLASS	SIC F	REC	ORI	D						
Year																вк				
2006	Puerto Rico	0	0	0.00	4	0	0	0	1	3.2	1	0	0	0	0	1	0	4	0	0
2009	Puerto Rico	0	0	0.00	4	0	0	0	1	2.0	2	0	0	0	0	2	0	3	0	0
Totals	3	0	0	0.00	8	0	0	0	2	5.2	3	0	0	0	0	3	0	7	0	

				A'S F	PITCH	IERS	CAR	EER	нітті	NG					
PITCHER	AVG	AB	R	Н	2B	3B	HR	RBI	SH	SF	HP	ВВ	SO	SB	CS
Anderson	.000	3	0	0	0	0	0	0	0	0	0	0	2	0	0
Balfour	.000	1	0	0	0	0	0	0	0	0	0	0	1	0	0
Braden	.000	4	0	0	0	0	0	0	2	0	0	0	2	0	0
Breslow	.000	1	0	0	0	0	0	0	0	0	0	0	0	0	0
Cahill	.200	5	1	1	0	0	0	0	2	0	0	0	1	0	0
Devine	.000	1	0	0	0	0	0	0	0	0	0	0	1	0	0
Fuentes	.000	1	0	0	0	0	0	0	0	0	0	0	0	0	0
Gonzalez	.000	4	0	0	0	0	0	0	0	0	0	0	3	0	0
Harden	.145	76	4	11	1	0	0	1	9	0	0	1	31	0	0
McCarthy	.000	9	0	0	0	0	0	0	1	0	0	0	4	0	0
Outman	.000	2	0	0	0	0	0	0	0	0	0	0	1	0	0
Ross	.000	1	0	0	0	0	0	0	0	0	0	0	1	0	0
Wuertz	.000	6	0	0	0	0	0	0	1	0	0	0	5	0	0

			٧	S.	TH	ΕA	MERICA	N LE	AG	UE				
2010			•	•	ı.		CAREER	ED.			•	•	ın	
ERA	W	L	S	G	IP	ER	vs. TEAM	ERA	W	L	S	G	IP	ER
_	0	0	0	0	0	0	Baltimore	7.71	1	1	0	3	4.2	4
_	0	0	0	0	0	0	Boston	5.14	0	0	0	6	7.0	4
_	0	0	0	0	0	0	Chicago	7.97	1	2	0	15	20.1	18
_	0	0	0	0	0	0	Cleveland	0.00	1	0	0	3	1.2	0
_	0	0	0	0	0	0	Detroit	1.98	2	1	0	17	27.1	6
_	0	0	0	0	0	0	Kansas City	1.98	1	0	0	11	13.2	3
_	0	0	0	0	0	0	Los Angeles	10.13	0	1	0	7	8.0	9
_	0	0	0	0	0	0	Minnesota	4.50	1	0	0	10	10.0	5
_	0	0	0	0	0	0	New York	14.46	0	0	0	9	9.1	15
_	0	0	0	0	0	0	Oakland	5.40	0	1	0	6	5.0	3
_	0	0	0	0	0	0	Seattle	3.86	0	0	0	4	7.0	3
_	0	0	0	0	0	0	Tampa Bay	3.86	0	0	0	9	16.1	7
20.25	0	0	0	1	1.3	3	Texas	7.24	1	0	0	11	13.2	11
-	0	0	0	0	0	0	Toronto	3.05	0	1	1	12	20.2	7

			١	/S.	TH	E 1	ANOITAN	L LE	٩G	UE	<u> </u>			
2010							CAREER							
ERA	W	L	S	G	ΙP	ER	vs. TEAM	ERA	W	L	S	G	ΙP	ER
_	0	0	0	0	0	0	Chicago	6.00	0	0	0	2	3.0	2
_	0	0	0	0	0	0	Cincinnati	16.20	0	0	0	2	1.2	3
_	0	0	0	0	0	0	Milwaukee	4.50	0	0	0	1	2.0	1
_	0	0	0	0	0	0	Philadelphia	0.00	0	0	0	1	1.0	0
_	0	0	0	0	0	0	St. Louis	0.00	0	0	0	1	1.0	0
_	0	0	0	0	0	0	Washington	4.50	0	0	0	2	2.0	1

				M	ON	ΤH	ILY BREA	KDO	1W	١			
2010							CAREER						
ERA	W	L	S	G	ΙP	ER	by MONTH	ERA	W	L	S	G	IP ER
_	0	0	0	0	0	0	April	6.11	1	2	0	11	17.2 12
_	0	0	0	0	0	0	May	5.79	0	1	0	19	18.2 12
_	0	0	0	0	0	0	June	3.72	1	0	0	14	19.1 8
20.25	0	0	0	1	1.3	3	July	5.58	0	1	0	27	40.1 25
_	0	0	0	0	0	0	August	3.27	5	1	0	29	41.1 15
_	0	0	0	0	0	0	September	7.64	1	2	1	30	35.1 30
-	0	0	0	0	0	0	October	0.00	0	0	0	2	2.2 0

				P	ITC	HII	NG BREA	(DO	<u>1W</u>	1				
2010 ERA	W	L	s	G	IP	ER	CAREER by CATEGORY	ERA	W	L	s	G	IP	ER
20.25	0	0	0	1	1.3	3	Home	4.58	6	3	0	73	106.0	54
_	0	0	0	0	0	0	Away	6.23	2	4	1	59	69.1	48
_	0	0	0	0	0	0	Day	2.81	1	0	1	23	25.2	8
20.25	0	0	0	1	1.3	3	Night	5.65	7	7	0	109	149.2	94
_	0	0	0	0	0	0	Pre-ASG	4.89	2	3	0	56	73.2	40
20.25	0	0	0	1	1.3	3	Post-ASG	5.49	6	4	1	76	101.2	62
_	0	0	0	0	0	0	Starter	_	0	0	0	0	0	0
20.25	0	0	0	1	1.3	3	Reliever	5.24	8	7	1	132	175.1	102

BALLPA	<u>₹K B</u>	RE.	<u>AK</u>	DC	W	N	
	ERA	W	L	S	G	IP	ER
Angel Stadium	2.45	0	1	0	3	3.2	1
Busch Stadium	0.00	0	0	0	1	1.0	0
Camden Yards	6.23	0	1	0	18	21.2	15
Comerica Park	2.45	1	1	0	6	7.1	2
Fenway Park	9.64	0	0	0	9	9.1	10
Great American	6.75	0	0	0	- 1	1.1	1
Kauffman Stadium	2.57	0	0	0	5	7.0	2
Metrodome	0.00	0	0	0	4	5.0	0
Miller Park	2.25	0	0	0	2	4.0	1
Nationals Park	0.00	0	0	0	- 1	1.0	0
Oakland Coliseum	6.75	0	1	0	5	4.0	3
Original Yankee Stadium	16.62	0	0	0	5	4.1	8
Progressive Field	3.94	7	2	0	52	80.0	35
Rangers Ballpark	12.60	0	0	0	5	5.0	7
RFK Stadium	9.00	0	0	0	1	1.0	1
Rogers Centre	2.45	0	0	1	5	7.1	2
Safeco Field	0.00	0	0	0	1	1.1	0
Tropicana Field	7.88	0	0	0	5	8.0	7
U.S. Cellular Field	21.00	0	1	0	3	3.0	7

		<u> </u>	-	-		
Pct.	G	PO	Α	Е	TC	DP
1.000	4	1	0	0	1	0
1.000	15	1	1	0	2	0
1.000	51	2	7	0	9	0
1.000	33	2	2	0	4	0
1.000	22	3	2	0	5	1
_	6	0	0	0	0	0
_	1	0	0	0	0	0
1.000	132	9	12	0	21	1
	1.000 1.000 1.000 1.000 1.000 —	1.000 4 1.000 15 1.000 51 1.000 33 1.000 22 — 6 — 1	1.000 4 1 1.000 15 1 1.000 51 2 1.000 33 2 1.000 22 3 — 6 0 — 1 0	1.000 4 1 0 1.000 15 1 1 1.000 51 2 7 1.000 33 2 2 1.000 22 3 2 — 6 0 0 — 1 0 0	1.000 4 1 0 0 1.000 15 1 1 0 1.000 51 2 7 0 1.000 33 2 2 0 1.000 22 3 2 0 — 6 0 0 0 — 1 0 0 0	1.000 4 1 0 0 1 1.000 15 1 1 0 2 1.000 51 2 7 0 9 1.000 33 2 2 0 4 1.000 22 3 2 0 5 - 6 0 0 0 0 - 1 0 0 0

FIELDING STATISTICS

CABRERA'S CAREER HIGHS

Low Hit Complete Game: None

Innings Pitched: 4.0, August 12, 2005 vs. Tampa Bay

Strikeouts: 6 (twice), last: July 24, 2006 vs. Detroit Longest Winning Streak: 2 (three times), last: August 14, 2008 to present

Longest Losing Streak: 3, April 28, 2007 to July 22, 2008

Longest Scoreless Streak: 13.2, September 25, 2007 to July 22, 2008

MATT CARSON

25

OUTFIELDER

Height/Weight: 6-2 / 200 Bats/Throws: Right / Right
Birthdate: July 1, 1981 Opening Day Age: 29


Birthplace/Resides: Newport Beach, California / Temecula, California

Major League Service: 111 days

Obtained: Signed as a free agent to a minor league contract, November

25, 2008

Contract Status: First year of a one-year contract through 2011.



CAREER HIGHLIGHTS

Has appeared in 46 games with the A's over the last two seasons...is a .200 career hitter with five home runs and 14 RBI...made his Major League debut with Oakland in 2009 after eight seasons in the minor leagues...has a .260 (867 for 3333) batting average, 115 home runs, 465 RBI and 93 stolen bases in 902 games in nine minor league seasons...was originally a fifth round draft pick of the Yankees in 2002 and spent seven seasons in New York's farm system before signing a minor league contract with the A's organization Nov. 25, 2008...spent his first three professional seasons at Single-A, made his Double-A debut in 2005 and saw his first Triple-A action in 2008.

2010 HIGHLIGHTS

Batted .177 with four home runs and nine RBI in 36 games over four stints with Oakland...hit .167 (10 for 60) with all four of his home runs and seven of his nine RBI against left-handed pitching...was 4 for 19 (.211) against right-handers...has hit all five of his career home runs off southpaws...was 2 for 18 (.111) with runners in scoring position...hit .242 on the road, compared to .130 in Oakland...batted .231 over the first six innings and .074 in the seventh inning or later...was 2 for 41 (.049) with two strikes and 1 for 21 (.048) when leading off an inning...all four of his home runs were solo shots...went 1 for 8 (.125) with a walk, two sacrifice flies and three RBI as a pinch hitter...is 2 for 9 (.222) with four RBI in the pinch in his career...started 18 games in right field, two in center field and one in left field.

OAKLAND: Was selected from Triple-A Sacramento April 22 and went 0 for 3 with a strikeout in a start in left field that day against New York...that was his only game before he was optioned back to Sacramento April 30...returned to Oakland June 8, going 1 for 6 (.167) with a home run in three games, including one start in center field and one in right field before he was optioned back to Sacramento June 15...was brought back a third time July 5 and went 7 for 32 (.219) in 12 games, including nine starts in right field, before he was sent back to Sacramento Aug. 9...stole the first base of his career July 25 against Chicago...returned Aug. 24 and spent the remainder of the season with the A's...hit .158 (6 for 38) with three home runs and six RBI in 20 games, including eight starts in right field and one in center field, during his fourth stint...drew the first walk of his career in the sixth inning Sept. 3 against Los Angeles...began his career with no walks in his first 30 games and 69 at bats.

SACRAMENTO: Batted .303 with 13 home runs and 36 RBI in 64 games with Sacramento...his batting average was second best among River Cats with 200 or more at bats...added 18 doubles and two triples for a .553 slugging percentage...also stole 13 bases...hit .359 with seven home runs in 64 at-bats against left-handed pitching, .283 with six home runs in 180 at bats against right-handers...batted .338 with nine of his 13 home runs with the bases empty and .254 with runners in scoring position... appeared in 61 games in center field, four in left field and one in right field...saw most his action in the second spot in the batting order with 27 starts...reached base safely via hit or walk in each of his first 14 games and was batting .357 with six RBI when he was promoted to Oakland for the first time April 22... returned May 1 and reached base in each of his next two games, giving him a 33-game reaching base streak dating back to Aug. 19, 2009...was placed on the disabled list May 3 with an intercostal strain and was out until May 22...went 15 for 60 (.250) with six home runs and 12 RBI in his first 17 games after he was reinstated from the DL before returning to Oakland for a second time June 8...that included his lone two-home run game of the season June 1 against Tacoma...optioned back to Sacramento June 15 where he hit .314 (22 for 70) with three home runs and 10 RBI in 18 games before the A's called for

a third time July 5...went 16 for 51 (.314) with four home runs and seven RBI in 13 games during his final stay with the River Cats from Aug. 10 to 23.

CAREER

2009—Spent the entire regular season with Triple-A Sacramento before making his Major League debut with Oakland in September...hit .286 with a home run and five RBI in 10 games with the A's... was 3 for 6 (.500) with runners in scoring position...appeared in eight games in right field and one in left field...made all six of his starts in right...was selected by Oakland Sept. 18 and made his debut that night against Cleveland with a start in right field...went 0 for 3...singled off the Indians' Tomo Ohka in the fifth inning Sept. 19 for his first hit...had a pinch hit RBI single in the eighth inning Sept. 20 against Cleveland for his first RBI...hit his first big league home run Sept. 21 against Texas, a tworun shot off Eddie Guardado in the ninth inning...went 5 for 12 (.417) with a home run and four RBI over his first six games and 1 for 9 (.111) with one RBI over his final four...batted .264 with 25 home runs and 77 RBI in 118 games with the River Cats...had minor league career-highs in home runs, RBI, walks (38) and extra base hits (57)...finished third in the A's farm system in home runs...led the River Cats in home runs, RBI, extra base hits, slugging (.514), strikeouts (94) and games played...was named Sacramento's offensive and defensive player of the year...batted .239 with 12 home runs and 42 RBI in 74 games before the All-Star Break and then hit .304 with 13 home runs and 35 RBI in 44 games after the break...hit .301 at home...led PCL outfielders in fielding percentage, as he did not commit an error in 267 chances...had seven assists...appeared in 81 games in center field, 18 in right field and seven in left field...also made his professional debut as a pitcher and compiled a 10.50 ERA (6.0 ip, 11 h, 8 r, 7 er, 3 bb, 1 so, 2 hr, 3 wp) and .379 opponents batting average in six appearances...got off to a slow start, batting .197 with four home runs and 14 RBI over his first 30 games through May 17...then went 18 for 57 (.316) over his next 16 games from May 18 to June 4...capped that stretch June 4 at Salt Lake with a three-homer game...had his first of three four-hit games that day...had a season-high five RBI at Las Vegas June 27...recorded his lone strikeout as a pitcher July 22 at Tacoma (Jerry Owens)...had a grand slam July 23 at Tacoma...hit .356 with 10 home runs, 26 RBI and eight stolen bases in 26 games in August...matched his season-high with five RBI Aug. 8 against Oklahoma City...had seven straight multiple hit games from Aug. 19 to 26 (16 for 31, .516) and had seven home runs and 12 RBI over an eight-game span from Aug. 19 to 27...hit two home runs and drove in five runs Aug. 25 against Portland and then went 4 for 4 with four runs scored the next day against Fresno...was named PCL Batter of the Week for the week of Aug. 24 to 30 after hitting .455 (10 for 22) with four home runs, seven RBI and 10 runs scored in six games...then batted .259 (7 for 27) with three doubles, a home run and three RBI in six postseason games for the River Cats...played for Aguilas in the Dominican Winter League and hit .229 with a home run and four RBI in 25 games.

2008—Spent his seventh professional season with Double-A Trenton and Triple-A Scranton-Wilkes Barre in the New York Yankees organization...combined to hit .285 with 17 doubles, 10 triples, 15 home runs and 64 RBI in 111 games...began the year at Trenton, but was promoted to Scranton-WB May 3 and finished second on the Yankees Triple-A affiliate in triples (6) and hit by pitches (8), while ranking third in batting (.289)...with both clubs, he combined to bat .316 against left-handed pitching and .271 against right-handers...his average slipped to .270 with runners in scoring position...hit .322 when leading off an inning...appeared in 50 games in right field, 42 in center field and eight in left field...had 13 assists in 96 total games in the outfield...committed just one error in 223 chances for a .996 fielding percentage...hit .277 with five home runs and 26 RBI in 27 games with Trenton...batted .333 at home and .333 during the day...had a season high five RBI April 6 at Binghamton...put together a season best 14-game hitting streak from April 12 to 27 and hit .381 (24 for 63) with five doubles, three triples, four home runs and 20 RBI during the streak...had at least one RBI in each of the final 12 games of the streak...capped the hitting streak April 27 against New Britain when he went 4 for 5 with a triple, a home run and five RBI...was promoted to Scranton-WB May 3 and hit .289 with 10 home runs and 38 RBI in 84 games...went 4 for 6 and scored a season high four runs in his Triple-A debut May 3 against Durham...was on the disabled list from May 25 to June 1 with a strained left calf...had his lone two home run game June 14 at Norwich and drove in four runs...finished June with a .351 batting average in 20 games...batted .154 (4 for 26) with one RBI in seven postseason games for Scranton-Wilkes Barre as the Yankees won the International League Championship...played for Aguilas in the Dominican Winter League following the season and hit .273 with six home runs and 19 RBI in 20 games.

2007—Batted .248 with 16 home runs and 76 RBI in 129 games with Double-A Trenton...led the Thunder in games, at bats (471), runs (72), hits (117), home runs, RBI and strikeouts (109)...tied for third in the Yankees farm system in home runs and ranked fifth in RBI...batted .296 against left-handed pitching and .234 against right-handers...hit .319 in April but batted .253 or less in each of the remaining months...was 5 for 14 (.357) with a home run and 16 RBI with the bases loaded...the grand slam came July 1 against Harrisburg...appeared in 68 games in right field and 57 in center field and had 16 assists in 124 total games in the outfield...led Eastern League outfielders with six double plays...was 3 for 6 with a walk-off single in the 12th inning April 9 against Harrisburg...went 3 for 4 with two doubles May 12 against New Britain and then went 4 for 4 with two doubles and a home run the next day against the Rock Cats...was the starting left fielder for the North Squad in the EL All-Star Game July 11 but did not bat as the game was called in the third inning due to heavy fog...hit .344 with a home run and five RBI in eight postseason games to lead Trenton to the EL Championship and was named MVP of the playoffs

2006—Split his season between Single-A Tampa and Double-A Trenton for the second consecutive season and batted a combined .248 with 10 home runs and 30 RBI in 69 games...hit .269 against right-handed pitching and .182 against left-handers...batted .310 with runners in scoring position with Tampa but had a .095 average with RISP while playing for Trenton...appeared in 28 games in right field and 25 in left field and did not commit an error...began the year at Tampa and went 4 for 4 with four runs scored, a triple, three home runs and five RBI April 24 at Sarasota...was on the disabled list from May 25 to July 11 with a concussion...went 4 for 5 with a home run and three RBI in his first game back July 12 at Ft. Meyers...was promoted to Trenton July 14...had his second multi-homer game of the season Sept. 3 against Reading when he was 3 for 4 with a double and two home runs.

2005—Played for Single-A Tampa and Double-A Trenton and hit a combined .238 with nine home runs and 44 RBI in 112 games...appeared in 45 games in right field, 41 in center field and 10 in left field... had 11 assists in 95 games overall in the outfield...began the year at Tampa and had a 13-game hitting streak from April 15 to 29 (16 for 54, .296)...was batting .243 with eight home runs and 33 RBI in 72 games when he was promoted to Trenton June 28...hit .192 with no walks and 25 strikeouts in 28 games with the Thunder and was sent back to Tampa Aug. 3...was place on the disabled list Aug. 3 with a right shoulder inflammation...was reinstated Aug. 25 and went 13 for 41 (.317) over his final 12 games.

2004—Hit a combined .271 with 15 home runs and 75 RBI in 132 games with the Yankees two Single-A affiliates at Tampa and Battle Creek...had minor league career highs in games, at bats (510), runs (75), hits (138), doubles (30), strikeouts (111) and stolen bases (23)...appeared in 128 games in right field, three in center field and one at first base...hit .171 in 37 games with Tampa before he was transferred to Battle Creek May 26...went on to hit .304 with Battle Creek, which tied for ninth best in the Midwest League...led the team with 21 stolen bases...had 15 assists in 95 games in the outfield...had two home runs and five RBI June 8 at Peoria...had a grand slam Aug. 20 against Kane County.

2003—Spent the entire season at Single-A Battle Creek and batted .259 with 11 home runs and 52 RBI in 119 games...had a roller coaster season as he hit .189 in April, .324 in May, .145 in June, .304 in July and .267 in August...had five home runs in 93 at bats against left-handed pitchers and six home runs in 339 at bats against right-handers...appeared in 76 games in right field and 41 in left field.

2002—Made his professional debut with Single-A Staten Island, the New York-Penn League Champions...batted .203 with a home run and 11 RBI in 48 games...hit .167 over his first 18 games and .225 over his final 30 contests...all 42 of his defensive appearances came in right field...connected for his first professional home run Aug. 29 at Brooklyn.

PERSONAL/MISCELLANEOUS

Matthew Reese Carson...attended Brigham Young University...was voted 1st Team All-Mountain West Conference and to the All-Mountain West Tournament Team following his junior season...was also named 1st Team All-Mountain West Conference in 2001...ranked among the nation's leaders in home runs and RBI throughout the 2001 season...was one of 19 players originally selected for a tryout with the USA National Team for the summer of 2001...after leading all BYU batters with a .395 batting average in his freshman season, was named first-team freshman All-American by *Collegiate Baseball*, third-team Freshman All-America by *Baseball America*, Mountain West Conference Freshman of the Year, second-team All-MWC, and all-tournament MWC.

					LII	FET	IME	PL/	AIY!	IG R	EC	ORD)							
Year	Club	AVG.	G	AB	R	Н	2B	3B	HR	RBI	SH	SF	HP	ВВ	SO	SB	CS	SLG	OBP	E
2002	Staten Island	.203	48	177	19	36	8	4	1	11	0	1	4	11	48	4	1	.311	.264	1
2003	Battle Creek	.259	119	432	61	112	20	1	11	52	0	7	6	37	100	1	1	.387	.322	4
2004	Tampa	.171	37	129	16	22	7	0	3	17	1	0	1	6	33	2	1	.295	.213	0
	Battle Creek	.304	95	381	59	116	23	2	12	58	0	2	9	22	78	21	7	.470	.355	8
2005	Tampa	.252	84	321	43	81	14	3	8	39	0	4	8	31	68	10	2	.389	.330	2
	Trenton	.192	28	99	10	19	5	0	1	5	2	0	2	0	25	2	3	.273	.208	0
2006	Tampa	.243	40	136	15	33	4	1	8	21	3	3	2	21	31	5	3	.463	.346	0
	Trenton	.256	29	86	10	22	8	1	2	9	5	0	2	4	25	0	0	.442	.304	0
2007	Trenton	.248	129	471	72	117	24	3	16	76	2	6	9	33	109	9	0	.414	.306	3
2008	Trenton	.277	27	112	17	31	7	4	5	26	1	0	0	9	20	1	1	.545	.331	1
	Scranton/W-B	.289	84	305	53	88	10	6	10	38	2	3	8	21	63	10	3	.459	.347	0
2009	Sacramento	.264	118	440	68	116	29	3	25	77	4	5	6	38	94	15	4	.514	.327	0
	OAKLAND	.286	10	21	1	6	0	0	1	5	0	1	0	0	7	0	0	.429	.273	0
2010	Sacramento	.303	64	244	53	74	18	2	13	36	0	2	6	24	58	13	4	.553	.377	2
	OAKLAND	.177	36	79	7	14	2	0	4	9	0	2	0	2	23	4	0	.354	.193	0
ML To	tals	.200	46	100	8	20	2	0	5	14	0	3	0	2	30	4	0	.370	.210	0

CAREER TRANSACTIONS

2002 — Selected by the New York Yankees organization in the 5th round of the First-Year Player Draft. **2008** — Elected free agency, November 3; signed by the Oakland Athletics to a minor league contract, November 25.

OAKLAND A'S LONGEST SCORELESS STREAKS BY A RELIEVER

- 39.0 Brad Ziegler, May 31-August 14, 2008
- 32.1 Paul Lindblad, May 31-July 9, 1975
- 29.2 Rollie Fingers, May 29-July 15, 1971
- 24.1 Rick Honeycutt, July 1-Sept. 14, 1995
- 24.0 Diego Segui, August 4-Sept. 1, 1968
- 23.2 Rollie Fingers, June 8-July 16, 1976
- 23.0 Dennis Eckersley, Aug. 30, 1990-April 16, 1991
- 22.2 Bob Locker, August 4-September 11, 1972
- 21.2 Andrew Bailey, September 6, 2009-May 8, 2010
- 21.2 Dave Beard, Sept. 13, 1981-May 8, 1982

		VS	3. T	ΉΕ	AMERICA	N LEA	GUE			
2010					CAREER					
AVG.	AB	H	HR F	RBI	vs. TEAM	AVG.	AB	Н	HR	RBI
_	0	0	0	0	Baltimore	_	0	0	0	0
.000	1	0	0	0	Boston	.000	1	0	0	0
.167	18	3	0	2	Chicago	.167	18	3	0	2
_	0	0	0	0	Cleveland	.375	8	3	0	1
_	0	0	0	0	Detroit	_	0	0	0	0
.429	7	3	1	1	Kansas City	.429	7	3	1	1
.000	6	0	0	0	Los Angeles	.118	17	2	0	2
.000	5	0	0	0	Minnesota	.000	5	0	0	0
.091	11	1	0	0	New York	.091	11	1	0	0
_	0	0	0	0	Oakland	_	0	0	0	0
.125	8	1	1	1	Seattle	.111	9	1	1	1
_	0	0	0	0	Tampa Bay	_	0	0	0	0
.250	20	5	1	4	Texas	.286	21	6	2	6
_	0	0	0	0	Toronto	_	0	0	0	0

VS. THE NATIONAL LEAGUE

2010					CAREER					
AVG.	AB	H	HRF	RBI	vs. TEAM	AVG.	AB	Н	HR	RBI
.333	3	1	1	1	San Francisco	.333	3	1	1	1

			MC	NC	THLY BRE	AKDOV	VN			
2010 AVG.	AB	Н	HR F	RBI	CAREER by MONTH	AVG.	AB	Н	HR	RBI
.000	3	0	0	0	April	.000	3	0	0	0
_	0	0	0	0	May	_	0	0	0	0
.167	6	1	1	1	June	.167	6	1	1	1
.261	23	6	0	2	July	.261	23	6	0	2
.091	11	1	0	1	August	.091	11	1	0	1
.167	36	6	3	5	September	.224	49	11	4	9
_	0	0	0	0	October	.125	8	1	0	1

BATTING BREAKDOWN

2010					CAREER					
AVG.	AB	Н	HRF	RBI	by CATEGORY	AVG.	AB	Н	HR	RBI
.130	46	6	2	5	Home	.175	63	11	3	9
.242	33	8	2	4	Road	.243	37	9	2	5
.148	27	4	2	4	Day	.225	40	9	2	7
.192	52	10	2	5	Night	.183	60	11	3	7
.154	13	2	1	1	Pre-ASG	.154	13	2	1	1
.182	66	12	3	8	Post-ASG	.207	87	18	4	13
.167	60	10	4	7	vs. LHP	.192	73	14	5	12
.211	19	4	0	2	vs. RHP	.222	27	6	0	2
.111	18	2	0	4	RISP	.208	24	5	0	7
.500	2	1	0	3	Bases Loaded	.500	4	2	0	5
.125	8	1	0	3	Pinch Hitter	.222	9	2	0	4
	0	0	0	0	Designated Hitte	r1.000	1	1	0	1

K BRE	EAKD	<u>NO</u>	/N	
AVG.	AB	Н	HR	RBI
.333	3	1	0	1
.333	3	1	1	1
.333	6	2	0	1
.429	7	3	1	1
.175	63	11	3	9
.000	1	0	0	0
.000	5	0	0	0
.286	7	2	0	1
.000	5	0	0	0
	.333 .333 .333 .429 .175 .000 .000	AVG. AB .333 3 .333 6 .429 7 .175 63 .000 1 .000 5 .286 7	AVG. AB H .333 3 1 .333 3 1 .333 6 2 .429 7 3 .175 63 11 .000 1 0 .000 5 0 .286 7 2	.333 3 1 0 .333 3 1 1 .333 6 2 0 .429 7 3 1 .175 63 11 3 .000 1 0 0 .000 5 0 0 .286 7 2 0

	FIELD	DING	STA	TIST	ICS	;	
Outfield							
YEAR	PCT.	G	PO	Α	Ε	TC	DP
2009	1.000	9	12	0	0	12	0
2010	1.000	33	45	2	0	47	0
Totals	1.000	42	57	2	0	59	0

CARSON'S CAREER BESTS

Hits: 2 (three times), last: September 15, 2010 at Kansas City

Home Runs: 1 (five times), last: September 26, 2010 vs. Texas

vs. Iexas

Runs Batted In: 2, September 21, 2009 vs. Texas

Stolen Bases: 1 (four times), last: September 29, 2010 at Los Angeles

Hitting Streak: 4, September 19 to 27, 2009

Hitless Streak (At Bats): 15, August 1 to September 6, 2010

Grand Slams: None.
Pinch-Hit Home Runs: None.
Inside-The-Park Home Runs: None.
Game Ending Home Runs: None.

Lead Off Home Runs: None.

MICHAEL CHOICE

OUTFIELDER

Height/Weight: 6-0 / 215

Birthdate: November 10, 1989

Birthplace/Resides: Fort Worth, Texas / Arlington, Texas

Major League Service: None

Obtained: Selected in the 1st round (10th selection overall) of the 2010

First-Year Player Draft

Contract Status: First year of a one-year contract through 2011.

A's

2010 HIGHLIGHTS

Was the A's first round selection in the First-Year Player Draft and signed July 29...went 0 for 7 with two walks in three games with the A's affiliate in the Arizona Rookie League before he was transferred to Single-A Vancouver of the Short-Season Northwest League Aug. 6...batted .284 with seven home runs and 26 RBI in 27 games with the Canadians for a .266 average in 30 games overall...hit .316 (25 for 79) with six of his seven home runs and 21 of his 26 RBI against right-handed pitching compared to .133 (4 for 30) against left-handers...his average improved to .294 with runners in scoring position...five of his seven home runs came with runners on base...batted .393 during the day and .222 at night...compiled a .158 (3 for 19) average when leading off an inning...hit third 20 times, second seven times, fourth twice and sixth once...appeared in 29 games in center field, including all 27 of his outings with Vancouver... was named the A's third best prospect by *Baseball America* following the season and was also tabbed by the magazine as the number two prospect in the Northwest League.

MINORS: Made his professional debut Aug. 3 against the Padres' AZL affiliate and was 0 for 2 in a start at designated hitter...went 0 for 13 over his first five games before a 2 for 4 performance Aug. 9 against Tri-Cities began a six-game hitting streak (11 for 25, .440)...connected for his first professional home run Aug. 13 against Everett and then hit four home runs over a six-game span from Aug. 17 to 23...had 15 RBI over that stretch, including a season-high five Aug. 20 against Boise...went 4 for 4 with three doubles in the final regular season game Sept. 5 against Everett...then appeared in two postseason games for Vancouver, going 3 for 9 (.333) with a walk...the Canadians were swept in the best of three semi-finals and he was transferred to Kane County Sept. 11 for the Midwest League Semi-Finals...went 4 for 12 (.333) with two home runs and four RBI in three postseason games with the Cougars.

PERSONAL/MISCELLANEOUS

Michael B. Choice was originally signed by A's scout Armann Brown...attended the University of Texas-Arlington and left as the Mavericks' career leader in home runs (34)...reached base safely in 157 of 166 collegiate games...was named Southland Conference Player and Hitter of the Year as a junior in 2010...hit a league-leading .383 with 16 home runs and 59 RBI while leading the nation with a school and conference record 76 walks (.568 on-base percentage)...reached base safely in all 60 games, giving him a 72-game reaching base streak dating back to 2009...earned *Baseball America* 1st-Team All-America honors...was named Southland Conference Freshman of the Year in 2008 after hitting .376 with seven home runs and 51 RBI...played for the USA Baseball Collegiate National Team following the 2009 season...graduated from Timberview High School.

					LII	FΕΤ	IME	PL/	AYIN	NG F	ECC	ORD)							
Year	Club	AVG.	G	AB	R	Н	2B	3B	HR	RBI	SH	SF	HP	ВВ	SO	SB	CS	SLG	OBP	Е
2010	Arizona A's	.000	3	7	1	0	0	0	0	0	0	0	0	2	2	0	0	.000	.222	0
	Vancouver	.284	27	102	20	29	10	2	7	26	0	1	3	15	43	6	1	.627	.388	2

CAREER TRANSACTIONS

2010 — Selected by the Oakland Athletics organization in the 1st round (10th selection overall) of the First-Year Player Draft.

VINNIE CHULK

54

RIGHT-HANDED PITCHER

Height/Weight: 6-2 / 200 Bats/Throws: Right / Right
Birthdate: December 19, 1978 Opening Day Age: 32
Birthplace/Resides: Miami, Florida / Miami, Florida

Major League Service: 4 years, 62 days

Obtained: Signed as a free agent to a minor league contract, December

11, 2010

Contract Status: First year of a one-year contract through 2011.



CAREER HIGHLIGHTS

Has pitched for three teams in a seven-year career that includes stops in Toronto (2003-06), San Francisco (2006-08) and Cleveland (2009)...has a 4.33 ERA in 252 career appearances but has not pitched in the majors since 2009, when he appeared in eight games with Cleveland...his last big league outing came May 5, 2009 at Toronto...pitched for Hiroshima in the Japanese Leagues last year after he was released by the Pirates organization July 22...allowed just 4 of 37 (11.8%) inherited runners to score in 2005, which was the lowest mark in the American League...named the Southern League's Most Outstanding Pitcher in 2002 after leading the league with 13 wins and a 2.96 ERA.

2010 HIGHLIGHTS

Began the year at Triple-A Indianapolis in the Pittsburgh farm system but finished it with Hiroshima of the Japanese Leagues...was 1-0 with a 4.96 ERA in 28 relief appearances with the Indians before he was released July 22...went to Japan and logged a 2-0 mark with one save and a 5.79 ERA in 16 relief appearances for Hiroshima...with the Indians, allowed a .293 opponents batting average...that included a .278 (22 for 79) mark against right-handed hitters and .315 (17 for 54) against left-handers...opponents hit .345 with all three of his home runs when leading off an inning...however, they batted .200 with runners in scoring position and two outs...posted a 3.31 ERA in 15 appearances at home and had a 6.61 ERA in 13 games on the road...allowed 5 of 13 (38.5%) inherited runners to score...tossed at least 1.0 inning in 25 of his 28 outings.

INDIANAPOLIS: Allowed eight runs on seven hits and a walk in his season debut April 8 against Columbus and retired just one batter...yielded a total of 16 runs over his first four outings (4.0 ip, 36.00 ERA) and opponents were 17 for 29 (.586) before he was placed on the disabled list April 20 with a strained lower back...was reinstated April 27 and did not allow a run in 22 of his final 24 outings... posted a 0.63 ERA and allowed a .211 opponents batting average over that span...allowed just one home run in 28.2 innings...had an eight-game, 11.2-inning scoreless streak from May 24 to June 14...struck out a season high five batters in 2.0 perfect innings against Charlotte May 27...finished May with a 0.71 ERA and .178 opponents batting average in 10 appearances and then posted a 0.82 ERA in 10 outings in June...his only decision of the season came June 1 when he tossed 2.0 scoreless innings against Gwinnett for the win.

CAREER

2009—Spent entire season in Cleveland organization after attending spring training as a non-roster invitee...made one appearance with Triple-A Columbus before his contract was selected by Cleveland April 11...was scored upon in each of his first three appearances with the Indians...surrendered his only home run in his second appearance; a grand slam to Kansas City's John Buck April 14 at Kauffman Stadium... did not allow a run in his final three outings in April (5.1 ip)...allowed a combined three runs in his first two games in May and was designated for assignment May 7...was outrighted to Columbus May 14, where he spent the remainder of the season...recorded his first save May 28 vs. Charlotte...picked up his final three saves in his next three appearances from June 3-9...worked 1.0 scoreless inning and recorded his only win June 12 vs. Louisville...was charged with two runs in 1.0 inning in his final outing July 7 vs. Indianapolis...missed the final two months with a right ankle sprain.

2008—Began the season on the disabled list with a shoulder ailment that curtailed his 2007 campaign as well...was 0-3 with a 4.83 ERA in 27 appearances with the Giants after being reinstated from 15-day

DL April 16...during his first four appearances in June, his ERA rose from 2.92 to 5.10 as he allowed nine runs in 5.1 innings...over a longer stretch, he had allowed 12 earned runs in 13.2 innings spanning his last 12 outings...was designated for assignment June 24 and sent outright to Triple-A Fresno July 1...finished the year with the Grizzlies, going 0-1 with two saves and a 3.65 ERA in 22 games...held right-handed hitters to a .255 average while lefties hit .297 with three home runs.

2007—Posted a solid campaign in his first full year with the Giants, appearing in 57 games with a 5-4 record and 3.57 ERA...however, missed the final month of the season due to a circulatory problem in his right arm...was originally placed on the 15-day disabled list Aug. 28, before being transferred to the 60-day DL Sept. 7...at the time of the injury, he was tied for the staff lead in appearances...went 5-2 with a 3.20 ERA in his last 43 outings beginning May 7...picked up his first win in a Giants uniform May 17 at Houston, tossing a perfect 11th inning...collected his first Major League hit Aug. 20 at Florida, a single off Sergio Mitre.

2006—Opened the year in Toronto but became a key component of the San Francisco bullpen after being acquired in a July 21 deal...was unscored upon in 19 of his 28 outings in a Giants uniform while holding opponents to a .210 batting average...allowed just 5 of 20 (25.0%) inherited runners to score... averaged 10.1 strikeouts per nine innings, fanning 25 batters in 22.1 frames...in 20 relief appearances with the Blue Jays, went 1-0 with a 5.25 ERA.

2005—Pitched the entire season at the Major League level, posting a 3.88 ERA and establish career bests with 62 appearances and 72.0 innings...allowed just 4 of 37 (11.8%) inherited runners to score, which was the lowest mark in the American League...limited right-handed hitters to a .231 batting average and three home runs.

2004—Began the season at Triple-A Syracuse but was recalled by Toronto May 26 and stayed with the Blue Jays the remainder of the campaign...appeared in 47 games with Toronto, going 1-3 with two saves and a 4.66 ERA...allowed 7 of 22 (32.8%) inherited runners to scored...forged a 2.16 ERA in 17 outings prior to the All-Star Break...earned his first career save with 2.0 scoreless innings at Oakland June 4... logged his first big league victory Sept. 19 with 1.1 scoreless innings against visiting Tampa Bay.

2003—Was recalled from Syracuse Sept. 2 and made his Major League debut Sept. 8 at Yankee Stadium with 2.0 scoreless innings...made three big league appearances overall and had a 5.06 ERA...led the Syracuse pitching staff in strikeouts (90) and tied for the team lead in wins (8) and starts (21).

2002—Named the Southern League's Most Outstanding Pitcher after leading the league with 13 wins and a 2.96 ERA in 25 games, 24 starts, for Double-A Tennessee...was promoted to Syracuse for two late season outings...was the Webster Award winner as Tennessee's MVP...tied for the organizational lead with 13 victories while ranking fifth with 110 strikeouts...named to the SL Midseason and Postseason All-Star Teams.

2001—Ranked second in the Florida State League with a ratio of 13.21 strikeouts per nine innings, fanning 50 batters in 34.2 innings for Single-A Dunedin...also pitched in 24 games at Tennessee and five contests with Syracuse.

2000—Began his profession career with a 14-game, 13-start stint for Single-A Medicine Hat in the Pioneer League...was 2-4 with a 3.80 ERA.

PERSONAL/MISCELLANEOUS

Charles Vincent Chulk...is a 1996 graduate of Palmetto Senior High School in Miami, where he was named the team MVP and earned the Best Pitcher Award during his senior year...graduated from St. Thomas University in 2000 with a degree in sports management...was a three-time recipient of the Sun Conference's Best Pitcher Award (1998-2000) while also being tabbed as the Regional Pitcher-of-the-Year as a senior in 2000.

					L	IFE'	ТІМ	E PI	ГСН	ING F	REC	ORD)							
Year	Club	W	L	ERA	G	GS	CG	SHO	sv	IP	Н	R	ER	HR	НВ	ВВ	IBB	SO	WP	BK
2000	Medicine Hat	2	4	3.80	14	13	0	0	0	68.2	75	36	29	5	2	20	0	51	3	0
2001	Dunedin	1	2	3.12	16	1	0	0	1	34.2	38	16	12	2	0	13	1	50	4	0
	Syracuse	1	0	1.50	5	0	0	0	0	6.0	5	1	1	0	0	4	0	3	3	0
	Tennessee	2	5	3.14	24	1	0	0	2	43.0	34	15	15	5	2	8	1	43	1	0
2002	Tennessee	13	5	2.96	25	24	0	0	1	152.0	133	55	50	12	5	53	0	108	6	0
	Syracuse	0	1	5.79	2	1	0	0	0	4.2	6	6	3	0	0	6	0	2	2	0
2003	Syracuse	8	10	4.22	23	21	1	0	0	119.1	118	70	56	14	5	46	0	90	5	0
	TORONTO	0	0	5.06	3	0	0	0	0	5.1	6	3	3	0	0	3	0	2	0	0
2004	Syracuse	4	2	2.83	18	0	0	0	3	28.2	27	13	9	5	1	11	2	26	0	0
	TORONTO	1	3	4.66	47	0	0	0	2	56.0	59	30	29	6	1	27	1	44	2	0
2005	TORONTO	0	1	3.88	62	0	0	0	0	72.0	68	33	31	9	1	26	3	39	5	0
2006	TORONTO	1	0	5.25	20	0	0	0	0	24.0	29	16	14	4	2	5	0	18	1	0
	Syracuse	3	2	2.25	19	0	0	0	1	32.0	20	8	8	4	2	14	1	43	2	0
	SAN FRANCISCO		3	5.24	28	0	0	0	0	22.1	17	13	13	2	1	15	2	25	3	0
2007	SAN FRANCISCO	5	4	3.57	57	0	0	0	0	53.0	53	22	21	3	2	14	2	41	2	0
2008	Fresno	0	1	3.65	22	2	0	0	2	24.2	25	10	10	3	1	13	0	21	4	0
	SAN FRANCISCO	0	3	4.83	27	0	0	0	0	31.2	33	18	17	6	2	8	2	16	1	0
2009	Columbus	1	0	2.08	18	0	0	0	4	21.2	22	7	5	0	0	7	0	16	1	0
	CLEVELAND	0	1	3.75	8	0	0	0	0	12.0	10	6	5	1	0	10	0	4	0	0
2010	Indianapolis	1	0	4.96	28	0	0	0	0	32.2	39	18	18	3	0	12	1	38	0	0
	Hiroshima (Japan)		0	5.79	16	0	0	0	1	18.2	24	15	12	0	1	7	0	12	0	3
AL To		2	5	4.36	140	0	0	0	2	169.1	172	88	82	20	4	71	4	107	8	0
NL To	*****	7	10	4.29	112	0	0	0	0	107.0	103	53	51	11	5	37	6	82	6	0
ML To	L Totals		15	4.33	252	0	0	0	2	276.1	275	141	133	31	9	108	10	189	14	0

CAREER TRANSACTIONS

2000 — Selected by the Toronto Blue Jays organization in the 12th round of the June Draft. 2006 — Traded to the San Francisco Giants with infielder Shea Hillenbrand for pitcher Jeremy Accardo, July 21. 2007 — On disabled list, August 26 to October 29 2008 — On disabled list, March 21 to April 15; included rehabilitation assignment to Fresno, April 4 to 14. Elected free agency, September 29. 2009 — Signed by the Cleveland Indians to a minor league contract, January 21. Elected free agency, October 6; signed by the Pittsburgh Pirates to a minor league contract, December 10. 2010 — Released, July 22; signed by Hiroshima (Japan). Signed by the Oakland Athletics to a minor league contract, December 11.

			٧	S.	TH	E A	MERICA	N LE	ΑG	UE				
2010 ERA	W		s	G	ΙP	ER	CAREER vs. TEAM	ERA	W		s	G	ΙP	ER
LINA	0	0	0	0	0.0	0	Baltimore	7.58	1	1	0	17	19.0	16
_	-	•	-	-		-					•			
_	0	0	0	0	0.0	0	Boston	4.76	0	0	0	15	17.0	9
_	0	0	0	0	0.0	0	Chicago	0.00	0	0	0	5	9.0	0
_	0	0	0	0	0.0	0	Cleveland	1.69	0	0	0	6	5.1	1
_	0	0	0	0	0.0	0	Detroit	3.27	0	0	0	8	11.0	4
_	0	0	0	0	0.0	0	Kansas City	7.36	0	0	0	4	3.2	3
_	0	0	0	0	0.0	0	Los Angeles	1.69	0	0	0	3	5.1	1
_	0	0	0	0	0.0	0	Minnesota	3.86	0	0	0	3	4.2	2
_	0	0	0	0	0.0	0	New York	4.78	1	2	0	23	26.1	14
_	0	0	0	0	0.0	0	Oakland	7.62	0	0	1	11	13.0	11
_	0	0	0	0	0.0	0	Seattle	2.87	0	0	0	11	15.2	5
_	0	0	0	0	0.0	0	Tampa Bay	2.84	1	0	0	16	19.0	6
_	0	0	0	0	0.0	0	Texas	3.60	0	1	0	8	10.0	4
-	0	0	0	0	0.0	0	Toronto	10.13	0	1	0	3	2.2	3

			١	/S.	TH	Εľ	ATIONA	L LE	٩G	UE				
2010							CAREER							
ERA	W	L	S	G	ΙP	ER	vs. TEAM	ERA	W	L	S	G	ΙP	ER
_	0	0	0	0	0.0	0	Arizona	1.38	0	1	1	10	13.0	2
_	0	0	0	0	0.0	0	Atlanta	0.00	0	0	0	5	3.2	0
_	0	0	0	0	0.0	0	Chicago	4.15	0	0	0	6	4.1	2
_	0	0	0	0	0.0	0	Cincinnati	3.38	0	1	0	3	2.2	1
_	0	0	0	0	0.0	0	Colorado	5.31	0	1	0	17	20.1	12
_	0	0	0	0	0.0	0	Florida	1.13	2	0	0	8	8.0	1
_	0	0	0	0	0.0	0	Houston	5.79	1	2	0	5	4.2	3
_	0	0	0	0	0.0	0	Los Angeles	10.24	0	1	0	14	9.2	11
_	0	0	0	0	0.0	0	Milwaukee	1.69	0	1	0	6	5.1	1
_	0	0	0	0	0.0	0	New York	4.91	0	0	0	3	3.2	2
_	0	0	0	0	0.0	0	Philadelphia	3.52	0	1	0	6	7.2	3
_	0	0	0	0	0.0	0	Pittsburgh	2.84	0	1	0	7	6.1	2
_	0	0	0	0	0.0	0	San Diego	1.98	1	1	0	16	13.2	3
_	0	0	0	0	0.0	0	San Francisco	0.00	0	0	0	2	1.1	0
_	0	0	0	0	0.0	0	St. Louis	27.00	0	0	0	2	1.1	4

				N	ION	ΤH	ILY BRE	AKDO	1W	١			
2010							CAREER						
ERA	W	L	S	G	ΙP	ER	by MONTH	ERA	W	L	S	G	IP ER
_	0	0	0	0	0.0	0	April	3.57	0	2	0	44	53.0 21
_	0	0	0	0	0.0	0	May	4.40	1	5	0	38	47.0 23
_	0	0	0	0	0.0	0	June	3.44	3	0	2	46	52.1 20
_	0	0	0	0	0.0	0	July	3.53	1	2	0	41	43.1 17
_	0	0	0	0	0.0	0	August	5.83	1	5	0	51	46.1 30
_	0	0	0	0	0.0	0	September	5.77	1	1	0	32	34.1 22

7.00 0 0 0 9 9.0 7

0 0 0 0 0.0 0 Washington

				Р	ITC	HII	NG BREA	KDO	W	N	
2010 ERA	W	L	s	G	IP	ER	CAREER by CATEGORY	ERA	W	L	S G IP ER
_	0	0	0	0	0.0	0	Home	3.81	5	6	1 129 151.0 64
_	0	0	0	0	0.0	0	Road	4.95	2	9	1 123 125.1 69
_	0	0	0	0	0.0	0	Day	4.13	3	6	1 89 100.1 46
_	0	0	0	0	0.0	0	Night	4.45	4	9	1 163 176.0 87
_	0	0	0	0	0.0	0	Pre-ASG	3.81	4	7	2 137 163.0 69
_	0	0	0	0	0.0	0	Post-ASG	5.08	3	8	0 115 113.1 64
_	0	0	0	0	0.0	0	Starter	_	0	0	0 0 0 0
-	0	0	0	0	0.0	0	Reliever	4.33	7	15	2 252 276.1 133

DALLIAI	(I) D		<u> </u>		ш	N	
	ERA	W	L	S	G	IP	ER
Angel Stadium	27.00	0	0	0	1	0.1	1
AT&T Park	4.03	3	5	0	57	58.0	26
Bithorn Stadium	0.00	0	0	0	1	1.0	0
Busch Stadium	18.00	0	0	0	1	1.0	2
Camden Yards	10.29	0	0	0	7	7.0	8
Chase Field	2.70	0	1	0	6	6.2	2
Citizens Bank Park	1.80	0	0	0	4	5.0	1
Comerica Park	2.08	0	0	0	2	4.1	1
Coors Field	10.80	0	1	0	8	8.1	10
Dodger Stadium	7.71	0	1	0	5	2.1	2
Fenway Park	7.36	0	0	0	8	7.1	6
Great American	0.00	0	0	0	1	0.1	0
Kauffman Stadium	7.71	0	0	0	3	2.1	2
Metrodome	5.40	0	0	0	1	1.2	1
Miller Park	9.00	0	1	0	3	1.0	1
Minute Maid Park	4.50	1	0	0	2	2.0	1
Oakland Coliseum	5.19	0	0	1	6	8.2	5
Original Yankee Stadium	8.31	0	2	0	11	13.0	12
PETCO Park	4.76	0	1	0	8	5.2	3
PNC Park	0.00	0	0	0	5	4.0	0
Progressive Field	2.00	0	0	0	6	9.0	2
Rangers Ballpark	4.76	0	1	0	5	5.2	3
RFK Stadium	7.71	0	0	0	2	2.1	2
Rogers Centre	4.00	2	2	1	72	87.2	39
Safeco Field	0.00	0	0	0	3	5.2	0
Shea Stadium	0.00	0	0	0	1	1.0	0
Sun Life Stadium	1.42	1	0	0	6	6.1	1
Tropicana Field	0.00	0	0	0	4	5.1	0
Turner Field	0.00	0	0	0	3	3.0	0
U.S. Cellular Field	0.00	0	0	0	2	4.0	0
Wrigley Field	4.15	0	0	0	6	4.1	2
Yankee Stadium	0.00	0	0	0	2	2.0	0

BALLPARK BREAKDOWN

Pitcher							
Year	Pct.	G	PO	Α	Ε	TC	DP
2003	1.000	3	0	3	0	3	0
2004	1.000	47	3	6	0	9	0
2005	.895	62	4	13	2	19	2
2006	1.000	48	3	5	0	8	0
2007	.857	57	2	4	1	7	1
2008	1.000	27	3	4	0	7	0
2009	.750	8	1	2	1	4	0
Totals	.930	252	16	37	4	57	3

FIELDING STATISTICS

CHULK'S CAREER HIGHS

Low Hit Complete Game: None

Innings Pitched: 3.0 (four times), last: April 14, 2006 at Chicago (AL)

Strikeouts: 4 (twice), last: August 15, 2007 at Atlanta

Longest Winning Streak: 4, May 17 to July 27, 2007

Longest Losing Streak: 5, August 13, 2006 to May 6, 2007

 $\textbf{Longest Scoreless Streak: } 14.2, \ \mathsf{June\ 8} \ \mathsf{to} \ \mathsf{July\ 6}, \\ 2004$

GABE DEHOYOS

72

RIGHT-HANDED PITCHER

Height/Weight: 5-11 / 261 Bats/Throws: Right / Right
Birthdate: April 14, 1980 Opening Day Age: 30
Birthplace/Resides: Carlsbad, New Mexico / Artesia, New Mexico

Major League Service: None

Obtained: Signed as a free agent to a minor league contract, November

12, 2010

Contract Status: First year of a one-year contract through 2011.



CAREER HIGHLIGHTS

Is 30-15 with 39 saves and a 2.43 ERA (122 er in 452.2 ip) in 274 career minor league appearances...has 467 strikeouts in 452.2 innings, an average of 9.28 per nine innings...has yielded just 15 home runs, or one per 30.2 innings...was originally signed by the Kansas City Royals organization July 16, 2004 after spending two and one-half seasons with Schaumburg of the independent Northern League...selected by San Diego in the minor league portion of the Rule 5 draft following the 2007 season and spent two years in the Padres farm system before spending 2010 in the Angels organization.

2010 HIGHLIGHTS

Spent the entire season at Triple-A Salt Lake where he compiled a 5-1 record, one save and a 3.06 ERA in 38 appearances, all in relief...had career highs in hits (72), earned runs (28) and hit batters (5)...allowed just four home runs in 82.1 innings, but the home runs matched his career high...ranked fifth among Pacific Coast League relievers in opponents batting average (.235) and strikeouts per nine innings (8.74)...his 80 strikeouts were second best on the Bees pitching staff...the opponents batting average broke down to .186 (35 for 188) against right-handed hitters, .311 (37 for 119) with three of his four home runs against left-handers...yielded a .176 mark to batters leading off an inning...allowed 13 of 25 (52.0%) inherited runners to score...converted 1 of 2 (50.0%) save opportunities...tossed at least 1.0 inning in 36 of his 38 outings, including 2.0 or more 27 times.

SALT LAKE: Started slowly as he allowed three runs in two of his first four outings and had a 5.51 ERA over his first nine appearances through May 9...then tossed at least 2.0 innings in each of his next nine outings (2 er in 21.2 ip, 0.83 ERA), lowering his season ERA to 2.84 through games of June 15... was placed on the disabled list June 17 with an infection in his mouth...was reinstated from the DL June 30...struck out a season high six batters in 3.1 innings, July 4 against Tacoma...tossed a season high 3.2 innings July 8 at Las Vegas...issued a season-high four walks July 31 at Portland...yielded a season high four runs on a season high six hits in 2.0 innings Aug. 8 against New Orleans...did not allow a run the rest of the way, finishing the season with a seven-game, 17.2-inning scoreless streak (12 h, 4 bb, 19 so)...posted three of his five wins over that span.

CAREER

2009—Combined for a 1-4 record, one save and a 1.97 ERA in 35 appearances, including one start, with Triple-A Portland, Double-A San Antonio and the Padres affiliate in the Arizona Rookie League...yielded just one home run in 50.1 innings...allowed a .249 opponents batting average, including .228 against right-handed hitters and .278 against left-handers...opponents hit .212 with the bases empty, .287 with runners on...began the season at Portland and was 1-1 with a 0.56 ERA in nine relief appearances when he was placed on the disabled list May 6 with a strained right elbow...was sent to the AZL Padres on a rehab assignment July 13 and posted a 3.12 ERA in seven games, one start...was reinstated from the DL July 28 and transferred to Double-A San Antonio...finished the season with the Missions, going 0-3 with a save and a 2.45 ERA in 19 relief appearances...did not allow a run in two postseason appearances (2.0 ip, 1 h, 2 bb, 3 so)...was 0-1 with 12 saves and a 4.43 ERA in 20 relief appearances for Mazatlan in the Mexican Winter League following the season...tied for the league lead in saves.

2008—Pitched the entire season at Double-A San Antonio, going 6-4 with four saves and a 2.69 ERA in a career-high 60 relief appearances...the appearances tied for fourth in all of minor league baseball... tied for first in the Texas League in appearances and tied for fifth in strikeouts (110)...ranked second

among TL relievers in strikeouts per nine innings (11.83) and fourth in opponents batting (.228)...was named the Padres Minor League Pitcher of the Month for May, going 3-1 with one save and a 0.40 ERA in 11 relief appearances...struck out 30 and issued only nine walks, while holding opponents to a .135 average...made one postseason appearance for the Missions (1.1 ip, 4 h, 3 r, 3 er, 1 bb, 4 so, 20.25 ERA).

2007—In his last season in the Royals organization, he pitched for Double-A Wichita and Triple-A Omaha...went 6-1 with four saves and a 2.45 ERA in 38 combined games, including two starts, between his two stops...held left handed-hitters to a .159 average in the Texas League...was 0-1 with a 5.52 ERA in nine relief appearances at Omaha from May 29 to July 3...pitched for Mazatlan in the Mexican Winter League following the season and was 1-0 with seven saves, a 0.61 ERA and .154 opponents batting average in 16 appearances.

2006—Split the season between Double-A Wichita and Single-A High Desert...went 5-2 with a career-high 20 saves and a 2.04 ERA in 50 combined relief appearances...struck out 65 compared to 33 walks...allowed only one home run and held opponents to a .159 average...was 2-0 with a 2.45 ERA in four postseason games for Wichita (7.1 ip, 5 h, 2 r, 2 er, 4 bb, 3 so)...posted a 3.07 ERA in 14 relief appearances for Grand Canyon in the Arizona Fall League following the season.

2005—Made three stops during the season at Single-A Burlington and High Desert and Triple-A Omaha...combined for a 6-1 record, five saves and a 2.10 ERA in 37 games, three starts...pitched 28 of his 37 games with Burlington, including his first three career starts...had a win and a 6.75 ERA in two postseason appearances at High Desert (2.2 ip, 2 h, 2 r, 2 er, 1 bb, 2 so).

2004—Began the season with Schaumburg in the independent Northern League and was 3-2 with nine saves and a 2.51 ERA in 22 relief appearances when he was signed by Kansas City July 16...went 1-2 with five saves and a 2.28 ERA in 16 games with Single-A Burlington.

2003—Returned to Schaumburg for the second consecutive season and was 4-0 with three saves and a 2.44 ERA in 38 relief appearances...allowed a .203 opponents batting average...surrendered just two home runs in 59.0 innings.

2002—Signed with Schaumburg of the independent Northern League and was 1-1 with a 3.18 ERA in 18 relief appearances...allowed a .241 opponents batting average.

PERSONAL/MISCELLANEOUS

Gabriel DeHoyos...graduated from Artesia (NM) High School...attended Yavapai Junior College and then Eastern New Mexico University...received First-Team All-Lone Star Conference honors in 2001.

					L	IFE'	TIMI	E PI	ГСН	ING R	RECO	DRD	1							
Year	Club	w	L	ERA	G	GS	CG	SHO	SV	IP	Н	R	ER	HR	НВ	ВВ	IBB	SO	WP	вк
2002	Schaumburg (Ind.)) 1	1	3.18	18	0	0	0	0	22.2	19	8	8	2	1	15	3	20	1	0
2003	Schaumburg (Ind.) 4	0	2.44	38	0	0	0	3	59.0	44	23	16	2	3	23	1	44	4	1
2004	Schaumburg (Ind.) 3	2	2.51	22	0	0	0	9	32.1	31	12	9	1	0	8	1	44	3	0
	Burlington	1	2	2.28	16	0	0	0	5	23.2	19	6	6	0	0	11	0	26	2	0
2005	Omaha	0	0	23.14	2	0	0	0	0	2.1	3	7	6	1	0	5	0	0	0	0
	Burlington	4	1	1.56	28	3	0	0	3	69.1	51	24	12	2	1	27	1	81	12	1
	High Desert	2	0	0.93	7	0	0	0	2	9.2	10	1	1	0	0	2	0	7	0	0
2006	Wichita	2	1	1.64	22	0	0	0	7	33.0	20	7	6	1	0	19	2	28	1	0
	High Desert	3	1	2.51	28	0	0	0	13	28.2	13	10	8	0	0	14	0	37	3	0
2007	Omaha	0	1	5.52	9	0	0	0	0	14.2	20	9	9	2	0	5	1	9	2	0
	Wichita	6	0	1.64	29	2	0	0	4	55.0	38	11	10	2	0	19	0	44	1	0
2008	San Antonio	6	4	2.69	60	0	0	0	4	83.2	71	27	25	2	1	33	1	110	5	1
2009	Portland	1	1	0.56	9	0	0	0	0	16.0	10	1	1	0	3	9	1	12	1	0
	AZL Padres	0	0	3.12	7	1	0	0	0	8.2	11	7	3	0	0	3	0	10	1	1
	San Antonio	0	3	2.45	19	0	0	0	0	25.2	27	9	7	1	0	9	1	23	0	0
2010	Salt Lake	5	1	3.06	38	0	0	0	1	82.1	72	31	28	4	5	33	0	80	6	0

CAREER TRANSACTIONS

2002 — Signed by Schaumburg of the independent Northern League. 2004 — Signed by the Kansas City Royals to a minor league contract, July 16. 2007 — Selected by the San Diego Padres in the Triple-A Phase of the Rule 5 draft, December 6. 2010 — Released, January 25; signed by the Los Angeles Angels to a minor league contract, February 12. Elected free agency, November 6; signed by the Oakland Athletics to a minor league contract, November 12.

WILLIE EYRE

45

RIGHT-HANDED PITCHER

Height/Weight: 6-0 / 225 **Bats/Throws:** Right / Right **Birthdate:** July 21, 1978 **Opening Day Age:** 32

Birthplace/Resides: Fountain Valley, California / Ft. Myers, Florida

Major League Service: 2 years, 124 days

Obtained: Signed as a free agent to a minor league contract, October

29, 2010

Contract Status: First year of a one-year contract through 2011.



CAREER HIGHLIGHTS

Has made 92 career appearances over parts of three seasons with Minnesota (2006) and Texas (2007, 2009) and has a 5.14 ERA...spent the entire 2010 season at Triple-A Oklahoma City...had five stints with Texas in 2009 after missing the entire 2008 season following 'Tommy John' ligament transplant surgery...was originally drafted by Minnesota in 1999 and played eight seasons in the Twins organization, making his ML debut in his final season in 2006...pitched in the Arizona Fall League in 2002 (Phoenix) and 2008 (Surprise).

2010 HIGHLIGHTS

Went 5-4 with two saves and a 3.50 ERA in 49 relief appearances with Triple-A Oklahoma City...allowed just two home runs in 72.0 innings...yielded a .264 opponents batting average, including .254 (30 for 118) against left-handed hitters and .272 (44 for 162) against right-handers...opponents hit .200 when leading of an inning but they had a .329 batting average with runners in scoring position...had a 2.17 ERA and .229 opponents batting average in 25 appearances on the road, a 4.93 ERA and .300 opponents average at home...posted a 0.84 ERA in the ninth inning...compiled a 2.64 ERA and .233 opponents average in 39 outings at night, 8.44 ERA and .396 opponents average in 10 day games...allowed 5 of 21 (23.8%) inherited runners to score...was 2 for 6 (33.3%) in save opportunities...tossed at least 1.0 innings in 46 of his 49 outings, including 2.0 or more 16 times.

OKLAHOMA CITY: Allowed 16 of his 36 runs over his first 12 outings for a 6.35 ERA, including April 27 against Memphis when he surrendered a season-high six runs, two earned, on six hits in 0.2 innings and took the loss...then posted a 2.62 ERA over his final 37 appearances...allowed a season-high seven hits in 2.0 innings June 23 at New Orleans...tossed a season-high 3.0 scoreless innings June 29 at Omaha...finished the month of June with a 2.12 ERA, his lowest monthly mark of the season...gave up his only home runs in back-to-back outings, July 3 at Albuquerque and July 7 against Nashville... pitched 3.0 perfect innings of relief July 19 at Iowa and matched his season high with four strikeouts... had an eight-game, 10.1-inning scoreless streak from Aug. 13 to Sept. 4...made one postseason appearance for the RedHawks (1.1 ip, 2 h, 1 bb).

CAREER

2009—Posted no record with a 4.50 ERA in 17 relief appearances for the Rangers...had five total stints with Texas: April 15-22, June 26-28, July 20-27, Aug. 19-21, and Sept. 4 to the end of season...was on the disabled list at the start of the season until April 14 and also from April 23-June 25, both times with a right groin strain...opponents batted .281 with no home runs...had a 2.89 ERA in eight outings in Arlington, 6.23 in nine road appearances...pitched more than 1.0 inning on three occasions...was activated from the 15-day disabled list April 15 and made his season debut that day vs. Baltimore, tossing 2.0 scoreless innings in Rangers' 19-6 win...it was his first big league outing since Aug. 16, 2007 vs. Kansas City...tossed 1.0 scoreless inning April 22 at Toronto, his third appearance after his DL stint...exited in the middle of the first batter in the 10th inning that night due to a recurrence of his right groin strain... was placed on 15-day disabled list April 23 and transferred to the 60-day DL June 3...was recalled a final time Sept. 4 and made nine of his 17 appearances of 2009 in September...over his last 11 appearances beginning Aug. 20, he allowed runs in just one game: a season-high five runs and six hits in 0.1 innings Sept. 22 at Oakland...posted no record with two saves and a 2.10 ERA over 19 games, including two starts, for Oklahoma City, holding opponents to a .205 average...lefties hit .237 with right-handers at .172...opposition hit .160 with runners in scoring position, including .143 with RISP and two outs...

allowed 2 of 10 inherited runners to score...his only starts came July 1 at Iowa (3.0 shutout innings) and July 5 vs. Omaha (4.0 shutout innings)...pitched more than 1.0 inning in 10 of his 17 relief outings... had a 1.35 ERA over eight games in August.

2008—Spent the bulk of his season strengthening his surgically-repaired right elbow in a rehabilitation program at the Rangers' training complex in Surprise, Arizona...progressed to the point that he was able to make eight starts in the Arizona Fall League with the Surprise Rafters from Oct. 10-Nov. 18...went 0-3 with a 6.49 ERA, 33 strikeouts and 8 walks...was limited to fewer than 4.0 innings in six of his eight outings, but tossed a season-high 4.2 innings of shutout ball Oct. 6 vs. Peoria with 5 strikeouts... notched a season-high eight strikeouts Oct. 25 vs. Mesa...held right-handers to a .250 average while lefties batted .358.

2007—Split the season between Triple-A Oklahoma and Texas before his season ended Aug. 27 with "Tommy John" ligament transplant surgery on his right elbow...the surgery was performed by Dr. Keith Meister at the Medical Center of Arlington...made 33 appearances, including two starts, for Texas... tossed 14.1 scoreless innings from May 23-June 10...earned the win in his Texas debut April 22 vs. Oakland, tossing 1.2 shutout innings...recorded his first career save May 5 vs. Toronto, a 3.0-inning rescue in the Ranger's 7-1 victory...posted a career-high six strikeouts May 28 at Oakland (4.0 ip)...made his first career start June 26 at Detroit...placed on the DL Aug. 17 for remainder of season...was transferred to the 60- day DL Sept. 4...tossed 7.1 shutout innings over five appearances for Oklahoma.

2006—Made his major league debut with Minnesota in relief April 6 at Toronto...earned his first major league win Aug. 26 at Chicago (AL) with 2.0 scoreless innings, allowing just one hit while in extra innings...posted a 1.56 ERA in nine August appearances.

2005—Spent the entire season with Triple-A Rochester...had a seven-game win streak, May 15-July 30...did not allow an earned run in seven consecutive appearances (8.0 ip), May 23-June 11...selected to the Triple-A All-Star game July 13 at Sacramento.

2004—Went 6-7 with a 3.64 ERA in 36 appearances, 21 starts, at Rochester...was 6-5 with a 4.00 ERA in his 21 starts and 0-2 with a 2.10 ERA with four saves in 15 relief appearances...ranked third on the club in starts (21), innings pitched (136.0) and strikeouts (91)...among International League leaders, ranked third in shutouts (1) and ninth in ERA.

2003—Began the season at Double-A New Britain...was the Twins' Minor League Player of the Week, June 7-13...had a season-high four-game win-streak, going 4-0 with a 0.00 ERA over a five-start span from June 8-24...did not allow a run in 29.0 innings, covering five-plus starts, June 8-30...selected to the Eastern League All-Star Game July 16 at New Britain, but did not play after being promoted to Rochester July 10...transferred back to New Britain Aug. 5.

2002—Began the season at Ft. Myers...went 4-1 with a 2.41 ERA in 17 relief appearances...was on the DL with right shoulder tendinitis, April 12-24...held right-handed batters to a .182 batting average with no homers...promoted to New Britain June 21...did not allow an earned run in nine consecutive appearances from July 12-Aug. 2 (16.0 ip)...ranked third on the club with six wins...pitched for Phoenix in Arizona Fall League.

2001—Began the season at Quad Cities...did not allow a run in his first 12 appearances (18.0 ip), April 5-May 7...held right-handed batters to a .196 average with one home run...promoted to Ft. Myers, May 24.

2000—Named the Midwest League Pitcher of the Week, April 16-22...tossed a two-hit shutout and a season-high 7.0 innings with 14 strikeouts April 21 vs. Wisconsin...ranked fourth on the club in strikeouts (81) and tied for fourth in starts (18).

1999—Began the season at Elizabethton...tossed his first career complete game (9.0 ip) Aug. 13 vs. Johnson County...tied for the club lead with six wins...led the league with one complete game...promoted to Quad Cities Aug. 31 and made two starts.

PERSONAL/MISCELLANEOUS

William Mays Eyre was originally signed by Twins scout Lee MacPhail...wife Rachel (Lucas)...sons Jackson (12/14/04) and Parker (10/27/06); daughter Lily (11/7/08)...1996 graduate of Cyprus (UT) High School where he was All-Region in 1995-96 and All-State in 1996...attended College of Eastern Utah where he was an All-America selection as an outfielder in 1997 and 1999...brother of major league pitcher Scott Eyre.

					L	IFE'	TIM	E PI	ГСН	ING F	REC	ORD	ı							
Year	Club	W	L	ERA	G	GS	CG	SHO	SV	IP	Н	R	ER	HR	НВ	ВВ	IBB	SO	WP	BK
1999	Elizabethton	6	3	4.53	16	10	1	0	0	57.2	60	38	29	4	4	34	0	59	7	1
	Quad City	1	0	4.26	2	2	0	0	0	12.2	8	6	6	0	1	6	0	10	1	0
2000	Quad City	5	7	4.61	26	18	1	1	0	99.2	104	64	51	9	5	56	0	81	9	0
2001	Quad City	3	0	2.42	17	0	0	0	4	22.1	19	6	6	1	1	2	0	21	1	0
	Fort Myers	2	5	2.52	32	0	0	0	1	64.1	54	27	18	2	4	33	2	51	5	0
2002	Fort Myers	4	1	2.41	19	0	0	0	2	33.2	28	9	9	0	1	13	1	25	1	0
	New Britain	6	4	3.24	28	0	0	0	2	50.0	40	21	18	1	3	21	0	43	5	0
2003	New Britain	6	5	3.46	29	10	1	1	0	96.1	93	42	37	6	6	38	4	66	5	0
	Rochester	0	2	6.00	6	5	0	0	0	24.0	30	18	16	2	2	16	0	23	2	0
2004	Rochester	6	7	3.64	36	21	1	1	4	136.0	131	60	55	13	4	53	1	91	6	1
2005	Rochester	10	3	2.72	56	0	0	0	7	82.2	79	30	25	3	4	28	1	74	4	0
2006	MINNESOTA	1	0	5.31	42	0	0	0	0	59.1	75	36	35	8	6	22	4	26	4	0
2007	Oklahoma	1	0	0.00	5	0	0	0	1	7.1	2	0	0	0	0	1	0	8	0	0
	TEXAS	4	6	5.16	33	2	0	0	1	68.0	78	42	39	8	1	32	4	42	5	0
2008	Oklahoma							(1	njure	d — did	not pit	ch)								
2009	TEXAS	0	0	4.50	17	0	0	0	0	18.0	18	9	9	0	0	6	2	8	0	0
	Oklahoma City	0	0	2.10	19	2	0	0	2	34.1	24	8	8	1	1	12	2	25	1	1
2010	Oklahoma City	5	4	3.50	49	0	0	0	2	72.0	74	36	28	2	1	25	2	59	6	0
ML To	otals	5	6	5.14	92	2	0	0	1	145.1	171	87	83	16	7	60	10	76	9	0

CAREER TRANSACTIONS

1999 — Selected by the Minnesota Twins organization in the 23rd round of the June Draft. 2006 — Elected free agency (contract non-tender), December 13; signed by the Texas Rangers to a minor league contract, December 28. 2007 — On disabled list, August 17 to October 14. Elected free agency October 20; re-signed by Texas to a minor league contract, October 21. 2009 — On disabled list, March 27 to April 14; included rehabilitation assignment to Oklahoma City, April 9 to 14. On disabled list April 23 to June 25; included rehabilitation assignment to Oklahoma City, June 17 to 25. 2010 — Elected free agency, October 15; signed by the Oakland Athletics to a minor league contract, October 29.

			٧	S.	ΤH	ΕA	MERICA	N LE	٩G	UE	=			
2010							CAREER							
ERA	W	L	S	G	ΙP	ER	vs. TEAM	ERA	W	L	S	G	ΙP	ER
_	0	0	0	0	0	0	Baltimore	0.93	0	0	0	6	9.2	1
_	0	0	0	0	0	0	Boston	5.40	0	0	0	2	5.0	3
_	0	0	0	0	0	0	Chicago	3.00	1	0	0	5	9.0	3
_	0	0	0	0	0	0	Cleveland	11.25	0	1	0	7	8.0	10
_	0	0	0	0	0	0	Detroit	6.59	1	0	0	7	13.2	10
_	0	0	0	0	0	0	Kansas City	7.71	0	1	0	9	11.2	10
_	0	0	0	0	0	0	Los Angeles	2.84	0	0	0	7	12.2	4
_	0	0	0	0	0	0	Minnesota	0.00	0	0	0	3	4.1	0
_	0	0	0	0	0	0	New York	2.70	0	0	0	4	6.2	2
_	0	0	0	0	0	0	Oakland	8.49	2	1	0	10	11.2	11
_	0	0	0	0	0	0	Seattle	3.86	0	0	0	6	9.1	4
_	0	0	0	0	0	0	Tampa Bay	2.57	1	1	0	4	7.0	2
_	0	0	0	0	0	0	Texas	7.50	0	0	0	4	6.0	5
_	0	0	0	0	0	0	Toronto	5.28	0	1	1	7	15.1	9

		١	/S.	TH	E 1	NATIONA	L LE	٩G	UE				
						CAREER							
W	L	S	G	ΙP	ER	vs. TEAM	ERA	W	L	S	G	IP	ER
0	0	0	0	0	0	Chicago	4.91	0	0	0	2	3.2	2
0	0	0	0	0	0	Cincinnati	9.00	0	0	0	1	1.0	1
0	0	0	0	0	0	Houston	0.00	0	0	0	3	2.0	0
0	0	0	0	0	0	Milwaukee	6.75	0	1	0	3	6.2	5
0	0	0	0	0	0	Pittsburgh	9.00	0	0	0	1	1.0	1
0	0	0	0	0	0	San Diego	0.00	0	0	0	1	1.0	0
	0 0 0 0 0	0 0 0 0 0 0 0 0 0 0	W L S 0 0 0 0 0 0 0 0 0 0 0 0 0 0 0 0 0	W L S G 0	W L S G IP 0	W L S G IP ER 0 0 0 0 0 0 0 0 0 0 0 0 0 0 0 0 0 0 0	W L S G IP ER vs. TEAM 0 0 0 0 0 0 Chicago 0 0 0 0 Cincinnati 0 0 0 0 Houston 0 0 0 0 Milwaukee 0 0 0 0 Pittsburgh	W L S G IP ER vs. TEAM ERA 0 0 0 0 0 0 Chicago 4.91 0 0 0 0 0 Cincinnati 9.00 0 0 0 0 Houston 0.00 0 0 0 0 Milwaukee 6.75 0 0 0 0 0 Pittsburgh 9.00	W L S G IP ER vs. TEAM ERA W 0 0 0 0 0 0 10 10 2 4.91 0 0	W L S G IP ER vs. TEAM ERA W L 0 0 0 0 0 0 10 <	W L S G IP ER vs. TEAM ERA W L S 0 0 0 0 0 Chicago 4.91 0	W L S G IP ER vs. TEAM ERA W L S G 0 0 0 0 0 0 10 <	W L S G IP ER vs. TEAM ERA W L S G IP 0 0 0 0 0 0 0 0 0 0 0 0 0 2 3.2 0 0 0 0 0 0 0 0 0 0 1 1 0 0 0 0 0 0 Houston 0.00 0 0 3 2.0 0 0 0 0 0 0 Milwaukee 6.75 0 1 0 3 6.2 0 0 0 0 0 0 Pittsburgh 9.00 0 0 0 1 1.0

				M	ION	ΤH	ILY BRE	<u> AKDO</u>	W	N_			
2010 ERA	W	L	s	G	IP	ER	CAREER by MONTH	ERA	W	L	S	G	IP ER
_	0	0	0	0	0	0	April	4.87	1	1	0	14	20.1 11
_	0	0	0	0	0	0	May	3.62	0	1	1	15	27.1 11
_	0	0	0	0	0	0	June	4.68	1	1	0	16	25.0 13
_	0	0	0	0	0	0	July	7.86	1	0	0	15	26.1 23
_	0	0	0	0	0	0	August	4.85	2	3	0	16	29.2 16
-	0	0	0	0	0	0	September	4.86	0	0	0	16	16.2 9

				Р	ITC	Ш	NG BREAI	KDO	W	N_				
2010							CAREER							
ERA	W	L	S	G	ΙP	ER	by CATEGORY	ERA	W	L	S	G	IP	ER
_	0	0	0	0	0	0	Home	3.30	3	3	1	42	71.0	26
_	0	0	0	0	0	0	Road	6.90	2	3	0	50	74.1	57
_	0	0	0	0	0	0	Day	5.27	1	1	0	28	42.2	25
_	0	0	0	0	0	0	Night	5.08	4	5	1	64	102.2	58
_	0	0	0	0	0	0	Pre-ASG	4.81	2	3	1	50	82.1	44
_	0	0	0	0	0	0	Post-ASG	5.57	3	3	0	42	63.0	39
_	0	0	0	0	0	0	Starter	12.86	0	1	0	2	7.0	10
_	0	0	0	0	0	0	Reliever	4.75	5	5	1	90	138.1	73

BALLPAF	<u> RK B</u>	RE.	<u>AK</u>	DC	W	N	
	ERA	W	L	S	G	IP	ER
Angel Stadium	1.50	0	0	0	3	6.0	1
Ballpark at Disney	54.00	0	1	0	1	0.1	2
Camden Yards	0.00	0	0	0	3	4.1	0
Comerica Park	9.35	0	0	0	4	8.2	9
Fenway Park	8.10	0	0	0	1	3.1	3
Great American	9.00	0	0	0	1	1.0	1
Kauffman Stadium	3.38	0	0	0	6	8.0	3
Metrodome	2.25	0	0	0	18	28.0	7
Miller Park	13.50	0	0	0	1	2.0	3
Minute Maid Park	0.00	0	0	0	2	1.1	0
Oakland Coliseum	9.39	1	0	0	6	7.2	8
Original Yankee Stadium	4.15	0	0	0	3	4.1	2
PNC Park	9.00	0	0	0	1	1.0	1
Progressive Field	12.60	0	1	0	5	5.0	7
Rangers Ballpark	4.40	3	3	1	26	45.0	22
Rogers Centre	9.00	0	1	0	5	9.0	9
Safeco Field	6.75	0	0	0	3	5.1	4
Tropicana Field	0.00	0	0	0	1	2.0	0
U.S. Cellular Field	3.00	1	0	0	2	3.0	1

	FIELD	ING	STA	TIST	TICS	•	
Pitcher							
Year	Pct.	G	PO	Α	Ε	TC	DP
2006	1.000	42	3	5	0	8	0
2007	1.000	33	6	11	0	17	1
2009	1.000	17	0	2	0	2	0
Totals	1.000	92	9	18	0	27	1

EYRE'S	CAREER HIGHS

Low Hit Complete Game: None

Innings Pitched: 4.2, June 26, 2007 at Detroit. As reliever: 4.0, May 28, 2007 at Oakland

Strikeouts: 6, May 28, 2007 at Oakland

Longest Winning Streak: 2, August 26, 2006 to April

22, 2007 Longest Losing Streak: 2 (twice), last: August 4 to

6, 2007

Longest Scoreless Streak: 14.0, May 23 to June 10, 2007

DANIEL FARQUHAR

RIGHT-HANDED PITCHER

Height/Weight: 5-11 / 180 Bats/Throws: Right / Right
Birthdate: February 17, 1987 Opening Day Age: 24

Birthplace/Resides: Pembroke Pines, Florida / Lafayette, Louisiana

Major League Service: None

Obtained: Acquired from the Toronto Blue Jays with Trystan Magnuson

for Rajai Davis, November 17, 2010

Contract Status: First year of a one-year contract through 2011



63

CAREER HIGHLIGHTS

Was originally selected by Toronto in the 10th round of the 2008 draft...was traded to the A's following the 2010 season in the Rajai Davis trade...compiled an 8-9 record, 39 saves and a 2.62 ERA (50 er in 171.2 ip) in 122 appearances, all in relief, in his three seasons in the Blue Jays organization...struck out 184 in 171.2 innings (9.65 per nine innings)...held the opposition to a .186 (111 for 598) batting average...led the Blue Jays farm system with 22 saves in 2009.

2010 HIGHLIGHTS

Was 4-3 with 17 saves and a 3.52 ERA in 53 appearances with Double-A New Hampshire...ranked third in the Eastern League in games pitched and tied for third in saves...also finished third among EL relievers with a .189 opponents batting average...led the Fisher Cats in games and saves...ranked fourth in the Blue Jays farm system in saves...had career highs in wins, innings pitched (76.2), hits (50), runs (32), earned runs (30), walks (42) and strikeouts (79)...surrendered seven home runs after allowing just two over his first two seasons...his opponents batting average broke down to .156 (23 for 147) against right-handed hitters and .229 (27 for 118) against left-handers...yielded a .242 average with runners in scoring position...compiled an ERA under 2.00 in three months: April (1.00), July (1.89) and August (1.45)...had a 4.97 ERA in 35 games before the All-Star Break, 1.80 in 18 contests after the break...was 17-for-19 (89.5%) in save opportunities...allowed 6 of 15 (40.0%) inherited runners to score...posted a 2.25 ERA and .151 opponents batting average in 37 night games, had a 6.97 ERA and .278 opponents average in 16 outings during the day...tossed at least 1.0 inning in 48 of his 53 appearances, including 2.0 or more 18 times...pitched for Peoria in the Arizona Fall League following the season and was 1-0 with a 4.50 ERA and .211 opponents batting average in nine relief appearances.

NEW HAMPSHIRE: Did not allow a run in eight of his nine outings in April for a 1.00 ERA...then allowed a season-high five runs on three hits and three walks in 0.2 innings in his first May outing on the 1st against Reading...after a four-game scoreless streak from May 3 to 11 (4.1 ip), he allowed nine runs over his next six outings (7.0 ip) and finished the month of May with a 9.69 ERA...tossed a season-high 3.0 scoreless innings June 24 at Harrisburg...had five outings of 3.0 innings and four were scoreless... issued a season high four walks in 1.0 inning June 27 at Trenton...yielded a season high six hits in 2.2 innings in a loss at New Britain July 25...struck out a season high five batters in consecutive outings Aug. 8 against Bowie (2.2 ip) and Aug. 11 at Richmond (3.0 ip)...those outings started a seven-game, 16.1-inning scoreless streak that ran from Aug. 8 to 30...did not allow a run in two postseason appearances for the Fisher Cats (3.0 ip, 2 h, 2 bb, 4 so).

CAREER

2009—Combined to post a 2-4 record with 22 saves and a 1.87 ERA in 54 relief appearances with Single-A Dunedin and Double-A New Hampshire...led the Blue Jays farm system in saves...struck out 74 batters in only 62.2 innings (10.63 per nine innings)...had career highs in losses, games and saves... began the season at Dunedin in the Florida State League where he made 17 appearances...allowed just one earned run for a 0.53 ERA...held FSL hitters to a .164 average and picked up seven saves...was named to the FSL Midseason All-Star Team but did not pitch in the game as he was promoted to New Hampshire in the Eastern League May 25...finished the season with the FisherCats...assumed the closer role and posted 15 saves, holding Eastern League hitters to a .193 average...finished fifth in the EL in saves...did not allow more than one earned run until his 30th appearance, after which he did so three times.

2008—Spent the majority of his season with Single-A Auburn (A) of the New York-Penn League... in his 12 appearances, suffered one outing, allowing four earned runs...otherwise allowed only three in his other 11 games...was promoted to Single-A Lansing Aug. 26 to finish up the Midwest League season...made three appearances, not allowing an earned run...combined at both stops for a 2-2 record and a 1.95 ERA...yielded just one home run in 32.1 innings...made one postseason appearance for the Lugnuts (0.2 ip, 1 so).

PERSONAL/MISCELLANEOUS

Daniel Andres Farquhar...graduated from Archbishop McCarthy High School in Fort Lauderdale... attended the University of Louisiana-Lafayette...led the Sun Belt Conference in ERA as a freshman in 2006 (2.17)...was a second team All-Sun Belt selection in 2007 after going 6-3 with a team-high six saves and a 3.08 ERA.

					L	IFE'	TIME	Ρľ	ГСН	ING F	RECO	DRD	1							
Year	Club	W	L	ERA	G	GS	CG S	ОНЗ	SV	IP	Н	R	ER	HR	НВ	ВВ	IBB	SO	WP	BK
2008	Auburn	2	2	2.39	12	0	0	0	0	26.1	20	10	7	1	3	6	0	27	2	0
	Lansing	0	0	0.00	3	0	0	0	0	6.0	0	1	0	0	1	2	0	4	1	0
2009	Dunedin	1	0	0.53	17	0	0	0	7	17.0	10	4	1	0	1	11	0	23	2	0
	New Hampshire	1	4	2.36	37	0	0	0	15	45.2	31	15	12	1	5	30	3	51	4	0
2010	New Hampshire	4	3	3.52	53	0	0	0	17	76.2	50	32	30	7	8	42	3	79	3	0

CAREER TRANSACTIONS

2008 — Selected by the Toronto Blue Jays organization in the 10th round of the First-Year Player Draft. 2010 — Traded to the Oakland Athletics with pitcher Trystan Magnuson for outfielder Rajai Davis, November 17.

RECENT NON-ROSTER INVITEES TO PLAY FOR OAKLAND

2009:	Kevin Cameron, Matt Carson
2008:	Brooks Conrad, Kirk Saarloos, Mike

Sweeney 2007: J.J. Furmaniak, Erasmo Ramirez

2006: Doug Clark, Randy Keisler 2005: Hiram Bocachica, Jermaine Clark, Britt Reames

2004: Ramon Castro

2003: Mike Edwards, David McCarty, Adam Melhuse

2010: Cedrick Bowers

2002: Jose Flores, Larry Sutton 2001: Andy Abad, Erik Hiljus, Robin Jennings, Tom Wilson

2000: Jon Ratliff, Rich Sauveur, Jeff Tam

1999: John Jaha. Kevin Jarvis

1998: Jim Dougherty, Gil Heredia, Kevin Mitchell, Jack Voigt

1997: Patrick Lennon, Richie Lewis, Dave Magadan, Mike Oquist 1996: Rafael Bournigal, Paul Fletcher, Buddy Groom,

Torey Lovullo, Matt Stairs, Dave Telpheder

1994: Geronimo Berroa, Steve Ontiveros, Ed Vosberg

1993: Dale Sveum, Curt Young

1992: Rich Gossage, Mike Kingery, Jeff Parrett

1991: Brad Komminsk

1989: Chris Bando, Billy Beane, Bill Dawley, Brian Snider

Note: List only includes players not with the A's organization the previous year

260 > 2011 OAKLAND ATHLETICS MEDIA GUIDE

GRANT GREEN

52

INFIELDER

Height/Weight: 6-3 / 180 Bats/Throws: Right / Right Birthdate: September 27, 1987 Opening Day Age: 23 Birthplace/Resides: Fullerton, California / Anaheim, California

Major League Service: None

Obtained: Selected in the 1st round (13th selection overall) of the 2009

First-Year Player Draft

Contract Status: First year of a one-year contract through 2011.



CAREER HIGHLIGHTS

The A's first round pick from the 2009 draft has spent his first two professional seasons at Single-A Stockton...has a .317 (180 for 567) average with 40 doubles, six triples, 20 home runs and 90 RBI in 136 games...named to the California League Postseason All-Star team in 2010...tied for fifth in all the minors that year with 174 hits...played in the 2010 All-Star Futures Game...was rated as the A's number one prospect by *Baseball America* following the 2010 season and the third best prospect after the 2009 campaign.

2010 HIGHLIGHTS

Was named to the California League Postseason All-Star Team after batting .318 with 20 home runs and 87 RBI in 131 games...ranked second in the league in hits (174), third in doubles (39), total bases (285) and at bats (548), tied for third in runs (107) and extra base hits (65), fifth in slugging (.520) and seventh in batting (.318)...tied for fifth in all of Minor League Baseball in hits...was rated as the third best prospect in the CL by Baseball America following the season as was listed as the A's number one prospect...was also named as the Best Hitter for Average in the A's organization in the magazine's Best Tools survey for prospects...entered the season ranked 52nd on Baseball America's Top 100 Prospects List...led the A's farm system in batting, runs, hits, doubles and total bases, tied for the lead in extra base hits, ranked third in slugging, fifth in home runs and RBI and tied for sixth in triples (6)...led the Ports in batting, runs, hits, doubles and total bases...batted .373 (53 for 142) against left-handed pitching and .298 (121 for 406) against right-handers...had 49 multiple hit games...hit 15 of his 20 home runs at home...had just two home runs over his first 56 games through June 6...then hit 18 home runs over his final 75 games...batted .356 with eight of his 20 home runs in the first inning...his average slipped to .287 with runners in scoring position, including .169 with RISP and two outs...led CL shortstops with 37 errors and had a .920 fielding percentage in 114 games...also appeared in one game at second base without accepting a chance...batted .324 in 17 games as the designated hitter...hit second in the order 121 times and batted third 10 times...played for Phoenix in the Arizona Fall League following the season and hit .200 with one triple and three RBI in 13 games.

STOCKTON: Batted .345 with two home runs and five RBI over his first 13 games...then went 11 for 58 (.190) with no home runs and four RBI over his next 13 contests to drop his average to a season-low .265 entering play May 6...had his first of three five-hit games that day as he went 5-for-5 against San Jose...his second five-hit game came May 31 at Modesto as part of a nine-game hitting streak, during which he batted .475 (19 for 40)...his average slipped to .297 June 14 but he went 4 for 6 with a season high four runs scored June 15 at Bakersfield...that lifted his average to .306 and it never dipped below .300 the rest of the season...had another four-hit game June 18 against Visalia and went 20 for 41 (.487) with 14 runs, five doubles, two triples, two home runs and 10 RBI over a nine-game stretch from June 15 to 27...drove in a season-high three runs three times over that span...finished June with a .340 batting average and then hit .347 in July...played for the United States in the 2010 All-Star Futures game at Anaheim and went 1 for 2 with a RBI...had a season best 14-game hitting streak from July 16 to 30...hit .377 (23 for 61) with 13 runs, seven doubles, two home runs and 12 RBI during the streak...was named California League Batter of the Week for the week of Aug. 16-22 when he hit .407 (11 for 27) with five runs, three doubles, one triple, two home runs and eight RBI...drove in a run in seven consecutive games from Aug. 15 to 22 and finished the month of August with eight home runs and 26 RBI in 28 games... went 5 for 6 with four runs, two doubles, a home run and three RBI Sept. 4 at Bakersfield...scored a run

in each of his final nine regular season games (16 runs total)...then went 3 for 9 (.333) with a double and two runs scored in two postseason games for the Ports...transferred to Midland after that and was 3 for 22 (.136) with two home runs and four RBI in five postseason games for the RockHounds.

CAREER

2009—Was the A's first round pick in the 2009 draft and signed at the deadline Aug. 17...was assigned to Single-A Stockton and made his debut Sept. 2 against Bakersfield with a 1 for 4 performance in a start at designated hitter...appeared in five games for the Ports, all at designated hitter, and batted .316 with a double and three RBI...was named the A's third best prospect and the Best Defensive Infielder by *Baseball America* following the season.

PERSONAL/MISCELLANEOUS

Grant Thomas Green was originally signed by A's scout JT Stotts...graduated from Canyon (Anaheim Hills, CA) High School in 2006 where he earned All-CIF Division I honors as a senior...attended the University of Southern California where he was a two-time All-Pac-10 selection...had a .359 career batting average, 20 home runs and 102 RBI in 160 games and set a school record with 20 triples...was a member of the 2005 U.S. Junior National Team.

					LI	FET	IME	PL/	AYIN	IG R	ECC	DRD)							
Year	Club	AVG.	G	AB	R	Н	2B	3B	HR	RBI	SH	SF	HP	ВВ	SO	SB	CS	SLG	ОВР	Е
2009	Stockton	.316	5	19	2	6	1	0	0	3	0	0	0	1	5	1	0	.368	.350	0
2010	Stockton	.318	131	548	107	174	39	6	20	87	3	10	7	38	117	9	5	.520	.363	37

CAREER TRANSACTIONS

2006 — Selected by the San Diego Padres organization in the 14th round of the First-Year Player Draft; did not sign. 2009 — Selected by the Oakland Athletics organization in the 1st round (13th selection overall) of the First-Year Player Draft.

JOSH HORTON

INFIELDER

Height/Weight: 6-2 / 214
Birthdate: February 19, 1986
Birthdate: February 19, 1986
Opening Day Age: 25

Birthplace/Resides: Durham, North Carolina / Hillsborough, North

Carolina

Major League Service: None

Obtained: Selected in the 2nd round of the 2007 First-Year Player Draft

Contract Status: First year of a one-year contract through 2011.



Was drafted by the A's in the second round of the 2007 draft and has a .278 (445 for 1600) batting average in 411 games in four seasons in the A's farm system...has appeared in 365 games at shortstop, eight at second base and one at third base...named to the Texas League Postseason All-Star Team in 2010... was named as having the Best Strike-Zone Discipline in the A's organization in *Baseball America*'s Best Tools survey for prospects following the 2009 season...played for league champions at Midland in 2009 and Stockton in 2008.

2010 HIGHLIGHTS

Combined to hit .298 with five home runs and 57 RBI in 116 games with Single-A Stockton and Double-A Midland...the batting average was a career high as were his 23 doubles and .400 slugging percentage...matched his career high in hits (134), home runs and extra base hits (32)...ranked fifth in the A's farm system in batting and was seventh in hits...began the season on the disabled list as he was recovering from surgery on his right forearm...was reinstated April 29 and hit .467 with five doubles, one triple, two home runs and six RBI in eight games with Stockton before he was promoted to Midland May 8... went on to bat .286 with three home runs and 51 RBI in 108 games with the Rockhounds...was named to the Texas League Postseason All-Star Team as a utility player...was the second toughest to strikeout in the TL as he fanned just 50 times for an average of 9.40 plate appearances per strikeout...combined at both levels for a .296 (48 for 162) batting average against left-handed pitching and .299 (86 for 288) with all five of his home runs against right-handers...committed 14 errors in 107 games at shortstop (.972 fielding percentage)...also appeared in four games at second base, all with Stockton, and did not commit an error in 23 chances...hit in every spot in the order except fourth and ninth, and saw his most action with 51 games hitting second...played for Obregon in the Mexican Winter League following the season and hit .459 with two doubles and three RBI in 11 games.

MIDLAND: Hit safely in his first three games with the Rockhounds after collecting a hit in each of his final seven games at Stockton for a 10-game hitting streak overall from April 30 to May 10...batted .439 (18 for 41) with eight runs, five doubles, two triples, two home runs and six RBI during the hitting streak...went nine consecutive games without a strikeout from May 17 to 26...tripled twice May 19 against Frisco...batted .287 in the month of May while at Midland but then went 1 for 26 over his first seven games in June to drop his Double-A batting average to .230...had two four-hit games over a fourgame span in the middle of June, going 4 for 5 at Frisco June 16 and 4 for 5 at San Antonio June 19... also had a three-hit game during the stretch and was 12 for 19 (.632) in the four games...named to the Texas League Midseason All-Star team and singled in his only at bat for the South squad...went 1 for 1 with a home run and a season-high five RBI in the first game of a doubleheader July 3 against Arkansas...had a three-run home run and two sacrifice flies in the game...hit all three of his home runs with the Rockhounds over a 19-game span from July 3 to 22...had a 10-game hitting streak from July 12 to 22 (16 for 49, .327)...collected his third four-hit game of the season July 28 against Frisco...batted .594 (19 for 32) with 10 runs scored and 10 RBI during a nine-game hitting streak from Aug. 12 to 21...that lifted his Midland average to .299 but he went 11 for 56 (.196) over his final 16 games to finish the year at .286...then hit .333 (10 for 30) with two doubles, a triple and five RBI in eight postseason games.

CAREER

2009—Spent the entire season at Double-A Midland and hit .263 with five home runs and 62 RBI in 125 games...had career highs in games, at bats (510), runs (80), hits (134), triples (6), home runs, RBI, walks

(65) and stolen bases (9)...ranked fifth in the Texas League in runs...led the Rockhounds in at bats and triples and tied for the team lead in games...tied for third in the A's farm system in triples and ranked fourth in walks...batted .274 with four of his five home runs against right-handed pitching compared to .231 against left-handers...committed 22 errors in 91 games at shortstop for a .953 fielding percentage... also appeared in three games at second base...saw his most action with 96 games batting second...went 17 for 41 (.415) with four two-hit games and three three-hit games over an eight-game stretch from May 22 to 30...scored at least one run in each of the eight games (13 runs total)...batted .361 (22 for 61) with 12 runs scored and nine RBI during a season-best 14-game hitting streak from June 23 to July 10...that included a season-high four-hit game at Frisco June 25...had his best single month batting average in June when he hit .313 in 27 games...named to the Texas League Midseason All-Star Team and had a RBI double in his only at bat...was hitting .293 before the All-Star Game and then batted .213 after the break...went 5 for 31 (.161) with two home runs and four RBI in eight postseason games for the Texas League Champion Rockhounds...was named as having the Best Strike-Zone Discipline in the A's organization in *Baseball America*'s Best Tools survey for prospects following the season.

2008—Spent his first full professional season at Single-A Stockton and batted .277 with one home run and 42 RBI in 118 games...hit .292 against left-handed pitching and .271 with his lone home run and 35 of his 42 RBI against right-handers...batted .376 in the first inning...appeared exclusively at shortstop on defense and committed 20 errors in 117 games for a .959 fielding percentage...hit second in the order 123 times...hit .322 in May and .314 in June, giving him a .303 batting average entering July...then hit .235 over his final 44 games...had a season high four hits June 19 at High Desert...that was part of a 12-game hitting streak from June 18 to July 3, during which he batted .382 (21 for 55) with his only home run (June 27 vs. Lake Elsinore)...batted .388 (19 for 49) with four doubles, eight RBI and eight walks in 12 postseason games for the California League Champion Ports.

2007—Made his professional debut with Vancouver of the Short-Season Northwest League and hit .268 in 14 games before he was promoted to Single-A Kane County July 26...batted .279 in 38 games with the Cougars for a .276 batting average, two home runs and 21 RBI in 52 games overall...added 36 walks and was hit by a pitch a career-high seven times for a career-best .419 on-base percentage...batted .301 against right-handed pitching compared to .220 against left-handers...committed 12 errors in 50 games at shortstop for a .930 fielding percentage...also appeared in one game each at second base and third base...hit his first professional home run July 14 at Eugene.

PERSONAL/MISCELLANEOUS

Joshua Ryan Horton was originally singed by A's scout Neil Avent...graduated from Orange High School (NC)...attended the University of North Carolina...earned Louisville Slugger Freshman All-America honors from Collegiate Baseball in 2005.

					LI	FET	IME	PL/	AYIN	IG R	ECC	ORD)							
Year	Club	AVG.	G	AB	R	Н	2B	3B	HR	RBI	SH	SF	HP	ВВ	SO	SB	CS	SLG	OBP	Е
2007	Vancouver	.268	14	41	7	11	2	0	1	6	1	1	4	8	7	1	1	.390	.426	5
	Kane County	.279	38	122	28	34	6	0	1	15	1	3	3	28	27	3	1	.352	.417	7
2008	Stockton	.277	118	477	63	132	15	4	1	42	1	4	4	49	87	2	6	.331	.346	20
2009	Midland	.263	125	510	80	134	21	6	5	62	2	7	1	65	65	9	3	.357	.343	23
2010	Stockton	.467	8	30	5	14	5	1	2	6	0	0	0	1	5	0	1	.900	.484	0
	Midland	.286	108	420	60	120	18	3	3	51	0	4	5	41	50	4	3	.364	.353	14

CAREER TRANSACTIONS

2007 — Selected by the Oakland Athletics organization in the 2nd round of the First-Year Player Draft.

ANDY LAROCHE

INFIELDER

Height/Weight: 6-1 / 195 Bats/Throws: Right / Right Birthdate: September 13, 1983 Opening Day Age: 27 Birthplace/Resides: Fort Scott, Kansas / Fort Scott, Kansas

Major League Service: 3 years, 26 days

Obtained: Signed as a free agent to a minor league contract, January 24,

201

Contract Status: First year of a one-year contract through 2011.



21

CAREER HIGHLIGHTS

Is a .224 career hitter with 22 home runs and 108 RBI in 363 games in four seasons with the Los Angeles Dodgers (2007-08) and Pittsburgh Pirates (2008-10)...saw his most extensive action in 2009 when he hit .258 with 12 home runs and 64 RBI in 150 games with the Pirates...was originally drafted by the Dodgers and was dealt to the Pirates at the trading deadline 2008 as part of the Jason Bay/Manny Ramirez trade...was rated as the Dodgers best prospect by *Baseball America* entering the 2007 season and the second best in 2006 and 2008...named Branch Rickey Minor League Player-of-the-Year after leading all Dodgers farmhands in home runs (30) and RBI (94) in 2005.

2010 HIGHLIGHTS

Batted .206 with four home runs and 16 RBI in 102 games with Pittsburgh...hit .256 (22 for 86) against left-handed pitching compared to .180 (29 for 161) with three of his four home runs against right-handers...compiled his best batting average in April when he hit .333...batted .168 from May 1 through the end of the season...hit .229 before the All-Star Break, .109 after the break...made a total of 52 starts at third base, four at second base and two at first base...committed 10 errors at third base (five throwing/five fielding) for a .938 fielding percentage...also had one throwing error at second base...went 5-for-38 (.132) with two walks, a home run and three RBI as a pinch hitter...was 2-for-10 (.200) prior to the All-Star break and 3-for-28 (.107) after...is now 9 for 59 (.153) in his career in the pinch.

PITTSBURGH: Was Pittsburgh's Opening Day starter at third base for the second straight season... received three walks in the second game April 7 vs. Los Angeles...went 1-for-13 in his first four games before going 4-for-7 in back-to-back games April 10 and 12...connected off Brandon Medders for first home run April 13 at San Francisco...was removed from the game April 16 with bask spasms and missed next six games with the injury...went 13-for-23 in his first five games after returning, which included four-hit games April 25 at Houston and April 27 at Milwaukee...homered April 28 at Milwaukee; was also ejected by home plate umpire D.J. Reyburn after throwing his bat down after being called out on strikes in the 11th inning...went hitless in 16 at bats following the homer...snapped the streak with a two-hit game at Los Angeles May 2...walked three times and scored three runs May 6 vs. Chicago (NL)...made five errors in a seven-game stretch from May 7-14...went 1-for-22 in a six-game stretch from May 11-17, lowering his average from .304 to .254...appeared in the leadoff spot for the first time in his career May 21 and went 0-for-4 vs. Atlanta...started 26 straight games at third base before sitting out May 22...missed five games from May 22-26 with back stiffness...returned to action May 27 and went 1-for-4 at Cincinnati...went 6-for-36 (.167) in his first 11 games in June...was replaced by Pedro Alvarez as the starting third baseman June 16...was hitting .232 with three homers and 12 RBI in 51 games at the time...made just 10 starts from June 16 through the end of the season...made four straight starts at second base between June 29 and July 2...made his first of two starts at first base (second career) Aug. 10 at San Diego...produced three hits in his first 39 at bats following the All-Star break when he was used mostly as a pinch hitter...went 2-for-26 in 19 games (three starts) during the month of August...connected off Houston's Brett Myers for first career pinch-hit home run Sept. 24 at PNC Park...the homer snapped an 0-for-21 streak and was hit first hit since Aug. 17...made his second start of the season at first base Sept. 26 vs. Houston...started the final game of the season at third base.

CAREER

2009—Spent first full season in the Majors with Pittsburgh...made 146 appearances at third base, including 142 starts, which were the most starts by a Bucco third baseman since Aramis Ramirez made

155 in 2001...ranked third among National League third basemen in fielding percentage (.968), second in assists (321) and double plays (34) and third in total chances (432)...led the Pirates in games played, hits, doubles and RBI...made the Opening Day start at third base for the Pirates...went hitless in his first 18 at bats to start the season...reached base safely in 22 straight games from April 16-May 9; hit safely in 11 consecutive games from April 16-27...hit safely in 11 straight games again from May 15-26...batted .330 in 28 games during the month of May, tying Freddy Sanchez for highest average on the team...recorded his first big league triple June 1 vs. New York...suffered a right knee contusion June 4 vs. New York and missed one game...delivered a two-out, two-run single in the ninth inning at Atlanta June 11, breaking a 1-1 tie and giving the Pirates a 3-1 win...his third home run came in the same game as his brother Adam June 17 at Minnesota, marking the first time since Sept. 15, 1938 that two brothers homered in the same game for the Pirates (Paul and Lloyd Waner)...tripled in back-to-back games June 27-28...had five RBI and hit .188 in 24 games during the month of July...had a 28-game errorless streak from June 25 thru July 28...hit .205 during the month of August...snapped a 0-for-13 streak with a single as a pinch hitter off Francisco Cordero at Cincinnati Sept. 2...hit safely in 15 straight starts from Sept. 7-29...had a career day, going 5-for-5 with two home runs, six RBI and four runs scored Sept. 28 vs. Los Angeles...hit .321 with five home runs in 22 games during the month of September and hit safely in 18 of his last 20 starts (27-for-82, .329)...batted .290 in 55 games from the sixth spot of the lineup, .289 in 21 games from the second spot, .214 in 19 games from the fifth spot and .167 in 10 games from the fourth spot.

2008—Was rated as Los Angeles' second-best prospect by *Baseball America* entering the season... began the season on the 15-day disabled list recovering from right thumb surgery performed March 10 by Dr. Steve Shin in Los Angeles...suffered a tear of the ulnar collateral ligament in his thumb while attempting to catch a pickoff throw from catcher Danny Ardoin in the March 7 spring training game vs. St. Louis; the ball deflected off St. Louis baserunner D'Angelo Jimenez and struck LaRoche on his throwing hand...began a rehab assignment with Double-A Jacksonville April 23...hit safely in each of his six games before he was transferred to Triple-A Las Vegas April 29...was reinstated from the DL and optioned to Las Vegas May 3...was recalled by Los Angeles June 10...hit a solo home run in a start at first base in his first game with Dodgers June 11 at San Diego...made first career start at second base June 26 vs. Chicago (AL)...hit .188 in 16 games in July before being optioned back to Las Vegas July 27...made 26 appearances at third base, eight at second base and three at first base while playing with Las Vegas...was acquired by Pittsburgh July 31 and started 45 of the final 54 games at third base...made his first start with Pirates Aug. 1 at Wrigley Field and singled in first at bat...his first home run with Bucs was a two-run shot off Chad Gaudin at Wrigley Field Aug. 3...homered and had his first multi-hit game with Bucs Aug. 16 vs. New York...went hitless in 27 straight at bats from Aug. 18-27...snapped the streak with a single off Milwaukee's Dave Bush at PNC Park Aug. 29...went hitless in 21 consecutive at bats from Sept. 7 to 13 and went 5-for-46 (.109) in a 13-game stretch from Sept. 7 to 20...hit .166 with five home runs and 18 RBI in 76 combined games between the Pirates and Dodgers.

2007—Entered season ranked by *Baseball America* as the number one prospect in the Dodgers organization...began season with Las Vegas...hit .370 with eight home runs against lefthanders and .283 with 10 home runs against righthanders with the 51s...batted .300 with runners in scoring position and .367 with RISP and two outs...hit .273 with five home runs before the break, .365 with 13 home runs following the break...was recalled by Los Angeles May 6...doubled off Atlanta's Kyle Davies for his first Major League hit in his second at bat that day...reached base safely in 10 of his first 17 plate appearances (.588 on-base percentage), which included five walks and no strikeouts...was hitting .211 after his first 18 games and was optioned to Las Vegas June 1...was placed on the disabled list June 18 with a left shoulder strain...was reinstated June 30...took home Topps Pacific Coast League Player-of-the-Month honors for July after hitting .411 with 12 home runs and 28 RBI...was placed on the DL Aug. 9 with lower back inflammation before being reinstated Aug. 25...was recalled by Los Angeles Sept. 2... took Colorado's Matt Herges deep Sept. 20 at Coors Field for first big league home run...drew one walk every 5.75 plate appearances...made 30 appearances (28 starts) at third base and one appearance in left field May 26 while playing with the Dodgers...was rated as the 33rd-best prospect in all of baseball by MILB.com following the season

2006—Hit a combined .315 with 27 doubles, 19 home runs and 81 RBI in 127 games between Jackson-ville and Las Vegas...was rated as Los Angeles' second-best prospect entering the season by *Baseball America*...went 4-for-4 with a home run and four RBI May 18 vs. Mississippi...went 4-for-4 with a

home run and four RBI for the second time June 11 vs. Huntsville in final game with Jacksonville... homered in each of his first two games, including the first pitch he saw, after being promoted to Las Vegas June 12...suffered a slight tear of the labrum in his left shoulder after making a diving stop June 15 (had successful surgery to repair the labrum in October)...hit .421 (16-for-38) while hitting safely in 10 straight games from July 18-28.

2005—Began the year ranked as Los Angeles' fifth-best prospect according to *Baseball America*...was named the Branch Rickey Minor League Player-of-the-Year after leading all Dodgers farmhands in home runs, RBI and total bases (263)...hit a combined .305 with 30 home runs and 94 RBI in 127 games between Single-A Vero Beach and Jacksonville...was named Los Angeles' Minor League Player-of-the-Month honors in April and May...took home Florida State League Player-of-the-Week honors for the week of April 18-24...had three multi-homer games while playing with Vero Beach...was named to the Florida State League Midseason and Postseason All-Star teams despite playing in just 63 games...was a Topps Single-A All-Star...was also tabbed by *Baseball America* as the "Best Hitting Prospect" and "Best Power Prospect" in the FSL...went 2-for-2 in the All-Star Futures Game as part of All-Star festivities at Comerica Park in Detroit...hit .353 with 15 RBI and a .393 on-base percentage while playing for the Phoenix Desert Dogs in the Arizona Fall League.

2004—Split the season between Single-A Columbus and Vero Beach...was ranked by *Baseball America* as Los Angeles' eighth-best prospect...was also rated by the same publication as having the "Best Infield Arm" among Dodgers farmhands...hit .373 in 18 games in June before being promoted to Vero Beach June 19...was named the Florida State League Player-of-the-Week for the week of July 26-Aug. 1 after batting .346 with three doubles, three home runs and 13 RBI in six games.

2003—Hit .326 with six home runs and 18 RBI in 25 games for Wareham in the Cape Cod League before signing with the Dodgers...served as the designated hitter in six games for Rookie Level Ogden while recovering from a broken leg suffered while playing in the Cape Cod League.

PERSONAL/MISCELLANEOUS

Andrew Christian LaRoche...is a 2001 graduate of Fort Scott (KS) High School...attended Grayson County Community College and was slated to attend Rice University before signing with the Dodgers...played with his older brother Adam for the Pirates in 2008-09, becoming the eighth set of brothers to play as teammates for the Bucs and the first since Eddie and Johnny O'Brien in 1958...his father, Dave, pitched for 14 seasons (1970-83) with five different teams (Angels, Twins, Cubs, Indians and Yankees)...captured a gold medal while playing for Team USA in the IBAF World Cup in Taiwan following the 2007 season...went 2-for-5 in the Gold Medal game against Cuba and hit .333 with three home runs and 10 RBI in the tournament...invited children with down syndrome to PNC Park for a VIP treatment during the 2009 season; guests got one-on-one time with Andy, watched batting practice from the Pirates dugout, met Andy's teammates and received autographs and memorabilia...also participated in the Pirates & Dick's Sporting Goods "Gloves for Kids" Event in 2009 – an initiative to provide local youth baseball/softball organizations with much needed baseball gloves and equipment.

					LI	FET	IME	PL/	AYIN	IG R	ECC	DRD)							
Year	Club	AVG.	G	AB	R	Н	2B	3B	HR	RBI	SH	SF	HP	ВВ	SO	SB	CS	SLG	OBP	E
2003	Ogden	.211	6	19	1	4	1	0	0	5	0	1	0	1	4	0	0	.263	.238	0
2004	Columbus	.283	65	244	52	69	20	0	13	42	2	2	8	29	30	12	5	.525	.375	9
	Vero Beach	.237	62	219	26	52	13	0	10	34	2	3	2	17	42	2	3	.434	.295	12
2005	Vero Beach	.333	63	249	54	83	14	1	21	51	0	2	1	19	38	6	1	.651	.380	13
	Jacksonville	.273	64	227	41	62	12	0	9	43	0	2	3	32	54	2	2	.445	.367	8
2006	Jacksonville	.309	62	230	42	71	13	0	9	46	0	2	4	41	32	6	3	.483	.419	10
	Las Vegas	.322	55	202	35	65	14	1	10	35	0	1	2	25	32	3	2	.550	.400	5
2007	Las Vegas	.309	73	265	55	82	18	1	18	48	0	4	3	39	42	2	2	.589	.399	9
	LOS ANGELES (NL)	.226	35	93	16	21	5	0	1	10	0	1	1	20	24	2	1	.312	.365	3
2008	Jacksonville	.318	6	22	5	7	1	0	0	1	0	0	0	3	6	1	0	.364	.400	0
	Las Vegas	.293	39	123	35	36	3	0	5	28	0	4	2	37	14	2	1	.439	.452	6
	LOS ANGELES (NL)	.203	27	59	6	12	1	0	2	6	0	0	0	10	7	0	0	.322	.319	1
	PITTSBURGH	.152	49	164	11	25	4	0	3	12	2	1	2	14	30	2	0	.232	.227	9
2009	PITTSBURGH	.258	150	524	64	135	29	5	12	64	6	2	8	50	84	3	1	.401	.330	14
2010	PITTSBURGH	.206	102	247	26	51	8	0	4	16	2	1	2	19	43	1	1	.287	.268	11
ML To	tals	.224	363	1087	123	244	47	5	22	108	10	5	13	113	188	8	3	.338	.304	38

CAREER TRANSACTIONS

2002 — Selected by the San Diego Padres organization in the 21st round of the First-Year Player Draft, did not sign. 2003 — Selected by the Los Angeles Dodgers organization in the 39th round of the First-Year Player Draft. 2008 — On disabled list, March 21 to May 2; included rehabilitation assignments to Jacksonville, April 23 to 28, and Las Vegas, April 29 to May 2. Traded to the Pittsburgh Pirates in a three-team trade in which the Pirates sent outfielder Jason Bay to the Boston Red Sox, the Red Sox sent outfielder Manny Ramirez to the Dodgers and pitcher Craig Hansen and outfielder Brandon Moss to the Pirates and the Dodgers sent pitcher Bryan Morris to the Pirates, July 31. 2010 — Elected free agency, November 30. 2011 — Signed by the Oakland Athletics to a minor league contract, January 24.

OAKLAND ATHLETICS CONSECUTIVE SERIES WON, SEASON

- 11 August 1-September 8, 2002
- 11 August 26-October 2, 1988
- 9 July 8-August 11, 2005
- 9 August 24-September 27, 2001*
- 8 April 18 to May 15, 2003
- 8 May 29 to June 25, 2000

*includes one one-game series

		V	3. 1	THE	AMERICA	N LEA	GU	E			В	ALLP	ARK	BRI	EAKI	OOV	VN	
2010					CAREER									AVG.	AB	Н	HR	RBI
AVG.	AB	Н	HRI	RBI	vs. TEAM	AVG.	AB	Н	HR	RBI	Angel Sta	dium		.250	4	1	0	0
.200	5	1	0	0	Chicago	.316	19	6	0	0	AT&T Par			.220	41	9	2	2
.000	1	0	0	0	Cleveland	.190	21	4	0	1	Busch Sta			.048	21	1	0	0
.143	7	1	0	0	Detroit	.130	23	3	0	0	Chase Fie	ld		.205	39	8	0	3
_	0	0	0	0	Kansas City	.333	9	3	0	1	Citi Field			.214	14	3	0	0
_	0	0	0	0	Los Angeles	.125	8	1	0	0	Citizens B		k	.211	19	4	0	1
_	0	0	0	0	Minnesota	.083	12	1	1	2	Comerica			.100	10	1	0	0
.333	3 1	1	0	0	Oakland Texas	.333	3	1	0	0	Coors Fie			.250	40 104	10 21	1	3 4
.000	- 1	U	U	U	iexas	.000	- 1	U	U	U	Dodger St Great Ame			.202	42	7	1	6
		V	s ·	ГНІ	E NATIONA	ΙΙFΔ	GUI				Metrodom			.083	12	1	1	2
0040			٥.					_			Miller Parl			.194	62	12	2	5
2010	4 D		un i	וחר	CAREER	41/0	4.0		un	DDI	Minute Ma	aid Park		.232	56	13	1	4
AVG. .250	AB 8	_ H _2	HR I	(B)	vs. TEAM Arizona	AVG. .222	AB 54	12	1 1	RBI 5	Nationals	Park		.333	24	8	1	6
.250	9	1	0	1	Atlanta	.282	39	11	0	5 5	Oakland (Coliseum	1	.333	3	1	0	0
.154	39	6	1	1	Chicago	.202	109	23	3	9	PETCO P			.257	35	9	1	4
.111	18	2	0	0	Cincinnati	.170	94	16	1	11	PNC Park			.241	436	105	10	55
.000	3	0	0	0	Colorado	.281	64	18	1	8	Rangers E			.000	1	0	0	0
.200	5	1	0	0	Florida	.297	37	11	i 1	7	RFK Stad			.500	2	1	0	0
.533	15	8	1	4	Houston	.239	88	21	2	8	Shea Stad			.000	3	0	0	0
.125	24	3	0	1	Los Angeles	.279	68	19	3	13	Sun Life S			.316	19 24	6	1	4
.379	29	11	1	5	Milwaukee	.236	110	26	4	12	Turner Fie U.S. Cellu			.250 .429	24 7	6 3	0	0
.000	5	0	0	0	New York	.208	48	10	1	6	Wrigley Fi			.203	69	ა 14	1	6
.214	14	3	0	2	Distributed	400	07	_	_									
				2	Philadelphia	.189	37	7	0	2	viligicy	eia		.203	00	• •		·
_	0	0	0	0	Pittsburgh	.000	1	0	0	0	Wilgioy 11		DING				:	
.167	6	0	0	0	Pittsburgh San Diego	.000 .244	1 41	0 10	0	0 4		FIELD	DING				;	
.167 .227	6 22	0 1 5	0 0 1	0 0 1	Pittsburgh San Diego San Francisco	.000 .244 .211	1 41 76	0 10 16	0 1 2	0 4 4	First Base	FIELD		STA	ATIST	ГICS		
.167 .227 .150	6 22 20	0 1 5 3	0 0 1 0	0 0 1 0	Pittsburgh San Diego San Francisco St. Louis	.000 .244 .211 .128	1 41 76 78	0 10 16 10	0 1 2 0	0 4 4 2	First Base	FIELD e PCT.	G	ST /	ATIST	TICS	TC	DP
.167 .227	6 22	0 1 5	0 0 1	0 0 1	Pittsburgh San Diego San Francisco	.000 .244 .211	1 41 76	0 10 16	0 1 2	0 4 4	First Base YEAR 2008	FIELD PCT. 1.000	G	PO 11	ATIST A 1	F 0	TC 12	<u>DP</u> 1
.167 .227 .150	6 22 20	0 1 5 3	0 0 1 0 0	0 0 1 0 1	Pittsburgh San Diego San Francisco St. Louis Washington	.000 .244 .211 .128 .319	1 41 76 78 47	0 10 16 10	0 1 2 0	0 4 4 2	First Base YEAR 2008 2010	PCT. 1.000 1.000	G 1 2	PO 11 15	ATIST A 1 0	E 0 0	TC 12 15	DP 1 2
.167 .227 .150 .154	6 22 20	0 1 5 3	0 0 1 0 0	0 0 1 0 1	Pittsburgh San Diego San Francisco St. Louis Washington	.000 .244 .211 .128 .319	1 41 76 78 47	0 10 16 10	0 1 2 0	0 4 4 2	First Base YEAR 2008	FIELD PCT. 1.000	G	PO 11	ATIST A 1	F 0	TC 12	<u>DP</u> 1
.167 .227 .150 .154 2010	6 22 20 13	0 1 5 3 2	0 0 1 0 0	0 0 1 0 1	Pittsburgh San Diego San Francisco St. Louis Washington THLY BREA CAREER	.000 .244 .211 .128 .319	1 41 76 78 47	0 10 16 10 15	0 1 2 0 1	0 4 4 2 8	First Base YEAR 2008 2010	PCT. 1.000 1.000 1.000	G 1 2	PO 11 15	ATIST A 1 0	E 0 0	TC 12 15	DP 1 2
.167 .227 .150 .154 2010 AVG.	6 22 20 13	0 1 5 3 2	0 0 1 0 0	0 1 0 1	Pittsburgh San Diego San Francisco St. Louis Washington THLY BREA CAREER by MONTH	.000 .244 .211 .128 .319	1 41 76 78 47 WN	0 10 16 10 15	0 1 2 0 1	0 4 4 2 8 RBI	First Base YEAR 2008 2010 Totals	PCT. 1.000 1.000 1.000	G 1 2 3	PO 11 15 26 PO	ATIST A 1 0 1	E 0 0 0	TC 12 15 27	DP 1 2 3
.167 .227 .150 .154 2010 AVG. .333	6 22 20 13 AB 57	0 1 5 3 2 H	0 0 1 0 0 MC	0 0 1 0 1 DN	Pittsburgh San Diego San Francisco St. Louis Washington THLY BREA CAREER by MONTH April	.000 .244 .211 .128 .319 .KDO\ AVG.	1 41 76 78 47 WN AB 120	0 10 16 10 15 H	0 1 2 0 1 HR	0 4 4 2 8 RBI	First Base YEAR 2008 2010 Totals Second B	PCT. 1.000 1.000 1.000	G 1 2 3 G G 3	PO 11 15 26	ATIST A	E 0 0	TC 12 15 27	DP 1 2 3 DP 3
.167 .227 .150 .154 2010 AVG. .333 .190	6 22 20 13 AB 57 84	0 1 5 3 2 H 19 16	0 0 1 0 0 0 MC	0 0 1 0 1 1 DN	Pittsburgh San Diego San Francisco St. Louis Washington THLY BREA CAREER by MONTH April May	.000 .244 .211 .128 .319 .KDO\ AVG. .292 .256	1 41 76 78 47 VN AB 120 215	0 10 16 10 15 H 35 55	0 1 2 0 1 HR 2 3	0 4 4 2 8 RBI 13 23	First Base YEAR 2008 2010 Totals Second B YEAR 2008 2010	PCT. 1.000 1.000 1.000 Sase PCT. 1.000 .950	G 1 2 3 G 3 6	PO 11 15 26 PO 7 8	ATIST A 1 0 1 A 2 11	E 0 0 0 E 0 1	TC 12 15 27 TC 9 20	DP 1 2 3 1 DP 3 1
.167 .227 .150 .154 2010 AVG. .333 .190 .176	6 22 20 13 AB 57 84 51	0 1 5 3 2 H 19 16 9	0 0 1 0 0 0 MC	0 0 1 0 1 1 DN	Pittsburgh San Diego San Francisco St. Louis Washington THLY BREA CAREER by MONTH April May June	.000 .244 .211 .128 .319 .KDOV AVG. .292 .256 .220	1 41 76 78 47 WN AB 120 215 177	0 10 16 10 15 H 35 55 39	0 1 2 0 1 1 HR 2 3 2	0 4 4 2 8 RBI 13 23 13	First Bass YEAR 2008 2010 Totals Second B YEAR 2008	PCT. 1.000 1.000 1.000 asse PCT. 1.000	G 1 2 3 G G 3	PO 11 15 26 PO 7	ATIST A 1 0 1 A 2	E 0 0 0 E 0	TC 12 15 27 TC 9	DP 1 2 3 DP 3
.167 .227 .150 .154 2010 AVG. .333 .190 .176 .214	6 22 20 13 AB 57 84 51 14	0 1 5 3 2 H 19 16 9 3	0 0 1 0 0 0 MC HRI 2 1 0 0	0 0 1 0 1 5 6 1 2	Pittsburgh San Diego San Francisco St. Louis Washington THLY BREA CAREER by MONTH April May June July	.000 .244 .211 .128 .319 .KDO\ AVG. .292 .256 .220 .191	1 41 76 78 47 WN AB 120 215 177 131	0 10 16 10 15 H 35 55 39 25	0 1 2 0 1 1 HR 2 3 2 2	0 4 4 2 8 RBI 13 23 13 12	First Base YEAR 2008 2010 Totals Second B YEAR 2008 2010 Totals	PCT. 1.000 1.000 1.000 Sase PCT. 1.000 .950 .966	G 1 2 3 G 3 6	PO 11 15 26 PO 7 8	ATIST A 1 0 1 A 2 11	E 0 0 0 E 0 1	TC 12 15 27 TC 9 20	DP 1 2 3 1 DP 3 1
.167 .227 .150 .154 2010 AVG. .333 .190 .176 .214	6 22 20 13 AB 57 84 51 14 26	0 1 5 3 2 H 19 16 9 3 2	0 0 1 0 0 0 MC HRI 2 1 0 0 0	0 0 1 0 1 DN	Pittsburgh San Diego San Francisco St. Louis Washington THLY BREA CAREER by MONTH April May June July August	.000 .244 .211 .128 .319 .KDOV AVG. .292 .256 .220 .191 .160	1 41 76 78 47 VN AB 120 215 177 131 188	0 10 16 10 15 15 H 35 55 39 25 30	0 1 2 0 1 1 HR 2 3 2 2 5	0 4 4 2 8 RBI 13 23 13 12 13	First Base YEAR 2008 2010 Totals Second B YEAR 2008 2010 Totals Third Base	PCT. 1.000 1	G 1 2 3 G 3 6 9	PO 11 15 26 PO 7 8 15	ATIST 1 0 1 A 2 11 13	E 0 0 0 E 0 1 1	TC 12 15 27 TC 9 20 29	DP 1 2 3 1 1 4
.167 .227 .150 .154 2010 AVG. .333 .190 .176 .214 .077 .167	6 22 20 13 AB 57 84 51 14 26 12	0 1 5 3 2 H 19 16 9 3	0 0 1 0 0 0 MC HRI 2 1 0 0 0	0 0 1 0 1 0 1 5 6 1 2 0 2	Pittsburgh San Diego San Francisco St. Louis Washington THLY BREA CAREER by MONTH April May June July August September	.000 .244 .211 .128 .319 .KDOV AVG. .292 .256 .220 .191 .160 .237	1 41 76 78 47 VN 48 120 215 177 131 188 241	0 10 16 10 15 15 H 35 55 39 25 30 57	0 1 2 0 1 1 HR 2 3 2 2	0 4 4 2 8 RBI 13 23 13 12 13 31	First Base YEAR 2008 2010 Totals Second B YEAR 2008 2010 Totals Third Base YEAR	PCT. 1.000 1.000 1.000 .950 .966 se PCT.	G 1 2 3 G 3 6 9	PO 11 15 26 PO 7 8 15 PO	ATIS A 1 0 1 A 2 11 13	E 0 0 0 1 1 1 E	TC 12 15 27 TC 9 20 29	DP 1 2 3 1 4 DP
.167 .227 .150 .154 2010 AVG. .333 .190 .176 .214	6 22 20 13 AB 57 84 51 14 26	0 1 5 3 2 H 19 16 9 3 2 2	0 0 1 0 0 0 MC HRI 2 1 0 0 0	0 0 1 0 1 DN	Pittsburgh San Diego San Francisco St. Louis Washington THLY BREA CAREER by MONTH April May June July August	.000 .244 .211 .128 .319 .KDOV AVG. .292 .256 .220 .191 .160	1 41 76 78 47 VN AB 120 215 177 131 188	0 10 16 10 15 15 H 35 55 39 25 30	0 1 2 0 1 1 HR 2 3 2 2 5 8	0 4 4 2 8 RBI 13 23 13 12 13	First Base YEAR 2008 2010 Totals Second B YEAR 2008 2010 Totals Third Base YEAR 2007	PCT. 1.000 1	G 1 2 3 6 9 G 30	PO 11 15 26 PO 7 8 15 PO 22	ATIS A 1 0 1 A 2 11 13 A 48	E 0 0 1 1 1 E 3	TC 12 15 27 TC 9 20 29 TC 73	DP 1 2 3 3 1 4 DP 8
.167 .227 .150 .154 2010 AVG. .333 .190 .176 .214 .077 .167	6 22 20 13 AB 57 84 51 14 26 12	0 1 5 3 2 H 19 16 9 3 2 2	0 0 1 0 0 0 MC HRI 2 1 0 0 0	0 0 1 0 1 5 6 1 2 0 2	Pittsburgh San Diego San Francisco St. Louis Washington THLY BREA CAREER by MONTH April May June July August September October	.000 .244 .211 .128 .319 .KDOV AVG. .292 .256 .220 .191 .160 .237 .200	1 41 76 78 47 VN AB 120 215 1777 131 188 241 15	0 10 16 10 15 15 H 35 55 39 25 30 57	0 1 2 0 1 1 HR 2 3 2 2 5 8	0 4 4 2 8 RBI 13 23 13 12 13 31	First Base YEAR 2008 2010 Totals Second E YEAR 2008 2010 Totals Third Base YEAR 2007 2008	PCT. 1.000 1.000 1.000 .950 .966 .959 .941	G 1 2 3 3 6 9 9 G 30 59	PO 11 15 26 PO 7 8 15 PO 22 25	ATIS A 1 0 1 A 2 11 13 A 48 135	E 0 0 1 1 1 E 3 10	TC 12 15 27 TC 9 20 29 TC 73 170	DP 1 2 3 1 4 DP 8 20
.167 .227 .150 .154 2010 AVG. .333 .190 .176 .214 .077 .167	6 22 20 13 AB 57 84 51 14 26 12	0 1 5 3 2 H 19 16 9 3 2 2	0 0 1 0 0 0 MC HRI 2 1 0 0 0	0 0 1 0 1 5 6 1 2 0 2	Pittsburgh San Diego San Francisco St. Louis Washington THLY BREA CAREER by MONTH April May June July August September October	.000 .244 .211 .128 .319 .KDOV AVG. .292 .256 .220 .191 .160 .237 .200	1 41 76 78 47 VN AB 120 215 1777 131 188 241 15	0 10 16 10 15 15 H 35 55 39 25 30 57	0 1 2 0 1 1 HR 2 3 2 2 5 8	0 4 4 2 8 RBI 13 23 13 12 13 31	First Basi YEAR 2008 2010 Totals Second E YEAR 2008 2010 Totals Third Bas YEAR 2007 2008 2008 2009	PCT. 1.000 1.000 1.000 1.000 1.000 950 966 9e PCT. 959 941 968	G 1 2 3 3 6 9 9 G 30 59 146	PO 11 15 26 PO 7 8 15 PO 22 25 97	ATIST A 1 0 1 1 1 13 A 48 135 321	E 0 0 1 1 1 E 3 10 14	TC 12 15 27 TC 9 20 29 TC 432	DP 1 2 3 1 4 DP 8 20 34
.167 .227 .150 .154 2010 AVG. .333 .190 .176 .214 .077 .167 .000	6 22 20 13 57 84 51 14 26 12 3	0 1 5 3 2 19 16 9 3 2 2 0	0 0 1 0 0 0 1 0 0 0 1 0 0	0 0 1 0 1 5 6 1 2 0 2	Pittsburgh San Diego San Francisco St. Louis Washington THLY BREA CAREER by MONTH April May June July August September October TING BREA CAREER	.000 .244 .211 .128 .319 .KDOV .292 .256 .220 .191 .160 .237 .200	1 41 76 78 47 WN AB 120 215 177 131 188 241 15 WN	0 10 16 10 15 4 4 35 55 39 25 30 57 3	0 1 2 0 1 1 1 1 1 2 3 2 2 5 8 8 0	0 4 4 2 8 8 8 13 23 13 12 13 31 31 3	First Base YEAR 2008 2010 Totals Second B YEAR 2008 2010 Totals Third Base YEAR 2007 2008 2009 2010	PCT. 1.000 1.000 1.000 950 .966 se PCT. 959 941 .968 .938	G 1 2 3 3 6 9 9 G 30 59 146 54	PO 7 8 15 PO 22 25 97 33	ATIST A 1 0 1 A 2 11 13 A 48 135 321 119	E 0 0 1 1 1 E 3 10 14 10	TC 12 15 27 TC 9 20 29 TC 432 162	DP 1 2 3 1 4 DP 8 20
.167 .227 .150 .154 2010 AVG. .333 .190 .176 .214 .077 .167 .000	6 22 20 13 57 84 51 14 26 12 3	0 1 5 3 2 H 19 16 9 3 2 2 0	0 0 1 0 0 0 MC HRI 2 1 0 0 0 1 0	0 0 1 0 1 2 0 2 0 2 0	Pittsburgh San Diego San Francisco St. Louis Washington THLY BREA CAREER by MONTH April May June July August September October TING BREA CAREER by CATEGORY	.000 .244 .211 .128 .319 .KDO\ AVG. .292 .256 .220 .191 .160 .237 .200 .200	1 41 76 78 47 WN AB	0 10 16 10 15 H 35 55 39 25 30 57 3	0 1 2 0 1 1 HR 2 3 2 2 2 5 8 0 0	0 4 4 2 8 8 8 13 23 13 12 13 31 31 3 12 13 8 18 18 18 18 18 18 18 18 18 18 18 18 1	First Basi YEAR 2008 2010 Totals Second E YEAR 2008 2010 Totals Third Bas YEAR 2007 2008 2008 2009	PCT. 1.000 1.000 1.000 1.000 1.000 950 966 9e PCT. 959 941 968	G 1 2 3 3 6 9 9 G 30 59 146	PO 11 15 26 PO 7 8 15 PO 22 25 97	ATIST A 1 0 1 1 1 13 A 48 135 321	E 0 0 1 1 1 E 3 10 14	TC 12 15 27 TC 9 20 29 TC 432	DP 1 2 3 1 4 DP 8 8 20 34 8
.167 .227 .150 .154 2010 AVG. .333 .190 .176 .214 .077 .167 .000	6 22 20 13 57 84 51 14 26 12 3	0 1 5 3 2 19 16 9 3 2 2 0	0 0 1 0 0 0 1 0 0 0 1 0 0	0 0 1 0 1 5 6 1 2 0 2	Pittsburgh San Diego San Francisco St. Louis Washington THLY BREA CAREER by MONTH April May June July August September October TING BREA CAREER by CATEGORY Home	.000 .244 .211 .128 .319 .KDOV .292 .256 .220 .191 .160 .237 .200	1 41 76 78 47 WN AB 120 215 177 131 188 241 15 WN	0 10 16 10 15 4 4 35 55 39 25 30 57 3	0 1 2 0 1 1 1 1 1 2 3 2 2 5 8 8 0	0 4 4 2 8 8 8 13 23 13 12 13 31 31 3	First Base YEAR 2008 2010 Totals Second B YEAR 2008 2010 Totals Third Base YEAR 2007 2008 2009 2010	PCT. 1.000 1.000 1.000 950 .966 se PCT. 959 941 .968 .938	G 1 2 3 3 6 9 9 G 30 59 146 54	PO 7 8 15 PO 22 25 97 33	ATIST A 1 0 1 A 2 11 13 A 48 135 321 119	E 0 0 1 1 1 E 3 10 14 10	TC 12 15 27 TC 9 20 29 TC 432 162	DP 1 2 3 1 4 DP 8 8 20 34 8
.167 .227 .150 .154 2010 AVG. .333 .190 .176 .214 .077 .000 2010 AVG. .200 .2010 .2010	6 22 20 13 57 84 51 14 26 12 3	0 1 5 3 2 H 19 16 9 3 2 2 0	0 0 1 0 0 0 MC HRI 2 1 0 0 0 1 0 0	0 0 1 0 1 5 6 1 2 0 2 0	Pittsburgh San Diego San Francisco St. Louis Washington THLY BREA CAREER by MONTH April May June July August September October TING BREA CAREER by CATEGORY Home Road	.000 .244 .211 .128 .319 KDOV AVG. .292 .256 .220 .220 .237 .200 KDOV	1 41 76 78 47 WN AB 241 15 VN AB 513	0 10 16 10 15 H 35 55 39 25 30 57 3	0 1 2 0 1 1 HR 2 3 2 2 2 5 8 0 0	0 4 4 2 8 8 13 23 13 12 13 31 3 3 1 3 8 8 8 8	First Base YEAR 2008 2010 Totals Second E YEAR 2008 2010 Totals Third Base YEAR 2007 2008 2007 2008 2010 Totals	PCT. 1.000 1.000 1.000 950 .966 se PCT. 959 941 .968 .938	G 1 2 3 3 6 9 9 G 30 59 146 54	PO 7 8 15 PO 22 25 97 33	ATIST A 1 0 1 A 2 11 13 A 48 135 321 119	E 0 0 1 1 1 E 3 10 14 10	TC 12 15 27 TC 9 20 29 TC 432 162	DP 1 2 3 1 4 DP 8 8 20 34 8
.167 .227 .150 .154 2010 AVG. .333 .190 .176 .214 .007 .000 2010 AVG. .2010	6 22 20 13 AB 57 84 51 14 26 12 3 AB 105 142	0 1 5 3 2 H 19 16 9 3 2 2 0 H H 21 30	0 0 1 0 0 0 MC HRI 2 1 0 0 0 1 0 0 1 0 1 0 1 0 1 0 1 0 1 0	0 0 1 0 1 1 0 1 5 6 1 2 0 2 0	Pittsburgh San Diego San Francisco St. Louis Washington THLY BREA CAREER by MONTH April May June July August September October TING BREA CAREER by CATEGORY Home Road Day	.000 .244 .211 .128 .319 .KDON .AVG. .292 .256 .220 .191 .160 .237 .200 .EDON	1 41 76 78 47 WN AB 120 215 177 131 188 241 15 WN AB 513 574	0 10 16 10 15 15 H 35 55 39 25 30 57 3 120 124	0 1 2 0 1 1 HR 2 3 2 2 5 8 0 0	0 4 4 2 8 8 13 23 13 12 13 31 3 3 1 8 8 8	First Base YEAR 2008 2010 Totals Second B YEAR 2008 2010 Totals Third Base YEAR 2007 2008 2009 2010 Totals Outfield	PCT. 1.000 1.000 950 966 PCT. 959 941 968 938 938 956	G 1 2 3 6 9 G 30 59 146 54 289	PO 11 15 26 PO 7 8 15 PO 22 25 97 33 1777	ATIST A 1 0 1 1 A 2 11 13 A 48 135 321 119 623	E 0 0 0 1 1 1 1 E 3 10 14 10 37	TC 12 15 27 TC 9 20 29 TC 73 170 432 162 837	DP 1 2 3 3 1 4 4 DP 8 8 20 34 8 70
.167 .227 .150 .154 2010 AVG. .333 .190 .176 .214 .077 .167 .000	6 22 20 13 57 84 51 14 26 12 3	0 1 5 3 2 H 19 16 9 3 2 2 0 H 21 30 12	0 0 1 0 0 0 MC HRI 2 1 0 0 0 1 0 0 1 1 0 0 1 1 1 0 1 0 1 0	0 0 1 0 1 5 6 1 2 0 2 0 8 8 8 8 7 9 6	Pittsburgh San Diego San Francisco St. Louis Washington THLY BREA CAREER by MONTH April May June July August September October TING BREA CAREER by CATEGORY Home Road	.000 .244 .211 .128 .319 KDOV AVG. .292 .256 .220 .191 .160 .237 .200 KDOV	1 41 76 78 47 WN AB 120 215 177 131 188 241 15 VN AB 513 574 349	0 10 16 10 15 15 H 35 55 39 25 30 57 3 120 124 78	0 1 2 0 1 1 HR 2 3 3 2 2 5 8 0 0 1 1 0 1 1 0 1 1 1 1 1 1 1 1 1 1 1	0 4 4 2 8 13 23 13 12 13 31 3 31 3 8 8 50 38	First Basi YEAR 2008 2010 Totals Second E YEAR 2008 2010 Totals Third Basi YEAR 2007 2008 2010 Totals	PCT. 1.000 1.000 950 966 PCT. 959 941 968 938 938 956	G 1 2 3 6 9 3 6 9 30 59 146 54 289	PO 11 15 26 PO 7 8 15 PO 22 25 97 33 1777 PO	ATIST A 1 0 1 A 2 11 13 A 48 135 321 119 623	E 0 0 0 1 1 1 1 E 3 3 10 14 10 37	TC 12 15 27 TC 9 20 29 TC 73 170 432 162 837 TC	DP 1 2 3 3 1 4 4 DP 8 8 20 34 4 8 70 DP
.167 .227 .150 .154 2010 AVG. .214 .077 .000 2010 AVG. .200 .211 .162 .200 .211 .162 .202 .216	AB 57 84 51 14 26 12 3 3 AB 105 142 74 173 201 46	0 1 5 3 2 19 16 9 3 2 2 0 12 39 46 5	0 0 1 0 0 0 MC HRI 2 1 0 0 0 1 0 0 1 0 1 0 1 0 1 0 1 0 1 0	0 0 1 0 1 1 DN 5 6 1 2 0 0 2 0 4 ATT 8 8 B I 7 9 6 10	Pittsburgh San Diego San Francisco St. Louis Washington THLY BREA CAREER by MONTH April May June July August September October TING BREA CAREER by CATEGORY Home Road Day Night	.000 .244 .211 .128 .319 KDOV AVG. .292 .256 .220 .191 .160 .237 .200 KDOW	1 41 76 78 47 70 NN AB 120 215 131 188 241 15 774 349 573 514	0 10 16 10 15 35 55 39 25 30 57 3 120 124 78 166	HR 2 3 2 2 5 8 8 0 0 12 7 15	0 4 4 2 8 8 13 13 13 12 13 31 31 31 58 50 38 70 53 55	First Bass YEAR 2008 2010 Totals Second B YEAR 2008 2010 Totals Third Bass YEAR 2007 2008 2009 2010 Totals Outfield YEAR 2007	PCT. 1.000 1.000 950 966 PCT. 959 941 968 938 938 956	G 1 2 3 6 9 9 6 9 9 146 549 289	PO 11 15 26 PO 7 8 15 PO 22 25 97 33 1777 PO 0	ATIS A 1 0 1 A 2 11 13 A 48 135 321 119 623	E 0 0 0 1 1 1 1 E 3 10 14 10 37 E 0	TC 12 15 277 TC 9 20 29 TC 73 170 432 162 837 TC 0	DP 1 2 3 3 1 4 4 DP 8 8 20 34 8 70 DP 0
.167 .227 .150 .154 .2010 .4VG214 .000 .2010 .4VG200 .211 .162 .225 .229	AB 57 84 51 14 26 12 3	0 1 5 3 2 19 16 9 3 2 2 0 H 21 30 12 39 46	0 0 1 0 0 MC HRI 2 1 0 0 0 1 0 BA HRI 2 2 1 3 3 3	0 0 1 0 1 1 DN 2 1 1 2 0 2 0 4 1 1 3 1 3 1 3 1 3 1 3 1 3 1 3 1 3 1 3	Pittsburgh San Diego San Francisco St. Louis Washington THLY BREA CAREER by MONTH April May June July August September October TING BREA CAREER by CATEGORY Home Road Day Night Pre-ASG	.000 .244 .211 .128 .319 	1 41 76 78 47 78 47 78 120 215 177 131 188 241 15 77 78 157 349 738 573	0 10 16 10 15 15 H 35 55 39 25 30 57 3 1 120 124 78 166 140	HR 2 3 2 2 5 8 8 0 0 12 7 15 9	0 4 4 2 8 8 13 13 13 12 13 3 13 3 13 3 13 5 8 8 8 8 8 8 8 8 8 9 8 9 8 9 8 9 8 9 8	First Bass YEAR 2008 2010 Totals Second B YEAR 2008 2010 Totals Third Bass YEAR 2007 2008 2009 2010 Totals Outfield YEAR 2007	PCT. 1.000 1.000 950 966 PCT. 959 941 968 938 938 956	G 1 2 3 6 9 9 6 9 9 146 549 289	PO 11 15 26 PO 7 8 15 PO 22 25 97 33 1777 PO 0	ATIS A 1 0 1 A 2 11 13 A 48 135 321 119 623	E 0 0 0 1 1 1 1 E 3 10 14 10 37 E 0	TC 12 15 277 TC 9 20 29 TC 73 170 432 162 837 TC 0	DP 1 2 3 3 1 4 4 DP 8 8 20 34 8 70 DP 0

.180

.125 8 1 0 1

.132

.000 2 29

49 11

161 .224

> 38 5 1

3 7 vs. Right

0 10

RISP

3 Pinch Hitter

0 0 Designated Hitter .000

Bases Loaded

.218

.231

.103 29 3 0 11

.153

783 171

260 60

59

2 0 0 0

9 1 4

15 82

77

3

Laroche's Career Bests

Hits: 5, September 28, 2009 vs. Los Angeles (NL); 4 (twice), last: April 27, 2010 at Milwaukee

Home Runs: 2, September 28, 2009 vs. Los Angeles (NL) Runs Batted In: 6, September 28, 2009 vs. Los Angeles (NL)

Stolen Bases: 1 (eight times), last: June 10, 2010 at Washington

Hitting Streak: 11 (twice), last: May 15 to 26, 2009 Hitless Streak (At Bats): 27, August 18 to 27, 2008

Grand Slams: None.

Pinch-Hit Home Runs: 1, September 24, 2010 vs. Houston (Brett Myers).

Inside-The-Park Home Runs: None. Game Ending Home Runs: None. Lead Off Home Runs: None.

YADEL MARTI

70

RIGHT-HANDED PITCHER

Height/Weight: 5-11 / 180 Bats/Throws: Right / Right Birthdate: July 22, 1979 Opening Day Age: 31


Birthplace/Resides: Havana, Cuba / Fraccionamiento Virginia, Mexico

Major League Service: None

Obtained: Signed as a free agent to a minor league contract, August 6,

2010

Contract Status: First year of a one-year contract through 2011.



2010 HIGHLIGHTS

Went 2-2 with a 4.19 ERA in eight starts for Veracruz of the Mexican League...yielded just two home runs in 43.0 innings...allowed a .291 opponents batting average, which included a .255 (12 for 47) mark against left-handed hitters and .305 (36 for 118) against right-handers...held the opposition to a .260 average with the base empty but that jumped to .338 with runners on base...was 1-1 with a 2.54 ERA and .257 opponents batting in five starts at home, 1-1 with a 7.36 ERA and .350 opponents average in three starts on the road...Veracruz was 3-5 (.375) in his eight starting assignments...tossed six or more innings four times, allowed two runs or fewer five times and issued two walks or fewer six times... joined Veracruz June 5 and lost each of his first two starts, allowing nine runs on 12 hits in 6.0 innings (7 er, 10.50 ERA)...then picked up his first win by tossing 6.2 shutout innings in a 2-0 win over Tabasco (5 h, 3 bb, 4 so)...tossed a season-high 7.0 innings in back-to-back starts June 27 against Minatitlan and July 3 at Minatitlan...struck out a season high six in the latter contest...did not allow a home run over his first seven starts (38.0 innings) before yielding two in his final start July 17 at Quintana Roo...signed by the A's to a minor league contract Aug. 6.

PERSONAL/MISCELLANEOUS

Yadel Marti (Carrillo)...defected from Cuba in December 2008 and pitched for Licey in the Dominican Winter League following the 2009 season...went 3-1 with a 2.30 ERA in 11 games, three starts...pitched for Cuba in the 2006 World Baseball Classic and was named to the All-Tournament team after going 1-0 with two saves and a 0.00 ERA (12.2 ip) in four games, two starts...was 11-2 with a league-leading 2.00 ERA for Industriales in the Cuban Serie Nacional in 2005.

	LIFETIME PITCHING RECORD																		
Year	Year Club W L ERA G GS CG SHO SV IP H R ER HR HB BB IBB SO WP BK																		
2010	Veracruz (Mex.) 2	2 2	4.19	8	8	0	0	0	43.0	48	22	20	2	2	14	1	28	0	0

CAREER TRANSACTIONS

2010 — Signed by the Oakland Athletics to a minor league contract, August 6.

	WORLD BASEBALL CLASSIC RECORD																			
Year	Club		W	L	ERA	G	GS	CG SHO	sv	IP	Н	R	ER	HR	НВ	ВВ	IBB	SO	WP	вк
2006	Cuba		1	0	0.00	4	2	0 0	2	12.2	6	0	0	0	0	4	0	11	0	0

ATHLETICS MOST ALL-STAR GAME SELECTIONS

- 9 Mark McGwire
- 6 Jim Hunter
- 6 Reggie Jackson
- 6 Rickey Henderson
 - 5 Bert Campaneris
- 5 Bob Johnson
- 5 Jose Canseco

JAI MILLER

58

OUTFIELDER

Height/Weight: 6-3 / 203
Birthdate: January 17, 1985
Birthplace/Resides: Auburn, Alabama / Selma, Alabama

Major League Service: 48 days

Obtained: Signed as a free agent to a minor league contract, November

12, 2010

Contract Status: First year of a one-year contract through 2011.



CAREER HIGHLIGHTS

Was originally drafted by Florida in the fourth round of the 2003 draft and made his Major League debut with the Marlins in 2008...appeared in just one game that year, striking out in his only at bat June 22 at Oakland...claimed off waivers by the A's April 8, 2010 and was claimed by the Royals 18 days later... appeared in 20 games with Kansas City...is a .232 career hitter in 21 big league games...has a .239 (685 for 2866) career average in 838 minor league games...has 93 home runs and 104 stolen bases...played for Peoria in the Arizona Fall League in 2007

2010 HIGHLIGHTS

Was with Florida during the spring but was claimed off waivers by Oakland and Kansas City before finally seeing action in the majors with the Royals in late August...was recalled by Kansas City Aug. 18 and hit .236 with one home run and four RBI in 20 games with the Royals...hit .292 (7 for 24) against left-handed pitching, .194 (6 for 31) with his lone home run against right-handers...was 1 for 12 (.083) with runners in scoring position...made 13 starts in right field and two in left field...was also 0 for 2 as a pinch hitter...singled off Eddie Bonine to lead off the ninth inning Aug. 23 at Detroit for his first Major League hit...hit his first big league home run Sept. 18 against Cleveland, a two-run shot in the fifth inning off Justin Germano...spent the balance of the season in the Pacific Coast League where he combined for a .252 batting average with 24 doubles, two triples, 18 home runs and 57 RBI in 94 games with Sacramento and Omaha...struck out 132 times, which was fourth most in the PCL...hit .264 (28 for 106) against left-handed pitching and .247 (59 for 239) against right-handers...batted .193 when leading off an inning...appeared in 37 games in center field and 31 in right field...saw most of his action batting seventh (32 games), eighth (32) and sixth (22) in the order.

MINORS: Was designated for assignment by Florida April 3 and claimed off waivers by Oakland April 8...was assigned to Triple-A Sacramento, going 4 for 34 (.118) in 10 games before he was designated for assignment April 22...claimed off waivers by Kansas City April 26 and was optioned to Omaha where he hit .267 with 18 home runs and 56 RBI in 84 games...batted .247 in May, .244 in June and .241 in July...then hit .345 with six home runs and 15 RBI in 15 games in August...collected his first of five three-hit games May 18 at Las Vegas...homered twice in that contest, his first of three two-homer games in 2010...had 12 doubles over a 14-game span from May 26 to June 8, including a season-high three June 4 at New Orleans when he also drove in a season high four runs...had a season-best 11-game hitting streak from Aug. 2 to 13...batted .439 (18 for 41) with 11 runs, four doubles, six home runs and 15 RBI during the hitting streak...went 8 for 16 (.500) with seven runs, five home runs and seven RBI during a four-game series against Portland Aug. 4-7, including his second and third two-homer games of the season, Aug. 4 and 7...matched his season high with four RBI Aug. 9 against Tacoma...went 0 for 11 with eight strikeouts over his final three games before he was promoted to Kansas City.

CAREER

2009—Batted a professional best .289 in 102 games at Triple-A New Orleans...hit safely in a season-best 11 consecutive games from June 8 to 19, batting .400 (18 for 45) with nine doubles, one home run and eight RBI...doubled in nine of those games, including seven straight from June 12-18...also tallied two nine-game hit streaks: July 2 to 11 and August 7 to 17...tallied three hits April 15 at Memphis... equaled the season-best hit total eight more times on the year, with the last being Aug. 9 at Sacramento... hit two home runs July 10 vs. Omaha...drove in four runs Aug. 8 at Fresno to mark a season-high... homered on consecutive days Aug. 14-15, both vs. Colorado Springs...carried a .323 average in the

month of June, connecting on three home runs while driving in 19 runs...prior to the All-Star Break, posted a .305 average...after the break his average slipped to .266.

2008—Made his Major League debut with Florida...appeared in just one game and it came June 22 at Oakland...entered the game in the seventh inning as a defensive replacement and struck out in his only at-bat...spent the balance of the season at Triple-A Albuquerque and hit .269 with 19 home runs and 56 RBI in 117 games...tied for the club lead with five triples and was second with 20 steals...connected for two home runs June 26 at Iowa...had a grand slam and a season-high five RBI Aug. 11 vs. Oklahoma City.

2007—Batted .261 with 26 doubles, 14 home runs and 58 RBI in 129 games for Double-A Carolina... was named Carolina League Player of the Week for the week of April 23-29 after batting .500 (11 for 22) with two home runs and four RBI...was second on the Mudcats roster with 55 walks and third with 58 RBI...played 123 games in the outfield...hit .233 with one home run and nine RBI for Peoria in the Arizona Fall League.

2006—Played for Single-A Jupiter and batted .209 in 111 games...ranked 13th in Florida State League and fourth in Marlins' organization with 24 stolen bases.

2005—Spent his second consecutive season with Single-A Greensboro...hit .207 with 13 home runs and 34 RBI in 115 games...tied for fourth among Marlins' minor leaguers with 57 walks.

2004—Spent the entire season at Single-A Greensboro, hitting .205 with 12 home runs and 49 RBI in 113 games.

2003—Played 46 games with the Marlins affiliate in the Gulf Coast Rookie League...hit .199 with 15 RBI in 46 games...finished the season batting .233 in 11 games for the Short-Season Jamestown Jammers

PERSONAL/MISCELLANEOUS

Randall Jai Miller was originally signed by Marlins scout Dave Dangler...graduated from Selma High School (AL) in 2003...also played basketball and football in high school...was ranked in scout.com's Top 50 wide receiver recruits in 2003...as a senior, he threw for 1,268 yards and 14 TD while rushing for 812 yards and seven touchdowns as quarterback...signed a letter of intent to play wide receiver and point guard at Stanford before signing with the Marlins.

					LI	FET	IME	PL/	AYIN	IG R	ECC	ORD)							
Year	Club	AVG.	G	AB	R	Н	2B	3B	HR	RBI	SH	SF	HP	ВВ	SO	SB	CS	SLG	OBP	Е
2003	GCL Marlins	.199	46	146	17	29	4	1	1	15	1	2	2	15	45	9	3	.260	.279	1
	Jamestown	.233	11	43	5	10	3	0	0	6	0	1	1	3	15	1	1	.302	.292	0
2004	Greensboro	.205	113	390	51	80	15	3	12	49	5	1	5	32	163	11	4	.351	.273	0
2005	Greensboro	.207	115	415	69	86	14	2	13	34	1	3	3	57	139	16	11	.345	.305	4
2006	Jupiter	.209	111	344	40	72	16	2	0	24	5	2	5	45	115	24	10	.267	.308	1
2007	Carolina	.261	129	406	54	106	26	2	14	58	4	3	5	55	127	12	5	.438	.354	9
2008	Albuquerque	.267	117	434	67	116	22	5	19	56	2	5	5	52	133	20	6	.472	.349	9
	FLORIDA	.000	1	1	0	0	0	0	0	0	0	0	0	0	1	0	0	.000	.000	0
2009	New Orleans	.289	102	343	55	99	24	2	16	52	1	5	3	38	106	6	3	.510	.360	10
2010	Sacramento	.118	10	34	2	4	0	0	0	1	0	0	0	3	19	3	0	.118	.189	0
	Omaha	.267	84	311	45	83	24	2	18	56	0	3	1	35	113	2	3	.531	.340	1
	KANSAS CITY	.236	20	55	5	13	3	0	1	4	0	0	1	4	23	1	0	.345	.300	1
AL To	tals	.236	20	55	5	13	3	0	1	4	0	0	1	4	23	1	0	.345	.300	1
NL To	tals	.000	1	1	0	0	0	0	0	0	0	0	0	0	1	0	0	.000	.000	0
ML To	tals	.232	21	56	5	13	3	0	1	4	0	0	1	4	24	1	0	.339	.295	1

CAREER TRANSACTIONS

2003 — Selected by the Florida Marlins organization in the 4th round of the First-Year Player Draft. 2010 — Claimed off waivers by the Oakland Athletics, April 8. Claimed off waivers by the Kansas City Royals, April 26. Elected free agency, November 6; signed by the Oakland Athletics to a minor league contract, November 12.

		VS	3. T	ΉE	AMERIC	AN LEA	GUE			
2010					CAREER					
AVG.	AB	H	HRF	RBI	vs. TEAM	AVG.	AB	Н	HR	RBI
.286	7	2	0	0	Chicago	.286	7	2	0	0
.222	9	2	1	2	Cleveland	.222	9	2	1	2
.250	12	3	0	0	Detroit	.250	12	3	0	0
.222	18	4	0	0	Minnesota	.222	18	4	0	0
.000	2	0	0	0	Oakland	.000	3	0	0	0
.286	7	2	0	2	Texas	.286	7	2	0	2

			MC	N	THLY BRE	AKDOV	VN			
2010					CAREER					
AVG.	AB	н	HRF	RBI	by MONTH	AVG.	AB	Н	HR	RBI
_	0	0	0	0	June	.000	1	0	0	0
.211	19	4	0	2	August	.211	19	4	0	2
.250	36	9	1	2	September	.250	36	9	1	2

			BA	\TT	ING BREAK	(DOV	/N			
2010					CAREER					
AVG.	AB	Н	HR F	RBI	by CATEGORY	AVG.	AB	Н	HR	RBI
.207	29	6	1	4	Home	.207	29	6	1	4
.269	26	7	0	0	Road	.259	27	7	0	0
.214	14	3	0	0	Day	.200	15	3	0	0
.244	41	10	1	4	Night	.244	41	10	1	4
_	0	0	0	0	Pre-ASG	.000	1	0	0	0
.236	55	13	1	4	Post-ASG	.236	55	13	1	4
.292	24	7	0	2	vs. LHP	.292	24	7	0	2
.194	31	6	1	2	vs. RHP	.188	32	6	1	2
.083	12	1	0	2	RISP	.077	13	1	0	2
.000	2	0	0	0	Bases Loaded	.000	2	0	0	0
.000	2	0	0	0	Pinch Hitter	.000	2	0	0	0
_	0	0	0	0	Designated Hitte	er —	0	0	0	0

BALLPAR	K BRE	EAKD	OW	/N_	
	AVG.	AB	Н	HR	RBI
Comerica Park	.200	10	2	0	0
Kauffman Stadium	.207	29	6	1	4
Oakland Coliseum	.000	1	0	0	0
Progressive Field	.200	5	1	0	0
Target Field	.286	7	2	0	0
U.S. Cellular Field	.500	4	2	0	0

	FIELD	DING	STA	TIST	ICS	;	
Outfield YEAR	PCT.	G	РО	Α	Е	тс	DP
2008	_	1	0	0	0	0	0
2010	.971	19	34	0	1	35	0
Totals	.971	20	34	0	1	35	0

MILLER'S CAREER BESTS

Hits: 2 (three times), last: September 27, 2010 vs. Minnesota

Home Runs: 1, September 18, 2010 vs. Cleveland Runs Batted In: 2 (twice), last: September 18, 2010 vs. Cleveland

Stolen Bases: 1, September 10, 2010 at Chicago

Hitting Streak: 4, August 30 to September 7, 2010 Hitless Streak (At Bats): 8, August 25 to 30, 2010

Grand Slams: None.

Pinch-Hit Home Runs: None. Inside-The-Park Home Runs: None. Game Ending Home Runs: None.

Lead Off Home Runs: None.

ANTHONY RECKER

19

CATCHER

Height/Weight: 6-2 / 242 Bats/Throws: Right / Right Birthdate: August 29, 1983 Opening Day Age: 27

Birthplace/Resides: Allentown, Pennsylvania / Catasauqua, Pennsyl-

vania

Major League Service: None

Obtained: Selected in the 18th round of the 2005 First-Year Player Draft

Contract Status: First year of a one-year contract through 2011.



CAREER HIGHLIGHTS

Was the A's 18th round pick in the 2005 draft...has compiled a .271 (545 for 2012) batting average with 73 home runs and 305 RBI in 568 games over six minor league seasons...has reached double figures in home runs each of his last five seasons...was named to Midseason All-Star teams in the Midwest League in 2006, the California League in 2007 and the Texas League in 2008...has tossed out 207 of 608 (34.0%) attempted base stealers in his career.

2010 HIGHLIGHTS

Began the season at Double-A Midland, hitting .211 with a home run and three RBI in 11 games before he was moved up to Triple-A Sacramento April 22...batted .288 with 10 home runs and 42 RBI in 80 games with the River Cats...combined for a .278 average with 11 home runs and 45 RBI in 91 games overall...had a career-high .472 slugging percentage...batted .329 (24 for 73) against left-handed pitching and .260 (56 for 215) against right-handers...had a .222 batting average with four home runs and 20 RBI in 40 games before the All-Star Break...then hit .355 with seven home runs and 25 RBI in 40 games after the break...logged a .244 batting average with the bases empty, .325 with runners on, including .338 with runners in scoring position...hit .292 with 10 home runs and 41 RBI in 76 games at catcher and .163 in 15 games at designated hitter...batted .219 when leading off an inning...committed nine errors in 76 games at catcher for a .983 fielding percentage...tossed out 25 of 60 (41.7%) attempted base stealers...also appeared in two games at first base...hit in every spot in the order except third...saw his most action in the nine spot where he hit .356 (31 for 87) in 27 games.

MINORS: Began the season at Midland and went 8 for 38 (.211) in 11 games before he was transferred to Sacramento April 22...went 6 for 35 (.171) over his first 10 games with the River Cats, giving him a .192 average in 21 games to start the season...was hitting .222 with three home runs and 17 RBI in 40 games with Sacramento when he was placed on the disabled list June 25 with a strained oblique muscle...was reinstated from the DL July 15 and hit .355 with seven home runs and 25 RBI in 40 games following his return...his Triple-A batting average was at .216 at the conclusion of play Aug. 4 but he went 11 for 15 (.733) with six runs, four doubles and four RBI over his next four games to boost his batting average 44 points to .260...had four RBI Aug. 7 at Albuquerque, went 5 for 7 against the Isotopes Aug. 8 and was a perfect 4-for-4 at Round Rock Aug. 11...homered four times over a four-game stretch from August 25 to 28, including a two-home run, five-RBI performance at Fresno on Aug. 28...the home runs and RBI were season highs...ended up batting .370 with eight doubles, one triple, four home runs and 15 RBI in 24 games in August...added 10 walks for a .440 on-base percentage...finished the regular season with a season-best seven-game hitting streak from Aug. 30 to Sept. 6 (13 for 29, .448)...then went 2 for 9 (.222) with a double in two postseason games for the River Cats.

CAREER

2009—Spent most of the season at Triple-A Sacramento where he batted .261 with 12 home runs and 45 RBI in 78 games...also hit .298 with three home runs and nine RBI during a 16-game stint with Double-A Midland from April 29 to May 18...combined for a .267 batting average, 15 home runs and 54 RBI in 94 games overall...the home runs tied for sixth best in the A's farm system and he also ranked ninth in slugging (.462)...hit .287 with seven home runs in 101 at bats against left-handed pitching and .259 with eight home runs in 228 at bats against right-handers...batted .304 when leading off an inning...hit .244 with 11 home runs and 42 RBI in 65 games before the All-Star Break and .326 with four home runs and 12 RBI in 29 games after the break...appeared in 77 games at catcher and tossed out 24 of 72 (33.3%)

attempted base stealers...also hit .328 with four home runs and 13 RBI in 17 games at designated hitter and struck out in his only at bat as a pinch hitter...hit in every spot in the order from fourth through ninth and saw his most action with 53 games hitting eighth...began the season at Sacramento and hit .156 with two home runs and five RBI in 14 games before he was transferred to Midland April 29...hit safely in eight of his first nine games with the RockHounds (12 for 35, .343)...then went 5 for 22 (.227) over his final seven games, including May 14 at San Antonio when he went 3 for 3 with two home runs and a walk...was transferred back to Sacramento May 19 and finished the season with the River Cats...hit .214 in the month of June...had two home runs, including a grand slam, and drove in a season-high six runs, July 5 against Reno...hit safely in 16 of his final 19 games (26 for 65, .400)...homered four times over a 10-game span from Aug. 17 to 30...his best month of the season was August when he hit .375 with four home runs and 10 RBI in 16 games...then went 0 for 16 with three walks and two RBI in five postseason games for the River Cats.

2008—Spent the entire season at Double-A Midland, hitting .274 with 11 home runs and 64 RBI in 117 games...had career highs in games, at bats (430), runs (57), hits (118), triples (4) and strikeouts (140) and matched his best in doubles (29)...the doubles tied for sixth most in the A's farm system and he also ranked 10th in extra base hits (44)...led the Texas League and all Double-A batters in strikeouts... was named to the TL Midseason All-Star team...led TL catchers in games (115), total chances (952), putouts (861) and passed balls (20) and tied for the lead in errors (13)...tossed out 54 of 166 (32.5%) attempted base stealers, which was third best in the league...hit .340 against left-handed pitching and .255 against right-handers...had a .336 average with runners in scoring position and was 10 for 23 (.435) with 22 RBI with the bases loaded...including a grand slam, May 4 against Frisco...his best month of the season was May when he batted .330 with 10 doubles, four home runs and 26 RBI in 23 games... played for Escogido in the Dominican Winter League following the season and hit .194 with a home run and eight RBI in 14 games.

2007—Began the season at Single-A Stockton, hitting .319 with 13 home runs and 47 RBI in 56 games before earning a June 20 promotion to Double-A Midland...went on to bat .204 with four home runs and 20 RBI in 50 games with the RockHounds...combined for a .262 batting average, 17 home runs and 67 RBI in 114 games total...had career highs in doubles (29), home runs, RBI and walks (44)...ranked fifth in the A's farm system in home runs...batted .260 against lefties and .263 against righties...connected for 10 of his 17 home runs in the seventh inning or later...tossed out 37 of 146 (25.3%) attempted base stealers...committed 11 errors at Midland, which were the most among Texas League catchers...his average increased each month at Stockton as he hit .288 in April, .321 in May and .344 in June...had his lone four-hit game May 12 at High Desert...homered in four straight games from June 6 to 9, including his first of two two-homer games June 6 at Bakersfield...also had a two-homer game for Midland Aug. 28 at San Antonio...hit safely in each of his final 12 games at Stockton and his first game at Midland for a season best 13-game hitting streak from June 6 to 20 (.375, seven doubles, five home runs and 10 RBI)...was named to the California League midseason All-Star team and went 1 for 4 with a double and a walk in the game against the Carolina League All-Stars June 19 at Stockton...was promoted to Midland the next day...had an 11-game hitting streak from July 24 to Aug. 9 (14 for 40, .350).

2006—Spent the entire season at Single-A Kane County, batting .287 with 14 home runs and 57 RBI in 109 games...the batting average was ninth best in the A's farm system...hit .363 against left-handed pitching, .262 against right-handers...batted .273 or better in each month of the season, including a season best .316 in May...tied for the lead among Midwest League catchers in games (95) and errors (12)... tossed out 51 of 122 (41.8%) attempted base stealers...was named to ML midseason All-Star Team... had a season-high four hits April 18 against South Bend...homered twice and added a double June 13 at Burlington...batted .256 with two doubles, a triple, three home runs, 11 RBI and eight runs scored in nine postseason games for Kane County.

2005—Made his professional debut at Single-A Vancouver, hitting .233 with five home runs and 18 RBI in 43 games...hit .273 against left-handed pitching and .217 with four of his five home runs against right-handers...led Northwest League catchers with a .995 fielding percentage as he committed just two errors in 39 games...also topped league backstops in total chances (369) and putouts (343)...tossed out 16 of 42 (38.1%) attempted base stealers...was 2 for 15 (.133) with four walks in five postseason games for the Canadians.

PERSONAL/MISCELLANEOUS

Anthony Vito Recker was originally signed by A's scout Jeff Bittiger...graduated from Catasauqua (PA) High School in 2001...attended Alvernia College...finished his career second on the Alvernia list in home runs (44) and RBI (210).

					LI	FET	IME	PL/	AYIN	IG R	ECC	ORD)							
Year	Club	AVG.	G	AB	R	Н	2B	3B	HR	RBI	SH	SF	HP	ВВ	SO	SB	CS	SLG	ОВР	Е
2005	Vancouver	.233	43	150	16	35	8	0	5	18	1	0	2	16	40	0	0	.387	.315	2
2006	Kane County	.287	109	407	52	117	24	3	14	57	0	1	3	42	115	5	5	.464	.358	12
2007	Stockton	.319	56	207	39	66	17	2	13	47	0	5	5	27	48	2	0	.609	.402	5
	Midland	.204	58	201	16	41	12	0	4	20	0	0	1	17	63	0	1	.323	.269	11
2008	Midland	.274	117	430	57	118	29	4	11	64	2	2	5	43	140	1	2	.437	.346	13
2009	Sacramento	.261	78	272	30	71	11	2	12	45	3	1	2	28	80	2	0	.449	.333	7
	Midland	.298	16	57	11	17	4	0	3	9	0	0	0	8	22	0	0	.526	.385	3
2010	Midland	.211	11	38	8	8	1	0	1	3	0	0	2	7	12	1	0	.316	.362	0
	Sacramento	.288	80	250	36	72	18	2	10	42	0	4	0	22	62	0	1	.496	.341	9

CAREER TRANSACTIONS

2005 — Selected by the Oakland Athletics organization in the 18th round of the First-Year Player Draft.

MAX STASSI

61

CATCHER

Height/Weight: 5-10 / 206 Bats/Throws: Right / Right
Birthdate: March 15, 1991 Opening Day Age: 20
Birthplace/Resides: Woodland, California / Yuba City, California

Major League Service: None

Obtained: Selected in the 4th round of the 2009 First-Year Player Draft

Contract Status: First year of a one-year contract through 2011.



CAREER HIGHLIGHTS

Was the A's fourth round pick in the 2009 draft...has a .234 (108 for 461) batting average with 13 home runs and 59 RBI in 124 games in his two seasons as a professional...named the A's sixth best prospect by *Baseball America* following the 2010 season and the fourth best following 2009...named to the Midwest League Midseason All-Star Team in 2010.

2010 HIGHLIGHTS

Spent his first full professional season at Kane County, hitting .229 with 13 home runs and 51 RBI in 110 games...tied for the team lead in home runs but led the club with 141 strikeouts...batted .239 (26 for 109) against left-handed pitching, .225 (68 for 302) against right-handers...drove in 42 of his 51 runs against righties...hit .264 at home compared to .196 on the road...had a .273 batting average during the day, .217 at night...batted .205 when leading off an inning...hit 10 of his 13 home runs with the bases empty...committed 14 errors in 95 games at catcher for a .984 fielding percentage...tossed out 42 of 125 (33.6%) attempted base stealers, which was the fourth best percentage in the Midwest League...also hit .207 in 15 games at designated hitter...hit in each of the bottom six spots in the order, seeing his most action with 33 games hitting fifth...was named the A's sixth best prospect by *Baseball America* following the season...was also named as the Best Defensive Catcher in the A's organization in the magazine's Best Tools survey for prospects.

KANE COUNTY: Hit his first professional home run April 10 at Wisconsin to start a season-best eightgame hitting streak...was 10 for 31 (.323) with two home runs and 10 RBI during the streak to lift his batting average to .297...that would be his season high as he went 7 for 40 (.175) over his next 10 games to fall to .234...had back-to-back three-hit games May 3 at Cedar Rapids and May 4 at Burlington...had his average up to .274 May 11 but went 4 for 39 (.103) over his next 12 games...hit .253 in May and then compiled his best batting average in June with a mark of .259...went 9 for 25 (.360) with five doubles and a home run during a six-game hitting streak from June 3 to 10...drove in a season-high four runs June 16 at Quad Cities...was named the Midwest League Midseason All-Star Team and had a single in two at bats for the West squad in the June 22 game...was batting .250 on July 22 but went 21 for 119 (.176) over his final 34 games to finish the year at .229...hit .169 in the month of August...went 2 for 6 (.333) with a walk in two postseason games for the Cougars.

CAREER

2009—Was the A's fourth round pick in the 2009 draft and signed at the deadline, Aug. 17...went 0 for 1 with a walk in one game with the A's affiliate in the Arizona Rookie League on Aug. 22 before he was transferred to Single-A Vancouver the next day...hit .286 with eight RBI in 13 games with the Canadians...including .438 with runners in scoring position...appeared in eight games at catcher and tossed out 1 of 6 (16.7%) attempted base stealers...singled Aug. 24 at Salem-Keiser for his first professional hit... hit safely in each of his final eight games (10 for 32, .313)...named as the A's fourth best prospect and best defensive catcher by *Baseball America* following the season.

PERSONAL/MISCELLANEOUS

Max Robert Stassi was originally signed by A's scout Jermaine Clark...graduated from Yuba City (CA) High School in 2009...hit .538 with 11 home runs and 38 RBI as a senior in 2009 and was named the Tri-County Conference Co-Player of the Year...finished his high school career with a .513 batting average.

					LII	ET	IME	PL/	<u> AYIN</u>	IG R	ECC	ORD)							
Year	Club	AVG.	G	AB	R	Н	2B	3B	HR	RBI	SH	SF	HP	ВВ	SO	SB	CS	SLG	OBP	Ε
2009	AZL A's	.000	1	1	0	0	0	0	0	0	0	0	0	1	1	0	0	.000	.500	0
	Vancouver	.286	13	49	3	14	4	0	0	8	0	0	2	2	11	0	0	.367	.340	0
2010	Kane County	.229	110	411	54	94	21	1	13	51	1	3	5	45	141	3	3	.380	.310	14

CAREER TRANSACTIONS

2009 — Selected by the Oakland Athletics organization in the 4th round of the First-Year Player Draft.

	0	AKLAND A'S RE	CENT EJECTI	ONS	
Date	Player/Coach	Umpire	Date	Player/Coach	Umpire
Sept. 12, 2010	Daric Barton	Hunter Wendelstedt	July 25, 2006	Justin Duchscherer	Mark Wegner
Aug. 3, 2010	Bob Geren	Gary Darling	July 23, 2006	Frank Thomas	Adam Dowdy
July 27, 2010	Jack Cust	Kerwin Danley	July 9, 2006	Gerald Perry	Eric Cooper
July 20, 2010	Coco Crisp	Bob Davidson	May 2, 2006	Jason Kendall	Dale Scott
July 6, 2010	Daric Barton	Mike Winters	April 16, 2006	Jay Payton	Ed Rapuano
June 23, 2010	Bob Geren	Jerry Crawford	Sept. 28, 2005	Mark Kotsay	Mike Everitt
June 7, 2010	Jim Skaalen	Eric Cooper	May 9, 2005	Ken Macha	Mark Carlson
May 23, 2010	Bob Geren	Greg Gibson	June 16, 2004	Arthur Rhodes	Bruce Dreckman
Sept. 22, 2009	Adam Kennedy	Eric Cooper	April 19, 2004	Mark Kotsay	Paul Emmel
August 16, 2009	Bob Geren	Gary Darling	Sept. 6, 2003	Terry Francona	Hunter Wendelstedt
July 28, 2009	Bob Geren	Adrian Johnson	Sept. 2, 2003	Terrence Long	Marvin Hudson
May 25, 2009	Jim Skaalen	Brian Knight	August 17, 2002	Jim Mecir	Rob Drake
May 9, 2009	Bob Geren	Paul Nauert	August 17, 2002	Art Howe	Rob Drake
August 21, 2008	Frank Thomas	Bill Hohn	July 27, 2002	Art Howe	Kerwin Danley
June 24, 2008	Ty Van Burkleo	Jeff Nelson	May 23, 2002	Mike Magnante	Bruce Froemming
June 22, 2008	Mark Ellis	Lance Barksdale	April 24, 2002	Rick Peterson	Ed Montague
June 22, 2008	Bob Geren	Lance Barksdale	August 26, 2001	Erik Hiljus	Chris Guccione
Sept. 16, 2007	Nick Swisher	Chuck Meriwether	August 7, 2001	Ramon Hernandez	Kerwin Danley
August 23, 2007	Santiago Casilla	John Hirschbeck	July 26, 2001	Cory Lidle	Paul Emmel
August 18, 2007	Bob Geren	Mike Muchlinski	May 16, 2001	Art Howe	Jeff Nelson
July 8, 2007	Joe Blanton	Tim McClelland	July 30, 2000	Mike Quade	Rob Drake
May 1, 2007	Bob Geren	Charlie Reliford	July 20, 2000	Art Howe	Chuck Meriwether
Sept. 28, 2006	Milton Bradley	Wally Bell	June 24, 2000	Rick Peterson	Gerry Davis
Sept. 22, 2006	Milton Bradley	Ron Kulpa	April 22, 2000	Doug Jones	Mike Everitt
August 9, 2006	Milton Bradley	Paul Schrieber			

WES TIMMONS

INFIELDER

Height/Weight: 6-0 / 185 Bats/Throws: Right / Right Birthdate: July 12, 1978 Opening Day Age: 32

Birthplace/Resides: Morgantown, West Virginia / Jacksonville, Florida

Major League Service: None

Obtained: Signed as a free agent to a minor league contract, November

16, 2010

Contract Status: First year of a one-year contract through 2011.

CAREER HIGHLIGHTS

Was originally drafted by the Atlanta Braves in the 12th round of the 2002 draft and spent the first nine seasons of his professional career in the Braves organization before signing with the A's following the 2010 season...is a .276 (814 for 2953) career hitter with 38 home runs and 326 RBI in 903 minor league games...has 430 walks and just 266 strikeouts...has also been hit by a pitch 127 times, reaching double figures in eight of his nine seasons...his career on-base percentage is .387...741 of his 903 career games played have come as a third baseman.

67

2010 HIGHLIGHTS

Spent the entire season at the Triple-A level for the fourth consecutive year, batting a career-high .293 with six home runs, 43 RBI and a career-high 19 stolen base in 114 games at Gwinnett in the Atlanta Braves farm system...added 60 walks and 11 hit by pitches for a .400 on-base percentage...struck out just 33 times, an average of 14.09 plate appearances per strikeout...it marked the eighth time in nine professional seasons he finished with fewer strikeouts than walks...led the International League in plate appearances per strikeout, ranked third in on-base percentage and tied for fourth in walks...led Gwinnett in walks and hit by pitches and was second in stolen bases...hit .327 (33 for 101) against left-handed pitching and .281 (80 for 285) against right-handers...also had a .321 batting average at home and .301 at night...his average improved every month until August as he hit .242 in April, .266 in May, .330 in June and .341 in July...then batted .267 in August...had a .251 average with the bases empty, .350 with runners on...hit .381 over the first two innings of a game...topped IL third baseman with a .966 fielding percentage, 109 games, 156 assists and 232 total chances...also appeared in five games at second base and one at first base...saw his most action hitting in the number two spot in the order (80 games)...played for Navojoa in the Mexican Winter League and hit .323 with one double and one RBI in 10 games.

GWINNETT: Had his first of two two-steal games April 27 against Norfolk...also stole two bases July 1 at Toledo...batted .224 over his first 19 games, but then hit safely in each of his next six contests (12 for 25, .480) to push his average to .301...had his first of four four-hit games May 2 against Pawtucket... went 16 for 81 (.198) over a 24-game stretch from May 7 to June 3...then put together a season-best 12-game hitting streak from June 4 to 17...hit .386 (17 for 44) during the streak...had his second four hit game of the season June 12 at Durham...connected for his first home run the next day against the Bulls, snapping a season-opening 58-game homerless streak...hit all six of his home runs over a 42-game stretch from June 13 to Aug. 2...was a perfect 4-for-4 July 4 at Durham...was named to the IL Midseason All-Star team and went 0 for 1 in the All-Star Game against the Pacific Coast League All-Stars July 14...was 4-for-4 with a walk and a season high four runs scored July 30 against Rochester...was batting .295 when he was placed on the disabled list Aug. 18 with a lower abdominal strain...reinstated Aug. 28 and went 3 for 13 (.231) over his final four games.

CAREER

2009—Was a member of the International League All-Star team...had a 12-game hitting streak from May 30 to June 17...that included an eight-game span (June 1-8) in which he hit .500 (15-for-30) with five doubles, one triple and two RBI earning him International League Player of the Week honors for the week ending June 8...ranked eighth among Braves farmhands in runs and was 10th in batting average... had his best month in June, batting .394 and reaching base safely in all 21 contests...earned organizational Gwinnett Player of the Month honors.

2008—Hit .251 with 18 doubles and 26 RBI in 81 games in his third season with Triple-A Richmond... defensively saw time at first base, second base and third base...his average improved to .281 with runners in scoring position...hit .414 (12-for-29) during a nine-game hitting streak from May 26 to June 3...was on the disabled list from June 16 to Aug. 3 with a fractured left foot...went homerless over his first 74 games before hitting his only two home runs of the season over the final seven contests.

2007—Was the recipient of the Braves' organization 2007 Bill Lucas Award and also won the Clint Courtney Memorial Award (Richmond Braves honor) as the most competitive Brave...led the International League, ranked second among all Triple-A hitters and set a Richmond record with 19 hit-by-pitches...drove in a career-high 52 runs...had 25 walks and 29 strikeouts, the only time in his career he struck out more than he walked...hit .300 with two RBI in nine postseason games...played third base and hit .300 in five IL Championship Series games.

2006—Named as "having the best strike-zone discipline" in the Braves' system by *Baseball America*... injured the hamate bone in his left thumb May 16 and made rehab assignments at Single-A Myrtle Beach and with the Braves affiliate in the Gulf Coast Rookie League before returning to Richmond July 29... was in the top ten in the International League in hitting and on-base percentage before the injury.

2005—Combined for career highs in games (124), at bats (445), runs (74), hits (120), doubles (32), home runs (7), hit by pitches (21) and walks (64) with Double-Mississippi and Triple-A Richmond... ranked second among Braves minor leaguers in doubles, including 31 with Mississippi, which tied for seventh in the Southern League...ranked fifth among Braves minor leaguers in runs scored...named by the organization as the Double-A Mississippi July Player of the Month...hit .346 during August.

2004—Spent the entire season at Myrtle Beach, hitting .277 in 112 games...selected July Player of the Month for the Pelicans when he led the team in batting average (.375) and hits (36) and tied for the lead in doubles (6), home runs (3) and RBI (15).

2003—Batted .282 in a career high 124 games with Rome...also had a career high four triples...earned June Player of the Month honors for the Rome Braves, hitting .325 with five doubles, 11 RBI and 14 runs scored.

2002—Made his professional debut with the Braves affiliate in the Gulf Coast Rookie League and went 2 for 4 (.500) in four games before he was promoted to Macon...batted .283 with one home run and 14 RBI in 40 games with Macon.

PERSONAL/MISCELLANEOUS

Wesley Ryan Timmons was originally signed by Braves scout Robert Lucas...attended Bethune-Cookman College (FL).

	LIFETIME PLAYING RECORD																			
Year	Club	AVG.	G	AB	R	Н	2B	3B	HR	RBI	SH	SF	HP	ВВ	SO	SB	CS	SLG	OBP	Е
2002	GCL Braves	.500	2	4	1	2	1	0	0	1	1	0	1	3	0	0	0	.750	.750	0
	Macon	.283	40	120	17	34	4	1	1	14	7	0	10	19	10	6	3	.358	.423	2
2003	Rome	.282	124	422	67	119	19	4	7	49	2	4	14	52	31	10	4	.396	.376	10
2004	Myrtle Beach	.277	112	379	48	105	24	2	3	45	6	2	15	55	32	10	5	.375	.388	8
2005	Mississippi	.272	119	427	73	116	31	2	7	34	6	3	21	62	46	4	7	.403	.388	17
	Richmond	.222	5	18	1	4	1	0	0	3	0	2	0	2	0	0	0	.278	.273	0
2006	Richmond	.280	71	250	28	70	15	0	6	26	3	3	6	38	19	5	4	.412	.384	7
	GCL Braves	.308	8	26	3	8	2	0	0	1	0	0	2	4	4	2	0	.385	.438	0
	Myrtle Beach	.200	2	5	2	1	0	0	0	1	0	0	1	3	1	0	0	.200	.556	1
2007	Richmond	.256	120	355	47	91	18	0	5	52	2	6	19	25	29	8	5	.349	.333	7
2008	Richmond	.251	81	239	39	60	18	0	2	26	4	1	12	45	25	12	0	.351	.394	10
2009	Gwinnett	.283	105	322	62	91	20	2	1	31	9	5	15	62	36	12	5	.366	.416	8
2010	Gwinnett	.293	114	386	67	113	23	1	6	43	5	3	11	60	33	19	8	.404	.400	9

CAREER TRANSACTIONS

2002 — Selected by the Atlanta Braves organization in the 12th round of the First-Year Player Draft. 2008 — Elected free agency, November 3. 2009 — Re-signed by the Braves to a minor league contract, January 12. 2010 — Elected free agency, November 6; signed by the Oakland Athletics to a minor league contract, November 16.

STEVE TOLLESON

30

INFIELDER

Height/Weight: 5-11 / 190 Bats/Throws: Right / Right
Birthdate: November 1, 1983 Opening Day Age: 27

Birthplace/Resides: Spartanburg, South Carolina / Spartanburg, South

Carolina

Major League Service: 60 days

Obtained: Claimed off waivers from Minnesota, February 1, 2010 **Contract Status**: First year of a one-year contract through 2011.

th

CAREER HIGHLIGHTS

Was claimed off waivers by the A's from Minnesota, Feb. 1, 2010...hit .286 in 25 games with Oakland in his Major League debut...was originally drafted by the Twins in the fifth round of the 2005 draft... hit a career-high .332 with nine home runs, 43 RBI and eight stolen bases in 80 games with Sacramento after batting .276 with 33 home runs, 183 RBI and 67 stolen bases in 500 minor league games over five seasons in the Twins farm system...now has a .284 (602 for 2119) average in 580 career minor league games...finished 10th in the Eastern League with a .300 batting average in 2008.

2010 HIGHLIGHTS

Made his Major League debut with the A's in 2010, hitting .286 with a home run and four RBI in 25 games over two stints...spent the balance of the season with Triple-A Sacramento where batted .332 with nine home runs and 43 RBI in 80 games...was promoted to Oakland the first time April 27 and went 1-for-4 in three games before he was optioned back to Sacramento May 4...returned Aug. 13, batting .289 in 22 games during his second stint...hit .375 (9-for-24) with his only home run and all four of his RBI against left-handed pitching while batting .200 (5-for-25) against right-handers...batted .333 in Oakland, .154 on the road...hit .333 at night, .211 during the day...batted .316 (6-for-19) with two strikes...was 1-for-8 (.125) with runners in scoring position and hit .176 when leading off an inning... played five different positions, appearing in 11 games at shortstop (five starts), six at third base (five starts), four at second base (two starts) and one each in left field and right field...committed one error, with it occurring as a second baseman...batted .389 when playing third base...was 0 for 3 with two strikeouts as a pinch hitter...made eight of his starts batting eighth and had four from the nine spot.

OAKLAND: Made his ML debut April 28 at Tampa Bay, going 0-for-2 as a late inning replacement at second base...singled off Josh Roenicke in the ninth inning April 30 at Toronto for his first big league hit...made his first start Aug. 14 at Minnesota at shortstop and went 1-for-3...then had back-to-back multiple hit games against Toronto in starts at third base Aug. 17 and second base Aug. 18...had his first career three-hit game Sept. 7 against Seattle...drove in his first run in his 45th at bat Sept. 23 against Texas...those were the most RBI-less at bats by an Athletic to start a career since Jeff Cox had a 67-at bat streak from July 1 to 22, 1980...hit his first Major League home run Sept. 26 against Texas, a three-run shot off Matt Harrison in the eighth inning...the three RBI marked his first multiple-RBI game.

SACRAMENTO: Had minor league career-highs in batting (.332), on-base percentage (.412) and slugging (.503), and matched his best in home runs (9)...had the fifth-best batting average in the Pacific Coast League at the time of his final promotion to Oakland Aug. 13...batted .386 (32-for-83) with four home runs against left-handed pitching, .311 (65-for-209) with five home runs against right-handers... slugged .614 against lefties, .459 against righties...had a .338 average with runners in scoring position, including .385 with RISP and two outs...hit .373 when leading off an inning, .347 at home and .345 at night...batted .438 in the eighth inning or later...appeared in 54 games at shortstop, committing 15 errors for a .925 fielding percentage...also made three errors in 13 games as a third baseman (.912) and no errors in six games in left field and five at second base...went 6-for-13 (.462) in four games at designated hitter...hit in every spot in the order except first, third and fourth...saw his most action with 32 games batting second, where he hit .328...had two RBI in the season opener and added a grand slam and a season-high four RBI in the second game, April 9 at Portland...was batting .333 with a home run and eight RBI in 16 games when the A's called for the first time April 27...went 8-for-37 (.216) over his first nine games following his option May 4...had his lone two-homer game of the season against

Nashville May 24...was batting .311 with four home runs and 17 RBI in 35 games when he was placed on the disabled list May 26 with a strained left calf...was reinstated from the DL June 17...had a season best 16-game hitting streak from June 26 to July 16...went 27-for-64 (.422) with 18 runs scored, three home runs, 13 RBI and 10 multiple-hit games during the streak...scored a run in 10 consecutive games from June 28 to July 9...stole a season-high two bases July 4 at Reno...had a season-high four hits Aug. 3 against Las Vegas...hit safely in each of his final nine games with the River Cats (17-for-39, .436).

CAREER

2009—Combined to hit .266 with 27 doubles, eight home runs, 40 RBI, 78 runs scored and 13 stolen bases in 130 games with Double-A New Britain and Triple-A Rochester in his final season in the Twins organization...had career highs in at bats (503), runs and hit by pitches (6)...was batting .258 with two home runs and 13 RBI in 38 games with New Britain at the time he was promoted to Rochester, May 30...finished the season with the Red Wings and hit .270 with six home runs and 27 RBI in 92 games... combined with both teams to bat .290 against left-handed pitching and .254 against right-handed pitching...hit .194 with runners in scoring position, including .133 with RISP and two outs...all eight of his home runs were solo shots...appeared in 61 games at second base, 32 in left field, 31 at shortstop, seven in center field, three in right field and one at third base...had 12 errors as a second baseman (.955 fielding percentage) and eight as a shortstop (.935)...got off to a slow start as he hit .169 with two doubles and two RBI in 14 games in April...then hit .315 with two home runs and 11 RBI in 24 games with the Rock Cats in May...had a pair of four-hit games for New Britain, going 4 for 5 May 8 at Portland and 4 for 6 May 19 at Reading...was promoted to Rochester May 30...hit .305 at home for the Red Wings... reached base safely via hit or walk in each of his first 19 games and hit .356 with a .447 on-base percentage...capped the streak with a season best 14-game hitting streak from June 4 to 18 (21 for 58, .362)... hit .310 in June...was a perfect 4 for 4 with two RBI, Aug. 15 at Syracuse...that boosted his Triple-A batting average to .307, but he went 11 for 78 (.141) with one extra base hit (a home run) and three RBI over his last 20 games.

2008—Spent the season with Double-A New Britain...hit safely in 15 straight games, April 29-May 17, batting .474 (27 for 57) with two home runs, 19 RBI, seven doubles and 16 runs scored, including two four-hit games and one three-hit game...named Eastern League Player of the Week, May 12...batted .375 in 26 games in May...had a 13-game hitting streak from May 30-June 27...batted .385 in 12 games in June...was disabled with a fractured right index finger, June 30 to July 22...finished the first half batting .335 with five home runs, 34 RBI and 39 runs scored...was named the Twins' Minor League Player of the Week, batting .360 (9 for 25) with three home runs, 10 RBI, three doubles and six runs scored, August 15-22...finished 10th in the Eastern League in batting...played three different positions for the Rock Cats including second base, shortstop and centerfield...hit .320 vs. lefties and .292 vs. righties... played in the Arizona Fall League with the Phoenix Desert Dogs, batting .383 in 27 games.

2007—Spent the season with Single-A Ft. Myers, hitting safely in each of his first eight games...had first four-hit game, May 3 vs. Tampa...hit his first home run of season, May 6 at St. Lucie...had six straight multi-hit games, July 11-16, including his second four-hit game, July 12 vs. Jupiter...finished July batting .370 in 25 games...had his third four-hit game, Aug. 5 at Daytona...tallied three doubles, Aug. 30 at Sarasota...batted .320 with three home runs, 27 RBI and 47 runs scored after the All-Star break...collected 41 multi-hit games, including six three-hit games and three four-hit games...hit .315 vs. left-handed pitching...finished third in the Florida State League in walks, tied for fourth in hits and sixth in stolen bases...was tied for first on the club in runs scored.

2006—Started the season with Single-A Beloit...hit safely in 11 of 13 games, April 14-29, with three straight two-hit games and his first home run, April 20 vs. Peoria...hit safely in 12 of 14 games, May 17-31...went 4 for 5 with a home run, three RBI and three runs scored, May 19 at Clinton...batted .325 in 23 games in May...disabled with a fractured left cheek bone, June 5-30...promoted to Ft. Myers after a two day rehab assignment with the GCL Twins...had his first three-hit game with Ft. Myers, July 3 vs. Dunedin...had a season-high three RBI, Sept. 2 at Sarasota...hit .325 vs. lefties at Ft. Myers.

2005—Began the season at Elizabethton...hit safely in 12 of 16 games played...scored nine runs in his first four games...collected his first four-hit game, July 24 at Burlington...added three hits, including a home run, the next day...was promoted to Beloit, July 29...hit a home run in his second game with the Snappers...hit safely in eight of nine games, Aug. 4-13.

PERSONAL/MISCELLANEOUS

Steven Wayne Tolleson was originally signed by Twins scout Ricky Taylor...is married, Baileigh...is a 2002 graduate of Dorman (SC) High School...attended the University of South Carolina...named First-Team All Southeastern Conference and First-Team All Tournament at the NCAA Atlanta Regional in 2003...his father, Wayne, played in parts of 10 seasons in the Major Leagues.

	LIFETIME PLAYING RECORD																			
Year	Club	AVG.	G	AB	R	Н	2B	3B	HR	RBI	SH	SF	HP	ВВ	SO	SB	CS	SLG	OBP	Е
2005	Elizabethton	.321	16	56	18	18	6	1	2	8	3	0	3	11	4	2	1	.571	.457	4
	Beloit	.176	31	102	16	18	2	0	3	10	3	0	3	17	23	3	0	.284	.311	3
2006	Beloit	.287	47	171	23	49	8	2	2	16	4	0	2	27	34	7	9	.392	.390	14
	GCL Twins	.250	2	8	1	2	0	0	0	1	0	1	0	0	0	0	0	.250	.222	2
	Ft. Myers	.268	49	157	23	42	8	1	4	23	2	4	1	22	24	3	1	.408	.353	3
2007	Ft. Myers	.285	132	487	75	139	24	4	5	35	1	1	3	79	97	27	10	.382	.388	25
2008	New Britain	.300	93	343	54	103	28	1	9	50	4	3	3	44	74	12	6	.466	.382	12
2009	New Britain	.258	38	151	21	39	10	2	2	13	1	1	4	16	20	6	2	.391	.343	8
	Rochester	.270	92	352	57	95	17	1	6	27	1	3	2	36	52	7	6	.375	.338	13
2010	Sacramento	.332	80	292	52	97	17	3	9	43	4	2	4	37	50	8	2	.503	.412	18
	OAKLAND	.286	25	49	5	14	3	0	1	4	0	0	0	4	9	0	0	.408	.340	1
ML To	otals	.286	25	49	5	14	3	0	1	4	0	0	0	4	9	0	0	.408	.340	1

CAREER TRANSACTIONS

2005 — Selected by the Minnesota Twins organization in the 5th round of the First-Year Player Draft. **2010** — Claimed off waivers by the Oakland Athletics, February 1.

	MILESTONES WITHIN REA	СН
Grant Balfour	Mark Ellis	Kevin Kouzmanoff
Needs 39 games for 300	Needs 6 games for 1000 Needs 32 hits for 1000	Needs 22 home runs for 100
Craig Breslow	Needs 7 doubles for 200	Hideki Matsui
Needs 72 games for 300	Needs 15 home runs for 100 Needs 82 RBI for 500	Needs 8 runs for 1500* Needs 1 hit for 2500*
Coco Crisp		Needs 35 doubles for 500*
Needs 93 games for 1000	Brian Fuentes	Needs 7 home runs for 500*
Needs 59 hits for 1000	Needs 49 games for 600	*Matsui's milestones are for majors
Needs 20 doubles for 200 Needs 31 steals for 200	Needs 13 saves for 200	plus Japan
	Rich Harden	Michael Wuertz
David DeJesus	Needs 154.1 innings for 1000	Needs 13 games for 400
Needs 124 games for 1000 Needs 29 hits for 1000	Needs 142 strikeouts for 1000	, and a
Needs 29 hits for 1000 Needs 13 doubles for 200		

0 10

0 10 0

		VS	3. T	HE	AMERICA	N LEA	GUE			
2010					CAREER					
AVG.	AB	H	HR F	RBI	vs. TEAM	AVG.	AB	<u>H</u>	HR	RBI
_	0	0	0	0	Baltimore	_	0	0	0	0
.000	4	0	0	0	Boston	.000	4	0	0	0
.000	1	0	0	0	Chicago	.000	1	0	0	0
_	0	0	0	0	Cleveland	_	0	0	0	0
_	0	0	0	0	Detroit	_	0	0	0	0
.000	2	0	0	0	Kansas City	.000	2	0	0	0
.000	3	0	0	0	Los Angeles	.000	3	0	0	0
.200	5	1	0	0	Minnesota	.200	5	1	0	0
.000	1	0	0	0	New York	.000	1	0	0	0
_	0	0	0	0	Oakland	_	0	0	0	0
.455	11	5	0	0	Seattle	.455	11	5	0	0
.000	8	0	0	0	Tampa Bay	.000	8	0	0	0
.600	5	3	1	4	Texas	.600	5	3	1	4
.556	9	5	0	0	Toronto	.556	9	5	0	0

			MC	DN.	THLY BRE	<u> AKDOV</u>	VN			
2010 AVG.	AB	н	HR F	RBI	CAREER by MONTH	AVG.	AB	Н	HR	RBI
.333	3	1	0	0	April	.333	3	1	0	0
.000	1	0	0	0	May	.000	1	0	0	0
_	0	0	0	0	June	_	0	0	0	0
_	0	0	0	0	July	_	0	0	0	0
.294	17	5	0	0	August	.294	17	5	0	0
.286	28	8	1	4	September	.286	28	8	1	4

BATTING BREAKDOWN

			D/	AU L	ING DREAM	DOM	VIN			
2010					CAREER					
AVG.	AB	Н	HRF	RBI	by CATEGORY	AVG.	AB	Н	HR	RBI
.333	36	12	1	4	Home	.333	36	12	1	4
.154	13	2	0	0	Road	.154	13	2	0	0
.211	19	4	1	3	Day	.211	19	4	1	3
.333	30	10	0	1	Night	.333	30	10	0	1
.250	4	1	0	0	Pre-ASG	.250	4	1	0	0
.289	45	13	1	4	Post-ASG	.289	45	13	1	4
.375	24	9	1	4	vs. LHP	.375	24	9	1	4
.200	25	5	0	0	vs. RHP	.200	25	5	0	0
.125	8	1	1	3	RISP	.125	8	1	1	3
_	0	0	0	0	Bases Loaded	_	0	0	0	0
.000	3	0	0	0	Pinch Hitter	.000	3	0	0	0
_	0	0	0	0	Designated Hitte	r —	0	0	0	0

BALLPAR	K BRE	AKE	OV	/N						
	AVG.	AB	Н	HR	RBI					
Angel Stadium	.000	1	0	0	0					
Kauffman Stadium	.000	2	0	0	0					
Oakland Coliseum	.333	36	12	1	4					
Rogers Centre	.500	2	1	0	0					
Target Field	.200	5	1	0	0					
Tropicana Field	.000	2	0	0	0					
Yankee Stadium	.000	1	0	0	0					
FIELDIN	IG STA	TIST	TICS	;						

YEAR	PCT.	G	PO	Α	E	TC	DP
2010	.900	4	5	4	1	10	2
Totals	.900	4	5	4	1	10	2
Third Ba	ise						
YEAR	PCT.	G	PO	Α	Ε	TC	DP

6 3

Shortsto	р						
YEAR	PCT.	G	PO	Α	Ε	TC	DP
2010	1.000	11	9	9	0	18	4
Totals	1.000	11	9	9	0	18	4

Totals	1.000	1	1	0	0	1	0
2010	1.000	1	1	0	0	1	0
YEAR	PCT.	G	PO	Α	Е	TC	DP
Outfield							

TOLLESON'S CAREER HIGHS

Hits: 3, September 7, 2010 vs. Seattle Home Runs: 1, September 26, 2010 vs. Texas Runs Batted In: 3, September 26, 2010 vs. Texas Stolen Bases: None

Second Base

1.000

1.000

2010

Totals

Hitting Streak: 3 (twice), last: September 6 to 8,

Hitless Streak (At Bats): 11, September 8 to 22, 2010 Grand Slams: None.

Pinch-Hit Home Runs: None. Inside-The-Park Home Runs: None. Game Ending Home Runs: None. Lead Off Home Runs: None.

JEMILE WEEKS

19

INFIELDER

Height/Weight: 5-9 / 161 Bats/Throws: Switch / Right Birthdate: January 26, 1987 Opening Day Age: 24 Birthplace/Resides: Orlando, Florida / Altamonte Springs, Florida

Major League Service: None

Obtained: Selected in the 1st round (12th selection overall) of the 2008

First-Year Player Draft

Contract Status: First year of a one-year contract through 2011.



CAREER HIGHLIGHTS

Was the A's first pick in the 2008 draft but injuries have limited him to just 176 games over his first three seasons...has a .277 (191 for 689) batting average and 31 stolen bases in his career...had a 22-game hitting streak for Stockton in 2009...also played in the All-Star Futures Game that season...named to the Arizona Fall League Top Prospects Team in 2009...was named the A's ninth best prospect by *Baseball America* following the 2008 season, the seventh best after 2009 and the fifth best after 2010.

2010 HIGHLIGHTS

Spent most of the season at Double-A Midland where he batted .267 with 14 doubles, seven triples, three home runs and 33 RBI in 67 games...missed two months of the season while on the disabled list and hit .306 during a 10-game rehab assignment with the A's affiliate in the Arizona Rookie League...combined with both teams for a .272 batting average in 77 games...had career highs in at bats (309), runs (52), doubles (16), triples (8) and stolen bases (16)...tied for third in the A's farm system in triples...hit .330 (34 for 103) against left-handed pitching and .243 (50 for 206) against right-handers...batted .219 over the first five innings of a game and .359 from the sixth inning on...hit .275 with a .349 on-base percentage in 73 games batting leadoff...appeared exclusively at second base on defense where he made 10 errors in 72 games for a .971 fielding percentage...also went 7 for 25 (.280) in five games at designated hitter...was named the A's fifth best prospect by *Baseball America* following the season.

MIDLAND: Reached base safely in each of his first 28 road games, which was the longest such streak in the Texas League...hit .298 with a .381 on-base percentage during the streak...had a pair of six-game hitting streaks from April 18 to 24 (7 for 24, .292) and April 27 to May 3 (10 for 27, .370)...those were his longest hitting streaks of the season...began the second hitting streak by going 2 for 5 with a season high three RBI at Corpus Christi April 27...was batting .304 with two home runs and 13 RBI in 26 games when he was placed on the disabled list May 7 with a strained left hip...was out of action until July 7 when he was sent to the A's affiliate in the Arizona Rookie League to begin a rehab assignment...went 11 for 36 (.306) in 10 games...had a pair of two steal games on July 16 and 19...also stole two bases with Midland at San Antonio Aug. 31...was reinstated from the DL July 21 and returned to Midland...went 15 for 47 (.319) with nine walks over his first 11 games, including a season-best four-walk contest July 28 against Frisco...went 2 for 31 (.065) over his next eight games before collecting a season-high four hits Aug. 13 against Tulsa...that started an eight-game stretch where he hit .429 (15 for 35)...then went 10 for 58 (.172) over his final 14 regular season contests...was 1 for 13 (.077) in three postseason games for the RockHounds.

CAREER

2009—Combined to hit .278 with nine home runs and 44 RBI in 80 games with Single-A Stockton and Double-A Midland after spending the first two months of the season on the disabled list...was batting .299 with a .385 on-base percentage in 50 games with the Ports before he was promoted to Midland Aug. 3...finished the season by hitting .238 in 30 games with the RockHounds...was successful in 9 of 10 (90.0%) stolen base attempts...batted .203 against left-handed pitching and .348 against right-handers at Stockton but then hit .333 against lefties and .182 against righties at Midland...overall, clubbed eight of his nine home runs off righties...appeared exclusively at second base on defense and committed six errors in 74 games for a .983 fielding percentage...began the season on the disabled list with a strained left hip...was reinstated May 27 and hit safely in each of his first 22 games...went 36 for 90 (.400) over that stretch with all seven of his Stockton home runs and 23 RBI...including June 12 at Visalia when he

had a grand slam and a season-high four RBI...then hit .216 over his final 28 games with the Ports... finished June with a .403 batting average and a .495 on-base percentage in 20 games...walked a season-high four times July 9 at Visalia...played for the United States in the All-Star Futures Game July 13 at St. Louis and went 0 for 2...collected a season-high five hits July 20 at Lancaster and had eight hits over a two-game stretch from July 19-20...scored a season-high four runs July 28 against San Jose...was promoted to Midland Aug. 3...matched his season high with four RBI Aug. 27 at Corpus Christi...hit .290 with two home runs and eight RBI in eight postseason games to help the RockHounds to the Texas League Championship...played for Phoenix in the Arizona Fall League and hit .241 with six doubles, four triples, a home run and 11 RBI in 21 games...played in the AFL Rising Stars Game and was named to the AFL Top Prospects Team as the second baseman...was also named AFL Player of the Week, Nov. 1...named as the A's number seven prospect by *Baseball America* following the season.

2008—Was assigned to Single-A Kane County after signing July 8...batted .297 with a home run and eight RBI in 19 games with the Cougars...added 13 walks for a .422 on-base percentage and was successful in 6 of 8 (75.0%) stolen base attempts...hit .346 against left-handed pitching and .271 against right-handers...hit .353 in the seventh inning or later and had a .346 average when leading off an inning...committed eight errors in 18 games at second base for a .911 fielding percentage (90 total chances)...hit .347 with six walks (.448 on-base percentage) in 12 games batting leadoff...compiled a season best 10-game hitting streak from July 14 to 25 (17 for 43, .395)...hit his first professional home run and eight RBI in 19 games at second base for a .911 fielding percentage (90 total chances)...hit .347 with six walks (.448 on-base percentage) in 12 games batting leadoff...compiled a season best 10-game hitting streak from July 14 to 25 (17 for 43, .395)...hit his first professional home run and eight RBI in 19 games with the season...was placed on the disabled list Aug. 14 with a strained left hip and missed the remainder of the season...was named the A's ninth best prospect by *Baseball America* following the season.

PERSONAL/MISCELLANEOUS

Jemile Nykiwa Weeks was originally signed by A's scout Trevor Schaffer...graduated from Lake Brantley (FL) High School in 2005...was a 1st Team All-State selection as a senior...attended the University of Miami where he was a 1st Team All-America selection by *Collegiate Baseball* and 1st Team All-ACC in 2008...was a Louisville Slugger Freshman All-America selection in 2006...brother, Rickie, plays for the Milwaukee Brewers.

LIFETIME PLAYING RECORD																				
Year	Club	AVG.	G	AB	R	Н	2B	3B	HR	RBI	SH	SF	НР	ВВ	SO	SB	CS	SLG	OBP	Ε
2008	Kane County	.297	19	74	11	22	3	1	1	8	0	0	3	13	12	6	2	.405	.422	8
2009	Stockton	.299	50	201	29	60	9	2	7	31	1	1	3	26	40	5	1	.468	.385	3
	Midland	.238	30	105	10	25	5	0	2	13	4	3	1	10	16	4	0	.343	.303	3
2010	Midland	.267	67	273	43	73	14	7	3	33	2	6	3	28	37	11	6	.403	.335	9
	Arizona A's	.306	10	36	9	11	2	1	0	1	0	0	1	7	4	5	1	.417	.432	1

CAREER TRANSACTIONS

2005 — Selected by the Milwaukee Brewers organization in the 8th round of the First-Year Player Draft, did not sign.
2008 — Selected by the Oakland Athletics organization in the 1st round (12th selection overall) of the First-Year Player Draft.


ROSTER

MANAGER: 17 Bob Geren. COACHES: 11 Mike Gallego, 39 Gerald Perry, 41 Rick Rodriguez, 37 Ron Romanick, 38 Joel Skinner, 46 Tye Waller. BULLPEN CATCHER: 99 Casey Chavez. TRAINERS: Nick Paparesta, Walt Horn, Brian Schulman. TRAVELING SECRETARY: Mickey Morabitio. EQUIPMENT MANAGER: Steve Vucinich. VIDEO COORDINATOR: Adam Rhoden. MASSAGE THERAPIST: Ozzie Lyles. STRENGTH & CONDITIONING: Bob Alejo.

ML SERVICE	2 years			2 years		6 years, 99 days		1 year, 162 days	3 years, 39 days		3 years, 88 days	2 years		24 days			None		3 years, 171 days	None	8 years, 125 days			1 year, 162 days	7 years, 74 days		None	4 years, 122 days	76 days		2 years, 27 days	95 days	
SO	75	12	9	42	_	22	7	46	113	4	7	œ	48	123	32	13	8	2		2/2	33	-	œ	171	22	怒	ස	4	107	7		32	30
88	22	က	-	73	0	11	က	9	43	_	53	2	63	23	Ħ	9	က	16		53	8	0	7	8	62	œ	9	Ħ	49	7		20	3
띪	32	9	7	œ	7	4	7	20	72	က	22	Ħ	8	45	တ	œ	4	23		45	15	0	0	72	24	9	7	7	71	7		7	9
œ	41	9	7	œ	7	9	က	8	83	က	56	က	73	47	9	œ	4	8		45	1	0	0	72	9	5	82	23	8	7		54	9
I	112	6	Ħ	34	က	43	7	24	180	7	23	7	155	116	4	8	13	3		84	88	0	က	17	9	7	2	21	142	7		33	22
<u>-</u>	12.1	13.1	0.9	49.0	0.2	55.1	1.2	48.2	32.2	4.0	74.2	8.2	96.2	28.0	41.2	23.2	15.2	31.2	(F)	7.1	38.1	1.0	9.5	200.2	92.0	23.1	73.1	26.1	23.1	0.5	(뉴	39.1	25.1
SV	0	0	0	22	0	0	0	<u>-</u>	0	0		0	0	0	0	0	_	0	not pit	0	23	0	-	0	0	0	2	0	0	0	not pit	-	0
SHO	0	0	0	0	0	0	0	0	7	0	0	0	_	က	0	0	0	0	티	0	0	0	0	0	0	0	0	0	0	0	- Did	0	0
CG SI	0	0	0	0	0	0	0	0	2	0	0	0	_	2	0	0	0	0	- pain	0	0	0	0	-	0	0	0	0	-	0	nred-	0	0
gs	19	က	7	0	-	0	7	0	30	_	0	7	99	20	7	4	0	0	€	<u>€</u>	0	-	0	33	8	2	0	တ	23	0	€.	7	9
g	9	က	7	47	_	24	7	63	30	_	75	7	30	23	7	4	12	25		5	ස	_	6	ಜ	20	2	46	=	23	_		56	9
R	2.80	1.05	3.00	147	9.	2.28	98.	2.70	.50	6.75	20.	S.	2.97	36.	94	3.04	2.30	6.54		30	3.52	00.	00.	3.23	5.58	3.86	58	36	.18	9.		5.49	.55
_	9	0	0	ო	0	-	-	-	4	0	4	0	∞	m		-	0	2		9	-	0	0	о О	2	~	0	~	_	0		4	-
>	7	_	0	-	0	7	0	7	=	0	4	_	9	5	7	7	-	_		_	4	90	0	15	2	0	က	4	7	0		_	7
"														Mex.)							ES (AL	mong	_			.≥	hire	.≧	. <u>≥</u> .				
2010 CLUBS	DAKLAND	Sacramento	Arizona A's	OAKLAND	acramento	TAMPA BAY	Charlotte	DAKLAND	DAKLAND	Stockton	DAKLAND	Sacramento	DAKLAND	Quintana Roo (Sacramento	DAKLAND	Stockton	Midland	DAKLAND	Midland	OS ANGELES (Rancho Cucamonga 0	MINNESOTA	DAKLAND	-EXAS	Oklahoma City	New Hampshire	Oklahoma City	Oklahoma City	IEXAS	OAKLAND	DAKLAND	sacramento
2	0	S	⋖	0	S	⊢	O	0	0	S	0	S	0	Ø	S	0	S	2	0		_	∝	2	0	_	0	z	0	0	_	0	0	S
RESIDENCE	Stillwater, OK			Cherry Hill, NJ	,	Clearwater, FL		Swanton, OH	Stockton, CA		Trumbull, CT	Oceanside, CA		Anaheim, CA			Samana, D.R.		Roswell, GA	Santo Domingo, D.R.	Merced, CA			Hialeah, FL	Scottsdale, AZ		Louisville, KY	Dallas, TX	Lakeland, FL		Imperial, MO	Oakland, CA	
BIRTHPLACE	Midland, TX			Voorhees, NJ		Sydney, Australia		Johnson City, TN	Phoenix, AZ		New Haven, CT	Oceanside, CA		Anaheim, CA			Samana, D.R.		Junction City, KS	Santo Domingo, D.R.	Merced, CA			Hialeah, FL	Victoria, BC		Vancouver, BC	Glendale, CA	Maracay, Venezuela		St. Louis, MO	Berkeley, CA	
BORN	2-1-88			5-31-84		12-30-77		9-6-83	8-13-83		8-8-80	3-1-88		10-28-79			2-15-86		9-19-83	11-23-85	8-9-75			9-19-85	11-30-81		6-6-85	7-7-83	11-14-83		9-14-84	4-22-87	
M	233			240		195		175	185		96	526		202			225		235	214	230			206	195		210	200	200		185	230	
노	64			6-3		6-2		9-9	6-1		5-11	6-4		6-1			6-2		9-0	0-9	6-4			0-9	6-1		2-9	2-9	6-1		6-1	9-9	
-	_			œ		œ		_	_			œ		_			œ		<u>~</u>	_	_			_	~		œ	<u>~</u>	œ		_	œ	
В	_			œ		œ		_	_		_	<u>~</u>		_			œ		<u>~</u>	_	_			<u>~</u>	_		_	<u>~</u>	œ		_	œ	
PITCHERS (21)	Brett Anderson			Andrew Bailey		Grant Balfour		Jerry Blevins			Craig Breslow	Trevor Cahill		Bobby Cramer			Fautino De Los Santos		Joey Devine	Pedro Figueroa				Gio Gonzalez	Rich Harden		Trystan Magnuson	Brandon McCarthy				Tyson Ross	
2	49			40		20		13	21		26	23		56			8		33	92	22			47	8		64	32	74		88	99	

										١													i													
Ж	5 years, 139 days		2 years, 122 days ML SERVICE			days		3 years, 113 days	щ	2 years, 119 days				8 years, 136 days			days	days	days			щ		7 years 158 days	2		6 years, 146 days	days						8 years	days	none 5 years, 123 days
ML SERVICE	rs, 13		2 years, 122 d ML SERVICE	lys.		1 year, 153 days	•	ß,	ML SERVICE	rs, 119				rs, 13			4 years, 30 days	1 year, 114 days	2 years, 25 days)s		ML SERVICE	ys	7.	Î		rs, 14	5 years, 67 days						ည	rs, 53	rs, 12;
MLS	5 yea		2 yea	37 days		1 yea		3 yea	MLS	2 yea	None		None	8 yea			4 yea	1 yea	2 yea	20 days		MLS	28 days	7 700			6 yea	5 yea						8 yea	3 yea	None 5 year
So	က	ω \$	Հ Տ	-	0	0	0	N C	် လ	က	7	9		9	0	0	_	2	7	တ	_	ပ္ပ	← c	o	က	_	က	_	0	0	0	0	0	.	← u	0 0
88	က	7 0	8 88	က	0	0	← (n c	SB o	_	7	4		_	0	0	7	53	7	4	0	SB		- c	8	7	က	4	0	7	0	0	0	0	← 4	2 ∞
띪	0	0 6	2 5	79	12	တ	53	9 9 1	တ	102	88	ಜ		29	0	-	8	8	89	88	-	တ္တ	38	- C	49	က	47	8	7	ნ	7	-	-	8 :	4 5	82
~	0	7 0	88 43	45	7	9	5 5		7 BB	110	1	33		40	_	0	54	20	6	75	7	88	73		9	7	34	20	0	Ħ	0	0	-	29	₹ 1	20
I	4	ლ წ	8 54	29	4	7	∓ ;	۲ ۲	· 🖷	22	7	35	lay)	49	-	0	7	46	3	92	0	8	왕 ^	۰ ~	° 88	2	37	Ħ	7	2	_	7	0	\$ 3	36	26
₽	4.2	3.0 39.7	₩ 3 90.7	9	_	_	7	<u>.</u> -	£	9	-	က	d not play)	2	0	0	9	9	7	2	0	뚶	. ع) -	- ∞	0	2	_	_	_	0	0	0	7	← 4	9
S	0	0 9	98 0	-	0	0	0	N C	~ e	2	_	0	Ä	0	0	0	_	œ	7	9	0	38	~ <	> ~	4	_	က	0	0	0	0	0	0	7	٥ ٧	o 0
SHO	0	00	0 8	14	_	7	4 ;	200	2B	33	œ	15	Injured	54	0	0	32	56	∞	78	0	38	87 -		4	7	ಜ	£	0	7	0	_	0	75	2 2	9 6
9	0	00	o =	20	2	တ	24	170	? T	152	22	29	_	127	_	_	138	127	8	<u>1</u> 2	က	I	120	5 rc	, 22	13	112	36	က	13	0	7	0	132	8 5	9 6
g	က	0 7	o ~	52	-	9	5 1	ç, _~	* ~	62	8	8		45	0	0	20	8	સ	8	0	œ	8 م	٥ د	51	7	46	19	4	9	0	_	_	55	4 5	54
g	4	2 8	84 PB	584	32	45	112	ξξ α	AB o	226	210	194		436	2	4	22	208	255	514	7	ΑB	465	2 4	290	22	352	151	=	22	7	7	00	482	303	370
ERA	0.00	0.00	3.26 G	98	4	7	4	ا ا	ം മ	159	23	2		124	7	_	143	126	8	137	4	മ	125	t C	75	9	9	45	က	9	က	7	7	145	2 5	14
_	0	0 m	VG ∼	238	126	200	214	242	% S. S.	.273	267	345		23	200	220	247	220	27.1	98	459	ē,	258	3 2	279	591	318	238	273	228	000	286	000	274	25 25 26 27 28 28 28 28 28 28 28 28 28 28 28 28 28	268
>	0	0 7		'	•	- :	.,.		₹			•			- :	• •	- :	• •		٠.	٠.	A		. ~	4		٠,	. 4	. 4		Ψ.		<u> </u>	;;·		1.1
တ္သ			တ္သ			_		,	တ္ဆ		_		_			_				_		တ္သ				_	≽						_	LES (A		S
2010 CLUBS	Sacramento	Stockton DAKLAND	DAKLAND 2010 CLUBS	Sacramento	DAKLAND	Sacramento	DAKLAND	DAKLAND	2010 CLUBS	DAKLAND	Sacramento	Midland	Sacramento	DAKLAND	Stockton	Sacramento	DAKLAND	DAKLAND	DAKLAND	Sacramento	DAKLAND	2010 CLUBS	Sacramento		DAKLAND	Sacramento	(ANSAS CITY	RIZONA	_	DAKLAND	Arizona A's	Stockton	Sacramento	OS ANGEL	DAKLAND	sacramento WASHINGTON
2010	Sacr	Stockton OAKLANI	S S S	Sacr	OAK	Sacr	S S	S S	2010	Ø	Sacr	Midle	Sacri	8 A Y	Stoc	Sacr	8 B	8 A K	9 A K	Sacra	8 A K	2010	Sacra	Sports of States	OAK	Sacr	Ϋ́	ARIZ	Reno	OAK	Arizo	Stoc	Sacra	Fos	OAK	WAS
																								4												
ළ	, K		일	A.		တ္တ	;	ξ	ළ	ℴ	ᆫ		3,	Ϋ́			8	Missouri City, TX	7	Z		щ	≥	Rancho Miraga CA	ĥ		_	Ä,						: : न	Sedar Rapids, IA	_ _ _
RESIDENCE	Scottsdale, AZ		Springfield, MO RESIDENCE	Daphene, AL		Greenville, SC		lorrance, CA	RESIDENCE	Sorona, CA	Opa Locka, FL		Fabernacle, NJ	Scottsdale, AZ			Evergreen, CO	Souri	Phoenix, AZ	enix, A		RESIDENCE	as Vegas, NV	M	2		Wheaton, IL	tsdale						okyo, Japan	ar Rap	Apopka, r.L Florence, AL
RES	Scol		Sprii	Dap		g G	ŀ	0	E S	Soci	Opa		Tabe	Soot			EVE	Miss	P	P		SES	Las	G G			Whe	Scot						, S	S S	A Port
																	S	≚					Κ												4	
ACE	z		ĄĊE	3,F		Ş		=	ACE	ď, YT	es, Fl		S,	S,			3each,	hristi,	_	Ŋ		ACE	City, C	77	ŝ		≥	_						Japan	oids, L	를
BIRTHPLACE	Austin, MN		Pratt, KS BIRTHPLACE	Pensacola, FI		Raleigh, NC		Walluku, HI	BIRTHPLACE	Springfield, VT	Miami Lakes, Fl		Rapid City, SD	od Cit			Vewport Beach, CA	Corpus Christi, TX	Chicago, IL	enix,		BIRTHPLACE	Redwood City, CA	Los Angeles CA	6		Brooklyn, NY	ë, 🗅						Ishikawa, Japan	Cedar Rapids, IA	cneverly, MD Florence, AL
器																	_																			
BORN	12-15-78		0-10-79 BORN	12-8-85		3-19-82	3	10-4-83	BORN	8-16-85	10-10-87		9-56-86	9-9-17			7-25-81	6-15-84	5-20-83	5-22-86		BORN	12-18-86	11-1-79	-		12-20-79	5-7-82						6-12-74	2-20-85	2-13-85 2-17-79
_	15-		₽ .	1		က်	,	=		φ	¢		တ်	•			_	မ	rγ	rγ		_	12-	÷	-		12-	۵,						ب	ς, t	7 %
M	212		207 WT	1		265		196	M	204	204			185			210	213	195	8		×	244	185	2		192	215								215
노	6-3		\$ =	0-9		6-3	;	5-11	눞	9-0	9-0		6-3	5-10			9-1	5-10	6-1	5-10		눞	64	7.1	2		5-1	6-2						6-2	9 4	6-2
-	œ		≃ ⊢	œ		∝	(¥	-	œ	∝		_	œ			œ	<u>~</u>	<u>~</u>	<u>~</u>		۰	œ	Ω	:		_	œ						∝ .		ציב
Ф	œ		≃ œ	~		S	ſ	¥	Ω	_	_		_	œ			œ	တ	<u>~</u>	_		ш	œ	ď)		_	œ								צנב
																	#					<u>@</u>														
	nertz		er (S)	ldson		well		=	RS (8)	٦	Adrian Cardenas		iiie				Kevin Kouzmanoff	ngton	ales	ъ		OUTFIELDERS (8)	<u>ب</u>	_			snse	(Son						sni	eney	yıor gham
PITCHERS	Michael Wuertz		Brad Ziegler CATCHERS (3)	Josh Donaldson		Landon Powell		Kurt Suzuki	INFIEL DERS (8)	Daric Barton	an Car		Sean Doolittle	Mark Ellis			n Kou.	Cliff Pennington	Adam Rosales	Eric Sogard		H	Chris Carte	Coro Crien	5		David DeJesus	Conor Jackson						Hideki Matsui	Ryan Sweeney	Michael Iaylor Josh Willingham
							2	Ž	E		Adri		Seal	Mar			Kevi	#5	Adar	<u>е</u>				č			Davi	Š						Hige I	Ryar	Josh
2	8		% 8	59		32	•	×	2	9	9		70	7			2	7	7	36		2	22	٧	•		12	88						22	5 5	19

			days		ays			124 days											ays													
	ML SERVICE	Ф	3 years, 110 days		4 years, 62 days		m	ars, 124	m	Ф	ML SERVICE			m	ML SERVICE	m	a)		3 years, 26 days	a)	ays		m		ML SERVICE	111 days		m		ays		
	ML	None	3 ye		4 ye		None	2 years,	None	None	¥	None		None		None	None		3 ye	None	60 days		None		M	#		None		48 days		
	80	99	9/	0	æ	12					_	0	_	က		5	_	က	_	∞	7	0	9	_	S	4	0	0	_	0	က	0
	88	22	7	2	12	7			42			_			(C)	6		4	-		∞	0	Ħ		SB	13	4	0	9	က	7	_
	ER	14	56	က	9	12	28		ജ							117	2	20	43	33	20	6	37		တ္တ	28	23	7	43	9	113	83
	~	. 16	53	m 	~		<u>ب</u>		32					45		. 8	_	4	6	8	37	4	8	7	88	7	-	-	15	က	32	4
	_	22		_	88	2		7			8B		42			87	۵	3	#	3 43	9 43	-	88	_	器	36	-	_	7	_	36	_
	=	76.0	8	÷	33	18.2	85.	75.(76.2			Ĺ	2	∵	3 H	3 20	_	· ·	`	_	σ,	`	_	_	또	2 13	`	_	· -	_	~	_
	SV	4	22	0	0	_	7	7	17	0	8	_	8	· 	B 3B	9 6	ک	18		ლ	_	3	4	. 2	2B 3B	∞	7	0	0	0	4	3
(D	CG SHO	0	0	0	0	0	0	0	0	0	Н 2		72 1		Н 2	74 39	4	_		113 23	1 1	4	73	=	Н 2	7	4	0	٥: ر	4	83	က
Ĭ		0	0	0	0	0	0	0	0	ر ھ	<u>~</u>		36 7			107 7	2		26 5			5	43 7	თ	~	53 7	, _	_	20	2	₹5	2
OAKLAND A'S NON-ROSTER INVITEES TO SPRING TRAINING	G GS	54	4	_	_ &	9	_ &	6	ر ج		9					548 10	8					6		98	9		2	7	02	34	311 4	22
E ت			2 2	5	96	9	36	90	2 2	6	۷ 9			110 4	۷ 9		 ∞						67 2			64 2			_	9		
N.	ERA	99'1 (3.8	20.25	4.96	5.79	3.06	3.50	3.52	4.1						3 131	_															
SF	W) /	2	0	_	2	2	2	4	7	A B B	:21	.288	.22	AVG.	.318	.467	.286	.50	.29	.33	.286	.267	306.	AVG	.30	17	8	.58	.118	.26	.236
STC	>			_		pan)			<u>e</u>	(00)									_													_
삠	2010 CLUBS	٦	ket	z	polis	Hiroshima (Japan)	(e	Oklahoma City	New Hampshire	Veracruz (Mexico)	LUBS	L	ento	ounty	LUBS	u	_	_	PITTSBURGH	Ħ	ento	2	_	A's	LUBS	ento	2	A's	ver	ento		KANSAS CITY
Ž	010 C	Jurham	Pawtucket	BOSTON	Indianapolis	Hiroshi	Salt Lake	Oklaho	lew H	/eracn	2010 CLUBS	Midland	Sacramento	Kane County	2010 CLUBS	Stockton	Stockton	Midland	NTSE	Gwinnett	Sacramento	DAKLAND	Midland	Arizona A's	2010 CLUBS	Sacramento	DAKLAND	Arizona A's	/ancouver	Sacramento	Omaha	(ANS
띪	•		_	_	_	_	0,	_	_	iia, Mex.\			0,	_		0,	0,		_	_	0,	_	႕	_			_	_		0,	_	_
OST	ш	ΡA						_	⋖	Viigi.	ш	Æ,		Ķ	ш	A	Š		S	싵	SC		Altamonte Springs,		ш	Ķ		×				
유	RESIDENCE	Aorrisville, PA	Dorado, PR		년,		Artesia, NM	Ft. Myers, FL	Lafayette, LA	Fraccionamiento Virgin	RESIDENCE	Catasauqua, PA		Yuba City, CA	RESIDENCE	Anaheim, CA	Hillsborough, NC		Fort Scott, KS	Jacksonville, FL	Spartanburg, SC		onte S		RESIDENCE	Temecula, CA		Arlington, TX		a, AL		
8	RESI	Morris	Dorac		Miami, FL		Artes	Ĭ	Lafay	Fraccio	RES	Catas		Yuba	RES	Anah	g∭H		Fort	Jacks	Spart		Altam		RESI	Teme		Arling		Selma, AL		
ĄS								S	댇											_						S						
Ä	ACE	MA	絽				Σ	/alley,	Pines	hpa	ACE.	Æ		5	ACE.	CA	ಽ		S	₩,∀	Ig, SC	,	بے		ACE	each,		Ξ,		_		
축	BIRTHPLACE	Pittsfield, MA	Toa Baja, PR		Miami, FL		Carlsbad, NM	Fountain Valley, CA	Pembroke Pines, FL	Havana, Cuba	BIRTHPLACE	Allentown, PA		Woodland, CA	BIRTHPLACE	Fullerton, CA	Durham, NC		Fort Scott, KS	Morgantown, WV	Spartanburg, SC		Orlando, FL		BIRTHPLACE	Newport Beach, CA		Fort Worth, TX		Auburn, Al		
Ò	BIR				Ma		_				#	-		8	H											Ş		Ā				
	BORN	5-6-80	11-16-81		12-19-78		4-14-80	-21-78	2-17-87	-22-79	BORN	8-29-83		3-15-91	BORN	9-27-87	2-19-86		9-13-83	7-12-78	11-1-83		1-26-87		BORN	7-1-81		11-10-89		1-17-85		
		185			200				180							180					190		161			200		215		203		
		9-1			6-2				5-1							6-3					5-1		5-9		도	6-2		9-0		6-3		
		2			≃.				≃							2					≃		œ			2		≃.		≃.		
	В	~	∝		≃		∝	œ	œ	œ	Ω	~		~	Ω	8	_		<u>~</u>	~	∝		S		ш	~		≃		∝		
			era						_			L			6										(3)							
	SS (7)	man	Femando Cabrera		¥		Hoyos	Ф	arguha	E	RS (2)	Anthony Recker		. <u>s</u>	INFIELDERS (6)	een	u Q		Andy LaRoche	mons	leson		eeks,		OUTFIELDERS (3)	30n		Choice				
	PITCHERS (7)	e Bate	mand		Vinnie Chulk		Gabe DeHoyos	IIIe Ey	ınny Fe	del Ma	ACE.	thony		Max Stassi	E E	Grant Green	sh Hor		ndy Laf	es Timi	eve To		Jemile Weeks		FE	Matt Carson		Michael Choice		Jai Miller		
					54 Vin														21 An				59 Jer		2	5 Mg		71 Mic				
	ž	88	7		ί		7	4	63	~	ž	\ ~		9	ž	25	7		7	9	ന്		Ω̈́		ĭ	52		7		28		



2010 REVIEW

SEASON IN REVIEW

2010 RECAP: The A's finished the 2010 season with an 81-81 record, snapping a streak of three consecutive seasons with a losing record...it was the A's best mark since winning the American League West with a mark of 93-69 in 2006...were exactly .500 a total of 22 times after the All-Star Break and 33 times for the season, which is an Athletics record...the previous high was 23 in 1947...also played .500 ball over the final 88 games of the 2009 season, giving the A's a 125-125 record since June 29, 2009...2010 marked the second time in Oakland history the A's ended the season exactly .500 (also 1987)...finished in second place in the AL West, nine games behind Texas...that is the A's best finish over the last four years as they finished fourth in 2009 and third in 2007 and 2008...have now finished second or better in the West in nine of the last 12 seasons...the only major league teams with more first or second place finishes over that span are the Yankees (11) and Red Sox (10)...spent 25 days alone in first in 2010, eight days tied for first, 74 days in second, 12 days tied for second, 59 days in third and one day in fourth...tied for fifth in the AL Wild Card, 14 games behind New York...spent 33 of the first 60 days of the season with at least a share of first place in the AL West...moved into first after the third game of the season and remained there every day through May 1, despite posting a 13-12 record...peaked at 9-4 on April 17 and had a season best 21/2 game lead...spent most of May in second place, falling as far back as four games on May 21, before a four-game winning streak from May 26 to 29 moved the A's back into first with a 27-23 record...were 29-26 following the conclusion of play June 3 and were tied for first with Texas...that would be the A's last day in first place in 2010 as they went 5-14 over a 19-game stretch from June 4 to 24 while Texas went 16-3...that put the A's a season high 11 games out of first entering play June 25...Oakland then went 43-35 from June 25-Sept. 23 while the Rangers went 40-40...were never closer than seven games nor farther back than 10 games over that stretch...a win in the first game of a four-game series with Texas Sept. 23 gave the A's a 77-75 record and put them seven games behind the Rangers with 10 games remaining...then lost a season-high six consecutive games before finishing the season with a four-game winning streak... were officially eliminated from the West in game 154 after being eliminated from the Wild Card in game 147.

PITCHING: The A's compiled a 3.56 ERA, which was the lowest mark in the American League and fourth lowest in the majors...it was also the lowest ERA by an A's team since 1990 (3.18) and it was third best by an AL team over the last 18 years (Toronto, 3.49 in 2008 and Seattle, 3.54 in 2001)...also led the AL in shutouts (17) and opponents slugging percentage (.379) and ranked second in opponents batting average (.245) and opponents on-base percentage (.313)...the 17 shutouts were third best by an A's team in the designated hitter era and were the most since the 2002 club had 19...topped the majors with 27 pickoffs...allowed the fewest doubles (232) and extra base hits (402) in the AL and the second fewest triples (17)...the triples were the fewest in Oakland history...had the second fewest wild pitches (42) and hit batters (38) in the AL...had 1431.2 innings pitched, which were third fewest in Oakland history in a non-strike season and the fewest since 1984 (1430.0)...the A's now have a 3.97 ERA since 2000, which is the best mark by an AL team over that span and third lowest in the majors behind the Braves (3.90) and Dodgers (3.92).

STARTING PITCHING: A's starting pitchers were 64-58 with a Major League-leading 3.47 ERA... that was the lowest ERA by an American League team since Boston had a 3.32 ERA in 1990 and the lowest by an A's team since 1989 (3.34)...it was more than a run lower than 2009's mark of 4.76 and it marked the first time the A's led the majors in ERA since 1974 (2.98)...also had the lowest opponents slugging percentage in the majors in 2010 (.373)...led the AL in opponents batting average (.243), ranked second in opponents on-base percentage (.307) and issued the fourth fewest walks (327)...Trevor Cahill led the A's with 18 wins and Gio Gonzalez had 15, marking just the third time in Oakland history the A's had two players under the age of 25 win at least 15 games (Mark Mulder and Barry Zito did it in 2001 and 2002)...it is just the 17th time in the post-World War II ERA a Major League team has done it... Gonzalez (33), Cahill (30), Anderson (19) and Mazzaro (18) combined to start 100 of the A's 162 games, making the A's the first AL team since the 1977 Milwaukee Brewers to have four starting pitchers under the age of 25 make at least 18 starts each...A's starters also led the AL in fewest extra base hits (270), doubles (158) and wild pitches (20) and tied for the lead with three complete game shutouts.

THE BULLPEN: The A's bullpen compiled a 3.75 ERA, which ranked sixth in the American League... converted 38 of 51 (74.5%) save opportunities, which was third best in the AL...the 13 blown saves tied for the fewest in the AL, but the save opportunities were third fewest and the saves tied for fourth fewest...also ranked fourth in the AL in opponents batting average (.248), fifth in on-base percentage (.325) and eighth in slugging percentage (.394)...held first batters faced to a .214 batting average, which was the third lowest mark in the AL...it was the lowest average by an A's team since 1989 (.199)...allowed 27.1% of inherited runners to score, which was fourth lowest in the AL...compiled a 17-23 (.425) record, which was the second lowest winning percentage in the AL and fourth lowest in Oakland history... it was the lowest by an A's team since 1986 (15-29, .341).

OFFENSE: The A's ranked ninth in the American League with a .256 batting average and .324 on-base percentage but their .378 slugging percentage was second lowest as was their .241 average with runners in scoring position...the average with RISP was the lowest by an A's team since 1997 (.239)...had the fourth fewest runs scored in the AL with 663, marking just the second time in the last 28 years the A's scored fewer than 700 runs in a non-strike season (had 646 in 2008)...averaged 4.09 runs per game, which was the seventh lowest figure in Oakland history...had 30 triples, which were the most by an A's team since 1987 (33)...that ranked sixth in the AL, which was the highest finish by an A's team since 1981 (5th)...placed fourth in the AL with 43 sacrifice hits, which were the A's most in a season since 1998 (58)...had 527 walks for the second consecutive season, which is the A's fewest in a non-strike season since 1985 (508)...were walked just 16 times intentionally, matching the 2009 A's for second fewest by a Major League team since the intentional walk became an official statistic in 1955...the only team with fewer than 16 is the 1961 Kansas City A's (10)...had the second fewest extra base hits in the AL with 415, which was the fewest by an A's team in a non-strike season since 1992 (385)...led the AL in reaching base on an error (60).

ON THE BASES: The A's stole 156 bases, which ranked third in the American League and the majors...it was the ninth best single season total in Oakland history and the most since the 1989 club had 157...were caught stealing just 38 times for a success rate of 80.4%...that led the AL and ranked second in the majors (PHI, 83.7%)...it was the second best mark in Oakland history (80.7% in 2008)...led the majors with 32 steals of third base...Rajai Davis (50), Coco Crisp (32) and Cliff Pennington (29) combined for 111 of the A's 156 stolen bases...those are the most steals by three Oakland teammates since 1983 when Rickey Henderson (108), Mike Davis (32) and Bill Almon (26) combined for 166...had two players with 30 or more steals for the first time since 1995 (Henderson and Javier) and three with 20 or more for the first time since 1992 (Henderson, Wilson and Blankenship)...had 18 different players steal a base, matching the 1998 club for most in Oakland history...had a 57-30 record when stealing at least one base and were 24-51 in games when they did not steal a base.

THE LONG BALL: The A's hit 109 home runs, which was second fewest in the American League (Seattle, 101) and third fewest in the majors (Houston, 108)...it was the fourth lowest total in Oakland history in a non-strike season and the fewest since the 1979 club hit 108...Kevin Kouzmanoff led the A's with 16 home runs and that was the fewest by a team leader in Oakland history...the previous low was 17 by Mitchell Page in 1978 and Dwayne Murphy and Davey Lopes in 1983...the last time the A's team leader finished with 16 or fewer home runs was in 1967 in Kansas City when Rick Monday led the club with 14...the A's number three hitters combined for a major league low seven home runs, which were the fewest in Oakland history.

DEFENSIVE DOINGS: The A's ranked fifth in the American League with a .984 fielding percentage, which was the sixth best mark in Oakland history...had the fifth fewest errors in the AL (99) but the errors led to the fourth most unearned runs (60)...this marked the sixth time in the last seven years the A's committed fewer than 100 errors...had a 52-35 record when going errorless and a 29-46 mark when making one or more errors.

HOME AND AWAY: The A's compiled a 47-34 (.580) record in Oakland compared to 34-47 (.420) on the road...had their best home mark since 2006 but posted a losing record on the road for the fourth consecutive season...the pitching staff had a 3.02 ERA at home compared to 4.13 on the road...led the American League in ERA at home and ranked third on the road...had the lowest home ERA by an AL team since 1992 (Milwaukee, 2.74)...allowed just 62 home runs at home, which was the fewest in the AL, and 91 on the road, which tied for second most...hit .261 at home and .252 on the road...ranked

Season in Review, continued

ninth in the AL in batting at home and eighth on the road...tripled 19 times at home to set a Coliseum record for triples in a season, breaking the previous mark of 18 in 1979...homered just 46 times at home, matching the 1979 club for second fewest in Oakland history (had 38 in 1968)...scored just 309 runs on the road for an average of 3.81 per game, which is fourth lowest in Oakland history and the lowest since the 1978 A's averaged 3.06 runs per game on the road...won 18 home series, lost six and split two compared to 10 road series wins and 16 losses.

NIGHT AND DAY: The A's posted a 35-21 (.625) record during day games compared to 46-60 (.434) at night...had the second best day winning percentage in the majors behind the White Sox (31-18, .633) but the fourth lowest mark at night in the American League...compiled a Major League-leading 3.03 ERA during the day and had a 3.84 ERA at night, which was third best in the AL...the A's day ERA was the lowest by an AL team since Minnesota in 1992 (2.89) and it ranked fifth lowest in Oakland history... hit .248 during the day and .260 at night.

THE DISABLED LIST: The A's used the disabled list 23 times, which was the second highest total in Oakland history to the record of 25 in 2008...the 23 players combined to miss an Oakland record 1397 games, an average of 60.7 per games per stint...the previous mark for games missed was 1259 in 2007... have now used the DL 87 times since the start of the 2007 season, which is second most in the majors over that span to Texas (98)...had at least five players on the DL all year and at least nine every day from July 1 through the end of the season...the season high was 11 from July 21-29, August 12-15 and August 20-21...have not had fewer than three players on the DL since the end of the 2006 season when they had one...three players missed the entire season (Devine, Meloan and Outman) and four players had two stints on the DL (Anderson, Crisp, Duchscherer and Jackson).

PLAYER	INJURY	DATES	GAMES MISSED	A's RECORI
Anderson	Left elbow inflam./forearm strain	April 25-May 28	30	15-15
Anderson	Left elbow inflammation	June 4-July 29	46	22-24
Bailey	Right intercostal strain	July 21-August 21	28	14-14
Braden	Left elbow stiffness	June 23-July 19	20	12-8
Buck	Strained right oblique	April 21-July 29	86	42-44
Cahill	Left scapula stress reaction	April 4-19	14	9-5
Chavez	Neck spasms	May 21-end of season	120	61-59
Crisp	Fractured left pinky	April 3-May 20	42	20-22
Crisp	Strained right intercostal	May 23-June 21	28	12-16
Devine	Right elbow surgery recovery	March 26-end of season	162	81-81
Duchscherer	Left hip inflammation	April 30-May 14	13	6-7
Duchscherer	Left hip inflammation	May 16-end of season	125	63-62
Ellis	Strained left hamstring	April 21-May 21	28	12-16
Jackson	Strained right hamstring	July 1-August 15	37	19-18
Jackson	Lower abdominal strain	August 20-end of season	42	21-21
Meloan	Right elbow surgery	March 29-end of season	162	81-81
Outman	Left elbow surgery recovery	March 26-end of season	162	81-81
Rosales	Stress fracture, right ankle	August 12-end of season	49	24-25
Sheets	Strained right elbow	July 20-end of season	69	35-34
Suzuki	Intercostal strain	April 24-May 15	19	7-12
Sweeney	Right patella tendinitis	July 12-end of season	73	38-35
Watson	Kidney stones	August 8-August 25	16	8-8
Wuertz	Right shoulder tendinitis	March 26-May 2	26	13-13

PLAYERS USED: The A's used 49 players in 2010, which was second most in the American League (Boston, 53) and tied for fourth most in the majors...those were the A's fewest players over the last four years but it tied for the fourth most players used in a season in Oakland history...have now used 129 different players over the last four years, ranging from Jack Cust (533 games) to Kevin Melillo, Eric Munson and Chad Reineke (one game each)...set an Oakland record by using 14 different left fielders, breaking the previous mark of 13 set in 1993 and 2007...used 16 outfielders total, which is second most in Oakland history to the record of 18 in 2007.

CLOSE CALLS: The A's went 4-7 (.364) in extra inning games, which was the third worst record in the American League...the 11 games tied with Toronto for the fewest in the AL...are now 7-17 (.292) in extra inning games over the last two seasons...were 23-20 (.535) in one-run games, which ranked fifth in the AL, but were 13-21 (.382) in two-run decisions, which was third worst...have finished with a winning record in one-run games in 11 of the last 12 seasons...were 19-21 in games decided in the

	A'S GAM	E-ENDING	WINS
DATE	OPP	RESULT	NOTE
April 6	Seattle	2-1 (10)	Ellis single
April 7	Seattle	6-5	Suzuki double
April 17	Baltimore	4-3	Sweeney single
May 18	Seattle	6-5 (10)	Suzuki single
July 20	Boston	5-4 (10)	Kouzmanoff single
August 18	Toronto	5-4	Pennington single

seventh inning or later, including 11-14 in games decided in the last at-bat...ranked last in the majors in last at-bat wins for the second consecutive season...were last in the AL in comeback wins (24)...had six walk-off wins...overcame a deficit of three or more runs seven times and were 4-3 in those games...the biggest deficit overcome to win was four runs July 20 against Boston...blew a lead of three or more runs 10 times and were 2-8 in those games...the largest lead in a loss was four runs June 1 at Boston.

BEFORE AND AFTER THE BREAK: The A's went into the All-Star Break with a 43-46 record, the second consecutive season they had a losing record at the break (were 37-49 in 2009)...it marked the first time the A's have gone into the break with a losing record in back-to-back seasons since 1996-99 when it happened in four consecutive seasons...then went 38-35 after the break, marking the first time the A's finished over .500 after the break since 2006 (48-26)...led the majors with 91 stolen bases after the break...those were the most post-break steals by an American League team since 1993 (Toronto, 93) and the most by an A's team since 1983 (126).

MONTH BY MONTH: The A's finished the month of April with a 12-12 record...it marked the third time in the last six years Oakland finished April with exactly a .500 record (12-12 in 2005 and 2006)... the bullpen had just three save opportunities, their fewest in any month of 12 or more games since April, 1981 when they had just one...went 16-12 (.571) in May, just the second time in the last six seasons the A's finished May with a winning record...posted a 10-17 (.370) record in June, which was the third worst record in the American League (Baltimore and Toronto, 9-17)...it was the A's worst record in June since going 7-22 (.241) in 1986...walked just 67 times, which were the A's fewest walks in a month of 12 or more games since they had 60 in July, 1987...went 14-10 (.583) in July after going 29-49 (.372) in the month over the previous three seasons...finished August with a 13-15 record, their third consecutive losing August...led the majors in ERA (2.83) and opponents batting (.221) in August but were last in the AL in batting (.231), home runs (15) and slugging (.342)...the slugging percentage was the A's lowest in a month of 20 or more games since June of 1982 (.322)...also went 13-15 in September...led the majors with 36 steals in September, which were the A's most in a month since May of 1992 (39) and their most in September since 1980 (41).

IN THE PINCH: A's pinch hitters batted .236 (21 for 89) with three home runs, 18 RBI and 14 walks... tied for second in the American League in home runs and RBI, tied for third in walks and ranked fourth in batting...the batting average was the best by an A's team since 1999 (.270) and the home runs equal the A's combined total over the previous five seasons...Oakland is now batting .199 (196 for 983) in the pinch since 2000, which is the second lowest mark in the AL over that span (Baltimore, .193)...however, have 160 RBI, which is third most.

Season in Review, continued

DESIGNATED HITTERS: A's designated hitters batted .246 with 15 home runs and 74 RBI...ranked eighth in the American League in RBI, 10th in batting and had the second fewest home runs...led the AL with 172 strikeouts, which set an Oakland record for designated hitters, breaking the mark of 170 established in 2009...those are the most strikeouts by an AL team since Texas had 178 in 1988...also ranked third in the AL in walks (75), sixth in on-base percentage (.338) and 11th in slugging (.386).

INTERLEAGUE PLAY: The A's went 8-10 (.444) in interleague play, their second consecutive season with a losing record against the National League (went 5-13 in 2009)...it was just the fourth time in 14 seasons of interleague play the A's finished with a losing record...are now 70-74 (.486) against the NL since 2003 but are 136-112 (.548) all-time, which is tied for the sixth best record in the majors...ranked fourth in the majors in 2010 with a 3.34 ERA in interleague and were 11th with a .267 batting average...hit just eight home runs, which tied for second fewest in the majors and was second fewest in Oakland history (6 in 2006).

BEST INTERLEAGUE WON-LOSS PERCENTAGE W PCT.														
144	102	.585												
143	104	.579												
140	106	.569												
140	107	.567												
139	109	.560												
136	112	.548												
136	112	.548												
	W 144 143 140 140 139 136	W L 144 102 143 104 140 106 140 107 139 109 136 112	PERCENTAGE W L PCT. 144 102 .585 143 104 .579 140 106 .569 140 107 .567 139 109 .560 136 112 .548											

WINS AND LOSSES: The A's had a 43-54 record against

teams that were at or above .500 when the A's played them and were 38-27 against teams that were below .500...were 68-17 when scoring four or more runs in a game and 13-64 when scoring fewer than four...posted their best record against Baltimore (7-3) and have not had a losing season against the Orioles since 1998...had their worst mark against New York (1-9) and the .100 winning percentage equaled the Athletics worst ever against the Yankees (went 2-18 in 1919)...it was their worst against any American League team since going 1-11 against Los Angeles in 1997...had a 30-27 record against the AL West, marking the first time the A's finished with a winning record against divisional foes since 2006...compiled a 73-1 record when leading after eight innings, which was the second best mark in the AL (Tampa Bay, 81-1) and fourth best in Oakland history...had a 63-27 record when scoring first and were 18-54 when the opposition scored first...were 37-16 when the starting pitcher tossed seven or more innings and 44-65 in other games...combined for a 30-22 record on Saturday and Sunday and were 51-59 during the week...were 24-28 in the first game of a series and 29-23 in the last game.

ATTENDANCE: The A's drew 1,418,391 fans in 2010, which was second fewest in the Major Leagues ahead of Cleveland (1,394,812)...it was an increase of 9,608 over their total from 2009, ending a streak of six consecutive seasons with a decrease in attendance...averaged 17,511 per game and were one of four teams to average fewer than 20,000 (Cleveland, Florida, Pittsburgh)...had two sellouts, both against San Francisco...drew 2,407,313 on the road, which was fourth best in the American League.

	Runners Inherited	Runners Scored	First Hitters	Save Situations
Bailey	16	6	11 for 43 (2 bb, 2 sf)	25 for 28
Blevins	34	12	15 for 59 (4 bb)	1 for 2
Bonser	6	2	0 for 11 (1 bb, 1 sh)	0 for 0
Bowers	9	3	3 for 13 (1 hbp)	0 for 0
Breslow	33	7	9 for 69 (6 bb)	5 for 7
Gaudin	8	2	2 for 11 (1 bb)	0 for 0
James	2	2	3 for 4 (1 bb)	0 for 1
Kilby	5	0	0 for 5	0 for 0
Mazzaro	0	0	1 for 5 (1 bb)	0 for 0
Ramirez	1	0	0 for 4 (3 bb)	0 for 0
Rodriguez	7	3	7 for 23 (6 bb)	0 for 1
Ross	10	4	8 for 21 (3 bb)	1 for 2
Wolf	11	3	2 for 9 (2 bb)	0 for 0
Wuertz	26	3	9 for 42 (5 bb, 1 sh)	6 for 6
Ziegler	31	7	11 for 60 (3 bb, 1 hbp)	0 for 4

FINAL STATISTICS

																			+=	ROOKIE
DI AVED	41/0	_		_				۵.		DDI (-					GI		
PLAYER Barton,D	.273	G 159	556	<u>R</u> 79				3B 5	10	RBI 5	SH SF 12 5		110	1BB 2	50 102		CS	<u>DP</u>		LG OBP 405 .393
Braden,D	.000	30	1	0) 0	0	0		1 (0			0		000 .000
Buck,T	.167	14	42					Õ	1		1 (4		14			Õ		286 .255
Cahill,T	.000	30	3	0	0	(0	0	0	0	2 (0 (0	0	1	0	0	0	1 .0	000. 000
+Carson,M	.177	36	79					0	4	-	0 2		2		23		-	0		354 .193
+Carter,C	.186	24	70	8				0	3		0 1		7		21	1		3	2 .3	
Chavez,E	.234	33	111	10				0	1		0 4		8		31	0		3		333 .276
Crisp,C Cust,J	.279 .272	75 112	290 349	51 50				4	8 13		3 5				49 127			6 6		138 .342 138 .395
Davis.R	.284	143	525	66				3	5		1 5				78			10	4.3	
+Donaldson,J	.156	14	32	1	5			0	1		0 0		2		12			0		281 .206
Ellis,M	.291	124	436	45		166		0	5		3 5		40		56			7		381 .358
Fox,J	.214	39	98	11	21	32		0	2	12	0 1			0	26	0	0	6	1.3	327 .264
Gonzalez,G	.000	33	4	0				0	0		0 (3			0	1 .(
Gross,G	.239	105	222	27				1	1		2 2		17	2	39			5		311 .290
Hermida,J	.250	21 73	64 222	5 19				0	1 6		0 0		4 16		13 58			5 5	0 .3	
(Total) Iwamura,A	.216 .129	10	31	3				0	0		0 0		5	0	10			0	4 .3	161 .250
Jackson,C	.228	18	57	6				0	1	5	0 0		11	1	9			2		316 .362
Kouzmanoff,K	.247	143	551	59				1	16		0 5		24		96			20	12 .3	
Larish,J	.175	24	57	5	10	19	3	0	2	8	0 0) 1	7	0	20	1	0	1	2 .3	333 .277
(Total)	.179	27	67	5				0	2		0 0		7	0	24		0	2		313 .267
Mazzaro,V	.000	24	4	0		(0	0		0 0		0	0	2			0		000.000
Patterson,E	.204	45	103	13	21	42		2 8	4	-	1 0		7	0	31	6	0	1		108 .255
Pennington,C Powell,L	.250 .214	156 41	508 112	64 13		187 34		0	6 2		12 3 1 1		50 15	0	96 29		5 0	7 2		368 .319 304 .305
Rosales,A	.271	80	255	31	69	102		2	7		2 2		19	0	65	2		1	2 .4	
+Ross,T	.000	26	1	0	0	(0	0		0 0		0	0	1	0	0	0		000.000
Sheets,B	.333	20	3	0	1	1	0	0	0	0	1 0	0	0	0	2	0	0	0	3 .3	333 .333
+Sogard,E	.429	4	7	0	3	3		0	0		0 0		2	0	1	0	1	0		129 .556
Suzuki,K	.242	131	495	55		181		2	13		0 4		33	3	49	3	2	22		366 .303
Sweeney,R	.294 .286	82 25	303 49	41 5	89 14	116 20		2	1	36 4	1 3		24 4	2	41 9	1 0	1	14 0		383 .342 108 .340
+Tolleson,S +Watson,M	.200	12	30	2	6	11		0	1	4	0 0		3	0	9 5	0	0	0		367 .273
PITCHERS	.063	162	16	0	1	1		0	Ö	0	4 0		0	0	9	0	0	Ö		063 .063
OAKLAND	.256		5448		1396			30	109		43 51		527		1061	156		129		378 .324
OPPONENTS	.245	162	5378	626	1315	2040	232	17	153	603 4	48 34	38	512	29	1070	88	32	132 1	.3 124	379 .313
PITCHER	W	L	ERA	G	GS	CG	GFSI		SV	IP		R	ER	HR	НВ	BB		SO		BK AVG
Anderson,B	7	6	2.80	19 47	19	0	0	0	0	112.1	112		35	6	7 0	22	2	75	4	2 .257
Bailey,A Blevins,J	1	3 1	1.47 3.70	63	0	0	42 9	0	25 1	49.0 48.2		8 20	8 20	3 7	1	13 18	1	42 46	0	0 .199 0 .274
Bonser,B	1	Ö	5.09	13	Ö	Ö	3	Ö	Ö	23.0		13	13	2	Ö	6	0	17	1	0 .300
(Total)	1	0	6.12	15	0	0	4	0	0	25.0		17	17	2	0	8	0	17	1	0 .327
+Bowers,C	0	1	4.50	14	0	0	10	0	0	14.0	12	9	7	4	1	6	1	18	0	0 .218
Braden,D	11	14	3.50	30	30	5	0	2	0	192.2		83	75	17	5	43	0	113	2	1 .249
Breslow,C	4	4	3.01	75	0	0	23	0	5	74.2	53	26	25	9	0	29	4	71	0	1 .194
Cahill,T +Cramer.B	18 2	8 1	2.97 3.04	30 4	30 4	1	0	1	0	196.2 23.2		73 8	65 8	19 5	6 0	63 6	1	118 13	2	2 .220 0 .233
Duchscherer,J	2	1	2.89	5	5	0	0	0	0	28.0	26	11	9	3	1	12	0	18	2	0 .255
Gaudin.C	0	2	8.83	12	0	Ö	6	Ö	Ö	17.1	27	18	17	5	3	5	Ö	20	0	0 .360
Gonzalez,G	15	9	3.23	33	33	1	0	0	0	200.2	171	75	72	15	4	92	1	171	4	1 .229
+James,J	0	0	4.50	5	0	0	3	0	0	4.0	7	2	2	0	1	4	0	5	0	0 .389
+Kilby,B	0	0	2.16	5	0	0	2	0	0	8.1	7	2	2	2	0	0	0	8	0	0 .219
Mazzaro,V	6	8	4.27	24	18	0	4	0	0	122.1		70	58	19	4	50	0	79	5	0 .267
+Mortensen,C Ramirez,E	0 1	0	4.50 4.91	1 7	1	0	0 3	0	0	6.0 11.0		4 7	3 6	1	0	2 10	0 1	7 10	0 1	0 .250 0 .220
+Rodriguez,H	1	0	4.55	29	0	0	8	0	0	27.2		16	14	2	1	13	0	33	7	0 .220
+Ross,T	i	4	5.49	26	2	0	9	0	1	39.1		24	24	4	Ö	20	0	32	5	0 .271
Sheets,B	4	9	4.53	20	20	0	0	0	0	119.1	123	65	60	18	0	43	2	84	3	0 .267
+Wolf,R	0	0	4.26	11	0	0	7	0	0	12.2		6	6	1	1	6	1	9	0	0 .250
Wuertz,M	2	3	4.31	48	0	0	14	0	6	39.2		21	19	6	0	21	5	40	6	0 .240
Ziegler,B OAKLAND	3 81	7 81	3.26 3.56		0 162	0 	12 155	0 17	0 38	60.2 1431.2			22 566	153	3 38	28 512	9 29	41 1070	<u>0</u> 42	1 .241 8 .245
OPPONENTS	81	81	3.76				153	7		1431.2						527		1061		12 .256

FIELDING STATISTICS

DITCHED	PCT	G	00	ВО.			-	то.	DD.	TD
PITCHER Anderson,B	.972	19	GS 19	<u>PO</u> 4	A 31		1 E	TC 36	<u>DP</u> 1	<u>TP</u> 0
,										
Bailey,A	1.000	47	0	4	5		0	9	0	0
Blevins,J	.778	63	0	2	5		2	9	0	0
Bonser,B	1.000	13	0	3	5		0	8	0	0
(Total)	1.000	15	0	3	6		0	9	0	0
+Bowers,C	1.000	14	0	1	0		0	1	0	0
Braden,D	.957	30	30	12	32		2	46	4	0
Breslow,C	.800	75	0	2	2		1	5	0	0
Cahill,T	.984	30	30	6	54		1	61	2	0
+Cramer,B	1.000	4	4	0	4		0	4	0	0
Duchscherer,J	1.000	5	5	0	4		0	4	1	0
Gaudin,C	1.000	12	0	1	4		0	5	0	0
Gonzalez,G	.976	33	33	7	33		1	41	0	0
+James,J	.000	5	0	0	0		0	0	0	0
+Kilby,B	.000	5	0	0	0		0	0	0	0
Mazzaro,V	.889	24	18	5	11		2	18	3	0
+Mortensen,C	1.000	1	1	0	1		0	1	0	0
Ramirez,E	.500	7	0	0	1		1	2	0	0
+Rodriguez,H	1.000	29	0	2	1		0	3	0	0
+Ross.T	1.000	26	2	2	8		0	10	0	0
Sheets.B	.842	20	20	5	11		3	19	1	0
+Wolf.R	1.000	11	0	0	4		0	4	0	0
Wuertz,M	1.000	48	0	4	5		0	9	0	0
Ziegler,B	.938	64	0	2	13		1	16	2	0
Ziegiei,D	.550	04	U	2	10		'	10	2	U
CATCHER	PCT	G	GS	PO	Α	Ε	TC	DP	TP	PB
+Donaldson,J	.979	7	5	44	3	1	48	0	0	1
Fox,J	.975	8	7	37	2	1	40	0	0	0
Powell.L	.972	38	29	198	8	6	212	1	0	0
Suzuki,K	.991	123	121	825	35	8	868	5	0	7
,										
FIRST BASE	PCT	G	GS	PO	Α		E	TC	DP	TP
Barton,D	.993	157	155	1404	78		10	1492	121	0
Chavez,E	1.000	1	0	7	0		0	7	0	0
+Donaldson.J	.667	2	1	2	0		1	3	1	0
Larish,J	1.000	10	3	41	5		0	46	8	0
(Total)	1.000	11	4	46	5		0	51	8	0
Powell,L	1.000	1	0	4	0		0	4	1	0
Rosales,A	1.000	7	3	34	1		0	35	4	0
11000100,71	1.000	•	Ū	01			·	00		·
SECOND BASE	PCT	G	GS	PO	Α		E	TC	DP	TP
Ellis,M	.995	116	113	218	328		3	549	77	0
Patterson,E	1.000	5	1	6	4		0	10	0	0
Rosales,A	1.000	47	45	72	126		0	198	30	0
+Sogard,E	1.000	3	1	4	5		0	9	4	0
+Tolleson,S	.900	4	2	5	4		1	10	2	0
							_			
THIRD BASE	PCT	G	GS	PO	A		E	TC	DP	<u>TP</u>
Fox,J	1.000	3	0	0	1		0	1	0	0
lwamura,A	.957	10	9	11	11		1	23	1	0
Kouzmanoff,K	.968	142	140	90	278		12	380	29	0
Larish,J	.800	5	3	3	5		2	10	0	0
Rosales,A	1.000	5	5	4	12		0	16	1	0
+Tolleson,S	1.000	6	5	3	7		0	10	0	0
SHORTSTOP	PCT	G	GS	РО	Α		Е	TC	DP	TP
Pennington,C	.966	156	147	218	496		25	739	100	0
Rosales,A	.943	14	10	7	26		2	35	3	0
+Tolleson,S	1.000	11	5	9	9		0	18	4	0
101103011,0	1.000	- 11	J	J	J		U	10	7	U

OUTFIELD	PCT	G	GS	PO	Α	Е	TC	DP	TP
Buck,T	1.000	13	13	16	0	0	16	0	0
+Carson,M	1.000	33	21	45	2	0	47	0	0
+Carter,C	.926	22	22	25	0	2	27	0	0
Crisp,C	.989	73	73	182	2	2	186	0	0
Cust,J	.970	16	14	29	3	1	33	0	0
Davis,R	.987	140	133	294	5	4	303	2	0
Fox,J	1.000	9	6	12	1	0	13	0	0
Gross,G	.992	95	52	112	6	1	119	0	0
Hermida,J	1.000	21	16	31	1	0	32	0	0
(Total)	.968	70	59	117	4	4	125	0	0
Jackson,C	1.000	16	15	24	1	0	25	0	0
Larish,J	1.000	7	7	3	0	0	3	0	0
Patterson,E	.982	30	24	54	1	1	56	0	0
Rosales,A	1.000	5	3	4	0	0	4	0	0
Sweeney,R	1.000	81	77	149	4	0	153	1	0
+Tolleson,S	1.000	1	0	1	0	0	1	0	0
+Watson,M	1.000	12	10	6	0	0	6	0	0

DAY-BY-DAY RESULTS

DATE	G	OPP	W-L	SCORE	REC P	os	GA/ GB	LEAD!		WINNER	LOSER	SAVE	ATT.	CUM. ATT.
4/5	1	SEA	L	3-5	0-1	4	-1	LAA/SEA	/TEX	League	Ziegler	Aardsma	30,686	30,686
4/6	2	SEA	W	2-1 (10)	1-1	t2	-1/2	TEX	1/2	Ramirez	Texeira		10,090	40,776
4/7	3	SEA	W	6-5	2-1	1	+1/2	OAK	1/2	Blevins	Lowe		18,194	58,970
4/8	4	SEA	W	6-2	3-1	1	+11/2	OAK	11/2	Anderson	Fister		12,464	71,434
														(4 dates)
4/9	5	at LAA	W	10-4	4-1	1	+11/2	OAK	11/2	Gonzalez	Palmer		40,034	40,034
4/10	6	at LAA	L	3-4	4-2	1	+11/2	OAK	11/2	Rodney	Breslow		40,249	80,283
4/11	7	at LAA	W	9-4	5-2	1	+11/2	OAK	11/2	Braden	Saunders	Ross	40,601	120,884
4/12	8	at SEA	W	4-0	6-2	1	+11/2	OAK	11/2	Duchscherer	Rowland-Smith		45,876*	166,760
4/13	9	at SEA	L	0-3	6-3	1	+1	OAK	1	Fister	Ziegler	Aardsma	18,048	184,808
4/14	10	at SEA	L	2-4	6-4	t1		OAK/T	EX	Vargas	Gaudin	Aardsma	16,019	200,827
														(6 dates)
4/15	11	BAL	W	6-2	7-4	1	+1	OAK	1	Sheets	Hernandez		17,382	88,816
4/16	12	BAL	W	4-2	8-4	1	+2	OAK	2	Braden	Millwood	Bailey	12,225	101,041
4/17	13	BAL	W	4-3	9-4	1	+21/2	OAK	21/2	Blevins	Johnson		15,072	116,113
4/18	14	BAL	L	3-8	9-5	1	+21/2	OAK	21/2	Matusz	Anderson	Johnson	14,451	130,564
4/19		OFF DAY				1	+2	OAK	2					
4/20	15	NYY	L	3-7	9-6	1	+1	OAK	1	Vazquez	Gonzalez		19,849	150,413
4/21	16	NYY	L	1-3	9-7	t1		OAK/S		Hughes	Sheets	Rivera	30,211	180,624
4/22	17	NYY	W	4-2	10-7	1	+1/2	OAK	1/2	Braden	SABATHIA	Bailey	21,986	202,610
4/23	18	CLE	W	10-0	11-7	1	+11/2	OAK	11/2	Duchscherer			11,547	214,157
4/24	19	CLE	L	1-6	11-8	1	+1½	OAK	1½	Carmona	Gaudin		15,873	230,030
4/25	20	CLE	W	11-0	12-8	1	+2	OAK	2	Gonzalez	Masterson		16,946	246,976
4100		0FF D 4\	,			_	417	0.417	417				(14 dates)
4/26	21	OFF DAY		C 0	40.0	1	+1½	OAK	11/2	Di-	01	0	40.005	044 050
4/27 4/28	22	at TB at TB	L L	6-8 3-10	12-9 12-10	1	+1½ +½	OAK OAK	1½	Davis Shields	Sheets Braden	Soriano	10,825 10.691	211,652 222,343
4/29	23	at TOR			12-10	t1	+/2	OAK/L				0	-,	,
4/29	23 24	at TOR	L	3-6 2-10	12-11	t1		OAK/L		Romero Morrow	Duchscherer Cahill	Gregg	10,721 12,722	233,064 245,786
4/30 5/1	25	at TOR	W	4-3	13-12	1	+1/2	OAK/L	4A 1/2	Gonzalez	Eveland	Bailey	13,951	259,737
5/2	26	at TOR	L	4-3 3-9	13-12	2	+ /2 -1/2	TEX	/2 1/ ₂	Marcum	Sheets	Dalley	14,725	274,462
3/2	20	at TOR	L	3-9	13-13	2	-/2	IEA	/2	Marcuili	SHEEKS			12 dates)
5/3	27	TEX	L	2-4	13-14	2	-11/2	TEX	1½	Harden	Braden	Felix	8,874	255,850
5/4	28	TEX	W	7-6	14-14	2	-1/2 -1/2	TEX	1/2	Ziegler	Feldman	Bailey	10,135	265,985
5/5	29	TEX	W	4-1	15-14	1	+1/2	OAK	1/2	Cahill	Lewis	Bailey	15,403	281,388
5/6	23	OFF DAY		4-1	10-14	t1		OAK/T		Carini	Lewis	Dalley	10,400	201,000
5/7	30	TB	L	1-4	15-15	2	-1	TEX	1	Price	Gonzalez	Soriano	19.193	300,581
5/8	31	TB	W	4-2	16-15	2	-1 -1	TEX	1	Sheets	Davis	Bailey	15,493	316,074
5/9	32	TB	W	4-2	17-15	2	-1	TEX	1	BRADEN	Shields	Dalley	12,228	328,302
5/5	52	יםי	**	70	., 13	-			'	D. VIDLI	Cilicido			20 dates)
													,	uuios,

DATE		ODD	\A/ I	CCODE	DECE	000	GA/	LEAD		WINNED	LOSED	CAVE	ATT	CUM.
DATE 5/10	G	OPP OFF DAY		SCORE	RECP	2	GB -1	TEX	<u>-EAU</u>	WINNER	LOSER	SAVE	ATT.	ATT.
5/11	33	at TEX	W	7-6 (13)	18-15	t1		OAK/1		Ross	Nippert		15,474	289,936
5/12	34	at TEX	L	1-10	18-16	2	-1	TEX	1	Holland	Gonzalez		26,625	316,531
5/13	35	at TEX	Ĺ	1-10	18-17	2	-2	TEX	2	Nippert	Bailey		27,507	344,068
5/14	36	at LAA	Ĺ	0-4	18-18	2	-2	TEX	2	SAUNDERS	•		41,290	385,358
5/15	37	at LAA	Ĺ	3-12	18-19	2	-2	TEX	2	Santana	Ross		41,744	427,102
5/16	38	at LAA	Ĺ	0-4	18-20	2	-2	TEX		PINEIRO	Cahill		41,569	468,671
0/10	00	at L/Vt	_	0 4	10 20	_	_	ILX	2	I IIVEIIVO	Ouriiii			18 dates)
5/17	39	SEA	W	8-4	19-20	2	-2	TEX	2	Gonzalez	Rowland-Smith		10,051	338,353
5/18	40	SEA	W	6-5 (10)	20-20	2	-2	TEX	2	Breslow	League		10,512	348,865
5/19	41	DET	L	1-5	20-21	2	-3	TEX	3	VERLANDER	•		19,284	368,149
5/20	42	DET	L	2-5	20-22	2	-4	TEX	4	Bonderman	Ross	Valverde	24,146	392,295
5/21	43	SF	W	6-1	21-22	2	-4	TEX	4	Cahill	Zito		33,369	425,664
5/22	44	SF	W	1-0	22-22	2	-3	TEX	3	Gonzalez	CAIN	Bailey	35,067*	460,731
5/23	45	SF	W	3-0	23-22	2	-2	TEX	2	Wuertz	Sanchez	Bailey	35,067*	495,798
													(27 dates)
5/24		OFF DAY	1			2	-2	TEX	2					
5/25	46	at BAL	L	1-5	23-23	2	-3	TEX	3	Guthrie	Ross		14,686	483,357
5/26	47	at BAL	W	6-1	24-23	2	-2	TEX	2	Cahill	Matusz		19,153	502,510
5/27	48	at BAL	W	7-5	25-23	2	-11/2	TEX	1½	Wuertz	Hendrickson		26,279	528,789
5/28	49	at DET	W	5-4	26-23	2	-1/2	TEX	1/2	Ziegler	Perry	Bailey	40,210	568,999
5/29	50	at DET	W	6-0	27-23	1	+1/2	OAK	1/2	Anderson	Porcello		39,750	608,749
5/30	51	at DET	L	2-10	27-24	1	+1/2	OAK	1/2	Scherzer	Braden	Zumaya	32,510	641,259
5/31	52	at DET	W	4-1	28-24	1	+1	OAK	1	Cahill	Verlander	Bailey	23,641	664,900
6/1	53	at BOS	L	4-9	28-25	t1		OAK/1		Lackey	Ross		37,337*	702,237
6/2	54	at BOS	L	4-6	28-26	2	-1	TEX	1	Matsuzaka	Sheets	Papelbon		740,020
6/3	55	at BOS	W	9-8	29-26	t1		OAK/1	EX	Mazzaro	Wakefield	Bailey	37,386*	777,406
614	56	MIN		1 E (11)	20.27	2	-1	TEX	1	Cuerrier	Poilov	Dough		28 dates)
6/4 6/5	57	MIN	L L	4-5 (11) 3-4	29-27 29-28	3	-1 -2	TEX	1½	Guerrier Burnett	Bailey	Rauch Rauch	21,703 16,421	517,501 533,922
6/6	58	MIN	W	5-4 5-4	30-28	3	-2 -1	TEX	1/2	Gonzalez	Ziegler Blackburn	Wuertz	20,059	553,981
6/7	59	LAA	L	2-4	30-20	3	-11/2	LAA	1/2	Kazmir	Sheets	Fuentes	10,071	564,052
6/8	60	LAA	W	10-1	31-29	3	-1/2	TEX	1/2	Mazzaro	Weaver	i uciiles	11,860	575,912
6/9	61	LAA	Ľ	1-7	31-30	3	-2	TEX	1/2	SAUNDERS			18,285	594,197
6/10	62	LAA	w	6-1	32-30	3	-2	TEX	1½	Cahill	Santana		12,328	606,525
									.,-					34 dates)
6/11	63	at SF	L	2-6	32-31	3	-2	TEX	1/2	Lincecum	Gonzalez	Wilson	41,817*	819,223
6/12	64	at SF	L	4-5	32-32	3	-3	TEX	1/2	Zito	Sheets	Wilson	36,861	856,084
6/13	65	at SF	L	2-6	32-33	3	-4	TEX	1/2	Cain	Mazzaro	Casilla	39,187	895,271
6/14		OFF DAY	1			3	-4	TEX	1					
6/15	66	at CHI	W	9-5	33-33	3	-4	TEX	2	Cahill	Zambrano		34,390	929,661
6/16	67	at CHI	L	2-6	33-34	3	-5	TEX	2	Dempster	Gonzalez		36,244	965,905
6/17	68	at CHI	L	2-3	33-35	3	-6	TEX	21/2	Marmol	Blevins		36,942	1,002,847
6/18	69	at STL	L	4-6	33-36	3	-7	TEX	21/2	Carpenter	Ziegler	Franklin		1,042,930
6/19	70	at STL	L	3-4	33-37	3	-8	TEX	21/2	Wainwright	Sheets	Motte		1,086,612
6/20	71	at STL	W	3-2	34-37	3	-8	TEX	3½	Breslow	Hawksworth	Bailey		1,128,883
0104	70	OIN		4.0 (40)	24.00	^	01/	TEV	01/	0	\\\t	O:#		37 dates)
6/21	72	CIN	Ļ	4-6 (10)	34-38	3	-8½	TEX	3½	Cordero	Wuertz	Smith	11,088	617,613
6/22	73	CIN	Ļ	2-4	34-39	3	-9½	TEX	3½	Arroyo	Braden	Cordero	12,136	629,749
6/23	74	CIN	L	0-3	34-40		-10½	TEX	3½	Cueto	Mazzaro	Cordero	20,824	650,573
6/24 6/25	75	OFF DAY	W	111	35-40	3	-11 -10	TEX	41/2	Chaota	Lincoln		11 15/	661 707
6/26	76	PIT PIT	W	14-4 5-0	36-40	3	-10	TEX TEX		Sheets Cahill	Lincoln McCutchen		11,154 25,068	661,727 686,795
6/27	77	PIT	W	3-2	37-40	3	-10	TEX		Breslow	Meek	Bailey	15,238	702,033
0/2/	' '		**	0 2	01 40	٠	10	ILX	7/2	DICSIOW	WICCK	Dulley		40 dates)
6/28		OFF DAY	/			3	-10	TEX	41/2				'	
6/29	78	at BAL	W	4-2	38-40	3	-9	TEX		Mazzaro	Matusz	Bailey	11,987	1,140,870
6/30	79	at BAL	L	6-9	38-41	3	-10	TEX		Albers	Bowers	Simon		1,162,262
7/1	80	at BAL	W	8-1	39-41	3	-9	TEX		Cahill	Arrieta			1,177,974
7/2	81	at CLE	W	3-0	40-41	3	-8	TEX		Gonzalez	Talbot	Bailey		1,196,603
7/3	82	at CLE	Ĺ	4-5 (10)	40-42	3	-9	TEX		Sipp	Breslow	,		1,222,086
7/4	83	at CLE	W	3-1	41-42	3	-8	TEX		Mazzaro	Carmona	Bailey		1,236,026
												•		43 dates)
														•

							GA/	LEAD						CUM.
DATE		OPP		SCORE	REC P		GB	AND I		WINNER	LOSER	SAVE	ATT.	ATT.
7/5	84	NYY	L	1-3	41-43	3	-8	TEX	3½	Vazquez	Sheets	Rivera	27,405	729,438
7/6	85	NYY	L	1-6	41-44	3	-9	TEX	41/2	Sabathia	Cahill		20,473	749,911
7/7	86	NYY	L	2-6	41-45	3	-10	TEX	5½	Burnett	Gonzalez		31,518	781,429
7/8		OFF DA				3	-91/2	TEX	5½					
7/9	87	LAA	L	5-6 (10)	41-46	3	-91/2	TEX	41/2	Jepsen	Bailey	Fuentes	13,156	794,585
7/10	88	LAA	W	15-1	42-46	3	-81/2	TEX	41/2	Sheets	Kazmir		30,035	824,620
7/11	89	LAA	W	5-2	43-46	3	-71/2	TEX	$4\frac{1}{2}$	Cahill	Weaver	Bailey	15,164	839,784
7/10 -	11	ALL CTA	ם חר		12.46	2	71/	TEV	41/				((46 dates)
7/12-	14	ALL-STA	K Br	KEAN	43-46	3	-7½	TEX	4½					
7/15		OFF DA	V			3	-8	TEX	41/2					
7/16	90	at KC	· W	5-1	44-46	3	-8	TEX	41/2	Gonzalez	Greinke		37 312*	1,273,338
7/17	91	at KC	W	6-5	45-46	3	-7	TEX	31/2	Breslow	Soria	Bailey	,	1,299,972
7/18	92	at KC	W	9-6	46-46	3	-7	TEX	41/2	Mazzaro	Bannister	Bailey		1,318,674
,, 10	02	acreo	•••	0 0	10 10	·			1/2	Mazzaro	Barmiotor	Danoy		46 dates)
7/19	93	BOS	L	1-2	46-47	3	-8	TEX	5	Matsuzaka	Sheets	Papelbon	19,341	859,125
7/20	94	BOS	W	5-4 (10)	47-47	3	-8	TEX	5	Bailey	Ramirez	i apolboli	20,271	879,396
7/21	95	BOS	W	6-4	48-47	3	-7	TEX	5	Gonzalez	Buchholz	Wuertz	30,456	909,852
7/22	50	OFF DA		0 4	70 71	3	-7½	TEX	6	CONZUICZ	DUCHITOIZ	WUCITZ	00,400	303,002
7/23	96	CWS	·L	1-5	48-48	3	-81/2	TEX	7	BUEHRLE	Cahill		15,103	924,955
7/24	97	CWS	W	10-2	49-48	3	-71/2	TEX	6	Mazzaro	Garcia		17,439	942,394
7/25	98	CWS	W	6-4	50-48	3	-71/2	TEX	7	Braden	Hudson	Wuertz	17,148	959,542
1125	30	OVVO	**	0-4	30-40	J	-1 /2	ILX	'	Diagen	Huuson	VVUGILZ	, -	52 dates)
7/26		OFF DA	Υ			t2	-71/2	TEX	71/2				'	oz dates)
7/27	99	at TEX	· L	1-3 (10)	50-49	t2	-81/2	TEX	81/2	Feliz	Wuertz		28 124	1,346,798
7/28	100	at TEX	w	3-1	51-49	2	-71/2	TEX	71/2	Cahill	Lewis	Breslow	,	1,385,067
7/29	101	at TEX	Ľ	4-7	51-50	2	-81/2	TEX	81/2	Wilson	Mazzaro	Diodiott		1,413,860
7/30	102	at CWS	Ĺ	1-6	51-51	3	-81/2	TEX	8	Harrell	Anderson			1,443,291
7/31	103	at CWS	W	6-2	52-51	2	-81/2	TEX	8½	BRADEN	Danks			1,479,143
8/1	104	at CWS	Ľ	1-4	52-52	3	-81/2	TEX	8	Floyd	GONZALEZ	lanks		1,511,261
0/ 1	104	at OVVO	_	17	02 02	U	0/2	ILX	·	i loyu	CONZALLE	OCTING	,	(52 dates)
8/2	105	KC	W	6-0	53-52	t2	-8	TEX	8	CAHILL	Bannister		10,047	969,589
8/3	106	KC	Ľ	2-3	53-53	t2	-8	TEX	8	Chavez	Breslow	Soria	10,670	980,259
8/4	107	KC	w	4-3	54-53	2	-8	TEX	8	Anderson	O'Sullivan	Wuertz	,	1,002,584
8/5		OFF DA		. •	0.00	2	-81/2	TEX	81/2	7	o camran		,0_0	.,002,00
8/6	108	TEX	·L	1-5	54-54	2	-91/2	TEX	91/2	Lee	Braden		26 388	1,028,972
8/7	109	TEX	w	6-2	55-54	2	-81/2	TEX	81/2	Gonzalez	Harden			1,045,076
8/8	110	TEX	W	3-2	56-54	2	-71/2	TEX	71/2	Cahill	Oliver	Wuertz		1,063,126
0,0				0 -		_	.,_		.,.	- Cu	00.			58 dates)
8/9	111	at SEA	L	1-3	56-55	2	-8	TEX	8	Fister	Mazzaro	Aardsma		1,531,204
8/10	112	at SEA	Ĺ	0-2	56-56	3	-9	TEX	81/2	Hernandez	Anderson	Aardsma		1,552,585
8/11	113	at SEA	w	5-1	57-56	3	-8	TEX	71/2	BRADEN	French	7101001110		1,584,143
8/12		OFF DA		•	0. 00	3	-8	TEX	71/2	5.0.52.0			0.,000	.,
	114	at MIN	L	3-4	57-57	3	-9	TEX	81/2	Pavano	Gonzalez	Capps	40 622*	1,624,765
8/14	115	at MIN	Ĺ	0-2	57-58	3	-9	TEX	71/2	DUENSING		ouppo		1,665,595
8/15	116	at MIN	Ĺ	2-4	57-59	3	-10	TEX	81/2	Slowey	Mazzaro	Capps		1,706,197
-,		***************************************	_			-			-,-	,				58 dates)
8/16	117	TOR	L	1-3	57-60	3	-10	TEX	8	MARCUM	Anderson			1,073,262
8/17	118	TOR	W	6-2	58-60	3	-9	TEX	8	Braden	Tallet	Wuertz		1,086,499
8/18	119	TOR	W	5-4	59-60	t2	-8	TEX	8	Ziegler	Janssen			1,104,545
8/19		TB	W	4-3	60-60	t2	-7	TEX	7	Cahill	Wheeler	Blevins		1,114,663
	121	TB	W	5-4	61-60	2	-7	TEX	7	Rodriguez	Benoit	Breslow		1,127,870
	122	TB	Ĺ	4-5	61-61	t2	-7	TEX	7	Choate	Breslow	Soriano		1,144,072
8/22		TB	Ĺ	2-3	61-62	t2	-8	TEX	8	Garza	Braden	Soriano		1,162,821
														65 dates)
													,	,

						GA/	LEAD	ER					CUM.
DATE G	OPP	W-L	SCORE	REC P		GB	AND I	EAD	WINNER	LOSER	SAVE	ATT.	ATT.
8/23	OFF DA	Υ			2	-81/2	TEX	81/2					
8/24 124		W	5-0	62-62	2	-81/2	TEX		Gonzalez	Carmona			1,717,948
8/25 125		W	6-1	63-62	2	-81/2	TEX	81/2	Cahill	Talbot			1,728,462
8/26 126	at CLE	L	2-3	63-63	2	-81/2	TEX	81/2	Masterson	Mazzaro	Perez,C		1,740,288
8/27 127	at TEX	L	3-7	63-64	2	-91/2	TEX	91/2	Hunter	Anderson		,	1,775,250
8/28 128	at TEX	W	5-0	64-64	2	-81/2	TEX		BRADEN	Harden		,	1,822,661
8/29 129	at TEX	W	8-2	65-64	2	-71/2	TEX	$7\frac{1}{2}$	Gonzalez	Lewis			1,859,849
8/30 130	at NYY	L	5-11	65-65	2	-81/2	TEX	81/2	Vazquez	Cahill			1,906,205
8/31 131	at NYY	L	3-9	65-66	2	-81/2	TEX	8½	Hughes	Mazzaro			1,950,780
9/1 132		L	3-4	65-67	2	-91/2	TEX	9½	Burnett	Anderson	Rivera		1,996,002
9/2 133	at NYY	L	0-5	65-68	2	-10	TEX	10	Sabathia	Braden		,	2,040,646
0/0 404		147	0.0	00.00	_	•	TEV	^	0 1				(68 dates)
9/3 134		W	8-0	66-68	2	-9	TEX	9	Gonzalez	Kazmir	D-H		1,186,222
9/4 135		W	3-1	67-68	2	-8	TEX	8	Cahill	Weaver	Bailey		1,200,449
9/5 136		L	4-7	67-69	2	-8 7	TEX	8	Santana	Mazzaro		,	1,216,862
9/6 137		W	6-2	68-69	2	-7	TEX	7	Anderson	Vargas	A l		1,228,443
9/7 138 9/8 139		L W	5-7 4-3	68-70 69-70	2	-7 -7	TEX TEX	7 7	Fister	Braden	Aardsma		1,238,510
9/9	OFF DA		4-3	09-70	2	-7½	TEX	7½	Gonzalez	French	Bailey	15,160	1,253,690
9/10 140	BOS	W	5-0	70-70	2	-1 /2 -7½	TEX	71/2	Cahill	Buchholz		10 120	1,272,829
9/10 140	BOS	W	4-3	71-70	2	-1 /2 -7½	TEX	71/2	Anderson	Lackey	Bailey	,	1,272,629
9/12 142		L	3-5	71-70	2	-81/2	TEX	81/2	Beckett	Braden	Papelbon		1,315,567
3/12 142	БОО	_	0-0	11-11	_	-0/2	ILX	0/2	Deckell	Diaucii	i apeiboii		74 dates)
9/13 143	at KC	W	3-1	72-71	2	-8	TEX	8	Cramer	Hochevar	Bailey		2,061,341
9/14 144		L	3-11	72-72	2	-9	TEX	9	Greinke	Gonzalez	Danoy	,	2,074,193
9/15 145		Ē	3-6	72-73	2	-10	TEX	10	Chen	Cahill	Soria	,	2,085,280
9/16	OFF DA				2	-10	TEX	10	00	00	00110	,	_,000,_00
9/17 146	at MIN	W	3-1	73-73	2	-9	TEX	9	Anderson	Blackburn	Bailey	40.681*	2,125,961
9/18 147	at MIN	L	2-4	73-74	2	-10	TEX	10	Slowey	Braden	Capps	,	2,166,808
9/19 148	at MIN	W	6-2	74-74	2	-9	TEX	9	Cramer	Liriano			2,206,896
													(74 dates)
9/20 149	CWS	W	3-0	75-74	2	-8	TEX	8	Bonser	Linebrink	Breslow	10,090	1,325,657
9/21 150	CWS	W	7-2	76-74	2	-7	TEX	7	Cahill	Buehrle		11,158	1,336,815
9/22 151	CWS	L	3-4	76-75	2	-8	TEX	8	Thornton	Ziegler	Sale	16,056	1,352,871
9/23 152	TEX	W	5-0	77-75	2	-7	TEX	7	Braden	Lee		10,815	1,363,686
9/24 153	TEX	L	3-10	77-76	2	-8	TEX	8	Hunter	Cramer		13,539	1,377,225
9/25 154	TEX	L	3-4	77-77	2	-9	TEX	9	O'Day	Wuertz	Feliz	20,136	1,397,361
9/26 155	TEX	L	9-16	77-78	2	-10	TEX	10	Lewis	Cahill		21,030	1,418,391
												((81 dates)
9/27 156		L	5-6	77-79	2	-10	TEX	10	Kohn	Ziegler	Rodney	,	2,247,310
9/28 157	at LAA	L	2-4	77-80	t2	-10	TEX	10	Haren	Braden	Rodney	,	2,290,473
9/29 158		L	1-2 (11)	77-81	3	-11	TEX	10	Cassevah	Ziegler		,	2,329,672
9/30 159	at SEA	W	8-1	78-81	t2	-11	TEX	11	Gonzalez	Fister			2,346,641
10/1 160	at SEA	W	9-0	79-81	t2	-10	TEX	10	Cahill	French			2,366,311
10/2 161	at SEA	W	5-3	80-81	2	-10	TEX	10	Anderson	Pauley	Breslow	,	2,384,035
10/3 162	at SEA	W	4-3	81-81	2	-9	TEX	9	Braden	Varvaro	Breslow	,	2,407,313
													(81 dates)

HOW THE A'S WERE BUILT

Free Agent Draft (8): RHP Andrew Bailey (2006; 6th), LHP Dallas Braden (2004; 24th), RHP Trevor Cahill (2006; 2nd), IF Sean Doolittle (2007; Comp.), IF Cliff Pennington (2005; 1st), C Landon Powell (2004; 1st), RHP Tyson Ross (2008; 2nd), C Kurt Suzuki (2004; 2nd).

Signed as Non-Drafted Free Agent (1): LHP Pedro Figueroa.

Signed as Free Agent (8): RHP Grant Balfour, LHP Bobby Cramer, OF Coco Crisp, LHP Brian Fuentes, RHP Rich Harden, OF/DH Hideki Matsui, RHP Brandon McCarthy, RHP Brad Ziegler.

Acquired Via Trade (22): LHP Brett Anderson, IF Daric Barton, LHP Jerry Blevins, IF Adrian Cardenas, IF Chris Carter, OF David DeJesus, RHP Fautino De Los Santos, RHP Joey Devine, C Josh Donaldson, IF Mark Ellis, LHP Gio Gonzalez, OF Conor Jackson, IF Kevin Kouzmanoff, RHP Trystan Magnuson, RHP Guillermo Moscoso, LHP Josh Outman, IF Adam Rosales, IF Eric Sogard, OF Ryan Sweeney, OF Michael Taylor, OF Josh Willingham, RHP Michael Wuertz. Claimed on Waivers (1): LHP Craig Breslow.

WILD CARD DAY-BY-DAY

DATE	POS	GB	LEADER	LEAD	DATE	POS	GB	LEADER	LEAD	DATE	POS	GB	LEADER	LEAD
7/12-14	1 7	-111/2	TB	3	8/11	6	-111/2	TB	31/2	9/8	6	-15	TB	61/2
7/15	7	-111/2	TB	31/2	8/12	6	-111/2	TB	4	9/9	6	-15	TB	61/2
7/16	7	-101/2	TB	31/2	8/13	6	-111/2	TB	4	9/10	t5	-15	TB	71/2
7/17	7	-101/2	TB	31/2	8/14	6	-121/2	TB	4	9/11	5	-15	TB	81/2
7/18	7	-91/2	TB	31/2	8/15	6	-131/2	TB	5	9/12	t5	-15	TB	71/2
7/19	7	-101/2	TB	31/2	8/16	7	-141/2	TBorNYY	5½	9/13	5	-141/2	NYY	7
7/20	7	-91/2	TB	31/2	8/17	6	-141/2	TBorNYY	5½	9/14	5	-15	TB	61/2
7/21	t6	-91/2	TB	41/2	8/18	t5	-141/2	TBorNYY	5½	9/15	5	-151/2	NYY	6
7/22	6	-91/2	TB	4	8/19	t5	-13½	TB	5½	9/16	5	-15½	NYY	6
7/23	t6	-91/2	TB	3	8/20	5	-121/2	TB	5½	9/17	5	-15	TB	61/2
7/24	t6	-91/2	TB	4	8/21	t5	-131/2	TB	5½	9/18	6	-16	TB	71/2
7/25	6	-91/2	TB	5	8/22	t5	-141/2	TB	5½	9/19	6	-15	TB	61/2
7/26	t5	-10	TB	5	8/23	t5	-15	TBorNYY	51/2	9/20	t5	-14	TB	61/2
7/27	t6	-11	TB	5	8/24	t5	-15	TBorNYY	6	9/21	t4	-13	TB	61/2
7/28	t5	-11	TB	5	8/25	5	-14	TBorNYY	51/2	9/22	t5	-14	TB	61/2
7/29	t5	-12	TB	5½	8/26	t5	-141/2	TBorNYY	5½	9/23	t4	-14	TB	7
7/30	7	-13	TB	61/2	8/27	t5	-141/2	TBorNYY	41/2	9/24	6	-141/2	NYY	61/2
7/31	t5	-12	TB	5½	8/28	5	-141/2	TBorNYY	5½	9/25	6	-141/2	NYY	51/2
8/1	t6	-13	TB	5½	8/29	5	-141/2	TBorNYY	61/2	9/26	6	-15½	NYY	61/2
8/2	t5	-13	TBorNYY	61/2	8/30	5	-15½	TBorNYY	7	9/27	6	-151/2	NYY	51/2
8/3	t5	-13	NYY	5½	8/31	5	-15½	TB	7	9/28	t6	-161/2	NYY	61/2
8/4	5	-13	TBorNYY	61/2	9/1	5	-16½	TB	7	9/29	7	-16½	NYY	61/2
8/5	5	-121/2	TB	5½	9/2	6	-17	TB	61/2	9/30	t6	-16	NYYorTB	7
8/6	5	-121/2	TB	41/2	9/3	6	-17	TB	7	10/1	t6	-15	TB	61/2
8/7	5	-111/2	TB	41/2	9/4	6	-16	TB	71/2	10/2	t5	-15	NYYorTB	7
8/8	5	-101/2	TB	41/2	9/5	6	-16	TB	7	10/3	t5	-14	NYY	6
8/9	5	-11½	TB	41/2	9/6	5	-15	TB	6					
8/10	6	-121/2	TB	41/2	9/7	6	-16	TB	7					

MISCELLANEOUS STATS

Multiple I	lit G	ame	S			Multiple I	RBI	Ga	mes			Game Tying/Go Ahead RBI					
PLAYER	2	3	4	5	TOT	PLAYER	2	3	4	5	6	тот	PLAYER	GT	GA	тот	
Barton	25	12	0	0	37	Barton	12	0	2	0	1	15	Barton	3	14	17	
Buck	2	0	0	0	2	Carter	2	0	0	0	0	2	Carson	1	0	1	
Carson	2	0	0	0	2	Chavez	1	1	0	0	0	2	Carter	0	2	2	
Carter	3	0	0	0	3	Crisp	5	3	1	0	0	9	Chavez	2	2	4	
Chavez	7	0	0	0	7	Cust	9	2	0	0	0	11	Crisp	2	7	9	
Crisp	17	6	0	0	23	Davis	6	2	0	1	0	9	Cust	5	14	19	
Cust	23	4	0	0	27	Donaldson	1	0	0	0	0	1	Davis	6	6	12	
Davis	28	7	4	0	39	Ellis	8	1	1	0	0	10	Donaldson	1	0	1	
Donaldson	1	0	0	0	1	Fox	2	0	0	0	0	2	Ellis	2	13	15	
Ellis	26	10	0	0	36	Gross	4	0	0	0	0	4	Fox	1	3	4	
Fox	2	2	0	0	4	lwamura	1	0	0	0	0	1	Gross	1	3	4	
Gross	9	3	0	0	12	Jackson	1	0	0	0	0	1	Jackson	1	1	2	
Hermida	0	1	1	0	2	Kouzmanoff	13	4	0	0	0	17	Kouzmanoff	7	17	24	
Jackson	3	0	0	0	3	Larish	2	0	1	0	0	3	Larish	0	1	1	
Kouzmanoff	29	6	1	0	36	Patterson	0	1	0	0	0	1	Patterson	0	2	2	
Larish	1	1	0	0	2	Pennington	8	2	1	0	0	11	Pennington	6	6	12	
Patterson	4	1	0	0	5	Powell	1	0	0	0	0	1	Powell	2	3	5	
Pennington	21	5	2	0	28	Rosales	6	0	2	0	0	8	Rosales	2	4	6	
Powell	5	1	0	0	6	Suzuki	13	4	1	0	0	18	Suzuki	6	21	27	
Rosales	10	4	1	0	15	Sweeney	2	1	0	1	0	4	Sweeney	0	10	10	
Suzuki	23	5	2	0	30	Tolleson	0	1	0	0	0	1	Watson	2	0	2	
Sweeney	14	5	2	0	21												
Tolleson	3	1	0	0	4												

CLUB STATISTICS

	Но	me	R	oad	To	tals	
AL West	W	L	W	L	W	L	
vs. Los Angeles	6	4	2	7	8	11	Shutouts
vs. Seattle	7	2	6	4	13	6	Sho - Inc
vs. Texas	5	5	4	5	9	10	Extra Inn
Totals vs. West	18	11	12	16	30	27	One-Run
							Two-Run
AL Central	W	L	W	L	W	L	vs. LH S
vs. Cleveland	2	1	4	2	6	3	vs. RH S
vs. Chicago	4	2	1	2	5	4	Grass Fi
vs. Detroit	0	2	3	1	3	3	Artificial
vs. Kansas City	2	1	4	2	6	3	Day Gan
vs. Minnesota	1	2	2	4	3	6	Night Ga
Totals vs. Central	9	8	14	11	23	19	
AL East	W	L	W	L	W	L	Double F
vs. Baltimore	3	1	4	2	7	3	Triple Pla
vs. Boston	4	2	1	2	5	4	Left On E
vs. New York	1	5	0	4	1	9	Grand SI
vs. Tampa Bay	4	3	0	2	4	5	Home Ru
vs. Toronto	2	1	1	3	3	4	Home Ru
Totals vs. East	14	12	6	13	20	25	
Totals vs. AL	41	31	32	40	73	71	
National League	w	L	w	L	w	L	
vs. Chicago	0	0	1	2	1	2	
vs. Cincinnati	0	3	0	0	0	3	
vs. Pittsburgh	3	0	0	0	3	0	
vs. San Francisco	3	0	0	3	3	3	
vs. St. Louis	0	0	1	2	1	2	
Totals vs. N.L.	6	3	2	7	8	10	
Overall Totals	47	34	34	47	81	81	

	Но	me	R	oad	Totals			
	W	L	W	L	W	L		
Shutouts	11	1	6	6	17	7		
Sho - Individual	2	0	1	3	3	3		
Extra Innings	3	3	1	4	4	7		
One-Run Decisions	16	9	7	11	23	20		
Two-Run Decisions	6	10	7	11	13	21		
vs. LH Starters	12	10	12	11	24	21		
vs. RH Starters	35	24	22	36	57	60		
Grass Fields	47	34	33	42	80	76		
Artificial Fields	0	0	1	5	1	5		
Day Games	22	10	13	11	35	21		
Night Games	25	24	21	36	46	60		
				•		_		

	Oak	Орр.
Double Plays	147	150
Triple Plays	0	2
Left On Base	1159	1090
Grand Slam HR	2	4
Home Runs - Home	46	62
Home Runs - Road	63	91

HIGHS AND LOWS

\sim			D
C	ᆫ	u	D

CLOB	
Longest Winning Streak	5, July 10 to 18
Longest Winning Streak, Home	6, April 6 to 17
Longest Winning Streak, Road	4, May 26 to 29
	4, July 4 to 18
	4, September 30 to October 3
Longest Losing Streak	6, September 24 to 29
Longest Losing Streak, Home	
Longest Losing Streak, Road	
	6, May 12 to 25
Most Runs, Game, A's	15, July 10 vs. Los Angeles
Most Runs, Game, Opponents	16, September 26 vs. Texas
Most Runs, Inning, A's	8, July 10 vs. Los Angeles (3rd)
Most Runs, Inning, Opponents	
Largest Margin, Victory	14, July 10 vs. Los Angeles (15-1)
Largest Margin, Loss	
	9, May 15 at Los Angeles (3-12)
Most Hits, Game, A's	
Most Hits, Game, Opponents	
Most Hits, Inning, A's	6 (four times), last: July 10 vs. Los Angeles (3rd)
Most Hits, Inning, Opponents	
Most Home Runs, Game, A's	4, June 3 at Boston
Most Home Runs, Game, Opponents	5, May 12 at Texas
	5, June 30 at Baltimore
Most Doubles, Game, A's	6, April 15 vs. Baltimore
Most Doubles, Game, Opponents	

Most Triples, Game, A's	2, April 25 vs. Cleveland
•	2, May 29 at Detroit
	2, June 25 vs. Pittsburgh
Most Triples, Game, Opponents	
Most Stolen Bases, Game, A's	
Most Stolen Bases, Game, Opponents	
mod otolon bacco, came, opponente	4, September 25 vs. Texas
Most Strikeouts, A's Pitchers	
Most Strikeouts, Opponents Pitchers	
Most Walks, A's Pitchers	
Most Walks, Opponents Pitchers	
Fewest Hits Allowed, A's Pitchers	
Fewest Hits Allowed, Opponents Pitchers	
	1, September 2 at New York
Most Left on Base, Nine Inning Game	
Most Left on Base, Extra Inning Game	
Fewest Left on Base, Game	
Most Errors, Game	4, April 5 vs. Seattle
Largest Comeback in Win	4, July 20 vs. Boston
Largest Lead Surrendered in Loss	4, June 1 at Boston
INDIVIDUAL	
Grand Slams	Rajai Davis July 10 vs. Los Angeles (Kazmir)
	Daric Barton, October 1 at Seattle (French)
Pinch Hit Home Runs	
I IIIOITII(TIOIIIC IValis	Kevin Kouzmanoff, June 2 at Boston (Papelbon)
	Adam Rosales, June 12 at San Francisco (Zito)
1 1 O#11 P	,
Lead Off Home Runs	
Inside-The-Park Home Runs	
Game Ending Home Runs	
Longest Hitting Streak	
Most Runs, Game	
Most Hits, Game	4 (13 times), last: Rajai Davis, September 30 at Seattle
Most Doubles, Game	3, Daric Barton, June 26 vs. Pittsburgh
	3, Mark Ellis, August 11 at Seattle
Most Triples, Game	1 (30 times), last: Kurt Suzuki, September 27 at Los Angeles
Most Home Runs, Game	
	2, Jack Cust, July 24 vs. Chicago (AL)
	2, Daric Barton, October 1 at Seattle
Most Runs Batted In, Game	
Most Walks, Game	
Most Strikeouts, Game	
Most Stolen Bases, Game	
WOSt Stolen bases, Game	3, Coco Crisp, September 10 vs. Boston
Longest Winning Streak	
Longest Losing Streak	
Most Strikeouts, Game, Pitcher	
Most Walks, Game, Pitcher	
M . I	6, Trevor Cahill, September 4 vs. Los Angeles
Most Innings, Game, Starter	
Most Innings, Game, Reliever	5.0, Vin Mazzaro, May 20 vs. Detroit
Low Hit Complete Game	
Most Consecutive Scoreless Innings	23.0, Trevor Cahill, July 23 to August 8
Most Consecutive Batters Retired	29, Dallas Braden, May 9 to 14
GENERAL	
Longest Game, Innings	13 May 11 at Texas
Longest Game, Time, Nine Innings	
Longest Game, Time, Nine limings	
Shortest Game, Time	
Largest Crowd, Home	
Smallest Crowd, Home	
Largest Crowd, Road	
Smallest Crowd, Road	
Postponement, Rain, Home	
Postponement, Rain, Road	None

DESIGNATED HITTING STATISTICS

BATTER	AVG	G	AB	R	Н	TB	2B	3B	HR	RBI	SH	SF	HP	ВВ	IBB	SO	SB	CS	DP	SLG	OBP
Buck,T	.000	1	0	0	0	0	0	0	0	0	0	0	0	0	0	0	0	0	0	.000	.000
Carson,M	.000	1	0	0	0	0	0	0	0	0	0	0	0	0	0	0	1	0	0	.000	.000
Carter,C	.000	2	5	0	0	0	0	0	0	0	0	0	0	0	0	2	0	0	0	.000	.000
Chavez,E	.239	31	109	10	26	37	8	0	1	9	0	3	0	8	0	29	0	0	3	.339	.283
Crisp,C	.000	1	4	0	0	0	0	0	0	0	0	0	0	0	0	0	0	0	0	.000	.000
Cust,J	.268	90	299	43	80	135	16	0	13	49	0	3	4	58	0	112	2	2	5	.452	.390
Davis,R	.000	2	0	0	0	0	0	0	0	0	0	0	0	0	0	0	0	0	0	.000	.000
Donaldson,J	.250	3	8	0	2	3	1	0	0	0	0	0	0	1	0	2	0	0	0	.375	.333
Ellis,M	.231	6	26	3	6	7	1	0	0	2	0	0	0	1	1	4	0	0	0	.269	.259
Fox,J	.175	13	40	6	7	13	3	0	1	7	0	0	0	3	0	8	0	0	4	.325	.233
Gross,G	.333	5	6	3	2	2	0	0	0	1	0	0	0	0	0	1	0	0	0	.333	.333
Jackson,C	.400	2	5	0	2	2	0	0	0	0	0	0	0	0	0	0	0	0	0	.400	.400
Larish,J	.250	3	8	0	2	2	0	0	0	0	0	0	0	1	0	2	0	0	0	.250	.333
Patterson,E	.000	3	2	1	0	0	0	0	0	0	0	0	0	0	0	2	1	0	0	.000	.000
Powell,L	.000	2	4	0	0	0	0	0	0	0	0	0	0	1	0	3	0	0	0	.000	.200
Rosales,A	.222	6	9	1	2	4	0	1	0	1	0	0	0	0	0	4	0	0	0	.444	.222
Suzuki,K	.259	7	27	3	7	8	1	0	0	5	0	1	1	2	0	3	0	0	3	.296	.323
TOTALS	.246		552	70	136	213	30	1	15	74	0	7	5	75	1	172	4	2	15	.386	.338

PINCH HITTING STATISTICS

BATTER	AVG	G	AB	R	Н	ТВ	2B	3B	HR	RBI	SH	SF	НР	ВВ	IBB	so	SB	cs	DP	SLG	ОВР
Barton,D	.000	3	3	0	0	0	0	0	0	0	0	0	0	0	0	2	0	0	0	.000	.000
Carson,M	.125	11	8	1	1	1	0	0	0	3	0	2	0	1	0	2	0	0	0	.125	.182
Carter,C	.000	1	1	0	0	0	0	0	0	0	0	0	0	0	0	0	0	0	0	.000	.000
Chavez,E	.000	3	3	0	0	0	0	0	0	0	0	0	0	0	0	2	0	0	0	.000	.000
Crisp,C	1.000	1	1	1	1	1	0	0	0	2	0	0	0	0	0	0	0	0	0	1.000	1.000
Cust,J	.250	9	8	0	2	3	1	0	0	1	0	0	0	1	0	2	0	0	0	.375	.333
Davis,R	.000	1	1	0	0	0	0	0	0	0	0	0	0	0	0	1	0	0	0	.000	.000
Donaldson,J	.250	4	4	0	1	1	0	0	0	1	0	0	0	0	0	2	0	0	0	.250	.250
Ellis,M	.000	4	2	0	0	0	0	0	0	1	0	1	0	1	0	0	0	0	0	.000	.250
Fox,J	.400	12	10	3	4	4	0	0	0	2	0	0	1	1	0	3	0	0	0	.400	.500
Gross,G	.364	14	11	2	4	4	0	0	0	4	0	0	0	2	1	2	1	0	1	.364	.462
Hermida,J	.000	2	2	0	0	0	0	0	0	0	0	0	0	0	0	1	0	0	0	.000	.000
Jackson,C	.000	1	1	0	0	0	0	0	0	0	0	0	0	0	0	0	0	0	0	.000	.000
Kouzmanoff,K	1.000	1	1	1	1	4	0	0	1	1	0	0	0	0	0	0	0	0	0	4.000	1.000
Larish,J	.500	4	2	1	1	1	0	0	0	0	0	0	0	2	0	0	0	0	0	.500	.750
Patterson,E	.143	9	7	1	1	4	0	0	1	1	0	0	0	2	0	2	0	0	0	.571	.333
Pennington,C	.000	3	2	0	0	0	0	0	0	0	0	0	0	1	0	2	0	0	0	.000	.333
Powell,L	.000	3	3	0	0	0	0	0	0	0	0	0	0	0	0	1	0	0	0	.000	.000
Rosales,A	.300	10	10	2	3	8	0	1	1	2	0	0	0	0	0	3	0	0	0	.800	.300
Sogard,E	.000	2	1	0	0	0	0	0	0	0	0	0	0	1	0	1	0	0	0	.000	.500
Suzuki,K	.000	1	1	0	0	0	0	0	0	0	0	0	0	0	0	0	0	0	0	.000	.000
Sweeney,R	1.000	4	2	1	2	2	0	0	0	0	0	0	0	2	1	0	0	0	0	1.000	1.000
Tolleson,S	.000	3	3	0	0	0	0	0	0	0	0	0	0	0	0	2	0	0	0	.000	.000
Watson,M	.000	2	2	0	0	0	0	0	0	0	0	0	0	0	0	1	0	0	0	.000	.000
TOTALS		.236	89	13	21	33	1	1	3	18	0	3	1	14	2	29	1	0	1	.371	.336

POSTSEASON BESTS										
Most World Series Won		Most Postseason App	pearances	Most Postseason Wins						
Yankees	27	Yankees	49	Yankees	218					
Cardinals	10	Dodgers	26	Cardinals	98					
Athletics	9	Athletics	23	Red Sox	79					
Red Sox	7	Cardinals	23	Athletics	78					
Dodgers	6	Giants	23	Braves	77					
Giants	6									

BATTING WITH RISP

PLAYER	AVG	AB	Н	2B	3B	HR	RBI	RBI	MISP	МОВ	ВВ	IBB	SO	SH	SF	GIDP
Barton,D	.233	146	34	5	1	2	42	38	227	293	33	2	30	10	5	2
Buck,T	.000	6	0	0	0	0	1	1	9	13	1	0	2	1	0	0
Cahill,T	.000	2	0	0	0	0	0	0	3	5	0	0	0	0	0	0
Carson,M	.111	18	2	0	0	0	4	4	25	40	1	0	6	0	2	0
Carter,C	.071	14	1	0	0	0	2	2	21	30	3	0	6	0	1	2
Chavez,E	.091	22	2	1	0	0	8	7	32	50	2	0	5	0	4	0
Crisp,C	.278	54	15	1	0	2	27	23	84	111	13	0	7	0	5	2
Cust,J	.234	107	25	3	0	2	36	34	160	226	24	0	42	0	3	3
Davis,R	.247	146	36	6	0	1	45	41	189	261	4	0	25	1	5	4
Donaldson,J	.250	12	3	0	0	1	4	3	15	22	1	0	4	0	0	0
Ellis,M	.339	118	40	9	0	0	42	39	180	237	21	4	13	0	5	3
Fox,J	.241	29	7	2	0	0	9	9	39	55	2	0	10	0	1	3
Gonzalez,G	.000	1	0	0	0	0	0	0	1	1	0	0	1	0	0	0
Gross,G	.274	62	17	3	0	0	22	22	88	124	7	2	13	0	2	1
Hermida,J	.143	14	2	1	0	0	1	1	21	31	1	0	4	0	0	2
lwamura,A	.143	7	1	0	0	0	3	3	11	15	2	0	4	0	0	0
Jackson,C	.125	24	3	1	0	0	4	3	32	42	3	1	5	0	0	1
Kouzmanoff,K	.214	154	33	8	0	3	53	45	199	292	10	2	24	0	5	9
Larish,J	.190	21	4	2	0	0	5	4	26	37	2	0	7	0	0	0
Mazzaro,V	.000	2	0	0	0	0	0	0	3	3	0	0	1	0	0	0
Patterson,E	.176	17	3	0	1	0	4	4	25	35	4	0	7	0	0	0
Pennington,C	.246	126	31	7	3	3	41	33	180	246	15	0	30	8	3	2
Powell,L	.269	26	7	0	0	0	9	9	35	48	2	0	7	1	1	1
Rosales,A	.224	58	13	1	1	1	22	19	73	110	5	0	18	1	2	0
Sogard,E	.000	2	0	0	0	0	0	0	2	3	0	0	0	0	0	0
Suzuki,K	.269	145	39	4	0	4	55	48	195	273	12	3	18	0	4	10
Sweeney,R	.298	84	25	5	1	0	32	32	114	161	15	2	9	0	3	5
Tolleson,S	.125	8	1	0	0	1	3	2	15	18	3	0	3	0	0	0
Watson,M	.250	8	2	1	0	0	2	2	13	17	2	0	2	0	0	0
ATHLETICS	.241	1433	346	60	7	20	476	428	2017	2799	188	16	303	22	51	50

BATTING WITH THE BASES LOADED

PLAYER	AVG	AB	Н	2B	3B	HR	RBI	RBI	MISP	MOB	BB	IBB	SO	SH	SF	GIDP
Barton,D	.313	16	5	0	0	1	15	13	38	57	0	0	4	0	3	0
Cahill,T	.000	1	0	0	0	0	0	0	2	3	0	0	0	0	0	0
Carson,M	.500	2	1	0	0	0	3	3	8	12	0	0	0	0	2	0
Carter,C	1.000	1	1	0	0	0	1	1	2	3	0	0	0	0	0	0
Chavez,E	.000	2	0	0	0	0	0	0	4	6	0	0	0	0	0	0
Crisp,C	.000	5	0	0	0	0	1	1	12	18	1	0	2	0	0	1
Cust,J	.222	9	2	1	0	0	7	7	26	39	3	0	4	0	1	0
Davis,R	.300	20	6	1	0	1	15	12	42	63	1	0	4	0	0	0
Donaldson,J	.500	2	1	0	0	0	1	1	4	6	0	0	0	0	0	0
Ellis,M	.357	14	5	2	0	0	10	9	32	48	0	0	2	0	2	3
Fox,J	.500	2	1	0	0	0	1	1	4	6	0	0	0	0	0	1
Gross,G	.571	7	4	0	0	0	7	7	18	27	1	0	1	0	1	1
Hermida,J	.000	5	0	0	0	0	0	0	10	15	0	0	1	0	0	1
Iwamura,A	.500	2	1	0	0	0	3	3	4	6	0	0	0	0	0	0
Jackson,C	.000	1	0	0	0	0	0	0	2	3	0	0	0	0	0	0
Kouzmanoff,K	.308	13	4	3	0	0	14	11	32	48	1	0	3	0	2	2
Larish,J	.500	2	1	0	0	0	2	2	4	6	0	0	1	0	0	0
Patterson,E	.000	2	0	0	0	0	0	0	4	6	0	0	1	0	0	0
Pennington,C	.176	17	3	0	0	0	6	6	36	54	0	0	4	0	1	0
Powell,L	.000	0	0	0	0	0	1	1	2	3	0	0	0	0	1	0
Rosales,A	.000	3	0	0	0	0	2	2	8	12	1	0	1	0	0	0
Suzuki,K	.100	10	1	0	0	0	6	6	26	39	0	0	1	0	2	1
Sweeney,R	.250	8	2	0	0	0	6	6	18	27	1	0	0	0	0	0
Watson,M	.000	1	0	0	0	0	0	0	2	3	0	0	0	0	0	0
ATHLETICS	.262	145	38	7	0	2	101	92	340	510	9	0	29	0	15	10

BATTING AND PITCHING BREAKDOWN

BATTING

AVG G AΒ R HR RBI Total н Before ASB .262 After ASB .248 Home .261 Away Day .248 .260 Night .259 vs. Left vs. Right .255 April .254 .253 Mav .281 June July .255 .231 August September .261 .250 October .284 Baltimore Boston .265 Chicago (AL) .257 Cleveland .255 Detroit .231 .251 Kansas City .269 Los Angeles (AL) Minnesota .243 New York (AL) .182 Seattle .275 Tampa Bay .247 Texas .257 Toronto .240 .286 Chicago (NL) Cincinnati .210 .286 Pittsburgh San Francisco .266 .290 St. Louis

PITCHING

Total	ERA	W	L	INN	н	R	ER	HR
Before ASB	3.85	43	46	790.2	741	365	338	93
After ASB	3.20	38	35	641.0	574	261	228	60
Home	3.02	47	34	736.0	610	276	247	62
Away	4.13	34	47	695.2	705	350	319	91
Day	3.03	35	21	499.1	436	191	168	48
Night	3.84	46	60	932.1	879	435	398	105
Starter	3.47	64	58	992.0	904	423	383	100
Reliever	3.75	17	23	439.2	411	203	183	53
April	3.85	12	12	210.1	195	99	90	23
May	3.75	16	12	252.1	230	113	105	28
June	4.34	10	17	236.1	241	122	114	32
July	3.07	14	10	217.0	194	83	74	18
August	2.83	13	15	242.0	193	92	76	21
September	3.72	13	15	246.2	237	111	102	30
October	1.67	3	0	27.0	25	6	5	1
Baltimore	3.38	7	3	88.0	77	38	33	9
Boston	4.16	5	4	80.0	92	41	37	8
Chicago (AL)	3.19	5	4	79.0	68	29	28	2
Cleveland	1.56	6	3	80.2	63	16	14	2
Detroit	3.40	3	3	53.0	56	25	20	8
Kansas City	3.65	6	3	79.0	67	36	32	9
Los Angeles (AL)	3.64	8	11	168.0	161	74	68	18
Minnesota	2.85	3	6	79.0	65	30	25	7
New York (AL)	5.34	1	9	86.0	86	56	51	17
Seattle	2.66	13	6	169.0	137	54	50	10
Tampa Bay	4.22	4	5	79.0	62	39	37	9
Texas	4.12	9	10	174.2	187	88	80	24
Toronto	4.95	3	4	60.0	57	37	33	12
Chicago (NL)	4.97	1	2	25.1	27	14	14	3
Cincinnati	3.54	0	3	28.0	31	13	11	3
Pittsburgh	2.00	3	0	27.0	19	6	6	2
San Francisco	2.65	3	3	51.0	40	18	15	6
St. Louis	4.32	1	2	25.0	20	12	12	4

A'S 2010 AT A GLANCE

Season High	9-4 (April 17)
Season Low	34-40 (June 23)
April	12-12
May	16-12
June	10-17
July	14-10
August	13-15
September	13-15
Home Series	18-6-2
Road Series	10-16-0
Series Sweeps	5-9
First Game of Series	
Last Game of Series	29-23
A's Score First	63-27
Opponent Scores First	18-54
Leading After 7th	
-	

Leading After 8th	73-1
Tied After 7th	8-11
Tied After 8th	6-12
Trailing After 7th	2-67
Trailing After 8th	2-68
Commit No Errors	52-35
Commit 1 or More Errors	29-46
More HR Than Opp	29-11
Fewer HR Than Opp	17-46
Same Total HR of Opp	35-24
Starter Pitches 7 or More	37-16
Starter Pitches Less Than 7	44-65
When Scoring 4 or More	68-17
When Scoring Less Than 4	13-64
Last At Bat	11-14
Different Lineups	128

STARTING LINEUPS

STARTS IN THE BATTING ORDER

PLAYER	1	2	3	4	5	6	7	8	9
Barton	-	149	5	-	-	1	-	-	-
Buck	-	-	-	-	-	-	2	10	1
Carson	-	-	-	-	1	1	7	9	3
Carter	-	-	-	-	-	5	4	14	-
Chavez	-	-	-	4	12	10	3	-	-
Crisp	73	-	-	-	-	-	-	-	1
Cust	-	-	2	53	26	13	7	1	-
Davis	56	4	-	-	1	10	20	22	20
Donaldson	-	-	-	-	-	1	3	5	-
Ellis	4	4	16	-	21	34	22	17	1
Fox	-	-	-	-	4	12	7	-	1
Gross	-	-	-	-	4	7	28	15	-
Hermida	-	-	-	-	-	6	7	3	-
lwamura	-	-	-	-	-	2	7	-	-
Jackson	1	1	14	-	-	-	-	-	-
Kouzmanoff	-	-	7	57	42	31	3	-	-
Larish	-	-	-	-	-	4	6	5	-
Patterson	2	-	-	-	-	-	7	9	7
Pennington	26	1	-	-	-	-	1	12	107
Powell	-	-	-	-	1	4	10	12	3
Rosales	-	3	-	-	15	18	15	12	4
Sogard	-	-	-	-	-	-	-	-	1
Suzuki	-	-	59	48	21	-	-	-	-
Sweeney	-	-	59	-	14	3	1	-	-
Tolleson	-	-	-	-	-	-	-	8	4
Watson	-	-	-	-	-	-	2	8	-

PLAYER TRANSACTIONS

Feb. 11 Gregorio Petit outrighted to Sacrar	nento
---	-------

March 10 Jay Marshall waiver claim (Jan. 8) voided, Marshall returned to A's and released

March 15 Clayton Mortensen optioned to Sacramento; Pedro Figueroa and Fautino De Los Santos optioned to Midland; Bobby Cassevah returned to the Los Angeles Angels (Rule 5)

March 18 Justin Souza optioned to Midland

March 24 Edwar Ramirez acquired from the Texas Rangers for minor leaguer Gregorio Petit

March 27 Chris Carter and Vin Mazzaro optioned to Sacramento

March 29 Free agent Chad Gaudin agrees to terms on oneyear contract; John Meloan placed on 60-day disabled list (right elbow surgery)

March 30 Steve Tolleson optioned to Sacramento

April 3 Brad Kilby, Landon Powell and Henry Rodriguez optioned to Sacramento; Tyson Ross selected from Midland; Jack Cust designated for assignment; Trevor Cahill placed on 15-day disabled list effective April 4 (left scapula stress reaction); Coco Crisp placed on 15-day disabled list (fractured left pinky); Joey Devine placed on 15-day disabled list retroactive to March 26 (right elbow surgery recovery); Josh Outman placed on 15-day disabled retroactive to March 26 (left elbow surgery recovery);

ery); Michael Wuertz placed on 15-day disabled list retroactive to March 26 (right shoulder tendinitis)

OPENING DAY ROSTER

Pitchers (12): Brett Anderson, Andrew Bailey, Jerry

Blevins, Dallas Braden, Craig Breslow, Justin Duchscherer, Chad Gaudin, Gio Gonzalez, Edwar Ramirez, Tyson Ross, Ben Sheets, Brad Ziegler

Catchers (2): Jake Fox, Kurt Suzuki

Infielders (7): Daric Barton, Eric Chavez, Mark Ellis, Kevin Kouzmanoff, Eric Patterson,

Cliff Pennington, Adam Rosales

Outfielders (4): Travis Buck, Rajai Davis, Gabe Gross,

Ryan Sweeney

April 7 Jack Cust outrighted to Sacramento
April 8 Jai Miller claimed off waivers from the Florida Mar-

lins and optioned to Sacramento; Josh Outman transferred to 60-day disabled list

April 16 Michael Wuertz sent to Sacramento on a rehab assignment

April 19 Trevor Cahill sent to Sacramento on a rehab assignment

April 20 Trevor Cahill reinstated from the disabled list and optioned to Sacramento

Highs and Lows, continued

April 21	Mark Ellis placed on 15-day disabled list (strained left hamstring); Landon Powell recalled from Sacramento	June 3	Adam Heether claimed off waivers from Milwaukee and optioned to Sacramento; Justin Duchscherer transferred to the 60-day disabled list
April 22	Travis Buck placed on 15-day disabled list retroactive to April 21 (strained right oblique); Matt Carson selected from Sacramento; Jai Miller designated for assignment	June 4	Brett Anderson placed on the 15-day disabled list (left elbow inflammation); Landon Powell optioned to Sacramento; Cedrick Bowers and Henry Rodriguez recalled from Sacramento
April 23	Brad Kilby recalled from Sacramento; Landon Powell optioned to Sacramento	June 8	Matt Carson recalled from Sacramento; Henry Rodriguez optioned to Sacramento
April 25	Michael Wuertz transferred to Stockton on rehab	June 11	Kurt Suzuki placed on the bereavement list;
April 26	Jai Miller claimed off waivers by Kansas City		Landon Powell recalled from Sacramento
April 27	Brett Anderson placed on 15-day disabled list	June 13	Jake Fox designated for assignment
	retroactive to April 25 (left elbow inflammation/ proximal medial forearm strain); Edwar Ramirez optioned to Sacramento; Landon Powell and Steve Tolleson recalled from Sacramento	June 15	Conor Jackson and cash acquired from the Arizona Diamondbacks for minor league pitcher Sam De- mel; Kurt Suzuki reinstated from the bereavement list; Matt Carson optioned to Sacramento; Coco
April 30	Kurt Suzuki placed on 15-day disabled list retro- active to April 24 (intercostal strain); Matt Carson	June 22	Crisp sent to Sacramento on a rehab assignment Coco Crisp reinstated from the disabled list; Eric
	optioned to Sacramento; Trevor Cahill recalled from Sacramento; Josh Donaldson selected from		Patterson designated for assignment; Jake Fox traded to the Baltimore Orioles for minor league
	Sacramento; Joey Devine transferred to 60-day disabled list	June 26	pitcher Ross Wolf and cash considerations Eric Patterson traded to the Boston Red Sox for minor league pitcher Fabian Williamson
May 3	Michael Wuertz reinstated from the disabled list; Brad Kilby optioned to Sacramento	July 2	Jeff Lyman claimed off waivers from Atlanta and
May 4	Vin Mazzaro recalled from Sacramento; Steve Tolleson optioned to Sacramento	July 3	optioned to Midland Dallas Braden placed on the 15-day disabled list
May 5	Henry Rodriguez recalled from Sacramento; Vin Mazzaro optioned to Sacramento		retroactive to June 23 (left elbow stiffness); Clayton Mortensen recalled from Sacramento
May 7	Justin Duchscherer placed on 15-day disabled list retroactive to April 30 (left hip inflammation); Edwar	July 5	Conor Jackson placed on the 15-day disabled list retroactive to July 1 (strained right hamstring);
May 11	Ramirez recalled from Sacramento Kurt Suzuki sent to Sacramento on a rehab assign-		Clayton Mortensen optioned to Sacramento; Matt Carson recalled from Sacramento; Matt Watson
May 15	ment Justin Duchscherer reinstated from the disabled		selected from Sacramento; Travis Buck transferred to the 60-day DL
aj .o	list; Jack Cust selected from Sacramento; Henry	July 7	Ross Wolf selected from Sacramento; Tyson Ross
	Rodriguez optioned to Sacramento; Edwar Ramirez designated for assignment		optioned to Sacramento; Eric Chavez transferred to the 60-day DL
May 16	Kurt Suzuki reinstated from the disabled list; Henry Rodriguez recalled from Sacramento; Cedrick	July 9	Brett Anderson sent to Arizona A's on rehab assignment
	Bowers selected from Sacramento; Justin Duch- scherer placed on the 15-day disabled list (left hip	July 11	Travis Buck sent to Arizona A's on rehab assignment
	inflammation); Josh Donaldson optioned to Sacramento; Chad Gaudin designated for assignment	July 15	Dallas Braden sent to Stockton on rehab assignment
May 18	Coco Crisp and Mark Ellis sent to Stockton on a	July 19	Ryan Sweeney placed on the 15-day disabled
May 19	rehab assignment Edwar Ramirez outrighted to Sacramento		list retroactive to July 12 (right patella tendinitis); Henry Rodriguez recalled from Sacramento; Travis
May 20	Vin Mazzaro recalled from Sacramento; Henry Ro-		Buck transferred to Sacramento on rehab
•	driguez optioned to Sacramento	July 20	Dallas Braden reinstated from the disabled list;
May 21	Coco Crisp reinstated from the disabled list;		Cedrick Bowers optioned to Sacramento; Brett
	Landon Powell optioned to Sacramento; Chad Gaudin released; Mark Ellis transferred to Sacra-	July 24	Anderson transferred to Sacramento on rehab Ben Sheets placed on the 15-day disabled list ret-
	mento on rehab		roactive to July 20 (strained right elbow); Cedrick
May 22	Mark Ellis reinstated from the disabled list; Eric Chavez placed on the 15-day disabled list retroac-	July 30	Bowers recalled from Sacramento Brett Anderson reinstated from the disabled list;
May 24	tive to May 21 (neck spasms) Brett Anderson sent to Sacramento on a rehab as-		Andrew Bailey placed on the 15-day disabled list retroactive to July 21 (right intercostal strain);
May 26	signment Coco Crisp placed on the 15-day disabled list retro-		Travis Buck reinstated from the 60-day disabled list and optioned to Sacramento; Ryan Sweeney
iviay 20	active to May 23 (strained right intercostal muscle); Landon Powell recalled from Sacramento	July 31	transferred to the 60-day disabled list Boof Bonser selected from Sacramento; Cedrick
May 29	Brett Anderson reinstated from the disabled list; Cedrick Bowers optioned to Sacramento	July 31	Bowers optioned to Sacramento; Ben Sheets transferred to the 60-day disabled list

August 3	Jeff Larish claimed off waivers from Detroit and optioned to Sacramento; Adam Heether designated for assignment	Oct. 12 Oct. 30	Jeremy Hermida outrighted to Sacramento John Meloan reinstated from the disabled list; Gabe Gross, Jeff Larish, John Meloan and Justin
August 5 August 8	Adam Heether outrighted to Sacramento Conor Jackson sent to Arizona A's on rehab as-		Souza outrighted to Sacramento
August 9	signment Chris Carter and Jeff Larish recalled from Sacra-	Nov. 1	Justin Duchscherer and Ben Sheets reinstated from the disabled list and elected free agency
	mento; Matt Carson optioned to Sacramento; Matt Watson placed on the 15-day disabled list retroactive to August 8 (kidney stones)	Nov. 2	Justin James claimed off waivers by Milwaukee; Boof Bonser and Matt Carson outrighted to Sacra- mento
August 11 August 13	Conor Jackson transferred to Stockton on rehab	Nov. 3	Eric Chavez reinstated from the disabled list, club option not exercised and elected free agency
August 13	list retroactive to August 12 (stress fracture, right ankle); Steve Tolleson recalled from Sacramento; Conor Jackson transferred to Sacramento on re-	Nov. 4	Joey Devine, Conor Jackson, Josh Outman, Adam Rosales and, Ryan Sweeney reinstated from the disabled list
August 16	hab Conor Jackson reinstated from the disabled list;	Nov. 10	David DeJesus acquired from Kansas City for Vin Mazzaro and minor leaguer Justin Marks
	Travis Buck recalled from Sacramento; Chris Carter and Jeff Larish optioned to Sacramento	Nov. 12	Edwin Encarnacion claimed off waivers from Toronto
August 20	Conor Jackson placed on the 15-day disabled list (lower abdominal strain); Jeff Larish recalled from	Nov. 17	Trystan Magnuson and Daniel Farquhar acquired from Toronto for Rajai Davis
	Sacramento; Andrew Bailey sent to Sacramento on a rehab assignment	Nov. 19	Corey Brown, Adrian Cardenas, Sean Doolittle and Michael Taylor selected from Sacramento; Trystan
August 22	Andrew Bailey reinstated from the disabled list; Ross Wolf optioned to Sacramento; Matt Watson		Magnuson selected from Midland
August 23	sent to Sacramento on a rehab assignment Eric Chavez sent to Arizona A's on a rehab assign-	Dec. 2	Travis Buck, Jack Cust and Edwin Encarnacion not tendered contracts
August 24	ment Matt Carson recalled from Sacramento; Travis	Dec. 13	Brandon McCarthy agreed to terms on a one-year contract
	Buck optioned to Sacramento Eric Chavez returned from rehab assignment	Dec. 14	Hideki Matsui agreed to terms on a one-year contract
August 26	Matt Watson reinstated from the disabled list and outrighted to Sacramento	Dec. 16	Josh Willingham acquired from Washington for Henry Rodriguez and Corey Brown
Sept. 1	Ross Wolf recalled from Sacramento; Justin	Dec. 17	Philip Humber claimed off waivers from Kansas City
04 0	James selected from Sacramento; Cedrick Bowers outrighted to Sacramento	Dec. 21	Rich Harden agreed to terms on a one-year contract
Sept. 6 Sept. 7	Vin Mazzaro optioned to Sacramento Jeremy Hermida selected from Sacramento	Jan. 8	Guillermo Moscoso acquired from Texas for minor
Sept. 10	Bobby Cramer selected from Sacramento; Adam Rosales transferred to the 60-day disabled list		league pitcher Ryan Kelly; Philip Humber designated for assignment
Sept. 13	Agreed to terms with free agent Aki Iwamura; Conor Jackson transferred to the 60-day disabled list	Jan. 18	Grant Balfour agreed to terms on a two-year contract through 2012 with a club option for 2013; Clayton Mortensen designated for assignment:
Sept. 14	Chris Carter, Josh Donaldson and Vin Mazzaro recalled from Sacramento; Eric Sogard selected from Sacramento; Jeff Lyman designated for as-	Jan. 19	Philip Humber claimed off waivers by the Chicago White Sox Brian Fuentes agreed to terms on a two-year
04 47	signment	3411. 10	contract through 2012 with a club option for 2013;
Sept. 17	Jeff Lyman released	Jan. 24	Steve Tolleson designated for assignment Clayton Mortensen traded to Colorado for minor
Oct. 4 Oct. 7	Aki Iwamura released Brad Kilby and Ross Wolf outrighted to Sacramen-	Jan. 28	league pitcher Ethan Hollingsworth Steve Tolleson outrighted to Sacramento
	to	I	

A'S PLAYERS WHO HAVE PITCHED											
PLAYER DATE OPPONENT SCORE DEC IP H R ER BB SO											
Frank Menechino	July 18, 2000	at Colorado	3-18	-	1.0	6	4	4	0	0	
Kevin Seitzer	May 2, 1993 at Cleveland 2-10 - 0.1 0 0 0 1									1	
Vance Law	October 2, 1991	at Kansas City	5-16	-	0.2	1	0	0	1	0	
Mark Wagner	August 20, 1984	at Detroit	1-14	-	1.2	2	0	0	1	1	
Garry Hancock	June 25, 1984	at Kansas City	0-16	-	1.1	0	0	0	0	0	
Wayne Gross	May 18, 1983										
Jeff Newman	September 14, 1977	at Kansas City #2	0-6	-	1.0	1	0	0	0	0	

FINAL STANDINGS

					LAST 10							
A.L. EAST	WON	LOST	PCT.	GB		STREAK	HOME				vs WEST	
Tampa Bay	96	66	.593	-	5-5	Won 2	49-32	47-34	42-30	26-13	21-12	7-11
New York	95	67	.586	1	3-7	Lost 2	52-29	43-38	38-34	23-13	23-13	11-7
Boston	89	73	.549	7	5-5	Won 2	46-35	43-38	37-35	15-18	24-15	13-5
Toronto	85	77	.525	11	8-2	Won 1	45-33	40-44	39-33	22-19	17-14	7-11
Baltimore	66	96	.407	30	5-5	Lost 1	37-44	29-52	24-48	17-20	18-17	7-11
					LAST 10							
A.L. CENTRAL	WON	LOST	PCT.	GB	GAMES	STREAK	HOME	ROAD	vs EAST	vs CENT	vs WEST	vs N.L.
Minnesota	94	68	.580	-	2-8	Lost 1	53-28	41-40	15-21	47-25	24-12	8-10
Chicago	88	74	.543	6	8-2	Won 2	45-36	43-38	17-18	32-40	24-13	15-3
Detroit	81	81	.500	13	4-6	Won 1	52-29	29-52	17-22	38-34	15-18	11-7
Cleveland	69	93	.426	25	7-3	Lost 2	38-43	31-50	17-24	34-38	13-18	5-13
Kansas City	67	95	.414	27	4-6	Lost 2	38-43	29-52	17-18	29-43	13-24	8-10
					LAST 10							
A.L. WEST	WON	LOST	PCT.	GB		STREAK	HOME	ROAD	vs FAST	vs CENT	vs WEST	vs N.L.
Texas	90	72	.556		6-4	Lost 1	51-30	39-42	19-25	25-18	32-25	14-4
Oakland	81	81	.500	9	4-6	Won 4	47-34	34-47	20-25	23-19	30-27	8-10
Los Angeles	80	82	.494	10	5-5	Won 1	43-38	37-44	15-27	19-26	35-22	11-7
Seattle	61	101	.377	29	3-7	Lost 5	35-46	26-55	17-26	18-26	17-40	9-9
					. AOT 40							
NIL FACT	WON	LOCT	PCT.	OD	LAST 10	CTDEAK	поме	DOAD	FACT	OENT	··· WECT	4.1
N.L. EAST	WON 97	LOST 65	.599	GB	6-4	STREAK Lost 1	HOME 54-30	43-35	44-28	21-19	vs WEST 22-10	10-8
Philadelphia Atlanta	91 91	71	.562	6	5-5	Won 1	56-25	35-46	38-34	25-16	19-15	9-6
Florida	80	82	.494	17	3-3 4-6	Won 2	41-40	39-42	37-35	20-20	16-19	9-0 7-8
New York	79	83	.488	18	5-5	Lost 1	47-34	32-42	31-41	21-19	14-18	13-5
Washington	69	93	.426	28	5-5	Won 1	41-40	28-53	30-42	19-20	15-18	5-13
vvasilington	03	33	.420	20	3-3	VVOII	41-40	20-00	30-42	13-20	13-10	3-13
					LAST 10							
N.L. CENTRAL	WON	LOST	PCT.	GB		STREAK	HOME				vs WEST	
Cincinnati	91	71	.562	-	5-5	Won 2	49-32	42-39	17-15	49-30	17-19	8-7
St. Louis	86	76	.531	5	8-2	Won 5	52-29	34-47	18-15	39-39	20-16	9-6
Milwaukee	77	85	.475	14	6-4	Lost 2	40-41	37-44	16-18	37-40	15-21	9-6
Houston	76	86	.469	15	3-7	Won 1	42-39	34-47	15-19	45-33	13-22	3-12
Chicago	75 57	87	.463	16	6-4	Lost 1	35-46	40-41	17-14	34-45	16-18	8-10
Pittsburgh	57	105	.352	34	4-6	Lost 2	40-41	17-64	11-25	31-48	13-19	2-13
					LAST 10							
N.L. WEST	WON	LOST	PCT.	GB	GAMES	STREAK	HOME	ROAD	vs EAST	vs CENT	vs WEST	
San Francisco	92	70	.568	-	7-3	Won 1	49-32	43-38	19-14	28-14	38-34	7-8
San Diego	90	72	.556	2	5-5	Lost 1	45-36	45-36	16-18	27-14	38-34	9-6
Colorado	83	79	.512	9	1-9	Lost 8	52-29	31-50	16-18	21-20	37-35	9-6
Los Angeles	80	82	.494	12	7-3	Won 2	45-36	35-46	13-20	23-19	40-32	4-11
Arizona	65	97	.401	27	4-6	Lost 2	40-41	25-56	16-16	16-27	27-45	6-9
A.L. WILD CARD	W	/ON	LOST	PCT	GE	8 N.L.	WILD CA	RD	WON	LOST	PCT.	GB
New York		95	67	.586		- <u>Atlar</u>			91	71	.562	-
Boston		89	73	.549			Diego		90	72	.556	1
Chicago		88	74	.543					86	76	.531	5
Toronto		85	77	.525	10) Colo	rado		83	79	.512	8
Oakland		81	81	.500		flori	da		80	82	.494	11
Detroit		81	81	.500	14	4 Los	Angeles		80	82	.494	11
							•					

POSTSEASON RESULTS

AMERICAN LEAGUE DIVISION SERIES

Texas defeated Tampa Bay, 3 games to 2 New York defeated Minnesota, 3 games to 0

AMERICAN LEAGUE CHAMPIONSHIP SERIES

Texas defeated New York, 4 games to 2

NATIONAL LEAGUE DIVISION SERIES

San Francisco defeated Atlanta, 3 games to 1 Philadelphia defeated Los Angeles, 3 games to 0

NATIONAL LEAGUE CHAMPIONSHIP SERIES San Francisco defeated Philadelphia, 4 games to 2

WORLD SERIES

San Francisco defeated Texas, 4 games to 1

AL TEAM LEADERS

CLUB BATTING

OLOD DAI I	1110																				
																			GI		
CLUB	AVG	G	AB	R	Н	TB	2B	3B	HR	RBI	SH	SF	HP	BB	IBB	SO	SB	CS	DP	SLG	OBP
Texas	.276	162	5635	787	1556	2360	268	25	162	740	53	54	45	511	37	986	123	48	129	.419	.338
Kansas City	.274	162	5604	676	1534	2238	279	31	121	640	45	53	35	471	25	905	115	50	152	.399	.331
Minnesota	.273	162	5568	781	1521	2347	318	41	142	749	38	53	39	559	45	967	68	28	159	.422	.341
Detroit	.268	162	5643	751	1515	2343	308	32	152	717	41	41	41	546	50	1147	69	30	118	.415	.335
Boston	.268	162	5646	818	1511	2546	358	22	211	782	29	46	47	587	43	1140	68	17	130	.451	.339
Chicago	.268	162	5484	752	1467	2303	263	21	177	710	50	38	79	467	23	922	160	74	148	.420	.332
New York	.267	162	5567	859	1485	2427	275	32	201	823	33	44	73	662	36	1136	103	30	124	.436	.350
Baltimore	.259	162	5554	613	1440	2145	264	21	133	577	31	45	54	424	32	1056	76	34	154	.386	.316
Oakland	.256	162	5448	663	1396	2059	276	30	109	619	43	51	47	527	16	1061	156	38	129	.378	.324
Los Angeles	.248	162	5488	681	1363	2142	276	19	155	656	42	37	52	466	28	1070	104	52	125	.390	.311
Toronto	.248	162	5495	755	1364	2496	319	21	257	732	16	34	55	471	25	1164	58	20	114	.454	.312
Cleveland	.248	162	5487	646	1362	2076	290	20	128	601	36	33	64	545	34	1184	91	33	118	.378	.322
Tampa Bay	.247	162	5439	802	1343	2192	295	37	160	769	39	57	57	672	30	1292	172	47	92	.403	.333
Seattle	.236	162	5409	513	1274	1836	227	16	101	485	42	40	39	459	33	1184	142	39	110	.339	.298
Totals	.260		77467		20131		4016		2209		538		727		457		1505	•	1802		.327
		1134		10097	7 :	31510		368		9600		626		7367		15214		540		.407	

CLUB PITCHING

CLUB	W	L	ERA	G	CGS	OHS	SV	IP	Н	R	ER	HR	НВ	BB	IBB	SO	WP	BK	AVG
Oakland	81	81	3.56	162	7	17	38	1431.2	1315	626	566	153	38	512	29	1070	42	8	.245
Tampa Bay	96	66	3.78	162	6	12	51	1453.2	1347	649	611	175	46	478	34	1189	60	9	.244
Seattle	61	101	3.93	162	11	10	38	1438.0	1402	698	628	157	40	452	33	973	73	11	.255
Texas	90	72	3.93	162	7	8	46	1455.1	1355	687	636	162	63	551	24	1181	56	4	.246
Minnesota	94	68	3.95	162	9	13	40	1452.2	1493	671	638	155	47	383	19	1048	41	4	.266
Los Angeles	80	82	4.04	162	10	9	39	1449.1	1422	702	651	148	46	565	33	1130	80	6	.256
New York	95	67	4.06	162	3	8	39	1442.1	1349	693	651	179	62	540	37	1154	69	6	.249
Chicago	88	74	4.09	162	6	11	43	1446.1	1471	704	658	136	34	490	41	1149	59	9	.264
Boston	89	73	4.20	162	3	9	44	1456.2	1402	744	679	152	53	580	30	1207	58	3	.253
Toronto	85	77	4.22	162	5	11	45	1440.2	1407	728	676	150	60	539	35	1184	69	3	.255
Cleveland	69	93	4.30	162	10	4	34	1433.0	1477	752	684	147	66	572	36	967	54	3	.269
Detroit	81	81	4.30	162	6	5	32	1444.1	1445	743	690	142	65	537	29	1056	75	9	.262
Baltimore	66	96	4.59	162	3	7	35	1436.1	1508	785	733	186	59	520	45	1007	45	5	.270
Kansas City	67	95	4.97	162	7	3	44	1436.2	1553	845	794	176	47	551	28	1035	55	7	.276
Totals	1142	1126	4.14	1134	93	127	568	20217.0	19946	10027	9295	2218	726	7270	453	15350	836	87	.258

CLUB FIELDING

CLUB	PCT	G	PO	Α	E	TC	DP	TP	PB
New York	.988	162	4327	1522	69	5918	161	1	12
Minnesota	.987	162	4358	1710	78	6146	150	0	8
Tampa Bay	.986	162	4361	1499	85	5945	134	0	9
Toronto	.985	162	4322	1691	92	6105	172	0	10
Oakland	.984	162	4295	1704	99	6098	147	0	8
Chicago	.983	162	4339	1663	103	6105	158	0	4
Baltimore	.982	162	4309	1582	105	5996	141	0	3
Texas	.982	162	4366	1499	105	5970	133	0	8
Cleveland	.982	162	4299	1814	110	6223	179	0	11
Detroit	.982	162	4333	1668	109	6110	171	0	11
Seattle	.982	162	4314	1657	110	6081	145	1	16
Boston	.982	162	4370	1588	111	6069	132	0	14
Los Angeles	.981	162	4348	1562	113	6023	116	0	16
Kansas City	.980	162	4310	1588	121	6019	138	0	11
Totals	.983	1134	60651	22747	1410	84808	2077	2	141

AL BATTING LEADERS

BATTI	NG AVERAGE		HOM	E RUNS		RUNS	S BATTED IN		MUL	TI HIT GAMES	
.359	Hamilton,J	TEX	54	Bautista,J	TOR	126	Cabrera,M	DET	69	Suzuki,I	SEA
.328	Cabrera,M	DET	39	Konerko,P	CWS	125	Rodriguez,A	NYY	59	Cano,R	NYY
.327	Mauer.J	MIN	38	Cabrera,M	DET	124	Bautista,J	TOR	55	Young,M	TEX
.321	Beltre.A	BOS	33	Teixeira.M	NYY	115	Guerrero.V	TEX	54	Butler.B	KC
.319	,	NYY	32	,		112	,		53	,	
	Cano,R			Hamilton,J	TEX		Young,D	MIN		Hamilton,J	TEX
.318	Butler,B	KC	32	Ortiz,D	BOS	111	Konerko,P	CWS	53	Beltre,A	BOS
.315	Suzuki,I	SEA	31	Wells,V	TOR	109	Cano,R	NYY	53	Jeter,D	NYY
.312	Konerko,P	CWS	30	Rodriguez,A	NYY	108	Teixeira,M	NYY	52	Crawford,C	TB
.307	Crawford,C	TB	29	3 PLAYERS TI	ED	104	Longoria,E	TB	51	4 PLAYERS T	IED
.302	Martinez,V	BOS				102	2 PLAYERS	TIED			
RUNS			HITS			TOTA	L DACEC		ODA	ND CLAMC	
	Tablesian M	NIXA		0	054		L BASES	TOD		ND SLAMS	1/0
113	Teixeira,M	NYY	214	Suzuki,I	SEA	351	Bautista,J	TOR	3	Betancourt,Y	KC
111	Cabrera,M	DET	200	Cano,R	NYY	341	Cabrera,M	DET	3	Rodriguez,A	NYY
111	Jeter,D	NYY	189	Butler,B	KC	334	Cano,R	NYY	2	12 PLAYERS	TIED
110	Crawford,C	TB	189	Beltre,A	BOS	328	Hamilton,J	TEX			
109	Bautista,J	TOR	187	Markakis,N	BAL	326	Beltre,A	BOS			
103	Jackson,A	DET	186	Hamilton,J	TEX	320	Konerko,P	CWS			
103	Cano,R	NYY	186	Young,M	TEX	304	Wells,V	TOR			
99	Young,M	TEX	184	Crawford,C	TB	297	Crawford,C	TB			
97	Gardner,B	NYY	181	Jackson,A	DET	294	Guerrero,V	TEX			
96	2 PLAYERS TIED		180	Cabrera,M	DET	291	2 PLAYERS T	IED			
				,							
DOUB	LES		TRIP	LES		STOL	EN BASES		HITT	ING STREAKS	
49	Beltre,A	BOS	13	Crawford,C	TB	68	Pierre,J	CWS	23	Hamilton,J	TEX
46	Longoria,E	TB	10	Jackson,A	DET	50	Davis,R	OAK		4-Jun to 30-Ju	ın
46	Young,D	MIN	10	Span,D	MIN	47	Gardner,B	NYY	21	Guillen.J	KC
45	Butler,B	KC	8	Pennington,C	OAK	47	Crawford,C	TB		4-Jun to 27-Ju	ın
45	Markakis.N	BAL	7	Gardner.B	NYY	42	Upton,B	TB	20	Cabrera.M	DET
45	Cabrera,M	DET	7	Granderson,C	NYY	42	Suzuki,I	SEA		19-Jun to 16-J	
44	Wells,V	TOR	6	Maier,M	KC	42	Figgins,D	SEA	19	Brantley,M	CLE
43	Mauer,J	MIN	6	Podsednik,S	KC	34	Rios,A	CWS		30-Aug to 19-	
41	3 PLAYERS TIED	IVIIIN	5	11 PLAYERS T		32	Andrus,E	TEX	19	Cruz.N	TEX
41	3 FLATERS HED		3	II FLATERS II	IED	32 32		OAK	19	8-Jul to 31-Jul	
						32	Crisp,C	UAK		o-Jul 10 3 1-Jul	
WALK	S		ON B	ASE PERCENTA	\GE	SLUG	GING PERCEN	NTAGE	EXTF	RA BASE HITS	
110	Barton,D	OAK	.420	Cabrera.M	DET	.633	Hamilton.J	TEX	92	Bautista.J	TOR
100	Bautista,J	TOR	.411	Hamilton,J	TEX	.622	Cabrera,M	DET	84	Cabrera,M	DET
93	Teixeira,M	NYY	.402	Mauer,J	MIN	.617	Bautista,J	TOR	79	Beltre.A	BOS
92	Zobrist.B	TB	.401	Choo,S	CLE	.584	Konerko,P	CWS	78	Wells,V	TOR
89	Cabrera.M	DET	.393	Barton,D	OAK	.553	Beltre.A	BOS	75	Hamilton,J	TEX
87	Pena.C	TB	.393	Konerko.P	CWS	.535	Scott.L	BAL	73	,	TB
87	,-	LAA	.388	,	KC	.534		NYY	73	Longoria,E	NYY
	Abreu,B			Butler,B			Cano,R			Cano,R	
83	Choo,S	CLE	.383	Gardner,B	NYY	.529	Ortiz,D	BOS	70	Konerko,P	CWS
82	Ortiz,D	BOS	.381	Cano,R	NYY	.515	Wells,V	TOR	69	Teixeira,M	NYY
79	Gardner,B	NYY	.378	Bautista,J	TOR	.511	Swisher,N	NYY	69	Ortiz,D	BOS
						HADE	DEST TO FAN				
OUTE	ELD ASSISTS		CTDII	KEOUTS			TE APP. PER S	0)	GAM	ES PLAYED	
14	Choo,S	CLE	170	Jackson,A	DET	15.6	Pierre,J	CWS	162	Suzuki,I	SEA
	,			,	TB	14.3	,			,	
12	Young,D	MIN	164	Upton,B			Callaspo,A	LAA	161	Bautista,J	TOR
12	Jones,A	BAL	158	Pena,C	TB	12.9	Pierzynski,A	CWS	161	Figgins,D	SEA
12	Gardner,B	NYY	145	Ortiz,D	BOS	11.1	Suzuki,K	OAK	160	Markakis,N	BAL
12	Bautista,J	TOR	144	Lind,A	TOR	11.0	Mauer,J	MIN	160	Cano,R	NYY
10	Swisher,N	NYY	139	Swisher,N	NYY	10.7	Guerrero,V	TEX	160	Pierre,J	CWS
10	Bourjos,P	LAA	137	Gutierrez,F	SEA	10.3	Martinez,V	BOS	159	Barton,D	OAK
9	7 PLAYERS TIED		137	Napoli,M	LAA	9.8	Scutaro,M	BOS	158	Butler,B	KC
			134	Inge,B	DET	9.7	Izturis,C	BAL	158	Kendrick,H	LAA
			132	Abreu,B	LAA	9.5	Span,D	MIN	158	Teixeira,M	NYY
				•						- /	

AL PITCHING LEADERS

FADNI	D DUN AVEDA	05		MINO			VAZININI	INO CTDEAKO	
2.27	ED RUN AVERA Hernandez,F	GE	SEA	WINS 21	Cabathia C	NYY	WINN 9	ING STREAKS Sabathia,C	NYY
2.33	Buchholz,C		BOS	19	Sabathia,C Price.D	TB	9	3-Jun to 22-Jul	INTT
2.72	Price,D		TB	19	Lester,J	BOS	8	Hunter.R	TEX
2.72	Cahill,T		OAK	18	Cahill,T	OAK	O	5-Jun to 25-Jul	ILA
3.01	Weaver,J		LAA	18	Verlander,J	DET	8	Lester,J	BOS
3.18	Sabathia,C		NYY	18	Hughes,P	NYY	O	28-Apr to 16-Jun	ВОЗ
3.19	Lee,C		TEX	17	Buchholz,C	BOS	8	Liriano.F	MIN
3.23	Gonzalez,G		OAK	17	Santana,E	LAA	U	16-Jul to 14-Sep	IVIIIN
3.25	Lester.J		BOS	17	Pavano.C	MIN	8	Pavano.C	MIN
3.35	Wilson,C		TEX	15	5 PLAYERS TIED		Ŭ	9-Jun to 27-Jul	
SAVES			TD		STARTED			PLETE GAMES	TEV
45	Soriano,R		TB	34	Weaver,J	LAA	7	Lee,C	TEX
43	Soria,J		KC	34	Hernandez,F	SEA	7	Pavano,C	MIN
40	Feliz,N		TEX	34 33	Sabathia,C	NYY	6 5	Hernandez,F	SEA
37	Papelbon,J		BOS	33	10 PLAYERS TIED		5 4	Braden,D	OAK
37	Gregg,K		TOR				4	Verlander,J	DET
33	Rivera,M		NYY				4	Carmona,F	CLE
31 27	Aardsma,D		SEA				3	Santana,E	LAA
26	Jenks,R Valverde,J		CWS DET				3	6 PLAYERS TIED	
25	Bailey,A		OAK						
	Danoy,rt		0,						
GAMES					S PITCHED			KEOUTS	
85	Choate,R		TB	249.2	Hernandez,F	SEA	233	Weaver,J	LAA
75	Breslow,C		OAK	237.2	Sabathia,C	NYY	232	Hernandez,F	SEA
74	Coke,P		DET	224.1	Verlander,J	DET	225	Lester,J	BOS
74	Guerrier,M		MIN	224.1	Weaver,J	LAA	219	Verlander,J	DET
73	Chamberlai,J		NYY	222.2	Santana,E	LAA	201	Liriano,F	MIN
73	Bard,D		BOS	221.0	Pavano,C	MIN	197	Sabathia,C	NYY
72	O'Day,D		TEX	220.0	Greinke,Z	KC	196	Lewis,C	TEX
72	Rodney,F		LAA	215.0	Lackey,J	BOS	188	Price,D	TB
71	Crain,J		MIN	213.0	Danks,J	CWS	187	Shields,J	TB
70	5 PLAYERS T	IED		212.1	Lee,C	TEX	185	Lee,C	TEX
WINNII	NG PERCENTAG	GE		SHUTO	OUTS		OPP.	BATTING AVERAGE A	GAINST
.765	Hunter,R	TEX	(13-4)	2	Braden,D	OAK	.212	Hernandez,F	SEA
.760	Price,D	TB	(19-6)	2	Pavano,C	MIN	.217	Wilson,C	TEX
.750	Sabathia,C	NYY	(21-7)	1	19 PLAYERS TIED		.220	Cahill,T	OAK
.708	Buchholz,C	BOS	(17-7)				.220	Lester,J	BOS
.692	Cahill,T	OAK	(18-8)				.221	Price,D	TB
.692	Hughes,P	NYY	(18-8)				.222	Weaver,J	LAA
.684	Slowey,K	MIN	(13-6)				.226	Buchholz,C	BOS
.682	Cecil,B	TOR	(15-7)				.227	Lewis,C	TEX
.679	Lester,J	BOS	(19-9)				.228	Verlander,J	DET
.667	2 PLAYERS T	IED					.229	Gonzalez,G	OAK
LOSSE	:S			HOME	RUNS ALLOWED		FEWE	ST WALKS PER 9 IP	
16	Millwood,K		BAL	34	Shields,J	TB	0.8	Lee,C	TEX
15	Kazmir,S		LAA	32	Vazguez,J	NYY	1.5	Pavano,C	MIN
15	Shields,J		TB	30	Millwood,K	BAL	1.7	Fister,D	SEA
15	Burnett,A		NYY	28	Garza,M	TB	2.0	Marcum,S	TOR
14	Fister,D		SEA	27	Santana,E	LAA	2.0	Braden,D	OAK
14	Braden,D		OAK	26	Bergesen,B	BAL	2.1	Buehrle,M	CWS
14	Guthrie,J		BAL	25	8 PLAYERS TIED		2.1	Porcello,R	DET
14	Greinke,Z		KC				2.1	Guthrie,J	BAL
14	Carmona,F		CLE				2.2	Weaver,J	LAA
13	5 PLAYERS T	IED					2.3	Greinke,Z	KC

SPRING TRAINING STATISTICS AND RESULTS

FINAL BATTING STATISTICS

BATTERS	AVG	G	AB	R	Н	2B	3B	HR	RBI	ВВ	SO
Affronti	1.000	1	1	0	1	0	0	0	0	0	0
Barton	.265	21	49	11	13	6	0	1	7	22	12
Brown	.250	12	24	5	6	2	0	0	2	2	7
Buck	.265	23	49	12	13	3	1	4	8	5	14
Cardenas	.381	13	21	5	8	0	0	0	4	2	1
Carson	.158	16	19	2	3	1	0	1	2	2	7
Carter	.160	17	25	3	4	2	0	1	2	2	10
Chavez	.234	16	47	4	11	0	1	2	5	2	5
Chen	.000	2	1	0	0	0	0	0	0	0	0
Crisp	.432	12	37	8	16	4	0	2	8	3	3
Crumbliss	.000	1	1	0	0	0	0	0	0	0	0
Cust	.216	19	51	4	11	5	0	1	3	9	20
Davis	.217	18	69	8	15	4	1	0	6	3	10
Donaldson	.333	9	9	2	3	1	0	1	5	2	1
Ellis	.315	19	54	6	17	3	0	0	8	5	7
Fox	.151	25	53	6	8	0	0	3	9	4	12
Galarraga	.500	1	2	0	1	0	0	0	1	0	0
Green	.000	3	2	0	0	0	0	0	0	0	1
Gross	.278	24	54	11	15	2	1	0	12	8	12
G. Hernand	ez	1	0	0	0	0	0	0	0	0	0
Kleen	.000	1	1	0	0	0	0	0	0	0	1
Kouzmanof	f .288	21	66	8	19	8	0	3	16	2	3
McPherson	.200	8	10	4	2	0	0	1	1	3	4
Patterson	.284	27	67	9	19	4	2	0	8	9	11
Pennington	.302	21	53	12	16	1	2	0	5	12	5
Peterson	1.000	1	1	0	1	0	0	0	1	0	0
Petit (Oak)	.545	8	11	1	6	1	1	0	2	4	2
Powell	.162	20	37	1	6	1	0	0	5	3	14
Recker	.333	10	12	2	4	0	0	2	4	3	3
Rosales	.281	23	57	11	16	2	0	2	6	6	8
Sogard	.273	18	22	6	6	2	1	0	6	5	4
Stassi	.333	3	3	1	1	0	0	1	1	0	1
Sulentic		1	0	0	0	0	0	0	0	0	0
Suzuki	.208	19	53	7	11	3	0	3	10	3	6
Sweeney	.313	21	64	10	20	6	0	0	6	5	8
Taylor	.189	19	37	5	7	0	0	1	4	0	8
Tolleson	.174	18	23	2	4	0	0	0	4	1	2
Weeks	.286	7	7	4	2	1	1	0	1	1	2
Whitney	.250	5	4	1	1	0	0	0	0	2	2
Team	.259	32	1106	171	286	62	11	29	162	131	216
Opponent	.298	32	1126	201	335	79	7	29	185	123	209

FINAL PITCHING STATISTICS

PITCHERS	W	L	ERA	G (GS	ΙP	Н	R	ER	BB	SO
Anderson	0	1	4.42	5	5	18.1	18	9	9	6	16
Bailey	1	1	1.42	7	0	6.1	6	1	1	1	6
Benacka	0	0	0.00	1	0	1.0	1	0	0	1	1
Blevins	0	0	4.63	9	0	11.2	9	6	6	3	9
Bowers	1	0	1.50	5	0	6.0	6	1	1	4	5
Braden	0	1	5.91	5	5	21.1	30	15	14	4	12
Breslow	0	0	1.50	7	0	6.0	5	1	1	4	3
Cahill	1	1	5.95	6	4	19.2	22	13	13	5	16
Capra	0	1	6.75	1	0	2.2	5	2	2	0	2
Cassevah (Oa	k)0	0	4.50	2	0	2.0	2	1	1	0	2
De Los Santos	0	0	43.20	3	0	1.2	9	12	8	5	1
Demel	0	1	10.38	5	0	4.1	12	6	5	3	4
DiNardo	0	1	13.50	4	0	6.0	13	11	9	4	5
Duchscherer	2	0	5.54	3	3	13.0	16	11	8	3	8
Figueroa	0	0	0.00	3	0	4.0	4	0	0	3	3
Friend	0	0	0.00	1	0	1.0	1	0	0	0	1
Gaudin (Tot)	0	3	7.94	6	2	11.1	19	11	10	5	5
Gaudin (Oak)	0	0	4.50	2	0	2.0	3	1	1	0	0
Gonzalez	1	2	2.96	6	5	24.1	14	8	8	13	25

PITCHERS	W	L	ERA	G	GS	IP	Н	R	ER	BB	SO
F. Hernandez	0	0	3.38	9	0	10.2	9	4	4	4	5
Hornbeck	0	0	2.08	2	0	4.1	4	2	1	3	4
Hunton	0	0	0.00	1	0	1.0	0	0	0	2	1
Jennings	1	2	10.45	5	2	10.1	18	12	12	7	9
Kilby	1	1	6.75	10	0	10.2	11	8	8	9	5
Lansford	0	0	0.00	1	0	0.2	0	0	0	0	0
Leon	0	0	0.00	2	0	3.0	2	0	0	0	3
Mazzaro	1	0	6.28	5	2	14.1	15	11	10	8	5
McBeth	1	0	5.06	5	0	5.1	5	3	3	1	3
Meloan	0	0	10.80	2	0	1.2	4	3	2	0	1
Mortensen	0	0	13.50	3	1	6.0	10	9	9	3	2
Ramirez (Tot)	0	0	3.86	5	0	7.0	8	3	3	2	8
Ramirez (Oak)	0	0	3.18	4	0	5.2	5	2	2	2	5
Ray	0	0	0.00	1	0	1.0	1	0	0	0	0
Rodriguez	0	0	4.82	9	0	9.1	9	5	5	8	11
Ross	1	0	2.79	5	0	9.2	11	7	3	2	12
Sheets	1	3	11.20	5	5	13.2	23	20	17	10	10
Souza	0	1	15.75	4	0	4.0	10	7	7	2	6
Vaughan	0	0	0.00	1	0	0.1	0	0	0	0	0
Wright	0	0	3.60	2	0	5.0	5	2	2	0	2
Wuertz	0	1	4.50	2	0	2.0	3	1	1	1	1
Ziegler	0	0	5.59	10	0	9.2	14	7	6	2	5
Team	12	17	5.66	32	32	279.2	335	201	176	123	209
Opponent	17	12	4.92	32	32	283.2	286	171	155	131	216

RESULTS

DATE	OPPONENT	SCORE	RECORD	WINNER	LOSER	ATTEND.
March 4	at Chicago (NL)	L, 3-9	0-1	Wells	Cahill	7,496
March 5	Milwaukee	W, 8-7	1-1	Bailey	Dillard	4,617
March 6	Los Angeles (AL)	W, 4-2	2-1	McBeth	Chick	6,469
March 7	at Los Angeles (AL)		Rain			
March 8	Chicago (NL)	L, 3-10	2-2	Dempster	Gonzalez	4,301
March 9	Texas	T, 8-8	2-2-1			2,488
	at Kansas City	L, 10-11	2-3-1	Colon	Demel	2,247
March 10	Chicago (AL)	L, 5-9	2-4-1	Hudson	Sheets	3,428
March 11	at Milwaukee	W, 7-3	3-4-1	Jennings	Rivas	4,015
March 12	at Arizona	L, 1-10	3-5-1	Anderson	Kennedy	4,819
March 13	San Diego	W, 10-9 (10) 4-5-1	Bowers	Webb	5,495
	at San Francisco	W, 8-7	5-5-1	Gonzalez	Cain	12,000
March 14	Kansas City	W, 10-3	6-5-1	Cahill	Davies	5,705
March 15	at Cincinnati	L, 5-13	6-6-1	Lincoln	Sheets	4,602
March 16	OFF DAY					
March 17	San Francisco	L, 1-6	6-7-1	Affeldt	Souza	8,758*
March 18	Arizona	W, 7-3	7-7-1	Ross	Mulvey	9,038*
March 19	at Colorado	L, 4-10	7-8-1	Corpas	DiNardo	5,067
March 20	Chicago (NL)	W, 7-4	8-8-1	Sheets	Gorzelanny	7,947*
	at Cleveland	L, 4-12	8-9-1	Talbot	Jennings	4,135
March 21	Cincinnati	L, 3-4	8-10-1	Burton	Wuertz	6,332
March 22	at Seattle	W, 7-2	9-10-1	Duchscherer	Snell	7,264
March 23	OFF DAY					
March 24	Los Angeles (NL)	T, 3-3	9-10-2			7,917*
March 25	at San Francisco	L, 3-6	9-11-2	Wellemeyer	Jennings	11,620
March 26	at Texas	W, 6-3	10-11-2	Mazzaro	Harden	4,216
	at Chicago (NL)	W, 5-2	11-11-2	Kilby	Marmol	12,211
March 27	at Kansas City	L, 12-14	11-12-2	Bullington	Capra	7,436
March 28	Colorado	T, 6-6	11-12-3	•		6,194
March 29	Seattle	L, 2-3	11-13-3	Teixeira	Bailey	6,165
March 30	at Chicago (AL)	L. 0-2	11-14-3	Buehrle	Sheets	6,133
March 31	Cincinnati	L, 3-8	11-15-3	Leake	Braden	4,639
April 1	*San Francisco	W. 9-0	12-15-3	Duchscherer	Zito	24,955
April 2	*San Francisco	L, 1-2	12-16-3	Mota	Kilby	28,587
April 3	^San Francisco	L, 6-10	12-17-3	Sanchez	Gonzalez	16,014





Jim "Catfish" Hunter takes the mound in the ninth inning of his Perfect Game against Minnesota, May 8, 1968.

RECORDS

ATHLETICS YEAR-BY-YEAR

YEAR	POS.	W	L	PCT.	GA/GB	WILD CARD	MANAGER	HOME	ROAD
1901	4	74	62	.544	-9		Connie Mack	42-24	32-38
1902	***1	83	53	.610	+5		Connie Mack	56-17	27-36
1903 1904	2 5	75 81	60 70	.556 .536	-14½ -12½		Connie Mack	44-21 47-31	31-39 34-39
1904	***1	92	56	.622	+2		Connie Mack Connie Mack	50-23	42-33
1906	4	78	67	.538	-12		Connie Mack	48-23	30-44
1907	2	88	57	.607	-11/2		Connie Mack	50-20	38-37
1908	6	68	85	.444	-22		Connie Mack	46-30	22-55
1909	2	95	58	.621	-31/2		Connie Mack	49-27	46-31
1910	****1	102	48	.680	+141/2		Connie Mack	57-19	45-29
1911 1912	****1 3	101 90	50 62	.669 .592	+13½ -15		Connie Mack Connie Mack	54-20 45-32	47-30 45-30
1913	****1	96	57	.627	+61/2		Connie Mack	50-26	46-31
1914	***1	99	53	.651	+81/2		Connie Mack	51-24	48-29
1915	8	43	109	.283	-581/2		Connie Mack	20-55	23-54
1916	8	36	117	.235	-54½		Connie Mack	23-53	13-64
1917	8	55	98	.359	-441/2		Connie Mack	29-47	26-51
1918	8	52	76	.406	-24		Connie Mack	35-32	17-44
1919	8	36	104	.257	-52		Connie Mack	21-49	15-55
1920 1921	8 8	48 53	106 100	.312 .346	-50 -45		Connie Mack Connie Mack	25-50 28-47	23-56 25-53
1922	7	65	89	.422	-29		Connie Mack	38-39	27-50
1923	6	69	83	.454	-29		Connie Mack	34-41	35-42
1924	5	71	81	.467	-20		Connie Mack	36-39	35-42
1925	2	88	64	.579	-81/2		Connie Mack	51-26	37-38
1926	3	83	67	.553	-6		Connie Mack	44-27	39-40
1927	2	91	63	.591	-19		Connie Mack	50-27	41-36
1928 1929	2 ****1	98 104	55 46	.641 .693	-2½ +18		Connie Mack	52-25 57-16	46-30 47-30
1930	****1	104	52	.662	+10		Connie Mack Connie Mack	58-18	44-34
1931	***1	107	45	.704	+131/2		Connie Mack	60-15	47-30
1932	2	94	60	.610	-13		Connie Mack	51-26	43-34
1933	3	79	72	.523	-19½		Connie Mack	46-29	33-43
1934	5	68	82	.453	-31		Connie Mack	34-40	34-42
1935	8	58 53	91	.389	-34		Connie Mack	30-42	28-49
1936 1937	8 7	53 54	100 97	.346 .358	-49 -46½		Connie Mack Connie Mack	31-46 27-50	22-54 27-47
1938	8	53	99	.349	-40/ ₂ -46		Connie Mack	28-47	25-52
1939	7	55	97	.362	-51½		Connie Mack	28-48	27-49
1940	8	54	100	.351	-36		Connie Mack	29-42	25-58
1941	8	64	90	.416	-37		Connie Mack	36-41	28-49
1942	8	55	99	.357	-48		Connie Mack	25-51	30-48
1943	8	49	105	.318	-49		Connie Mack	27-51	22-54
1944 1945	5 8	72 52	82 98	.468 .347	-17 241/		Connie Mack	39-37 39-35	33-45 13-63
1945	8	49	105	.318	-34½ -55		Connie Mack Connie Mack	31-46	18-59
1947	5	78	76	.506	-19		Connie Mack	39-38	39-38
1948	4	84	70	.545	-121/2		Connie Mack	36-41	48-29
1949	5	81	73	.526	-16		Connie Mack	52-25	29-48
1950	8	52	102	.338	-46		Connie Mack	29-48	23-54
1951	6	70	84	.455	-28		Jimmie Dykes	38-41	32-43
1952	4	79 50	75 05	.513	-16		Jimmie Dykes	45-32	34-43
1953 1954	7 8	59 51	95 103	.383 .331	-41½ -60		Jimmie Dykes Eddie Joost	27-50 29-47	32-45 22-56
	Iphia Totals	3886	4248	.478	-00		Ludie Joost	2146-1896	1740-2352
1955	6	63	91	.409	-33		Lou Boudreau	33-43	30-48
1956	8	52	102	.338	-45		Lou Boudreau	22-55	30-47
1957	7	59	94	.386	-381/2		Boudreau (36-67)/Craft (23-27)	37-40	22-54
1958	7	73	81	.474	-19		Harry Craft	43-34	30-47
1959	7	66 50	88	.429	-28		Harry Craft	37-40	29-48
1960	8	58	96	.377	-39		Bob Elliot	34-43	24-53

YEAR	POS.	W	L	PCT.	GA/GB	WILD CARD	MANAGER	HOME	ROAD
1961	9t	61	100	.379	-471/2		Joe Gordon (26-33)/Bauer (35-67)	33-47	28-53
1962	9	72	90	.444	-24		Hank Bauer	39-42	33-48
1963	8	73	89	.451	-31½		Ed Lopat	36-45	37-44
1964	10	57	105	.352	-42		Lopat (17-35)/Mel McGaha (40-70)	26-55	31-50
1965	10	59	103	.364	-43		McGaha (5-21)/Haywood Sullivan (54-8)		26-55
1966	7	74	86	.463	-23		Alvin Dark	42-39	32-47
1967	10	62	99	.385	-29½		Dark (52-69)/Luke Appling (10-30)	37-44	25-55
	City Totals	829	1224	.404			5.1.1/	452-575	377-649
1968	6	82	80	.506	-21		Bob Kennedy	44-38	38-42
1969	2	88	74	.543	-9		Hank Bauer (80-69)/McNamara (8-5		39-42
1970	2 **1	89	73	.549	-9		John McNamara	49-32	40-41
1971	****1	101	60	.627	+16		Dick Williams	46-35	55-25
1972 1973	****1	93 94	62 68	.600 .580	+5½ +6		Dick Williams Dick Williams	48-29 50-31	45-33 44-37
1973	****1	90	72	.556	+6 +5		Alvin Dark	49-32	41-40
1974	**1	98	64	.605	+5		Alvin Dark	54-27	44-37
1975	2	87	74	.540	-2½		Chuck Tanner	51-30	36-44
1977	7	63	98	.391	-381/2		Jack McKeon (26-27)/Winkles (37-7		28-52
1978	6	69	93	.426	-23		Bobby Winkles (24-15)/McKeon (45-7)		31-51
1979	7	54	108	.333	-34		Jim Marshall	31-50	23-58
1980	2	83	79	.512	-14		Billy Martin	46-35	37-44
1981	**1	64	45	.587	+5		Billy Martin	35-21	29-24
1982	5	68	94	.420	-25		Billy Martin	36-45	32-49
1983	4	74	88	.457	-25		Steve Boros	42-39	32-49
1984	4	77	85	.475	-7		Boros (20-24)/Moore (57-61)	44-37	33-48
1985	4	77	85	.475	-14		Jackie Moore	43-36	34-49
1986	3t	76	86	.469	-16		Moore (29-44)/Jeff Newman (2-8)/	47-36	29-50
							Tony La Russa (45-34)		
1987	3	81	81	.500	-4		Tony La Russa	42-39	39-42
1988	***1	104	58	.642	+13		Tony La Russa	54-27	50-31
1989	****1	99	63	.611	+7		Tony La Russa	54-27	45-36
1990	***1	103	59	.636	+9		Tony La Russa	51-30	52-29
1991	4	84	78	.519	-11		Tony La Russa	47-34	37-44
1992	**1	96	66	.593	+6		Tony La Russa	51-30	45-36
1993	7	68	94	.420	-26		Tony La Russa	38-43	30-51
1994	2	51	63	.447	-1	7// (40)	Tony La Russa	24-32	27-31
1995	4	67	77	.465	-11½	7th (-12)	Tony La Russa	38-34	29-43
1996	3	78	84	.481	-12	t6th (-10)	Art Howe	40-411	38-43
1997	4 4	65 74	97	.401	-25	11th (-31)	Art Howe	35-46	30-51
1998	-		88	.457	-14	7th (-18)	Art Howe	39-42	35-46
1999 2000	2 **1	87 91	75 70	.537 .565	-8 +½	2nd (-7)	Art Howe Art Howe	52-29 47-34	35-46 44-36
2000	*2	102	60	.630	-14	n/a 1ot (+17)	Art Howe	53-28	49-32
2001	**1	102	59	.636	-14 +4	1st (+17) n/a	Art Howe	54-27	49-32
2002	**1	96	66	.593	+3	n/a	Ken Macha	57-24	39-42
2003	2	91	71	.562	-1	2nd (-7)	Ken Macha	52-29	39-42
2004	2	88	74	.543	-1 -7	3rd (-7)	Ken Macha	45-36	43-38
2005	**1	93	69	.574	+4	n/a	Ken Macha	49-32	44-37
2007	3	76	86	.469	-18	6th (-18)	Bob Geren	40-41	36-45
2007	3	75	86	.466	-24½	7th (-19½)	Bob Geren	43-38 ²	32-48
2009	4	75	87	.463	-22	t7th (-20)	Bob Geren	40-41	35-46
2010	2	81	81	.500	-9	t5 (-14)	Bob Geren	47-34	34-47
Oakland		3555	3280	.520		(/		29-1491	1626-1789
	s Totals	8270	8752	.486				27-3962	3743-4790

^{*} American League Wild Card Champions (1 time)

^{**} American League Western Division Champions (14 times)

^{***} American League Champions (15 times: Oakland 6 times, Philadelphia 9 times)

World Champions (9 times: Oakland 4 times, Philadelphia 5 times)

¹ includes 2-4 record at Las Vegas

² includes 1-1 record at Tokyo

ATHLETICS VS. THE AMERICAN LEAGUE

YEAR	BAL	BOS	CAL	СНІ	CLE	DET	MIL	MIN	NY	STL	WAS	TOTAL
1901	8-12	10-10		8-12	14-6	9-7	14-6				11-9	74-62
1902	13-6	11-9		10-10	12-8	16-4				9-10	12-6	83-53
1903		6-13		14-6	11-9	9-11			8-10	11-8	16-3	75-60
1904		9-13		14-8	10-11	12-10			9-12	11-10	16-6	81-70
1905		15-7		12-9	15-7	13-9			11-8	15-7	11-9	92-56
1906		14-8		9-12	10-12	13-6			8-13	9-11	15-5	78-67
1907		14-8		12-10	14-8	8-11			9-10	14-6	17-4	88-57
1908		12-10		9-13	6-16	8-14			14-8	8-13	11-11	68-85
1909		11-10		10-12	13-9	14-8			14-8	14-8	19-3	95-58
1910		18-4		14-8	14-7	13-9			12-9	17-5	14-6	102-48
1911		13-9		11-9	17-5	10-12			15-6	20-2	15-7	101-50
1912		7-15		10-12	14-8	13-9			17-5	16-6	13-7	90-62
1913		11-11		11-11	13-9	15-7			17-5	15-6	14-8	96-57
1914		9-12		17-5	19-3	12-9			14-8	15-7	13-9	99-53
1915		5-17		3-19	7-15	5-17			9-11	6-16	8-14	43-109
1916		6-16		4-18	4-18	4-18			7-15	5-17	6-15	36-117
1917		3-18		7-15	6-16	10-12			7-15	11-11	11-11	55-98
1918		6-13		10-11	7-13	11-9			4-8	8-10	6-12	52-76
1919		6-14		3-17	4-16 6-16	6-14			2-18	7-13	8-12	36-104
1920 1921		9-13 10-12		6-16 8-14	6-16 7-15	10-12 7-14			3-19 5-17	8-14 5-17	6-16 11-11	48-106 53-100
1921		12-10		10-12	11-11	6-16			5-17 5-17	9-13	12-10	65-89
1922		7-13		12-12	10-12	10-12			5-17 6-16	9-13 9-13	15-7	69-83
1924		10-12		11-11	11-11	11-11			8-12	13-9	7-15	71-81
1925		17-5		14-8	11-11	14-8			13-9	12-10	7-13	88-64
1926		14-8		15-6	8-14	11-11			13-9	15-7	7-13	83-67
1927		16-6		14-8	12-10	13-9			8-14	16-6	12-10	91-63
1928		18-3		16-6	16-6	14-8			6-16	16-6	12-10	98-55
1929		18-4		13-9	14-7	18-4			14-8	11-10	16-4	104-46
1930		18-4		16-6	15-7	15-7			12-10	16-6	10-12	102-52
1931		16-4		19-3	18-4	18-4			11-11	14-8	11-11	107-45
1932		18-4		15-7	12-10	15-7			8-14	16-6	10-12	94-60
1933		8-14		10-12	16-6	11-11			9-12	14-6	11-11	79-72
1934		9-12		13-9	9-13	10-12			7-15	9-12	11-9	68-82
1935		6-16		10-12	10-12	5-14			6-14	11-11	10-12	58-91
1936		9-13		7-15	9-13	5-17			6-16	11-10	6-16	53-100
1937		3-17		7-15	9-13	8-14			8-14	11-11	8-13	54-97
1938		8-14		10-12	4-18	8-14			5-16	12-9	6-16	53-99
1939		4-18		11-11	4-18	11-11			4-18	13-9	8-12	55-97
1940 1941		4-18 6-16		6-16 12-10	8-14	11-11			9-13 8-14	8-14	8-14	54-100 64-90
1941		8-14		10-12	7-15 6-16	9-13 9-13			6-14 6-16	11-11 6-16	11-11 10-12	55-99
1942		11-11		4-18	6-16	9-13			6-16	8-14	5-17	49-105
1944		11-11		13-9	10-12	11-11			9-13	9-13	9-13	72-82
1945		8-14		10-12	6-12	7-15			6-16	10-12	5-17	52-98
1946		5-17		10-12	7-15	5-17			6-16	10-12	6-16	49-105
1947		12-10		11-11	11-11	11-11			9-13	13-9	11-11	78-76
1948		10-12		16-6	6-16	10-12			10-12	18-4	14-8	84-70
1949		8-14		16-6	13-9	8-14			8-14	12-10	16-6	81-73
1950		3-19		11-11	5-17	5-17			7-15	8-14	13-9	52-102
1951		7-15		13-9	6-16	9-13			9-13	14-8	12-10	70-84
1952		10-12		11-11	9-13	17-5			9-13	14-8	9-13	79-75
1953		7-15		12-10	3-19	11-11			5-17	13-9	8-14	59-95
1954	12-10	7-15		5-17	4-18	9-13			4-18		10-12	51-103
1955	12-10	8-14		8-14	5-17	10-12			7-15		13-9	63-91
1956	7-15	10-12		8-14	5-17	6-16			4-18		12-10	52-102
1957	5-16	6-16		8-14	11-11	14-8			3-19		12-10	59-94
1958 1959	10-12 14-8	10-12 11-11		10-12	12-10	10-12			9-13 5-17		12-10	73-81
1959	9-13	9-13		10-12 7-15	7-15 7-15	7-15 12-10			5-17 7-15		12-10 7-15	66-88 58-96
1000	5 10	5 10		, 10	1 10	12-10			, 10		, 10	00-00

YEAR	BAL	BOS	СНІ	CLE	DET	KC	LAA	MIL	MIN	NYY	SEA	SEAP	ТВ	TEX	TOR	WAS TOT.
1961	5-13	8-10	4-14	9-8	6-12		9-9		7-11	4-14						9-9 61-100
1962	8-10	8-10	9-9	7-11	6-12		6-12		8-10	5-13						15-3 72-90
1963	9-9	11-7	6-12	7-11	5-13		10-8		9-9	6-12						10-8 73-89
1964	5-13	6-12	2-16	8-10	7-11		6-12		9-9	6-12						8-10 57-105
1965	7-11	7-11	5-13	9-9	5-13		5-13		8-10	7-11						6-12 59-103
1966	5-11	9-9	5-13	12-6	12-6		9-9		8-10	5-13						9-9 74-86
1967	8-10	6-12	10-8	7-11	6-12		4-14		8-10	7-11						6-11 62-99
1968	9-9	10-8	8-10	12-6	5-13		13-5		10-8	8-10						7-11 82-80
1969	4-8	8-4	10-8	7-5	5-7	10-8	12-6		5-13	6-6		13-5				8-4 88-74
1970	5-7	5-7	16-2	5-7	6-6	11-7	10-8	10-8	5-13	6-6						10-2 89-73
1971	4-7	9-3	7-11	8-4	8-4	13-5	11-7	15-3	10-8	7-5						9-3 101-60
1972	6-6	3-9	8-7	10-2	8-4	11-7	10-8	8-4	9-8	9-3				11-4		93-62
1973	7-5	8-4	12-6	9-3	5-7	10-8	12-6	8-4	4-14	8-4				11-7		94-68
1974	6-6	4-8	11-7	7-5	7-5	10-8	12-6	7-5	13-5	5-7				8-10		90-72
1975	8-4	6-6	9-9	10-2	6-6	11-7	11-7	7-5	12-6	6-6				12-6		98-64
1976	8-4	8-4	9-8	8-4	6-6	9-9	12-6	7-5	7-11	6-6				7-11		87-74
1977	2-8	3-8	5-10	3-7	5-5	6-9	10-5	5-5	6-8	2-9	7-8			2-13	7-3	63-98
1978	0-11	5-5	8-7	6-4	4-6	5-10	6-9	1-9	6-9	2-8	13-2			6-9	7-4	69-93
1979	4-8	3-9	4-9	4-8	5-7	4-9	3-10	6-6	4-9	3-9	8-5			2-11	4-8	54-108
1980	5-7	3-9	7-6	6-6	6-6	7-6	10-3	5-7	7-6	4-8	8-5			7-6	8-4	83-79
1981	5-7	5-7	6-7	2-3	2-1	3-3	8-2	2-4	8-2	3-4	6-1			4-2	10-2	64-45
1982	5-7	4-8	4-9	8-4	3-9	6-7	4-9	5-7	10-3	5-7	6-7			5-8	3-9	68-94
1983	4-8	4-8	5-8	5-7	6-6	6-7	8-5	6-6	9-4	4-8	9-4			2-11	6-6	74-88
1984	6-6	5-7	7-6	5-7	3-9	8-5	6-7	8-4	5-8	4-8	8-5			8-5	4-8	77-85
1985	5-7	4-8	5-8	9-3	4-8	5-8	7-6	9-3	5-8	5-7	8-5			6-7	5-7	77-85
1986	7-5	5-7	6-7	2-10	6-6	5-8	3-10	7-5	7-6	7-5	10-3			3-10	8-4	76-86
1987	5-7	8-4	4-9	8-4	7-5	8-5	7-6	6-6	3-10	7-5	5-8			6-7	7-5	81-81
1988	8-4	9-3	8-5	8-4	8-4	5-8	9-4	9-3	8-5	6-6	9-4			8-5	9-3	104-58
1989	7-5	5-7	8-5	10-2	8-4	6-7	8-5	7-5	7-6	9-3	9-4			8-5	7-5	99-63
1990	8-4 9-3	8-4 4-8	5-8 6-7	8-4 7-5	6-6 8-4	9-4 7-6	9-4 12-1	7-5 4-8	7-6 5-8	12-0 6-6	9-4 6-7			8-5 4-9	7-5	103-59
1991 1992	9-3 6-6	4-0 7-5	6- <i>1</i> 8-5	7-5 6-6	6-6	7-6 9-4	8-5	4-0 5-7	5-0 8-5	6-6	12-1			4-9 9-4	6-6 6-6	84-78 96-66
1993	2-10	7-5 3-9	6-7	4-8	4-8	9-4 7-6	7-6	5-7 5-7	5-8	6-6	9-4			5-8	5-7	68-94
1993	2-10 5-7	3-9	3-6	0-6	4-6 4-5	3-7	6-3	1-4	5-6 5-2	5-7	9-4 4-3			7-3	5-7 5-1	51-63
1995	7-5	3-9 4-8	5-7	0-0	3-2	3- <i>1</i> 8-5	7-6	2-7	7-5	9-4	7-6			5-8	3-7	67-77
1996	4-9	5-8	7-5	6-6	8-4	7-5	7-6	5-7	7-6	3-9	8-5			7-6	4-8	78-84
1997	3-8	4-7	3-8	4-7	4-7	8-3	1-11	6-5	4-7	5-6	5-7			5-7	6-5	58-88
1998	3-8	2-9	7-4	8-3	4-7	4-7	7-5	00	7-4	3-8	5-7		5-6	6-6	5-6	66-80
1999	7-5	6-4	7-3	2-10	6-4	6-6	4-8		5-7	4-6	6-6		9-1	5-7	8-2	75-69
2000	8-4	5-5	3-6	6-6	4-6	8-4	8-5		7-5	3-6	9-4		7-2	5-7	7-3	80-63
2001	7-2	5-4	8-1	3-4	6-1	6-3	14-6		4-5	6-3	9-10		7-2	9-10	6-3	90-54
2002	5-4	3-6	7-2	5-2	6-1	8-1	11-9		6-3	4-5	8-11		8-1	13-6	3-6	87-57
2003	7-2	4-3	5-4	6-3	6-3	7-2	12-8		1-8	6-3	7-12		6-3	15-4	5-2	87-57
2004	7-0	1-8	7-2	3-6	5-4	7-2	9-10		5-2	2-7	11-8		7-2	11-9	6-3	81-63
2005	6-4	4-6	7-2	3-6	5-1	4-2	9-10		6-4	2-7	12-6		4-5	11-8	5-5	78-66
2006	4-2	7-3	3-3	6-3	4-5	5-4	8-11		4-6	6-3	17-2		6-3	9-10	6-4	85-59
2007	4-4	4-4	5-4	4-6	6-4	4-6	10-9		2-5	4-2	5-14		4-6	9-10	5-4	66-78
2008	5-0	4-6	4-5	4-5	6-3	3-6	9-10		5-5	1-5	10-9		3-6	7-12	4-6	65-78
2009	5-1	5-5	5-4	5-2	4-5	6-2	7-12		6-4	2-7	5-14		6-4	11-8	3-6	70-74
2010	7-3	5-4	5-4	6-3	3-3	6-3	8-11		3-6	1-9	13-6		4-5	9-10	3-4	73-71
Totals		59-1049		83-100		91-239		86-159		59-112				383-376		8134-8640
g	75-917	9	60-101	6 8	99-976	. 4	14-373	9	73-986	2	283-207	,	76-46	1	193-167	•

Note: Baltimore record also includes Milwaukee Brewers (1901) and St. Louis Browns (1902-53). Minnesota record includes Washington Senators (1901-60). New York record includes Baltimore Orioles (1901-02). Milwaukee record includes Seattle Pilots (1969). Texas record includes Washington Senators (1961-71).

	10 OR MORE RUNS IN AN INNING IN OAKLAND HISTORY										
Runs	Opponent	Inning		Date	Runs	Opponent	Inning	Date			
13	California	B-1	July 5,	1996	10	Seattle	B-3	June 23, 1992			
10	Milwaukee	B-4	May 9,	1972	10	at Kansas City	T-3	June 18, 2000			
10	at New York	T-5	August 29,	1989							

ATHLETICS VS. THE NATIONAL LEAGUE

YEAR	ARI	ATL	CHI	CIN	COL	FLA	HOU	LA	MIL	NYM	PHI	PIT	STL	SD	SF	WAS	TOTAL
1997					1-3			1-3						3-1	2-2		7-9
1998	2-1				1-2			1-2						2-1	2-2		8-8
1999	2-1				3-0			3-0						1-2	3-3		12-6
2000	2-1				1-2			2-1						3-0	3-3		11-7
2001	3-0				3-0			2-1						2-1	2-4		12-6
2002				3-0			3-0		3-0			3-0			4-2		16-2
2003		1-2				1-2					1-2				3-3	3-0	9-9
2004			1-2	3-0								3-0	0-3		3-3		10-8
2005		2-1								2-1	2-1				4-2	0-3	10-8
2006	0-3				1-2			3-0						1-2	3-3		8-10
2007				2-1			2-1			0-3			1-2		5-1		10-8
2008	1-2	1-2				2-1					2-1				4-2		10-8
2009	1-2				0-3			1-2						2-1	1-5		5-13
2010			1-2	0-3								3-0	1-2		3-3		8-10
Totals	11-10	4-5	2-4	8-4	10-12	3-3	5-1	13-9	3-0	2-4	5-4	9-0	2-7	14-8	42-38	3-3	136-112

Note: Washington record also includes Montreal Expos (2003).

ATHLETICS IN DIVISIONAL PLAY

	A	A.L. WES	Т	A.L	. CENTR	AL		A.L. EAS	Г	NATIO	NAL LE	AGUE
YEAR	HOME	ROAD	TOTAL	HOME	ROAD	TOTAL	HOME	ROAD	TOTAL	HOME	ROAD	TOTAL
1969	26-19	24-21	50-40				23-13	15-21	38-34			
1970	27-18	25-20	52-38				22-14	15-21	37-35			
1971	24-21	32-13	56-34				22-14	23-12	45-26			
1972	28-13	21-21	49-34				20-16	24-12	44-28			
1973	26-19	23-22	49-41				24-12	21-15	45-27			
1974	31-14	23-22	54-36				18-18	18-18	36-36			
1975	32-13	23-22	55-35				22-14	21-15	43-29			
1976	27-18	17-27	44-45				24-12	19-17	43-29			
1977	23-22	13-31	36-53				12-24	15-21	27-45			
1978	23-21	21-25	44-46				15-21	10-26	25-47			
1979	15-24	10-29	25-53				16-26	13-29	29-55			
1980	25-14	21-18	46-32				21-21	16-26	37-47			
1981	15-11	20-6	35-17				20-10	9-18	29-28			
1982	19-20	16-23	35-43				17-25	16-26	33-51			
1983	22-17	17-22	39-39				20-22	15-27	35-49			
1984	25-14	17-22	42-36				19-23	16-26	35-49			
1985	21-16	15-26	36-42				22-20	19-23	41-43			
1986	18-20	15-24	33-44				29-16	14-26	43-42			
1987	17-22	16-23	33-45				25-17	23-19	48-36			
1988	24-15	23-16	47-31				30-12	27-15	57-27			
1989	25-14	21-18	46-32				29-13	24-18	53-31			
1990	22-17	25-14	47-31				29-13	27-15	56-28			
1991	25-14	15-24	40-38				22-20	22-20	44-40			
1992	29-10	25-14	54-24				22-20	20-22	42-42			
1993	20-19	19-20	39-39				18-24	11-31	29-55			
1994	8-5	9-4	17-9	5-14	7-11	12-25	11-13	11-16	22-29			
1995	13-7	6-13	19-20	11-15	11-16	22-31	14-12	12-14	26-26			
1996	11-9	11-8	22-17	18-12	14-17	32-29	11-20	13-18	24-38			
1997	5-13	6-12	11-25	13-14	12-16	25-30	13-15	9-18	22-33	4-4	3-5	7-9
1998	9-9	9-9	18-18	16-12	14-13	30-25	10-17	8-20	18-37	4-4	4-4	8-8
1999	11-7	4-14	15-21	16-10	10-20	26-30	17-11	17-7	34-18	8-1	4-5	12-6
2000	13-6	9-10	22-16	13-17	15-10	28-27	14-9	16-11	30-20	7-2	4-5	11-7
2001	16-13	16-13	32-26	9-7	18-7	27-14	21-6	10-8	31-14	7-2	5-4	12-6
2002	19-10	13-16	32-26	19-6	13-3	32-9	8-10	15-12	23-22	8-1	8-1	16-2
2003	20-9	14-15	34-24	12-6	13-14	25-20	19-6	9-7	28-13	6-3	3-6	9-9
2004	17-12	14-15	31-27	16-8	11-8	27-16	12-7	11-13	23-20	7-2	3-6	10-8
2005	15-14	17-10	32-24	13-8	12-7	25-15	10-12	11-15	21-27	7-2	3-6	10-8
2006	16-12	18-11	34-23	14-8	8-13	22-21	15-7	14-8	29-15	4-5	4-5	8-10

	P	A.L. WES	ST	A.I	L. CENTR	RAL		A.L. EAS	ST	NATIO	ONAL LE	AGUE
YEAR	HOME	ROAD	TOTAL	HOME	ROAD	TOTAL	HOME	ROAD	TOTAL	HOME	ROAD	TOTAL
2007	12-16	12-17	24-33	14-11	7-14	21-25	9-10	12-10	21-20	5-4	5-4	10-8
2008	14-14	12-17	26-31	13-9	9-15	22-24	11-11	6-12	17-23	5-4	5-4	10-8
2009	11-18	12-16	23-34	17-8	9-9	26-17	10-8	11-15	21-23	2-7	3-6	5-13
2010	18-11	12-16	30-27	9-8	14-11	23-19	14-12	6-13	20-25	6-3	2-7	8-10
Totals	817-610		1508-1349		197-204		760-626		1404-1362		56-68	
		691-739)	228-173		425-377		644-736	6	80-44		136-112

OAKLAND A'S MONTH-BY-MONTH

Year	March	April	May	June	July	August	September	October
1968	-	8-10	13-14	17-12	15-15	16-17	13-12	-
1969	-	11-8	12-13	17-9	18-11	16-15	13-17	1-1
1970	-	8-12	17-11	17-10	15-12	13-17	18-11	1-0
1971	-	17-8	16-10	17-8	14-13	23-8	14-13	
1972	-	7-4	18-8	18-11	16-15	14-13	18-10	2-1
1973	-	9-11	15-13	18-11	17-12	20-7	15-14	-
1974	-	10-10	17-11	14-14	20-8	15-14	14-13	0-2
1975	-	12-8	16-10	20-9	18-11	15-16	17-10	
1976	-	9-8	12-17	15-13	17-11	17-12	16-11	1-2
1977	-	12-9	10-15	10-17	10-19	10-18	11-18	0-2
1978	-	16-5	11-15	11-18	17-13	7-21	7-20	0-1
1979	-	8-14	9-19	5-24	8-20	14-15	10-16	-
1980	-	12-8	13-13	7-21	19-10	14-14	16-11	2-2
1981	-	18-3	13-17	6-3	-	10-9	15-12	2-1
1982	-	11-11	12-16	10-18	11-15	14-15	9-17	1-2
1983	-	11-9	11-16	14-15	12-17	17-13	8-16	1-2
1984	-	14-10	9-17	15-14	10-18	14-14	15-12	-
1985	-	9-12	13-12	17-10	13-14	15-14	8-20	2-3
1986	-	11-10	12-16	7-22	14-12	17-11	13-13	2-2
1987	-	9-14	15-10	16-11	12-15	15-14	12-15	2-2
1988	-	16-7	19-8	13-14	16-12	20-9	19-7	1-1
1989	-	18-8	16-10	13-14	16-10	18-11	17-10	1-0
1990	-	14-5	18-9	15-12	17-14	18-9	20-8	1-2
1991	-	13-7	15-12	13-15	15-12	15-14	11-15	2-3
1992	-	14-8	13-14	18-9	15-11	19-10	15-12	2-2
1993	-	7-11	12-16	12-14	12-17	9-21	15-13	1-2
1994	-	7-17	8-19	17-9	15-11	4-7	-	
1995	-	1-4	16-12	16-12	8-20	17-12	9-16	0-1
1996	-	13-12	11-16	14-15	17-10	11-19	12-12	
1997	-	13-13	9-21	12-15	8-19	11-16	12-13	
1998	-	12-14	10-17	15-13	11-16	15-15	11-13	
1999	-	10-14	17-10	10-16	16-10	19-10	13-14	2-1
2000	-	12-13	15-13	18-7	13-14	11-16	21-7	1-0
2001	_	8-17	18-9	12-15	19-8	22-7	17-4	6-0
2002	-	15-11	10-17	21-7	15-12	24-4	18-8	-
2003	_	17-10	14-13	15-12	16-11	20-9	14-11	_
2004	_	11-12	15-11	17-10	15-12	20-8	12-16	1-2
2005	_	12-12	7-20	19-8	20-6	17-11	11-17	2-0
2006	_	12-12	12-17	18-8	14-13	21-6	15-13	1-0
2007	_	12-13	14-13	15-13	9-18	17-12	9-17	-
2008	1-1	16-11	12-15	16-10	8-17	10-20	12-12	
2009		8-11	11-18	13-15	12-14	14-15	17-10	0-4
2010	_	12-12	16-12	10-17	14-10	13-15	13-15	3-0
Totals	1-1	495-438	572-595	613-550	597-558	661-553	575-544	41-41

ATHLETICS FRANCHISE RECORDS

TEAM GENERAL	Most Players Used
Mark Carray Warr	Season
Most Games Won	Pitchers, Season
Season	Game, Extra Innings 30 (vs. Chi., Sept. 19, 1972; 15 inn.)
Home	Pitchers, Extra Innings 9 (vs. Sea., Sept. 20, 1997; 15 inn.)
Road	,
Consecutive	Fewest Players Used
Consecutive, Home 22 (July 15-August 31, 1931)	Season
Consecutive, Road	Pitchers, Season
vs. One Team	(1111)
	Length of Game
by Shutout	Most Innings
by One Run	24 (vs. Detroit, July 21, 1945)
Month	Longest Time, 9 innings . 4:15 (at Tampa Bay, May 31, 2002)
Mark Comment and	Longest Time, 5 lillings: 4.15 (at lampa bay, way 51, 2002)
Most Games Lost	Left On Base
Season	Season, Most
Home	Season, Fewest
Road64 (1916)	
Consecutive	Nine Inning Game, Most (since 1920) 17 (at Chicago,
Consecutive, Home 13 (May 27-July 6, 1920)	September 18, 1982
Consecutive, Road	17 (at St. Louis, June 12, 1949, 2nd Game)
vs. One Team 19 (five times. Last: New York, 1957)	Extra Inning Game, Most (since 1920) 21 (at Texas,
by Shutout	July 1, 1979; 15 inn.)
Fewest lost by shutout	21 (at Detroit, June 17, 1967; 19 inn.)
	Extra Inning Game, Fewest 0 (New York,
by One Run	June 22, 1929; 14 inn.)
Month	, , , , , ,
Most Games	Scoring Margin
Season	Victory
Shutout	Shutout Victory 16 (vs. Chicago, July 25, 1928)
One Run	16 (vs. Chicago, August 29, 1937)
· ,	16 (vs. Chicago, May 23, 1959)
Month	16 (vs. San Francisco, June 26, 2005)
Highest Winning Percentage	Defeat
Season	23 (vs. New York, May 24, 1936; 2-25)
Home	Shutout Defeat
` ,	Largest Deficit Overcome to Win 12 (vs. Cle., June 15, 1925)
Road	Largest Belieft Overcome to will 12 (vs. ole., balle 15, 1525)
Shutout Games	Errors
One-Run Games	Season, Most
Month	Season, Fewest
.857 (April, 1981; 18-3)	Consecutive Games, No Errors
Homestand (min. 6 games) .1.000 (August 23-29, 2004; 7-0)	Consecutive Games, No Errors 12 (June 3-13, 2002)
1.000 (September 3-10, 2001; 7-0)	Double Plays Turned
1.000 (May 4-12, 1948; 7-0)	Most, Season
1.000 (nine times, last: June 13-18, 2006; 6-0)	Game 6 (several times. Last: at Chicago, May 17, 1995)
Roadtrip (min. 6 games) 1.000 (May 9-21, 1931; 11-0)	Odine 0 (Several times. Last. at Officago, Iviay 17, 1999)
1.000 (August 19-28, 2002; 10-0)	
1.000 (April 9-16, 1981; 8-0)	TEAM BATTING
(),,	
Lowest Winning Percentage	Batting Average
Season	Highest
Home	Lowest
Road	
Shutout Games	Slugging Percentage
One-Run Games	Highest
Month	Lowest
Homestand (min. 6 games)000 (August 10-16, 1956; 0-6)	
	On-Base Percentage
.000 (July 5-11, 1937; 0-6)	Highest
.000 (September 27-October 2, 1920; 0-6)	Lowest
Road Trip (min. 6 games)000 (13 times. Most losses: 0-9,	Mark At Pata
September 22-October 1, 1995)	Most At Bats
	Season
	Game (since 1920) 84 (vs. Detroit, July 21, 1945; 24 inn.)
	Game Nine Inn. (since 1920) 52 (at Roston, May 1, 1929)

Game, Nine Inn. (since 1920) . . 52 (at Boston, May 1, 1929)

Most Runs 981 (1932) Season 981 (1932) Game 24 (vs. Detroit, May 18, 1912)	Most Extra Base Hits Season
24 (vs. Boston, May 1, 1929) Game, loss 16 (at Texas, May 5, 2000; 16-17) Game, both clubs 36 (Boston, June 29, 1950; 14-22) Inning	Most Runs Batted In Season
13 (vs. Cleveland, June 15, 1925; 8th) Consecutive innings, no runs	Most Walks 783 (1949) Season
Consecutive games, one or more runs 113 (Aug. 23, 1931 to July 8, 1932) Most Hits	Most Strikeouts 1226 (2008) Season 19 (at Seattle, June 24, 1997)
Season	Most Hit By Pitcher .88 (2001) Season
Most Singles Season	Most Sacrifice Hits 147 (1906) Game (since 1920)
Most Doubles Season	Most Sacrifice Flies Season .77 (1984) Game .3 (37 times, last: vs. Texas, August 7, 2010)
Most Triples Season 108 (1912) Game 6 (vs. Detroit, May 18, 1912)	Most Grounded Into Double Plays Season
Most Home Runs Season	York, May 12, 2006)
Season, Home 126 (2000) Season, Road 130 (1996) Season, Grand Slam 14 (2000) Season, Pinch Hit 8 (1970)	Most Stolen Bases 341 (1976) Season 341 (1976) Game (since 1920) 12 (at Minnesota, August 1, 1976)
Season, Inside The Park	TEAM PITCHING
Season, Back-To-Back	Earned Run Average
Players with 20 or More Home Runs 5 (1996, 1999, 2000, 2004)	Lowest
Players with 10 or More Home Runs	Complete Games Most
Game	Fewest
Inning	Most
3rd inning: Giambi, Young, McDonald, Canseco) 4 (vs. Tampa Bay, August 1, 1999 4th inning: Tejada, Chavez, Giambi, Jaha)	Fewest
4 (vs. Chicago, April 27, 2002	Saves Most
3rd inning: Hatteberg, Long, Pena, Menechino) Consecutive	Fewest
vs. Texas, April 15, 2006 (Chavez, Thomas, Bradley) Consecutive Games with a Home Run . 23 (July 2-27, 1996) Two consecutive games	Innings Pitched Most
Most Total Bases	Hits
Season	Most, Season
	Fewest, Season

Athletics Franchise Records, continued

Runs Allowed Most, Season 1045 (1936) Most, Game 29 (vs. Chicago, April 23, 1955) Fewest, Season 408 (1909)	Highest On-Base Percentage Career
Earned Runs Allowed Most	Season, Switch Hitter
Walks Allowed Most, Season .827 (1915) Most, Season, Intentional .78 (1968) Most, Game .18 (Detroit, May 9, 1916) Most, Game, Intentional .5 (three times, last: at California, August 27, 1966) Fewest, Season .366 (1904) Fewest, Season, Intentional .19 (1990)	Career
Strikeouts Most, Season	Most At Bats Career 7180 (Bert Campaneris, 1964-76) Season .670 (Al Simmons, 1932) Season, Rookie .611 (Dick Howser, 1961) Game .11 (Irv Hall vs. Detroit, July 21, 1945)
Home Runs Allowed Most, Season .220 (1964) Most, Game .8 (vs. New York, June 28, 1939) Most, Inning .5 (vs. Minnesota, June 9, 1966; 7th inn.) Most Grand Slams, Season .8 (1993, 1999) Fewest, Season .8 (1910) Fewest Grand Slams, Season .0 (17 times. Last: 2003)	Most Runs Career
Hit Batters 81 (1911) Most, Season 81 (1911) Most, Game (since 1920) 5 (at Detroit, August 11, 1965) Fewest, Season 9 (1931) Wild Pitches Most, Season 72 (1979) Most, Game 4 (several times. Last: vs. Ana., Sept. 24, 1998)	Career
Fewest, Season	6 (Bob Johnson vs. Chi., June 16, 1934; 2nd game, 11 inn.) 6 (Roger Cramer vs. Detroit, July 13, 1935) 6 (Joe DeMaestri at Detroit, July 8, 1955; 11 inn.)
Highest Batting Average Career	Consecutive

Most Triples	Most Total Bases
Most Triples	Career2998 (Al Simmons, 1924-32, 40-41, 44)
Career	Season
Season, Rookie	Season, Rookie
Game 3 (Bert Campaneris vs. Cle., Aug. 29, 1967; 10 inn.)	Game .16 (Jimmie Foxx at Cleveland, July 10, 1932; 18 inn.)
Game 3 (Bert Campaners vs. Cle., Aug. 29, 1907, 10 lilli.)	Gaine . 10 (Jillillie Foxx at Cleveland, July 10, 1932, 16 lilli.)
Most Home Runs	Most Extra Base Hits
Career	Career
Career, Pinch Hit	Season
5 (Jeff Burroughs, 1982-84)	Season, Rookie 81 (Mark McGwire, 1987)
5 (Terry Steinbach, 1986-96)	Game 4 (several times. Last: Matt Holliday
5 (Mark McGwire, 1986-97)	vs. Minnesota, July 20, 2009)
5 (Mike Aldrete, 1993-95)	
Career, Designated Hitter 98 (Dave Kingman, 1984-86)	Most Walks
Career, Grand Slams 9 (Jimmie Foxx, 1925-35)	Career 1227 (Rickey Henderson, 1979-84, 89-95, 98)
9 (Sam Chapman, 1938-41, 45-51)	Career, Intentional 84 (Reggie Jackson, 1967-75, 87)
9 (Gus Zernial, 1951-57)	Season
9 (Mark McGwire, 1986-97)	Season, Rookie
Career, Inside The Park 18 (Danny Murphy, 1902-13)	Season, Intentional
Career, Leadoff43 (Rickey Henderson, 1979-84, 89-95, 98)	Game 5 (several times. Last: Mark McGwire
Season, Right Hander 58 (Jimmie Foxx, 1932)	vs. Kansas City, April 26, 1997)
Season, Left Hander	Consecutive 7 (Jose Canseco, August 4-5, 1992)
Season, Switch Hitter	Mant Strikensute
Season, Pinch Hitter	Most Strikeouts
Season, Designated Hitter 39 (Frank Thomas, 2006)	Career
Season, Grand Slams 4 (Jason Giambi, 2000)	Season
Season, Inside The Park 4 (Danny Murphy, 1904)	Season, Rookie
Season, Leadoff	Game
Season, Rookie	at San Diego, June 29, 2006)
Season, Home	Consecutive Games 8 (Rick Monday, April 28-29, 1970)
31 (Jimmie Foxx, 1933)	8 (Jose Canseco, July 14-16, 1997)
Season, Road	Most Hit By Pitch
28 (Mark McGwire, 1996)	Career
28 (Jose Canseco, 1991)	Season
Month	20 (Jason Kendall, 2005)
15 (Mark McGwire, May, 1987)	Season, Rookie
Game	Game (since 1920)
at Baltimore, August 18, 2004)	vs. Seattle, September 7, 2010)
Game, Both Sides of Plate eight times. Last: Nick Swisher	
(September 9, 2007 at Texas)	Most Sacrifice Hits
Two Consec. Games 5 (Mark McGwire, June 27-28, 1987)	Career
5 (Mark McGwire, June 10-11, 1995)	Season
Inning . 2 (Mark McGwire at Seattle, Sept. 22, 1996; 5th inn.)	Season, Rookie
Consecutive Games With Home Run 6 (Frank Thomas,	Game (since 1920) 3 (four times, last: Ned Garver
September 5-11, 2006)	at Detroit, September 23, 1960)
Consecutive At Bats With Home Run 4	Most Sacrifice Flies
(Jimmie Foxx vs. Washington and N.Y., June 7-8, 1933)	Career
(Mike Epstein vs. Washington, June 15-16, 1971)	Season
Home Run, First Major League At Bat five times:	Season, Rookie
(Ace Parker, April 30, 1937 vs. Boston)	Game
(Gene Hasson, September 9, 1937 vs. Washington, G#1)	vs. Texas, August 7, 2010)
(Bert Campaneris, July 23, 1964 vs. Minnesota)	vs. 1exas, August 7, 2010)
(Joe Keough, August 7, 1968 at New York, G#2)	Most Grounded Into Double Plays
(Terry Steinbach, September 12, 1986 at Cleveland)	Career
Most Puns Potted In	Season
Most Runs Batted In	Season, Rookie 28 (George Kell, 1944)
Career	Game (since 1920) 3 (Harry Simpson vs. Washington,
Season, Right Hander	June 12, 1957, 2nd Game)
Season, Left Hander	3 (Benny McCoy vs. Washington, May 25, 1941)
Season, Switch Hitter	
Season, Designated Hitter 114 (Frank Thomas, 2006) Season, Rookie	Most Stolen Bases
	Career
Game 10 (Reggie Jackson at Boston, June 14, 1969)	Season
Inning 6 (Bob Johnson at Chicago, Aug. 29, 1937; 1st inn.)	Season, Rookie
6 (Joe Astroth at Washington, Sept. 23, 1950; 6th inn.)	Game 6 (Eddie Collins at Detroit, September 11, 1912)
6 (Matt Stairs vs. California, July 5, 1996; 1st inn.) Consecutive Games With RBI 11 (Al Simmons, 1931)	6 (Eddie Collins at St. Louis, Sept. 22, 1912; 1st game)
Consociate Games Will Not 11 (Al Gillillons, 1901)	

Athletics Franchise Records, continued

Most Caught Stealing Career.	Most Innings Pitched 3860.2 (Eddie Plank, 1901-14) Career 3860.2 (Rube Waddell, 1904) Season 383 (Rube Waddell, 1904) Season, Rookie 332.1 (Scott Perry, 1918) Game 24 (Jack Coombs at Boston, September 1, 1906)
at California, July 27, 1982) 3 (Joe Hauser vs. St. Louis, August 18, 1922)	Hits
INDIVIDUAL PITCHING	Career, Most 3438 (Eddie Plank, 1901-14) Season, Most 360 (Jack Coombs, 1911)
Most Games Won	Season, Rookie
Career	Game, Most, Extra Inn 29 (Eddie Rommel at Cleveland, July 10, 1932)
Season, Right Hander	Game, Fewest 0 (14 times, 12 complete)
Season, Left Hander	Most Runs
20 (Alex Kellner, 1949)	Career
Consecutive	Season
Most Games Lost Career	Game (since 1920)17 (Hod Lisenbee at Chi., Sept. 11, 1936)
Season, Right Hander	Most Earned Runs
Season, Left Hander	Career
Season, Rookie 23 (Elmer Myers, 1916) Consecutive 19 (Jack Nabors, 1916)	Season
Most Saves	Game (since 1920) 14 (four times, last: Mike Oquist vs. New
Career	York, August 3, 1998)
Season, Right Hander	Most Walks Career
Season, Rookie 26 (Andrew Bailey, 2009)	Season
Consecutive Saves (since 1988) 40 (Dennis Eckersley, Sept. 15, 1991-Aug. 8, 1992)	Season, Rookie
· · · · · · · · · · · · · · · · · · ·	Game 16 (Bruno Haas vs. New York, June 23, 1915)
Lowest Earned Run Average	Most Strikeouts
Career	(Jareer 1985 (Eddie Plank 1901-14)
Career. 1.97 (Rube Waddell, 1902-07) Season. 1.30 (Jack Coombs, 1910)	Career. 1985 (Eddie Plank, 1901-14) Season 349 (Rube Waddell, 1904)
Season 1.30 (Jack Coombs, 1910) Season, Rookie 1.39 (Harry Krause, 1909)	Season 349 (Rube Waddell, 1904) Season, Rookie 182 (Elmer Myers, 1916)
Season 1.30 (Jack Coombs, 1910) Season, Rookie 1.39 (Harry Krause, 1909) Most Games	Season
Season 1.30 (Jack Coombs, 1910) Season, Rookie 1.39 (Harry Krause, 1909)	Season
Season 1.30 (Jack Coombs, 1910) Season, Rookie 1.39 (Harry Krause, 1909) Most Games Career Career 525 (Dennis Eckersley, 1987-95)	Season
Season 1.30 (Jack Coombs, 1910) Season, Rookie 1.39 (Harry Krause, 1909) Most Games Career Career 525 (Dennis Eckersley, 1987-95) Season .84 (Billy Koch, 2002) Season, Rookie .71 (Aaron Small, 1997) Most Games Started	Season
Season 1.30 (Jack Coombs, 1910) Season, Rookie 1.39 (Harry Krause, 1909) Most Games Career Career 525 (Dennis Eckersley, 1987-95) Season .84 (Billy Koch, 2002) Season, Rookie .71 (Aaron Small, 1997)	Season
Season 1.30 (Jack Coombs, 1910) Season, Rookie 1.39 (Harry Krause, 1909) Most Games Career Career 525 (Dennis Eckersley, 1987-95) Season .84 (Billy Koch, 2002) Season, Rookie .71 (Aaron Small, 1997) Most Games Started Career Career .459 (Eddie Plank, 1901-14) Season .46 (Rube Waddell, 1904) Season, Rookie .36 (Scott Perry, 1918)	Season
Season 1.30 (Jack Coombs, 1910) Season, Rookie 1.39 (Harry Krause, 1909) Most Games Career Career 525 (Dennis Eckersley, 1987-95) Season .84 (Billy Koch, 2002) Season, Rookie .71 (Aaron Small, 1997) Most Games Started 459 (Eddie Plank, 1901-14) Career .459 (Eddie Plank, 1901-14) Season .46 (Rube Waddell, 1904)	Season 349 (Rube Waddell, 1904) Season, Rookie 182 (Elmer Myers, 1916) Game, Nine Innings 16 (Jose Rijo at Seattle, April 19, 1986) Game, Extra Innings 18 (Jack Coombs at Boston, September 1, 1906; 24 inn.) 18 (Jack Coombs at Chicago, August 4, 1910; 16 inn.) Inning 4 (Erik Hiljus, June 30, 2001 at Texas; 7th inn.) (Blake Stein, July 27, 1998 at Tampa Bay; 4th inn.) Most Home Runs Career 261 (Jim Hunter, 1965-74) Season 40 (Orlando Peña, 1964) Season, Rookie 27 (Dan Pfister, 1962)
Season 1.30 (Jack Coombs, 1910) Season, Rookie 1.39 (Harry Krause, 1909) Most Games Career Career 525 (Dennis Eckersley, 1987-95) Season .84 (Billy Koch, 2002) Season, Rookie .71 (Aaron Small, 1997) Most Games Started Career Career .459 (Eddie Plank, 1901-14) Season .46 (Rube Waddell, 1904) Season, Rookie .36 (Scott Perry, 1918) Consecutive .241 (Dave Stewart, July 29, 1986 to July 17, 1995)	Season
Season 1.30 (Jack Coombs, 1910) Season, Rookie 1.39 (Harry Krause, 1909) Most Games Career Career 525 (Dennis Eckersley, 1987-95) Season .84 (Billy Koch, 2002) Season, Rookie .71 (Aaron Small, 1997) Most Games Started Career .459 (Eddie Plank, 1901-14) Season .46 (Rube Waddell, 1904) Season, Rookie .36 (Scott Perry, 1918) Consecutive .241 (Dave Stewart, July 29, 1986 to July 17, 1995) Most Complete Games Career .362 (Eddie Plank, 1901-14)	Season 349 (Rube Waddell, 1904) Season, Rookie 182 (Elmer Myers, 1916) Game, Nine Innings 16 (Jose Rijo at Seattle, April 19, 1986) Game, Extra Innings 18 (Jack Coombs at Boston, September 1, 1906; 24 inn.) 18 (Jack Coombs at Chicago, August 4, 1910; 16 inn.) Inning 4 (Erik Hiljus, June 30, 2001 at Texas; 7th inn.) (Blake Stein, July 27, 1998 at Tampa Bay; 4th inn.) Most Home Runs Career 261 (Jim Hunter, 1965-74) Season 40 (Orlando Peña, 1964) Season, Rookie 27 (Dan Pfister, 1962) 27 (Trevor Cahill, 2009)
Season 1.30 (Jack Coombs, 1910) Season, Rookie 1.39 (Harry Krause, 1909) Most Games Career Career 525 (Dennis Eckersley, 1987-95) Season .84 (Billy Koch, 2002) Season, Rookie .71 (Aaron Small, 1997) Most Games Started Career .459 (Eddie Plank, 1901-14) Season .46 (Rube Waddell, 1904) Season, Rookie .36 (Scott Perry, 1918) Consecutive .241 (Dave Stewart, July 29, 1986 to July 17, 1995) Most Complete Games Career .362 (Eddie Plank, 1901-14) Season .39 (Rube Waddell, 1904)	Season
Season 1.30 (Jack Coombs, 1910) Season, Rookie 1.39 (Harry Krause, 1909) Most Games Career Career 525 (Dennis Eckersley, 1987-95) Season .84 (Billy Koch, 2002) Season, Rookie .71 (Aaron Small, 1997) Most Games Started Career Career .459 (Eddie Plank, 1901-14) Season .46 (Rube Waddell, 1904) Season, Rookie .36 (Scott Perry, 1918) Consecutive .241 (Dave Stewart, July 29, 1986 to July 17, 1995) Most Complete Games Career Career .362 (Eddie Plank, 1901-14) Season .39 (Rube Waddell, 1904) Season, Rookie .31 (Elmer Myers, 1916) Consecutive (since 1920) .22 (Rick Langford, May	Season 349 (Rube Waddell, 1904) Season, Rookie 182 (Elmer Myers, 1916) Game, Nine Innings 16 (Jose Rijo at Seattle, April 19, 1986) Game, Extra Innings 18 (Jack Coombs at Boston, September 1, 1906; 24 inn.) 18 (Jack Coombs at Chicago, August 4, 1910; 16 inn.) Inning 4 (Erik Hiljus, June 30, 2001 at Texas; 7th inn.) (Blake Stein, July 27, 1998 at Tampa Bay; 4th inn.) Most Home Runs Career 261 (Jim Hunter, 1965-74) Season 40 (Orlando Peña, 1964) Season, Rookie 27 (Trevor Cahill, 2009) Game 6 (George Caster vs. Boston, September 24, 1940) Most Hit Batters Career Career 185 (Eddie Plank, 1901-14) Season 32 (Chick Fraser, 1901)
Season 1.30 (Jack Coombs, 1910) Season, Rookie 1.39 (Harry Krause, 1909) Most Games Career Career 525 (Dennis Eckersley, 1987-95) Season .84 (Billy Koch, 2002) Season, Rookie .71 (Aaron Small, 1997) Most Games Started Career Career .459 (Eddie Plank, 1901-14) Season .46 (Rube Waddell, 1904) Season, Rookie .36 (Scott Perry, 1918) Consecutive .241 (Dave Stewart, July 29, 1986 to July 17, 1995) Most Complete Games Career Career .362 (Eddie Plank, 1901-14) Season .39 (Rube Waddell, 1904) Season, Rookie .31 (Elmer Myers, 1916) Consecutive (since 1920) .22 (Rick Langford, May 23-September 12, 1980)	Season 349 (Rube Waddell, 1904) Season, Rookie 182 (Elmer Myers, 1916) Game, Nine Innings 16 (Jose Rijo at Seattle, April 19, 1986) Game, Extra Innings 18 (Jack Coombs at Boston, September 1, 1906; 24 inn.) 18 (Jack Coombs at Chicago, August 4, 1910; 16 inn.) Inning 4 (Erik Hiljus, June 30, 2001 at Texas; 7th inn.) (Blake Stein, July 27, 1998 at Tampa Bay; 4th inn.) Most Home Runs 261 (Jim Hunter, 1965-74) Season 40 (Orlando Peña, 1964) Season, Rookie 27 (Tervor Cahill, 2009) Game 6 (George Caster vs. Boston, September 24, 1940) Most Hit Batters 2areer Career 185 (Eddie Plank, 1901-14) Season 32 (Chick Fraser, 1901) Season 25 (Chief Fender, 1903) Game (since 1920) 3 (20 times, last: Barry Zito
Season 1.30 (Jack Coombs, 1910) Season, Rookie 1.39 (Harry Krause, 1909) Most Games Career Career 525 (Dennis Eckersley, 1987-95) Season .84 (Billy Koch, 2002) Season, Rookie .71 (Aaron Small, 1997) Most Games Started Career Career .459 (Eddie Plank, 1901-14) Season .46 (Rube Waddell, 1904) Season, Rookie .36 (Scott Perry, 1918) Consecutive .241 (Dave Stewart, July 29, 1986 to July 17, 1995) Most Complete Games Career Career .362 (Eddie Plank, 1901-14) Season .39 (Rube Waddell, 1904) Season, Rookie .31 (Elmer Myers, 1916) Consecutive (since 1920) .22 (Rick Langford, May	Season 349 (Rube Waddell, 1904) Season, Rookie 182 (Elmer Myers, 1916) Game, Nine Innings 16 (Jose Rijo at Seattle, April 19, 1986) Game, Extra Innings 18 (Jack Coombs at Boston, September 1, 1906; 24 inn.) 18 (Jack Coombs at Chicago, August 4, 1910; 16 inn.) Inning 4 (Erik Hiljus, June 30, 2001 at Texas; 7th inn.) (Blake Stein, July 27, 1998 at Tampa Bay; 4th inn.) Most Home Runs Career 261 (Jim Hunter, 1965-74) Season 40 (Orlando Peña, 1964) Season, Rookie 27 (Trevor Cahill, 2009) Game 6 (George Caster vs. Boston, September 24, 1940) Most Hit Batters Career Career 185 (Eddie Plank, 1901-14) Season, Rookie 25 (Chief Bender, 1903) Game (since 1920) 3 (20 times, last: Barry Zito vs. Los Angeles (AL), April 15, 2005
Season 1.30 (Jack Coombs, 1910) Season, Rookie 1.39 (Harry Krause, 1909) Most Games Career Career 525 (Dennis Eckersley, 1987-95) Season .84 (Billy Koch, 2002) Season, Rookie .71 (Aaron Small, 1997) Most Games Started Career Career .459 (Eddie Plank, 1901-14) Season .46 (Rube Waddell, 1904) Season, Rookie .36 (Scott Perry, 1918) Consecutive .241 (Dave Stewart, July 29, 1986 to July 17, 1995) Most Complete Games Career Career .362 (Eddie Plank, 1901-14) Season .39 (Rube Waddell, 1904) Season, Rookie .31 (Elmer Myers, 1916) Consecutive (since 1920) .22 (Rick Langford, May 23-September 12, 1980 Consecutive Won (since 1920) .11 (Bobby Shantz, April 30-June 19, 1952) Most Shutouts	Season
Season 1.30 (Jack Coombs, 1910) Season, Rookie 1.39 (Harry Krause, 1909) Most Games Career Career 525 (Dennis Eckersley, 1987-95) Season .84 (Billy Koch, 2002) Season, Rookie .71 (Aaron Small, 1997) Most Games Started Career Career .459 (Eddie Plank, 1901-14) Season, Rookie .36 (Scott Perry, 1918) Consecutive .241 (Dave Stewart, July 29, 1986 to July 17, 1995) Most Complete Games Career Career .362 (Eddie Plank, 1901-14) Season .39 (Rube Waddell, 1904) Season .30 (Elmer Myers, 1916) Consecutive (since 1920) .22 (Rick Langford, May 2-September 12, 1980 Consecutive Won (since 1920) .11 (Bobby Shantz, April 30-June 19, 1952) Most Shutouts Career .59 (Eddie Plank, 1901-14)	Season 349 (Rube Waddell, 1904) Season, Rookie 182 (Elmer Myers, 1916) Game, Nine Innings 16 (Jose Rijo at Seattle, April 19, 1986) Game, Extra Innings 18 (Jack Coombs at Boston, September 1, 1906; 24 inn.) 18 (Jack Coombs at Chicago, August 4, 1910; 16 inn.) Inning 4 (Erik Hiljus, June 30, 2001 at Texas; 7th inn.) (Blake Stein, July 27, 1998 at Tampa Bay; 4th inn.) Most Home Runs 261 (Jim Hunter, 1965-74) Career 261 (Jim Hunter, 1965-74) Season 40 (Orlando Peña, 1964) Season, Rookie 27 (Dan Pfister, 1962) 27 (Trevor Cahill, 2009) Game Game 6 (George Caster vs. Boston, September 24, 1940) Most Hit Batters Career Career 185 (Eddie Plank, 1901-14) Season 32 (Chick Fraser, 1901) Season, Rookie 25 (Chief Bender, 1903) Game (since 1920) 3 (20 times, last: Barry Zito vs. Los Angeles (AL), April 15, 2005 Most Wild Pitches Career 87 (John Odom, 1964-75) Season 22 (Mike Moore, 1992)
Season 1.30 (Jack Coombs, 1910) Season, Rookie 1.39 (Harry Krause, 1909) Most Games Career Career 525 (Dennis Eckersley, 1987-95) Season .84 (Billy Koch, 2002) Season, Rookie .71 (Aaron Small, 1997) Most Games Started .845 (Eddie Plank, 1901-14) Career .459 (Eddie Plank, 1901-14) Season, Rookie .36 (Scott Perry, 1918) Consecutive .241 (Dave Stewart, July 29, 1986 to July 17, 1995) Most Complete Games Career Career .362 (Eddie Plank, 1901-14) Season, Rookie .31 (Elmer Myers, 1916) Consecutive (since 1920) .22 (Rick Langford, May 23-September 12, 1980 Consecutive Won (since 1920) .11 (Bobby Shantz, April 30-June 19, 1952) Most Shutouts Career .59 (Eddie Plank, 1901-14) Season .13 (Jack Coombs, 1910) Season, Rookie .7 (Harry Krause, 1909)	Season 349 (Rube Waddell, 1904) Season, Rookie 182 (Elmer Myers, 1916) Game, Nine Innings 16 (Jose Rijo at Seattle, April 19, 1986) Game, Extra Innings 18 (Jack Coombs at Boston, September 1, 1906; 24 inn.) 18 (Jack Coombs at Chicago, August 4, 1910; 16 inn.) Inning 4 (Erik Hiljus, June 30, 2001 at Texas; 7th inn.) (Blake Stein, July 27, 1998 at Tampa Bay; 4th inn.) Most Home Runs Career 261 (Jim Hunter, 1965-74) Season 40 (Orlando Peña, 1964) Season, Rookie 27 (Dan Pfister, 1962) 27 (Trevor Cahill, 2009) Game 6 (George Caster vs. Boston, September 24, 1940) Most Hit Batters Career 185 (Eddie Plank, 1901-14) Season, Rookie 25 (Chief Bender, 1903) Game (since 1920) 3 (20 times, last: Barry Zito vs. Los Angeles (AL), April 15, 2005 Most Wild Pitches Career 87 (John Odom, 1964-75) Season 22 (Mike Moore, 1992) Season 22 (Mike Moore, 1992) Season 16 (Stu Flythe, 1936)
Season 1.30 (Jack Coombs, 1910) Season, Rookie 1.39 (Harry Krause, 1909) Most Games Career Career 525 (Dennis Eckersley, 1987-95) Season .84 (Billy Koch, 2002) Season, Rookie .71 (Aaron Small, 1997) Most Games Started Career Career .459 (Eddie Plank, 1901-14) Season, Rookie .36 (Scott Perry, 1918) Consecutive .241 (Dave Stewart, July 29, 1986 to July 17, 1995) Most Complete Games Career Career .362 (Eddie Plank, 1901-14) Season .39 (Rube Waddell, 1904) Season, Rookie .31 (Elmer Myers, 1916) Consecutive (since 1920) .22 (Rick Langford, May 23-September 12, 1980) Consecutive Won (since 1920) .11 (Bobby Shantz, April 30-June 19, 1952) Most Shutouts Career .59 (Eddie Plank, 1901-14) Season .13 (Jack Coombs, 1910)	Season 349 (Rube Waddell, 1904) Season, Rookie 182 (Elmer Myers, 1916) Game, Nine Innings 16 (Jose Rijo at Seattle, April 19, 1986) Game, Extra Innings 18 (Jack Coombs at Boston, September 1, 1906; 24 inn.) 18 (Jack Coombs at Chicago, August 4, 1910; 16 inn.) Inning 4 (Erik Hiljus, June 30, 2001 at Texas; 7th inn.) (Blake Stein, July 27, 1998 at Tampa Bay; 4th inn.) Most Home Runs 261 (Jim Hunter, 1965-74) Career 261 (Jim Hunter, 1965-74) Season 40 (Orlando Peña, 1964) Season, Rookie 27 (Dan Pfister, 1962) 27 (Trevor Cahill, 2009) Game Game 6 (George Caster vs. Boston, September 24, 1940) Most Hit Batters Career Career 185 (Eddie Plank, 1901-14) Season 32 (Chick Fraser, 1901) Season, Rookie 25 (Chief Bender, 1903) Game (since 1920) 3 (20 times, last: Barry Zito vs. Los Angeles (AL), April 15, 2005 Most Wild Pitches Career 87 (John Odom, 1964-75) Season 22 (Mike Moore, 1992)
Season 1.30 (Jack Coombs, 1910) Season, Rookie 1.39 (Harry Krause, 1909) Most Games Career Career 525 (Dennis Eckersley, 1987-95) Season .84 (Billy Koch, 2002) Season, Rookie .71 (Aaron Small, 1997) Most Games Started .845 (Eddie Plank, 1901-14) Career .459 (Eddie Plank, 1901-14) Season, Rookie .36 (Scott Perry, 1918) Consecutive .241 (Dave Stewart, July 29, 1986 to July 17, 1995) Most Complete Games Career Career .362 (Eddie Plank, 1901-14) Season, Rookie .31 (Elmer Myers, 1916) Consecutive (since 1920) .22 (Rick Langford, May 23-September 12, 1980 Consecutive Won (since 1920) .11 (Bobby Shantz, April 30-June 19, 1952) Most Shutouts Career .59 (Eddie Plank, 1901-14) Season .13 (Jack Coombs, 1910) Season, Rookie .7 (Harry Krause, 1909)	Season

OAKLAND ATHLETICS RECORDS

TEAM GENERAL	Lowest Winning Percentage
Mark Common Warr	Season
Most Games Won	Home
Season	Road
Home	Shutout Games
Road	One-Run Games
Consecutive	Extra Inning Games
Consecutive, Home 20 (August 25, 2001 to April 3, 2002)	Month
Consecutive, Road	Homestand (min. 6 games)100 (July 6-15, 1979; 1-9)
by Shutout	Roadtrip (min. 6 games)
by One Run	0-9, September 22-October 1, 1995)
in Extra Innings	Most Players Used
Month	Season
Homestand	Pitchers, Season
Roadtrip	Game, Nine Innings
(Way 25 banc 11, 1572)	September 28, 2003)
Most Games Lost	Game, Extra Innings 30 (vs. Chi., Sept. 19, 1972; 15 inn.)
Season	Pitchers, Game
Home	Pitches, Extra Innings 9 (vs. Seattle, Sept. 20, 1997; 15 inn.)
Road58 (1979)	
Consecutive	Fewest Players Used
Consecutive, Home 12 (July 29-August 21, 1977)	Season
Consecutive, Road15 (May 24-June 23, 1986)	Pitchers, Season
vs. One Team	Length of Game
14 (Seattle, 2007)	Most Innings21 (at Washington, June 4, 1971)
14 (Seattle, 2009)	Longest Time, Nine Innings 4:15 (at Tampa Bay,
by Shutout	May 31, 2002)
Fewest lost by shutout	Longest Time, Extra Innings 6:00 (at New York,
by One Run	August 9, 2002; 16 inn.)
Month	Shortest Game 1:35 (vs. Kansas City, Sept. 28, 1971)
Homestand	L-# O- P
Roadtrip	Left On Base
11 (June 12-25, 1978)	Season, Most
, , ,	Nine Inning Game, Most 17 (at Chicago, Sept. 18, 1982)
Most Games	Extra Inning Game, Most 21 (at Texas, July 1, 1979; 15 inn.)
Season	Exter mining Sumo, most 21 (at 15xas, sury 1, 1575, 15 min.)
Shutout	Scoring Margin
One Run	Victory 21 (vs. Texas, September 30, 2000; 23-2)
Extra Innings	Shutout Victory 16 (vs. San Francisco, June 26, 2005)
World	Defeat
Highest Winning Percentage	June 4, 2000; 2-18)
Season	Shutout Defeat
Home	Largest Deficit Overcome to Win
Road	July 20, 2009)
Shutout Games	Largest Lead Surrendered to Lose 8 (at Texas, May 5, 2000)
One-Run Games	Errors
Extra Inning Games	Season, Most
Month	Season, Fewest
.857 (April, 1981; 18-3)	Nine Inning Game, Most . 7 (vs. Kansas City, July 24, 1976)
Homestand (min. 6 games) 1.000 (Sept. 3-10, 2001; 7-0)	7 (at Chicago, September 20, 1977)
1.000 (August 23-29, 2004; 7-0) 1.000 (September 1-6, 1970; 6-0)	7 (vs. Cleveland, June 7, 1987)
1.000 (September 10-16, 1992; 7-0)	Consecutive Games, No Errors
1.000 (September 10-10, 1332, 7-0)	Double Plays Turned
1.000 (August 7-12, 2001; 6-0)	Most, Season
1.000 (August 26-31, 2003; 6-0)	Game 6 (at Kansas City, September 13, 1970)
1.000 (June 13-18, 2006; 6-0)	6 (at Chicago, May 17, 1995)
Roadtrip (min. 6 games) 1.000 (August 19-28, 2002; 10-0)	. (
1.000 (April 9-16, 1981; 8-0)	

Oakland Athletics Records, continued

TEAM BATTING

Batting Average Highest .270 (2000, 2004) Lowest .236 (1982)
Slugging Percentage 458 (2000) Highest .458 (2000) Lowest .343 (1968)
On-Base Percentage .360 (2000) Highest .302 (1979)
Most At Bats Season
Most Runs Season .947 (2000) Game .23 (vs. Texas, September 30, 2000) Game, loss .16 (at Texas, May 5, 2000; 16-17) Game, both clubs .33 (at Texas, May 5, 2000; 16-17) Inning .13 (vs. California, July 5, 1996; 1st) Consecutive innings, no runs .31.0 (May 5-10, 1978) Two consecutive games .34 (June 14-15, 1969) 34 (June 18-19, 2000) Three consecutive games .44 (June 17-19, 2000) Consecutive games, one or more runs .104 (June 18, 2001) to April 10, 2002)
Most Hits 1545 (2004) Season 1545 (2004) Game, Nine Innings 25 (at Boston, June 14, 1969) Game, Extra Innings 29 (at Texas, July 1, 1979; 15 inn.) Inning 10 (at Kansas City, May 3, 2000; 7th inn.)
Most Singles Season
Most Doubles 336 (2004) Season 336 (2004) Game 8 (at Cleveland, August 29, 1998) 8 (vs. Seattle, April 9, 2004) 8 (vs. San Francisco, June 26, 2005) 8 (vs. Baltimore, June 6, 2009)
Most Triples Season

Most Home Runs
Season .243 (1996) Season, Home .126 (2000)
Season, Road 130 (1996) Season, Grand Slam 14 (2000)
Season, Inside The Park . 2 (1968, 1970, 1979, 1986, 2000)
Season, vs. one team 33 (Texas, 2003) Season, Back-To-Back 13 (2000)
Players with 30 or more home runs 3 (1996, 1999, 2001) Players with 20 or more home runs 5 (1996, 1999,
2000, 2004) Players with 10 or more home runs
Month
Game
2 (at Seattle, September 10, 2007) Inning 4 (vs. Boston, August 21, 1997)
3rd inning: Giambi, Young, McDonald, Canseco) 4 (vs. Tampa Bay, August 1, 1999)
4th inning: Tejada, Chavez, Giambi, Jaha)
4 (vs. Chicago, April 27, 2002 3rd inning: Hatteberg, Long, Pena, Menechino)
Consecutive
Consecutive games with a home run 23 (July 2-27, 1996) Two consecutive games
Three consecutive games
Four consecutive games
Season
Game
Most Extra Base Hits
Season
11 (at Chicago, April 26, 2001) 11 (at Arizona, June 17, 2008)
Most Runs Batted In
Season
Most Walks
Season .770 (1999) Game .15 (at Baltimore, September 19, 2000)
Most Strikeouts

ATHLETICS WHO HAVE HIT FOR THE CYCLE

Harry Davis at Boston, July 10, 1901
Nap Lajoie at Cleveland, July 30, 1901
Danny Murphy vs. St. Louis, August 25, 1910
Frank Baker at New York, July 3, 1911 (second game)
Mickey Cochrane at Washington, July 22, 1932
Mickey Cochrane at New York, August 2, 1933
Pinky Higgins at Washington, August 6, 1933
Jimmie Foxx at Cleveland, August 14, 1933
Doc Cramer at New York, June 10, 1934

Sam Chapman at St. Louis, May 5, 1939
Elmer Valo at Chicago, August 2, 1950
Tony Phillips at Baltimore, May 16, 1986
Mike Blowers at Chicago, May 18, 1998
Eric Chavez vs. Baltimore, June 21, 2000
Miguel Tejada at Seattle, September 29, 2001
Eric Byrnes at San Francisco, June 29, 2003
Mark Ellis vs. Boston, June 4, 2007

Most Hit By Pitch	Runs Allowed
Season	Most, Season
Most Sacrifice Hits	20 (vs. Cleveland, May 4, 1991) 20 (at Detroit, April 13, 1993)
Season	Most, Inning 12 (vs. Texas, July 3, 1983; 15th inn.) Fewest, Season
Most Sacrifice Flies	Earned Runs Allowed
Season	Most
Most Grounded Into Double Plays	Walks
Season	Most, Season .680 (1993) Most, Season, Intentional .78 (1968)
Most Stolen Bases	Most, Game
Season	Most, Game, Intentional
Season, vs. one team	Fewest, Season
Game	Fewest, Season, Intentional
2 (vs. Kansas City, May 28, 1980)	Strikeouts
Inning 5 (at Boston, July 17, 1983)	Most, Season
	Most, Nine Inning Game 18 (at Seattle, April 19, 1986)
TEAM PINCH HITTING	Most, Extra Inning Game . 26 (vs. Cal., July 9, 1971; 20 inn.) Fewest, Season
Highest Average, Season	,
At Bats, Season	Doubles Most, Season 346 (1997)
Hits, Season	Most, Game 7 (10 times. Last: at Boston, June 3, 2010)
Runs Batted In, Season	Triples
Pinch Hitters Used, Game 10 (vs. Chicago,	Most, Season
Sept. 19, 1972; 15 inn.)	Most, Game 4 (at Toronto, September 11, 1983)
TEAM PITCHING	Home Runs Most. Season
TEAM PITCHING Earned Run Average	Most, Season
Earned Run Average Lowest	Most, Season .205 (1996) Most, Game .7 (at Seattle, April 11, 1985) Most, Inning .4 (at Minnesota, May 16, 1983)
Earned Run Average	Most, Season .205 (1996) Most, Game .7 (at Seattle, April 11, 1985) Most, Inning .4 (at Minnesota, May 16, 1983) 4 (at Seattle, September 21, 1996)
Earned Run Average Lowest	Most, Season .205 (1996) Most, Game .7 (at Seattle, April 11, 1985) Most, Inning .4 (at Minnesota, May 16, 1983)
Earned Run Average 2.58 (1972) Lowest 5.48 (1997) Complete Games 94 (1980)	Most, Season .205 (1996) Most, Game .7 (at Seattle, April 11, 1985) Most, Inning .4 (at Minnesota, May 16, 1983) 4 (at Seattle, September 21, 1996) Most Grand Slams, Season .8 (1993 and 1999) Fewest, Season .90 (1974) Fewest Grand Slams, Season .0 (1974 and 2003)
Earned Run Average Lowest	Most, Season .205 (1996) Most, Game .7 (at Seattle, April 11, 1985) Most, Inning .4 (at Minnesota, May 16, 1983) 4 (at Seattle, September 21, 1996) Most Grand Slams, Season .8 (1993 and 1999) Fewest, Season .90 (1974)
Earned Run Average Lowest 2.58 (1972) Highest 5.48 (1997) Complete Games Most .94 (1980) Fewest .2 (1997 and 2009) Consecutive .9 (August 9-17, 1980)	Most, Season
Earned Run Average Lowest 2.58 (1972) Highest 5.48 (1997) Complete Games Most 94 (1980) Fewest 2 (1997 and 2009) Consecutive 9 (August 9-17, 1980) Shutouts	Most, Season 205 (1996) Most, Game 7 (at Seattle, April 11, 1985) Most, Inning 4 (at Minnesota, May 16, 1983) 4 (at Seattle, September 21, 1996) Most Grand Slams, Season 8 (1993 and 1999) Fewest, Season 90 (1974) Fewest Grand Slams, Season 0 (1974 and 2003) Consecutive Innings, No HR 136.2 (June 19-July 4, 1974) Hit Batters Most, Season .68 (2004)
Earned Run Average Lowest	Most, Season
Earned Run Average Lowest 2.58 (1972) Highest 5.48 (1997) Complete Games Most 94 (1980) Fewest 2 (1997 and 2009) Consecutive 9 (August 9-17, 1980) Shutouts	Most, Season
Earned Run Average Lowest	Most, Season
Earned Run Average Lowest	Most, Season 205 (1996) Most, Game 7 (at Seattle, April 11, 1985) Most, Inning 4 (at Minnesota, May 16, 1983) 4 (at Seattle, September 21, 1996) Most Grand Slams, Season 8 (1993 and 1999) Fewest, Season 90 (1974) Fewest Grand Slams, Season 0 (1974 and 2003) Consecutive Innings, No HR 136.2 (June 19-July 4, 1974) Hit Batters Most, Season Most, Game 4 (vs. Texas, April 20, 2003) Fewest, Season 19 (1972) Wild Pitches Most, Season .72 (1979)
Earned Run Average Lowest	Most, Season
Earned Run Average Lowest	Most, Season
Earned Run Average Lowest	Most, Season
Earned Run Average Lowest	Most, Season
Earned Run Average Lowest	Most, Season
Earned Run Average Lowest	Most, Season 205 (1996) Most, Game 7 (at Seattle, April 11, 1985) Most, Inning 4 (at Minnesota, May 16, 1983) 4 (at Seattle, September 21, 1996) 4 (at Seattle, September 21, 1996) Most Grand Slams, Season 8 (1993 and 1999) Fewest, Season 90 (1974) Fewest Grand Slams, Season 0 (1974 and 2003) Consecutive Innings, No HR 136.2 (June 19-July 4, 1974) Hit Batters Most, Season 68 (2004) Most, Game 4 (vs. Texas, April 20, 2003) Fewest, Season 72 (1979) Most, Game 4 (vs. California, July 7, 1975) 4 (at Texas, June 11, 1988) 4 (at Texas, June 11, 1988) 4 (at Boston, June 20, 1991) 4 (vs. Anaheim, September 24, 1998) Fewest, Season 28 (1974) Balks Most, Season 76 (1988)
Earned Run Average Lowest	Most, Season
Earned Run Average Lowest	Most, Season 205 (1996) Most, Game 7 (at Seattle, April 11, 1985) Most, Inning 4 (at Minnesota, May 16, 1983) 4 (at Seattle, September 21, 1996) Most Grand Slams, Season 8 (1993 and 1999) Fewest, Season 90 (1974) Fewest Grand Slams, Season 0 (1974 and 2003) Consecutive Innings, No HR 136.2 (June 19-July 4, 1974) Hit Batters Most, Season Most, Game 4 (vs. Texas, April 20, 2003) Fewest, Season 19 (1972) Wild Pitches Most, Season Most, Game 4 (vs. California, July 7, 1975) 4 (at Texas, June 11, 1988) 4 (at Boston, June 20, 1991) 4 (vs. Anaheim, September 24, 1998) Fewest, Season Season 28 (1974) Balks Most, Season 76 (1988) Most, Game 5 (at Seattle, April 13, 1988)
Earned Run Average Lowest	Most, Season 205 (1996) Most, Game 7 (at Seattle, April 11, 1985) Most, Inning 4 (at Minnesota, May 16, 1983) 4 (at Seattle, September 21, 1996) Most Grand Slams, Season 8 (1993 and 1999) Fewest, Season 90 (1974) Fewest Grand Slams, Season 0 (1974 and 2003) Consecutive Innings, No HR 136.2 (June 19-July 4, 1974) Hit Batters Most, Season Most, Game 4 (vs. Texas, April 20, 2003) Fewest, Season 19 (1972) Wild Pitches Most, Season Most, Game 4 (vs. California, July 7, 1975) 4 (at Texas, June 11, 1988) 4 (at Boston, June 20, 1991) 4 (vs. Anaheim, September 24, 1998) Fewest, Season Season 28 (1974) Balks Most, Season 76 (1988) Most, Game 5 (at Seattle, April 13, 1988)
Earned Run Average Lowest	Most, Season 205 (1996) Most, Game 7 (at Seattle, April 11, 1985) Most, Inning 4 (at Minnesota, May 16, 1983) 4 (at Seattle, September 21, 1996) Most Grand Slams, Season 8 (1993 and 1999) Fewest, Season 90 (1974) Fewest Grand Slams, Season 0 (1974 and 2003) Consecutive Innings, No HR 136.2 (June 19-July 4, 1974) Hit Batters Most, Season Most, Game 4 (vs. Texas, April 20, 2003) Fewest, Season 19 (1972) Wild Pitches Most, Season Most, Game 4 (vs. California, July 7, 1975) 4 (at Texas, June 11, 1988) 4 (at Boston, June 20, 1991) 4 (vs. Anaheim, September 24, 1998) Fewest, Season Season 28 (1974) Balks Most, Season 76 (1988) Most, Game 5 (at Seattle, April 13, 1988)
Earned Run Average Lowest	Most, Season 205 (1996) Most, Game 7 (at Seattle, April 11, 1985) Most, Inning 4 (at Minnesota, May 16, 1983) 4 (at Seattle, September 21, 1996) Most Grand Slams, Season 8 (1993 and 1999) Fewest, Season 90 (1974) Fewest Grand Slams, Season 0 (1974 and 2003) Consecutive Innings, No HR 136.2 (June 19-July 4, 1974) Hit Batters Most, Season Most, Game 4 (vs. Texas, April 20, 2003) Fewest, Season 19 (1972) Wild Pitches Most, Season Most, Game 4 (vs. California, July 7, 1975) 4 (at Texas, June 11, 1988) 4 (at Boston, June 20, 1991) 4 (vs. Anaheim, September 24, 1998) Fewest, Season Season 28 (1974) Balks Most, Season 76 (1988) Most, Game 5 (at Seattle, April 13, 1988)

INDIVIDUAL BATTING

100 1 4	D 400	
Hignest	Batting	Average

	,
Career	.300 (Jason Giambi, 1995-2001, 09)
Season, Left Hander	
Season, Right Hander .	336 (Carney Lansford, 1989)
Season, Switch Hitter	
Season, Pinch Hitter	636 (Mike Macfarlane, 1998)
Season, Designated Hitt	ter328 (Erubiel Durazo, 2004)
Season, Rookie	307 (Mitchell Page, 1977)

Highest Slugging Percentage

Career	551 (Mark McGwire, 1986-97)
Season, Right Hander	730 (Mark McGwire, 1996)
Season, Left Hander	660 (Jason Giambi, 2001)
Season, Switch Hitter	493 (Nick Swisher, 2006)
Season, Rookie	618 (Mark McGwire, 1987)

Highest On-Base Percentage

Career 409 (Rickey Hen	derson, 1979-84, 89-95, 98)
Season, Left Hander	.477 (Jason Giambi, 2001)
Season, Right Hander	.467 (Mark McGwire, 1996)
Season, Switch Hitter	381 (Nick Swisher, 2007)
Season, Rookie	.405 (Mitchell Page, 1977)

Most Games Played

moor oumor injou
Career 1704 (Rickey Henderson, 1979-84, 89-95, 98)
Season 162 (Sal Bando, 1968, 1969 and 1973)
162 (Alfredo Griffin, 1985 and 1986)
162 (Terrence Long, 2001 and 2002)
162 (Miguel Tejada, 2001, 2002 and 2003)
Season, Rookie
Consecutive
to September 28, 2003)

Most At Bats

Career	6140 (Rickey Hend	lerson, 1979-	84, 89-95, 98)
Season		662 (Miguel	Tejada, 2002)
Season, Roo	kie	600 (Jose Ca	anseco, 1986)
Game . 9 (10	times. Last: Mike He	eath at Texas,	July 1, 1979)

Most Runs

Career	1270 (Rickey Henderson, 1979-84, 89-95, 98)
Season	123 (Reggie Jackson, 1969
Season, Ro	ookie 104 (Terrence Long, 2000
Game	.5 (Mike Edwards vs. Texas, September 8, 1978)
	5 (Mark McGwire at Cleveland, June 27, 1987)
5	(Luis Polonia at Kansas City, September 9, 1988)

Most Hits

Career 1768 (Rickey Henderson, 1979-84, 89-95, 98)
Season, Right Hander 204 (Miguel Tejada, 2002)
Season, Left Hander
Season, Switch Hitter169 (Alfredo Griffin, 1986)
Season, Pinch Hitter
13 (Tommy Davis, 1971)
13 (Dave Magadan, 1997)
Season, Rookie
168 (Terrence Long, 2000)
Game
vs. Chicago (AL), August 15, 2009)
Consecutive 8 (Brent Gates, May 23-24, 1994)
8 (Dave Magadan, August 26-30, 1997)
Hitting Streak 25 (Jason Giambi, May 12-June 23, 1997)
Consecutive Games Reaching Base 62 (Mark McGwire,
Sept. 16, 1995-June 18, 1996)
Consecutive At Bats, No Hits 40 (Jose Canseco,
August 8-23, 1986)

Multiple Hit Games	
Career 474 (Rickey Hen	derson, 1979-84, 89-95, 98)
Season	57 (Mark Kotsay, 2004)
	57 (Miguel Tejada, 2002)
Season, Rookie	49 (Terrence Long, 2000)
	49 (Brent Gates, 1993)
Season, Five-Hit Games	2 (Sal Bando, 1969)
	2 (Adam Kennedy, 2009)
Season, Four-Hit Games 5	(Claudell Washington, 1975)
	5 (Carney Lansford, 1988)
Season, Three-Hit Games	19 (Carney Lansford, 1989)
	19 (Jason Giambi, 1999)
	19 (Mark Kotsay, 2004)

Most Singles

Career	1271 (Rickey Hend	derson, 1979-84,	89-95, 98)
Season	1	53 (Carney Lans	ord, 1989)
Season, Roo	kie	117 (Brent Ga	ates, 1993)
Game	5 (Stan Javier vs	s. Cleveland, July	18, 1988)
5.0	Sal Bando at Washir	naton September	r 30 1969)

Most Doubles

Samo	at Seattle, August 11, 2010)
Game	3 (24 times. Last: Mark Ellis
Season, Rookie	
Season	47 (Jason Giambi, 2001)
Career	.289 (Rickey Henderson, 1979-84, 89-95, 98)

OAKLAND A'S FIVE-HIT GAMES

Bert Campaneris at Washington, August 9, 1968 Reggie Jackson at Boston, June 14, 1969 Sal Bando at Seattle, July 17, 1969 Tito Francona at Chicago, September 12, 1969 Sal Bando at Seattle, September 30, 1969 Joe Rudi vs. Minnesota, September 22, 1970 Dave Duncan vs. Boston, July 12, 1972 Claudell Washington at Detroit, August 30, 1974 Bert Campaneris at Boston, August 22, 1976 Jim Essian at Texas, July 1, 1979 Tony Phillips at Baltimore, May 16, 1986 Stan Javier vs. Cleveland, July 18, 1988 Luis Polonia at Kansas City, September 9, 1988 Dave Henderson at California, April 16, 1991

Rickey Henderson vs. Texas, September 29, 1991 Carney Lansford at California, September 8, 1992 Geronimo Berroa at Minnesota, April 10, 1994 Jason Giambi at Seattle, July 2, 1996 Dave Magadan vs. New York, August 27, 1997 Ben Grieve at Cleveland, April 29, 1998 Mike Stanley at Toronto, September 4, 2000 Miguel Tejada vs. Texas, June 19, 2003 Eric Byrnes at San Francisco, June 29, 2003 Mark Kotsay vs. Seattle, April 30, 2005 Eric Chavez at Atlanta, June 12, 2005 Adam Kennedy at Boston, July 28, 2009 Mark Ellis at Baltimore, August 10, 2009 Adam Kennedy vs. Chicago (AL), August 15, 2009

Most Triples	Most Extra Base Hits
Career.	Career 563 (Mark McGwire, 1986-97) Season 87 (Jason Giambi, 2001) Season, Rookie 81 (Mark McGwire, 1987) Game 4 (five times. Last: Matt Holliday vs. Minnesota, July 20, 2009)
	Most Walks
Most Home Runs 363 (Mark McGwire, 1986-97) Career. 363 (Mark McGwire, 1986-97) 5 (Mark McGwire, 1986-97) 5 (Mark McGwire, 1986-97) 5 (Terry Steinbach, 1986-96) 5 (Mike Aldrete, 1993-95) Career, Designated Hitter. 98 (Dave Kingman, 1984-86) Career, Grand Slams 9 (Mark McGwire, 1986-97) Career, Inside The Park 4 (Reggie Jackson, 1968-75, 87) Career, Leadoff. 43 (Rickey Henderson, 1979-84, 89-95, 98) Season, Right Hander 52 (Mark McGwire, 1996) Season, Switch Hitter 35 (Nick Swisher, 2006) Season, Designated Hitter 4 (Jeff Burroughs, 1982) Season, Grand Slams 4 (Jason Giambi, 2000) Season, Inside The Park 2 (Reggie Jackson, 1968) Season, Leadoff 7 (Rickey Henderson, 1993) Season, Rookie 49 (Mark McGwire, 1987) Season, Rookie 49 (Mark McGwire, 1987 and 1996) 28 (Jose Canseco, 1991) Month 15 (Mark McGwire, May, 1987) Game 3 (13 times, last: Erubiel Durazo at Baltimore, August 18, 2004) Game, Both Sides of Plate seven times, last: Nick Swisher	Most Walks Career,
(September 9, 2007 at Texas) Two Consecutive Games 5 (Mark McGwire, June 27-28, 1987)	Career
5 (Mark McGwire, June 10-11, 1995) Inning 2 (Mark McGwire, September 22, 1996; 5th inn.) Consecutive Games With Home Run 6 (Frank Thomas, Sept. 5-11, 2006) Consecutive At Bats With Home Run	Season .20 (Don Baylor, 1976) 20 (Jason Kendall, 2005) Season, Rookie .15 (Olmedo Saenz, 1999) Game .2 (30 times. Last: Jack Cust vs. Seattle, September 7, 2010)
(Mike Epstein vs. Washington, June 15-16, 1971) Home Run, First Major League At Bat twice:	Most Sacrifice Hits Career
(Joe Keough, August 7, 1968 at New York, G#2) (Terry Steinbach, September 12, 1986 at Cleveland) Most RBI	Season .22 (Dwayne Murphy, 1980) Season, Rookie .21 (Phil Garner, 1975) Game .2 (61 times. Last: Daric Barton
Career	at Los Angeles (AL), April 11, 2010)
Season, Left Hander	Most Sacrifice Flies 59 (Mark McGwire, 1986-97) Career. 59 (Mark McGwire, 1986-97) Season 14 (Dave Kingman, 1984) Season, Rookie 9 (Jose Canseco, 1986) Game 2 (25 times. Last: Coco Crisp vs. Texas, August 7, 2010)
Game 10 (Reggie Jackson at Boston, June 14, 1969) Inning 6 (Matt Stairs vs. California, July 5, 1996; 1st inn.) Consecutive Games With RBI	Most Grounded Into Double Plays Career
Most Total Bases Career 2640 (Rickey Henderson 1979-84, 89-95, 98)	vs. Los Angeles (AL), June 9, 2010)
Career	Most Stolen Bases Career

Oakland Athletics Records, continued	
Most Caught Stealing	Most Shutouts
Career	Career
Season	Season
Season, Rookie 21 (Mike Edwards, 1978)	Season, Rookie 2 (Vida Blue, 1970)
Game 3 (Rickey Henderson at California, July 27, 1982)	2 (John Johnson, 1978) 2 (Chris Codiroli, 1983)
INDIVIDUAL PITCHING	Consecutive 3 (Mike Torrez, September 3, 7, 11, 1976) 3 (Bobby Witt, June 23, 28, July 3, 1994)
Most Games Won 131 (Jim Hunter, 1968-74)	Consecutive Scoreless IP, Reliever39.0 (Brad Ziegler, 2008) Consecutive Scoreless IP, Starter 37.0 (Mike Torrez, 1976)
Season, Right Hander 27 (Bob Welch, 1990)	Most Innings Pitched
Season, Left Hander	Career
Season, Rookie	Season
Consecutive	Season, Rookie
	Game
Most Games Lost	vs. Seattle, August 10, 1900)
Career	Hits
Season, Left Hander	Career, Most
Season, Rookie 19 (Rick Langford, 1977)	Season, Most
Consecutive	Season, Low-Hit Games (0,1,2) 3 (Ron Darling, 1992)
Consecutive over two seasons	3 (Mike Torrez, 1976)
,	3 (Jim Hunter, 1972)
Most Saves	Game, Most .17 (Mike Norris vs. Milwaukee, Sept. 26, 1980) Game, Fewest
Career	Jim Hunter vs. Minnesota, May 8, 1968 (Perfect game)
Season, Left Hander 17 (Alan Embree, 2007)	Vida Blue vs. Minnesota, September 21, 1970
Season, Rookie	Vida Blue, Glenn Abbott, Paul Lindblad and Rollie Fingers vs. California, September 28, 1975
Consecutive Saves (since 1988) 40 (Dennis Eckersley, Sept. 15, 1991-Aug. 8, 1992)	Mike Warren vs. Chicago, September 29, 1983
осрі: 10, 1001 / nag. 0, 1002)	Dave Stewart at Toronto, June 29, 1990
Lowest Earned Run Average	Dallas Braden vs. Tampa Bay, May 9, 2010 (Perfect game)
Career	Consecutive Games, Fewest
Season, Reliever (min. 50 ip). 0.61 (Dennis Eckersley, 1990)	
Season, Rookie (min. 100 ip) 2.93 (Dave Hamilton, 1972)	Most Runs Career
Most Games	Season
Career	Season, Rookie
Season	Game 14 (Mike Oquist vs. New York, August 3, 1998)
Season, Rookie	Most Earned Runs
6 (Bob Locker, August 21-27, 1970)	Career
6 (Darold Knowles, August 7-12, 1972)	Season
6 (Buddy Groom, July 11-19, 1999)	Season, Rookie
Most Games Started Career	Most Walks
Season	Career 655 (Dave Stewart, 1986-92, 95)
Season, Rookie	Season
Consecutive	Season, Rookie
July 29, 1986 to July 17, 1995)	vs. Baltimore, August 31, 1992)
Most Complete Games	
Career	
Season, Rookie	
Consecutive 22 (Rick Langford, May 23-Sept. 12, 1980)	
Consecutive Won 9 (Rick Langford, July 15-Aug. 15, 1980)	

Most Strikeouts Game, nine innings . 16 (Jose Rijo at Seattle, April 19, 1986) Game, extra innings... 17 (Vida Blue vs. Cal., July 9, 1971) Two Consecutive Games . . 30 (Jose Rijo, April 19-24, 1986)

Three Consecutive Games. 38 (Jose Rijo, April 19-30, 1986)
Inning . 4 (Blake Stein, July 27, 1998 at Tampa Bay; 4th inn.)
4 (Erik Hiljus, June 30, 2001 at Texas; 7th inn.
Most Home Runs
Career
Season
Season, Rookie
Game 5 (Curt Young at Detroit, July 7, 1988)
5 (Dave Telgheder at Seattle, September 21, 1996)

Consecutive IP, No HR, Starter 137.0 (Vida Blue, May
2-August 1, 1976)
Consecutive IP, No HR, Reliever 90.1 (Paul Lindblad,
May 31, 1975 to April 13, 1976)
90.1 (Rollie Fingers, June 8 to October 2, 1976)

Most Hit Batters

Career	65 (Barry Zito, 2000-06)
Season	13 (Barry Zito, 2001, 2005 and 2006)
Season, Rookie .	
Game	3 (eight times. Last: Barry Zito
	vs. Los Angeles (AL), April 15, 2005)

Most Wild Pitches

Career	79 (Dave Stewart, 1986-92, 95)
Season	
Season, Rookie	15 (Blake Stein, 1998)
Game 4 (Stan Bah	nsen vs. California, July 5, 1975)

ATHLETICS TRIPLE PLAYS

Turned (20	; Philadelphia 12, Kansas	City 1, Oakland 7)
D-4-	0	Eta Litaria

5 (Ted Lilly vs. Atlanta, June 11, 2003)

aucipilia 12, Ralisas City	i, Oakialla 1)	
Opponent	Fielders	Batter
at St. Louis	Shean to Nichols to Davis	Bobby Wallace
vs. Washington	Davis to Murphy to Nichols	Jim Delahanty
vs. Cleveland	Collins to Baker to Davis	George Stovall
at Cleveland	Barry to Thomas to Baker to Houck	Ivy Olson
	to Barry to Collins to Baker to Oldring	
at Detroit	Walsh to Bush to Collins to McInnis to Schang	Bobby Veach
at Boston	Dykes to Galloway to Griffin	Eddie Foster
at St. Louis	Galloway to Young to Hauser	George Sisler
vs. Detroit	Galloway to Scheer to Hauser	Ty Cobb
at St. Louis	Gray to Wambsganns to Poole	George Sisler
vs. Washington	Boley to Bishop to Dykes	Ossie Bluege
vs. Washington	Richmond to Grimes to Astroth to Richmond to Wallaesa	Cecil Travis
vs. Chicago	Suder to Joost to Fain	Taffy Wright
vs. Boston	Campaneris to Green to Talton to Roof	Tony Conigliaro
at Baltimore	Gross to Klutts to Revering	Gary Roenicke
vs. Kansas City	Gross to Edwards to Revering	Al Cowens
vs. Texas	Gross to Armas to Chalk to Armas	John Grubb
vs. California	Picciolo to Revering	Don Baylor
vs. Detroit	Peters to Phillips to Almon to Gross	John Wockenfuss
vs. Detroit at Las Vegas	Young to Gates to Giambi to Steinbach	Bobby Higginson
at New York	Velarde unassisted	Shane Spencer
	at St. Louis vs. Washington vs. Cleveland at Cleveland at Detroit at Boston at St. Louis vs. Detroit at St. Louis vs. Detroit at St. Louis vs. Washington vs. Washington vs. Washington vs. Chicago vs. Boston at Baltimore vs. Kansas City vs. Texas vs. California vs. Detroit vs. Detroit vs. Detroit vs. Detroit	at St. Louis vs. Washington vs. Cleveland cOllins to Baker to Davis at Cleveland Barry to Thomas to Baker to Houck to Barry to Collins to Baker to Oldring at Detroit Walsh to Bush to Collins to McInnis to Schang at Boston Dykes to Galloway to Griffin at St. Louis Galloway to Young to Hauser vs. Detroit Galloway to Young to Hauser st. Louis Gray to Wambsganns to Poole vs. Washington vs. Washington vs. Chicago Suder to Joost to Fain vs. Boston Campaneris to Green to Talton to Roof at Baltimore gross to Klutts to Revering vs. Texas Gross to Armas to Chalk to Armas vs. California vs. Detroit peters to Phillips to Almon to Gross vs. Detroit at Las Vegas Young to Gates to Giambi to Steinbach

Grounded Into (34; Philadelphia 23, Kansas City 3, Oakland 8)

June 24, 1902 at Baltimore by Topsy Hartsel May 5, 1903 at New York by Harry Davis August 18, 1903 at St. Louis by Lave Cross May 19, 1911 at Detroit by Harry Davis July 16, 1911 at St. Louis by Amos Strunk August 11, 1912 at Chicago by Jack Coombs April 29, 1914 vs. Washington by Jack Barry May 8, 1914 at Washington by Jack Lapp July 24, 1915 at Cleveland by Nap Lajoie August 23, 1917 at Detroit by Stuffy McInnis September 5, 1919 vs. Boston by Terry Turner August 25, 1925 at Cleveland by Chick Galloway June 24, 1926 vs. Washington by Max Bishop April 26, 1929 vs. New York by Sammy Hale September 21, 1931 vs. Detroit by Jimmie Dykes June 19, 1932 at St. Louis by Mule Haas July 21, 1934 at Detroit by Charlie Berry

April 27, 1935 vs. New York by Jimmie Foxx September 20, 1936 vs. Boston by Chubby Dean April 26, 1937 at New York by Chubby Dean May 11, 1938 vs. St. Louis by Wally Moses June 11, 1946 vs. Chicago by Irv Hall August 14, 1951 vs. Boston by Hank Majeski August 3, 1955 vs. Baltimore by Art Ceccarelli May 16, 1957 at New York by Alex Kellner July 23, 1960 at Washington by Whitey Herzog June 23, 1968 vs. Washington by Dave Duncan July 7, 1973 at Baltimore by Gene Tenace August 8, 1977 at Texas by Manny Sanguillen August 12, 1986 vs. Seattle by Carney Lansford August 8, 1990 vs. Baltimore by Willie Randolph May 14, 1994 at Kansas City by Geronimo Berroa April 22, 2010 vs. New York (AL) by Kurt Suzuki August 9, 2010 at Seattle by Mark Ellis

FRANCHISE CAREER BATTING LEADERS


Games Campaneris 1795 Henderson 1704 Dykes 1702 Bando 1468 Johnson, B. 1459 Suder 1421 Davis, H. 1413 Murphy, Da. 1411 Miller 1361 Valo 1361 Runs Henderson 1270 Johnson, B. 997 Campaneris 983 Foxx 975 Simmons 969 Bishop 882 Dykes 881 Cochrane 823 Davis, H. 811 McGwire 773	At Bats 7180 Campaneris 7180 Henderson 6140 Dykes 6023 Johnson, B 5428 Davis, H 5367 Bando 5145 Murphy, Da 5134 Simmons 5132 Suder 5085 Chavez 4783 Hits Campaneris 1882 Simmons 1827 Henderson 1768 Dykes 1705 Johnson, B 1617 Davis, H 1498 Foxx 1492 Murphy, Da 1488 Miller 1483 Lansford 1317 Cochrane 1317	Bert "Campy" Campaneris	
Doubles 365 Dykes 365 Simmons 348 Davis, H. 319 Johnson, B. 307 Miller 292 Henderson 289 Chavez 282 Murphy, Da. 275 Moses 274 Campaneris 270	Triples Murphy, Da. 102 Simmons. 98 Baker 88 Collins. 84 Davis, H. 83 Foxx. 79 Oldring 75 Hartsel 74 Miller. 73 Dykes 73	Home Runs McGwire 363 Foxx 302 Jackson 269 Canseco 254 Johnson, B 252 Chavez 230 Simmons 209 Giambi 198 Bando 192 Zernial 191	Runs Batted In Simmons. 1178 Foxx. 1074 Johnson, B. 1040 McGwire. 941 Bando. 796 Canseco. 793 Chavez. 787 Jackson. 776 Dykes. 764 Miller. 762 Davis, H. 762
Walks Henderson. 1227 Bishop. 1043 Johnson 853 McGwire 847 Valo 821 Bando 792 Foxx 781 Joost 768 Hartsell 733 Murphy, Dw. 694	Strikeouts Jackson 1226 Canseco 1096 McGwire 1043 Campaneris 933 Chavez 922 Henderson 915 Murphy, Dw 883 Green 785 Dykes 705 Bando 702	Total Bases Simmons. 2998 Johnson, B. 2824 Foxx 2813 Henderson. 2640 Campaneris 2502 Dykes 2477 McGwire 2451 Jackson 2323 Chavez 2288 Miller 2206	Extra Base Hits Simmons. 655 Foxx. 638 Johnson, B. 631 McGwire. 563 Chavez. 532 Jackson 530 Dykes 525 Henderson. 497 Davis, H. 470 Miller. 460
Stolen Bases Henderson	Batting Average Simmons. .356 Foxx. .339 Collins. .337 Cochrane .321 Baker .321 McInnis .313 Miller .311 Cramer .308 Moses .307 Hale .305 (Min. 2500 plate appearances)	Slugging Percentage	On-Base Percentage Foxx 440 Fain 426 Bishop 423 Collins 422 Cochrane 412 Henderson 409 Giambi 406 Valo 403 Simmons 398 Johnson, B 395 (Min. 2500 plate appearances)

OAKLAND CAREER BATTING LEADERS

Games Henderson. 1704 Bando. 1410 McGwire. 1329 Chavez. 1320 Jackson. 1311 Campaneris. 1295 Murphy. 1213 Lansford. 1203 Steinbach. 1199 Rudi. 1088 Runs. Henderson. 1270 McGwire. 773 Jackson. 743 Chavez. 730 Bando. 725 Campaneris. 722 Canseco. 662 Giambi. 640 Lansford. 617	At Bats Henderson. 6140 Campaneris 5159 Bando. 4991 Chavez 4783 Lansford 4568 Jackson 4568 McGwire 4448 Steinbach 4162 Murphy 4047 Canseco 3970 Hits Henderson. 1768 Campaneris 1355 Lansford 1317 Bando 1279 Chavez 1276 Jackson 1207 McGwire 1157 Steinbach 1100 Batti	Rickey Henderson	
Murphy 614 Doubles Henderson Henderson 289 Chavez 282 Giambi 241 Jackson 230 Rudi 214 Bando 208 Steinbach 205 Lansford 201 McGwire 195 Ellis 193	Rudi 1079 Triples 41 Henderson. 41 Campaneris 39 Rudi 32 Phillips 29 Lansford 23 Jackson 23 North. 23 Bando 22 Monday 21 Page 21 Ellis 21	Home Runs McGwire 363 Jackson 268 Canseco 254 Chavez 230 Giambi 198 Bando 192 Henderson 167 Tejada 156 Murphy 153 Steinbach 132	Runs Batted In McGwire 941 Canseco 793 Bando 789 Chavez 787 Jackson 770 Giambi 715 Henderson 648 Tejada 604 Steinbach 595 Murphy 563
Walks Henderson. 1227 McGwire. 847 Bando. 775 Murphy. 693 Giambi. 636 Jackson. 623 Chavez. 565 Tenace. 475 Canseco. 469 Phillips. 413	Strikeouts Jackson 1180 Canseco 1096 McGwire 1043 Chavez 922 Henderson 915 Murphy 883 Steinbach 689 Bando 675 Giambi 674 Cust 673	Total Bases Henderson. 2640 McGwire. 2451 Chavez. 2288 Jackson 2287 Bando. 2107 Canseco. 2012 Giambi 1949 Lansford. 1846 Steinbach. 1773 Campaneris. 1764	Extra Base Hits McGwire 563 Chavez 532 Jackson 521 Henderson 497 Canseco 448 Giambi 446 Bando 422 Rudi 362 Tejada 358 Steinbach 351
Stolen Bases Henderson	Batting Average Giambi .300 Berroa .293 Lansford .288 Henderson .288 Kotsay .282 Grieve .280 Steinbach .275 Griffin .273 Rudi .273 North .271 (Min. 1750 plate appearances)	Slugging Percentage McGwire .551 Giambi .531 Stairs .509 Canseco .507 Jackson .501 Berroa .499 Chavez .478 Grieve .475 Swisher .464 Tejada .460 (Min. 1750 plate appearances)	On-Base Percentage Henderson. 409 Giambi 406 Cust 381 McGwire 380 Tenace 374 Monday 371 Grieve 370 North 364 Stairs 363 Swisher 361 (Min. 1750 plate appearances)

FRANCHISE CAREER PITCHING LEADERS

Games	Games Started
Eckersley 525	Plank459
Plank 524	Hunter340
Fingers 502	Bender 288
Rommel 500	Grove 267
Lindblad 479	Walberg 267
Walberg 412	Blue 262
Grove 402	Rommel 249
Honeycutt 387	Stewart 245
Bender 385	Kellner 239
Hunter	Zito 222
Complete Games	Shutouts
Plank 362	Plank59
Bender 230	Waddell37
Grove 181	Bender
Waddell 168	Hunter31
Rommel 147	Blue 28
Coombs 136	Coombs 28
Walberg 126	Grove 20
Hunter 116	Rommel 18
Blue 105	Dygert16
Kellner 95	Bush 15
	Walberg 15
Wins	Losses
Plank 284	Plank 162
Grove 195	Rommel 119
Bender 193	Walberg 114
Rommel 171	Hunter 113
Hunter	Kellner 108
Walberg 134	Langford 105
Waddell 131	Bender 102
Blue 124	Harriss 93
Stewart 119	Blue 86
Coombs	Naylor83
Innings Pitched	Walks
Plank	Plank 913
Bender	Walberg 853
Rommel	Grove
Hunter2456.1	Odom
Grove	Rommel
Walberg	Kellner
Blue 1946.0	Hunter



Eddie Plank

Saves
Eckersley 320
Fingers 136
Taylor 100
Street 94
Isringhausen75
Howell
Bailey51
Koch44
Foulke44
Caudill
(Since 1969)
(
Strikeouts
Strikeouts
Strikeouts Plank1985
Strikeouts Plank
Strikeouts Plank. 1985 Waddell. 1576 Bender 1536
Strikeouts Plank. 1985 Waddell. 1576 Bender 1536 Grove 1523
Strikeouts Plank. 1985 Waddell. 1576 Bender 1536 Grove 1523 Hunter 1520
Strikeouts Plank. 1985 Waddell. 1576 Bender 1536 Grove 1523 Hunter. 1520 Blue 1315
Strikeouts Plank. 1985 Waddell. 1576 Bender 1536 Grove 1523 Hunter. 1520 Blue 1315 Stewart 1152
Strikeouts Plank. 1985 Waddell. 1576 Bender 1536 Grove 1523 Hunter. 1520 Blue 1315 Stewart 1152 Zito 1096
Strikeouts Plank. 1985 Waddell. 1576 Bender 1536 Grove 1523 Hunter. 1520 Blue 1315 Stewart 1152

ERA
Waddell1.97
Morgan 2.15
Bender 2.32
Plank 2.39
Coombs 2.60
Dygert2.65
Grove 2.88
Fingers 2.91
Holtzman2.92
Blue2.95
(Min. 700 innings pitched)

Won-Loss Percentage

Grove 195-79	./ 12
Hudson 92-39	.702
Mulder 81-42	.659
Bender 193-102	.654
Plank 284-162	.637
Coombs 115-67	.632
Earnshaw 98-58	.628
Zito 102-63	.618
Welch 96-60	.615
Waddell 131-82	.615
(Min. 100 decisions)	

DESIGNATED HITTER RULE

Marchildon 682

Stewart 655

A hitter may be designated to bat for the pitcher in any spot in the batting order in any game without affecting the status of the pitcher. The designated hitter must be selected and be included on the lineup cards presented to the umpire-in-chief prior to the game. Failure to do so precludes the use of a designated hitter for that game.

The designated hitter is "locked" into the batting order but may be removed for a pinch-hitter or pinch-runner, who in turn becomes the designated hitter. The designated hitter, while still in the game, may be used defensively but the pitcher then assumes the batting order of the replaced defensive player, thus terminating the designated hitter role. The designated hitter is eligible for all American League batting titles.

Waddell. 1869.1

Kellner 1730.1

OAKLAND CAREER PITCHING LEADERS

•			
Games 525	Games Started	Maria Contract of the	
Eckersley 525	Blue		-
Fingers 502	Hunter	POTENTIAL COLUMN	R
Lindblad 391	Stewart 245		2007
Honeycutt 387	Zito	Section 1	THE STATE OF
Groom 301	Welch 195		
Nelson 281	Langford 195		20
Taylor 281	Hudson 183	-1(1)	
Blue 273	Odom 178	The state of the s	
Hunter	McCatty 161		
Mohler 262	Norris 157	11000	
Complete Games	Shutouts		
Blue 105	Blue 28		
Hunter96	Hunter24	1	Acceptance
Langford 85	Holtzman 13	7/	
Holtzman 54	Odom 11		MATERIA SEA
Keough 53	Dobson 10	10	ASSESSED VIII
Norris 52	Langford 10		1
Stewart 49	Stewart 9	Annual Control of the	
McCatty 45	Hudson8		
Dobson 42	Mulder	Jim "Catfish" Hunter	
Odom	four players tied 7		
Odolii	lour players lieu		
Wins	Losses	Saves	ERA
Hunter	Langford 105	Eckersley 320	Eckersley 2.74
Blue 124	Blue 86	Fingers 136	Segui 2.78
Stewart 119	Stewart 78	Taylor 100	Duchscherer 2.82
Zito 102	Hunter77	Street 94	Fingers 2.91
Welch 96	Keough75	Isringhausen75	Holtzman 2.92
Hudson 92	Zito 63	Howell	Blue
Mulder	McCatty63	Bailey51	Lindblad 2.98
Holtzman	Odom 61	Koch44	Hunter3.00
Langford	Fingers 61	Foulke	
· ·	Filigels	FOUIKE44	Honeycutt 3.10
Odom 71	\A/-I-I-	Caudill 27	1 11 1 200
	Welch 60	Caudill 37	Hudson
	Welch 60	Caudill37	Hudson
Innings Pitched			(Min. 400 innings pitched)
Innings Pitched	Walks	Strikeouts	(Min. 400 innings pitched) Won-Loss Percentage
Blue1946.0	Walks Stewart 655	Strikeouts Blue1315	(Min. 400 innings pitched) Won-Loss Percentage Hudson 92-39 .702
Blue1946.0 Hunter1886.1	Walks Stewart 655 Blue 617	Strikeouts Blue 1315 Stewart 1152	(Min. 400 innings pitched) Won-Loss Percentage Hudson92-39 .702 Mulder81-42 .659
Blue	Walks Stewart 655 Blue 617 Odom 598	Strikeouts Blue 1315 Stewart 1152 Hunter 1139	(Min. 400 innings pitched) Won-Loss Percentage Hudson
Blue	Walks Stewart 655 Blue 617 Odom 598 Zito 560	Strikeouts Blue 1315 Stewart 1152 Hunter 1139 Zito 1096	(Min. 400 innings pitched) Won-Loss Percentage Hudson 92-39 .702 Mulder 81-42 .659 Hunter 131-77 .630 Zito 102-63 .618
Blue	Walks Stewart 655 Blue 617 Odom 598 Zito 560 McCatty 520	Strikeouts Blue 1315 Stewart 1152 Hunter 1139 Zito 1096 Hudson 899	(Min. 400 innings pitched) Won-Loss Percentage Hudson 92-39 .702 Mulder 81-42 .659 Hunter 131-77 .630 Zito 102-63 .618 Lindblad 42-26 .618
Blue 1946.0 Hunter 1886.1 Stewart 1717.1 Langford 1467.2 Zito 1430.1 Welch 1271.1	Walks Stewart 655 Blue 617 Odom 598 Zito 560 McCatty 520 Norris 499	Strikeouts Blue 1315 Stewart 1152 Hunter 1139 Zito 1096 Hudson 899 Fingers 784	(Min. 400 innings pitched) Won-Loss Percentage Hudson 92-39 .702 Mulder 81-42 .659 Hunter 131-77 .630 Zito 102-63 .618 Lindblad 42-26 .618 Welch 96-60 .615
Blue 1946.0 Hunter. 1886.1 Stewart 1717.1 Langford 1467.2 Zito 1430.1 Welch 1271.1 Hudson 1240.2	Walks Stewart 655 Blue 617 Odom 598 Zito 560 McCatty 520 Norris 499 Hunter 493	Strikeouts Blue 1315 Stewart 1152 Hunter 1139 Zito 1096 Hudson 899 Fingers 784 Welch 677	(Min. 400 innings pitched) Won-Loss Percentage Hudson
Blue 1946.0 Hunter 1886.1 Stewart 1717.1 Langford 1467.2 Zito 1430.1 Welch 1271.1	Walks Stewart 655 Blue 617 Odom 598 Zito 560 McCatty 520 Norris 499	Strikeouts Blue 1315 Stewart 1152 Hunter 1139 Zito 1096 Hudson 899 Fingers 784	(Min. 400 innings pitched) Won-Loss Percentage Hudson 92-39 .702 Mulder 81-42 .659 Hunter 131-77 .630 Zito 102-63 .618 Lindblad 42-26 .618 Welch 96-60 .615

LASTS BY A'S PITCHERS

Langford 402

Run: Trevor Cahill, June 17, 2009 at Los

Angeles

Hit: Ben Sheets, June 19, 2010 at St. Louis Double: Joe Kennedy, June 12, 2007 at Houston Triple: John Odom, August 22, 1971 vs. Boston

(Game 1)

Homer:

Eckersley 658

John Odom, September 4, 1972 vs.

California (Game 1)

RBI: Joe Kennedy, June 12, 2007 at Houston Walk: Dana Eveland, May 16, 2008 at Atlanta Stolen Base: Gene Nelson, July 3, 1988 at Toronto (pinch

runner)

Holtzman ... 77-55 .583

(Min. 60 decisions)

FRANCHISE SEASON BATTING LEADERS

Games Tejada (2003) 162 Long (2002) 162 Tejada (2002) 162 Long (2001) 162 Tejada (2001) 162 Griffin (1986) 162 Griffin (1985) 162 Bando (1973) 162 Bando (1969) 162 Bando (1968) 162 Siebern (1962) 162	At Bats Simmons (1932) 670 Tejada (2002) 662 Cramer (1933) 661 Simmons (1925) 658 Finney (1936) 653 Moses (1937) 649 Cramer (1934) 649 Damon (2001) 644 Cramer (1935) 644 Campaneris (1968) 642		
Runs Simmons (1930) 152 Foxx (1932) 151 Lajoie (1901) 145 Simmons (1932) 144 Collins (1912) 137 Joost (1949) 128 Foxx (1930) 127 Foxx (1933) 125 Collins (1913) 125 Jackson (1969) 123 Foxx (1929) 123	Hits Simmons (1925)	Al Simmons	
Doubles 53 Simmons (1926) 53 Moses (1937) 48 Lajoie (1901) 48 Giambi (2001) 47 McNair (1932) 47 H. Davis (1905) 47 Seybold (1903) 45 B. Johnson (1933) 44 five tied with 43	Triples Baker (1912) 21 Baker (1909) 19 Da. Murphy (1910) 18 Da. Murphy (1904) 17 Simmons (1930) 16 Miller (1929) 16 Strunk (1915) 16 Cimoli (1962) 15 Witt (1916) 15 Baker (1910) 15 Collins (1910) 15	Home Runs Foxx (1932) 58 McGwire (1996) 52 McGwire (1987) 49 Foxx (1933) 48 Jackson (1969) 47 Canseco (1991) 44 Foxx (1934) 44 Giambi (2000) 43 McGwire (1992) 42 Canseco (1988) 42 Zernial (1953) 42	Runs Batted In Foxx (1932) 169 Simmons (1930) 165 Foxx (1933) 163 Simmons (1929) 157 Foxx (1930) 156 Simmons (1932) 151 Giambi (2000) 137 Tejada (2002) 131 Baker (1912) 130 Foxx (1934) 130
Walks Joost (1949)	Strikeouts 197 Cust (2008)	Total Bases Foxx (1932) 438 Foxx (1933) 403 Simmons (1930) 392 Simmons (1925) 392 Simmons (1929) 373 Simmons (1932) 367 Foxx (1930) 358 Moses (1937) 357 Foxx (1934) 352 Canseco (1988) 347	Extra Base Hits Foxx (1932) 100 Foxx (1933) 94 Simmons (1930) 93 Giambi (2001) 87 Jackson (1969) 86 Moses (1937) 86 Simmons (1929) 84 Foxx (1930) 83 Simmons (1926) 82 McGwire (1987) 81
Stolen Bases RHenderson (1982) . 130 RHenderson (1983) . 108 RHenderson (1980) . 100 Collins (1910) . 81 North (1976) . 75 Collins (1909) . 67 RHenderson (1998) . 66 RHenderson (1984) . 66 RHenderson (1990) . 65 Collins (1912) . 63	Batting Average Lajoie (1901)	Slugging Percentage Foxx (1932) 749 McGwire (1996) 730 Simmons (1930) 708 Foxx (1933) 703 Giambi (2001) .660 Foxx (1934) .653 Giambi (2000) .647 Lajoie (1901) .643 Simmons (1929) .642 Simmons (1931) .641	On-Base Percentage Giambi (2001) 477 Giambi (2000) 476 Foxx (1932) 469 McGwire (1996) 467 Foxx (1929) 463 Lajoie (1901) 463 Foxx (1935) 461 Cochrane (1933) 459 Collins (1914) 452 Collins (1911) 451 Fain (1951) 451

OAKLAND SEASON BATTING LEADERS

Games Tejada (2003) 162 Long (2002) 162 Tejada (2002) 162 Tejada (2001) 162 Tejada (2001) 162 Tejada (2001) 162 Griffin (1986) 162 Bando (1973) 162 Bando (1969) 162 Bando (1969) 162 Bando (1968) 162 Runs Jackson (1969) 123 Canseco (1988) 120 RHenderson (1980) 119 Giambi (1999) 115 Canseco (1991) 115 RHenderson (1984) 113 RHenderson (1980) 113 RHenderson (1980) 113 Giambi (2001) 109 three players tied 108	At Bats Tejada (2002) 662 Damon (2001) 644 Campaneris (1968) 642 Tejada (2003) 636 Sierra (1993) 630 Canseco (1987) 630 Long (2001) 629 Armas (1980) 628 Chavez (2005) 625 Campaneris (1972) 625 Hits Tejada (2002) 204 Kotsay (2004) 190 Canseco (1988) 187 Lansford (1989) 185 Washington (1975) 182 Giambi (1972) 181 Rudi (1972) 181 Lansford (1984) 179 RHenderson (1980) 179 Giambi (2001) 178 Long (2001) 178	Reggie Jackson	
Doubles 47 Giambi (2001) 47 Chavez (2001) 43 Tejada (2003) 42 Grieve (1998) 41 Giambi (1997) 41 Chavez (2005) 40 Grieve (2000) 40 Giambi (1996) 40 five players tied 39	Triples Garner (1976) 12 Polonia (1987) 10 Byrnes (2003) 9 Rudi (1972) 9 Campaneris (1968) 9 Pennington (2010) 8 Armas (1980) 8 Page (1977) 8 Campaneris (1974) 8 seven players tied 7	Home Runs McGwire (1996) 52 McGwire (1987) 49 Jackson (1969) 47 Canseco (1991) 44 Giambi (2000) 43 McGwire (1992) 42 Canseco (1988) 42 Thomas (2006) 39 McGwire (1995) 39 McGwire (1990) 39	Runs Batted In Giambi (2000)
Walks 137 Giambi (2000) 129 RHenderson (1998) 118 Bando (1970) 118 RHenderson (1980) 117 McGwire (1996) 116 RHenderson (1982) 116 Jackson (1969) 114 Bando (1969) 111 Cust (2008) 111	Strikeouts Cust (2008) 197 Cust (2009) 185 Canseco (1986) 175 Jackson (1968) 171 Cust (2007) 164 Jackson (1971) 161 Canseco (1990) 158 Canseco (1987) 157 Swisher (2006) 152 Canseco (1991) 152	Total Bases Canseco (1988) 347 McGwire (1987) 344 Giambi (2001) 343 Tejada (2002) 336 Jackson (1969) 334 Giambi (2000) 330 Giambi (1999) 318 Canseco (1991) 318 Armas (1980) 314 Berroa (1996) 312	Extra Base Hits Giambi (2001)
Stolen Bases RHenderson (1982) . 130 RHenderson (1983) . 108 RHenderson (1980) . 100 North (1976) . 75 RHenderson (1998) . 66 RHenderson (1984) . 66 RHenderson (1990) . 65 Campaneris (1969) . 62 Campaneris (1968) . 62 RHenderson (1991) . 58	Batting Average Giambi (2001)	Slugging Percentage McGwire (1996) 730 Giambi (2001) 660 Giambi (2000) 647 McGwire (1987) 618 Jackson (1969) 608 McGwire (1992) 585 RHenderson (1990) 577 Canseco (1988) 569 Jaha (1999) 556 Canseco (1991) 556	On-Base Percentage Giambi (2001)

FRANCHISE SEASON PITCHING LEADERS

Games Koch (2002) 84 Wyatt (1964) 81 Groom (1997) 78 Groom (1999) 76 Fingers (1974) 76 Breslow (2010) 75 Bradford (2002) 75 Groom (1998) 75 Fingers (1975) 75 Wuertz (2009) 74 Lacey (1978) 74	Games Started Waddell (1904)		
Complete Games Waddell (1904) 39 Plank (1904) 37 Plank (1905) 35 Coombs (1910) 35 Fraser (1901) 35 Waddell (1903) 34 Plank (1907) 33 Plank (1903) 33 Plank (1902) 31 Myers (1916) 31 Henley (1904) 31	Shutouts Coombs (1910) 13 Blue (1971) 8 Plank (1907) 8 Waddell (1906) 8 Waddell (1904) 8 Bush (1916) 8 six players tied 7	Lefty Grove	The state of the s
Wins Grove (1931) 31 Coombs (1910) 31 Grove (1930) 28 Coombs (1911) 28 Welch (1990) 27 Rommell (1922) 27 Waddell (1905) 27 Plank (1904) 26 Plank (1912) 26 three players tied 25	Losses Perry (1920) 25 Bush (1916) 24 Myers (1916) 23 Rommel (1921) 23 Naylor (1920) 23 Wyckoff (1915) 22 Ditmar (1956) 22 Kelley (1937) 21 Harris (1943) 21 nine tied with 20	Saves Eckersley (1992) 51 Eckersley (1990) 48 Eckersley (1988) 45 Koch (2002) 44 Foulke (2003) 43 Eckersley (1991) 43 Street (2006) 37 Eckersley (1993) 36 Caudill (1984) 36 Isringhausen (2001) 34 (Since 1969)	ERA Coombs (1910)
Innings Pitched Waddell (1904) 383.0 Plank (1904) 357.1 Coombs (1910) 353.0 Plank (1905) 346.2 Plank (1907) 343.2 Coombs (1911) 336.2 Plank (1903) 336.0 Perry (1918) 332.1 Fraser (1901) 331.0 Waddell (1905) 328.2	Walks Myers (1916) 168 Wyckoff (1915) 165 Marchildon (1947) 141 Marchildon (1942) 140 Earnshaw (1930) 139 Cain (1933) 137 Fraser (1901) 132 Grove (1925) 131 Marchildon (1948) 131 Bush (1916) 130	Strikeouts Waddell (1904) 349 Waddell (1903) 302 Blue (1971) 301 Waddell (1905) 287 Waddell (1907) 232 Coombs (1910) 224 Plank (1905) 210 Waddell (1902) 210 Grove (1930) 209 three players tied 205	Won-Loss Percentage Grove (1931) 31-4 886 Bender (1914) 17-3 850 Grove (1930) 28-5 848 Zito (2002) 23-5 821 Bender (1910) 23-6 818 Plank (1912) 26-6 813 Hunter (1973) 21-5 808 Coombs (1910) 31-9 775 Waddell (1902) 24-7 774

RELIEF PITCHERS SAVE RULE

Waddell (1902) . . 24-7 .774 Shantz (1952)... 24-7 .774 (Min. 20 decisions)

A pitcher is credited with a save when he meets all three of the following conditions:

- 1. He is the finishing pitcher in a game won by his club, and
- 2. He is not the winning pitcher, and

- 3. He qualifies under one of the following conditions:
 - a. He enters the game with a lead of no more than three runs and pitches for at least one inning, or
 - b. He enters the game with the potential tying run either on base, at bat, or on deck (that is, the potential tying run is either on base or is one of the first two batsmen he faces), or
 - c. He pitches effectively for at least three innings

OAKLAND SEASON PITCHING LEADERS

Games Koch (2002) 84 Groom (1997) 78 Groom (1999) 76 Fingers (1974) 76 Breslow (2010) 75 Bradford (2002) 75 Groom (1998) 75 Fingers (1975) 75 Wuertz (2009) 74 Lacey (1978) 74	Games Started Hunter (1974) 41 Blue (1974) 40 Holtzman (1973) 40 Dobson (1970) 40 Hunter (1970) 40 Torrez (1976) 39 Blue (1971) 39 Blue (1977) 38 Blue (1975) 38 Holtzman (1975) 38 Holtzman (1974) 38		
Complete Games Langford (1980) 28 Norris (1980) 24 Blue (1971) 24 Hunter (1974) 23 Keough (1980) 20 Blue (1976) 20 Langford (1981) 18 six players tied 16	Shutouts Blue (1971) 8 Blue (1976) 6 Hunter (1974) 6 Nash (1968) 6 Hunter (1972) 5 Dobson (1970) 5 10 players tied 4	Vida Blue	
Wins Welch (1990) 27 Hunter (1974) 25 Blue (1971) 24 Zito (2002) 23 Stewart (1990) 22 Norris (1980) 22 Blue (1975) 22 seven players tied 21	Losses Kingman (1980) 20 Blue (1977) 19 Langford (1977) 19 Keough (1982) 18 Keough (1979) 17 Holtzman (1974) 17 Candiotti (1998) 16 Langford (1982) 16 Langford (1979) 16 Smith (2008) 16	Saves Eckersley (1992) 51 Eckersley (1990) 48 Eckersley (1988) 45 Koch (2002) 44 Foulke (2003) 43 Eckersley (1991) 43 Street (2006) 37 Eckersley (1993) 36 Caudill (1984) 36 Isringhausen (2001) 34	ERA Blue (1971)
Innings Pitched Hunter (1974) 318.0 Blue (1971) 312.0 Blue (1976) 298.0 Holtzman (1973) 297.1 Hunter (1972) 295.0 Langford (1980) 290.0 Norris (1980) 284.0 Blue (1974) 282.0 Blue (1977) 280.0	Walks Odom (1969) 112 Stewart (1988) 110 Rijo (1986) 108 Holtzman (1975) 108 Moore (1991) 105 Stewart (1991) 105 Stewart (1987) 105 Blue (1973) 105 Moore (1992) 103	Strikeouts Blue (1971) 301 Zito (2001) 205 Stottlemyre (1995) 205 Stewart (1987) 205 Haren (2007) 192 Stewart (1988) 192 Hunter (1972) 191 Blue (1975) 189 Zito (2002) 182	Won-Loss Percentage Zito (2002)

LONGEST STREAKS BY OAKLAND A'S PITCHERS

Hudson (2001) 181

Hunter (1971) 181

Scoreles	SS	Homerles	SS
37	August 13 to August 17, 1983	136.2	June 19-July 4, 1974
29	June 11 to June 14, 1968	96.0	June 23-July 4, 1999
29	August 27 to August 31, 1996	92.0	July 28-August 6, 1970
29	April 9 to April 12, 1978	91.2	April 11-21, 1971
29	May 27 to May 30, 1976	83.0	June 24-July 2, 1978
29	June 3 to June 5, 1972	80.0	May 9-20, 1977
29	July 30 to August 2, 1972	77.0	May 21-31, 1977
29	July 21 to July 24, 1968		•

Appier (2000) 102

Plunk (1986).......... 102

Blue (1975)......278.0

Mulder (2001)... 21-8 .724 (Min. 20 decisions)

ATHLETICS YEAR-BY-YEAR BATTING

Year	AVG.	AB	R	Н	2B	3B	HR	RBI	ВВ	so	SH	SF	НР	SB	CS	SLG	OBA
1901	.289	4882	805	1409	239	87	35	665	301	344	78		53	173		.395	.337
1902	.287	4762	775	1369	235	67	38	673	343	293	118		38	201		.389	.340
1903	.264	4673	597	1236	227	68	32	502	268	513	101		32	157		.363	.309
1904	.249	5088	557	1266	197	77	31	486	313	605	137		41	137		.336	.298
1905	.255	5146	623	1310	256	51	24	511	376	644	165		34	190		.338	.310
1906	.247	4883	561	1206	213	49	32	489	385		157		43	165		.330	.308
1907	.255	5010	582	1276	220	44	22	485	384		176		27	137		.329	.311
1908	.223	5065	486	1131	183	50	21	392	368		177		37	116		.292	.281
1909	.256	4906	605	1257	186	88	21	498	403		248		64	205		.343	.321
1910	.266	5154	673	1373	191	105	19	541	409		196		47	207		.355	.326
1911	.296	5199	861	1540	237	93	35	692	424		232		65	226		.398	.357
1912	.282	5111	779	1442	204	108	22	620	485		201		38	258		.377	.349
1913	.280	5044	794	1412	223	80	33	660	534	547	174		65	221		.375	.356
1914	.272	5126	749	1392	165	80	29	627	545	517	218		52	231	188	.352	.348
1915	.237	5081	545	1204	183	72	16	440	436	634	137		54	127	89	.311	.304
1916	.242	5010	447	1212	169	65	19	380	406	631	157		30	151		.313	.303
1917	.254	5109	529	1296	177	62	17	457	435	519	205		33	112		.323	.316
1918	.243	4278	412	1039	124	44	22 35	356	343	485	124		26 30	83		.308	.303
1919	.244	4730	457	1156	175	71		396	349	565	125		43	103	07	.334	.300
1920 1921	.252 .274	5256 5465	558 657	1324 1497	220 256	49 64	44 82	470 601	353 424	593 565	169 136		43 29	50 69	67 56	.338	.304
1921	.270	5211	705	1497	229	63	111	631	437	591	170		34	60	63	.402	.331
1923	.271	5196	661	1409	229	64	53	577	445	517	170		44	72	62	.370	.334
1924	.281	5184	685	1459	251	59	63	608	374	482	157		38	79	66	.389	.334
1925	.307	5399	831	1659	298	79	76	767	453	432	187		31	67	59	.434	.364
1926	.269	5046	677	1359	259	65	61	619	523	452	238		26	56	46	.383	.341
1927	.303	5296	841	1606	281	70	56	767	551	326	219		30	101	63	.414	.372
1928	.295	5226	829	1540	323	75	89	759	533	442	196		37	59	48	.436	.364
1929	.296	5204	901	1539	288	76	122	845	543	440	214		29	61	38	.451	.365
1930	.294	5345	951	1573	319	74	125	895	599	531	188		31	48	33	.452	.369
1931	.287	5377	858	1544	311	64	118	798	528	543	78		35	25	23	.435	.355
1932	.290	5537	981	1606	303	52	172	923	647	630	94		21	38	23	.457	.366
1933	.285	5330	875	1519	297	57	139	831	625	618	80		15	34	34	.440	.362
1934	.280	5317	764	1491	236	50	144	708	491	584	99		13	57	35	.425	.343
1935	.279	5269	710	1470	243	44	112	671	475	602	86		17	43	35	.406	.341
1936	.269	5373	714	1443	240	60	72	663	524	590	74		19	59	43	.376	.336
1937	.267	5228	699	1398	278	60	94	649	583	557	70		5	95	48	.397	.341
1938	.270	5229	726	1410	243	62	98	686	605	590	78		22	65	53	.396	.348
1939	.271	5309	711	1438	282	55	98	666	503	532	138		15	60	34	.400	.336
1940	.262	5304	703	1391	242	53	105	648	556	656	69		19	48	33	.387	.334
1941	.268	5336	713	1431	240	69	85	660	574	588	76		8	27	36	.387	.340
1942 1943	.249	5285	549	1315 1219	213 174	46 44	33	517 462	440	490 465	74		23 29	44 55	45 42	.325	.309
1943	.232 .257	5244 5312	497 525	1364	169	44	26 36	402	430 422	490	95 121		29 17	42	32	.297 .327	.294 .314
1945	.245	5296	494	1297	201	37	33	440	449	463	96		19	25	45	.316	.306
1946	.253	5200	529	1317	220	51	40	481	482	594	105		9	39	30	.338	.318
1947	.252	5198	633	1311	218	52	61	581	605	563	144		24	37	33	.349	.333
1948	.260	5181	729	1345	231	47	68	685	726	523	120		22	40	32	.362	.353
1949	.260	5123	726	1331	214	49	82	680	783	493	117		25	36	25	.369	.361
1950	.261	5212	670	1361	204	53	100	627	685	493	73		23	42	25	.378	.349
1951	.262	5277	736	1381	262	43	102	685	677	565	61		34	47	36	.386	.349
1952	.253	5163	664	1305	212	35	89	634	683	561	102		27	52	43	.359	.343
1953	.256	5455	632	1398	205	38	116	588	498	602	51		24	41	24	.372	.321
1954	.236	5206	542	1228	191	41	94	503	504	677	54	31	28	30	29	.342	.305
Phila.	.266		36513		12386		3502		26237		7327		1674				.333
		278846		74211		3308		32670						5003		.372	

Year	AVG.	AB	R	Н	2B	3B	HR	RBI	BB	SO	SH	SF	HP	SB	CS	SLG	OBA
1955	.261	5335	638	1395	189	46	121	593	463	725	57	34	26	22	36	.382	.322
1956	.252	5256	619	1325	204	41	112	581	480	727	67	37	20	40	30	.370	.315
1957	.244	5170	563	1262	195	40	166	535	364	760	62	36	24	35	27	.394	.295
1958	.247	5261	642	1297	196	50	138	605	452	747	64	43	25	22	36	.381	.307
1959	.263	5264	681	1383	231	43	117	638	481	780	69	38	33	34	24	.390	.326
1960	.249	5226	615	1303	212	34	110	566	513	744	75	32	12	16	11	.366	.316
1961 1962	.247 .263	5423 5576	683 745	1342 1467	216 220	47 58	90 116	632 691	580 556	772 803	89 78	47 50	25 42	58 76	22 21	.354 .386	.320 .332
1963	.247	5495	615	1356	225	38	95	582	529	829	77	46	25	47	26	.353	.313
1964	.239	5524	621	1321	216	29	166	594	548	1104	53	25	42	34	20	.379	.311
1965	.240	5393	585	1294	186	59	110	546	521	1020	74	35	35	110	51	.358	.309
1966	.236	5328	564	1259	212	56	70	509	421	982	71	27	26	132	50	.337	.294
1967	.233	5349	533	1244	212	50	69	481	452	1019	59	36	42	132	59	.330	.296
K.C.	.248		8104		2714		1480		6360		895		377		413		.312
		69600		17248		591		7553		11012		486		758		.368	
1968	.240	5406	569	1300	192	40	94	522	472	1022	78	35	35	147	61	.343	.304
1969	.249	5614	740	1400	210	28	148	680	617	953	74	35	63	100	39	.376	.328
1970	.249	5376	678	1338	208	24	171	630	584	977	73	36	36	131	68	.392	.325
1971	.252	5494	691	1383	195	25	160	642	542	1018	80	38	37	80	53	.384	.321
1972	.240	5200	604	1248	195	29	134	565 714	463	886	100	36 52	47	87	48 57	.366	.306
1973 1974	.260 .247	5507 5331	758 689	1431 1315	216 205	28 37	147 132	714 637	595 568	919 876	67 60	53 51	35 38	128 164	57 93	.389 .373	.333 .321
1974	.254	5415	758	1376	205	33	151	703	609	846	74	35	აი 51	183	93 82	.391	.333
1976	.246	5353	686	1319	208	33	113	625	592	818	58	58	45	341	123	.361	.323
1977	.240	5358	605	1284	176	37	117	548	516	910	64	46	36	176	89	.352	.308
1978	.245	5321	532	1304	200	31	100	492	433	800	108	27	25	144	117	.351	.303
1979	.239	5348	573	1276	188	32	108	541	482	751	75	46	20	104	69	.346	.302
1980	.259	5495	686	1424	212	35	137	635	506	824	99	41	19	175	82	.385	.322
1981	.247	3677	458	910	119	26	104	430	342	647	46	32	16	98	47	.379	.312
1982	.236	5448	691	1286	211	27	149	659	582	948	50	54	20	232	87	.367	.309
1983	.262	5516	708	1447	237	28	121	662	524	872	55	62	31	235	98	.381	.326
1984	.259	5457	738	1415	257	29	158	697	568	871	37	77	22	145	64	.404	.327
1985	.264	5581	757	1475	230	34	155	690	508	861	63	47	16	117	58	.401	.325
1986	.252	5435	731	1370	213	25	163	683	553	983	56	51	32	139	61	.390	.322
1987	.260	5511	806	1432	263	33	199	761	593	1056	50	48	36	140	63	.428	.333
1988 1989	.263 .261	5602 5416	800 712	1474 1414	251 220	22 25	156 127	752 659	580 562	926 855	54 36	55 62	65 34	129 157	54 55	.399 .381	.336
1990	.254	5433	733	1379	209	23	164	693	651	992	60	48	46	144	51	.391	.336
1991	.248	5410	760	1342	246	19	159	716	642	981	41	49	50	151	64	.389	.331
1992	.258	5387	745	1389	219	24	142	693	707	831	72	59	49	143	59	.386	.346
1993	.254	5543	715	1408	260	21	158	679	622	1048	46	49	33	131	59	.394	.330
1994	.260	3885	549	1009	178	13	113	515	417	686	24	51	18	91	39	.399	.330
1995	.264	4916	730	1296	228	18	169	694	565	911	32	58	45	112	46	.420	.341
1996	.265	5630	861	1492	283	21	243	823	640	1114	35	39	58	58	35	.452	.344
1997	.260	5589	764	1451	274	23	197	714	642	1181	49	40	49	71	36	.423	.339
1998	.257	5490	804	1413	295	13	149	755	633	1122	58	46	55	131	47	.397	.338
1999	.259	5519	893	1430	287	20	235	845	770	1129	39	41	71	70	37	.446	.355
2000	.270	5560	947	1501	281	23	239	908	750	1159	26	44	52	40	15	.458	.360
2001	.264	5573	884	1469	334	22	199	835	640	1021	25	59	88	68	29	.439	.345
2002 2003	.261 .254	5558 5497	800 768	1450 1398	279 317	28 24	205 176	772 742	609 556	1008 898	20 22	36 53	68 59	46 48	20 14	.432 .417	.339 .327
2003	.254	5728	793	1545	336	15	189	752	608	1061	25	43	55	40 47	22	.433	.343
2004	.262	5627	772	1476	310	20	155	739	537	819	19	40	52	31	22	.407	.330
2006	.260	5500	771	1429	266	22	175	735	650	976	25	56	50	61	20	.412	.340
2007	.256	5577	741	1430	295	16	171	711	664	1119	18	56	49	52	20	.407	.338
2008	.242	5451	646	1318	270	23	125	610	574	1226	30	35	48	88	21	.369	.318
2009	.262	5584	759	1464	307	21	135	723	527	1046	31	54	50	133	48	.397	.328
2010	.256	5448	663	1396	276	30	109	619	527	1061	43	51	47	156	38	.378	.324
Oak.	.255		31068		10376		6651		24722		2197		1851		2310		.329
		231766		59106		1099		29200		41008		2032		5224		.395	
Year	Δ۱	/G.	AB	R		Н	2B	3B	HR	RBI	ВВ	SH	Н	p	SB	SLG	OBA
Totals			30212	75685	15050		25476	4998	11633	69423	57319	10419			985	.381	.329
						-	-						200	.,			

ATHLETICS YEAR-BY-YEAR PITCHING

Year	ERA	CG	sv	SHO	IP	Н	R	ER	HR	ВВ	SO	НВ	WP	OPP. AVG.
1901	4.00	124		6	1200.2	1346	761	534	20	374	350	59	40	.280
1902	3.29	114		5	1216.1	1292	636	444	33	368	455	63	29	.273
1903	2.98	112		10	1207.1	1124	519	400	20	315	728	71	38	.249
1904	2.35	136		26	1361.1	1149	503	355	13	366	887	63	23	.227
1905	2.19	117		19	1383.1	1137	492	337	21	409	895	63	40	.228
1906	2.60	107		19	1322.0	1135	543	382	9	425	749	57	30	.235
1907	2.35	106		27	1354.2	1106	511	353	13	378	789	67	36	.222
1908	2.56	102		23	1400.1	1194	562	398	10	410	741	53	46	.235
1909	1.93	110		27	1378.0	1069	408	296	9	386	728	62	31	.218
1910	1.79	123		24	1421.2	1103	441	282	8	450	789	55	42	.221
1911	3.01	97		13	1375.2	1343	601	460	17	487	739	81	34	.265
1912	3.32	95		11	1357.0	1273	658	501	12	518	601	57	30	.258
1913	3.19	69		17	1351.1	1200	592	479	24	532	630	39	48	.229
1914	2.78	89		24	1404.0	1264	529	433	18	521	720	28	37	.249
1915	4.29	78		6	1348.1	1358	888	643	22	827	588	57	68	.278
1916	3.92	94		11	1343.2	1311	776	585	26	715	575	31	53	.267
1917	3.27	80		8	1365.2	1310	691	496	23	562	516	23	37	.250
1918	3.22	80		13	1156.0	1106	538	413	13	486	277	35	20	.264
1919	4.26	72		1	1239.1	1371	742	587	44	503	417	29	25	.290
1920	3.93	79		6	1380.1	1612	834	602	56	461	423	40	27	.300
1921	4.61	75		2	1400.1	1645	894	717	85	548	431	32	34	.300
1922	4.59	73		4	1362.1	1573	830	695	107	469	373	32	22	.297
1923	4.08	65		7	1364.2	1465	761	619	68	550	400	23	23	.280
1924	4.39	68		8	1345.0	1527	778	656	43	597	371	28	19	.292
1925	3.87	61		8	1381.2	1468	713	594	60	544	495	36	30	.276
1926	3.00	62		10	1346.0	1362	570	448	38	451	571	31	22	.268
1927	3.97	66		8	1384.0	1467	726	611	65	442	553	36	18	.278
1928	3.36	81		15	1367.2	1349	615	511	66	424	607	22	19	.256
1929	3.44	70		9	1357.0	1371	615	519	73	487	573	15	28	.264
1930	4.28	72		8	1371.0	1457	751	652	84	488	672	20	25	.274
1931	3.47	97		12	1365.1	1342	626	526	73	457	574	9	20	.258
1932 1933	4.45 4.81	95 69		10 6	1386.0 1343.2	1477 1523	752 853	686 718	112	511	595 423	18	21 33	.271 .283
1934	5.01	68		8	1343.2	1429	838	745	77 84	644	423 480	17 23	33	
1934	5.12	58		o 7				745 754	73	693 704	460 469	25 25	35	.275
1936	6.08	68		3	1326.1 1352.1	1486 1645	869 1045	913	131	696	405	23	67	.285 .300
1937	4.85	65		6	1335.0	1490	854	720	105	613	469	17	40	.281
1938	5.48	56		4	1324.0	1573	956	806	142	599	473	18	28	.292
1939	5.79	50		6	1342.2	1687	1022	864	148	579	397	19	35	.307
1940	5.22	72		4	1345.0	1543	932	780	135	534	488	15	40	.283
1941	4.83	64		3	1365.1	1516	840	733	136	557	386	18	46	.279
1942	4.45	67		5	1374.2	1404	801	679	89	639	546	21	35	.263
1943	4.05	73		5	1394.0	1421	717	627	73	536	503	35	24	.265
1944	3.26	72		10	1397.1	1345	594	506	58	390	534	31	30	.252
1945	3.62	65		11	1381.0	1380	638	556	55	571	531	22	18	.262
1946	3.90	61		10	1342.2	1371	680	582	83	577	562	25	13	.264
1947	3.51	70		12	1391.1	1291	614	543	85	597	493	14	14	.247
1948	4.43	74		7	1368.2	1456	735	673	86	638	486	15	35	.275
1949	4.23	85		9	1365.0	1359	725	642	105	758	490	19	33	.263
1950	5.49	50		3	1346.1	1528	913	821	138	729	466	31	39	.287
1951	4.47	52		7	1358.0	1421	745	674	109	569	437	32	30	.272
1952	4.15	73		11	1384.1	1402	723	639	113	526	562	35	21	.263
1953	4.67	51		7	1409.0	1475	799	731	121	594	566	57	51	.271
1954	5.18	49		3	1371.1	1523	875	789	141	685	555	39	40	.285
Phila.	3.91	4281		544	72953.0	74574	38624	31709	3572	28889	29533	1887	1755	

OPP

Totals	3.99	5	667	1082	152488.0	152615	78576	67536	117	786 59	985	77838	4154	4460
Year	ERA		CG	SHO	IP	Н	R	ER		HR	BB	so	НВ	WP
Oak.	3.96	991	1645	445	61221.1	59655	29973	26925	6133	23461	38276	1733	2095	
2010	3.56	7	38	17	1431.2	1315	626	566	153	512	1070	38	42	.245
2009	4.26	2	38	10	1447.1	1486	761	685	156	523	1124	36	43	.265
2007 2008	4.28 4.01	4	36 33	9 7	1448.0	1468 1364	758 690	689 640	138 135	530 576	1036 1061	43 54	52 30	.263 .253
2006	4.21 4.28	5 4	54 36	11 0	1451.2 1448.0	1525	727 758	679 680	162	529 530	1003	55 43	43 52	.272
2005	3.69	9	38	12	1450.1	1315	658	594	154	504	1075	60	41	.241
2004	4.17	10	35	8	1471.1	1466	742	682	164	544	1034	68	39	.262
2003	3.63	16	48	14	1441.2	1336	643	582	140	499	1018	54	41	.246
2001	3.68	9	48	19	1452.0	1391	654	593	135	474	1021	62	42	.252
2000 2001	4.58 3.59	13	43 44	11 9	1435.1 1463.1	1535 1384	813 645	730 583	158 153	615 440	963 1117	48 46	46 42	.274 .249
1999	4.69	6 7	48 43	5 11	1438.1	1537	846 813	750 730	160	569 615	967	54 48	57 46	.274
1998	4.81	12	39	4	1434.0	1555	866	766	179	529	922	56	68	.276
1997	5.48	2	38	1	1445.1	1734	946	880	197	642	953	64	51	.301
1996	5.20	7	34	5	1456.1	1638	900	841	205	644	884	52	60	.287
1995	4.93	8	34	4	1273.0	1320	761	698	153	556	890	53	56	.269
1994	4.80	12	23	9	1003.1	979	589	535	128	510	732	34	42	.257
1992	3.73 4.90	8	30 42	2	1447.0	1551	846	791	157	680	864	49	39	.276
1991 1992	4.57 3.73	14 8	49 58	10 9	1444.1 1447.0	1425 1396	776 672	734 599	155 129	655 601	892 843	55 41	60 67	.260 .256
1990	3.18	18	64	16	1456.0	1287	570	514	123	494	831	27	50	.238
1989	3.09	17	57	20	1448.1	1287	576	497	103	510	930	28	71	.239
1988	3.44	22	64	9	1489.1	1376	620	569	116	553	983	29	62	.247
1987	4.32	18	40	6	1445.2	1442	789	694	176	531	1042	36	52	.258
1986	4.31	22	37	8	1433.0	1334	760	686	166	667	937	34	62	.247
1985	4.41	10	41	6	1453.0	1451	787	712	172	607	785	25	48	.259
1984	4.48	15	44	6	1434.0	1554	796	712	155	592	695	35	43 47	.203
1983	4.35	22	33	12	1456.0	1462	782	703	135	626	719	31	43	.263
1981 1982	3.30 4.54	60 42	10 22	11 6	993.0 1456.0	883 1506	403 819	364 735	80 177	370 648	505 697	28 30	30 58	.240 .268
1980	3.46	94 60	13	9	1471.2	1347	642 403	566 364	142	521 370	769 505	31	51 30	.244
1979	4.75	41	20	4	1429.1	1606	860	754	147	654	726	49	72	.288
1978	3.62	26	29	11	1433.1	1401	690	577	106	582	750	26	37	.259
1977	4.05	32	25	4	1436.2	1459	749	647	145	560	788	24	55	.265
1976	3.26	39	29	15	1459.1	1412	598	528	96	415	711	30	40	.255
1975	3.27	36	44	10	1448.0	1267	606	526	102	523	784	37	47	.236
1974	2.95	49	28	12	1439.2	1322	551	472	90	430	755	25	27	.246
1972	3.29	46	43	16	1417.2	1170 1311	457 615	532	96 143	494	797	30	52 52	.241
1971 1972	3.05 2.58	57 42	36 43	18 23	1469.1 1417.2	1229	564 457	498 406	131	501 418	999 862	33 19	37 29	.228 .226
1970	3.30	33	40	15	1442.2	1253	593	529	134	542	858	34	56	.234
1969	3.71	42	36	14	1480.2	1356	678	611	163	586	887	39	55	.245
1968	2.94	45	29	18	1455.2	1220	544	476	124	505	997	31	55	.227
K.C.	4.37	395		93	18313.7	18386	9984	8902	2081	7635	10029	534	610	.200
1966 1967	3.56 3.68	19 26		11 10	1435.0	1281 1265	648 660	567 584	106 125	630 558	990	39 37	52 44	.241
1965	4.24	18		7	1433.0 1435.0	1399	755 640	675 567	161	574 620	882 854	39	67 52	.256
1964	4.71	18		6	1455.2	1516	836	761	220	614	966	54	55	.269
1963	3.92	35		11	1458.0	1417	704	635	156	540	887	44	43	.256
1962	4.79	32		4	1434.0	1450	837	764	199	655	825	42	63	.263
1961	4.74	32		5	1415.0	1519	863	746	141	629	703	53	58	.275
1960	4.38	44		4	1374.0	1428	756	668	160	525	664	43	37	.271
1959	4.35	44		8	1360.2	1452	760	658	148	492	703	46	41	.274
1957 1958	4.19 4.15	26 42		9	1369.2 1398.1	1344 1405	710 713	637 645	153 150	565 467	626 721	25 28	45 31	.260 .262
1956	4.86	30		3 6	1370.1	1424	831	740	187	679	636	42	38	.271
1955	5.35	29		9	1382.0	1486	911	822	175	707	572	42	36	.278
Year	ERA	CG	SV	SHO	IP	Н	R	ER	HR	BB	SO	HB	WP	AVG.
														OPP.

ATHLETICS YEAR-BY-YEAR FIELDING

Year	AVG.	G	РО	Α	E	TC	DP	TP	PB
1901	.942	137	3600	1903	337	5840	93	0	23
1902	.953	137	3646	1819	270	5735	75	0	13
1903	.960	137	3618	1613	217	5448	66	0	20
1904	.959	155	4080	1835	250	6165	67	0	21
1905	.957	152	4101	1746	265	6112	64	0	21
1906	.955	149	3941	1728	267	5936	86	1	17
1907	.958	150	4046	1959	263	6268	67	0	14
1908	.957	157	4158	1886	272	6316	68	1	20
1909	.961	153	4105	1894	245	6244	92	1	14
1910	.965	155	4255	2001	230	6486	117	0	10
1911	.964	152	4121	1896	225	6242	100	0	14
1912 1913	.959 .966	153 153	4100 4048	2023 1958	263 212	6386 6218	115 108	0 1	17 13
1914	.966	158	4198		212	6349	116	1	25
1915	.947	154	4044	1938 2023	338	6405	118	0	17
1916	.951	154	4021	2126	314	6461	126	0	19
1917	.961	154	4021	2064	251	6393	106	0	17
1918	.959	130	3458	1850	228	5536	136	0	7
1919	.956	140	3702	1902	257	5861	96	1	9
1920	.959	156	4120	2173	266	6559	125	0	13
1921	.958	155	4182	2005	274	6461	144	0	14
1922	.966	155	4072	1978	215	6265	118	1	16
1923	.964	153	4064	1935	221	6220	127	1	23
1924	.971	152	4025	1943	180	6148	157	0	12
1925	.966	153	4117	1931	211	6259	148	0	13
1926	.972	150	4041	1869	171	6081	131	1	10
1927	.970	155	4161	1897	190	6248	124	1	10
1928	.970	153	4107	1728	181	6016	124	0	10
1929	.975	151	4065	1587	146	5798	117	0	10
1930	.976	154	4127	1651	145	5923	121	0	11
1931	.976	153	4088	1614	141	5843	151	0	10
1932	.979	154	4160	1736	124	6020	142	0	15
1933	.966	152	4032	1750	203	5985	121	0	9
1934	.967	153	4012	1809	196	6017	166	0	12
1935	.967	149	3964	1690	190	5844	150	0	11
1936	.965	154	4061	1773	209	6043	152	0	21
1937	.967	154	4002	1725	198	5925	150	0	15
1938	.965	154	3964	1637	206	5807	119	0	15
1939	.965	153	4028	1678	210	5916	131	0	14
1940	.960	154	4035	1667	238	5940	131	0	15
1941	.967	154	4095	1733	200	6028	150	0	20
1942	.968	154	4062	1678	188	5928	124	0	23
1943	.973	155	4180	1741	162	6083	148	0	19
1944	.971	155	4192	1745	176	6113	127	0	12
1945	.973	153	4140	1903	168	6211	160	0	9
1946	.971	155	4028	1594	167	5789	141	1	7
1947	.976	156	4174	1689	143	6006	161	0	5
1948	.981	154	4108	1710	113	5931	180	1	7
1949	.976	154	4102	1710	140	5952	217	0	10
1950	.974	154	4033	1732	155	5920	208	0	9
1951	.978	154	4073	1849	136	6058	204	0	12
1952	.977	155	4150	1766	140	6056	148	0	11
1953	.977	157	4218	1710	137	6065	161	0	15
1954	.971	156	4104	1655	169	5928	163	0	12
Phila.	.966	8213	218406	98155	11226	327787	6957	12	761

Year	AVG.	G	PO	Α	Е	TC	DP	TP	PB
1955	.976	155	4142	1729	146	6017	174	0	14
1956	.973	154	4111	1785	166	6062	187	0	19
1957	.979	154	4108	1720	125	5953	162	0	22
1958 1959	.979 .973	156 154	4196 4086	1730 1669	125 160	6051 5915	166 156	0 0	34 15
1960	.979	155	4122	1666	127	5915	149	0	17
1961	.972	162	4260	1755	175	6190	160	0	17
1962	.979	162	4294	1724	132	6150	131	0	25
1963	.980	162	4373	1722	127	6222	131	0	11
1964	.974	163	4361	1669	158	6188	152	0	18
1965	.977	162	4300	1620	139	6059	142	0	20
1966	.977	160	4320	1646	139	6105	154	1	20
1967	.978	161	4279	1533	132	5944	120	0	17
K.C.	.977	2060	54952	21968	1851	78771	1984	1	249
1968	.977	163	4367	1659	145	6171	136	0	20
1969	.979	162	4442	1788	136	6366	162	0	26
1970	.977	162	4328	1680	141	6149	152	0	12
1971	.981	161	4408	1660	117	6185	157	0 0	17 13
1972 1973	.979 .978	155 162	4253 4372	1689 1710	130 137	6072 6219	146 170	0	9
1974	.977	162	4319	1704	141	6164	154	0	10
1975	.977	162	4344	1686	143	6173	140	0	13
1976	.977	161	4378	1821	144	6343	130	0	11
1977	.970	161	4310	1762	190	6262	136	0	12
1978	.971	162	4300	1626	179	6105	145	0	10
1979	.972	162	4288	1718	174	6180	137	3	15
1980	.979	162	4415	1631	130	6176	115	0	9
1981	.980	109	2979	1080	81	4140	74	1	2
1982	.974	162	4368	1647	160	6175	140	0	8
1983	.974	162	4363	1602	157	6122	157	1	14
1984	.975	162	4290	1508	146	5944	159	0	9
1985	.977	162	4359	1566	140	6065	136	0	19
1986 1987	.978 .977	162 162	4299 4337	1596 1649	135 142	6030 6128	120 123	0 0	16 18
1988	.983	162	4468	1629	105	6202	151	0	10
1989	.979	162	4345	1640	129	6114	159	0	13
1990	.986	162	4368	1630	87	6085	152	Ŏ	14
1991	.982	162	4333	1608	107	6048	150	0	8
1992	.979	162	4341	1576	125	6042	158	0	8
1993	.982	162	4357	1625	111	6093	161	0	15
1994	.979	114	3010	1122	88	4220	105	0	5
1995	.981	144	3819	1486	102	5407	151	0	4
1996	.984	162	4369	1778	103	6250	195	1	11
1997	.980	162	4336	1765	122	6223	170	0	5
1998	.977	162	4302	1654	141	6097	155	0	13
1999	.980	162	4315	1700	122	6137	166	0	18
2000 2001	.978 .980	161 162	4306 4390	1726 1756	134 125	6166 6271	164 151	1 0	8 4
2001	.984	162	4356	1798	102	6256	144	0	9
2003	.983	162	4325	1779	107	6211	145	0	9
2004	.986	162	4414	1809	91	6314	172	Ö	14
2005	.986	162	4351	1649	88	6088	166	Ö	5
2006	.986	162	4355	1626	84	6065	173	0	10
2007	.985	162	4344	1687	90	6121	153	0	16
2008	.984	161	4305	1573	98	5976	169	0	8
2009	.983	162	4342	1592	105	6039	155	0	5
2010	.984	162	4295	1704	99	6098	147	0	8
Oak.	.979	7236	183665	70694	5333	259692	6401	7	483
Year	AVG.	G	PO	Α	E	TC	DP	TP	PB
Totals	.972	17509	457023	190817	18410	666250	15342	20	1493

ATHLETICS YEAR-BY-YEAR BATTING LEADERS

Pattir	na Avorago	I 1962	Siebern	I 1911	Baker 148	1069	Bando 162
	ng Average Lajoie426	1963		1912		1969	Bando 162
	Cross339	1964	,		McInnis 153	1970	Bando 155
1903	Seybold 299	1965		1913	Baker 149	1971	Bando 153
1904	Davis	1966	· · · · · · · · · · · · · · · · · · ·	1914		1972	
1904	Davis	1967		1915			Bando 162
1906	Seybold 316	1968	Cater	1916			Rudi 158
1900		1969		1917		1974	
1907	Nicholls 302	1970		1918		1075	Tenace 158 Bando 160
1909	Murphy	1971	Jackson	1919		1913	Garner 160
1910	Collins	1972		1920		1076	
1911		1973		1921	Dykes 155		Garner 159
	Collins	1974		1922		1977	Sanguillen 152
1912 1913		1975		1923	,	1978	Revering 152
1914	Collins	1976	•	1924		1979	Newman 143
1914	McInnis 314	1977		1925		1980	Murphy 159
		1978	Page	1926	Simmons 147	1981	Armas109
1916	Strunk	1979		1927		1982	Murphy 151
1917	McInnis	1980		1928		1983	Phillips 148
1918	Burns352	1981	Henderson319	1929		1984	Phillips154
1919	Burns296	1982		1930		1985	Griffin 162
1920	Walker	1983		1931		1986	Griffin 162
1921	Witt	1984			Foxx 154	1987	Canseco 159
1922	Miller	1985		1302	Simmons 154	1988	Canseco 158
1923	Hauser	1986		1933		1989	D. Henderson . 152
1924	Simmons 308		Lansford289	1933		1990	McGwire 156
1925	Simmons 384	1907	McGwire289	103/	Higgins 152 Cramer 153	1991	Gallego 159
1926	Simmons 343	1988		1934		1992	
1927	Simmons 392	1989		1936		1993	Bordick 159
1928	Simmons 351	1990		1937		1994	Bordick 114
1929	Simmons 365	1990	Baines 295	1937	Moses 154 Johnson 152	1995	Berroa 141
1930	Simmons381	1991		1939		1996	Bordick 155
1931		1992		1939	Johnson 150	1997	Spiezio 147
	Foxx	1993		1940	Siebert 154 Johnson 149	1998	Grieve 155
1933	Foxx	1995		1942		1999	Tejada 159
	Foxx	1995		1942		2000	Tejada 160
1935	Foxx346	1990	McGwire 312			2001	Long 162
1936	Moses	1997	Giambi293 Giambi295	1944 1945	Hayes 155		Tejada 162
1937	Moses	1999		1945	Hall 151 Chapman 146	2002	Long 162
1938	Johnson	2000		1947		0000	Tejada 162
1939	Johnson	2000	Giambi333 Giambi342	1947	Joost 151	2003	Tejada 162
1940	Moses			1940	•	2004	Hatteberg 152
1941	Siebert334	2002	,	1949	Suder 148	2005	Chavez 160
1942	Johnson	2003		1950		2006	Swisher 157
1943	Hall	2004		1951	Joost 140	2007	Ellis 150
1944	Siebert306	2005		1951		0000	Swisher 150
1945	Estalella299	2000	Payton296 Stewart290	1952		2008	Cust 148
1946	Rosar	2007		1953	Philley 157		Suzuki 148
1947	McCosky 328			1954	DeMaestri 146		Cust
1948	McCosky 326	2009	,		5 .	2010	Barton 159
1949	Valo	2010	Ellis	1956	Lopez 151		
1950	Lehner309	C		1957		At Ba	
	Fain344	Gam		1958	Lopez 151		Fultz 561
	Fain		Fultz 132		Williams 130		Cross558
1953	Philley		four players tied 137	1960	Tuttle 151		Cross554
1954	Finigan302		four players tied 137	1	Howser 158	1904	Cross 607
1955	Power	1904		1962	Siebern 162	1905	Davis 602
1956	Power	1905	' '	1963		1906	
1957	Lopez	1906		1964		1907	
1958	Cerv	1907		1965	Harrelson 150	1908	
1959	Tuttle		Nicholls 150	4000	Hershberger 150	1909	Collins 572
1960	Siebern 279		Collins 153	1	Hershberger 146		Collins 583
1961	Siebern	1910	Collins 153	1967	Campaneris 147	1911	Baker592

1912	Baker577	1977	Sanguillen 571	I 1928	Bishop 104	I 1993	R. Henderson 77
1913		1978	Revering 521	1929	Foxx 123	1000	Sierra77
						1004	
1914	McInnis 576	1979	Newman 516	1930	Simmons 152	1994	Javier 75
	Lajoie 490	1980	Armas 628	1931	Bishop 115	1995	
1916	Witt 563	1981	Armas 440	1932	Foxx 151	1996	McGwire 104
1917	McInnis 567	1982	Murphy 543	1933	Foxx 125	1997	Giambi 66
1918	Burns 505	1983	Henderson 513	1934	Foxx 120	1998	Henderson 101
1919		1984	Lansford 597	1935	Foxx 118	1999	Giambi 115
1920	Walker 585	1985	Griffin 614	1936	Finney 100	2000	Giambi 108
1921	Johnson 613		Canseco 600	1937	Moses 113	2001	Giambi 109
1922		1987	Canseco 630	1938	Johnson 114	2002	Tejada 108
1923	Hauser 537	1988	Canseco 610	1939	Johnson 115	2003	Tejada 98
1924	Simmons 594	1989	D. Henderson . 579	1940	Johnson93	2004	Byrnes 91
1925	Simmons 658	1990	McGwire 523	1941	Johnson 98	2005	Chavez 92
1926	Simmons 581	1991	Canseco 572	1942	Johnson 78	2006	Swisher 106
1927	Hale501		D. Henderson . 572	1943	White69	2007	Ellis 84
1928	Miller 510	1992		1944	Hayes 62		Swisher 84
1929	Simmons 581	1993	Sierra630	1945	Siebert62	2008	
		1		1343		1	
1930	Miller 585	1994	Sierra 426	4040	Hall 62	2009	
1931		1995	Berroa 546	1946		2010	Barton 79
1932	Simmons 670	1996	Berroa 586	1947	Chapman 84		
1933	Cramer 661	1997	Spiezio 538	1948	Joost 99	Hits	
1934	Cramer 649	1998	Grieve 583	1949	Joost 128	1901	Lajoie 229
1935	Cramer 644	1999	Tejada 593	1950	Chapman93	1902	•
	Finney 653	2000	Tejada 607	1951	Joost 107	1903	
1937	Moses 649	2001	Damon 644	1952		1904	
				1			
1938	Moses 589	2002	Tejada 662	1953	Zernial 85	1905	
1939	Johnson 544	2003	Tejada 636	1954	Jacobs63	1	Davis 161
1940	Siebert595	2004	Kotsay 606	1955	Power 91	1907	
1941	Chapman 552	2005	Chavez 625	1956	Lopez 91	1908	Murphy 139
	Johnson 552	2006	Payton 557	1957	Zernial 56	1909	Collins 198
1942	Siebert 612	2007	Ellis 583	1958	Cerv 93	1910	Collins 188
1943	Siebert 558	2008	Crosby556	1959	Tuttle 74	1911	Baker 198
1944	Hayes 581	2009	Suzuki 570	1960	Tuttle 75	1912	
						1 .	
	Hall 616	2010	Barton 556	1961	Howser 108	1913	
1946	Chapman 545	l _		1962		1914	
1947	Chapman 551	Runs		1963	Charles 82	1915	
1948	Majeski 590	1901	Lajoie 145	1964	Colavito 89	1916	Strunk 172
1949	Chapman 589	1902	Fultz 109	1965	Campaneris67	1917	McInnis 172
1950	Chapman553		Hartsel 109	1966	Campaneris82	1918	Burns 178
1951	Joost 553	1903		1967	Campaneris85	1919	Burns 139
1952	Philley 586	1904		1968	Campaneris86	1920	Walker 157
1953		1304		1969	Jackson 123	1921	Witt 198
	Philley 620	4005	Cross80			1	
1954	DeMaestri 539		Davis 92	1970	Campaneris97	1922	Galloway 185
	Power 596		Hartsel96	1971	Jackson 87	1923	Hauser 165
1956	Lopez 561	1907	Hartsel93	1972	Rudi94	1924	Simmons 183
1957	Power 467	1908	Davis 65	1973	Jackson 99	1925	Simmons 253
1958	Lopez 564	1909	Collins 104	1974	Jackson90	1926	Simmons 199
1959	Williams 488	1910	Baker 83	1975	Jackson 91	1927	Cobb 175
1960	Lumpe 574	1911	Murphy 104	1976	North 91	1928	Miller 168
1961	Howser 611		Collins 137	1977	Page 85	1929	Simmons 212
	Lumpe 641		Collins 125	1	Page 62	1930	
		1	Collins 123	1	•	1	Simmons 200
		1			Revering 63		
	Causey 604		Strunk 76		Henderson 111		Simmons 216
1965	Campaneris578	1916	Strunk 71	1981		1933	
1966	Campaneris573	1917	Strunk 83	1982	Henderson 119	1934	Cramer 202
1967	Campaneris601	1918	Burns61	1983	Henderson 105	1935	Cramer 214
1968	Campaneris642	1919	Burns 63	1984	Henderson 113	1936	Moses 202
1969	Bando 609	1920	Dykes 81	1985		1937	Moses 208
1970		1921	Johnson93	1986		1938	Moses 181
1971	•	1922		1987		1939	Johnson 184
	Campaneris 569			1			
1972	•	1	Hauser 93	1988		1940	Siebert 170
1973	•	1	Hauser 97	1	Lansford 81	1941	Chapman 178
1974	Rudi 593	1925	Simmons 122		R. Henderson. 119	1942	Siebert 159
1975	Jackson 593	1926	Simmons 90		Canseco 115	1943	Siebert140
1976	Baylor 595	1927	Cobb 104	1992	McGwire 87	1944	Estalella 151
	•	1		1		1	

Athletics Year-By-Year Batting Leaders, continued

1045	Hall 161	1 2007 Ctowart 167		1000	Hawteel 10
	Hall 161	2007 Stewart 167	1952 Fain43		Hartsel12
1946	Chapman 142	2008 Suzuki 148	1953 Philley 30		Hartsel14
1947	McCosky 179	2009 Suzuki 156	1954 Finigan 25	1904	Murphy 18
1948	Majeski 183	2010 Barton 152	1955 Power 34	1905	Hoffman10
1949	Chapman 164		1956 Lopez 27	1906	Hartsel9
1950	Fain 147	Doubles	1957 Smith26	1907	
1951	Joost 160	1901 Lajoie 48			Oldring8
			1958 Lopez 28	1000	
1952	Fain 176	1902 Davis43	1959 Williams33	1908	Davis 9
1953	Philley 188	1903 Seybold 43	1960 Williams31	1909	Baker 19
1954	Finigan 147	1904 Murphy 29	Siebern 31	1910	Murphy 18
1955	Power 190	Cross29	1961 Siebern 36	1911	Oldring 14
	Power 164	1905 Davis 47	1962 Lumpe34	1912	
1957	Power 121	1906 Davis 40		1913	Collins 13
			1963 Causey 32		
1958	Cerv 157	1907 Davis 37	1964 Causey 31		Collins 14
1959	Tuttle 139	1908 Murphy 28	Colavito 31	1915	Strunk 16
1960	Lumpe 156	1909 Collins 30	1965 Campaneris 23	1916	Witt 15
1961	Howser 171	1910 Murphy 28	1966 Campaneris 29	1917	Bodie 11
1962	Lumpe 193	1911 Baker42		1918	Burns9
		1912 Baker40	1967 Campaneris29	1919	Thomas 10
1903	Lumpe 161		1968 Cater 28		
	Charles 161	1913 Baker34	1969 Jackson36	1920	Walker7
1964	Causey 170	1914 Baker23	1970 Campaneris 28	1921	Dykes 13
1965	Campaneris 156	Collins 23	1971 Campaneris 29	1922	Miller 12
1966	Campaneris 153	1915 Strunk 28	1972 Rudi 32	1923	Hauser 10
1967	Campaneris149	1916 Strunk 30		1924	Simmons 9
			1973 Bando 32		
1968	Campaneris177	1917 Bodie28	1974 Rudi 39	1925	Simmons 12
1969	Bando 171	1918 Burns22	1975 Jackson39	1926	Simmons 10
1970	Campaneris 168	Gardner 22	1976 Rudi32	1927	Simmons 11
1971	Jackson 157	1919 Walker30	1977 Page 28	1928	Cochrane12
1972	Rudi 181	1920 Dugan 40	"	1929	Miller 16
1973	Bando 169	1921 Dykes 32	1978 Page 25	1930	Simmons 16
			1979 Revering 25		
1974	Rudi 174	Walker 32	1980 Henderson22	1931	Simmons 13
1975	Washington 182	1922 Walker 31	1981 Armas 24	1932	Simmons 9
1976	North 163	1923 Perkins 34	1982 Henderson 24		Foxx9
1977	Sanguillen 157	1924 Hauser 31	1983 Almon 29	1933	Higgins 11
1978	Page 147	Simmons 31		1934	Cramer 9
		1925 Simmons 43			Foxx 7
1979	Revering 136		1985 Davis 34	1933	
1980	Henderson179	1926 Simmons 53	1986 Canseco 29		Warstler7
1981	Henderson 135	1927 Simmons 36	1987 Canseco 35	1936	Johnson 14
1982	Henderson 143	1928 Miller 34	1988 Henderson38	1937	Moses 13
1983	Henderson 150	1929 Simmons 41	1989 Lansford 28	1938	Finney 12
1984		Haas 41	1990 R. Henderson 33	1939	Johnson9
1985	Griffin166	1930 Cochrane 42		1940	Moses 9
			1991 D. Henderson 33		
1986	Griffin 169	1931 Miller 43	1992 Lansford 30	1941	Chapman9
1987	Canseco 162	1932 McNair 47	1993 Gates29		Brancato 9
1988	Canseco 187	1933 Johnson 44	1994 Javier 23		Suder9
1989	Lansford 185	1934 Higgins 37	1995 Henderson31	1942	Valo 10
1990	R. Henderson . 159	1935 Cramer 37	1996 Giambi40	1943	Siebert
1991	D. Henderson . 158	1936 Moses 35		1944	Estalella9
	Bordick 151	1937 Moses 48		1945	Peck 9
			1998 Grieve 41		
1993	Gates 155	1938 Moses 29	1999 Giambi 36	1946	Valo 6
1994	Javier 114	1939 Johnson30	2000 Grieve 40		McQuinn 6
	Sierra 114	1940 Moses 41	2001 Giambi 47	1947	McCosky 7
1995	Berroa 152	1941 Moses 31	2002 Long 32	1948	Fain 6
1996	Berroa 170	1942 Johnson35			Chapman6
1997	Giambi 152	1943 Siebert26	2003 Tejada 42		
		1	2004 Byrnes39		Coleman 6
1998	Grieve 168	1944 Siebert27	2005 Chavez 40	1949	Valo 12
1999	Giambi 181	1945 Kell 30	2006 Payton32	1950	Dillinger 9
2000	Giambi 170	1946 McQuinn 23	2007 Swisher 36	1951	Valo 8
2001	Giambi 178	1947 Fain28	2008 Crosby39	1952	Michaels 5
	Long 178	Suder28		1953	Philley 9
2002	•		2009 Suzuki		
2002	•	1948 Majeski 41	2010 Barton 33	1954	Finigan6
2003	Tejada 177	1949 Valo 27			Valo 6
2004	Kotsay 190	1950 Fain25	Triples	1955	Power 10
2005	Chavez 168	1951 Fain 30	1901 Lajoie13	1956	Simpson 11
2006	Payton165	Zernial 30		1957	Simpson 6
	, .				

	DeMaestri 6	2003	Byrnes9	1946	Chapman20	2002	Chavez 34
1958	Tuttle 9	2004	Dye 4	1947	Chapman14		Tejada 34
1959	Maris 7	2005	Ellis 5	1948	Joost 16	2003	Chavez 29
1960		2006		1949		2004	Chavez 29
	Siebern 6		Scutaro 6		Chapman24	1	
1961	Lumpe 9	2007	Buck 5	1950	Chapman 23	2005	Chavez 27
1962	Cimoli 15	2008	Barton 5	1951	Zernial 33	2006	Thomas 39
1963	Cimoli 11	2009	Davis 5	1952	Zernial 29	2007	Cust 26
1964	Green 5	2010	Pennington 8	1953	Zernial 42	2008	Cust
	Mathews 5		-	1954	Wilson 15	2009	Cust
1965	Campaneris 12	Home	Runs	1955	Zernial 30	2010	Kouzmanoff16
1966	Campaneris10	1901	Lajoie 14	1956	Simpson 21	20.0	rtouzmanom ro
			•			D	Datte d In
1967	Campaneris6	1902	Seybold 16	1957	Zernial 27	1	Batted In
	Monday 6	1903	Seybold 8	1958	Cerv	1	Lajoie 125
1968	Campaneris9	1904	Davis10	1959	Cerv	1902	Cross 108
1969	Green 6	1905	Davis8	1960	Siebern 19	1903	Cross90
1970	Monday 7	1906	Davis12	1961	Siebern 18	1904	Murphy 77
1971	Monday 4	1907	Davis8	1962	Siebern 25	1905	Davis 83
	Rudi4	1908	Davis 5	1963	Siebern 16	1906	Davis96
1972		1909	Murphy 5	1964	Colavito 34	1907	Davis 87
1973	Campaneris6	1910	Murphy 4	1965	Harrelson23	1908	Murphy 66
1974	Campaneris8		Oldring 4	1966	Repoz 11	1909	Baker85
1975	Washington 7	1911	Baker 11	1967	Monday 14	1910	Collins 81
1976	Garner 12	1912	Baker 10	1968	Jackson 29	1911	Baker 115
1977	Page 8	1913	Baker 12	1969	Jackson 47	1912	Baker 130
1978	Page 7	1914		1970	Mincher 27	1913	Baker 117
1979	Murphy 4	1915	Oldring6	1971	Mincher 32	1914	McInnis 95
	Armas 8			1972	Epstein 26	1	Lajoie61
1980		1916	Schang 7	1		1915	
1981	Henderson7	1917	Bodie	1973	Jackson 32	1916	McInnis 60
1982	Henderson4	1918	Walker 11	1974	Jackson29	1917	Bodie74
	Heath4	1919	Walker 10	1975	Jackson 36	1918	Burns70
1983	Henderson7	1920	Walker 17	1976	Bando 27	1919	Walker 64
1984	Lansford 5	1921	Walker 23	1977	Gross 22	1920	Walker 82
	Heath5	1922	Walker 37	1978	Page 17	1921	Walker 101
1985	Griffin7	1923	Hauser16	1979	Newman 22	1922	Walker 99
1986	Griffin6	1924	Hauser27	1980	Armas 35	1923	Hauser94
1987	Polonia 10	1925	Simmons 24	1981	Armas 22	1924	Hauser 115
1988	Phillips4	1926	Simmons 19	1982		1925	Simmons 129
	Polonia4	1927	Simmons 15	1983	Murphy 17	1926	Simmons 109
1989	Phillips6	1928	Hauser 16		Lopes 17	1927	Simmons 108
1990	R. Henderson 3	1929	Simmons 34	1984	Kingman 35	1928	Simmons 107
	Randolph3	1930	Foxx 37	1985	Kingman 30	1929	Simmons 157
1991	three players tied 4	1931		1986	Kingman 35	1930	Simmons 165
1992	Wilson 5		Foxx 58	1987	McGwire 49	1931	Simmons 128
1993	Sierra5	1933		1988	Canseco 42	1932	Foxx 169
						1	
1994	Bordick 4	1934	Foxx 44	1989	McGwire 33	1933	Foxx 163
1995	Gates 4	1935	Foxx 36	1990	McGwire 39	1934	Foxx 130
1996	Bordick 4	1936	Johnson25	1991	Canseco 44	1935	Foxx 115
	Young 4	1937	Moses 25	1992	McGwire 42	1936	Johnson 121
1997	McDonald 4		Johnson25	1993	Sierra 22	1937	Johnson 108
	Spiezio4	1938	Johnson30	1994	Sierra 23	1938	Johnson 113
1998	three players tied 2	1939	Johnson 23	1995	McGwire 39	1939	Johnson 114
1999		1940	Johnson 31	1996	McGwire 52	1940	Johnson 103
1333	Phillips4					1940	
0000	Tejada 4	1941	Chapman25	1997	McGwire 34	1	Johnson 107
2000	Piatt5	1942	Johnson 13	1998	Giambi 27	1942	Johnson80
2001	Damon 4	1943	Estalella 11	1999	Stairs 38	1943	Estalella63
	Long 4	1944	Hayes 13	2000	Giambi 43	1944	Hayes 78
2002	four players tied . 4	1945	Estalella8	2001	Giambi 38	1945	Kell 56

OAKLAND ATHLETICS DAY/NIGHT DOUBLEHEADERS					
Date	Opponent	Site	Day Game	Night Game	
August 10, 1971	Boston	Fenway Park	W, 6-5	W, 7-5	
July 22, 1972	Boston	Fenway Park	W, 5-3	L, 0-3	
July 17, 2000	Colorado	Coors Field	W, 11-10	L, 9-10 (10 inn.)	
September 20, 2000	Baltimore	Camden Yards	L, 0-2	W, 4-0	

Athletics Year-By-Year Batting Leaders, continued

1946	Chapman67	2009 Suzuki 88	1960 Siebern	1912 Collins 101
1947	Chapman83	2010 Suzuki 71	1961 Siebern	1913 Collins 85
		Kouzmanoff71		1914 Collins 97
1948	Majeski 120	Kouzmanon/		
1949	Chapman 108		1963 Siebern410	1915 Schang 66
1950	Chapman 95	Slugging Percentage	1964 Colavito	1916 Strunk 66
1951	Zernial 125	1901 Lajoie	1965 Harrelson 429	1917 Strunk 68
1952		1902 Seybold503	1966 Campaneris369	1918 Jamieson 54
1953	Zernial 108	1903 Seybold	1967 Monday 419	1919 Witt 46
1954	Zernial 62	1904 Davis	1968 Jackson	1920 Dykes 52
1955		1905 Davis	1969 Jackson 608	1921 Witt 77
1956	Simpson 105	1906 Davis	1970 Mincher	1922 Walker61
1957	Zernial 69	1907 Davis	1971 Jackson 508	1923 Hauser94
1958	Cerv 104	1908 Murphy	1972 Epstein 490	1924 Hauser56
1959	Cerv	1909 Collins	1973 Jackson531	1925 Bishop 87
1960	Siebern 69	1910 Murphy436	1974 Jackson514	1926 Bishop 116
1961	Siebern 98	1911 Baker502	1975 Jackson511	1927 Bishop 105
1962	Siebern 117	1912 Baker541	1976 Tenace458	1928 Bishop 97
1963	Siebern 83			
				•
1964	Colavito 102	1914 Collins	1978 Page	1930 Bishop 128
1965	Harrelson66	1915 Strunk	1979 Revering 483	1931 Bishop 112
1966	Green 62	1916 Strunk	1980 Armas500	1932 Foxx 116
1967	Monday 58	1917 Bodie	1981 Armas	1933 Bishop 106
1968	Jackson74	1918 Burns	1982 Armas 433	Cochrane 106
1969	Jackson 118	1919 Walker450	1983 Lopes423	1934 Foxx 111
1970	Bando 75	1920 Dugan	1984 Kingman505	1935 Foxx 114
1971	Bando 94	1921 Walker504	1985 Davis	1936 Johnson 88
1972	Bando 77	1922 Miller	1986 Canseco 457	1937 Johnson 98
1973	Jackson 117	1923 Hauser	1987 McGwire 618	1938 Werber 93
1974	Bando 103	1924 Hauser516	1988 Canseco 569	1939 Johnson99
1975	Jackson104	1925 Simmons596	1989 McGwire 467	1940 Johnson 83
1976	Rudi 94	1926 Simmons 566	1990 R. Henderson .577	1941 Johnson95
1977	Page 75	1927 Simmons 645	1991 Canseco556	McCoy95
1978	Page 70	1928 Simmons 558	1992 McGwire 585	1942 Johnson 82
1979	Revering 77	1929 Simmons642	1993 R. Henderson .553	1943 White
1980	Armas 109	1930 Simmons 708	1994 Berroa	1944 Siebert62
1981	Armas 76	1931 Simmons641	1995 McGwire685	1945 Estalella74
1982	Murphy 94	1932 Foxx	1996 McGwire 730	1946 McQuinn 64
1983	Murphy 75	1933 Foxx	1997 Giambi495	1947 Joost 114
1984	Kingman 118	1934 Foxx	1998 Stairs	1948 Joost 119
1985	Kingman 91	1935 Foxx	1999 Jaha	1949 Joost 149
1986	Canseco 117	1936 Johnson525	2000 Giambi647	1950 Fain 133
1987	McGwire 118	1937 Johnson556	2001 Giambi660	1951 Joost 106
1988	Canseco 124	1938 Johnson552	2002 Chavez513	1952 Joost 122
1989	Parker 97	1939 Johnson 553	2003 Chavez 514	1953 Robinson 63
1990	McGwire 108	1940 Johnson 514	2004 Durazo523	1954 Finigan 64
1991	Canseco 122	1941 Chapman543	2005 Chavez 466	1955 Finigan 61
1992	McGwire 104	1942 Johnson 451	2006 Thomas545	1956 Lopez 63
1993	Sierra 101	1943 Siebert328	2007 Cust504	1957 Lopez 41
1994	Sierra92	1944 Siebert423	2008 Cust	1958 Tuttle 74
	McGwire 90			
1995		1945 Estalella435		
1996	McGwire 113	1946 Chapman429	2010 Barton	1960 Siebern 72
1997	McGwire 81	1947 Fain		1961 Howser 92
	Giambi 81	1948 Majeski 454	Walks	1962 Siebern 110
1000	Giambi110			
1998		1949 Chapman455	1901 Seybold 40	
1999	Giambi123	1950 Lehner436	1902 Hartsel 87	1964 Causey 88
2000	Giambi 137	1951 Zernial	1903 Pickering 53	1965 Harrelson 66
2001	Giambi 120	1952 Zernial	1904 Hartsel75	1966 Hersberger 47
2002		1953 Zernial	1905 Hartsel 121	1967 Gosger 53
	•			•
2003	Tejada 106	1954 Finigan421	1906 Hartsel 88	1968 Monday 72
2004	Durazo 88	1955 Zernial	1907 Hartsel 106	1969 Jackson 114
2005	Chavez 101	1956 Simpson490	1908 Hartsel 93	1970 Bando 118
2006	Thomas 114	1957 Zernial	1909 Collins 62	1971 Bando 86
	Cust82	1958 Cerv592	1910 Hartsel58	1972 Epstein 68
2008	Cust	1959 Cerv	1911 Collins 62	1973 Tenace101

107/	Tenace 110	1938	Chapman94	1 2002	Chavez 119	1949	Valo 14
		1		1		1950	
1975	Tenace 106	1939	Nagel	1	Durazo 105	1950	
1976	Tenace 81	1940	Chapman 96	2004	Crosby141	1951	Valo 11
		1941	Johnson75	2005	•	1952	Valo 12
1977	Gross 86						
1978	Page 53	1942	Johnson 61	2006	Swisher 152	1953	Philley 13
1979	Murphy 83	1943	White 51	2007	Cust 164	1954	Jacobs 17
				1			
1980	Henderson 117	1944	Estalella60	2008	Cust 197	1955	Valo 5
1981	Murphy 73	1945	Estalella46	2009	Cust 185	1956	Pilarcik 9
				1			
1982	Henderson 116	1946	Chapman66	2010	Cust 127	1957	Martin 7
1983	Henderson 103	1947	Joost 110			1958	Tuttle 7
		1948	Joost 87	Stolo	n Bases	1959	Tuttle 10
1984	Henderson88						
1985	Murphy 84	1949	Joost 80	1901	Fultz 36	1960	Snyder7
	' '	1950	Chapman79	1902	Hartsel 47	1961	Howser 37
1986		l				1	
1987	McGwire 71	1951	Zernial 99	1903	Pickering 40	1962	Charles 20
1988	Canseco 78	1952	Joost 94	1904	Murphy 22	1963	Tartabull16
		1953		1	Hoffman 46	1964	Charles 12
1989	McGwire 83		Zernial 79	1			
1990	McGwire 110	1954	Finigan 66	1906	Hartsel31	1965	Campaneris 51
1991		1955	Zernial 90	1907	Oldring 29	1966	Campaneris 52
	R. Henderson 98	l		1	•	1	
1992	R. Henderson 95	1956	Simpson 82	1908	Davis 20	1967	Campaneris 55
1993	R. Henderson 85	1957	Zernial 84	1909	Collins 67	1968	Campaneris 62
		l		1		1	
1994	Henderson72	1958	DeMaestri 84	1	Collins 81	1969	Campaneris62
1995	McGwire 88	1959	Cerv 87	1911	Collins 38	1970	Campaneris 42
		1960	Williams68		Baker38	1971	Campaneris34
1996	McGwire 116	1500		1040		1	
1997	McGwire 58		Siebern 68	1912	Collins 63	1972	Campaneris 52
1009	Henderson 118	1961	Siebern 91	1913	Collins 54	1973	North 53
		l		1		1	
1999	Giambi 105		Cimoli 89	1914		1974	
2000	Giambi 137	1963	Siebern 82	1915	Walsh 22	1975	Washington 40
		1964	Mathews 143	1016	Walsh 27	1976	North75
2001	Giambi 129			1			
2002	Justice 70	1965	Harrelson 112	1917	McInnis 18	1977	Page 42
	Durazo 100	1966	Green 101	1918	Kopp 22	1978	Dilone 50
		l		1	• • •	1	
2004	Chavez 95	1967	Monday 107	1919	Kopp 16	1979	Henderson33
2005	Chavez 58	1968	Jackson 171	1920	Walker9	1980	Henderson 100
		1969	Jackson 142	1921	Witt 16	1981	Henderson 56
2006	Swisher 97			1			
2007	Cust 105	1970	Jackson 135	1922	Miller 10	1982	Henderson 130
		1971	Jackson 161		Galloway 10	1983	Henderson 108
2008	Cust 111			4000	•		
2009	Cust	1972	Jackson 125	1923	Mathews 16	1984	Henderson 66
2010	Barton 110	1973	Jackson 116	1924	Simmons 16	1985	Collins 29
2010	Barton 110			1			
		1974	Jackson105	1925	,	1986	
Strike	outs		Tenace 105	1926	Simmons 10	1987	Polonia 29
		1975	Jackson 133	1927	Cobb 22	1988	Canseco 40
1913	Murphy 44	l		1		1	
	Schang 44	1976	North 95	1928	Miller 10	1989	R. Henderson 52
1914		1977	Gross 84	1929	Miller 24	1990	R. Henderson 65
		1		1930		1991	
1915	Walsh 64	1978	Page 95				
1916	Witt 71	1979	Page 93	1931	Miller 5	1992	R. Henderson 48
		1980	Armas 123	1932	McNair8	1993	R. Henderson 31
	Grover 53	l		1302		1	
1918	Dugan 55	1981	Armas 115		Dykes 8	1994	Javier 24
	Kopp 55	1982	Armas 128	1933	Johnson8	1995	Javier 36
1010		1983	Murphy 105	1	Cochrane8	1996	Battle 10
1919	Thomas 52	1					
1920	Dykes 73	1984	Kingman 119	1934	Johnson12	1997	McDonald 13
1921	Dykes 75	1985	Murphy 123	1935	Warstler8	1998	Henderson 66
		1		1		1	
1922	Dykes 98	1986	Canseco 175		Newsome 13	1999	
1923	Hauser 52	1987	Canseco 157	1937	Werber 35	1	Velarde 11
		1088	Canseco 128	1038	Werber 19	2000	Velarde 9
1924	Simmons 60			1			
1925	Dykes 49	1989	D. Henderson . 131	1939	Johnson15	2001	Damon 27
		1990	Canseco 158	1940	Hayes 9	2002	Chavez 8
	Simmons 49	l		1	•	1	
1927	Hale 32	1991	Canseco 152	1941		2003	,
	Hauser 45	1992	McGwire 105	1	Johnson6	1	Tejada 10
		1	D. Henderson . 113	10/12	Valo 13	2004	
	Foxx 70			1		1	•
1930	Foxx 66	1994	Javier 76	1943	Welaj 12	2005	Kendall 8
	Foxx 84	1995	Berroa 98	1	White 12	2006	
		1		4044		1	
1932	Foxx 96		Berroa 122	1944		2007	
	Foxx 93	1997	Canseco 122	1945	Peck 5	2008	Davis 25
			Grieve 123	1	Valo 9	1	Davis 41
	Foxx 75	l		1			
1935	Foxx 99	1999	Jaha 129	1947	Valo 11	2010	Davis 50
	Johnson71	2000	Grieve 130	1	Fain 10	1	
		1		'0'.0		D-L-	المانية المؤلم مؤمولة
1937	Peters 59	∠001	Long 103	1	Valo 10	1	denotes tied or led
		1		1		leagu	e
						_	

ATHLETICS YEAR-BY-YEAR PITCHING LEADERS

Wins		1958	Garver 12	Losse	29	1953	Byrd 20
1901	Fraser 20	1959	Daley 16		Fraser 15	1954	Portocarrero 18
1902	Waddell 24	1960	Daley 16	1902		1955	Ditmar 12
1903	Plank 23	1961	Bass 11	1903		1956	
1904		1962	Rakow 14		Waddell 16	1957	
1905	Waddell26	1963	Wickersham 12	1904	Plank 17	1958	Terry 13
1906	Plank 19		Pena 12		Waddell 17	1959	Daley 13
1907	Plank 24	1964	Pena 12		Henley17		Garver 13
1908	Vickers 18	1965	Sheldon 10	1905		1960	Daley 16
1909	Plank 19		Talbot 10		Henley 12	1961	Archer 15
1910	Coombs 31	1966	Krausse 14	1906	Waddell 16	1962	Rakow 17
1911	Coombs 28	1967	Hunter 13	1907	Plank 16	1963	Pena 20
1912	Plank 26	1968	Odom 16	1908	Vickers 19	1964	Segui
1913	Bender 21	1969	Odom 15	1909	Morgan 11	1965	O'Donoghue 18
1914	Bender 17		Dobson 15		Coombs 11	1966	
	Bush 17	1970		1910	Morgan 12	1967	Hunter 17
1915	Wyckoff 10	1971	Blue 24	1911	Coombs12		Nash 17
1916	Bush 15	1972	Hunter 21	1912	Brown 11		Krausse 17
1917		1973	Holtzman 21		Brown 11		Dobson 14
1918	,		Hunter 21		Bush 12	1969	Hunter 15
1919	Johnson9	1974			Wyckoff 22	1970	
	Kinney 9	1	Blue	1916	Bush 24	1971	
1920		1976	Blue 18	1917			Holtzman 11
1921	Rommel16	1977	Blue	1918	•		Holtzman 13
1922		1978	Johnson11	1919	Naylor 18	1974	
1923	Rommel18	1979	Langford 12		Perry 25	1975	Holtzman 14
1924	Rommel18	1980	Norris	1921	Rommel 23	1976	
1925		1981	McCatty 14		Harriss 20	1977	Langford 19
1926	Grove 13	1982	Langford 11	1923			Blue 19
1927	Grove 20	4000	Keough 11	1924		1978	Keough 15
1928	Grove 24	1983		1925	Walberg 14	1979	Keough 17
	Earnshaw 24	1984	Burris13	1926	Grove 13	1980	Kingman 20
	Grove 28	1985	Codiroli 14	1927		1981	Langford 10
1931		1986 1987	Young 13	1928	Walberg 12	1982	Keough18
	Grove 25	1988	Stewart 20 Stewart 21	1929	Walberg11	1983	Codiroli 12
1933		1989	Stewart 21	1930		1984	McCatty14
1934		1990	Welch 27	1931	•	1985	Codiroli 14
1935	Marcum 17	1991	Moore 17	1932	Earnshaw 13	1986	Rijo
1936	Kelley 15	1992	Moore 17	1022	Mahaffey 13	1987	Stewart 13
1937	Kelley 13	1993	Witt 14	1933	•	1988	
1938 1939	Caster 16	1994	Darling10	1934	Cain	1989	
		1995	Stottlemyre 14	1935		1	Moore 15
1940 1941	Babich 14 Knott 13	1996	Wasdin8	1936		1991	Welch 13 Moore 12
1942		1997	Small 9	1938	Kelley 21 Caster 20	1993	Witt 13
1943	Flores 12	1998	Rogers16	1939		1994	
1944	Christopher 14	1999	Heredia 13	1940		1995	Van Poppel 8
1945	Christopher 13	2000	Hudson 20	1941	Marchildon 15	1996	Johns 12
1946	Marchildon13	2001	Mulder 21	1	Wolff 15	1997	Karsay 12
1947		1	Zito 23	1342	Harris 15	1998	Candiotti16
1948	Fowler 15	2003	Hudson 16	1943	Harris 21	1999	Haynes 12
	Kellner20	2004	Mulder 17		Newsom 15	2000	
	Hooper 15	2005	Haren 14		Newsom 20		Heredia 11
1951			Zito 14	1	Marchildon16	2001	Hudson 9
	Shantz 24	2006	Blanton 16	.5.10	Knerr16	1	Lidle 10
	Kellner11		Zito 16		Fowler 16		Zito 12
. 500	Byrd	2007	Haren 15	1947			Redman 12
1954	Portocarrero 9	2008	Duchscherer 10	1948	Marchildon 15		Zito 13
	Ditmar 12	2009	Anderson11	1949			Haren 13
	Ditmar 12	2010	Cahill 18	1	Kellner 20		Gaudin 13
	Trucks 9				Kellner 14	2008	
-	Morgan 9			1	Byrd15	2009	Cahill 13
	=				Hooper 15		Braden 14

ERA	1967 Hunter 2.80	1920 Perry 42	1982 Underwood 56
1901 Plank 3.31	1968 Nash 2.28	Naylor 42	1983 Underwood 51
1902 Waddell 2.05	1969 Odom 2.92	1921 Rommel46	1984 Caudill 68
	1970 Segui 2.56	1922 Rommel 51	1985 Howell 63
	1971 Blue1.82	1923 Rommel 56	1986 Ontiveros 46
1904 Waddell 1.62			
1905 Waddell 1.48	1972 Hunter 2.04	1924 Rommel43	1987 Eckersley 54
1906 Waddell 2.21	1973 Holtzman 2.97	1925 Walberg 53	Nelson 54
1907 Bender 2.05	1974 Hunter 2.49	1926 Pate47	1988 Eckersley 60
1908 Coombs2.00	1975 Blue3.01	1927 Grove 51	1989 Honeycutt 64
	1976 Blue2.35	1928 Rommel43	1990 Eckersley 63
1909 Krause 1.39			
1910 Coombs1.30	1977 Blue3.83	1929 Earnshaw 44	1991 Eckersley 67
1911 Plank 2.10	1978 Keough 3.24	1930 Grove 50	1992 Eckersley 69
1912 Plank 2.21	1979 McCatty 4.22	1931 Walberg44	1993 Eckersley 64
	1980 Norris2.53	1932 Grove 44	1994 Eckersley 45
1913 Bender 2.21			,
1914 Bender 2.26			1995 Eckersley 52
1915 Wyckoff 3.52	1982 McCatty3.99	1934 Cascarella 42	1996 Groom 72
1916 Bush 2.57	1983 Krueger 3.61	1935 Dietrich 43	Mohler 72
1917 Bush 2.47	1984 Burris3.15	1936 Kelley 35	1997 Groom 78
1918 Perry 1.98	1985 Sutton 3.89	Rhodes 35	1998 Groom 75
	1986 Haas 2.74	1937 Kelley 41	1999 Groom 76
1919 Naylor 3.34		· · · · · · · · · · · · · · · · · · ·	
1920 Rommel2.84	1987 Stewart 3.68	1938 Smith 43	2000 Tam 72
1921 Rommel 3.95	1988 Stewart 3.23	1939 Dean 54	2001 Tam 70
1922 Rommel3.28	1989 Moore 2.61	1940 Heusser41	2002 Koch84
1923 Rommel3.27	1990 Stewart 2.56	1941 Ferrick 36	2003 Bradford 72
	1991 Moore 2.96	1942 Marchildon 38	Foulke 72
1924 Baumgartner 2.88			
1925 Gray 3.39	1992 Welch 3.27	1943 Wolff 41	2004 Bradford 68
1926 Grove 2.51	1993 Witt 4.29	1944 Berry 53	2005 Rincon 67
1927 Quinn3.18	1994 Ontiveros 2.65	1945 Berry52	Street 67
1928 Grove 2.57	1995 Ontiveros 4.37	1946 Savage 40	2006 Calero 70
	1996 Prieto4.15	1947 Christopher 44	2007 Embree 68
1929 Grove 2.82		'	
1930 Grove 2.54	1997 Haynes 4.42	Savage 44	2008 Embree 70
1931 Grove 2.05	1998 Rogers3.17	1948 Harris45	2009 Wuertz74
1932 Grove 2.84	1999 Hudson 3.23	1949 Kellner38	2010 Breslow 75
	2000 Heredia 4.12	Scheib 38	
1933 Grove 3.21	2000 Heredia 4.12 2001 Hudson 3 37	Scheib	Games Started
1933 Grove3.21 1934 Cain4.40	2001 Hudson 3.37	1950 Brissie 46	Games Started
1933 Grove3.21 1934 Cain4.40 1935 Marcum4.07	2001 Hudson 3.37 2002 Zito 2.75	1950 Brissie 46 1951 Scheib 46	1901 Fraser 37
1933 Grove3.21 1934 Cain4.40	2001 Hudson 3.37 2002 Zito 2.75 2003 Hudson 2.70	1950 Brissie .46 1951 Scheib .46 1952 Hooper .43	1901 Fraser 37 1902 Plank 32
1933 Grove 3.21 1934 Cain 4.40 1935 Marcum 4.07 1936 Kelley 3.87	2001 Hudson 3.37 2002 Zito 2.75	1950 Brissie 46 1951 Scheib 46	1901 Fraser 37
1933 Grove 3.21 1934 Cain 4.40 1935 Marcum 4.07 1936 Kelley 3.87 1937 Smith 3.93	2001 Hudson 3.37 2002 Zito 2.75 2003 Hudson 2.70 2004 Hudson 3.53	1950 Brissie 46 1951 Scheib 46 1952 Hooper 43 1953 Martin 58	1901 Fraser 37 1902 Plank 32 1903 Plank 40
1933 Grove 3.21 1934 Cain 4.40 1935 Marcum 4.07 1936 Kelley 3.87 1937 Smith 3.93 1938 Caster 4.36	2001 Hudson 3.37 2002 Zito 2.75 2003 Hudson 2.70 2004 Hudson 3.53 2005 Blanton 3.53	1950 Brissie .46 1951 Scheib .46 1952 Hooper .43 1953 Martin .58 1954 Burtschy .38	1901 Fraser 37 1902 Plank 32 1903 Plank 40 1904 Waddell 46
1933 Grove 3.21 1934 Cain 4.40 1935 Marcum 4.07 1936 Kelley 3.87 1937 Smith 3.93 1938 Caster 4.36 1939 Nelson 4.77	2001 Hudson 3.37 2002 Zito 2.75 2003 Hudson 2.70 2004 Hudson 3.53 2005 Blanton 3.53 2006 Zito 3.83	1950 Brissie 46 1951 Scheib 46 1952 Hooper 43 1953 Martin 58 1954 Burtschy 38 1955 Gorman 57	1901 Fraser 37 1902 Plank 32 1903 Plank 40 1904 Waddell 46 1905 Plank 41
1933 Grove 3.21 1934 Cain 4.40 1935 Marcum 4.07 1936 Kelley 3.87 1937 Smith 3.93 1938 Caster 4.36 1939 Nelson 4.77 1940 Babich 3.73	2001 Hudson 3.37 2002 Zito 2.75 2003 Hudson 2.70 2004 Hudson 3.53 2005 Blanton 3.53 2006 Zito 3.83 2007 Haren 3.07	1950 Brissie .46 1951 Scheib .46 1952 Hooper .43 1953 Martin .58 1954 Burtschy .38 1955 Gorman .57 1956 Crimian .54	1901 Fraser 37 1902 Plank 32 1903 Plank 40 1904 Waddell 46 1905 Plank 41 1906 Waddell 34
1933 Grove 3.21 1934 Cain 4.40 1935 Marcum 4.07 1936 Kelley 3.87 1937 Smith 3.93 1938 Caster 4.36 1939 Nelson 4.77	2001 Hudson 3.37 2002 Zito 2.75 2003 Hudson 2.70 2004 Hudson 3.53 2005 Blanton 3.53 2006 Zito 3.83 2007 Haren 3.07 2008 Smith 4.16	1950 Brissie .46 1951 Scheib .46 1952 Hooper .43 1953 Martin .58 1954 Burtschy .38 1955 Gorman .57 1956 Crimian .54 1957 Trucks .48	1901 Fraser 37 1902 Plank 32 1903 Plank 40 1904 Waddell 46 1905 Plank 41 1906 Waddell 34 1907 Plank 40
1933 Grove 3.21 1934 Cain 4.40 1935 Marcum 4.07 1936 Kelley 3.87 1937 Smith 3.93 1938 Caster 4.36 1939 Nelson 4.77 1940 Babich 3.73	2001 Hudson 3.37 2002 Zito 2.75 2003 Hudson 2.70 2004 Hudson 3.53 2005 Blanton 3.53 2006 Zito 3.83 2007 Haren 3.07 2008 Smith 4.16 2009 Anderson 4.06	1950 Brissie .46 1951 Scheib .46 1952 Hooper .43 1953 Martin .58 1954 Burtschy .38 1955 Gorman .57 1956 Crimian .54	1901 Fraser 37 1902 Plank 32 1903 Plank 40 1904 Waddell 46 1905 Plank 41 1906 Waddell 34
1933 Grove 3.21 1934 Cain 4.40 1935 Marcum 4.07 1936 Kelley 3.87 1937 Smith 3.93 1938 Caster 4.36 1939 Nelson 4.77 1940 Babich 3.73 1941 Marchildon 3.57 1942 Wolff 3.32	2001 Hudson 3.37 2002 Zito 2.75 2003 Hudson 2.70 2004 Hudson 3.53 2005 Blanton 3.53 2006 Zito 3.83 2007 Haren 3.07 2008 Smith 4.16 2009 Anderson 4.06	1950 Brissie .46 1951 Scheib .46 1952 Hooper .43 1953 Martin .58 1954 Burtschy .38 1955 Gorman .57 1956 Crimian .54 1957 Trucks .48	1901 Fraser 37 1902 Plank 32 1903 Plank 40 1904 Waddell 46 1905 Plank 41 1906 Waddell 34 1907 Plank 40
1933 Grove 3.21 1934 Cain 4.40 1935 Marcum 4.07 1936 Kelley 3.87 1937 Smith 3.93 1938 Caster 4.36 1939 Nelson 4.77 1940 Babich 3.73 1941 Marchildon 3.57 1942 Wolff 3.32 1943 Flores 3.12	2001 Hudson 3.37 2002 Zito 2.75 2003 Hudson 2.70 2004 Hudson 3.53 2005 Blanton 3.53 2006 Zito 3.83 2007 Haren 3.07 2008 Smith 4.16 2009 Anderson 4.06	1950 Brissie 46 1951 Scheib 46 1952 Hooper 43 1953 Martin 58 1954 Burtschy 38 1955 Gorman 57 1956 Crimian 54 1957 Trucks 48 1958 Gorman 50 1959 Grim 40	1901 Fraser 37 1902 Plank 32 1903 Plank 40 1904 Waddell 46 1905 Plank 41 1906 Waddell 34 1907 Plank 40 1908 Vickers 33 1909 Plank 33 1909 Plank 33
1933 Grove 3.21 1934 Cain 4.40 1935 Marcum 4.07 1936 Kelley 3.87 1937 Smith 3.93 1938 Caster 4.36 1939 Nelson 4.77 1940 Babich 3.73 1941 Marchildon 3.57 1942 Wolff 3.32 1943 Flores 3.12 1944 Newsom 2.82	2001 Hudson 3.37 2002 Zito 2.75 2003 Hudson 2.70 2004 Hudson 3.53 2005 Blanton 3.53 2006 Zito 3.83 2007 Haren 3.07 2008 Smith 4.16 2009 Anderson 4.06 2010 Cahill 2.97	1950 Brissie 46 1951 Scheib 46 1952 Hooper 43 1953 Martin 58 1954 Burtschy 38 1955 Gorman 57 1956 Crimian 54 1957 Trucks 48 1958 Gorman 50 1959 Grim 40 1960 Kutyna 51	1901 Fraser 37 1902 Plank 32 1903 Plank 40 1904 Waddell 46 1905 Plank 41 1906 Waddell 34 1907 Plank 40 1908 Vickers 33 1909 Plank 33 1901 Coombs 38
1933 Grove 3.21 1934 Cain 4.40 1935 Marcum 4.07 1936 Kelley 3.87 1937 Smith 3.93 1938 Caster 4.36 1939 Nelson 4.77 1940 Babich 3.73 1941 Marchildon 3.57 1942 Wolff 3.32 1943 Flores 3.12 1944 Newsom 2.82 1945 Christopher 3.17	2001 Hudson 3.37 2002 Zito 2.75 2003 Hudson 2.70 2004 Hudson 3.53 2005 Blanton 3.53 2006 Zito 3.83 2007 Haren 3.07 2008 Smith 4.16 2009 Anderson 4.06 2010 Cahill 2.97 Games	1950 Brissie 46 1951 Scheib 46 1952 Hooper 43 1953 Martin 58 1954 Burtschy 38 1955 Gorman 57 1956 Crimian 54 1957 Trucks 48 1958 Gorman 50 1959 Grim 40 1960 Kutyna 51 1961 Kunkel 58	1901 Fraser 37 1902 Plank 32 1903 Plank 40 1904 Waddell 46 1905 Plank 41 1906 Waddell 34 1907 Plank 40 1908 Vickers 33 1909 Plank 33 1910 Coombs 38 1911 Coombs 40
1933 Grove 3.21 1934 Cain 4.40 1935 Marcum 4.07 1936 Kelley 3.87 1937 Smith 3.93 1938 Caster 4.36 1939 Nelson 4.77 1940 Babich 3.73 1941 Marchildon 3.57 1942 Wolff 3.32 1943 Flores 3.12 1944 Newsom 2.82	2001 Hudson 3.37 2002 Zito 2.75 2003 Hudson 2.70 2004 Hudson 3.53 2005 Blanton 3.63 2006 Zito 3.83 2007 Haren 3.07 2008 Smith 4.16 2009 Anderson 4.06 2010 Cahill 2.97 Games 1901 Fraser 40	1950 Brissie 46 1951 Scheib 46 1952 Hooper 43 1953 Martin 58 1954 Burtschy 38 1955 Gorman 57 1956 Crimian 54 1957 Trucks 48 1958 Gorman 50 1959 Grim 40 1959 Grim 51 1961 Kutyna 51 1962 Wyatt 59	1901 Fraser 37 1902 Plank 32 1903 Plank 40 1904 Waddell 46 1905 Plank 41 1906 Waddell 34 1907 Plank 40 1908 Vickers 33 1909 Plank 33 1910 Coombs 38 1911 Coombs 40 1912 Coombs 32
1933 Grove 3.21 1934 Cain 4.40 1935 Marcum 4.07 1936 Kelley 3.87 1937 Smith 3.93 1938 Caster 4.36 1939 Nelson 4.77 1940 Babich 3.73 1941 Marchildon 3.57 1942 Wolff 3.32 1943 Flores 3.12 1944 Newsom 2.82 1945 Christopher 3.17	2001 Hudson 3.37 2002 Zito 2.75 2003 Hudson 2.70 2004 Hudson 3.53 2005 Blanton 3.53 2006 Zito 3.83 2007 Haren 3.07 2008 Smith 4.16 2009 Anderson 4.06 2010 Cahill 2.97 Games 1901 Fraser 40 1902 Plank 36	1950 Brissie 46 1951 Scheib 46 1952 Hooper 43 1953 Martin 58 1954 Burtschy 38 1955 Gorman 57 1956 Crimian 54 1957 Trucks 48 1958 Gorman 50 1959 Grim 40 1960 Kutyna 51 1961 Kunkel 58 1962 Wyatt 59 1963 Wyatt 63	1901 Fraser 37 1902 Plank 32 1903 Plank 40 1904 Waddell 46 1905 Plank 41 1906 Waddell 34 1907 Plank 40 1908 Vickers 33 1909 Plank 33 1910 Coombs 38 1911 Coombs 40 1912 Coombs 32 1913 Brown 35
1933 Grove 3.21 1934 Cain 4.40 1935 Marcum 4.07 1936 Kelley 3.87 1937 Smith 3.93 1938 Caster 4.36 1939 Nelson 4.77 1940 Babich 3.73 1941 Marchildon 3.57 1942 Wolff 3.32 1943 Flores 3.12 1944 Newsom 2.82 1945 Christopher 3.17 1946 Flores 2.32 1947 Fowler 2.81	2001 Hudson 3.37 2002 Zito 2.75 2003 Hudson 2.70 2004 Hudson 3.53 2005 Blanton 3.63 2006 Zito 3.83 2007 Haren 3.07 2008 Smith 4.16 2009 Anderson 4.06 2010 Cahill 2.97 Games 1901 Fraser 40	1950 Brissie 46 1951 Scheib 46 1952 Hooper 43 1953 Martin 58 1954 Burtschy 38 1955 Gorman 57 1956 Crimian 54 1957 Trucks 48 1958 Gorman 50 1959 Grim 40 1959 Grim 51 1961 Kutyna 51 1962 Wyatt 59	1901 Fraser 37 1902 Plank 32 1903 Plank 40 1904 Waddell 46 1905 Plank 41 1906 Waddell 34 1907 Plank 40 1908 Vickers 33 1909 Plank 33 1910 Coombs 38 1911 Coombs 40 1912 Coombs 32
1933 Grove 3.21 1934 Cain 4.40 1935 Marcum 4.07 1936 Kelley 3.87 1937 Smith 3.93 1938 Caster 4.36 1939 Nelson 4.77 1940 Babich 3.73 1941 Marchildon 3.57 1942 Wolff 3.32 1943 Flores 3.12 1944 Newsom 2.82 1945 Christopher 3.17 1946 Flores 2.32 1947 Fowler 2.81 1948 Fowler 3.78	2001 Hudson 3.37 2002 Zito 2.75 2003 Hudson 2.70 2004 Hudson 3.53 2005 Blanton 3.53 2006 Zito 3.83 2007 Haren 3.07 2008 Smith 4.16 2009 Anderson 4.06 2010 Cahill 2.97 Games 1901 Fraser 40 1902 Plank 36	1950 Brissie 46 1951 Scheib 46 1952 Hooper 43 1953 Martin 58 1954 Burtschy 38 1955 Gorman 57 1956 Crimian 54 1957 Trucks 48 1958 Gorman 50 1959 Grim 40 1960 Kutyna 51 1961 Kunkel 58 1962 Wyatt 59 1963 Wyatt 63	1901 Fraser 37 1902 Plank 32 1903 Plank 40 1904 Waddell 46 1905 Plank 41 1906 Waddell 34 1907 Plank 40 1908 Vickers 33 1909 Plank 33 1910 Coombs 38 1911 Coombs 40 1912 Coombs 32 1913 Brown 35 1914 Shawkey 31
1933 Grove 3.21 1934 Cain 4.40 1935 Marcum 4.07 1936 Kelley 3.87 1937 Smith 3.93 1938 Caster 4.36 1939 Nelson 4.77 1940 Babich 3.73 1941 Marchildon 3.57 1942 Wolff 3.32 1943 Flores 3.12 1944 Newsom 2.82 1945 Christopher 3.17 1946 Flores 2.32 1947 Fowler 2.81 1948 Fowler 3.78 1949 Fowler 3.74	2001 Hudson 3.37 2002 Zito 2.75 2003 Hudson 2.70 2004 Hudson 3.53 2005 Blanton 3.53 2006 Zito 3.83 2007 Haren 3.07 2008 Smith 4.16 2009 Anderson 4.06 2010 Cahill 2.97 Games 1901 Fraser 40 1902 Plank 36 1903 Plank 43 1904 Waddell 46	1950 Brissie 46 1951 Scheib 46 1952 Hooper 43 1953 Martin 58 1954 Burtschy 38 1955 Gorman 57 1956 Crimian 54 1957 Trucks 48 1958 Gorman 50 1959 Grim 40 1960 Kutyna 51 1961 Kunkel 58 1962 Wyatt 59 1963 Wyatt 63 1964 Wyatt 81 1965 Dickson 68	1901 Fraser 37 1902 Plank 32 1903 Plank 40 1904 Waddell 46 1905 Plank 41 1906 Waddell 34 1907 Plank 40 1908 Vickers 33 1909 Plank 33 1910 Coombs 38 1911 Coombs 40 1912 Coombs 32 1913 Brown 35 1914 Shawkey 31 1915 Wyckoff 34
1933 Grove 3.21 1934 Cain 4.40 1935 Marcum 4.07 1936 Kelley 3.87 1937 Smith 3.93 1938 Caster 4.36 1939 Nelson 4.77 1940 Babich 3.73 1941 Marchildon 3.57 1942 Wolff 3.32 1943 Flores 3.12 1944 Newsom 2.82 1945 Christopher 3.17 1946 Flores 2.32 1947 Fowler 2.81 1948 Fowler 3.74 1950 Brissie 4.02	2001 Hudson 3.37 2002 Zito 2.75 2003 Hudson 2.70 2004 Hudson 3.53 2005 Blanton 3.53 2006 Zito 3.83 2007 Haren 3.07 2008 Smith 4.16 2009 Anderson 4.06 2010 Cahill 2.97 Games 1901 Fraser 40 1902 Plank 36 1903 Plank 43 1904 Waddell 46 1905 Waddell 46	1950 Brissie 46 1951 Scheib 46 1952 Hooper 43 1953 Martin 58 1955 Burtschy 38 1955 Gorman 57 1956 Crimian 54 1957 Trucks 48 1958 Gorman 50 1959 Grim 40 1960 Kutyna 51 1961 Kunkel 58 1962 Wyatt 59 1963 Wyatt 63 1964 Wyatt 81 1965 Aker 66	1901 Fraser 37 1902 Plank 32 1903 Plank 40 1904 Waddell 46 1905 Plank 41 1906 Waddell 34 1907 Plank 40 1908 Vickers 33 1909 Plank 33 1909 Plank 33 1910 Coombs 38 1911 Coombs 40 1912 Coombs 32 1913 Brown 35 1914 Shawkey 31 1915 Wyckoff 34 1916 Myers 35
1933 Grove 3.21 1934 Cain 4.40 1935 Marcum 4.07 1936 Kelley 3.87 1937 Smith 3.93 1938 Caster 4.36 1939 Nelson 4.77 1940 Babich 3.73 1941 Marchildon 3.57 1942 Wolff 3.32 1943 Flores 3.12 1944 Newsom 2.82 1945 Christopher 3.17 1946 Flores 2.32 1947 Fowler 2.81 1948 Fowler 3.78 1949 Fowler 3.74 1950 Brissie 4.02 1951 Shantz 3.95	2001 Hudson 3.37 2002 Zito 2.75 2003 Hudson 2.70 2004 Hudson 3.53 2005 Blanton 3.53 2006 Zito 3.83 2007 Haren 3.07 2008 Smith 4.16 2009 Anderson 4.06 2010 Cahill 2.97 Games 1901 Fraser 40 1902 Plank 36 1903 Plank 43 1904 Waddell 46 1905 Waddell 46 1906 Waddell 43	1950 Brissie 46 1951 Scheib 46 1952 Hooper 43 1953 Martin 58 1954 Burtschy 38 1955 Gorman 57 1956 Crimian 54 1957 Trucks 48 1958 Gorman 50 1959 Grim 40 1959 Grim 40 1960 Kutyna 51 1961 Kunkel 58 1962 Wyatt 59 1963 Wyatt 63 1964 Wyatt 81 1965 Dickson 68 1966 Aker 66 1967 Aker 57	1901 Fraser 37 1902 Plank 32 1903 Plank 40 1904 Waddell 46 1905 Plank 41 1906 Waddell 34 1907 Plank 40 1908 Vickers 33 1909 Plank 33 1910 Coombs 38 1911 Coombs 32 1913 Brown 35 1914 Shawkey 31 1915 Wyckoff 34 1916 Myers 35 1917 Bush 31
1933 Grove 3.21 1934 Cain 4.40 1935 Marcum 4.07 1936 Kelley 3.87 1937 Smith 3.93 1938 Caster 4.36 1939 Nelson 4.77 1940 Babich 3.73 1941 Marchildon 3.57 1942 Wolff 3.32 1943 Flores 3.12 1944 Newsom 2.82 1945 Christopher 3.17 1946 Flores 2.32 1947 Fowler 2.81 1948 Fowler 3.74 1950 Brissie 4.02	2001 Hudson 3.37 2002 Zito 2.75 2003 Hudson 2.70 2004 Hudson 3.53 2005 Blanton 3.63 2007 Haren 3.07 2008 Smith 4.16 2009 Anderson 4.06 2010 Cahill 2.97 Games 1901 Fraser 40 1902 Plank 36 1903 Plank 43 1904 Waddell 46 1905 Waddell 46 1907 Waddell 43 1907 Waddell 44	1950 Brissie 46 1951 Scheib 46 1952 Hooper 43 1953 Martin 58 1954 Burtschy 38 1955 Gorman 57 1956 Crimian 54 1957 Trucks 48 1958 Gorman 50 1959 Grim 40 1960 Kutyna 51 1961 Kunkel 58 1962 Wyatt 59 1963 Wyatt 63 1964 Wyatt 81 1965 Dickson 68 1966 Aker 66 1967 Aker 57 1968 Aker 54	1901 Fraser 37 1902 Plank 32 1903 Plank 40 1904 Waddell 46 1905 Plank 41 1906 Waddell 34 1907 Plank 40 1908 Vickers 33 1909 Plank 33 1910 Coombs 38 1911 Coombs 32 1913 Brown 35 1914 Shawkey 31 1915 Wyckoff 34 1916 Myers 35 1917 Bush 31 1918 Perry 36
1933 Grove 3.21 1934 Cain 4.40 1935 Marcum 4.07 1936 Kelley 3.87 1937 Smith 3.93 1938 Caster 4.36 1939 Nelson 4.77 1940 Babich 3.73 1941 Marchildon 3.57 1942 Wolff 3.32 1943 Flores 3.12 1944 Newsom 2.82 1945 Christopher 3.17 1946 Flores 2.32 1947 Fowler 2.81 1948 Fowler 3.78 1949 Fowler 3.78 1949 Fowler 3.74 1950 Brissie 4.02 1951 Shantz 2.48	2001 Hudson 3.37 2002 Zito 2.75 2003 Hudson 2.70 2004 Hudson 3.53 2005 Blanton 3.53 2006 Zito 3.83 2007 Haren 3.07 2008 Smith 4.16 2009 Anderson 4.06 2010 Cahill 2.97 Games 1901 Fraser 40 1902 Plank 36 1903 Plank 43 1904 Waddell 46 1905 Waddell 46 1906 Waddell 43	1950 Brissie 46 1951 Scheib 46 1952 Hooper 43 1953 Martin 58 1954 Burtschy 38 1955 Gorman 57 1956 Crimian 54 1957 Trucks 48 1958 Gorman 50 1959 Grim 40 1959 Grim 40 1960 Kutyna 51 1961 Kunkel 58 1962 Wyatt 59 1963 Wyatt 63 1964 Wyatt 81 1965 Dickson 68 1966 Aker 66 1967 Aker 57	1901 Fraser 37 1902 Plank 32 1903 Plank 40 1904 Waddell 46 1905 Plank 41 1906 Waddell 34 1907 Plank 40 1908 Vickers 33 1909 Plank 33 1910 Coombs 38 1911 Coombs 32 1913 Brown 35 1914 Shawkey 31 1915 Wyckoff 34 1916 Myers 35 1917 Bush 31
1933 Grove 3.21 1934 Cain 4.40 1935 Marcum 4.07 1936 Kelley 3.87 1937 Smith 3.93 1938 Caster 4.36 1939 Nelson 4.77 1940 Babich 3.73 1941 Marchildon 3.57 1942 Volff 3.32 1943 Flores 3.12 1944 Newsom 2.82 1945 Christopher 3.17 1946 Flores 2.32 1947 Fowler 2.81 1948 Fowler 3.74 1950 Brissie 4.02 1951 Shantz 3.95 1952 Shantz 2.48 1953 Fricano 3.88	2001 Hudson 3.37 2002 Zito 2.75 2003 Hudson 2.70 2004 Hudson 3.53 2005 Blanton 3.53 2007 Jasa 3.83 2007 Haren 3.07 2008 Smith 4.16 2009 Anderson 4.06 2010 Cahill 2.97 Games 1901 Fraser 40 1902 Plank 36 1903 Plank 43 1904 Waddell 46 1905 Waddell 46 1906 Waddell 43 1907 Waddell 44 1908 Vickers 53	1950 Brissie 46 1951 Scheib 46 1952 Hooper 43 1953 Martin 58 1954 Burtschy 38 1955 Gorman 57 1956 Crimian 54 1957 Trucks 48 1958 Gorman 50 1959 Grim 40 1960 Kutyna 51 1961 Kunkel 58 1962 Wyatt 59 1963 Wyatt 63 1964 Wyatt 81 1965 Dickson 68 1966 Aker 66 1967 Aker 57 1968 Aker 54 1969 Lindblad 60	1901 Fraser 37 1902 Plank 32 1903 Plank 40 1904 Waddell 46 1905 Plank 41 1906 Waddell 34 1907 Plank 40 1908 Vickers 33 1909 Plank 33 1910 Coombs 38 1911 Coombs 40 1912 Coombs 32 1913 Brown 35 1914 Shawkey 31 1915 Wyckoff 34 1916 Myers 35 1917 Bush 31 1918 Perry 36 1919 Johnson 25
1933 Grove 3.21 1934 Cain 4.40 1935 Marcum 4.07 1936 Kelley 3.87 1937 Smith 3.93 1938 Caster 4.36 1939 Nelson 4.77 1940 Babich 3.73 1941 Marchildon 3.57 1942 Wolff 3.32 1943 Flores 3.12 1944 Newsom 2.82 1945 Christopher 3.17 1946 Flores 2.32 1947 Fowler 2.81 1948 Fowler 3.78 1949 Fowler 3.74 1950 Brissie 4.02 1951 Shantz 2.48 1953 Fricano 3.88 1954 Portocarrero 4.06	2001 Hudson 3.37 2002 Zito 2.75 2003 Hudson 2.70 2004 Hudson 3.53 2005 Blanton 3.53 2006 Zito 3.83 2007 Haren 3.07 2008 Smith 4.16 2009 Anderson 4.06 2010 Cahill 2.97 Games 1901 Fraser 40 1902 Plank 36 1903 Plank 43 1904 Waddell 46 1905 Waddell 46 1906 Waddell 43 1907 Waddell 44 1908 Vickers 53 1909 Plank 34	1950 Brissie 46 1951 Scheib 46 1952 Hooper 43 1953 Martin 58 1954 Burtschy 38 1955 Gorman 57 1956 Crimian 54 1957 Trucks 48 1958 Gorman 50 1959 Grim 40 1960 Kutyna 51 1961 Kunkel 58 1962 Wyatt 59 1963 Wyatt 63 1964 Wyatt 81 1965 Dickson 68 1966 Aker 66 1967 Aker 57 1968 Aker 54 1969 Lindblad 60 Fingers 60	1901 Fraser 37 1902 Plank 32 1903 Plank 40 1904 Waddell 46 1905 Plank 41 1906 Waddell 34 1907 Plank 40 1908 Vickers 33 1909 Plank 33 1910 Coombs 38 1911 Coombs 40 1912 Coombs 32 1913 Brown 35 1914 Shawkey 31 1915 Wyckoff 34 1916 Myers 35 1917 Bush 31 1918 Perry 36 1919 Johnson 25 1920 Naylor 36
1933 Grove 3.21 1934 Cain 4.40 1935 Marcum 4.07 1936 Kelley 3.87 1937 Smith 3.93 1938 Caster 4.36 1939 Nelson 4.77 1940 Babich 3.73 1941 Marchildon 3.57 1942 Wolff 3.32 1943 Flores 3.12 1944 Newsom 2.82 1945 Christopher 3.17 1946 Flores 2.32 1947 Fowler 2.81 1948 Fowler 3.74 1950 Brissie 4.02 1951 Shantz 3.95 1952 Shantz 2.48 1953 Fricano 3.88 1954 Portocarrero 4.06 1955 Kellner 4.20	2001 Hudson 3.37 2002 Zito 2.75 2003 Hudson 2.70 2004 Hudson 3.53 2005 Blanton 3.53 2006 Zito 3.83 2007 Haren 3.07 2008 Smith 4.16 2009 Anderson 4.06 2010 Cahill 2.97 Games 1901 Fraser 40 1902 Plank 36 1903 Plank 43 1904 Waddell 46 1905 Waddell 46 1906 Waddell 43 1907 Waddell 44 1908 Vickers 53 1909 Plank 34 Bender 34	1950 Brissie 46 1951 Scheib 46 1952 Hooper 43 1953 Martin 58 1955 Burtschy 38 1955 Gorman 57 1956 Crimian 54 1957 Trucks 48 1958 Gorman 50 1959 Grim 40 1960 Kutyna 51 1961 Kunkel 58 1962 Wyatt 59 1963 Wyatt 69 1964 Wyatt 81 1965 Dickson 68 1966 Aker 66 1967 Aker 57 1968 Aker 54 1969 Lindblad 60 1970 Grant 72	1901 Fraser 37 1902 Plank 32 1903 Plank 40 1904 Waddell 46 1905 Plank 41 1906 Waddell 34 1907 Plank 40 1908 Vickers 33 1909 Plank 33 1910 Coombs 38 1911 Coombs 32 1912 Coombs 32 1913 Brown 35 1914 Shawkey 31 1915 Wyckoff 34 1916 Myers 35 1917 Bush 31 1918 Perry 36 1920 Naylor 36 1921 Rommel 32
1933 Grove 3.21 1934 Cain 4.40 1935 Marcum 4.07 1936 Kelley 3.87 1937 Smith 3.93 1938 Caster 4.36 1939 Nelson 4.77 1940 Babich 3.73 1941 Marchildon 3.57 1942 Wolff 3.32 1943 Flores 3.12 1944 Newsom 2.82 1945 Christopher 3.17 1946 Flores 2.32 1947 Fowler 2.81 1948 Fowler 3.78 1949 Fowler 3.74 1950 Brissie 4.02 1951 Shantz 3.95 1952 Shantz 2.48 1953 Fricano 3.88 1955 Kellner 4.02 1956 Gorman 3.84	2001 Hudson 3.37 2002 Zito 2.75 2003 Hudson 2.70 2004 Hudson 3.53 2006 Zito 3.83 2007 Haren 3.07 2008 Smith 4.16 2009 Anderson 4.06 2010 Cahill 2.97	1950 Brissie 46 1951 Scheib 46 1952 Hooper 43 1953 Martin 58 1955 Burtschy 38 1955 Gorman 57 1956 Crimian 54 1957 Trucks 48 1958 Gorman 50 1959 Grim 40 1960 Kutyna 51 1961 Kunkel 58 1962 Wyatt 59 1963 Wyatt 63 1964 Wyatt 81 1965 Aker 66 1967 Aker 57 1968 Aker 54 1969 Lindblad 60 1970 Grant 72 1971 Fingers 48	1901 Fraser 37 1902 Plank 32 1903 Plank 40 1904 Waddell 46 1905 Plank 41 1906 Waddell 34 1907 Plank 40 1908 Vickers 33 1909 Plank 33 1910 Coombs 32 1911 Coombs 32 1912 Coombs 32 1913 Brown 35 1914 Shawkey 31 1915 Wyckoff 34 1916 Myers 35 1917 Bush 31 1918 Perry 36 1919 Johnson 25 1920 Naylor 36 1921 Rommel 32 1922 Rommel 33
1933 Grove 3.21 1934 Cain 4.40 1935 Marcum 4.07 1936 Kelley 3.87 1937 Smith 3.93 1938 Caster 4.36 1939 Nelson 4.77 1940 Babich 3.73 1941 Marchildon 3.57 1942 Wolff 3.32 1943 Flores 3.12 1944 Newsom 2.82 1945 Christopher 3.17 1946 Flores 2.32 1947 Fowler 2.81 1948 Fowler 3.74 1950 Brissie 4.02 1951 Shantz 3.95 1952 Shantz 2.48 1953 Fricano 3.88 1954 Portocarrero 4.06 1955 Kellner 4.20	2001 Hudson 3.37 2002 Zito 2.75 2003 Hudson 2.70 2004 Hudson 3.53 2005 Blanton 3.53 2006 Zito 3.83 2007 Haren 3.07 2008 Smith 4.16 2009 Anderson 4.06 2010 Cahill 2.97 Games 1901 Fraser 40 1902 Plank 36 1903 Plank 43 1904 Waddell 46 1905 Waddell 46 1906 Waddell 44 1908 Vickers 53 1909 Plank 34 Bender 34 1910 Coombs 45 1911 Coombs 47	1950 Brissie 46 1951 Scheib 46 1952 Hooper 43 1953 Martin 58 1954 Burtschy 38 1955 Gorman 57 1956 Crimian 54 1957 Trucks 48 1958 Gorman 50 1959 Grim 40 1959 Grim 40 1960 Kutyna 51 1961 Kunkel 58 1962 Wyatt 59 1963 Wyatt 63 1964 Wyatt 81 1965 Dickson 68 1967 Aker 57 1968 Aker 54 1969 Lindblad 60 Fingers 60 1970 Grant 72 1971 Fingers 48 1972 Fingers 65	1901 Fraser 37 1902 Plank 32 1903 Plank 40 1904 Waddell 46 1905 Plank 41 1906 Waddell 34 1907 Plank 40 1908 Vickers 33 1909 Plank 33 1910 Coombs 38 1911 Coombs 32 1913 Brown 35 1914 Shawkey 31 1915 Wyckoff 34 1916 Myers 35 1917 Bush 31 1918 Perry 36 1919 Johnson 25 1920 Naylor 36 1921 Rommel 32 1922 Rommel 33 1923 Hasty 36
1933 Grove 3.21 1934 Cain 4.40 1935 Marcum 4.07 1936 Kelley 3.87 1937 Smith 3.93 1938 Caster 4.36 1939 Nelson 4.77 1940 Babich 3.73 1941 Marchildon 3.57 1942 Wolff 3.32 1943 Flores 3.12 1944 Newsom 2.82 1945 Christopher 3.17 1946 Flores 2.32 1947 Fowler 2.81 1948 Fowler 3.78 1949 Fowler 3.74 1950 Brissie 4.02 1951 Shantz 3.95 1952 Shantz 2.48 1953 Fricano 3.88 1955 Kellner 4.02 1956 Gorman 3.84	2001 Hudson 3.37 2002 Zito 2.75 2003 Hudson 2.70 2004 Hudson 3.53 2006 Zito 3.83 2007 Haren 3.07 2008 Smith 4.16 2009 Anderson 4.06 2010 Cahill 2.97	1950 Brissie 46 1951 Scheib 46 1952 Hooper 43 1953 Martin 58 1955 Burtschy 38 1955 Gorman 57 1956 Crimian 54 1957 Trucks 48 1958 Gorman 50 1959 Grim 40 1960 Kutyna 51 1961 Kunkel 58 1962 Wyatt 59 1963 Wyatt 63 1964 Wyatt 81 1965 Aker 66 1967 Aker 57 1968 Aker 54 1969 Lindblad 60 1970 Grant 72 1971 Fingers 48	1901 Fraser 37 1902 Plank 32 1903 Plank 40 1904 Waddell 46 1905 Plank 41 1906 Waddell 34 1907 Plank 40 1908 Vickers 33 1909 Plank 33 1910 Coombs 32 1911 Coombs 32 1912 Coombs 32 1913 Brown 35 1914 Shawkey 31 1915 Wyckoff 34 1916 Myers 35 1917 Bush 31 1918 Perry 36 1919 Johnson 25 1920 Naylor 36 1921 Rommel 32 1922 Rommel 33
1933 Grove 3.21 1934 Cain 4.40 1935 Marcum 4.07 1936 Kelley 3.87 1937 Smith 3.93 1938 Caster 4.36 1939 Nelson 4.77 1940 Babich 3.73 1941 Marchildon 3.57 1942 Wolff 3.32 1943 Flores 3.12 1944 Newsom 2.82 1945 Christopher 3.17 1946 Flores 2.32 1947 Fowler 2.81 1948 Fowler 3.78 1949 Fowler 3.74 1950 Brissie 4.02 1951 Shantz 3.95 1952 Shantz 2.48 1953 Fricano 3.88 1954 Portocarrero 4.06 1955 Kellner 4.20 1956	2001 Hudson 3.37 2002 Zito 2.75 2003 Hudson 2.70 2004 Hudson 3.53 2005 Blanton 3.53 2006 Zito 3.83 2007 Haren 3.07 2008 Smith 4.16 2009 Anderson 4.06 2010 Cahill 2.97 Games 1901 Fraser 40 1902 Plank 36 1903 Plank 43 1904 Waddell 46 1905 Waddell 46 1906 Waddell 44 1908 Vickers 53 1909 Plank 34 Bender 34 1910 Coombs 45 1911 Coombs 47	1950 Brissie 46 1951 Scheib 46 1952 Hooper 43 1953 Martin 58 1954 Burtschy 38 1955 Gorman 57 1956 Crimian 54 1957 Trucks 48 1958 Gorman 50 1959 Grim 40 1960 Kutyna 51 1961 Kunkel 58 1962 Wyatt 63 1964 Wyatt 63 1964 Wyatt 81 1965 Dickson 68 1967 Aker 57 1968 Aker 54 1969 Lindblad 60 Fingers 60 1970 Grant 72 1971 Fingers 48 1972 Fingers 65 1973 Fingers 65	1901 Fraser 37 1902 Plank 32 1903 Plank 40 1904 Waddell 46 1905 Plank 41 1906 Waddell 34 1907 Plank 40 1908 Vickers 33 1909 Plank 33 1910 Coombs 38 1911 Coombs 32 1913 Brown 35 1914 Shawkey 31 1915 Wyckoff 34 1916 Myers 35 1917 Bush 31 1918 Perry 36 1919 Johnson 25 1920 Naylor 36 1921 Rommel 32 1922 Rommel 33 1923 Hasty 36
1933 Grove 3.21 1934 Cain 4.40 1935 Marcum 4.07 1936 Kelley 3.87 1937 Smith 3.93 1938 Caster 4.36 1939 Nelson 4.77 1940 Babich 3.57 1941 Marchildon 3.57 1942 Wolff 3.32 1943 Flores 3.12 1944 Newsom 2.82 1945 Christopher 3.17 1946 Flores 2.32 1947 Fowler 2.81 1948 Fowler 3.78 1949 Fowler 3.74 1950 Brissie 4.02 1951 Shantz 3.95 1952 Shantz 2.48 1953 Fricano 3.88 1954 Portocarrero 4.06 1955 Kellner 4.20 1956	2001 Hudson 3.37 2002 Zito 2.75 2003 Hudson 2.70 2004 Hudson 3.53 2005 Blanton 3.53 2007 Haren 3.07 2008 Smith 4.16 2009 Anderson 4.06 2010 Cahill 2.97 Games 1901 Fraser 40 1902 Plank 36 1903 Plank 43 1904 Waddell 46 1905 Waddell 46 1905 Waddell 43 1907 Waddell 44 1908 Vickers 53 1909 Plank 34 Bender 34 1910 Coombs 45 1911 Coombs 47 1912 Coombs 40 1913 Bender 48	1950 Brissie 46 1951 Scheib 46 1952 Hooper 43 1953 Martin 58 1955 Burtschy 38 1955 Gorman 57 1956 Crimian 54 1957 Trucks 48 1958 Gorman 50 1959 Grim 40 1960 Kutyna 51 1961 Kunkel 58 1962 Wyatt 59 1963 Wyatt 63 1964 Wyatt 81 1965 Dickson 68 1966 Aker 66 1967 Aker 57 1968 Aker 54 1969 Lindblad 60 Fingers 60 1970 Grant 72 1971 Fingers 48 1972 Fingers 65 1973 <td>1901 Fraser 37 1902 Plank 32 1903 Plank 40 1904 Waddell 46 1905 Plank 41 1906 Waddell 34 1907 Plank 40 1908 Vickers 33 1909 Plank 33 1910 Coombs 38 1911 Coombs 40 1912 Coombs 32 1913 Brown 35 1914 Shawkey 31 1915 Wyckoff 34 1916 Myers 35 1917 Bush 31 1918 Perry 36 1919 Johnson 25 1920 Naylor 36 1921 Rommel 32 1922 Rommel 33 1923 Hasty 36 1924 Harriss 33</td>	1901 Fraser 37 1902 Plank 32 1903 Plank 40 1904 Waddell 46 1905 Plank 41 1906 Waddell 34 1907 Plank 40 1908 Vickers 33 1909 Plank 33 1910 Coombs 38 1911 Coombs 40 1912 Coombs 32 1913 Brown 35 1914 Shawkey 31 1915 Wyckoff 34 1916 Myers 35 1917 Bush 31 1918 Perry 36 1919 Johnson 25 1920 Naylor 36 1921 Rommel 32 1922 Rommel 33 1923 Hasty 36 1924 Harriss 33
1933 Grove 3.21 1934 Cain 4.40 1935 Marcum 4.07 1936 Kelley 3.87 1937 Smith 3.93 1938 Caster 4.36 1939 Nelson 4.77 1940 Babich 3.73 1941 Marchildon 3.57 1942 Wolff 3.32 1943 Flores 3.12 1944 Newsom 2.82 1945 Christopher 3.17 1946 Flores 2.32 1947 Fowler 2.81 1948 Fowler 3.74 1950 Brissie 4.02 1951 Shantz 3.95 1952 Shantz 2.48 1953 Fricano 3.88 1954 Portocarrero 4.06 1955 Kellner 4.20 1956 Gorman 3.84 1957	2001 Hudson 3.37 2002 Zito 2.75 2003 Hudson 2.70 2004 Hudson 3.53 2005 Blanton 3.53 2006 Zito 3.83 2007 Haren 3.07 2008 Smith 4.16 2009 Anderson 4.06 2010 Cahill 2.97 Games 1901 Fraser 40 1902 Plank 36 1903 Plank 43 1904 Waddell 46 1905 Waddell 46 1906 Waddell 43 1907 Waddell 44 1908 Vickers 53 1909 Plank 34 Bender 34 1910 Coombs 45 1911 Coombs 47 1912 Coombs 40 1914	1950 Brissie 46 1951 Scheib 46 1952 Hooper 43 1953 Martin 58 1955 Burtschy 38 1955 Gorman 57 1956 Crimian 54 1957 Trucks 48 1958 Gorman 50 1959 Grim 40 1960 Kutyna 51 1961 Kunkel 58 1962 Wyatt 59 1963 Wyatt 59 1963 Wyatt 59 1964 Wyatt 81 1965 Dickson 68 1966 Aker 56 1967 Aker 57 1968 Aker 54 1969 Lindblad 60 Fingers 60 1970 Grant 72 1971 Fingers 48 1972	1901 Fraser 37 1902 Plank 32 1903 Plank 40 1904 Waddell 46 1905 Plank 41 1906 Waddell 34 1907 Plank 40 1908 Vickers 33 1909 Plank 33 1910 Coombs 38 1911 Coombs 40 1912 Coombs 32 1913 Brown 35 1914 Shawkey 31 1915 Wyckoff 34 1916 Myers 35 1917 Bush 31 1918 Perry 36 1919 Johnson 25 1920 Naylor 36 1921 Rommel 32 1922 Rommel 33 1923 Hasty 36 1924 Rommel 34
1933 Grove 3.21 1934 Cain 4.40 1935 Marcum 4.07 1936 Kelley 3.87 1937 Smith 3.93 1938 Caster 4.36 1939 Nelson 4.77 1940 Babich 3.73 1941 Marchildon 3.57 1942 Wolff 3.32 1943 Flores 3.12 1944 Newsom 2.82 1945 Christopher 3.17 1946 Flores 2.32 1947 Fowler 2.81 1948 Fowler 2.81 1949 Fowler 3.74 1950 Brissie 4.02 1951 Shantz 2.48 1952 Shantz 2.48 1953 Fricano 3.88 1954 Portocarrero 4.06 1955 Kellner 4.20 1956	2001 Hudson 3.37 2002 Zito 2.75 2003 Hudson 2.70 2004 Hudson 3.53 2005 Blanton 3.53 2006 Zito 3.83 2007 Haren 3.07 2008 Smith 4.16 2009 Anderson 4.06 2010 Cahill 2.97 Games 1901 Fraser 40 1902 Plank 36 1903 Plank 43 1904 Waddell 46 1905 Waddell 46 1906 Waddell 44 1907 Waddell 44 1908 Vickers 53 1909 Plank 34 Bender 34 1910 Coombs 45 1911 Coombs 40 1913 Bender 48 1914	1950 Brissie 46 1951 Scheib 46 1952 Hooper 43 1953 Martin 58 1955 Burtschy 38 1955 Gorman 57 1956 Crimian 54 1957 Trucks 48 1958 Gorman 50 1959 Grim 40 1960 Kutyna 51 1961 Kunkel 58 1962 Wyatt 59 1963 Wyatt 59 1964 Wyatt 59 1963 Wyatt 63 1964 Wyatt 81 1965 Dickson 68 1966 Aker 66 1967 Aker 57 1968 Aker 54 1969 Lindblad 60 1970 Grant 72 1971 Fingers 48	1901 Fraser 37 1902 Plank 32 1903 Plank 40 1904 Waddell 46 1905 Plank 41 1906 Waddell 34 1907 Plank 40 1908 Vickers 33 1909 Plank 33 1910 Coombs 32 1911 Coombs 32 1912 Coombs 32 1913 Brown 35 1914 Shawkey 31 1915 Wyckoff 34 1916 Myers 35 1917 Bush 31 1918 Perry 36 1919 Johnson 25 1920 Naylor 36 1921 Rommel 32 1922 Rommel 33 1923 Hasty 36 1924 Rommel 34
1933 Grove 3.21 1934 Cain 4.40 1935 Marcum 4.07 1936 Kelley 3.87 1937 Smith 3.93 1938 Caster 4.36 1939 Nelson 4.77 1940 Babich 3.73 1941 Marchildon 3.57 1942 Wolff 3.32 1943 Flores 3.12 1944 Newsom 2.82 1945 Christopher 3.17 1946 Flores 2.32 1947 Fowler 2.81 1948 Fowler 3.74 1950 Brissie 4.02 1951 Shantz 3.95 1952 Shantz 2.48 1953 Fricano 3.88 1954 Portocarrero 4.06 1955 Kellner 4.20 1956 Gorman 3.84 1957	2001 Hudson 3.37 2002 Zito 2.75 2003 Hudson 2.70 2004 Hudson 3.53 2005 Blanton 3.53 2006 Zito 3.83 2007 Haren 3.07 2008 Smith 4.16 2009 Anderson 4.06 2010 Cahill 2.97 Games 1901 Fraser 40 1902 Plank 36 1903 Plank 43 1904 Waddell 46 1905 Waddell 46 1906 Waddell 44 1908 Vickers 53 1909 Plank 34 Bender 34 1910 Coombs 45 1911 Coombs 40 1913 Bender 48 1914 Bush 38 Shawkey	1950 Brissie 46 1951 Scheib 46 1952 Hooper 43 1953 Martin 58 1955 Burtschy 38 1955 Gorman 57 1956 Crimian 54 1957 Trucks 48 1958 Gorman 50 1959 Grim 40 1960 Kutyna 51 1961 Kunkel 58 1962 Wyatt 59 1963 Wyatt 63 1964 Wyatt 81 1965 Dickson 68 1966 Aker 57 1968 Aker 54 1969 Lindblad 60 1970 Grant 72 1971 Fingers 65 1973 Fingers 65 1974 Fingers 65 1975 Fingers 75	1901 Fraser 37 1902 Plank 32 1903 Plank 40 1904 Waddell 46 1905 Plank 41 1906 Waddell 34 1907 Plank 40 1908 Vickers 33 1909 Plank 33 1910 Coombs 38 1911 Coombs 32 1912 Coombs 32 1913 Brown 35 1914 Shawkey 31 1915 Wyckoff 34 1916 Myers 35 1917 Bush 31 1918 Perry 36 1919 Johnson 25 1920 Naylor 36 1921 Rommel 32 1922 Rommel 32 1923 Hasty 36 1924 Rommel 34
1933 Grove 3.21 1934 Cain 4.40 1935 Marcum 4.07 1936 Kelley 3.87 1937 Smith 3.93 1938 Caster 4.36 1939 Nelson 4.77 1940 Babich 3.73 1941 Marchildon 3.57 1942 Wolff 3.32 1943 Flores 3.12 1944 Newsom 2.82 1945 Christopher 3.17 1946 Flores 2.32 1947 Fowler 2.81 1948 Fowler 2.81 1949 Fowler 3.74 1950 Brissie 4.02 1951 Shantz 2.48 1952 Shantz 2.48 1953 Fricano 3.88 1954 Portocarrero 4.06 1955 Kellner 4.20 1956	2001 Hudson 3.37 2002 Zito 2.75 2003 Hudson 2.70 2004 Hudson 3.53 2005 Blanton 3.53 2006 Zito 3.83 2007 Haren 3.07 2008 Smith 4.16 2009 Anderson 4.06 2010 Cahill 2.97 Games 1901 Fraser 40 1902 Plank 36 1903 Plank 43 1904 Waddell 46 1905 Waddell 46 1906 Waddell 44 1907 Waddell 44 1908 Vickers 53 1909 Plank 34 Bender 34 1910 Coombs 45 1911 Coombs 40 1913 Bender 48 1914	1950 Brissie 46 1951 Scheib 46 1952 Hooper 43 1953 Martin 58 1955 Burtschy 38 1955 Gorman 57 1956 Crimian 54 1957 Trucks 48 1958 Gorman 50 1959 Grim 40 1960 Kutyna 51 1961 Kunkel 58 1962 Wyatt 59 1963 Wyatt 59 1964 Wyatt 59 1963 Wyatt 63 1964 Wyatt 81 1965 Dickson 68 1966 Aker 66 1967 Aker 57 1968 Aker 54 1969 Lindblad 60 1970 Grant 72 1971 Fingers 48	1901 Fraser 37 1902 Plank 32 1903 Plank 40 1904 Waddell 46 1905 Plank 41 1906 Waddell 34 1907 Plank 40 1908 Vickers 33 1909 Plank 33 1910 Coombs 32 1911 Coombs 32 1912 Coombs 32 1913 Brown 35 1914 Shawkey 31 1915 Wyckoff 34 1916 Myers 35 1917 Bush 31 1918 Perry 36 1919 Johnson 25 1920 Naylor 36 1921 Rommel 32 1922 Rommel 33 1923 Hasty 36 1924 Rommel 34
1933 Grove 3.21 1934 Cain 4.40 1935 Marcum 4.07 1936 Kelley 3.87 1937 Smith 3.93 1938 Caster 4.36 1939 Nelson 4.77 1940 Babich 3.73 1941 Marchildon 3.57 1942 Wolff 3.32 1943 Flores 3.12 1944 Newsom 2.82 1945 Christopher 3.17 1946 Flores 2.32 1947 Fowler 2.81 1948 Fowler 3.78 1949 Fowler 3.78 1949 Fowler 3.74 1950 Brissie 4.02 1951 Shantz 2.48 1953 Fricano 3.88 1954 Portocarrero 4.06 1955 Kellner 4.20 1956	2001 Hudson 3.37 2002 Zito 2.75 2003 Hudson 2.70 2004 Hudson 3.53 2005 Blanton 3.53 2006 Zito 3.83 2007 Haren 3.07 2008 Smith 4.16 2009 Anderson 4.06 2010 Cahill 2.97 Games 1901 Fraser 40 1902 Plank 36 1903 Plank 43 1904 Waddell 46 1905 Waddell 46 1906 Waddell 44 1908 Vickers 53 1909 Plank 34 Bender 34 1910 Coombs 45 1911 Coombs 40 1913 Bender 48 1914 Bush 38 Shawkey	1950 Brissie 46 1951 Scheib 46 1952 Hooper 43 1953 Martin 58 1955 Burtschy 38 1955 Gorman 57 1956 Crimian 54 1957 Trucks 48 1958 Gorman 50 1959 Grim 40 1960 Kutyna 51 1961 Kunkel 58 1962 Wyatt 59 1963 Wyatt 63 1964 Wyatt 81 1965 Dickson 68 1966 Aker 57 1968 Aker 54 1969 Lindblad 60 1970 Grant 72 1971 Fingers 65 1973 Fingers 65 1974 Fingers 65 1975 Fingers 75	1901 Fraser 37 1902 Plank 32 1903 Plank 40 1904 Waddell 46 1905 Plank 41 1906 Waddell 34 1907 Plank 40 1908 Vickers 33 1909 Plank 33 1910 Coombs 38 1911 Coombs 32 1912 Coombs 32 1913 Brown 35 1914 Shawkey 31 1915 Wyckoff 34 1916 Myers 35 1917 Bush 31 1918 Perry 36 1919 Johnson 25 1920 Naylor 36 1921 Rommel 32 1922 Rommel 32 1923 Hasty 36 1924 Rommel 34
1933 Grove 3.21 1934 Cain 4.40 1935 Marcum 4.07 1936 Kelley 3.87 1937 Smith 3.93 1938 Caster 4.36 1939 Nelson 4.77 1940 Babich 3.73 1941 Marchildon 3.57 1942 Wolff 3.32 1943 Flores 3.12 1944 Newsom 2.82 1945 Christopher 3.17 1946 Flores 2.32 1947 Fowler 2.81 1948 Fowler 3.78 1949 Fowler 3.74 1950 Brissie 4.02 1951 Shantz 2.48 1953 Fricano 3.88 1954 Portocarrero 4.06 1955 Kellner 4.20 1955 Kellner 4.20 1956 <td>2001 Hudson 3.37 2002 Zito 2.75 2003 Hudson 2.70 2004 Hudson 3.53 2005 Blanton 3.63 2007 Haren 3.07 2008 Smith 4.16 2009 Anderson 4.06 2010 Cahill 2.97 Games 1901 Fraser 40 1902 Plank 36 1903 Plank 43 1904 Waddell 46 1905 Waddell 46 1906 Waddell 43 1907 Waddell 44 1908 Vickers 53 1909 Plank 34 Bender 34 1910 Coombs 45 1911 Coombs 40 1913 Bender 48 1914 Bush 38 Shawkey</td> <td>1950 Brissie 46 1951 Scheib 46 1952 Hooper 43 1953 Martin 58 1954 Burtschy 38 1955 Gorman 57 1956 Crimian 54 1957 Trucks 48 1958 Gorman 50 1959 Grim 40 1960 Kutyna 51 1961 Kunkel 58 1962 Wyatt 59 1963 Wyatt 63 1964 Wyatt 81 1965 Dickson 68 1966 Aker 66 1967 Aker 57 1968 Aker 54 1969 Lindblad 60 Fingers 60 1970 Grant 72 1971 Fingers 65 1973 Fingers 65 1973<td>1901 Fraser 37 1902 Plank 32 1903 Plank 40 1904 Waddell 46 1905 Plank 41 1906 Waddell 34 1907 Plank 40 1908 Vickers 33 1909 Plank 33 1910 Coombs 38 1911 Coombs 40 1912 Coombs 32 1911 Coombs 32 1912 Coombs 32 1913 Brown 35 1914 Shawkeey 31 1915 Wyckoff 34 1916 Myers 35 1917 Bush 31 1918 Perry 36 1919 Johnson 25 1920 Naylor 36 1921 Rommel 32 1922 Rommel 34 <tr< td=""></tr<></td></td>	2001 Hudson 3.37 2002 Zito 2.75 2003 Hudson 2.70 2004 Hudson 3.53 2005 Blanton 3.63 2007 Haren 3.07 2008 Smith 4.16 2009 Anderson 4.06 2010 Cahill 2.97 Games 1901 Fraser 40 1902 Plank 36 1903 Plank 43 1904 Waddell 46 1905 Waddell 46 1906 Waddell 43 1907 Waddell 44 1908 Vickers 53 1909 Plank 34 Bender 34 1910 Coombs 45 1911 Coombs 40 1913 Bender 48 1914 Bush 38 Shawkey	1950 Brissie 46 1951 Scheib 46 1952 Hooper 43 1953 Martin 58 1954 Burtschy 38 1955 Gorman 57 1956 Crimian 54 1957 Trucks 48 1958 Gorman 50 1959 Grim 40 1960 Kutyna 51 1961 Kunkel 58 1962 Wyatt 59 1963 Wyatt 63 1964 Wyatt 81 1965 Dickson 68 1966 Aker 66 1967 Aker 57 1968 Aker 54 1969 Lindblad 60 Fingers 60 1970 Grant 72 1971 Fingers 65 1973 Fingers 65 1973 <td>1901 Fraser 37 1902 Plank 32 1903 Plank 40 1904 Waddell 46 1905 Plank 41 1906 Waddell 34 1907 Plank 40 1908 Vickers 33 1909 Plank 33 1910 Coombs 38 1911 Coombs 40 1912 Coombs 32 1911 Coombs 32 1912 Coombs 32 1913 Brown 35 1914 Shawkeey 31 1915 Wyckoff 34 1916 Myers 35 1917 Bush 31 1918 Perry 36 1919 Johnson 25 1920 Naylor 36 1921 Rommel 32 1922 Rommel 34 <tr< td=""></tr<></td>	1901 Fraser 37 1902 Plank 32 1903 Plank 40 1904 Waddell 46 1905 Plank 41 1906 Waddell 34 1907 Plank 40 1908 Vickers 33 1909 Plank 33 1910 Coombs 38 1911 Coombs 40 1912 Coombs 32 1911 Coombs 32 1912 Coombs 32 1913 Brown 35 1914 Shawkeey 31 1915 Wyckoff 34 1916 Myers 35 1917 Bush 31 1918 Perry 36 1919 Johnson 25 1920 Naylor 36 1921 Rommel 32 1922 Rommel 34 <tr< td=""></tr<>
1933 Grove 3.21 1934 Cain 4.40 1935 Marcum 4.07 1936 Kelley 3.87 1937 Smith 3.93 1938 Caster 4.36 1939 Nelson 4.77 1940 Babich 3.73 1941 Marchildon 3.57 1942 Wolff 3.32 1943 Flores 3.12 1944 Newsom 2.82 1945 Christopher 3.17 1946 Flores 2.32 1947 Fowler 2.81 1948 Fowler 3.74 1950 Brissie 4.02 1951 Shantz 3.95 1952 Shantz 2.48 1953 Fricano 3.88 1954 Portocarrero 4.06 1955 Kellner 4.20 1956 Gorman 3.84 1957	2001 Hudson 3.37 2002 Zito 2.75 2003 Hudson 2.70 2004 Hudson 3.53 2006 Zito 3.83 2007 Haren 3.07 2008 Smith 4.16 2009 Anderson 4.06 2010 Cahill 2.97 Games 1901 Fraser 40 1902 Plank 36 1903 Plank 43 1904 Waddell 46 1905 Waddell 46 1906 Waddell 43 1907 Waddell 44 1908 Vickers 53 1909 Plank 34 Bender 34 1910 Coombs 45 1911 Coombs 47 1912 Coombs 40 1913 Bender 48 1914 <t< td=""><td>1950 Brissie 46 1951 Scheib 46 1952 Hooper 43 1953 Martin 58 1955 Burtschy 38 1955 Gorman 57 1956 Crimian 54 1957 Trucks 48 1958 Gorman 50 1959 Grim 40 1960 Kutyna 51 1961 Kunkel 58 1962 Wyatt 59 1963 Wyatt 59 1963 Wyatt 59 1964 Wyatt 59 1965 Dickson 68 1966 Aker 66 1967 Aker 57 1968 Aker 54 1969 Lindblad 60 Fingers 60 1970 Grant 72 1971 Fingers 65 1973</td><td>1901 Fraser 37 1902 Plank 32 1903 Plank 40 1904 Waddell 46 1905 Plank 41 1906 Waddell 34 1907 Plank 40 1908 Vickers 33 1909 Plank 33 1910 Coombs 38 1911 Coombs 40 1912 Coombs 32 1913 Brown 35 1914 Shawkey 31 1915 Wyckoff 34 1916 Myers 35 1917 Bush 31 1918 Perry 36 1919 Johnson 25 1920 Naylor 36 1921 Rommel 32 1922 Rommel 32 1923 Hasty 36 1924 Rommel 34</td></t<>	1950 Brissie 46 1951 Scheib 46 1952 Hooper 43 1953 Martin 58 1955 Burtschy 38 1955 Gorman 57 1956 Crimian 54 1957 Trucks 48 1958 Gorman 50 1959 Grim 40 1960 Kutyna 51 1961 Kunkel 58 1962 Wyatt 59 1963 Wyatt 59 1963 Wyatt 59 1964 Wyatt 59 1965 Dickson 68 1966 Aker 66 1967 Aker 57 1968 Aker 54 1969 Lindblad 60 Fingers 60 1970 Grant 72 1971 Fingers 65 1973	1901 Fraser 37 1902 Plank 32 1903 Plank 40 1904 Waddell 46 1905 Plank 41 1906 Waddell 34 1907 Plank 40 1908 Vickers 33 1909 Plank 33 1910 Coombs 38 1911 Coombs 40 1912 Coombs 32 1913 Brown 35 1914 Shawkey 31 1915 Wyckoff 34 1916 Myers 35 1917 Bush 31 1918 Perry 36 1919 Johnson 25 1920 Naylor 36 1921 Rommel 32 1922 Rommel 32 1923 Hasty 36 1924 Rommel 34
1933 Grove 3.21 1934 Cain 4.40 1935 Marcum 4.07 1936 Kelley 3.87 1937 Smith 3.93 1938 Caster 4.36 1939 Nelson 4.77 1940 Babich 3.73 1941 Marchildon 3.57 1942 Wolff 3.32 1943 Flores 3.12 1944 Newsom 2.82 1945 Christopher 3.17 1946 Flores 2.32 1947 Fowler 2.81 1948 Fowler 3.78 1949 Fowler 3.74 1950 Brissie 4.02 1951 Shantz 2.48 1953 Fricano 3.88 1954 Portocarrero 4.06 1955 Kellner 4.20 1955 Kellner 4.20 1956 <td>2001 Hudson 3.37 2002 Zito 2.75 2003 Hudson 2.70 2004 Hudson 3.53 2005 Blanton 3.63 2007 Haren 3.07 2008 Smith 4.16 2009 Anderson 4.06 2010 Cahill 2.97 Games 1901 Fraser 40 1902 Plank 36 1903 Plank 43 1904 Waddell 46 1905 Waddell 46 1906 Waddell 43 1907 Waddell 44 1908 Vickers 53 1909 Plank 34 Bender 34 1910 Coombs 45 1911 Coombs 40 1913 Bender 48 1914 Bush 38 Shawkey</td> <td>1950 Brissie 46 1951 Scheib 46 1952 Hooper 43 1953 Martin 58 1954 Burtschy 38 1955 Gorman 57 1956 Crimian 54 1957 Trucks 48 1958 Gorman 50 1959 Grim 40 1960 Kutyna 51 1961 Kunkel 58 1962 Wyatt 59 1963 Wyatt 63 1964 Wyatt 81 1965 Dickson 68 1966 Aker 66 1967 Aker 57 1968 Aker 54 1969 Lindblad 60 Fingers 60 1970 Grant 72 1971 Fingers 65 1973 Fingers 65 1973<td>1901 Fraser 37 1902 Plank 32 1903 Plank 40 1904 Waddell 46 1905 Plank 41 1906 Waddell 34 1907 Plank 40 1908 Vickers 33 1909 Plank 33 1910 Coombs 38 1911 Coombs 40 1912 Coombs 32 1911 Coombs 32 1912 Coombs 32 1913 Brown 35 1914 Shawkeey 31 1915 Wyckoff 34 1916 Myers 35 1917 Bush 31 1918 Perry 36 1919 Johnson 25 1920 Naylor 36 1921 Rommel 32 1922 Rommel 34 <tr< td=""></tr<></td></td>	2001 Hudson 3.37 2002 Zito 2.75 2003 Hudson 2.70 2004 Hudson 3.53 2005 Blanton 3.63 2007 Haren 3.07 2008 Smith 4.16 2009 Anderson 4.06 2010 Cahill 2.97 Games 1901 Fraser 40 1902 Plank 36 1903 Plank 43 1904 Waddell 46 1905 Waddell 46 1906 Waddell 43 1907 Waddell 44 1908 Vickers 53 1909 Plank 34 Bender 34 1910 Coombs 45 1911 Coombs 40 1913 Bender 48 1914 Bush 38 Shawkey	1950 Brissie 46 1951 Scheib 46 1952 Hooper 43 1953 Martin 58 1954 Burtschy 38 1955 Gorman 57 1956 Crimian 54 1957 Trucks 48 1958 Gorman 50 1959 Grim 40 1960 Kutyna 51 1961 Kunkel 58 1962 Wyatt 59 1963 Wyatt 63 1964 Wyatt 81 1965 Dickson 68 1966 Aker 66 1967 Aker 57 1968 Aker 54 1969 Lindblad 60 Fingers 60 1970 Grant 72 1971 Fingers 65 1973 Fingers 65 1973 <td>1901 Fraser 37 1902 Plank 32 1903 Plank 40 1904 Waddell 46 1905 Plank 41 1906 Waddell 34 1907 Plank 40 1908 Vickers 33 1909 Plank 33 1910 Coombs 38 1911 Coombs 40 1912 Coombs 32 1911 Coombs 32 1912 Coombs 32 1913 Brown 35 1914 Shawkeey 31 1915 Wyckoff 34 1916 Myers 35 1917 Bush 31 1918 Perry 36 1919 Johnson 25 1920 Naylor 36 1921 Rommel 32 1922 Rommel 34 <tr< td=""></tr<></td>	1901 Fraser 37 1902 Plank 32 1903 Plank 40 1904 Waddell 46 1905 Plank 41 1906 Waddell 34 1907 Plank 40 1908 Vickers 33 1909 Plank 33 1910 Coombs 38 1911 Coombs 40 1912 Coombs 32 1911 Coombs 32 1912 Coombs 32 1913 Brown 35 1914 Shawkeey 31 1915 Wyckoff 34 1916 Myers 35 1917 Bush 31 1918 Perry 36 1919 Johnson 25 1920 Naylor 36 1921 Rommel 32 1922 Rommel 34 <tr< td=""></tr<>

Athletics Year-By-Year Pitching Leaders, continued

1933	Cain	1991	Stewart 35	1934	Marcum 17	1995	Ontiveros2
1934	Cain		Welch 35	1935	Marcum 19		Stottlemyre 2
1935	Marcum 27	1002	Moore 36	1936		1996	Prieto
1936	Rhodes 28	1993		1937	Caster 19	1997	
1937				1938	Caster 20	1001	Wengert1
		1994	•	l .		1000	-
1938	Caster40	1995	Stottlemyre 31	1939		1998	Rogers7
1939	Ross 28	1996	Wengert 25	1940		1999	Rogers3
1940	Babich 30	1997	Karsay 24	1941	Marchildon14	2000	Heredia 2
1941	Marchildon27	1998	Rogers34	1942	Marchildon 18		Hudson 2
1942	Marchildon31	1999	Heredia 33	1943	Harris 15	2001	Mulder 6
1943	Flores 27	1	Heredia 32	1944	Newsom 18	2002	
	Harris 27	2000		1945		2003	
1944	Newsom 33	0004	Hudson 32	1946	,		Mulder 5
		2001	Hudson 35	l .	Marchildon16	1	
1945	Newsom 34		Zito 35	1947	Marchildon 21	2005	
1946	Marchildon 29	2002	Zito 35	1948		2006	Haren 2
1947	Marchildon 35	2003	Zito 35	1949	Kellner19		Loaiza 2
1948	Marchildon30	2004	Zito 34	1950	Kellner 15	2007	Blanton 3
1949	Coleman 30	2005			Brissie 15	2008	Smith
1950	Brissie 31		Haren 34	1951	Shantz13	2009	Anderson1
1951	Kellner29	2000			Shantz 27	2000	Tomko 1
			Zito 34			2040	
1952	Shantz33	2007	Blanton 34	1953		2010	Braden5
	Kellner 33		Gaudin 34	1954			
1953	Byrd 37		Haren 34	1955	Ditmar 7	Saves	3
1954	Portocarrero 33	2008	Smith 32	1956	Ditmar 14	1968	Aker7
1955	Kellner 24	2009	Cahill 32	1957	Garver 6	1969	Fingers 12
1956	Ditmar 34	2010		1958	Garver 10	1970	Grant 24
1957	Garver 23	2010	GUIIZalez	1959	Daley 12	1971	Fingers 17
1958		_		1960		1972	
	Terry		olete Games	l .	Herbert 14		Fingers 21
1959	Garver 30	1901	Fraser 35	1961	Archer 9	1973	Fingers 22
1960	Daley 35	1902	Plank 31		Rakow 11	1974	Fingers 18
1961	Archer 27	1903	Waddell 34	1963	Drabowsky 9	1975	Fingers 24
1962	Rakow 35	1904	Waddell 39		Pena 9	1976	Fingers 20
1963	Wickersham 33	1905		1964	Pena 5	1977	Bair 7
1964	Segui35	1906		1965			Lacey7
1965	Talbot33			1966	•	1078	Sosa 14
1966	Hunter 25	1907		1967		1979	Heaverlo 9
		1908	Vickers 21				
1967	Hunter 35		Plank 21	1968	Nash 12	1980	Lacey6
1968	Dobson 34	1909	Plank 24	1969	Dobson 11	1981	Beard
	Hunter 34		Bender 24	1970	Dobson 13		Jones3
1969	Dobson 35	1910	Coombs35	1971	Blue 24	1982	Beard11
	Hunter 35	1911	Coombs26	1972	Holtzman 16	1983	Beard 10
1970	Hunter 40		Plank 24		Hunter 16	1984	Caudill 36
	Dobson 40	1913		1973	Holtzman 16	1985	
1971	Blue 39			1974		1986	Howell 16
		1914					
	Hunter 37	1915	Wyckoff 20	1975	Holtzman 13	1987	Eckersley 16
1973	Holtzman 40	1916	Myers 31		Blue 13		Howell 16
1974		1917	Bush 17	1	Blue 20	1988	Eckersley 45
1975	Holtzman38	1918	Perry 30	1977	Blue16	1989	Eckersley33
	Blue 38	1919	Naylor 17	1978	Johnson7	1990	Eckersley 48
1976	Torrez 39	1920		1979	Langford 14	1991	Eckersley43
1977	Blue 38	1020	Naylor 20	1980	Langford 28	1992	Eckersley 51
	Keough 32	1021	Rommel20	1	Langford18		Eckersley36
1070	Langford 29				Langford 15		Eckersley19
1000	Langiora 20		Rommel 22				
1900	Langford 33		Rommel19		Codiroli 7		Eckersley29
	Norris 33	1924	Rommel21	1984		1996	Taylor 17
1981	•	1925	Harriss15	1985		1997	Taylor 23
1982	Keough 34	1926	Grove 20	1986		1998	Taylor 33
1983	Codiroli 31	1927	Walberg 15	1987	Stewart 8	1999	Taylor 26
1984		1928	Grove 24	1988		2000	Isringhausen 33
1985	,	1929	Grove 21	1989	_	2001	Isringhausen 34
1986	Young 27	1930		1990	Stewart 11	2002	Koch 44
1987	Stewart 37				Welch7	2002	Foulke 43
		1931				1	
1988			Grove 27		Darling4	2004	Dotel
1989		1933	Grove 21		Witt 5	2005	Street
1990	Stewart 36	I		1 1994	Witt 5	1 2006	Street 37

2007 Embree				
2008 Sirbet 18	2007 Embree 17	1962 Rakow 235	1917 Bush 121	1983 Conroy 112
2019 Balley	2008 Street 18	1963 Wickersham 238	1918 Perry 81	
1900 1914 1915 1915 1915 1915 1915 1915 1916 1915				
Innings Pitched	•			
	2010 Bailey 25	1965 Talbot198	1920 Naylor 90	1986 Rijo 176
		1966 Krausse 178	1921 Harriss92	1987 Stewart 205
1902 Plank 300 1998 Hunter 244 1923 Harniss 89 1989 Moore 172 1902 Plank 306 1970 Dobson 267 1925 Grove 116 1991 Moore 153 1904 Waddell 383 1917 Blue 213 1916 Grove 174 1917 Hunter 295 1922 Grove 174 1932 Witt 131 1906 Waddell 373 1973 Hunter 295 1922 Grove 174 1932 Witt 131 1906 Waddell 273 1973 Hunter 295 1922 Grove 174 1932 Witt 131 1907 Plank 344 1974 Hunter 318 1929 Grove 170 1995 Stottlemryre 205 1908 Vickers 300 1975 Blue 278 1930 Grove 209 1996 Reyes 78 1909 Plank 275 1976 Blue 278 1931 Grove 178 1994 Witt 131 1911 Coombs 353 1977 Blue 2792 1932 Grove 188 1998 Rogers 138 1912 Coombs 353 1977 Blue 2792 1932 Grove 188 1998 Rogers 138 1913 Bender 237 1991 Langford 1991 1933 Marcum 99 2001 Libro 169 1914 Shawkey 237 1981 Langford 1951 1936 Kaleley 82 2002 Zilo 182 1915 Wycloff 276 1993 Langford 2371 1937 Caster 100 2004 Harden 167 1917 Bush 233 1998 Bush 237 239 Nelson 75 2005 Zilo 171 1918 Perry 332 1995 Cadiroli 226.0 1940 Babich 94 2006 Haren 76 1919 Naylor 205 1998 Stewart 257.2 1943 Marcum 140 2006 Eveland 118 1920 Perry 264 1997 Stewart 257.2 1943 Marcum 140 2006 Eveland 118 1921 Rommel 248 1998 Stewart 257.2 1944 Marchildon 74 2007 Marcum 142 1920 Perry 264 1997 Stewart 257.2 1944 Marchildon 59 1921 Rommel 248 1998 Stewart 257.2 1944 Newson 142 1922 Rommel 249 1999 Stewart 257.2 1944 Marchildon 59 1924 Rommel 275 1993 Stewart 257.2 1945 Newson 27 1925 Grove 275 1995 Cadiroli 230.0 1995 Brissie 118 1903 Waddell 99 1926 Grove 275 1996 Welger 160.0 1994 Bris	Innings Ditched			
Section Sect				
Section Sect	1901 Fraser 331		1923 Harriss89	
1990 Waddell 383 1971 Blue 213 1926 Grove 194 1992 Stewart 130 1905 Plank 347 1972 Hunter 295 1972 Grove 174 1939 Witt 311 1906 Waddell 273 1973 Holtzman 297 1928 Grove 183 1994 Witt 111 1907 Plank 344 1974 Hunter 318 1929 Grove 170 1955 Stutlemyre 205 1995 Stutlemyre 205 1996 Reyes 78 1909 Plank 275 1976 Blue 278 1930 Grove 209 1997 Regress 78 1990 Plank 275 1976 Blue 2792 1932 Grove 175 1997 Regress 338 1977 Blue 2792 1932 Grove 175 1997 Regress 338 1977 Blue 2792 2932 Grove 183 1998 Rogers 338 1917 Gombs 337 1978 Keough 1971 1933 Grove 114 1939 Hudson 132 1912 Coombs 337 1978 Keough 1971 1933 Grove 114 1939 Hudson 132 1912 Coombs 337 1978 Keough 1951 1936 Kelley 22 2001 Zlio 205 1938 Marcum 99 2001 Zlio 205 1934 Kelley 237 1931 Langford 205 21938 Caster 100 2003 Hudson 162 1916 Myers 315 1938 Cadroll 205 21938 Caster 102 2003 Hudson 162 1918 Perry 332 1918 Cadroll 226 0 1940 Babich 34 2007 Harden 167 171 1918 Perry 332 1936 Cadroll 226 0 1940 Babich 34 2007 Haren 192 2007 Parry 254 1937 Stewart 251 1934 Flores 113 2009 Anderson 150 2007 Haren 192 2007 Parry 254 1939 Stewart 257 1944 Newsom 42 2007 Haren 192 2007 Parry 254 1939 Stewart 256 1946 Marchildon 120 2008 Eveland 118 2009 Anderson 150 2009 Parry Marchildon 250 Parry Parry Marchildon 250 Parry Parry	1902 Plank 300	1969 Hunter 247	1924 Rommel72	1990 Stewart 166
1990 Waddell 383 1971 Blue 213 1926 Grove 194 1992 Stewart 130 1905 Plank 347 1972 Hunter 295 1972 Grove 174 1939 Witt 311 1906 Waddell 273 1973 Holtzman 297 1928 Grove 183 1994 Witt 111 1907 Plank 344 1974 Hunter 318 1929 Grove 170 1955 Stutlemyre 205 1995 Stutlemyre 205 1996 Reyes 78 1909 Plank 275 1976 Blue 278 1930 Grove 209 1997 Regress 78 1990 Plank 275 1976 Blue 2792 1932 Grove 175 1997 Regress 338 1977 Blue 2792 1932 Grove 175 1997 Regress 338 1977 Blue 2792 2932 Grove 183 1998 Rogers 338 1917 Gombs 337 1978 Keough 1971 1933 Grove 114 1939 Hudson 132 1912 Coombs 337 1978 Keough 1971 1933 Grove 114 1939 Hudson 132 1912 Coombs 337 1978 Keough 1951 1936 Kelley 22 2001 Zlio 205 1938 Marcum 99 2001 Zlio 205 1934 Kelley 237 1931 Langford 205 21938 Caster 100 2003 Hudson 162 1916 Myers 315 1938 Cadroll 205 21938 Caster 102 2003 Hudson 162 1918 Perry 332 1918 Cadroll 226 0 1940 Babich 34 2007 Harden 167 171 1918 Perry 332 1936 Cadroll 226 0 1940 Babich 34 2007 Haren 192 2007 Parry 254 1937 Stewart 251 1934 Flores 113 2009 Anderson 150 2007 Haren 192 2007 Parry 254 1939 Stewart 257 1944 Newsom 42 2007 Haren 192 2007 Parry 254 1939 Stewart 256 1946 Marchildon 120 2008 Eveland 118 2009 Anderson 150 2009 Parry Marchildon 250 Parry Parry Marchildon 250 Parry Parry	1903 Plank 336	1970 Dobson 267	1925 Grove 116	1991 Moore 153
1905 Plank 347 1972 Hunter 295 1927 Grove 174 1939 Witt 131 1906 Wadefale 273 1973 Holtzman 297 1928 Grove 170 1995 Stotlemyre 205 1908 Vickers 300 1975 Blue 278 1930 Grove 209 1996 Reyes 78 1990 Plank 275 1976 Blue 278 1931 Grove 209 1998 Reyes 78 1990 Plank 275 1976 Blue 2792 1932 Grove 188 1998 Reyes 78 1991 Coombs 333 1977 Blue 2792 1932 Grove 188 1998 Reyes 38 1991 Coombs 337 1978 Reough 1971 1933 Grove 114 1999 Hudson 139 1912 Coombs 262 1979 Langford 290.0 1934 Marcum 92 2000 Hudson 169 1913 Bender 237 1980 Langford 1991 1936 Kelley 82 2002 Zirb 182 1915 Wyckoff 276 1982 Langford 2371 1937 Caster 100 2003 Hudson 169 1917 1918 Perry 315 1993 Cadroli 2052 1933 Caster 102 2004 Hudson 169 1917 Bush 233 1984 Burris 211 2193 Nelson 75 2005 Zirb 171 1918 Perry 332 1995 Cadroli 226 1930 Nelson 75 2005 Zirb 171 1918 Perry 332 1995 Cadroli 226 1940 Babich 94 2006 Haren 176 1919 Naylor 205 1996 Young 1990 1991 Marchildon 74 2007 Haren 192 1920 Perry 264 1997 Stewart 257 2 1943 Flores 113 2009 Anderson 150 2922 Rommel 294 1999 Stewart 257 2 1943 Flores 113 2009 Anderson 150 2922 Rommel 294 1999 Stewart 257 2 1944 Newsom 127 1923 Rommel 278 1991 Stewart 250 1946 Marchildon 95 1949 Wadefall 1919 Wadefall 1919 Wadefall 1919 Wadefall 1919 Wadefall 1919				
1906 Maddell 273 1973 Holtzman 297 1928 Grove 183 1994 Writt 111 1197 Plank 344 Mark 348 1974 Hunter 318 1928 Grove 170 1995 Sottlemyre 205 1990 Plank 346 347 1997 1997 1997 1997 1998 1998 1998 1998 1998 1998 1998 1998 1998 1998 1999 1996 1996 1996 1991 1996 1991 1996 1991 1998 1998 1998 1998 1998 1998 1998 1998 1999				
1907 Plank 344 1974 Hunter 318 1929 Grove 170 1995 Stotlemyre 205 1908 Vokares 300 1975 Blue 278 1930 Grove 209 1996 Reyes 78 1909 Plank 275 1976 Blue 278 1931 Grove 175 1997 Karsay 92 1910 Coombs 335 1977 Blue 279 1932 Grove 188 1938 Rogers 138 1911 Coombs 337 1978 Keough 1971 1933 Grove 188 1938 Rogers 138 1912 Coombs 262 1979 Langford 219.0 1934 Marcum 92 2000 Hudson 619 1913 Bender 237 1980 Langford 296.1 1935 Marcum 99 2000 Hudson 619 1914 Marcum 99 2000 Hudson 619 1915 Wykoff 276 1916 Myers 315 1983 Codiroli 205.2 1938 Caster 110 2003 Hudson 612 1916 Myers 315 1983 Codiroli 205.2 1938 Caster 112 2004 Hardren 617 1918 Rery 332 1985 Codiroli 225.0 1940 Babich 94 2006 Haren 176 1919 Naylor 205 1986 Young 1980 1941 Marchildon 74 2007 Haren 192 1920 Perry 264 1988 Stewart 281.1 1942 Marchildon 110 2008 Eveland 118 1922 Rommel 298 1998 Stewart 257.2 1944 Newsom 127 1993 Karsay 1994 More 223.0 1944 Marchildon 107 2007 Grove 268 1994 More 223.0 1944 Marchildon 1974 Marchildon 1974 Marchildon 1974 Marchildon 1974 Marchildon 1975 Marchild	1905 Plank 347	1972 Hunter 295	1927 Grove 174	1993 Witt 131
1907 Plank 344 1974 Hunter 318 1929 Grove 170 1995 Stotlemyre 205 1908 Vokers 300 1975 Blue 278 1931 Grove 175 1996 Reyes 78 1999 Plank 275 1976 Blue 298 1931 Grove 175 1997 Karsay 92 1910 Coombs 353 1978 Keough 1971 1933 Grove 114 1939 Hudson 132 1912 Coombs 262 1978 Langford 279.0 1934 Marcum 92 2000 Hudson 169 1913 Bender 237 1980 Langford .290.0 1935 Marcum 99 2010 Zlo 205 1914 Shawkey 237 1981 Langford .291.0 1935 Marcum 99 2010 Zlo 205 1914 Shawkey 237 1981 Langford .291.1 1935 Marcum 99 2010 Zlo .205 1914 Shawkey 237 1981 Langford .291.1 1936 Kelley 8.2 2002 Zlo .822 1915 Wykoff 276 1982 Langford .291.1 1937 Caster 100 2003 Hudson .629 1916 Wyers .315 1983 Codiroli .205.2 1938 Caster .12 2004 Hardren .679 1917 Bush .233 1985 Codiroli .205.2 1938 Caster .12 2004 Hardren .670 1918 Wyers .205 1986 Young .990 1944 Marchildon .74 .2007 Haren .192 1920 Perry .264 1987 Slewart .281.1 1942 Marchildon .74 .2007 Haren .192 1928 Moren .281 1938 Slewart .257.2 1943 Flores .113 2009 Anderson .570 1928 Rommel .298 1999 Stewart .257.2 1944 Newsom .142 2010 Goraelez .771 1923 Rommel .278 1999 Stewart .226.0 1944 Marchildon .95 Walks .926 1999 Stewart .226.0 1944 Marchildon .95 1945 Marchildon .95	1906 Waddell 273	1973 Holtzman 297	1928 Grove 183	1994 Witt 111
1909 Plank 275 1976 Blue 278 1931 Grove 209 1996 Reyes 78 1999 Plank 275 1976 Blue 2792 1932 Grove 175 1997 Karsay 92 1910 Coombs 353 1977 Blue 2792 1932 Grove 188 1938 Rogers 138 1911 Coombs 363 1977 Blue 2792 1932 Grove 188 1938 Rogers 138 1911 Coombs 262 1979 Langford 2190 1934 Marcum 92 2000 Hudson 132 1914 1914 1939 Hudson 132 1914	1907 Plank 344		1929 Grove 170	
1999 Plank 2.75 1976 Blue 2.98 1931 Grove 1.75 1997 Karsay 9.2 1910 Coombs 353 1978 Keough 1971 1932 Grove 118 1998 Rogers 138 1911 Coombs 337 1978 Keough 1971 1933 Grove 114 1999 Hudson 132 1912 Coombs 262 1979 Langford 219.0 1935 Marcum 99 2001 Zito 205 1914 Shawkey 237 1980 Langford 1951 1936 Kelley 8.2 2002 Zito 182 1915 Wyckoff 2.76 1982 Langford 2371 1937 Caster 100 2003 Hudson 62 1916 Myers 315 1983 Codiroli 205.2 1938 Caster 112 2004 Hardren 67 1917 Bush 233 1985 Codiroli 205.2 1938 Caster 112 2004 Hardren 67 1918 Perry 332 1985 Codiroli 226.0 1940 Babich 94 2006 Haren 176 1919 Paylor 204 1987 Stewart 261.1 1942 Marchildon 74 2007 Haren 192 1920 Perry 264 1988 Stewart 257.2 1943 Flores 113 2009 Anderson 150 1921 Rommel 296 1998 Stewart 257.2 1945 Hores 113 2009 Marerson 150 1922 Rommel 296 1999 Stewart 267.0 1945 Marchildon 95 1923 Rommel 276 1991 Stewart 226.0 1946 Marchildon 95 1924 Rommel 278 1991 Stewart 226.0 1947 Marchildon 127 1923 Rommel 278 1999 Darling 160.0 1948 Brissie 127 1902 Husting 91 1924 Rommel 278 1999 Darling 160.0 1945 Brissie 118 1901 Fraser 132 1926 Grove 262 1999 Arering 160.0 1945 Brissie 118 1901 Fraser 132 1928 Grove 262 1999 Hereda 20.1 1954 Portocarrero 132 1906 Waddell 91 1930 Earnshaw 296 1997 Wengert 134.0 1955 Brissie 101 1904 Waddell 91 1931 Walberg 231 1998 Rogers 238.1 1955 Dilmar 79 1932 Grove 275 2000 Hudson 235.0 1965 Dilmar 176 1919 Morer 192 1933 Roster 232 2004 Mulder 225.2 1959 Daley 125 1911 Coombs 194 1944 Marchildon 244 2005 Cahil				,
1910 Coombs. 333 1977 Blue 2.79.2 1932 Grove 188 1988 Rogers 138 1911 Coombs 337 1978 Keough 1971 1933 Grove 114 1999 Hudson 132 1912 Coombs 262 1979 Langford 279.0 1934 Marcum 92 2000 Hudson 682 1971 Shawkey 237 1981 Langford 1951 1936 Kelley 82 2002 Zito 205 216 205 219 210 216 226 219 210 216 226 219 210 216 226 219 210 2				
1911 Coombs. 237 1978 Keough 197.1 1933 Grove 114 1999 Hudson 132 1913 Bender. 237 1980 Langford 290.0 1935 Marcum 99 2001 Zibo 205 2019 2019 2019 2019 2010 2010 2010 2010 2010 2010 2011 2010 2011 2010 2011 2010 2011 2010 2011 2011 2010 2011 2010 2011 2010 2011 2010 2011 2010 2011 2010 2011 2010 2011 2010 2011 2010 20	1909 Plank 275	1976 Blue 298	1931 Grove 175	1997 Karsay 92
1911 Coombs. 237 1978 Keough 197.1 1933 Grove 114 1999 Hudson 132 1913 Bender. 237 1980 Langford 290.0 1935 Marcum 99 2001 Zibo 205 2019 2019 2019 2019 2010 2010 2010 2010 2010 2010 2011 2010 2011 2010 2011 2010 2011 2010 2011 2011 2010 2011 2010 2011 2010 2011 2010 2011 2010 2011 2010 2011 2010 2011 2010 2011 2010 20	1910 Coombs 353	1977 Blue 279.2	1932 Grove 188	1998 Rogers 138
1912 Coombs. 262 1979 Langford 290.0 1934 Marcum 9.9 2000 Hudson 169 1914 Shawkey 237 1981 Langford 290.1 1935 Marcum 9.9 2001 Zito 205 2019 2011 Zito 202 2019 Zito 202 Zito 202				
1913 Bender 237 1980 Langford 1951 1936 Kelley 82 2002 Zilo 205 215 1945 Nykkoff 276 1982 Langford 2371 1937 Caster 100 2003 Hudson 162 1916 Myers 315 1983 Codiroli 205.2 1938 Caster 110 2004 Hudson 162 1917 Bush 233 1985 Codiroli 205.2 1938 Caster 112 2004 Hudson 171 1918 Perry 332 1985 Codiroli 226.0 1940 Babich 94 2006 Haren 176 1918 Naylor 205 1986 Young 1980 1941 Marchildon 74 2007 Haren 176 1918 Naylor 205 1986 Young 1980 1941 Marchildon 110 2008 Eveland 118 1921 Rommel 285 1988 Stewart 257.2 1943 Flores 113 2009 Anderson 150 1922 Rommel 294 1999 Stewart 257.2 1943 Flores 113 2009 Anderson 150 2007 Anderson 2				
1914 Shawkey 237 1981 Langford 196.1 1936 Kelley 82 2002 Zilo 182 1915 Wyckoff 276 1982 Langford 237 1937 Caster 100 2003 Hudson 162 1916 Myers 315 1983 Codroll 205.2 1938 Caster 112 2004 Harden 167 1917 Bush 233 1984 Burris 211.2 1939 Nelson 75 2005 Zilo 1716 Tilo 1717 Tilo 1918 Perry 332 1985 Codroll 226.0 1940 Babich 94 2006 Haren 176 1919 Naylor 205 1986 Young 1980 1941 Marchildon 74 2007 Haren 176 1919 Naylor 205 1986 Young 1980 1941 Marchildon 74 2007 Haren 176 1919 Naylor 205 1986 Young 1980 1941 Marchildon 74 2007 Haren 176 1912 Rommel 285 1988 Stewart 257.2 1943 Flores 113 2009 Anderson 150 1922 Rommel 294 1999 Stewart 257.2 1944 Newsom 127 1924 Rommel 278 1999 Stewart 257.2 1944 Newsom 127 1925 Rommel 278 1991 Stewart 226.0 1946 Marchildon 95 1925 Grove 258 1993 Witt 220.0 1948 Brissie 127 1902 Husting 91 1927 Grove 262 1994 Darling 160.0 1949 Brissie 118 1903 Waddell 91 1928 Grove 256 1995 Stottlemyre 2092 1950 Brissie 110 1944 Waddell 91 1930 Grove 275 1996 Wengert 161.1 1951 Kellner 94 1905 Waddell 91 1933 Grove 275 2000 Hudson 236.0 1955 Ditmar 79 1960 Waddell 92 1933 Grove 232 2001 Hudson 236.0 1955 Ditmar 179 1999 Plank 1999 Stewart 225.2 1955 Ditmar 179 1999 Plank 1999 Heredia 200.1 1955 Ditmar 179 1999 Valuder 225.2 1935 Daley 125 1911 Morgan 117 1938 Roser 231 2000 Gabrillo 236.0 1966 Ditmar 126 1908 Waddell 92 1935 Rose 231 2000 Gabrillo 230.0 1966 Ditmar 126 1909 Waddell 1909 1909 1909 1909 1909 1909 1909 1909 1909 1909 1909 1909 1909 1909 1909 1909 1909 19		1979 Langford219.0	1934 Marcum 92	2000 Hudson 169
1914 Shawkey 237 1981 Langford 196.1 1936 Kelley 82 2002 Zilo 182 1915 Wyckoff 276 1982 Langford 237 1937 Caster 100 2003 Hudson 162 1916 Myers 315 1983 Codroll 205.2 1938 Caster 112 2004 Harden 167 1917 Bush 233 1984 Burris 211.2 1939 Nelson 75 2005 Zilo 1716 Tilo 1717 Tilo 1918 Perry 332 1985 Codroll 226.0 1940 Babich 94 2006 Haren 176 1919 Naylor 205 1986 Young 1980 1941 Marchildon 74 2007 Haren 176 1919 Naylor 205 1986 Young 1980 1941 Marchildon 74 2007 Haren 176 1919 Naylor 205 1986 Young 1980 1941 Marchildon 74 2007 Haren 176 1912 Rommel 285 1988 Stewart 257.2 1943 Flores 113 2009 Anderson 150 1922 Rommel 294 1999 Stewart 257.2 1944 Newsom 127 1924 Rommel 278 1999 Stewart 257.2 1944 Newsom 127 1925 Rommel 278 1991 Stewart 226.0 1946 Marchildon 95 1925 Grove 258 1993 Witt 220.0 1948 Brissie 127 1902 Husting 91 1927 Grove 262 1994 Darling 160.0 1949 Brissie 118 1903 Waddell 91 1928 Grove 256 1995 Stottlemyre 2092 1950 Brissie 110 1944 Waddell 91 1930 Grove 275 1996 Wengert 161.1 1951 Kellner 94 1905 Waddell 91 1933 Grove 275 2000 Hudson 236.0 1955 Ditmar 79 1960 Waddell 92 1933 Grove 232 2001 Hudson 236.0 1955 Ditmar 179 1999 Plank 1999 Stewart 225.2 1955 Ditmar 179 1999 Plank 1999 Heredia 200.1 1955 Ditmar 179 1999 Valuder 225.2 1935 Daley 125 1911 Morgan 117 1938 Roser 231 2000 Gabrillo 236.0 1966 Ditmar 126 1908 Waddell 92 1935 Rose 231 2000 Gabrillo 230.0 1966 Ditmar 126 1909 Waddell 1909 1909 1909 1909 1909 1909 1909 1909 1909 1909 1909 1909 1909 1909 1909 1909 1909 19	1913 Bender 237	1980 Langford290.0	1935 Marcum 99	2001 Zito 205
1915 Wyckoff 276 1982 Langford 237.1 1937 Caster 100 2003 Hudson 162 1916 Myers 315 1983 Codiroll 205.2 1938 Caster 112 2004 Harden 167 1918 Langford 237.1 1938 Nelson 75 2005 Zito 171 1918 Perry 332 1985 Codiroll 226.0 1940 Babich 94 2006 Haren 176 1919 Naylor 205 1966 Young 198.0 1941 Marchildon 74 2007 Haren 192 1920 Perry 264 1987 Stewart 2275.2 1943 Flores 113 2009 Anderson 150 1922 Rommel 285 1988 Stewart 275.2 1943 Flores 113 2009 Anderson 150 1922 Rommel 298 1989 Stewart 2275.2 1944 Newsom 142 2010 Gonzalez 171 1923 Rommel 278 1991 Stewart 2267.0 1945 Newsom 127 1923 Rommel 278 1991 Stewart 2260 1946 Marchildon 95 1992 Grove 262 1994 Daring 160.0 1948 Brissie 127 1902 Hudsing 91 1927 Grove 262 1995 Stottlemyre 2092 1950 Brissie 118 1903 Waddell 91 1929 Grove 275 1966 Wengert 161.1 1951 Kellner 94 1906 Waddell 90 1930 Earnshaw 296 1997 Wengert 134.0 1952 Shantz 152 1906 Waddell 90 1930 Earnshaw 296 1997 Wengert 134.0 1952 Shantz 152 1906 Waddell 92 1933 Grove 275 2000 Hudson 2021 1955 Ditmar 126 1908 Dygert 97 1938 Marcum 232 2001 Hudson 238.1 1957 Terry 80 1909 Combs 73 1938 Kelley 235 2003 Hudson 238.1 1957 Terry 80 1909 Combs 73 1938 Kelley 235 2004 Mulder 225.2 1959 Daley 126 1918 Morgan 117 1918 Newsom 257 1906 Waddell 30 1907 Marchildon 248 1918 Marchildon 248 1918 Marchildon 248 1918 Marchildon 249 245 1919				
1916 Myers 315 1983 Codiroli 2.05.2 1933 Caster 112 2.004 Harden 167 1918 Perry 332 1984 Burnis 2.11.2 1939 Nelson 7.5 2.005 Zito 176 171 1918 Perry 332 1985 Codiroli 2.26.0 1940 Babich 94 2.006 Harden 176 1919 Naylor 2.05 1986 Young 198.0 1941 Marchildon 74 2.007 Haren 176 1919 Naylor 2.05 1986 Young 198.0 1941 Marchildon 74 2.007 Haren 176 1920 Perry 2.64 1987 Stewart 2.67.1 1944 Newsom 142 2.007 Haren 192 1922 Rommel 2.98 1988 Stewart 2.57.2 1943 Flores 113 2.009 Anderson 150 1922 Rommel 2.99 1990 Stewart 2.67.0 1944 Newsom 142 2.010 Gonzalez 171 1928 Rommel 2.78 1991 Stewart 2.26.0 1946 Marchildon 95 Marchildon 195 Marchildon 195 195 Romel 2.61 1992 Morce 2.23.0 1947 Marchildon 128 1991 Fraser 132 1926 Grove 2.62 1994 Darling 160.0 1948 Brissie 127 1902 Husting 91 1928 Grove 2.62 1995 Stottlemyre 2.09.2 1950 Brissie 118 1903 Waddell 91 1929 Grove 2.75 1996 Wengert 1.61.1 1951 Kellner 94 1905 Waddell 92 1930 Earmshaw 2.96 1997 Wengert 1.61.1 1951 Kellner 94 1905 Waddell 92 1933 Grove 2.92 1999 Heredia 2.00.1 1954 Portocarrero 132 1906 Waddell 92 1933 Grove 2.75 2.000 Hudson 2.35.0 1956 Ditmar 1.26 1908 Dygert .97 1935 Marcum 2.43 2.002 Hudson 2.36.1 1957 Terry 1.80 1909 Coombs 73 1936 Kalley 2.35 2.003 Hudson 2.36.1 1957 Terry 1.34 1910 Morgan 117 1937 Caster 2.32 2.004 Hudson 2.36.1 1956 Segui 119 1910 Coombs 119 1914 Marchildon 2.77 1902 Waddell 2.20 1969 Marchildon 2.77 1902 Waddell 2.30 1966 Hunter 103 1914 Myckoff 165 1945 Marchildon 2.77 1902 Waddell 2.30 1966 Hunter 196 1914 Myckoff 165 19	-		-	
1918 1918 1918 1918 1918 1918 1918 1918 1918 1919 1918 1919	1915 VVyCKOπ276			
1918 Perry 332	1916 Myers 315	1983 Codiroli 205.2	1938 Caster 112	2004 Harden 167
1918 Perry 332	1917 Bush 233	1984 Burris211.2	1939 Nelson 75	2005 Zito 171
1919 Naylor 205				
1920 Perry 264 1987 Stewart 261.1 1942 Marchildon 110 2008 Eveland 118 1921 Rommel 285 1988 Stewart 275.2 1943 Flores 113 2009 Anderson 150 2009				
1921 Rommel 295 1988 Stewart 275.2 1943 Flores 113 2009 Anderson 150 1922 Rommel 294 1989 Stewart 257.0 1945 Newsom 127 1924 Rommel 278 1991 Stewart 267.0 1945 Newsom 127 1924 Rommel 278 1999 Stewart 267.0 1945 Newsom 127 1924 Rommel 278 1999 Stewart 226.0 1946 Marchildon 95 1926 Grove 258 1993 Witt 220.0 1947 Marchildon 128 1901 Fraser 132 1902 Husting 91 1927 Grove 262 1994 Darling 160.0 1949 Brissie 118 1903 Waddell 85 1928 Grove 262 1994 Darling 160.0 1949 Brissie 118 1903 Waddell 85 1928 Grove 275 1996 Wengert 161.1 1951 Kellner 94 1905 Waddell 91 1938 Grove 275 1996 Wengert 134.0 1952 Shantz 152 1906 Waddell 91 1938 Grove 292 1999 Heredia 200.1 1954 Portocarrero 132 1907 Plank 85 1933 Grove 275 2000 Hudson 202.1 1955 Ditmar 79 1938 Marcum 243 2002 Hudson 235.0 1956 Ditmar 126 1908 Dygert 85 1933 Kelley 235 2003 Hudson 235.0 1956 Ditmar 126 1908 Dygert 97 1938 Kelley 235 2003 Hudson 240.0 1958 Terry 30 1909 Coombs 73 1938 Kelley 235 2004 Mudder 225.2 1959 Daley 125 1911 Coombs 119 1938 Caster 231 2006 Haren 223.0 1961 Archer 110 1913 Morchildon 204 2008 Smith 190.1 1963 Pena 128 1915 Wyckoff 165 1948 Marchildon 227 1901 Fraser 110 1963 Pena 128 1915 Wyckoff 165 1934 Marchildon 227 1901 Fraser 110 1963 Pena 128 1916 Morgan 1917 Morgan 1918 Morgan 1918 Morgan 1919 Morgan	1919 Naylor 205	1986 Young 198.0	1941 Marchildon74	2007 Haren 192
1921 Rommel 295 1988 Stewart 275.2 1943 Flores 113 2009 Anderson 150 1922 Rommel 294 1989 Stewart 257.0 1945 Newsom 127 1924 Rommel 278 1991 Stewart 267.0 1945 Newsom 127 1924 Rommel 278 1999 Stewart 267.0 1945 Newsom 127 1924 Rommel 278 1999 Stewart 226.0 1946 Marchildon 95 1926 Grove 258 1993 Witt 220.0 1947 Marchildon 128 1901 Fraser 132 1902 Husting 91 1927 Grove 262 1994 Darling 160.0 1949 Brissie 118 1903 Waddell 85 1928 Grove 262 1994 Darling 160.0 1949 Brissie 118 1903 Waddell 85 1928 Grove 275 1996 Wengert 161.1 1951 Kellner 94 1905 Waddell 91 1938 Grove 275 1996 Wengert 134.0 1952 Shantz 152 1906 Waddell 91 1938 Grove 292 1999 Heredia 200.1 1954 Portocarrero 132 1907 Plank 85 1933 Grove 275 2000 Hudson 202.1 1955 Ditmar 79 1938 Marcum 243 2002 Hudson 235.0 1956 Ditmar 126 1908 Dygert 85 1933 Kelley 235 2003 Hudson 235.0 1956 Ditmar 126 1908 Dygert 97 1938 Kelley 235 2003 Hudson 240.0 1958 Terry 30 1909 Coombs 73 1938 Kelley 235 2004 Mudder 225.2 1959 Daley 125 1911 Coombs 119 1938 Caster 231 2006 Haren 223.0 1961 Archer 110 1913 Morchildon 204 2008 Smith 190.1 1963 Pena 128 1915 Wyckoff 165 1948 Marchildon 227 1901 Fraser 110 1963 Pena 128 1915 Wyckoff 165 1934 Marchildon 227 1901 Fraser 110 1963 Pena 128 1916 Morgan 1917 Morgan 1918 Morgan 1918 Morgan 1919 Morgan	1920 Perry 264	1987 Stewart 261.1	1942 Marchildon 110	2008 Eveland 118
1922 Rommel 294 1990 Stewart 257.2 1944 Newsom 142 2010 Gonzalez 171 1923 Rommel 278 1991 Stewart 226.0 1945 Marchildon 95 Walks 1925 Rommel 278 1991 Stewart 226.0 1946 Marchildon 128 1901 Fraser 132 1926 Grove 258 1993 Witt 220.0 1948 Brissie 127 1902 Husting 91 1927 Grove 262 1994 Darling 160.0 1949 Brissie 117 1903 Waddell 91 1929 Grove 262 1995 Stottlemyre 209.2 1950 Brissie 101 1904 Waddell 91 1929 Grove 275 1996 Wengert 161.1 1951 Kellner 94 1905 Waddell 91 1930 Earnshaw 296 1997 Wengert 134.0 1952 Shantz 152 Bender 90 1931 Walberg 291 1998 Rogers 238.2 1953 Byrd 122 1906 Waddell 92 21932 Grove 275 2000 Hudson 202.1 1955 Ditmar 79 Dygert 85 1934 Marcum 232 2001 Hudson 235.0 1956 Ditmar 126 1908 Dygert 97 1935 Marcum 243 2002 Hudson 238.1 1957 Terry 80 1909 Coombs 73 1936 Kelley 235 2003 Hudson 240.0 1958 Terry 80 1909 Coombs 179 179 179 179 179 170				
1923 Rommel 298 1990 Stewart 267.0 1945 Newsom 127 1924 Rommel 278 1991 Stewart 226.0 1946 Marchildon 95 1927 Rommel 261 1992 More 223.0 1947 Marchildon 128 1901 Fraser 132 1926 Grove 258 1993 Witt 220.0 1948 Brissie 127 1902 Husting 91 1927 Grove 262 1994 Darling 160.0 1949 Brissie 118 1903 Waddell 38 1928 Grove 262 1995 Stottlemyre 2092 2956 Brissie 101 1904 Waddell 91 1929 Grove 275 1996 Wengert 161.1 1951 Kellner 94 1905 Waddell 91 1931 Walberg 291 1998 Rogers 238.2 1953 Byrd 152 Bender 90 1930 Grove 292 1999 Heredia 200.1 1954 Portocarrero 132 1907 Plank 85 1933 Grove 275 2000 Hudson 238.1 1957 Terry 80 1909 Dygert 85 1938 Kelley 235 2003 Hudson 238.1 1957 Terry 80 1909 Dygert 87 1938 Kelley 235 2003 Hudson 238.1 1957 Terry 80 1909 Coombs 73 1938 Kelley 235 2004 Mulder 225.2 1959 Daley 125 1911 Coombs 1919 1938 Caster 231 2006 Haren 223.0 1962 Rakow 159 1912 Coombs 1944 Marchildon 244 2009 Cahill 178.2 1966 Hunter 103 1918 Perry 111 1944 Marchildon 244 2009 Cahill 178.2 1966 Hunter 103 1918 Perry 111 1948 Narchildon 226 1903 Waddell 332 1966 Hunter 103 1918 Perry 111 1948 Narchildon 226 1903 Waddell 332 1966 Hunter 103 1918 Perry 111 1945 Narchildon 226 1903 Waddell 332 1973 Blue 158 1925 Grove 131 1965 Ditmar 179 1925 Grove 131 1965 Ditmar 175 1900 Waddell 349 1971 Hunter 150 1922 Harriss 94 Hunter 176 1924 Rommel 94 1955 Ditmar 175 1900 Waddell 34				
1924 Rommel 278 1991 Stewart 226.0 1946 Marchildon 95 1901 Fraser 132 1926 Grove 258 1993 Wit 220.0 1948 Brissie 127 1902 Husting 91 1927 Grove 262 1994 Darling 160.0 1949 Brissie 118 1903 Waddell 85 1928 Grove 262 1995 Stottlemyre 209.2 1950 Brissie 118 1903 Waddell 85 1928 Grove 275 1996 Wengert 161.1 1951 Kellner 94 1905 Waddell 90 1930 Earnshaw 296 1997 Wengert 134.0 1952 Shantz 152 Bender 90 1931 Walberg 291 1998 Rogers 238.2 1953 Byrd 122 1906 Waddell 92 292 1999 Herdia 200.1 1954 Portocarrero 132 1907 Plank 85 1933 Grove 275 2000 Hudson 202.1 1955 Ditmar 79 Digert 85 1934 Marcum 232 2001 Hudson 203.1 1955 Ditmar 126 1908 Dygert 85 1938 Marcum 243 2002 Hudson 238.1 1957 Terry 80 1990 Coombs 73 1936 Kelley 235 2003 Hudson 240.0 1958 Terry 134 1910 Morgan 117				2010 Gonzalez 1/1
1925 Rommel 261 1992 Moore 223.0 1947 Marchildon 128 1901 Fraser 132 1926 Grove 258 1993 Witt 220.0 1948 Brissie 127 1902 Husting 91 1927 Grove 262 1994 Darling 160.0 1949 Brissie 118 1903 Waddell 85 85 1928 Grove 262 1995 Stottlemyre 209.2 1950 Brissie 101 1904 Waddell 91 1929 Grove 275 1996 Wengert 161.1 1951 Kellner 94 1905 Waddell 90 1931 Walberg 291 1998 Rogers 238.2 1953 Byrd 122 1906 Waddell 92 1932 Grove 292 1999 Heredia 200.1 1954 Portocarrero 132 1907 Plank 85 1933 Grove 275 2000 Hudson 235.0 1956 Ditmar 126 1908 Dygert 97 1935 Marcum 232 2001 Hudson 235.0 1956 Ditmar 126 1908 Dygert 97 1938 Kelley 235 2003 Hudson 238.1 1957 Terry 80 1909 Coombs 73 1936 Kelley 235 2003 Hudson 240.0 1958 Terry 134 1910 Morgan 117 1938 Caster 232 2004 Mulder 225.2 1959 Daley 125 1911 Coombs 119 1938 Caster 232 2004 Mulder 225.2 1959 Daley 126 1912 Coombs 119 1938 Caster 231 2005 Zito 228.1 1960 Daley 126 1912 Coombs 194 1944 Marchildon 204 2008 Smith 190.1 1963 Pena 128 1915 Wyckoff 165 1942 Marchildon 244 2009 Cahill 778.2 1965 Segui 119 1917 Bush 111 1944 Newsom 265 1904 Waddell 302 Hunter 103 1918 Perry 111 1944 Newsom 265 1904 Waddell 302 1966 Hunter 103 1918 Perry 111 1948 Marchildon 226 1907 Waddell 237 1908 Waddell 237 1908 Waddell 238 1970 Hunter 196 1919 Moore 122 1948 Marchildon 227 1901 Fraser 110 1968 Hunter 196 1919 More 128 1915 More 128 1915 More 131 1945 Perry	1923 Rommel 298	1990 Stewart 267.0	1945 Newsom 127	
1925 Rommel 261 1992 Moore 223.0 1947 Marchildon 128 1901 Fraser 132 1926 Grove 258 1993 Witt 220.0 1948 Brissie 127 1902 Husting 91 1927 Grove 262 1994 Darling 160.0 1949 Brissie 118 1903 Waddell 85 85 1928 Grove 262 1995 Stottlemyre 209.2 1950 Brissie 101 1904 Waddell 91 1929 Grove 275 1996 Wengert 161.1 1951 Kellner 94 1905 Waddell 90 1931 Walberg 291 1998 Rogers 238.2 1953 Byrd 122 1906 Waddell 92 1932 Grove 292 1999 Heredia 200.1 1954 Portocarrero 132 1907 Plank 85 1933 Grove 275 2000 Hudson 235.0 1956 Ditmar 126 1908 Dygert 97 1935 Marcum 232 2001 Hudson 235.0 1956 Ditmar 126 1908 Dygert 97 1938 Kelley 235 2003 Hudson 238.1 1957 Terry 80 1909 Coombs 73 1936 Kelley 235 2003 Hudson 240.0 1958 Terry 134 1910 Morgan 117 1938 Caster 232 2004 Mulder 225.2 1959 Daley 125 1911 Coombs 119 1938 Caster 232 2004 Mulder 225.2 1959 Daley 126 1912 Coombs 119 1938 Caster 231 2005 Zito 228.1 1960 Daley 126 1912 Coombs 194 1944 Marchildon 204 2008 Smith 190.1 1963 Pena 128 1915 Wyckoff 165 1942 Marchildon 244 2009 Cahill 778.2 1965 Segui 119 1917 Bush 111 1944 Newsom 265 1904 Waddell 302 Hunter 103 1918 Perry 111 1944 Newsom 265 1904 Waddell 302 1966 Hunter 103 1918 Perry 111 1948 Marchildon 226 1907 Waddell 237 1908 Waddell 237 1908 Waddell 238 1970 Hunter 196 1919 Moore 122 1948 Marchildon 227 1901 Fraser 110 1968 Hunter 196 1919 More 128 1915 More 128 1915 More 131 1945 Perry	1924 Rommel 278	1991 Stewart 226.0	1946 Marchildon 95	Walks
1926 Grove 258 1993 Witt 220.0 1948 Brissie 127 1902 Husting 91 1927 Grove 262 1994 Darling 160.0 1949 Brissie 118 1903 Waddell 95 1928 Grove 275 1996 Wengert 161.1 1951 Kellner 94 1905 Waddell 91 1929 Grove 275 1996 Wengert 134.0 1952 Shantz 152 Bender 90 1931 Walberg 291 1998 Rogers 238.2 1953 Syrd 122 1906 Waddell 92 1932 Grove 292 1999 Heredia 200.1 1954 Portocarrero 132 1907 Plank 85 1933 Grove 275 2000 Hudson 202.1 1955 Ditmar 79 Dygert 85 1934 Marcum 232 2001 Hudson 235.0 1956 Ditmar 126 1908 Dygert 85 1938 Marcum 243 2002 Hudson 238.1 1957 Terry 80 1909 Coombs 73 1936 Kelley 235 2003 Hudson 240.0 1958 Terry 134 1910 Morgan 117 1937 Caster 232 2004 Mulder 225.2 1959 Daley 125 1911 Coombs 119 1938 Caster 281 2005 Zito 228.1 1960 Daley 126 1912 Coombs 94 1942 Marchildon 244 2008 Smith 190.1 1963 Pena 128 1914 Wyckoff 103 1941 Marchildon 244 2008 Smith 190.1 1963 Pena 128 1915 Wyckoff 103 1948 Newsom 265 Strikeouts 1966 Hunter 103 1918 Perry 111 1944 Newsom 265 Strikeouts 1906 Harber 178 1907 Maddell 232 1908 Maddell 232 1909 Maddell 232 1909				
1927 Grove 262 1994 Darling 160.0 1949 Brissie 118 1903 Waddell 85 1928 Grove 262 1995 Stottlemyre 209.2 1950 Brissie 101 1904 Waddell 91 1929 Grove 275 1996 Wengert 161.1 1951 Kellner 94 1995 Waddell 91 1930 Earnshaw 296 1997 Wengert 134.0 1952 Shantz 152 Bender 90 1931 Walberg 291 1998 Rogers 238.2 1953 Byrd 122 1906 Waddell 92 1932 Grove 292 1999 Heredia 200.1 1954 Portocarrero 132 1906 Waddell 92 1933 Grove 275 2000 Hudson 202.1 1955 Ditmar 79 Dygert 85 1934 Marcum 232 2001 Hudson 235.0 1956 Ditmar 126 1908 Dygert 97 1935 Marcum 243 2002 Hudson 238.1 1957 Terry 80 1999 Coombs 73 1937 Caster 232 2004 Mulder 225.2 1959 Daley 125 1911 Coombs 119 1938 Caster 232 2004 Mulder 225.2 1959 Daley 125 1911 Coombs 119 1938 Caster 231 2005 Zito 228.1 1960 Daley 126 1912 Coombs 94 1940 Marchildon 204 2008 Smith 190.1 1963 Pena 128 1915 Wyckoff 103 1941 Marchildon 204 2008 Smith 190.1 1963 Pena 128 1915 Wyckoff 165 1945 Newsom 255 Strikeouts 1966 Hunter 103 1918 Perry 111 1944 Marchildon 227 1901 Fraser 110 1968 Hunter 172 1920 Naylor 86 1949 Kellner 245 1904 Waddell 349 1970 Hunter 150 1922 Harriss 94 1955 Portocarrero 248 1909 Bender 161 1975 Blue 157 1920 Grove 131 1957 Grove 131 1959 Daley 216 1914 Wyckoff 103 1957 Grove 131 1957 Grove 131 1959 Daley 216 1914 Wyckoff 103 1932 Walberg 103 1957 Grove 131 1957 Grove 131 1957 Grove 131 1957 Grove 131 1959 Daley 216 1914 Plank 110 1960 Horbert 253 1915 Wyckoff				
1928 Grove 262 1995 Stottlemyre 209.2 1950 Brissie 101 1904 Waddell 91 1929 Grove 275 1996 Wengert 161.1 1951 Kellner 94 1905 Waddell 90 1931 Walberg 291 1998 Rogers 238.2 1953 Byrd 122 1906 Waddell 92 1932 Grove 292 1999 Heredia 200.1 1954 Portocarrero 132 1907 Plank 85 1933 Grove 275 2000 Hudson 202.1 1955 Ditmar 126 1908 Dygert 85 1938 Marcum 232 2001 Hudson 235.0 1956 Ditmar 126 1908 Dygert 97 1935 Marcum 232 2001 Hudson 238.1 1957 Terry 80 1909 Coombs 73 1936 Kelley 235 2003 Hudson 240.0 1958 Terry 134 1910 Morgan 117 1937 Caster 232 2004 Mulder 225.2 1959 Daley 125 1911 Coombs 119 1938 Caster 231 2005 Zito 228.1 1960 Daley 126 1912 Coombs 94 1939 Nelson 198 2006 Haren 223.0 1961 Archer 110 1913 Houck 122 1940 Babich 229 2007 Blanton 230.0 1962 Rakow 159 1914 Wyckoff 103 1944 Marchildon 204 2008 Smith 190.1 1963 Pena 128 1915 Wyckoff 165 1948 Marchildon 227 1901 Fraser 110 1968 Hunter 103 1918 Perry 111 1948 Marchildon 227 1901 Fraser 110 1968 Hunter 172 1920 Naylor 86 1948 Marchildon 226 1903 Waddell 349 1970 Hunter 150 1922 Mormel 108 1953 Byrd 237 1908 Waddell 237 1908 Suddell 237 1909 Suddell 239 1970 Hunter 176 1922 Mormel 108 1955 Mardell 237 1908 Portocarrero 248 1909 Bender 161 1975 Blue 158 1926 Grove 101 1955 Ditmar 175 1910 Coombs 128 1915 Wyckoff 103 1955 Ditmar 175 1910 Coombs 128 1915 Wyckoff 103 1955 Ditmar 175 1910 Coombs 129 1930 Cain 137 1955 Ditmar 175 1910 Coombs 120 1978 Kellner 245 1914 Coombs 124 1976 Blue 157 1930 Earnshaw 139 1955 Ditmar 175 19		1993 Witt 220.0	1948 Brissie 127	1902 Husting 91
1928 Grove 262 1995 Stottlemyre 209.2 1950 Brissie 101 1904 Waddell 91 1929 Grove 275 1996 Wengert 161.1 1951 Kellner 94 1905 Waddell 90 1931 Walberg 291 1998 Rogers 238.2 1953 Byrd 122 1906 Waddell 92 1932 Grove 292 1999 Heredia 200.1 1954 Portocarrero 132 1907 Plank 85 1933 Grove 275 2000 Hudson 202.1 1955 Ditmar 126 1908 Dygert 85 1938 Marcum 232 2001 Hudson 235.0 1956 Ditmar 126 1908 Dygert 97 1935 Marcum 232 2001 Hudson 238.1 1957 Terry 80 1909 Coombs 73 1936 Kelley 235 2003 Hudson 240.0 1958 Terry 134 1910 Morgan 117 1937 Caster 232 2004 Mulder 225.2 1959 Daley 125 1911 Coombs 119 1938 Caster 231 2005 Zito 228.1 1960 Daley 126 1912 Coombs 94 1939 Nelson 198 2006 Haren 223.0 1961 Archer 110 1913 Houck 122 1940 Babich 229 2007 Blanton 230.0 1962 Rakow 159 1914 Wyckoff 103 1944 Marchildon 204 2008 Smith 190.1 1963 Pena 128 1915 Wyckoff 165 1948 Marchildon 227 1901 Fraser 110 1968 Hunter 103 1918 Perry 111 1948 Marchildon 227 1901 Fraser 110 1968 Hunter 172 1920 Naylor 86 1948 Marchildon 226 1903 Waddell 349 1970 Hunter 150 1922 Mormel 108 1953 Byrd 237 1908 Waddell 237 1908 Suddell 237 1909 Suddell 239 1970 Hunter 176 1922 Mormel 108 1955 Mardell 237 1908 Portocarrero 248 1909 Bender 161 1975 Blue 158 1926 Grove 101 1955 Ditmar 175 1910 Coombs 128 1915 Wyckoff 103 1955 Ditmar 175 1910 Coombs 128 1915 Wyckoff 103 1955 Ditmar 175 1910 Coombs 129 1930 Cain 137 1955 Ditmar 175 1910 Coombs 120 1978 Kellner 245 1914 Coombs 124 1976 Blue 157 1930 Earnshaw 139 1955 Ditmar 175 19	1927 Grove 262	1994 Darling160.0	1949 Brissie 118	1903 Waddell 85
1939 Grove 275 1996 Wengert 134.0 1952 Shantz 152 Bender 90 1931 Walberg 291 1998 Rogers 238.2 1953 Byrd 122 1906 Waddell 92 1932 Grove 292 1999 Heredia 200.1 1954 Portocarrero 132 1907 Plank 85 1933 Grove 275 2000 Hudson 202.1 1955 Ditmar 79 Dygert 85 1934 Marcum 243 2002 Hudson 235.0 1956 Ditmar 126 1908 Dygert 97 1935 Marcum 243 2002 Hudson 238.1 1957 Terry 80 1909 Coombs 73 1936 Kelley 235 2003 Hudson 240.0 1958 Terry 80 1909 Coombs 73 1936 Kelley 235 2003 Hudson 240.0 1958 Terry 134 1910 Morgan 117 1937 Caster 232 2004 Mulder 225.2 1959 Daley 125 1911 Coombs 119 1938 Caster 281 2005 Zito 228.1 1960 Daley 126 1912 Coombs 94 1939 Nelson 198 2006 Haren 223.0 1961 Archer 110 1913 Houck 122 1940 Babich 229 2007 Blanton 230.0 1962 Rakow 159 1914 Wyckoff 103 1941 Marchildon 244 2008 Smith 190.1 1963 Pena 128 1915 Wyckoff 165 1942 Marchildon 244 2009 Cahilli 178.2 1966 Pena 184 1916 Myers 168 1945 Newsom 257 Strikeouts 1966 Hunter 103 1918 Perry 111 1944 Newsom 257 Strikeouts 1966 Hunter 172 1920 Naylor 86 1949 Marchildon 277 1902 Waddell 302 Hunter 170 1962 Rakow 159 1914 Morgan 1915 Rainter 1968 Hunter 172 1920 Naylor 86 1948 Marchildon 277 1902 Waddell 302 Hunter 178 1933 Rommel 108 1955 Brissie 246 1905 Waddell 302 Hunter 174 1922 Rommel 108 1955 Brissie 246 1905 Waddell 287 1971 Blue 158 1926 Grove 101 1955 Ditmar 175 1910 Coombs 224 1976 Blue 166 1929 Earnshaw 100 1955 Ditmar 175 1910 Coombs 124 1978 Rough 1930 Earnshaw 109 1956 Ditmar 175 1911 Plank 151 1979 Langford 101		"		
1930 Earnshaw 296 1997 Wengert 134.0 1952 Shantz 152 1906 Waddell 92 1932 Grove 292 1999 Heredia 200.1 1954 Portocarrero 132 1907 Plank 85 1933 Grove 275 2000 Hudson 202.1 1955 Ditmar 79 Dygert 85 1934 Marcum 232 2001 Hudson 235.0 1956 Ditmar 126 1908 Dygert 97 1935 Marcum 243 2002 Hudson 238.1 1957 Terry 80 1999 Coombs 73 1936 Kelley 235 2003 Hudson 240.0 1958 Terry 134 1910 Morgan 117 1937 Caster 232 2004 Mulder 225.2 1959 Daley 125 1911 Coombs 119 1938 Caster 232 2004 Mulder 225.2 1959 Daley 125 1911 Coombs 119 1938 Caster 232 2007 Blanton 230.0 1961 Archer 110 1913 Houck 122 1940 Babich 229 2007 Blanton 230.0 1962 Rakow 159 1914 Wyckoff 103 1941 Marchildon 204 2008 Smith 190.1 1963 Pena 128 1915 Wyckoff 165 1942 Marchildon 244 2009 Cahill 178.2 1965 Segui 119 1917 Bush 111 1944 Newsom 265 1944 Marchildon 227 1901 Fraser 110 1968 Hunter 172 1920 Naylor 86 1947 Marchildon 277 1902 Waddell 210 1969 Odom 150 1921 Moore 122 1948 Marchildon 277 1902 Waddell 287 1971 Blue 301 1922 Harriss 94 1949 Kellner 245 1904 Waddell 349 1970 Hunter 178 1923 Rommel 108 1955 Ditmar 254 1910 Coombs 228 1973 Blue 158 1926 Grove 101 1955 Ditmar 254 1911 Coombs 145 1977 Blue 157 1902 Harriss 1906 Daley 157 1908 Earnshaw 109 1955 Ditmar 254 1911 Coombs 145 1977 Blue 157 1930 Earnshaw 139 1956 Daley 216 1914 Plank 151 1979 Langford 101 1932 Cain 137 1960 Herbert 253 1915 Wyckoff 157 1981 McCatty 91 1934 Cain 128 1936 Cain 137 1960 Herbert 253 1915 Wyckoff 157 1981 McCatty 91 1934 Cain 128 138				
1931 Walberg 291 1998 Rogers 238.2 1953 Byrd 122 1906 Waddell .92 1933 Grove 295 1999 Heredia 200.1 1954 Portocarrero 132 1907 Plank .85 1933 Grove 275 2000 Hudson 223.0 1956 Ditmar .79 Dygert .85 1934 Marcum 232 2001 Hudson .235.0 1956 Ditmar .126 1908 Dygert .87 1935 Marcum .243 2002 Hudson .238.1 1957 Terry .80 1909 Coombs .73 1936 Kelley .235 2003 Hudson .238.1 1957 Terry .80 1909 Coombs .73 1937 Caster .235 2004 Mulder .225.2 1959 Daley .126 1911 Coombs .119 1938		1996 Wengert161.1		
1932 Grove 292 1999 Heredia 200.1 1954 Portocarrero 132 1907 Plank 85 1933 Grove 275 2000 Hudson 235.0 1956 Ditmar 79 Dygert 85 1934 Marcum 232 2001 Hudson 235.0 1956 Ditmar 126 1908 Dygert .97 1935 Marcum 243 2002 Hudson 238.1 1957 Terry 80 1909 Coombs 73 1936 Kelley 235 2003 Hudson 240.0 1958 Terry 134 1910 Morgan 117 1937 Caster 232 2004 Mulder 225.2 1959 Daley 125 1911 Coombs 119 1938 Caster 281 2005 Zito 228.1 1960 Daley 126 1912 Coombs 194 1939 Nelson 198 2006 Haren 223.0 1961 Archer 110 1913 Houck 122 1940 Babich 229 2007 Blanton 230.0 1962 Rakow 159 1914 Wyckoff 103 1941 Marchildon 204 2008 Smith 190.1 1963 Pena 128 1915 Wyckoff 165 1942 Marchildon 244 2009 Cahill 178.2 1964 Pena 184 1916 Myers 168 1944 Newsom 265 1964 Marchildon 227 1901 Fraser 110 1968 Hunter 103 1918 Perry 111 1944 Newsom 257 Strikeouts 1967 Hunter 1968 Hunter 172 1920 Naylor 86 1948 Marchildon 227 1901 Fraser 110 1968 Hunter 172 1920 Naylor 82 1948 Marchildon 226 1903 Waddell 302 Hunter 176 1922 Harriss 94 1948 Marchildon 226 1904 Waddell 349 1970 Hunter 178 1922 Harriss 94 1948 Marchildon 226 1904 Waddell 232 1973 Blue 158 1926 Grove 101 1955 Birmar 175 1906 Maddell 232 1973 Blue 158 1926 Grove 101 1955 Ditmar 175 1910 Coombs 185 1977 Blue 157 1930 Earnshaw 139 1957 Garver 145 1912 Coombs 120 1978 Keough 108 1931 Walberg 109 1958 Terry 217 1913 Plank 151 1979 Langford 101 1932 Walberg 109 1958 Terry 217 1913 Plank 151 1979 Langford 101 1932 Walberg 103 1950 Herbert 253 1915 Wyckoff 157 1981 McCat	1930 Earnshaw 296	1997 Wengert134.0	1952 Shantz 152	Bender 90
1932 Grove 292 1999 Heredia 200.1 1954 Portocarrero 132 1907 Plank 85 1933 Grove 275 2000 Hudson 235.0 1956 Ditmar 79 Dygert 85 1934 Marcum 232 2001 Hudson 235.0 1956 Ditmar 126 1908 Dygert .97 1935 Marcum 243 2002 Hudson 238.1 1957 Terry 80 1909 Coombs 73 1936 Kelley 235 2003 Hudson 240.0 1958 Terry 134 1910 Morgan 117 1937 Caster 232 2004 Mulder 225.2 1959 Daley 125 1911 Coombs 119 1938 Caster 281 2005 Zito 228.1 1960 Daley 126 1912 Coombs 194 1939 Nelson 198 2006 Haren 223.0 1961 Archer 110 1913 Houck 122 1940 Babich 229 2007 Blanton 230.0 1962 Rakow 159 1914 Wyckoff 103 1941 Marchildon 204 2008 Smith 190.1 1963 Pena 128 1915 Wyckoff 165 1942 Marchildon 244 2009 Cahill 178.2 1964 Pena 184 1916 Myers 168 1944 Newsom 265 1964 Marchildon 227 1901 Fraser 110 1968 Hunter 103 1918 Perry 111 1944 Newsom 257 Strikeouts 1967 Hunter 1968 Hunter 172 1920 Naylor 86 1948 Marchildon 227 1901 Fraser 110 1968 Hunter 172 1920 Naylor 82 1948 Marchildon 226 1903 Waddell 302 Hunter 176 1922 Harriss 94 1948 Marchildon 226 1904 Waddell 349 1970 Hunter 178 1922 Harriss 94 1948 Marchildon 226 1904 Waddell 232 1973 Blue 158 1926 Grove 101 1955 Birmar 175 1906 Maddell 232 1973 Blue 158 1926 Grove 101 1955 Ditmar 175 1910 Coombs 185 1977 Blue 157 1930 Earnshaw 139 1957 Garver 145 1912 Coombs 120 1978 Keough 108 1931 Walberg 109 1958 Terry 217 1913 Plank 151 1979 Langford 101 1932 Walberg 109 1958 Terry 217 1913 Plank 151 1979 Langford 101 1932 Walberg 103 1950 Herbert 253 1915 Wyckoff 157 1981 McCat	1931 Walberg 291	1998 Rogers238.2	1953 Byrd	1906 Waddell 92
1933 Grove 275 2000 Hudson 202.1 1955 Ditmar 79 Dygert 85 1934 Marcum 232 2001 Hudson 235.0 1956 Ditmar 126 1908 Dygert 97 1935 Marcum 243 2002 Hudson 238.1 1957 Terry 80 1909 Coombs 73 1936 Kelley 235 2003 Hudson 240.0 1958 Terry 134 1910 Morgan 117 1937 Caster 232 2004 Mulder 225.2 1959 Daley 125 1911 Coombs 119 1938 Caster 281 2005 Zito 228.1 1960 Daley 126 1912 Coombs 94 1939 Nelson 198 2006 Haren 223.0 1961 Archer 110 1913 Houck 122 1940 Babich 229 2007 Blanton 230.0 1962 Rakow 159 1914 Wyckoff 103 1941 Marchildon 204 2008 Smith 190.1 1963 Pena 128 1915 Wyckoff 165 1942 Marchildon 244 2009 Cahill 178.2 1964 Pena 184 1916 Myers 168 1943 Flores 231 2010 Gonzalez 200.2 1965 Segui 119 1917 Bush 111 1944 Newsom 265 1904 Waddell 210 1968 Hunter 196 1919 Kinney 91 1946 Marchildon 227 1901 Fraser 110 1968 Hunter 172 1920 Naylor 86 1947 Marchildon 226 1903 Waddell 302 Hunter 150 1921 Moore 122 1948 Marchildon 226 1903 Waddell 349 1970 Hunter 150 1921 Moore 122 1948 Marchildon 226 1905 Waddell 287 1971 Blue 301 1924 Rommel 94 1951 Kellner 210 1906 Waddell 287 1971 Blue 301 1924 Rommel 94 1952 Shantz 280 1907 Waddell 232 1973 Blue 158 1926 Grove 101 1953 Byrd 237 1908 Bender 164 1975 Blue 158 1926 Earnshaw 100 1955 Ditmar 175 1910 Coombs 185 1977 Blue 157 1930 Earnshaw 139 1956 Ditmar 254 1911 Coombs 185 1977 Blue 157 1930 Earnshaw 139 1958 Terry 217 1913 Plank 151 1978 Norris 180 1933 Cain 128 1960 Herbert 253 1915 Wyckoff 157 1981 McCatty 9		l •	,	
1934 Marcum 232 2001 Hudson 235.0 1956 Ditmar 126 1908 Dygert 97				
1935 Marcum 243 2002 Hudson 238.1 1957 Terry 80 1909 Coombs 73 1936 Kelley 235 2003 Hudson 240.0 1958 Terry 134 1910 Morgan 117 1937 Caster 232 2004 Mulder 225.2 1959 Daley 125 1911 Coombs 119 1938 Caster 281 2005 Zito 228.1 1960 Daley 126 1912 Coombs 94 1939 Nelson 198 2006 Haren 223.0 1961 Archer 110 1913 Houck 122 1940 Babich 229 2007 Blanton 230.0 1962 Rakow 159 1914 Wyckoff 103 1941 Marchildon 204 2008 Smith 190.1 1963 Pena 128 1915 Wyckoff 165 1942 Marchildon 244 2009 Cahill 178.2 1964 Pena 184 1916 Myers 168 1943 Flores 231 2010 Gonzalez 200.2 1965 Segui 119 1917 Bush 111 1944 Newsom 265 1966 Hunter 103 1918 Perry 111 1945 Newsom 257 Strikeouts 1967 Hunter 196 1919 Kinney 91 1948 Marchildon 227 1902 Waddell 210 1969 Odom 150 1921 Moore 122 1948 Marchildon 227 1902 Waddell 302 Hunter 150 1922 Harriss 94 1949 Kellner 245 1904 Waddell 349 1970 Hunter 178 1923 Rommel 108 1950 Brissie 246 1905 Waddell 287 1971 Blue 301 1924 Rommel 94 1955 Brissie 246 1905 Waddell 287 1971 Blue 301 1924 Rommel 94 1955 Byrd 237 1908 Dygert 164 1974 Blue 174 1927 Walberg 91 1954 Portocarrero 248 1909 Bender 161 1975 Blue 158 1926 Grove 101 1953 Byrd 237 1910 Coombs 185 1977 Blue 157 1930 Earnshaw 100 1955 Ditmar 175 1910 Coombs 120 1978 Keough 108 1931 Walberg 103 1956 Daley 216 1914 Plank 110 1980 Norris 180 1933 Cain 137 1960 Herbert 253 1915 Wyckoff 157 1981 McCatty 91 1934 Cain 128	1933 Grove 275	2000 Hudson 202.1	1955 Ditmar /9	Dygert 85
1936 Kelley 235 2003 Hudson 240.0 1958 Terry 134 1910 Morgan 117 1937 Caster 232 2004 Mulder 225.2 1959 Daley 125 1911 Coombs 119 1938 Caster 281 2005 Zito 228.1 1960 Daley 126 1912 Coombs 94 1939 Nelson 198 2006 Haren 223.0 1961 Archer 110 1913 Houck 122 1940 Babich 229 2007 Blanton 230.0 1962 Rakow 159 1914 Wyckoff 103 1941 Marchildon 204 2008 Smith 190.1 1963 Pena 128 1915 Wyckoff 165 1942 Marchildon 244 2009 Cahill 178.2 1964 Pena 184 1916 Myers 168 1943 Flores 231 2010 Gonzalez 200.2 1965 Segui 119 1917 Bush 111 1944 Newsom 265 Strikeouts 1966 Hunter 103 1918 Perry 111 1945 Newsom 257 Strikeouts 1966 Hunter 106 1919 Kinney 91 1948 Marchildon 227 1902 Waddell 210 1968 Hunter 172 1920 Naylor 86 1947 Marchildon 226 1903 Waddell 302 Hunter 150 1921 Moore 122 1948 Marchildon 226 1903 Waddell 302 Hunter 150 1922 Harriss 94 1949 Kellner 245 1904 Waddell 349 1970 Hunter 178 1923 Rommel 108 1955 Brissie 246 1905 Waddell 287 1971 Blue 301 1924 Rommel 94 1955 Shantz 280 1907 Waddell 232 1973 Blue 158 1926 Grove 101 1953 Byrd 237 1908 Dygert 164 1974 Blue 174 1927 Walberg 91 1955 Ditmar 175 1910 Coombs 122 1976 Blue 166 1929 Earnshaw 100 1955 Ditmar 254 1911 Coombs 125 1978 Keough 108 1931 Walberg 109 1956 Daley 216 1914 Plank 110 1980 Norris 180 1933 Cain 137 1960 Herbert 253 1915 Wyckoff 157 1981 McCatty 91 1934 Cain 128	1934 Marcum 232	2001 Hudson 235.0	1956 Ditmar 126	1908 Dygert97
1936 Kelley 235 2003 Hudson 240.0 1958 Terry 134 1910 Morgan 117 1937 Caster 232 2004 Mulder 225.2 1959 Daley 125 1911 Coombs 119 1938 Caster 281 2005 Zito 228.1 1960 Daley 126 1912 Coombs 94 1939 Nelson 198 2006 Haren 223.0 1961 Archer 110 1913 Houck 122 1940 Babich 229 2007 Blanton 230.0 1962 Rakow 159 1914 Wyckoff 103 1941 Marchildon 204 2008 Smith 190.1 1963 Pena 128 1915 Wyckoff 165 1942 Marchildon 244 2009 Cahill 178.2 1964 Pena 184 1916 Myers 168 1943 Flores 231 2010 Gonzalez 200.2 1965 Segui 119 1917 Bush 111 1944 Newsom 265 Strikeouts 1966 Hunter 103 1918 Perry 111 1945 Newsom 257 Strikeouts 1966 Hunter 106 1919 Kinney 91 1948 Marchildon 227 1902 Waddell 210 1968 Hunter 172 1920 Naylor 86 1947 Marchildon 226 1903 Waddell 302 Hunter 150 1921 Moore 122 1948 Marchildon 226 1903 Waddell 302 Hunter 150 1922 Harriss 94 1949 Kellner 245 1904 Waddell 349 1970 Hunter 178 1923 Rommel 108 1955 Brissie 246 1905 Waddell 287 1971 Blue 301 1924 Rommel 94 1955 Shantz 280 1907 Waddell 232 1973 Blue 158 1926 Grove 101 1953 Byrd 237 1908 Dygert 164 1974 Blue 174 1927 Walberg 91 1955 Ditmar 175 1910 Coombs 122 1976 Blue 166 1929 Earnshaw 100 1955 Ditmar 254 1911 Coombs 125 1978 Keough 108 1931 Walberg 109 1956 Daley 216 1914 Plank 110 1980 Norris 180 1933 Cain 137 1960 Herbert 253 1915 Wyckoff 157 1981 McCatty 91 1934 Cain 128	1935 Marcum 243	2002 Hudson 238.1	1957 Terry 80	
1937 Caster 232 2004 Mulder .225.2 1959 Daley 125 1911 Coombs .119 1938 Caster .281 2005 Zito .228.1 1960 Daley .126 1912 Coombs .94 1939 Nelson .198 2006 Haren .223.0 1961 Archer .110 1913 Houck .122 1940 Babich .229 2007 Blanton .230.0 1962 Rakow .159 1914 Wyckoff .103 1941 Marchildon .204 2008 Smith .190.1 1963 Pena .128 1915 Wyckoff .103 1942 Marchildon .244 2009 Cahill .178.2 1964 Pena .184 1916 Myckoff .103 1943 Flores .231 2010 Gonzalez .200.2 1965 Segui .119 .1917 Bush .111 </td <td></td> <td></td> <td></td> <td></td>				
1938 Caster 281 2005 Zito .228.1 1960 Daley 126 1912 Coombs .94 1939 Nelson 198 2006 Haren .223.0 1961 Archer 110 1913 Houck .122 1940 Babich .229 2007 Blanton .230.0 1962 Rakow .159 1914 Wyckoff .103 1941 Marchildon .204 2008 Smith .1901 1963 Pena .128 1915 Wyckoff .165 1942 Marchildon .244 2009 Cahill .178.2 1964 Pena .184 1916 Myckoff .165 1943 Flores .231 2010 Gonzalez .200.2 1965 Segui .119 .1917 Bush .111 1944 Newsom .257 Strikeouts .966 Hunter .192 Naylor .86 1947 Marchildon				
1939 Nelson 198 2006 Haren .223.0 1961 Archer 110 1913 Houck .122 1940 Babich .229 2007 Blanton .230.0 1962 Rakow .159 1914 Wyckoff .103 1941 Marchildon .204 2008 Smith .190.1 1963 Pena .128 1915 Wyckoff .165 1942 Marchildon .244 2009 Cahill .178.2 1964 Pena .184 1916 Myers .168 1943 Flores .231 2010 Gonzalez .200.2 1965 Segui .119 1917 Bush .111 1944 Newsom .265 1901 Fraser .110 1966 Hunter .103 1918 Perry .111 1945 Newsom .257 Strikeouts 1967 Hunter .196 1919 Kinney .91 1944 <		2004 Mulder225.2	1959 Daley125	1911 Coombs 119
1939 Nelson 198 2006 Haren .223.0 1961 Archer 110 1913 Houck .122 1940 Babich .229 2007 Blanton .230.0 1962 Rakow .159 1914 Wyckoff .103 1941 Marchildon .204 2008 Smith .190.1 1963 Pena .128 1915 Wyckoff .165 1942 Marchildon .244 2009 Cahill .178.2 1964 Pena .184 1916 Myers .168 1943 Flores .231 2010 Gonzalez .200.2 1965 Segui .119 1917 Bush .111 1944 Newsom .265 1901 Fraser .110 1966 Hunter .103 1918 Perry .111 1945 Newsom .257 Strikeouts 1967 Hunter .196 1919 Kinney .91 1944 <	1938 Caster 281	2005 Zito 228.1	1960 Daley126	1912 Coombs94
1940 Babich 229 2007 Blanton .230.0 1962 Rakow 159 1914 Wyckoff .103 1941 Marchildon .204 2008 Smith .190.1 1963 Pena .128 1915 Wyckoff .165 1942 Marchildon .244 2009 Cahill .178.2 1964 Pena .184 1916 Myers .168 1943 Flores .231 2010 Gonzalez .200.2 1965 Segui .119 1917 Bush .111 1944 Newsom .265 1903 Marchildon .277 1901 Fraser .110 1966 Hunter .196 1919 Kinney .91 1946 Marchildon .227 1901 Fraser .110 1968 Hunter .172 1920 Naylor .86 1947 Marchildon .227 1902 Waddell .302 Hunter .172 1920 <td></td> <td></td> <td></td> <td>1913 Houck 122</td>				1913 Houck 122
1941 Marchildon 204 2008 Smith 190.1 1963 Pena 128 1915 Wyckoff 165 1942 Marchildon 244 2009 Cahill 178.2 1964 Pena 184 1916 Mycs 168 1943 Flores 231 2010 Gonzalez 200.2 1965 Segui 119 1917 Bush 111 1944 Newsom 265 1966 Hunter 103 1918 Perry 111 1945 Newsom 257 Strikeouts 1967 Hunter 196 1919 Kinney 91 1946 Marchildon 227 1901 Fraser 110 1968 Hunter 172 1920 Naylor 86 1947 Marchildon 227 1902 Waddell 210 1969 Odom 150 1921 Moore 122 1948 Marchildon 226 1903 Waddell				
1942 Marchildon 244 2009 Cahill 178.2 1964 Pena 184 1916 Myers 168 1943 Flores 231 2010 Gonzalez 200.2 1965 Segui 119 1917 Bush 111 1944 Newsom 265 1966 Hunter 103 1918 Perry 111 1945 Newsom 257 Strikeouts 1967 Hunter 196 1919 Kinney 91 1946 Marchildon 227 1901 Fraser 110 1968 Hunter 172 1920 Naylor 86 1947 Marchildon 227 1902 Waddell 210 1968 Hunter 150 1921 Moore 122 1948 Marchildon 226 1903 Waddell 302 Hunter 150 1921 Harriss .94 1949 Kellner 245 1904 Waddell 302				
1943 Flores 231 2010 Gonzalez 200.2 1965 Segui 119 1917 Bush 111 1944 Newsom 265 2		2008 Smith190.1	1963 Pena 128	1915 Wyckoff 165
1943 Flores 231 2010 Gonzalez 200.2 1965 Segui 119 1917 Bush 111 1944 Newsom 265 267 Strikeouts 1966 Hunter 103 1918 Perry 111 1945 Newsom 257 Strikeouts 1967 Hunter 196 1919 Kinney 91 1946 Marchildon 227 1901 Fraser 110 1968 Hunter 172 1920 Naylor 86 1947 Marchildon 277 1902 Waddell 210 1969 Odom 150 1921 Moore 122 1948 Marchildon 226 1903 Waddell 302 Hunter 150 1922 Harriss 94 1949 Kellner 245 1904 Waddell 349 1970 Hunter 178 1923 Rommel 108 1950 Brissie 246 1905 Waddell 287 1971 Blue 301 1924 Rommel 94 1951 Kellner 210 1906 Waddell 196 1972 Hunter 191 1925 Grove 131 1952 Shantz 280 1907 Waddell 232 1973 Blue 158 1926 Grove 101 1953 Byrd 237 1908 Dygert 164 1974 Blue 174 1927 Walberg 91 1954 Portocarrero 248 1909 Bender 161 1975 Blue 189 1928 Earnshaw 100 1955 Ditmar 175 1910 Coombs 224 1976 Blue 166 1929 Earnshaw 139 1957 Garver 145 1912 Coombs 120 1978 Keough 108 1931 Walberg 109 1958 Terry 217 1913 Plank 151 1979 Langford 101 1932 Walberg 103 1959 Daley 216 1914 Plank 110 1980 Norris 180 1933 Cain 137 1960 Herbert 253 1915 Wyckoff 157 1981 McCatty 91 1934 Cain 128	1942 Marchildon 244	2009 Cahill 178.2	1964 Pena 184	1916 Myers 168
1944 Newsom .265 Strikeouts 1966 Hunter 103 1918 Perry 111 1945 Newsom .257 Strikeouts 1967 Hunter .196 1919 Kinney .91 1947 Marchildon .227 1901 Fraser .110 1968 Hunter .172 1920 Naylor .86 1947 Marchildon .227 1902 Waddell. .210 1968 Hunter .150 1921 Moore .122 1948 Marchildon .226 1903 Waddell. .302 Hunter .150 1922 Harriss. .94 1949 Kellner .245 1904 Waddell. .349 1970 Hunter .178 1922 Rommel. .108 1950 Brissie .246 1905 Waddell. .287 1971 Blue. .301 1924 Rommel. .94 1951 Kellner .210 19				
1945 Newsom 257 Strikeouts 1967 Hunter 196 1919 Kinney 91 1946 Marchildon 227 1901 Fraser 110 1968 Hunter 172 1920 Naylor 86 1947 Marchildon 277 1902 Waddell. 210 1969 Odom 150 1921 Moore 122 1948 Marchildon 226 1903 Waddell. 302 Hunter 150 1922 Harriss 94 1949 Kellner 245 1904 Waddell. 349 1970 Hunter 150 1922 Harriss 94 1950 Brissie 246 1905 Waddell. 287 1971 Blue 301 1924 Rommel 198 1951 Kellner 210 1906 Waddell. 287 1971 Blue 301 1924 Rommel 94 1951 Shantz 280		2010 001120102 200.2	ŭ l	
1946 Marchildon .227 1901 Fraser .110 1968 Hunter .172 1920 Naylor .86 1947 Marchildon .227 1902 Waddell .210 1969 Odom .150 .1921 Moore .122 1948 Marchildon .226 1903 Waddell .302 Hunter .150 1922 Harriss .94 1949 Kellner .245 1904 Waddell .349 1970 Hunter .178 .1923 Rommel .108 1950 Brissie .246 1905 Waddell .287 1971 Blue .301 1924 Rommel .94 1951 Kellner .210 1906 Waddell .196 1972 Hunter .191 1925 Grove .131 1952 Shantz .280 1907 Waddell .232 1973 Blue .158 1926 Grove .101				
1947 Marchildon 277 1902 Waddell. 210 1969 Odom 150 1921 Moore 122 1948 Marchildon 226 1903 Waddell. 302 Hunter 150 1922 Harriss .94 1949 Kellner .245 1904 Waddell. .349 1970 Hunter .178 1922 Harriss .94 1951 Kellner .246 1905 Waddell. .287 1971 Blue .301 1924 Rommel .94 1951 Kellner .210 1906 Waddell. .196 1972 Hunter .191 1925 Growe .94 1952 Shantz .280 1907 Waddell. .232 1973 Blue .158 1926 Grove .101 1953 Byrd .237 1908 Dygert .164 1974 Blue .174 1927 Walberg .91 1954 <td>1945 Newsom 257</td> <td>Strikeouts</td> <td>1967 Hunter 196</td> <td>1919 Kinney 91</td>	1945 Newsom 257	Strikeouts	1967 Hunter 196	1919 Kinney 91
1947 Marchildon 277 1902 Waddell. 210 1969 Odom 150 1921 Moore 122 1948 Marchildon 226 1903 Waddell. 302 Hunter 150 1922 Harriss .94 1949 Kellner .245 1904 Waddell. .349 1970 Hunter .178 1922 Harriss .94 1951 Kellner .246 1905 Waddell. .287 1971 Blue .301 1924 Rommel .94 1951 Kellner .210 1906 Waddell. .196 1972 Hunter .191 1925 Growe .94 1952 Shantz .280 1907 Waddell. .232 1973 Blue .158 1926 Grove .101 1953 Byrd .237 1908 Dygert .164 1974 Blue .174 1927 Walberg .91 1954 <td>1946 Marchildon 227</td> <td>1901 Fraser 110</td> <td>1968 Hunter 172</td> <td>1920 Navlor 86</td>	1946 Marchildon 227	1901 Fraser 110	1968 Hunter 172	1920 Navlor 86
1948 Marchildon 226 1903 Waddell. 302 Hunter 150 1922 Harriss 94 1949 Kellner 245 1904 Waddell. 349 1970 Hunter 178 1923 Rommel 108 1950 Brissie 246 1905 Waddell. 287 1971 Blue 301 1924 Rommel 94 1951 Kellner 210 1906 Waddell. 196 1972 Hunter 191 1925 Rowe 131 1952 Shantz 280 1907 Waddell. 232 1973 Blue 158 1926 Grove 101 1953 Byrd 237 1908 Dygert 164 1974 Blue 174 1927 Walberg 91 1954 Portocarrero 248 1909 Bender 161 1975 Blue 189 1928 Earnshaw 100 1955 Dit		1902 Waddell 210		,
1949 Kellner .245 1904 Waddell .349 1970 Hunter .178 1923 Rommel .108 1950 Brissie .246 1905 Waddell .287 1971 Blue .301 1924 Rommel .94 1951 Kellner .210 1906 Waddell .196 1972 Hunter .191 1925 Grove .131 1952 Shantz .280 1907 Waddell .232 1973 Blue .158 1926 Grove .101 1953 Byrd .237 1908 Dygert .164 1974 Blue .174 1927 Walberg .91 1954 Portocarrero .248 1909 Bender .161 1975 Blue .189 1928 Earnshaw .100 1955 Ditmar .175 1910 Coombs .224 1976 Blue .166 1929 Earnshaw .125 <				
1950 Brissie 246 1905 Waddell. 287 1971 Blue 301 1924 Rommel 94 1951 Kellner 210 1906 Waddell 196 1972 Hunter 191 1925 Grove 131 1952 Shantz 280 1907 Waddell 232 1973 Blue 158 1926 Grove 101 1953 Byrd 237 1908 Dygert 164 1974 Blue 174 1927 Walberg 91 1955 Portocarrero 248 1909 Bender 161 1975 Blue 189 1928 Earnshaw 100 1955 Ditmar 175 1910 Coombs 224 1976 Blue 166 1929 Earnshaw 125 1956 Ditmar 254 1911 Coombs 185 1977 Blue 157 1930 Earnshaw 139 1957				
1951 Kellner 210 1906 Waddell 196 1972 Hunter 191 1925 Grove 131 1952 Shantz 280 1907 Waddell 232 1973 Blue 158 1926 Grove 101 1953 Byrd 237 1908 Dygert 164 1974 Blue 174 1927 Walberg 91 1954 Portocarrero 248 1909 Bender 161 1975 Blue 189 1928 Earnshaw 100 1955 Ditmar 175 1910 Coombs 224 1976 Blue 166 1929 Earnshaw 125 1956 Ditmar 254 1911 Coombs 185 1977 Blue 157 1930 Earnshaw 139 1957 Garver 145 1912 Coombs 120 1978 Keough 108 1931 Walberg 109 1958	1949 Kellner 245	1904 Waddell349	1970 Hunter 178	1923 Rommel 108
1951 Kellner 210 1906 Waddell 196 1972 Hunter 191 1925 Grove 131 1952 Shantz 280 1907 Waddell 232 1973 Blue 158 1926 Grove 101 1953 Byrd 237 1908 Dygert 164 1974 Blue 174 1927 Walberg 91 1954 Portocarrero 248 1909 Bender 161 1975 Blue 189 1928 Earnshaw 100 1955 Ditmar 175 1910 Coombs 224 1976 Blue 166 1929 Earnshaw 125 1956 Ditmar 254 1911 Coombs 185 1977 Blue 157 1930 Earnshaw 139 1957 Garver 145 1912 Coombs 120 1978 Keough 108 1931 Walberg 109 1958	1950 Brissie 246	1905 Waddell 287	1971 Blue 301	1924 Rommel94
1952 Shantz 280 1907 Waddell. 232 1973 Blue 158 1926 Grove 101 1953 Byrd 237 1908 Dygert 164 1974 Blue 174 1927 Walberg 91 1954 Portocarrero 248 1909 Bender 161 1975 Blue 189 1926 Earnshaw 100 1955 Ditmar 175 1910 Coombs 224 1976 Blue 166 1929 Earnshaw 125 1957 Garver 145 1911 Coombs 185 1977 Blue 157 1930 Earnshaw 139 1957 Garver 145 1912 Coombs 120 1978 Keough 108 1931 Walberg 109 1958 Terry 217 1913 Plank 151 1979 Langford 101 1932 Walberg 103 1959				
1953 Byrd. .237 1908 Dygert 164 1974 Blue. 174 1927 Walberg. .91 1954 Portocarrero .248 1909 Bender. .161 1975 Blue. .189 1928 Earnshaw .100 1955 Ditmar. .175 1910 Coombs. .224 1976 Blue. .166 1929 Earnshaw . .125 1956 Ditmar .254 1911 Coombs. .185 1977 Blue. .157 1930 Earnshaw .139 1957 Garver. .145 1912 Coombs. .120 1978 Keough .108 1931 Walberg. .109 1958 Terry. .217 1913 Plank. .151 1979 Langford .101 1932 Walberg. .103 1959 Daley. .216 1914 Plank. .110 1980 Norris. .180 1933 Cain. .137				
1954 Portocarrero 248 1909 Bender. 161 1975 Blue. 189 1928 Earnshaw 100 1955 Ditmar 175 1910 Coombs. 224 1976 Blue. 166 1929 Earnshaw 125 1956 Ditmar 254 1911 Coombs. 185 1977 Blue. 157 1930 Earnshaw 139 1957 Garver 145 1912 Coombs. 120 1978 Keough 108 1931 Walberg 109 1958 Terry 217 1913 Plank 151 1979 Langford 101 1932 Walberg 103 1959 Daley 216 1914 Plank 110 1980 Norris 180 1933 Cain 137 1960 Herbert 253 1915 Wyckoff 157 1981 McCatty 91 1934 Cain 128				
1954 Portocarrero 248 1909 Bender 161 1975 Blue 189 1928 Earnshaw 100 1955 Ditmar 175 1910 Coombs 224 1976 Blue 166 1929 Earnshaw 125 1956 Ditmar 254 1911 Coombs 185 1977 Blue 157 1930 Earnshaw 139 1957 Garver 145 1912 Coombs 120 1978 Keough 108 1931 Walberg 109 1958 Terry 217 1913 Plank 151 1979 Langford 101 1932 Walberg 103 1959 Daley 216 1914 Plank 110 1980 Norris 180 1933 Cain 137 1960 Herbert 253 1915 Wyckoff 157 1981 McCatty 91 1934 Cain 128	1953 Byrd237	1908 Dygert 164	1974 Blue174	1927 Walberg 91
1955 Ditmar 175 1910 Coombs 224 1976 Blue 166 1929 Earnshaw 125 1956 Ditmar 254 1911 Coombs 185 1977 Blue 157 1930 Earnshaw 139 1957 Garver 145 1912 Coombs 120 1978 Keough 108 1931 Walberg 109 1958 Terry 217 1913 Plank 151 1979 Langford 101 1932 Walberg 103 1959 Daley 216 1914 Plank 110 1980 Norris 180 1933 Cain 137 1960 Herbert 253 1915 Wyckoff 157 1981 McCatty 91 1934 Cain 128			1975 Blue 189	
1956 Ditmar . 254 1911 Coombs . 185 1977 Blue . 157 1930 Earnshaw . 139 1957 Garver . 145 1912 Coombs . 120 1978 Keough . 108 1931 Walberg . 109 1958 Terry . 217 1913 Plank . 151 1979 Langford . 101 1932 Walberg . 103 1959 Daley . 216 1914 Plank . 110 1980 Norris . 180 1933 Cain . 137 1960 Herbert . 253 1915 Wyckoff . 157 1981 McCatty . 91 1934 Cain . 128				
1957 Garver .145 1912 Coombs .120 1978 Keough .108 1931 Walberg .109 1958 Terry .217 1913 Plank .151 1979 Langford .101 1932 Walberg .103 1959 Daley .216 1914 Plank .110 1980 Norris .180 1933 Cain .137 1960 Herbert .253 1915 Wyckoff .157 1981 McCatty .91 1934 Cain .128				
1958 Terry 217 1913 Plank 151 1979 Langford 101 1932 Walberg 103 1959 Daley 216 1914 Plank 110 1980 Norris 180 1933 Cain 137 1960 Herbert 253 1915 Wyckoff 157 1981 McCatty 91 1934 Cain 128	1956 Ditmar 254	1911 Coombs185	19// Blue157	1930 Earnshaw 139
1958 Terry 217 1913 Plank 151 1979 Langford 101 1932 Walberg 103 1959 Daley 216 1914 Plank 110 1980 Norris 180 1933 Cain 137 1960 Herbert 253 1915 Wyckoff 157 1981 McCatty 91 1934 Cain 128	1957 Garver 145	1912 Coombs 120	1978 Keough 108	1931 Walberg 109
1959 Daley 216 1914 Plank 110 1980 Norris 180 1933 Cain 137 1960 Herbert 253 1915 Wyckoff 157 1981 McCatty 91 1934 Cain 128			-	=
1960 Herbert 253 1915 Wyckoff 157 1981 McCatty				
1961 Archer 205 1916 Myers 182 1982 Norris	1960 Herbert 253	1915 Wyckoff 157	1981 McCatty91	1934 Cain 128
	1961 Archer 205	1916 Myers 182	1982 Norris83	1935 Dietrich 101
		· · · · · ·		

Athletics Year-By-Year Pitching Leaders, continued

1936 1937 1938 1939 1940 1941 1942 1943 1944	Caster 107 Caster 117 Ross 95 Babich 80 Marchildon 118 Marchildon 140 Black 110 Newsom 82	1959 1960 1961 1962 1963 1964 1965	Garver 66 Daley 62 Herbert 62 Daley 96 Walker 96 Pfister 106 Wickersham 79 Segui 94 Talbot 86	1980 1981 1982 1983 1984 1985 1986 1987	Conroy. 98 Burris. 90 Birtsas 91 Rijo 108 Stewart 105	2001 2002 2003 2004 2005 2006 2007 2008	Zito
1945 1946	Newsom 103 Marchildon 114	1966 1967	Hunter 64 Nash 87	1988 1989	Stewart 110 Moore 83	2009	
1947	Marchildon 141	1968	Odom 98	1990	Moore 84		
1948	Marchildon 131	1969	Odom 112	1991	Moore 105	Bold	denotes tied or led
1949	Kellner 129	1970	Odom 100		Stewart 105	leag	ue
1950	Brissie 117	1971	Blue 88	1992	Moore 103		
1951	Kellner93	1972		1993			
1952	•	1973	Blue 105	1994	Van Poppel89		
1953	Byrd 115	1974	Blue 98	1995	Stottlemyre 80		
1954	Portocarrero 114	1975	Holtzman 108	1996	Johns69		
1955	Ditmar 86	1976	Torrez 87	1997	Prieto70		
1956	Ditmar 108	1977	Blue 86	1998	Haynes 88		
1957	Trucks 62	1978	Keough 85	1999	Haynes 80		

ATHLETICS TOP HITTING STREAKS

FRANCHISE

Games	Player	Year
29	Bill Lamar	.1925
28	Bing Miller	.1929
27	Socks Seybold	
	Al Simmons	.1931
26	Bob Johnson	.1938
25	Jason Giambi	.1997
24	Ferris Fain	.1952
	Carney Lansford	.1984
	Miguel Tejada	.2002

Games	Player	Year
23	Al Simmons	1925
22	Tilly Walker	1919
	Al Simmons	1925
	Doc Cramer	1932
	Doc Cramer	1934
	Hector Lopez	1957
	Vic Power	1958
	Eric Byrnes	2003
21	Ty Cobb	1927
	Jimmie Foxx	1929

Games	Player	Year
20	Mule Haas	1929
	Al Simmons	1929
	Wally Moses	1938
	Dave Philley	.1953
	Hal Smith	1958
	Jerry Lumpe	1962

OAKLAND

Games	Player	Year
25	Jason Giambi	.1997
24	Miguel Tejada	.2002
	Carney Lansford	.1984
22	Eric Byrnes	.2003
19	Jason Giambi	.1996
	Carney Lansford	.1989
	Carney Lansford	.1983
18	Jason Giambi	.1999
	Scott Spiezio	.1998
	Mark McGwire	.1995

Games	Player	Year
17	Terrence Long	2000
	Jason Giambi	.1998
	Brent Gates	.1995
	Geronimo Berroa	.1995
	Stan Javier	.1994
	Carney Lansford	.1988
	Luis Polonia	.1987
	Donnie Hill	.1985
	Mike Edwards	.1978
	Joe Rudi	.1972
	Bert Campaneris	.1972
	' '	

Games	Player	Year
16	Mark Kotsay	2006
	Jermaine Dye	2001
	Jason Giambi	1998
	Gene Tenace	1975
	Danny Cater	1969
15	Kevin Kouzmanoff	2010
	Dan Johnson	2007
	Shannon Stewart	2007
	Mark Kotsay	2004
	Miguel Tejada	2002
	Eric Chavez	2000
	Craig Paquette	1995
	Terry Steinbach	1989
	Reggie Jackson	1974
	Bert Campaneris	1974
	Billy North	1973
	Bert Campaneris	
	Bert Campaneris	1968
	•	

ATHLETICS HOME RUN HISTORY

20 OR MORE HOME RUNS IN A SEASON

NO.	PLAYER	YEAR
58	Jimmie Foxx	1932
52	Mark McGwire	1996
49	Mark McGwire	1987
48	Jimmie Foxx	1933
47	Reggie Jackson	
44	Jimmie Foxx	
	Jose Canseco	
43	Jason Giambi	
42	Gus Zernial	
72	Jose Canseco	
	Mark McGwire	
39	Mark McGwire	
39		
	Mark McGwire	
00	Frank Thomas	
38	Bob Cerv	
	Matt Stairs	
	Jason Giambi	
37	Tilly Walker	
	Jimmie Foxx	
	Jose Canseco	
36	Al Simmons	
	Jimmie Foxx	
	Reggie Jackson	
	Geronimo Berroa	
35	Al Simmons	1932
	Tony Armas	1980
	Dave Kingman	1984
	Dave Kingman	
	Terry Steinbach	
	John Jaha	
	Nick Swisher	
34	Al Simmons	
	Bob Johnson	
	Rocky Colavito	
	Mark McGwire	1997
	Eric Chavez	2002
	Miguel Tejada	2002
33	Jimmie Foxx	
	Gus Zemial	1951
	Dwayne Murphy	1984
	Jose Canseco	1986
	Mark McGwire	1989
	Jason Giambi	1999
	Jack Cust	2008
32	Reggie Jackson	1971
	Reggie Jackson	1973
	Mark McGwire	1988
	Eric Chavez	2001
31	Bob Johnson	1940
	Sal Bando	1969
	Jose Canseco	1987
	Miguel Tejada	2001
	· · ·	

NO.	PLAYER	YEAR
30	Jimmie Foxx	1931
	Bob Johnson	1938
	Gus Zemial	1955
	Dave Kingman	
	Miguel Tejada	
29	Gus Zernial	
	Reggie Jackson	
	Sal Bando	
	Reggie Jackson	
	Gene Tenace	
	Eric Chavez	
	Eric Chavez	
28	Bob Johnson	
20	lim Contilo	1964
	Jim Gentile	
	Tony Armas	1982
	Rickey Henderson	1990
	Ben Grieve	
27	Joe Hauser	
	Gus Zernial	
	Don Mincher	
	Sal Bando	1976
	Dwayne Murphy	1982
	Matt Stairs	1997
	Jason Giambi	1998
	Ben Grieve	2000
	Miguel Tejada	2003
	Eric Chavez	
26	Mike Epstein	
	Gene Tenace	
	Matt Stairs	
	Eric Chavez	2000
25	Jack Cust	1936
20	Bob Johnson	
	Bob Johnson	
	Wally Moses	
	Sam Chapman	
	Norm Siebern	
	Reggie Jackson	
	Dave Henderson	
	Jack Cust	
24	Al Simmons	
	Sam Chapman	
	Sal Bando	1971
	Gene Tenace	
	Mike Davis	1985
	Dave Henderson	
	Jermaine Dye	
23	Tilly Walker	1921
	Mickey Cochrane	1932
	Mike Higgins	
	Bob Johnson	
	Sam Chapman	
	Eddie Joost	1940

NO.	PLAYER	YEAR
	Sam Chapman	. 1950
	Ken Harrelson	. 1965
	Reggie Jackson	
	Billy Williams	
	Ruben Sierra	
	Jose Canseco	
	Jermaine Dye	
22	Al Simmons	
	Bob Johnson	
	Eddie Robinson	. 1953
	Bert Campaneris	
	Sal Bando	. 1974
	Joe Rudi	. 1974
	Gene Tenace	. 1976
	Wayne Gross	. 1977
	Jeff Newman	. 1979
	Tony Armas	. 1981
	Mike Davis	
	Dave Parker	. 1989
	Mark McGwire	. 1991
	Jose Canseco	. 1992
	Ruben Sierra	. 1993
	Geronimo Berroa	. 1995
	Scott Brosius	. 1996
	Bobby Crosby	
	Erubiel Durazo	
	Eric Chavez	. 2006
	Nick Swisher	. 2007
21	Bing Miller	. 1922
	Bob Johnson	. 1933
	Harry Simpson	. 1956
	Joe Rudi	. 1975
	Mitchell Page	. 1977
	Miguel Tejada	. 1999
	Matt Stairs	. 2000
	Erubiel Durazo	. 2003
	Ramon Hernandez	
	Nick Swisher	. 2005
20	Frankie Hayes	
	Sam Chapman	. 1946
	Eddie Joost	
	Woodie Held	. 1957
	Bob Cerv	. 1959
	Sal Bando	. 1970
	Dwayne Murphy	. 1985
	Dave Henderson	. 1990
	Harold Baines	
	Dave Henderson	
	Jason Giambi	
	Jason Giambi	
	Eric Byrnes	. 2004

Athletics Home Run History, continued

HOME RUN LEADERS BY POSITION

Franc	hise – Career	Oakl	and – Career	
Р	John Odom (1964-75)	Р	John Odom (1968-75)	12
С	Terry Steinbach (1986-96)	С	Terry Steinbach (1986-96)	
1B	Mark McGwire (1986-97)	1B	Mark McGwire (1986-97)	
2B	Mark Ellis (2002-10)	2B	Mark Ellis (2002-10)	83
3B	Eric Chavez (1998-10)	3B	Eric Chavez (1998-10)	. 223
SS	Miguel Tejada (1997-03)	SS	Miguel Tejada (1997-03)	
LF	Bob Johnson (1933-42)	LF	Rickey Henderson (1979-84; 89-95; 98)	
CF	Dwayne Murphy (1978-87)	CF	Dwayne Murphy (1978-87)	
RF	Reggie Jackson (1967-75; 87)	RF	Reggie Jackson (1968-75; 87)	
DH	Dave Kingman (1984-86)	DH	Dave Kingman (1984-86)	
Franc	hise – Season	Oakl	and – Season	
Р	John Odom (1969) 5	Р	John Odom (1969)	5
С	Terry Steinbach (1996)	С	Terry Steinbach (1996)	
1B	Jimmie Foxx (1932)	1B	Mark McGwire (1987)	
2B	Mark Ellis (2007)	2B	Mark Ellis (2007)	
3B	Eric Chavez (2001)	3B	Eric Chavez (2001)	
SS	Miguel Tejada (2002)	SS	Miguel Tejada (2002)	
LF	Gus Zernial (1953)	LF	Ben Grieve (1999)	
CF	Dwayne Murphy (1984)	CF	Dwayne Murphy (1984)	
RF	Reggie Jackson (1969)	RF	Reggie Jackson (1969)	45
DH	Frank Thomas (2006)	DH	Frank Thomas (2006)	39
	ND SLAM LEADERS hise – Career	Oakl	and - Career	
1.	Jimmie Foxx (1925-35) 9	1.	Mark McGwire (1986-97)	9
	Sam Chapman (1938-41, 45-51) 9	2.	Terry Steinbach (1986-96)	
	Gus Zernial (1951-57)		Jason Giambi (1995-01; 09)	8
	Mark McGwire (1986-97) 9	4.	Sal Bando (1968-76)	
5.	Bob Johnson (1933-42) 8		Matt Stairs (1996-00)	
	Terry Steinbach (1986-96) 8		Miguel Tejada (1997-03)	
	Jason Giambi (1995-01) 8	7.	Gene Tenace (1969-76)	
8.	Sal Bando (1966-76)	8.	Joe Rudi (1968-76; 82)	
	Matt Stairs (1996-00)		Dave Kingman (1984-86)	
	Miguel Tejada (1997-03)		Eric Chavez (1998-10)	
Franc	hise – Season	Oakl	and – Season	
1.	Jason Giambi (2000)	1.	Jason Giambi (2000)	4
2.	Jimmie Foxx (1932)	2.	Gene Tenace (1974)	
	Jimmie Foxx (1934)		Dave Kingman (1984)	
	Bob Johnson (1938)		Ben Grieve (2000).	
	Gus Zernial (1952)		Miguel Tejada (2001)	
	Gene Tenace (1974)	6.	24 times	
		٠.		
	Dave Kingman (1984)			
	Dave Kingman (1984) 3 Ben Grieve (2000) 3			

MOST 100-WIN SEASONS BY CURRENT MLB FRANCHISES

New York-AL19
Athletics10
Cardinals
Braves
Giants
Dodgers

OAKLAND A'S MILESTONE HITS

1	John Donaldson, April 10, 1968 at Baltimore
10000	Phil Garner, June 27, 1975 at California
20000	Dwayne Murphy, June 1, 1983 at Milwaukee
30000	Mike Gallego, May 30, 1990 vs. Toronto
40000	Matt Stairs, August 15, 1997 at Chicago
50000	Damian Miller, July 26, 2004 vs. Seattle

PINCH HIT HOME RUN LEADERS

Franchise – Career 1. Gus Zernial (1951-57)	Oakland – Career 1. Jeff Burroughs (1982-84) 5 Mark McGwire (1986-87) 5 Terry Steinbach (1986-96) 5 Mike Aldrete (1993-95) 5 5. Matt Stairs (1996-00) 4 Olmedo Saenz (1999-02) 4 Oakland – Season 1. Jeff Burroughs (1982) 4 2. Frank Fernandez (1970) 3 Rich McKinney (1977) 3 Jeff Newman (1978) 3 5. Nine times 2
INSIDE-THE-PARK HOME RUN LEADERS	
Franchise – Career 1. Danny Murphy (1902-13) 18 2. Harry Davis (1901-11; 13-17) 9 Stuffy McInnis (1909-17) 9 4. Jimmie Foxx (1925-35) 8 5. Eddie Collins (1906-14; 27-30) 7	Oakland – Career 1. Reggie Jackson (1968-75; 87)
Franchise - Season	Oakland – Season
1. Danny Murphy (1904) 4 2. 10 times; last Jimmie Foxx (1931) 3	1. Reggie Jackson (1968)
LEAD OFF HOME RUN LEADERS	
Franchise – Career 1. Rickey Henderson (1979-84; 89-95; 98). 43 2. Eddie Joost (1947-54). 19 3. Bert Campaneris (1964-76). 13 4. Max Bishop (1924-33). 9 5. Wally Moses (1935-41; 49-51). 7	Oakland – Career 1. Rickey Henderson (1979-84; 89-95; 98). 43 2. Bert Campaneris (1968-76). 10 3. Mark Kotsay (2004-07). 5 4. Eric Byrnes (2000-04). 4 Tony Phillips (1982-89; 99). 4
Franchise – Season	Oakland – Season
1. Rickey Henderson (1993)	1. Rickey Henderson (1993) 7 2. Bert Campaneris (1970) 6
Bert Campaneris (1970) 6 4. Rickey Henderson (1990) 5 Rickey Henderson (1991) 5 Rickey Henderson (1992) 5	3. Rickey Henderson (1990)
GAME ENDING HOME RUN LEADERS	
Franchise - Career	Oakland – Career
1. Reggie Jackson (1967-75; 87) 5 Rickey Henderson (1979-84; 89-95; 98) 5 Matt Stairs (1996-00) 5 4. Jimmie Foxx (1925-35) 4 Dwayne Murphy (1978-87) 4	1. Reggie Jackson (1968-75; 87) 5 Rickey Henderson (1979-84; 89-95; 98) 5 Matt Stairs (1996-00) 5 4. Dwayne Murphy (1978-87) 4 5. eight times 3
Al Simmons (1924-32; 40-41; 44) 4	
Franchise – Season	Oakland – Season
1. Reggie Jackson (1971). 3 Dave Kingman (1986). 3 Matt Stairs (1999). 3	1. Reggie Jackson (1971)
4. seven times	4. six times

Athletics Home Run History, continued

ATHLETICS GAMES OF FIVE OR MORE HOME RUNS

No.	Opponent	H/A	Date	Hitters
8	California	Α	June 27, 1996	Berroa, Brosius 2, Giambi, Herrera, McGwire, Steinbach, Young
7	Detroit	Н	June 3, 1921	Dugan, Dykes 2, Perkins, Walker, Welch 2
7	Cleveland (2)	Α	July 6, 1990	Canseco, R. Henderson 2, Lansford, McGwire 2, Quirk
6	Cleveland	Н	July 18, 1980	Armas 2, Essian, Murphy, Page 2
6	Minnesota	Н	Aug. 3, 1991	Baines, Canseco, D. Henderson 3, McGwire
6	Boston	Н	Aug. 21, 1997	Bellhorn, Canseco, Giambi, McDonald, Spiezio, Young
6	Toronto	Н	Aug. 18, 1998	Christenson, Giambi, Spiezio 2, Stairs 2
6	Cleveland	Н	Aug. 24, 1999	Hinch, Jaha 2, Spiezio, Velarde 2
6	Tampa Bay	Н	Sept. 9, 2000	Ja. Giambi 2, Grieve, Hernandez, Long, Tejada
6	Anaheim	Н	Sept. 11, 2003	Byrnes, Chavez 2, Ellis, Hernandez, McMillon
6	Kansas City	Α	May 10, 2007	Chavez, Cust 2, Johnson 2, Putnam
6	Arizona	Α	June 17, 2008	Ellis 2, Chavez, Crosby, Davis, Suzuki
5*	Minnesota	Α	Sept. 11, 2009	Barton, Cust, Ellis, Pennington, Suzuki
* 36 times total; game listed is most recent				

^{. •}

OPPONENT GAMES OF FIVE OR MORE HOME RUNS

No.	Opponent	H/A	Date	Hitters
7	Seattle	Α	Apr. 11, 1985	Cowens, Bradley, Presley, Thomas 3, Henderson
6	Detroit	Н	Aug. 17, 1969	Northrup, Wert, Tresh, Kaline 2, Stanley
6	Seattle	Α	Aug. 2, 1983	Owen, D. Henderson 2, S. Henderson 2, Ramos
6	California	Α	Apr. 23, 1985	Jackson 2, Narron, Schofield, Grich, DeCinces
6	Minnesota	Н	Aug. 15, 1993	Brito 2, Puckett 2, Harper, Reboulet
6	Boston	Α	Apr. 19, 1994	Vaughn 2, Cooper, Naehring 2, Greenwell
5*	Baltimore	Α	June 30, 2010	Jones, Patterson, Scott, Tejada, Wigginton
*22 times total; game listed most recent				

MOST HOME RUNS, INNING - ATHLETICS

No.	Opponent	H/A	Date	Hitters
4	Boston	Н	Aug. 21, 1997	Giambi, Young, McDonald, Canseco (3)
4	Tampa Bay	Н	Sept. 1, 1999	Tejada, Chavez, Giambi, Jaha (4)
4	Chicago	Н	Apr. 27, 2002	Hatteberg, Long, Pena, Menechino (3)

MOST HOME RUNS, INNING - OPPONENTS

No.	Opponent	H/A	Date	Hitters	
5	Minnesota	Α	June 9, 1966	Rollins, Versalles, Oliva, Mincher, Killebrew (7)	
4	Boston	Н	Sept. 24, 1940	Williams, Foxx, Cronin, Tabor (6)	
4	Boston	Н	Aug. 26, 1957	Zauchin, Lepcio, Malzone, Piersall (7)	
4	Minnesota	Н	May 2, 1964	Oliva, Allison, Hall, Killebrew (11)	
4	Minnesota	Α	May 16, 1983	Mitchell, Gaetti, Hatcher, Engle (9)	
4	Seattle	Α	Sept. 21, 1996	Rodriguez, Griffey, Martinez, Sorrento (3)	

CONSECUTIVE HOME RUNS - ATHLETICS

No.	Opponent	H/A	Date	Hitters
3	Washington	Н	May 2, 1922	Walker, Perkins, Miller
3	Cleveland	Н	June 18, 1930	Simmons, Foxx, Miller
3	St. Louis	Α	July 17, 1934	Johnson, Foxx, Higgins
3	New York	Н	Aug. 19, 1962	Cimoli, Causey, Bryan
3	Minnesota (G1)	Н	June 22, 1969	Kubiak, Jackson, Bando
3	Kansas City	Н	June 19, 1979	Gross, Revering, Heath
3	Cleveland	Α	June 3, 1980	Revering, Page, Armas
3	Cleveland	Α	May 16, 1990	Canseco, McGwire, Hassey
3	Cleveland	Α	July 6, 1990	R. Henderson, Lansford, Canseco
3	Kansas City	Α	June 16, 2000	Chavez, Tejada, Hernandez
3	Kansas City	Н	June 23, 2000	Velarde, Ja. Giambi, Grieve
3	Texas	Н	April 15, 2006	Chavez, Thomas, Bradley

CONSECUTIVE HOME RUNS - OPPONENTS

No.	Opponent	H/A	Date	Hitters
4	Minnesota	Н	May 2, 1964	Oliva, Allison, Hall, Killebrew
3	New York	Н	Sept. 10, 1925	Meusel, Ruth, Gehrig
3	Cleveland	Н	June 25, 1939	Chapman, Trosky, Heath
3	Boston	Н	Sept. 24, 1940	Williams, Foxx, Cronin
3	Boston	Α	Apr., 19, 1948	Spence, Stephens, Doerr
3	Los Angeles	Н	Aug. 28, 1962	Thomas, Wagner, Rogers
3	Baltimore	Α	Sept. 10, 1965	Robinson, Blefary, Adair
3	Minnesota	Н	June 9, 1966	Oliva, Mincher, Killebrew
3	New York	Α	Aug. 10, 1969	Murcer, Munson, Michael
3	Cleveland	Α	Aug. 22, 1970	Sims, Nettles, Leon
3	Baltimore	Α	May 8, 1979	Murray, May, Roenicke
3	Milwaukee	Н	June 5, 1982	Young, Cooper, Oglivie
3	Seattle	Α	Aug. 2, 1983	S. Henderson, D. Henderson, Ramos
3	Toronto	Α	Apr. 26, 1984	Upshaw, Bell, Barfield
3	Kansas City	Α	Aug. 28, 1986	Brett, White, Quirk
3	Seattle	Α	Sept. 21, 1996	Rodriguez, Griffey, Martinez
3	Los Angeles	Н	Sept. 18, 2008	Morales, Napoli, Wood

HOME RUN IN FIRST GAME WITH THE OAKLAND A'S

Player	Opponent (Date)
*Joe Keough	. at New York (Aug. 7, 1968) (G1)
Don Mincher	at Kansas City (April 7, 1970)
*Don Baylor	at California (April 9, 1976)
Earl Williams	Minnesota (April 9, 1977)
Mike Heath	Kansas City (June 19, 1979)
*Terry Steinbach	at Cleveland (Sept. 12, 1986)
*Dave Henderson	Seattle (April 4, 1988)
Scott Brosius	Seattle (Aug. 7, 1991)
*Tilson Brito	. Milwaukee (Aug. 10, 1997) (G2)

Player	Opponent (Date)
*Ed Sprague, Jr	
Tom Wilson	Chicago-AL (May 19, 2001)
David Justice	Texas (April 1, 2002)
*Erubiel Durazo	Seattle (April 1, 2003)
*Jay Payton	Texas (July 15, 2005)
*Frank Thomas	New York (April 3, 2006)
Jack Cust	at Tampa Bay (May 6, 2007)
*Adam Rosales	at Los Angeles-AL (April 11, 2010)

*indicates players who homered in their first at bat.

MOST HOME RUNS VS. OAKLAND A'S

HR	Player	Date
3	Jim Rice, BOS	Aug. 29, 1977
3	Larry Herndon, DET	May 18, 1982
3	Gorman Thomas, SEA	April 11, 1985
3	Danny Tartabull, KC	July 6, 1991
3	Jack Clark, BOS	July 31, 1991

HR	Player	Date
3	Manny Ramirez, CLE	Aug. 25, 1999
3	Juan Gonzalez, TEX	Sept. 24, 1999
3	John Buck, TOR	April 29, 2010
3	Miguel Cabrera, DET	May 28, 2010

MILESTONE HOME RUNS						
Franchise		Oakland				
1	Lave Cross	1	Reggie Jackson			
1,000	Mickey Cochrane May 15, 1927	1,000	Claudell Washington May 6, 1975			
2,000	Jimmie Foxx	2,000	Rickey Henderson June 5, 1983			
3,000	Sam Chapman Sept. 30, 1949	3,000	Dave Parker Aug. 13, 1989			
4,000	Hector Lopez Aug. 17, 1958	4,000	Jason Giambi			
5,000	Jim Nash	5,000	Jason Giambi Sept. 24, 2000			
6,000	Gene Tenace	6,000	Bobby Crosby			
7,000	Carney LansfordJuly 3, 1983		•			
8,000	Jose Canseco Sept. 2, 1989					
9,000	Mark McGwire					
10,000	Miguel Tejada					
11,000	Bobby Kielty June 15, 2006					

Athletics Home Run History, continued

COLISEUM HOME RUNS

Since its opening in 1968 a total of 6,071 Major League home runs have been hit in the Coliseum during the regular season, an average of 141.2 per year.

COLISEUM CAREER HOME RUN LEADERS

Player	No.
Mark McGwire	166
Reggie Jackson	146*
Jose Canseco	122*
Eric Chavez	.115
Jason Giambi	115*
Sal Bando	. 90
Miguel Tejada	. 83
Rickey Henderson	.82*
Dwayne Murphy	. 67
Matt Stairs	.67*
* I I Proper hit well a many Athletic (in alread in in all ideas)	,

^{*} Home Runs hit while non-Athletic (included in individual total): Canseco (8), Giambi (6), Henderson (3), Jackson (13), Stairs (3)

NON-A'S COLISEUM CAREER HOME RUN LEADERS

<u>Player</u> N	lo.
Alex Rodriguez	21
Rafael Palmeiro	20
Jay Buhner	18
Carlton Fisk	18
Brian Downing	17
Juan Gonzalez	17
Vladimir Guerrero	16
Cal Ripken	16
Danny Tartabull1	6*
Mark Teixeira	
Frank Thomas1	6*
Greg Vaughn	16

^{*} Does not include home runs hit while a member of the Athletics: Tartabull (1), Thomas (27).

OAKLAND ATHLETICS STEALS OF HOME

1968	Sal Bando vs. Detroit, May 26	1984	Carney Lansford vs. Kansas City, June 18
	Danny Cater vs. Chicago, September 24	1985	Rob Picciolo at Boston, May 11
	Danny Cater vs. Minnesota, September 28		Mike Davis at Chicago, June 20
1969	Danny Cater vs. Seattle, May 4		Donnie Hill vs. Cleveland, June 21
1974	Angel Mangual vs. Detroit, May 27		Mike Gallego at Chicago, September 21
1976	Claudell Washington vs. Minnesota, September 15	1986	Alfredo Griffin at Seattle, April 18
1978	Taylor Duncan vs. Kansas City, July 2 (Game 1)	1300	Carney Lansford at Milwaukee, May 1
	3, 3 ()		, ,
1979	Wayne Gross at Seattle, April 11	400-	Dwayne Murphy at Milwaukee, July 6
1980	Rickey Henderson vs. California, April 20	1987	Reggie Jackson at Seattle, April 18
	Wayne Gross vs. Detroit, May 3	1989	Mike Gallego vs. California, April 22
	Dwayne Murphy vs. Detroit, May 3	1991	Jose Canseco at Minnesota, April 23
	Dwayne Murphy vs. Kansas City, May 28		Mike Gallego at Seattle, August 15
	Wayne Gross vs. Kansas City, May 28		Scott Brosius at Kansas City, October 2
	Jeff Cox at Chicago, July 4	1992	Mike Bordick vs. Kansas City, April 6
	Rickey Henderson vs. Cleveland, July 19		Carney Lansford vs. Detroit, July 19
1981	Dave McKay vs. Toronto, September 30	1997	Jose Canseco at Texas, May 22
1982	Davey Lopes at Seattle, April 17	1998	Miguel Tejada vs. Tampa Bay, September 6
	Dave McKay vs. Cleveland, May 8	2000	Jason Giambi at Los Angeles (NL), June 11
	Rickey Henderson at Chicago, June 8		Eric Chavez at Toronto, September 1
	Rickey Henderson at California, July 26	2006	Jay Payton at Baltimore, July 17
	Jeff Burroughs vs. Boston, August 20	2008	Bobby Crosby at Texas, May 11
1983	Bill Almon vs. Milwaukee, May 24		Carlos Gonzalez vs. Florida, June 22
	Mike Heath at Chicago, September 7		,
	Mike Davis vs. Toronto, September 25		

NINTH INNING COMEBACKS

Only once in Oakland history have the A's trailed by four or more runs heading into their last at bat and come back to win the game. On September 7, 2005, the A's trailed Seattle, 7-3, going into the bottom of the ninth at the Coliseum, but rallied for five runs in the inning for a 8-7 victory. The A's won the game when Eddie Guardado walked Nick Swisher with the bases loaded, scoring Jay Payton with the winning run. Prior to this contest, the last time the A's rallied from a deficit of four or more runs in their last at bat to win a game was on July 4, 1957 in the first game of a doubleheader against the Chicago White Sox. The A's trailed 4-0 heading into their last at bat, only to rally for five runs to pull out a 5-4 victory. Gus Zernial's single to left off Dixie Howell scored Hector Lopez and Joe DeMaestri with the tying and winning runs.

ATHLETICS LOW-HIT GAMES

ATHLETICS NO-HITTERS (11 NINE INNINGS; 3 LESS THAN 9)

Date	Pitchers	Opponent	Score
July 22, 1905	Weldon Henley	at St. Louis (1st game)	6-0
Aug. 15, 1905	Rube Waddell	vs. St. Louis*	2-0
Aug. 29, 1906	Jimmy Dygert & Rube Waddell	vs. Chicago*	4-3
Oct. 5, 1907	Rube Vickers	at Washington (2nd game, Perfect Game)	* 4-0
May 12, 1910	Chief Bender	vs. Cleveland	4-0
Aug. 26, 1916	Joe Bush	vs. Cleveland	5-0
Sept. 9, 1945	Dick Fowler	vs. St. Louis (2nd game)	1-0
Sept. 3, 1947	Bill McCahan	vs. Washington	3-0
May 8, 1968	Jim Hunter	vs. Minnesota (Perfect Game)	4-0
Sept. 21, 1970	Vida Blue	vs. Minnesota	6-0
Sept. 28, 1975	Vida Blue, Glenn Abbott, Paul Lindblad, Rollie Fingers	vs. California	5-0
Sept. 29, 1983	Mike Warren	vs. Chicago	3-0
June 29, 1990	Dave Stewart	at Toronto	5-0
May 9, 2010 *5 innings	Dallas Braden	vs. Tampa Bay (Perfect Game)	4-0

NO-HITTERS AGAINST ATHLETICS (14)

Date	Pitchers	Opponent	Score
May 5, 1904	Cy Young	at Boston (Perfect Game)	0-3
Sept. 20, 1908	Frank Smith	at Chicago	0-1
Sept. 4, 1923	Sam Jones	vs. New York	0-2
Sept. 7, 1923	Howard Ehmke	vs. Boston	0-4
July 10, 1947	Don Black	at Cleveland (1st game)	0-3
May 6, 1953	Bobo Holloman	at St. Louis	0-6
Aug. 26, 1962	Jack Kralick	at Minnesota	0-1
Aug. 13, 1969	Jim Palmer	at Baltimore	0-8
July 3, 1970	Clyde Wright	at California	0-4
July 30, 1973	Jim Bibby	vs. Texas	0-6
July 19, 1974	Dick Bosman	at Cleveland	0-4
July 28, 1976	John Odom & Francisco Barrios	vs. Chicago	1-2
June 11, 1990	Nolan Ryan	vs. Texas	0-5
July 13, 1991	Bob Milacki, Mike Flanagan, Mark Williamson & Gregg Olson	vs. Baltimore	0-2

OAKLAND ATHLETICS ONE-HITTERS (30)

Date	Pitchers	Broken Up By	Inn.	Opponent	H/A	Score
June 7, 1968	John Odom	Dave Johnson	9 (2 outs)	Baltimore	Α	6-1
Aug. 10, 1968	John Odom, Diego Segui, Jack Aker	Frank Howard	1	Washington	Α	4-1
May 24, 1970	Chuck Dobson	Gail Hopkins	1	Chicago	Α	5-1
Sept. 11, 1970	Vida Blue	Pat Kelly	8	Kansas City	Α	3-0
July 16, 1971	Vida Blue	Tony Taylor	4	Detroit	Н	4-0
May 31, 1973	Ken Holtzman, Rollie Fingers	Matty Alou	7	New York	Α	6-0
June 8, 1975	Ken Holtzman	Tom Veryzer	9 (2 outs)	Detroit	Н	4-0
June 10, 1975	Jim Perry	Al Bumbry	6	Baltimore	Н	4-0
Aug. 28, 1976	Vida Blue	Mickey Stanley	9 (1 out)	Detroit	Н	5-2
May 9, 1979	Mike Norris	Gary Roenicke	7	Baltimore	Α	4-2
July 5, 1979	Rick Langford	Brian Downing	5	California	Α	3-0
June 23, 1984	Tim Conroy, Bill Caudill	Alan Bannister	5	Texas	Н	5-1
Oct. 5, 1986	Curt Young	Kevin Seitzer	7	Kansas City	Н	6-0
June 9, 1987	Curt Young	Kenny Williams	8	Chicago	Н	8-3
Aug. 4, 1988	Dave Stewart	Jay Buhner	3	Seattle	Н	2-0
May 26, 1989	Todd Burns, Rick Honeycutt, Eric Plunk	Rickey Henderson	4	New York	Α	4-0
Apr. 14, 1992	Ron Darling, Rick Honeycutt	Keith Miller	8	Kansas City	Α	1-3
June 23, 1994	Bobby Witt	Greg Gagne	6	Kansas City	Н	4-0
May 27, 1995	Steve Ontiveros	Luis Polonia	6	New York	Н	3-0
Aug. 28, 2000	Tim Hudson	Frank Thomas	4	Chicago	Н	3-0
July 6, 2001	Mark Mulder	Danny Bautista	8	Arizona	Α	3-0
July 19, 2002	Cory Lidle	Juan Gonzalez	8	Texas	Н	10-0

Athletics Low-Hit Games, continued

Date	Pitchers	Broken Up By	Inn.	Opponent	H/A	Score
August 4, 2002	Cory Lidle, Ricardo Rincon, Chad Bradford, Billy Koch	Wendell Magee	6	Detroit	Н	4-0
August 21, 2002	Cory Lidle	Ellis Burks	1	Cleveland	Α	6-0
June 26, 2005	Rich Harden, Ron Flores, Kiko Calero	Deivi Cruz	5	San Francisco	Н	16-0
April 8, 2006	Barry Zito, Kiko Calero, Joe Kennedy, Huston Street	Richie Sexson	2	Seattle	Α	3-0
June 30, 2007	Chad Gaudin, Rich Harden	Johnny Damon	6	New York (AL)	Α	7-0
May 24, 2008	Justin Duchscherer, Huston Street	David Ortiz	7	Boston	Н	3-0
Sept. 16, 2009	Trevor Cahill, Michael Wuertz, Andrew Bailey	Marlon Byrd	2	Texas	Α	4-0
Sept. 23, 2010	Dallas Braden, Brad Ziegler	Nelson Cruz	1	Texas	Н	5-0

MOST RECENT ONE-HITTERS AGAINST ATHLETICS (24 TOTAL)

Date	Pitchers	Opponent	H/A	Score
Sept. 2, 2010	CC Sabathia, Jonathan Albaladejo	New York	Α	0-5
Aug. 16, 2010	Shaun Marcum	Toronto	Н	1-3
June 7, 2007	Curt Schilling	Boston	Н	0-1
July 7, 2006	John Lackey	Los Angeles	Н	0-3
June 20, 2006	Jason Jennings, Tom Martin, Brian Fuentes	Colorado	Α	0-6
May 21, 2006	Matt Cain	San Francisco	Н	0-6
May 2, 1998	Roger Clemens, Paul Quantrill	Toronto	Н	0-7
Sept. 2, 1996	David Cone, Mariano Rivera	New York	Н	0-5
June 15, 1995	Mark Gubicza	Kansas City	Н	0-7
June 21, 1994	Kevin Appier, Mike Magnante, Stan Belinda, Rusty Meacham	Kansas City	Н	0-2

OAKLAND ATHLETICS STREAKS

CONSECUTIVE WINS

Overall

- 20 August 13-September 4, 2002
- 14 April 23-May 9, 1988
- 11 April 9-19, 1981
- August 2-12, 2001
- September 8-18, 1992
- 10 August 23-September 2, 2002
- 10 June 8-18, 2006 9
- August 11-20, 1973
- 9 August 7-15, 1976
- 9 June 13-23, 2000
- September 2-18, 2001
- October 2, 2001-April 3, 2002

Home

- 20* August 25, 2001-April 3, 2002
- 12 August 13-September 14, 2002
- 10 April 11-May 3, 1991
- 10 August 11-September 1, 2006
- 9 August 19-September 19, 1970
- 9 August 7-15, 1976
- 9 Sept. 26, 1977-April 14, 1978
- 9 September 6-29, 1992
- 9 May 2-28, 1999
- June 18-July 1, 2005 *streak includes final 17 games of

2001 and first three games of 2002

Road

- 12 July 31-August 15, 1971
- 11 April 9-26, 1981
- 10 August 19-28, 2002 9 April 23-May 3, 1988
- 9 Sept. 24, 1989-April 26, 1990
- 8 May 31-June 20, 1971
- 8 June 3-10, 1972
- 8 April 13-26, 1990
- 8 August 16-31, 2001
- 8 June 16-24, 2002
- 8 July 19-August 2, 2005

CONSECUTIVE LOSSES

Overall

- 14 July 29-August 12, 1977
- 12 April 19-30, 1994
- 12* Sept. 22, 1995-April 4, 1996
- 11 June 8-18, 1978
- 10 July 28-August 7, 2008
- August 20-29, 1978
- August 18-27, 1984
- June 4-13, 1986
- August 21-28, 1993
- July 21-29, 1998
- July 6-17, 2007

*streak includes final nine games of 1995 and first three games of 1996

Home

- 12 July 29-August 21, 1977
- 11 Sept. 19, 1978-April 15, 1979 June 4-20, 1982
- 8 June 23-July 9, 1979
- 8 May 3-22, 1994
- April 8-May 1, 2001
- August 20-September 6, 1978 7
- 7 June 2-9, 1979
- 7 September 11-27, 1987
- 7 August 30-September 17, 1993

Road

- 15 May 24-June 23, 1986
- 13 May 31-June 30, 1979
- 12* September 5, 1995-April 9, 1996
- 11 May 21-June 9, 2005
- 10 May 14-30, 1981
- 10 April 19-May 6, 1994
- 9 May 2-23, 1976
- 9 July 23-August 12, 1977
- August 11-29, 1978 9
- 9 May 10-26, 1979
- 9 July 30, 1994-April 28, 1995
- June 29-July 26, 1995

*streak includes final 11 games of 1995 and first game of 1996

CAREER GAMES PLAYED LEADERS

FRANCHISE LEADERS

Catcher	Second Base	Shortstop	Designated Hitter
Mickey Cochrane 1148	Dick Green 1158	Bert Campaneris 1702	Dave Kingman 428
Cy Perkins 1095	Max Bishop 1139	Chick Galloway 971	Mitchell Page 355
Terry Steinbach 1050	Eddie Collins 996	Miguel Tejada 935	Jack Cust 303
Frankie Hayes 959	Mark Ellis 962	Eddie Joost 907	Erubiel Durazo 292
Ossee Schreckengost 597	Danny Murphy 810	Joe DeMaestri 890	Harold Baines 271
Ramon Hernandez 591	Pete Suder 805	Jack Barry 877	Billy Williams 251
Mike Heath 537	Jimmy Dykes 676	Mike Bordick715	Geronimo Berroa 234
Mike Powers 518	Jerry Lumpe 653	Monte Cross 711	Dave Parker 201
Joe Astroth 511	Tony Phillips 529	Bobby Crosby 582	Jose Canseco 196
Dave Duncan 477	Mike Gallego 452	Eric McNair528	Frank Thomas 188
First Base	Third Base	Outfield	Pitcher
Harry Davis 1390	Sal Bando1446	Rickey Henderson 1592	Dennis Eckersley 525
Mark McGwire 1251	Eric Chavez 1233	Bob Johnson 1399	Eddie Plank 524
Jimmie Foxx 1020	Carney Lansford 1096	Al Simmons 1256	Rollie Fingers 502
Stuffy McInnis956	Frank Baker 896	Bing Miller 1230	Eddie Rommel 500
Dick Siebert 940	Jimmy Dykes 791	Sam Chapman 1230	Paul Lindblad 479
Ferris Fain 830	Wayne Gross 719	Reggie Jackson 1196	Rube Walberg 412
Jason Giambi 728	Ed Charles 695	Dwayne Murphy 1177	Lefty Grove 402
Joe Hauser 539	Lave Cross 675	Elmer Valo 1168	Rick Honeycutt 387
Norm Siebern 471	Sammy Hale 641	Topsy Hartsel 1110	Chief Bender 385
Scott Hatteberg 420	Hank Majeski 583	Rube Oldring 1061	Jim Hunter 363
OAKLAND LEADERS			

OAKLAND LEADERS

Catcher Terry Steinbach 1050 Ramon Hernandez 591 Mike Heath 537 Kurt Suzuki 465 Gene Tenace 446 Jeff Newman 438 Dave Duncan 423 Jason Kendall 368 Jim Essian 316 Ray Fosse 291	Mark Ellis. 962 Dick Green 721 Tony Phillips 529 Mike Gallego 452 Brent Gates 397 Phil Garner 322 Scott Spiezio 300 Mike Edwards 269 Ted Kubiak 266 Davey Lopes 265	Shortstop Bert Campaneris 1272 Miguel Tejada 935 Mike Bordick 715 Bobby Crosby 582 Walt Weiss 522 Alfredo Griffin 461 Rob Picciolo 434 Mario Guerrero 311 Mike Gallego 282 Tony Phillips 269	Designated Hitter Dave Kingman 428 Mitchell Page 355 Jack Cust 303 Erubiel Durazo 292 Harold Baines 271 Billy Williams 251 Geronimo Berroa 234 Dave Parker 201 Jose Canseco 196 Frank Thomas 188
First Base Mark McGwire 1251 Jason Giambi 728 Scott Hatteberg 420 Bruce Bochte 387 Gene Tenace 385 Daric Barton 360 Dave Revering 337 Dan Johnson 283 Danny Cater 253 Mike Epstein 233	Third Base Sal Bando	Outfield Rickey Henderson 1592 Dwayne Murphy 1177 Reggie Jackson 1162 Jose Canseco 851 Joe Rudi 846 Mike Davis 695 Tony Armas 679 Dave Henderson 636 Bill North 627 Terrence Long 598	Pitcher Dennis Eckersley 525 Rollie Fingers 502 Paul Lindblad 391 Rick Honeycutt 387 Buddy Groom 301 Gene Nelson 281 Bill Taylor 281 Vida Blue 273 Jim Hunter 266 Mike Mohler 262

OAKLAND A'S CONSECUTIVE GAMES PLAYED

- Miguel Tejada (June 2, 2000 to September 28, 2003) 594 456 Terrence Long (July 13, 2000 to June 4, 2003)
- 347 Alfredo Griffin (April 9, 1985-April 30, 1987)
- 203 Danny Cater (July 7, 1968-August 24, 1969)
 - Sal Bando (August 27, 1968-April 14, 1970)
- 198 Tony Armas (July 11, 1980-April 16, 1982)
- 176 Sal Bando (June 13, 1970-June 27, 1971)
- 169 Sal Bando (April 6, 1973-April 14, 1974)
- 169 Gene Tenace (May 25, 1973-May 31, 1974)
 - Rickey Henderson (May 12, 1981-July 16, 1982)

HIGH SCORING GAMES IN OAKLAND HISTORY

ATHLETICS

Score	Opponent	Date
23-2	Texas), 2000
21-7	at Boston June 14	1, 1969
21-3	at Kansas City June 18	3, 2000
19-3	at Milwaukee May 15	5, 1985
19-5	at New York Aug. 29	9, 1989
19-5	Texas	9, 1991
18-2	at California June 27	7, 1996
17-2	at Texas May 10), 1973
17-3	at Toronto May 6	5, 1986
17-3	at Tampa Bay Sept. 15	5, 2000
17-4	at ClevelandAug. 2	2, 2001
17-2	at TorontoAug. 24	1, 2003
17-8	CincinnatiJune 9	9, 2004
17-3	at Kansas City May 10), 2007

OPPONENTS

Score	Opponent	Date
20-11	at Minnesota	1980
20-6	Cleveland	1991
20-4	at Detroit	1993
18-11	at TorontoJuly 29,	1995
18-5	Baltimore Aug. 15,	1996
18-2	New York Aug. 26,	1997
18-2	San Francisco June 4,	2000
18-3	at Colorado July 18,	2000
17-6	at California July 4,	1979
17-1	at Chicago Oct. 3,	1987
17-6	at Chicago Sept. 23,	1992
17-13	at New York	1998
17-16	at Texas May 5,	2000

LONGEST GAMES IN OAKLAND HISTORY

Innings	Opponent	Date	Score
21	at Washington	June 4, 1971	W, 5-3
20	California	July 9, 1971	W, 1-0
19	Chicago	Aug. 10-11, 1972	W, 5-3
18	Baltimore	Aug. 24, 1969	W, 9-8
18	Minnesota	Sept. 6, 1969	L, 6-8
18	at Minnesota	August 8, 2004	W, 6-5
17	Milwaukee	May 23, 1983	W, 5-4
17	Los Angeles (NL)	June 17, 2006	W, 5-4

Innings	Opponent	Date	Score
16	California	Apr. 8, 1982	L, 6-8
16	Seattle (1)	Apr. 11, 1982	L, 3-6
16	Minnesota	Apr. 20, 1982	W, 4-3
16	Chicago	June 10, 1983	W, 2-1
16	at Toronto	July 3, 1988	W, 9-8
16	at Cleveland	July 4, 1988	W, 4-2
16	at New York	August 9, 2002	W, 3-2

GAME TIMES

LONGEST GAMES IN OAKLAND HISTORY

Time	Opponent	W-L	Date
6:00	at New York (16)	W, 3-2	Aug. 9, 2002
5:31	Chicago (19) *	W, 5-3	Aug. 10, 1972
5:31	California (16)	L, 8-6	Apr. 8, 1982
5:19	at Washington (21)	W, 5-3	June 4, 1971
5:19	Texas (15)	L, 4-16	July 3, 1983
5:18	Seattle (1) (16)	L, 6-3	Apr. 11, 1982

Time	Opponent	W-L	Date
5:17	Minnesota (18)	L, 8-6	Sept. 6, 1969
5:17	Milwaukee (17)	W, 5-4	May 23, 1983
5:11	at Milwaukee (2) (13) L, 7-6	Aug. 24, 1993
5:09	at Texas (15)	W, 13-12	July 1, 1979

^{*} Suspended game; completed on August 11, 1972.

LONGEST 9-INNING GAMES IN OAKLAND HISTORY

Time	Opponent	W-L	Date	Time
4:15	at Tampa Bay	W, 13-9	May 31, 2002	4:00
4:09	Detroit	W, 12-7	Apr. 7, 1993	3:59
4:08	at Texas	L, 9-12	September 9, 2007	3:59
4:06	at New York	L, 17-13	Apr. 10, 1998	3:59
4:01	at Texas	L, 17-16	May 5, 2000	3:59

Time	Opponent	W-L	Date
4:00	Minnesota	L, 12-11	May 26, 1993
3:59	at Milwaukee	W, 10-8	May 12, 1987
3:59	at California	L, 9-6	Sept. 29, 1995
3:59	Texas	W, 9-6	Apr. 3, 2002
3.59	Pittsburgh	W 12-11	June 12 2004

QUICKEST 9-INNING GAMES IN OAKLAND HISTORY

Time	Opponent	W-L	Date	Time	Opponent	W-L	Date
1:35	Kansas City	W, 2-1	Sept. 28, 1971	1:43	Cleveland	W, 3-1	May 3, 1974
1:37	New York	L, 3-0	May 10, 1975	1:43	at Texas (1)	W, 1-0	Sept. 15, 1978
1:39	Texas	W, 4-1	May 22, 1973	1:43	at Minnesota	L, 1-0	Aug. 12, 1979
1:39	Boston	W, 3-2	Aug. 8, 1975	1:44	Detroit	W, 4-0	June 8, 1975
1:42	at New York	W, 6-0	May 31, 1973	1:44	Texas	W, 1-0	July 30, 1975
Motor	Note: The lest time the A's played a game in under 1:50 was an July 9, 2009 vs. Scattle in Oakland (1:40)						

Note: The last time the A's played a game in under 1:50 was on July 8, 2008 vs. Seattle in Oakland (1:49).

HOMESTANDS AND ROAD TRIPS

BEST HOMESTANDS

W-L	Year	Dates	Opponents
7-0	1992	Sept. 10-16	Seattle 4, Minnesota 3
7-0	2001	Sept. 3-10	Baltimore 3, Tampa Bay 3, Texas 1
7-0	2004	Aug. 23-29	Baltimore 4, Tampa Bay 3
6-0	1970	Sept. 1-6	Chicago 3, Kansas City 3
6-0	2001	May 15-20	New York 3, Chicago 3
6-0	2001	Aug. 7-12	Boston 3, New York 3
6-0	2001	Sept. 21-27	Seattle 3, Anaheim 3
6-0	2003	Aug. 26-31	Baltimore 3, Tampa Bay 3
6-0	2006	June 13-18	Seattle 3, Los Angeles (NL) 3
11-1	2004	June 1-13	Chicago 2, Toronto 4, Cincinnati 3, Pittsburgh 3
9-1	1976	Aug. 6-15	California 4, Milwaukee 3, Boston 3

WORST HOMESTANDS

W-L	Year	Dates	Opponents
1-9	1979	July 6-15	New York 4, Baltimore 3,
			Boston 3
1-8	1982	June 15-23	Chicago 3, Toronto 3,
			Kansas City 3
1-8	1993	Aug. 27-Sept. 5	Detroit 3, Toronto 3,
			Baltimore 3
1-8	2001	April 6-15	Anaheim 3, Seattle 3, Texas
			3
1-7	1978	Aug. 15-23	New York 2, Boston 3,
			Baltimore 3
1-6	1994	April 27-May 4	Boston 2, New York 3,
			Baltimore 2
2-10	1977	July 26-Aug. 7	California 3, New York 3,
			Baltimore 2, Boston 4
1-5*	2008	July 25-30	Texas, Kansas City

^{*}eight times total; homestand listed is most recent

BEST ROAD TRIPS

W-L	Year	Dates	Opponents
10-0	2002	Aug. 19-28	Cleveland 4, Detroit 3,
			Kansas City 3
8-0	1981	April 9-16	Minnesota 4, California 4
10-1	1971	April 12-22	Milwaukee 2, Minnesota 2,
			Chicago 4, California 3
10-1	1988	April 21-May 3	Chicago 4, Toronto 3,
			Cleveland 2, Detroit 2
8-1	1990	Sept. 3-12	Boston 3, New York 3,
			Seattle 3
6-1	1969	July 15-20	Seattle 3, California 4
6-1	1998	April 24-30	Baltimore 3, Tampa Bay 2,
			Cleveland 2
6-1	2001	July 31-Aug. 6	Cleveland 3, Detroit 4
6-1	2005	July 18-24	Los Angeles 3, Texas 4
6-1	2005	August 1-7	Minnesota 4, Kansas City 3
6-1	2006	April 24-May 2	Texas 3, Kansas City 2,
			Los Angeles 2

WORST ROAD TRIPS

W-L	Year	Dates	Opponents
0-9	1995	Sept. 22-Oct. 1	Seattle 3, Texas 2, California 4
0-8	1976	May 17-23	Minnesota 2, Kansas City 2, Chicago 4
0-8	1994	April 19-26	Boston 3, New York 3, Baltimore 2
0-7	1979	June 11-17	Detroit 2, Cleveland 2, Toronto 3
0-7	1986	June 5-11	Chicago 4, Cleveland 3
0-7	1998	July 21-27	Baltimore 3, Tampa Bay 4
0-6	1995	July 14-18	Cleveland 4, Milwaukee 2
0-6	1998	April 10-15	New York 3, Boston 3
0-6	1999	May 18-23	Kansas City 3, Minnesota 3
1-9	1981	May 12-21	New York 3, Milwaukee 3, Baltimore 2, Boston 2
1-9	2008	August 1-10	Boston, Toronto, Detroit

All Homestand and Road Trip records based on a minimum of six games.

OAKLAND ATHLETICS DOUBLEHEADERS					
	Home	Road	Totals		
Team	W-L-S	W-L-S	W-L-S	Last Doubleheader	Result
Baltimore	5-1-0	3-3-6	8-4-6	September 23, 1999 at Baltimore	W, 9-6; L, 4-12
Boston	1-1-2	0-1-1	1-2-3	August 20, 1997 at Oakland	L, 5-7; L, 4-5 (13)
Chicago	6-6-4	5-6-5	11-12-9	June 12, 1983 at Oakland	L, 10-12 (11); L, 1-8
Cleveland	2-0-5	4-5-6	6-5-11	September 14, 1996 at Cleveland	L, 2-9; L, 8-9
Detroit	3-0-3	1-1-5	4-1-8	August 22, 1998 at Oakland	W, 7-2; W, 7-1
Kansas City	4-1-7	3-5-4	7-6-11	September 4, 2008 at Kansas City	L, 4-5 (10); L, 6-9
Los Angeles (AL)	4-0-6	1-1-2	5-1-8	July 30, 1983 at California	W, 13-8; W, 2-1 (12)
Milwaukee	2-0-4	3-1-4	5-1-8	August 10, 1997 at Oakland	W, 4-3; L, 5-9
Minnesota	4-4-3	3-10-10	7-14-13	May 26, 2001 at Minnesota	W, 5-4 (10); L, 6-7 (10)
New York	0-3-1	2-0-7	2-3-8	August 4, 1998 at Oakland	L, 4-10; L, 5-10
Philadelphia	0-0-0	0-1-0	0-1-0	June 8, 2003 at Philadelphia	L, 1-7; L, 3-8
Seattle	2-0-4	0-0-0	2-0-4	August 3, 1984 at Oakland	W, 5-3; W, 11-7
Texas	2-3-9	2-3-5	4-6-14	May 29, 2009 at Texas	L, 3-6; L, 2-5
Toronto	1-0-2	1-1-1	2-1-3	July 8, 1995 at Oakland	L, 6-9; W, 6-3
Totals	36-19-50	28-38-56	64-57-106		

BIGGEST COMEBACKS AND BLOWN LEADS

BIGGEST COME-FROM-BEHIND VICTORIES IN OAKLAND HISTORY

Deficit	Score	lnn.	Opponent	Date	Final Score
10	2-12	В3	Minnesota	July 20, 2009	14-13
8	0-8	B2	Kansas City	June 18, 1993	10-9
8	0-8	T3	at Toronto	August 21, 2006	12-10
7	1-8	T6	at Chicago	May 22, 1970	9-8
7	0-7	B5	Minnesota	Sept. 28, 1972	8-7
7	0-7	T3	at California	July 30, 1983 (1)	13-8
7	1-8	T6	at Chicago	May 21, 1993	12-11
7	0-7	B3	Boston	May 3, 1999	12-11 (10)
7	1-8	B3	Baltimore	June 19, 2000	13-12 (10)
7	0-7	B5	Detroit	Sept. 2, 2007	8-7 (10)
7	2-9	T5	at Los Angeles (AL)	Sept. 26, 2009	15-10

Notes: The all-time Athletics franchise record for biggest come-from-behind victory is also the Major League record, set by the Philadelphia A's on June 15, 1925 against Cleveland...the A's trailed by 12 runs in that game but scored 13 runs in the bottom of the eighth inning to win, 17-15....twice in Oakland history the A's have erased leads of eight or more runs, only to eventually lose the game...in the second game of a doubleheader at Toronto on Sept. 15, 1982, the A's trailed the Blue Jays 11-2 after six innings, but came back to tie the game at 11 before the Blue Jays scored one run in the bottom of the ninth for the 12-11 victory...on April 14, 2001, the A's trailed the Texas Rangers, 8-0 heading into the bottom of the fourth inning and tied the game at eight before the Rangers scored one in the top of the ninth for the 9-8 victory.

LARGEST LEADS SURRENDERED IN OAKLAND LOSSES

Lead	Score	lnn.	Opponent	Date	Final Score
8	15-7	B7	at Texas	May 5, 2000	16-17
7	7-0	T5	Kansas City	Sept. 6, 1978	8-11 (12)
7	7-0	B6	at Texas	May 25, 2006	7-8
6*	6-0	B2	at Detroit	May 17, 2009	7-11

^{*12} times total; game listed is most recent

Notes: The A's blew an 11-0 lead to Kansas City on Sept. 4, 2002, but won the game 12-11 on a pinch hit, game-ending home run by Scott Hatteberg in the bottom of the ninth inning...the win gave the A's their American League-record 20th consecutive victory... three other times in Oakland history the A's have blown seven run leads only to win the game...the last time was on April 24, 1997 vs. Minnesota, when the A's led 8-1 after four innings and fell behind 11-8 before tying the game in the bottom of the ninth...the A's eventually won in 11 innings, 12-11.

OAKLAND A'S AT THE ALL-STAR BREAK

Year	Record	Pos.	GB/GA	Leader	Year	Record	Pos.	GB/GA	Leader
1968	39-43	6	-15.5	Detroit	1990	51-31	1	+1.0	Oakland
1969	53-39	2	-4.0	Minnesota	1991	44-38	5	-2.5	Texas
1970	47-40	3	-9.5	Minnesota	1992	51-36	2	-2.0	Minnesota
1971	56-31	1	+11.5	Oakland	1993	38-46	6	-6.0	Chicago
1972	56-35	1	+6.5	Oakland	1994	39-48	2	-3.0	Texas
1973	56-42	1	+2.5	Oakland	1995	36-35	3	-4.0	California/Texas
1974	55-41	1	+5.0	Oakland	1996	43-45	t3	-8.5	Texas
1975	55-32	1	+8.5	Oakland	1997	37-52	4	-13.0	Seattle
1976	44-41	3	-8.5	Kansas City	1998	41-45	3	-8.0	Anaheim
1977	39-51	6	-15.0	Chicago	1999	43-44	2	-5.0	Texas
1978	43-44	4	-3.5	California	2000	48-38	3	-3.0	Seattle
1979	25-69	7	-30.5	California	2001	44-43	2	-19.0	Seattle
1980	36-45	4	-11.5	Kansas City	2002	50-38	3	-5.0	Seattle
1981	37-23*	1	+1.5	Oakland	2003	54-39	2	-4.0	Seattle
1982	38-50	6	-12.0	California	2004	47-39	2	-2.0	Texas
1983	37-43	5	-8.0	Texas	2005	44-43	3	-7.5	Los Angeles
1984	43-45	4	-3.0	Chicago	2006	45-43	t1	_	Oakland/Texas
1985	46-41	2	-6.0	California	2007	44-44	3	-9	Los Angeles
1986	34-56	7	-15.5	California	2008	51-44	2	-6	Los Angeles
1987	46-41	t2	-2.0	Minnesota	2009	37-49	4	-12	Los Angeles
1988	54-34	1	+5.5	Oakland	2010	43-46	3	-7.5	Texas
1989	52-36	2	-1.5	California	* Strike	Break			

THE LAST TIME IT HAPPENED

OAKLAND PITCHING - TEAM

No-Hitter: vs. Tampa Bay, May 9, 2010 (Braden)

One-Hitter: at Texas, September 23, 2010 (Braden, Ziegler)

Back-to-Back Complete Games: at Chicago, July 31 (Braden) and Aug. 1 (Gonzalez); vs. Kansas City, Aug. 2 (Cahill)

Four Straight Complete Games: April 24-28, 1982 (at California; at California; at Baltimore DH)

Back-to-Back Shutouts: at San Francisco, May 22-23, 2010 (1-0, 3-0)

Back-to-Back Complete Game Shutouts: vs. Tampa Bay, Sept. 9 (Hudson) and Sept. 10 (Zito), 2000

OAKLAND PITCHING - INDIVIDUAL

No-Hitter: Dallas Braden vs. Tampa Bay, May 9, 2010 One-Hitter: Cory Lidle at Cleveland, Aug. 21, 2002 Two-Hitter: Brett Anderson at Boston, July 6, 2009

10 or More Strikeouts: Gio Gonzalez (11) at Chicago (AL), August 1, 2010 12 or More Strikeouts: Dan Haren (12) at Texas, August 27, 2006 13 or More Strikeouts: Todd Stottlemyre (15) vs. Kansas City, June 16, 1995 Four Strikeouts in One Inning: Erik Hiljus at Texas, June 30, 2001 Complete Game, ML Debut: Mike Morgan vs. Baltimore, June 11, 1978 Complete Game Shutout, ML Debut: Mike Norris vs. Chicago, Apr. 10, 1975

Back-to-Back Complete Games: Dallas Braden vs. Tampa Bay, May 9; at Los Angeles (AL), May 14, 2010

Three Straight Complete Games: Mark Mulder vs. Minnesota, May 9; at Kansas City, May 15; vs. Kansas City, May 21, 2004

Back-to-Back Shutouts: Mark Mulder at Arizona, July 6, 2001; vs. Los Angeles, July 12, 2001

More Than 9 Innings Pitched: Todd Stottlemyre (10.0) vs. Kansas City, June 16, 1995

Position Player Pitched: Frank Menechino at Colorado, July 18, 2000

Home Run by Pitcher: John "Blue Moon" Odom, Sept. 4, 1972 vs. California (G1)

OAKLAND HITTING – TEAM

Three Straight Home Runs: vs. Texas, April 15, 2006 (Chavez, Thomas, Bradley)

Three Home Runs, Inning: at Arizona, June 17, 2008 (Crosby, Ellis, Davis)

Four Home Runs, Inning: vs. Chicago (B3), Apr. 27, 2002 (Hatteberg, Long, Pena, Menechino)

Five or More Home Runs, Game: 5, at Minnesota, September 11, 2009 (Barton, Cust, Ellis, Pennington, Suzuki) Six or More Home Runs, Game: 6, at Arizona, June 17, 2008 (Ellis 2, Chavez, Crosby, Davis, Suzuki)

Seven or More Home Runs, Game: 8 at California, June 27, 1996 (Berroa, Brosius 2, Giambi, Herrera, McGwire, Steinbach, Young)

Two Grand Slams, Game: at Seattle, September 10, 2007 (Suzuki and Johnson)

Home Runs by First Two Batters of Game: Terrence Long and Randy Velarde vs. Kansas City, May 16, 2000

10 or More Runs, Inning: at Kansas City, June 18, 2000 (10 in T3) **20 or More Hits, Game:** at Chicago, September 8, 2009 (20)

Back-to-Back Games of 10 or More Runs: at Baltimore, August 28-29, 2005 (10-3; 10-5)

Three Straight Games of 10 or More Runs: at Baltimore, August 27-29, 2005 (12-3; 10-3; 10-5) Four or More Stolen Bases, Game: vs. Boston, September 10, 2010 (4)

Five or More Stolen Bases, Game: at Minnesota, September 12, 2009 (5) Six or More Stolen Bases, Game: at Texas, October 5, 1991 (6) Seven or More Stolen Bases, Game: vs. Seattle, July 29, 1989 (8)

No Strikeouts, Game: at Baltimore, May 27, 2010

OAKLAND HITTING - INDIVIDUAL

Lead-Off Home Run: Adam Kennedy at Boston, July 29, 2009

Inside-the-Park Home Run: Nick Swisher at New York, June 11, 2006

(Note: Mark Kotsay had an ITPHR at Minnesota in Game 2 of the ALDS, October 4, 2006)

Pinch-Hit Home Run: Adam Rosales at San Francisco, June 12, 2010 Pinch Hit Grand Slam: Erubiel Durazo at Cleveland, July 10, 2004

Pinch Hit Game Ending Home Run: Kurt Suzuki vs. Chicago, August 15, 2008

Walk Off Home Run: Mark Ellis vs. Chicago, August 16, 2009
Walk Off Grand Slam: Mark Ellis vs. Los Angeles, June 8, 2008
Inside-the-Park Grand Slam: Jim Essian vs. Toronto, June 10, 1979

Inside-the-Park Walk Off Home Run: Reggie Jackson vs. Boston, August 22, 1971

Two Home Runs, Game: Daric Barton at Seattle, October 1, 2010
Three Home Runs, Game: Erubiel Durazo at Baltimore, August 18, 2004
Back-to-Back Multi-Homer Games: John Jaha at Detroit, June 19-20, 1999

Two Players, Multi-HR, Same Game: Jack Cust and Dan Johnson at Kansas City, May 10, 2007

Two Home Runs, Same Inning: Mark McGwire at Seattle (T5), Sept. 22, 1996
Home Runs From Both Sides of the Plate: Nick Swisher at Texas, September 9, 2007
Home Run First Major League At Bat: Terry Steinbach at Cleveland, Sept. 12, 1986

The Last Time It Happened, continued

Home Run, First Major League Hit: Tom Wilson vs. Chicago, May 19, 2001
Hit First Major League At Bat: Carlos Gonzalez at Texas, May 30, 2008
Five Hits, Game: Adam Kennedy vs. Chicago (AL), August 15, 2009
Two Hits, Same Inning: Rajai Davis vs. Los Angeles (AL), July 10, 2010
Three Steals, Game: Coco Crisp vs. Boston, September 10, 2010
Four Steals, Game: Rickey Henderson at Texas, Oct. 5, 1991
Five Steals, Game: Rickey Henderson vs. Seattle, July 29, 1989
Steal of Home: Carlos Gonzalez vs. Florida, June 22, 2008
Suicide Squeeze: Donnie Murphy vs. Texas, September 14, 2007

Two Strikeouts, Inning: Kurt Suzuki at Detroit, August 10, 2007

Hitless Streak. 20 or more at bats: 33. Chris Carter. August 9-September 20, 2010

OAKLAND FIELDING

Four or More Errors, Game: 4, vs. Seattle, April 5, 2010 Five or More Errors, Game: 5, vs. Seattle, July 6, 2007 Six or More Errors. Game: 7 vs. Cleveland. June 7. 1987

Hitting for the Cycle: Mark Ellis vs. Boston, June 4, 2007

Three Errors by Team, Same Inning: at Cleveland, August 24, 2010 Triple Play: at New York, May 29, 2000 (Randy Velarde unassisted) Turned Four or More DPs, Game: 5 vs. Kansas City, August 2, 2010

OAKLAND MISCELLANEOUS - TEAM

Four-Game Series, Sweep: at Seatlte, September 30-October 3, 2010 Four-Game Series, Swept: at New York, August 30-September 2, 2010

Tie Game: vs. Detroit, May 24, 1968 (2-2)

Three Consecutive Extra Inning Games: vs. Chicago, June 1-2 (12; 10); vs. Toronto, June 3 (11), 2004

Rain Shortened Game: vs. Texas, May 4, 2005 Game Postponed: at Texas, April 29, 2009 Game Cancelled: at Baltimore, September 6, 2008 Played a Game Under 2:00: 1:49, July 8, 2008 vs. Seattle

Doubleheader: at Texas, May 29, 2009

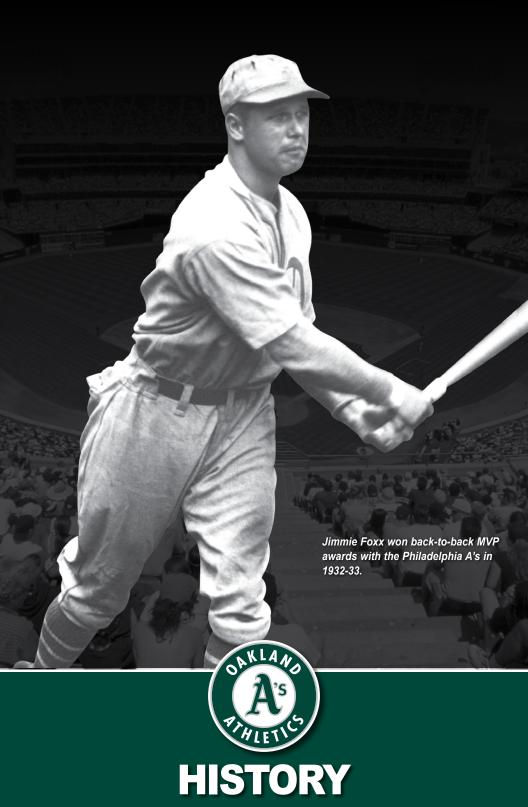
Scheduled Doubleheader: at Minnesota, May 26, 2001

Scheduled Doubleheader, Home: vs. Milwaukee, August 10, 1997 Day-Night Doubleheader: at Baltimore, Sept. 20, 2000

Doubleheader, Sweep: vs. Detroit, Aug. 22, 1998 (7-2, 7-1)
Doubleheader, Swept: at Texas, May 29, 2009 (3-6, 2-5)
Player Ejection: Daric Barton vs. Boston, September 12, 2010
Coach Ejection: Jim Skaalen vs. Los Angeles (AL), June 7, 2010
Manager Ejection: Bob Geren vs. Kansas City, August 3, 2010

OAKLAND A'S MOST RUNS IN THREE CONSECUTIVE GAMES

Scored		Allowed	
44	June 17-19, 2000	45	August 14-16, 1996
42	June 18-20, 2000	39	August 5-7, 1995
41	June 14-16, 1969	38*	July 17-18, 2000
40*	June 7-9, 2004	38*	August 4-6, 1995
40	May 3-6, 2000	38	May 4-7, 1991
39*	June 16-18, 2000	38*	May 3-5, 1991
39*	April 8-10, 1994	37	August 15-16, 1996
38*	June 13-15, 1969	37	August 13-15, 1996
37	May 2-5, 2000	37*	August 20-22, 1984
37	July 24-26, 1999	37	July 1-3, 1983
36	August 23-25, 2003	37	May 7-9, 1982
*indicates	three-game series against same opponent.	*indicates	three-game series against same opponent.



NOTABLE PERFORMANCES & AWARD WINNERS

GENE	RAL		Home Year	Run Champions (22) Name F	HR	1926 Lefty Grove
World	Championshi	ins (9)	1901	Nap Lajoie		1928 Lefty Grove 183
Year	Record	Opponent	1902	Socks Seybold		1929 Lefty Grove 170
1910	102-48	Chicago	1904	Harry Davis		1930 Lefty Grove 209
1911	101-50	New York	1905	Harry Davis		1931 Lefty Grove 175
1913	96-57	New York	1906	Harry Davis		
1929	104-46	Chicago	1907	Harry Davis		BBWAA AWARDS
1930	102-52	St. Louis	1911	Frank Baker		
1972	93-62	Cincinnati	1912	Frank Baker		AL Most Valuable Player
1973	94-68	New York	1913	Frank Baker		Lefty Grove
1974	90-72	Los Angeles	1914	Frank Baker		Jimmie Foxx
1989	99-63	San Francisco	1918	Tilly Walker		Jimmie Foxx
1909	99-03	San Fiancisco	1932	Jimmie Foxx		Bobby Shantz 1952
Amoria	an Loague D	onnante (15)	1933	Jimmie Foxx		Vida Blue
	can League P		1935	Jimmie Foxx		Reggie Jackson 1973
Year	Record	Manager	1951	Gus Zernial		Jose Canseco
1902	83-53	Connie Mack	1973	Reggie Jackson		Rickey Henderson
1905	92-56	Connie Mack	1975	Reggie Jackson		Dennis Eckersley
1910	102-48	Connie Mack	1981	Tony Armas		Jason Giambi 2000
1911	101-50	Connie Mack	1987	Mark McGwire		Miguel Tejada 2002
1913	96-57	Connie Mack	1988	Jose Canseco		gao: .ojaaa :
1914	99-53	Connie Mack	1991	Jose Canseco		AL Cy Young Award
1929	104-46	Connie Mack	1996	Mark McGwire		Vida Blue 1971
1930	102-52	Connie Mack	1990	Wark wicowire	32	Jim Hunter
1931	107-45	Connie Mack	DDI CI	i (44)		Bob Welch
1972	93-62	Dick Williams		nampions (11)	וח	Dennis Eckersley
1973	94-68	Dick Williams	Year		RBI	Barry Zito
1974	90-72	Alvin Dark	1901	Nap Lajoie		Dairy Zito 2002
1988	104-58	Tony La Russa	1905	Harry Davis		AL Rookie of the Year
1989	99-63	Tony La Russa	1906	Harry Davis		Harry Byrd
1990	103-59	Tony La Russa	1912	Frank Baker1		Jose Canseco
			1913	Frank Baker		Mark McGwire
	Division Titles	s (14)	1929	Al Simmons		Walt Weiss
Year	Record	Manager	1932	Jimmie Foxx		Ben Grieve
1971	101-60	Dick Williams	1933	Jimmie Foxx		Bobby Crosby
1972	93-62	Dick Williams	1951	Gus Zernial 1		Huston Street
1973	94-68	Dick Williams	1973	Reggie Jackson1		Andrew Bailey
1974	90-72	Alvin Dark	1988	Jose Canseco 1	124	Andrew Daney
1975	98-64	Alvin Dark				AL Manager of the Year
1981	64-45	Billy Martin		hampions (12)		Tony La Russa
1988	104-58	Tony La Russa	Year	Name EF	RA	•
1989	99-63	Tony La Russa	1905	Rube Waddell 1.	.48	Tony La Russa 1992
1990	103-59	Tony La Russa	1909	Harry Krause 1.	.39	DDWAA Loosl Chanter MVD
1992	96-66	Tony La Russa	1926	Lefty Grove 2.	.51	BBWAA Local Chapter MVP
2000	91-70	Art Howe	1929	Lefty Grove 2.	.82	Joe Rudi
2002	103-59	Art Howe	1930	Lefty Grove 2.		Rollie Fingers
2003	96-66	Ken Macha	1931	Lefty Grove 2.	.05	Vida Blue
2006	93-69	Ken Macha	1932	Lefty Grove 2.		Jason Giambi 2000
			1970	Diego Segui2.	.56	DDIMA A DIU Di "CI CII AI
Americ	can League W	/ild Card (1)	1971	Vida Blue 1.	.82	BBWAA Bill Rigney "Good Guy" Award
Year	Record	Manager	1974	Catfish Hunter 2.4	.49	Matt Stairs
2001	102-60	Art Howe	1981	Steve McCatty 2.	.32	Rickey Henderson
		· -	1994	Steve Ontiveros2.	.65	Jason Giambi
Batting	Champions	(6)				
Year	Name	Avg.		out Champions (13)		Johnny Damon
1901			Year	Name To	ot.	Scott Hatteberg. 2002 Tim Hudson
1930			1902	Rube Waddell 2	210	
1931			1903	Rube Waddell 3	302	Mark Kotsay
1933			1904	Rube Waddell 3	349	Bobby Crosby
1951			1905	Rube Waddell 2	287	Mark Ellis
1952			1906	Rube Waddell 1	196	Huston Street
			1907	Rube Waddell 2	232	Kurt Suzuki
			1925	Lefty Grove 1	116	Kurt Suzuki
						Nuit Juzuki 2010

THE SPORTING NEWS AWARDS	Major League All-Star Team Mickey Cochrane, C 1925	ASSOCIATED PRESS AWARDS
Major League Player of the Year	Eddie Rommel, P 1925	Player of the Year
Reggie Jackson 1973	Al Simmons, OF 1927	Jose Canseco 1988
	Mickey Cochrane, C 1928	
AL Most Valuable Player	Lefty Grove, P 1928	Manager of the Year
Al Simmons 1929	Jimmie Foxx, 1B 1929	Billy Martin 1980
Jimmie Foxx	Al Simmons, OF 1929	
Jimmie Foxx	Mickey Cochrane, C	Major League All-Star Team
Al Diever of the Veer	Al Simmons, OF	Rickey Henderson, OF 1990
AL Player of the Year Ferris Fain	Mickey Cochrane, C 1930	Bob Welch, RHP
Reggie Jackson	Lefty Grove, P	Dennis Eckersley, RP 1992
Tony Armas	Al Simmons, OF	Mark McGwire, 1B 1992
Jose Canseco	Mickey Cochrane, C 1931	Mark McGwire, 1B 1996
	Lefty Grove, P 1931	
AL Pitcher of the Year	Jimmie Foxx, 1B	UPI AWARDS
Bobby Shantz 1952	Lefty Grove, P	
Vida Blue 1971	Jimmie Foxx, 1B	Manager of the Year
Jim Hunter	Mike Higgins, 3B 1934	Tony LaRussa 1992
Bob Welch	Doc Cramer, OF	
Dennis Eckersley	Mike Higgins, 3B	Executive of the Year
Barry 2110 2002	Ferris Fain, 1B	Sandy Alderson
AL Rookie Player of the Year	Bobby Shantz, P 1952	Sandy Alderson 1990
Dick Howser	,,	AL Comeback Player of the Year
Mitchell Page 1977	American League All-Star Team	Dave Kingman 1984
Jose Canseco 1986	Norm Siebern, 1B	Dave Henderson
Mark McGwire	Reggie Jackson, OF 1969	Mark McGwire 1992
Walt Weiss 1988	Vida Blue, LHP 1971	
Ben Grieve	Joe Rudi, OF	AL All-Star Team
Bobby Crosby	Sal Bando, 3B	Mark McGwire, 1B 1992
Huston Street 2005	Bert Campaneris, SS 1973 Ken Holtzman, LHP 1973	Dennis Eckersley, RP 1992
AL Rookie Pitcher of the Year	Reggie Jackson, OF 1973	
Jim Nash	Sal Bando, 3B 1974	PLAYERS CHOICE AWARDS
Tim Hudson	Bert Campaneris, SS 1974	Al Outstanding Bitches of the Vers
	Jim Hunter, RHP 1974	AL Outstanding Pitcher of the Year Barry Zito
AL Fireman of the Year	Joe Rudi, OF 1974	Barry Zito 2002
Jack Aker 1966	Reggie Jackson, OF 1975	AL Outstanding Rookie
Dennis Eckersley 1988	Joe Rudi, OF 1976	Ben Grieve 1998
Dennis Eckersley 1991	Dwayne Murphy, OF 1981	Terrence Long 2000
Dennis Eckersley 1992	Rickey Henderson, OF 1981	Bobby Crosby2004
Billy Koch	Tony Armas, OF	Huston Street 2005
Keith Foulke 2003	Jose Canseco, OF 1988	
AL Comeback Player of the Year	Dennis Eckersley, RP 1988	AL Comeback Player of the Year
Storm Davis	Dave Stewart, RHP 1988	Dennis Eckersley
John Jaha	Carney Lansford, 3B 1989	John Jaha
	Jose Canseco, OF 1990	Frank Thomas 2006
ML Manager of the Year	Rickey Henderson, OF 1990	Man of the Year
Billy Martin 1981	Bob Welch, RHP 1990	Mark McGwire
	Jose Canseco, OF 1991	Mark Moowing
AL Manager of the Year	Mark McGwire, 1B 1992	MISCELLANEOUS AWARDS
Tony La Russa	Mark McGwire, 1B 1996	
Tony La Russa 1992	Mark Mulder, LHP	Organization of the Year
ML Executive of the Year	Eric Chavez, 3B 2002 Barry Zito, LHP 2002	Baseball America 1982
Billy Beane 1999	Dany 2110, Li II 2002	Topps
5, Scanc	AL Silver Slugger Team	Baseball America 1999
Sportsman of the Year	Rickey Henderson 1981	Howe Sports Data 1999
Charles O. Finley 1972	Jose Canseco	Topps
Mark McGwire	Jose Canseco 1990	10pps
	Mark McGwire 1992	AL Chalmers Award*
	Mark McGwire 1996	Eddie Collins 1914
	Jason Giambi	
l l	Eric Chavez 2002	I

Notable Performances & Award Winners, continued

Early American League MVPs*	Terrence Long, OF 2000	Mark Ellis
Mickey Cochrane, C 1928	Mark Ellis, 2B 2002	Dana Eveland
•	Bobby Crosby, SS 2004	Dallas Braden/Kurt Suzuki 2009
AL Rawlings Gold Glove	Dan Johnson, 1B 2005	Craig Breslow 2010
Joe Rudi, OF 1974	Huston Street, P 2005	
Joe Rudi, OF	Brad Ziegler, P 2008	Jim "Catfish" Hunter Award
Joe Rudi, OF		Tim Hudson 2004
Dwayne Murphy, OF	World Series Most Valuable Player	Mark Ellis
Mike Norris, P	Gene Tenace	Jason Kendall
Dwayne Murphy, OF	Reggie Jackson	
	Rollie Fingers	Mark Ellis
Mike Norris, P	Dave Stewart	Mike Sweeney 2008
Rickey Henderson, OF 1981	Dave Stewart	Kurt Suzuki 2009
Dwayne Murphy, OF 1982	ALCS Most Valuable Disver	Ben Sheets
Dwayne Murphy, OF 1983	ALCS Most Valuable Player	
Dwayne Murphy, OF 1984	Dennis Eckersley	AL Pitcher of the Month
Dwayne Murphy, OF 1985	Rickey Henderson	Rick Langford August, 1979
Alfredo Griffin, SS	Dave Stewart 1990	Matt Keough April, 1981
Mark McGwire, 1B 1990		Jay Howell June, 1985
Eric Chavez, 3B 2001	All-Star Game Most Valuable Player	Steve Ontiveros June, 1987
Eric Chavez, 3B 2002	Terry Steinbach 1988	Dave Stewart April, 1988
Eric Chavez, 3B 2003		Mike MooreJuly, 1989
Eric Chavez, 3B 2004	Outstanding Designated Hitter Award	Dave Stewart April, 1990
Eric Chavez, 3B 2005	Dave Kingman 1984	Dave Stewart September, 1990
Eric Chavez, 3B 2006	Dave Parker	Tim Hudson September, 2000
		Mark Mulder July, 2001
AL Rolaids Relief Man Award	Joe Cronin Award	Barry Zito August, 2001
Dennis Eckersley 1988	Rickey Henderson 1982	Barry Zito September, 2001
Dennis Eckersley 1992	Jose Canseco	Mark Mulder June, 2002
Billy Koch 2002	Dave Stewart 1990	Cory Lidle August, 2002
Keith Foulke 2003		Barry Zito July, 2005
	Roberto Clemente Award	Esteban LoaizaAugust, 2006
Topps ML Rookie All-Star Team	Dave Stewart 1990	Dan Haren May, 2007
Dick Howser, OF 1961		, , , ,
Ed Charles, 3B 1962	Tony Conigliaro Award	AL Player of the Month
Manny Jimenez, OF 1962	Jim Mecir 2003	Gene Tenace September, 1975
Bert Campaneris, SS 1964		Mike Davis April, 1985
Jim Nash, RHP1966	The Hutch Award	Carney Lansford May, 1988
Rick Monday, OF 1967	Carney Lansford 1992	Jose Canseco September, 1988
Angel Mangual, OF 1971	Jason Giambi 2000	Jose Canseco May, 1990
Claudell Washington, OF 1974		Dave Henderson April, 1991
Wayne Gross, 3B 1977	Dave Stewart Community Service Award	Mark McGwire June, 1996
Mitchell Page, OF	Ernie Young 1996	Jason Giambi September, 2000
Dave Revering, 1B 1978	Scott Spiezio 1997	Jason Giambi May, 2001
John Johnson, LHP 1978	Tom Candiotti 1998	Jermaine Dye August, 2001
Bob Kearney, C	Art Howe	Eric Chavez September, 2001
Jose Canseco, OF 1986	Jason Giambi 2000	Elic Chavez September, 2001
Mark McGwire, 1B 1987	Terrence Long	AL Rookie of the Month
Walt Weiss, SS	Tim Hudson 2002	Bobby Crosby June, 2004
Felix Jose, OF	Scott Hatteberg	Joe Blanton June, 2005
	Eric Chavez 2004	
Tony Batista, 2B	Barry Zito 2005	Joe Blanton August, 2005
	Mark Kotsay	Andrew Bailey August, 2009
A.J. Hinch, C 1998	Wark Notsay 2000	Brett Anderson September, 2009

Craig Breslow 2010
Jim "Catfish" Hunter Award Tim Hudson 2004 Mark Ellis 2005 Jason Kendall 2006 Mark Ellis 2007 Mike Sweeney 2008
Kurt Suzuki 2009
Ben Sheets
AL Pitcher of the Month Rick Langford
AL Player of the Month Gene Tenace September, 1975 Mike Davis April, 1985 Carney Lansford May, 1988 Jose Canseco September, 1988 Jose Canseco May, 1990 Dave Henderson April, 1991 Mark McGwire June, 1996 Jason Giambi September, 2000 Jason Giambi May, 2001 Jermaine Dye August, 2001 Eric Chavez September, 2001
AL Rookie of the Month Bobby Crosby June, 2004 Joe Blanton June, 2005 Joe Blanton August, 2005 Andrew Bailey August, 2009 Brett Anderson September, 2009

RECENT PLAYER OF THE WEEK AWARD WINNERS

Trevor Cahill, August 9, 2010 Dallas Braden, May 10, 2010 Mark Ellis, August 10, 2009 Jack Cust, May 5, 2008 Jack Cust and Dan Johnson, May 14, 2007 Frank Thomas, September 11, 2006

Mark Kotsay, July 17, 2006

Eric Chavez, May 30, 2005 Eric Byrnes, August 2, 2004 Erubiel Durazo and Scott Hatteberg, June 14, 2004 Miguel Tejada, August 25, 2003* Mark Mulder, August 4, 2003

Barry Zito, May 5, 2003*

Scott Hatteberg, April 14, 2003

Tim Hudson, Sept. 9, 2002* Eric Chavez, August 19, 2002 David Justice, April 1, 2002 Mark Mulder, August 6, 2001 Jason Giambi, September 18, 2000* Barry Zito, September 11, 2000*

*indicates co-Player of the Week

ATHLETICS IN THE HALL OF FAME

Players (6)	Year Inducted	Pos.	Career Avg.	Years With Athletics
Frank Baker	1955	3B	.307	1908-14
Mickey Cochrane	1947	С	.320	1925-33
Jimmie Foxx	1951	1B	.325	1925-35
Rickey Henderson	2009	OF	.279	1979-1984; 89-93; 94-95; 98
Reggie Jackson	1993	OF	.262	1967-75; 87
Al Simmons	1953	OF	.334	1924-32; 40-41; 44
Pitchers (7)	Year Inducted	Career Record	Career ERA	Years With Athletics
Chief Bender	1953	212-127	2.46	1903-14

FILCITEIS (1)	rear muucteu	Career Necoru	Caleel ENA	rears with Athletics
Chief Bender	1953	212-127	2.46	1903-14
Dennis Eckersley	2004	197-171, 390 SVs	3.50	1987-95
Rollie Fingers	1992	114-118, 341 SVs	2.90	1968-76
Lefty Grove	1947	300-141	3.06	1925-33
Jim Hunter	1987	224-166	3.26	1965-74
Eddie Plank	1946	326-194	2.35	1901-14
Rube Waddell	1946	193-143	2.16	1902-07
Managers (2)	Year Inducted	Career Record		Years With Athletics
Connie Mack	1937	3776-4025		1901-50

Dick Williams 2008 1571-1451 1971-73 Other Hall of Famers Who Spent Part of Their Career With the Athletics (21): Orlando Cepeda (1972); Ty Cobb (1927-28); Eddie Collins (1906-14; 1927-30); Jimmy Collins (1907-08); Stan Coveleski (1912); Elmer Flick (1902); Nellie Fox (1947-49); Rich Gossage (1992-93); Whitey Herzog (1958-60); Waite Hoyt (1931); George Kell (1943-46); Nap Lajoie (1901-02; 1915-16); Willie

McCovey (1976); Joe Morgan (1984); Satchel Paige (1965); Herb Pennock (1912-15); Enos Slaughter (1955-56); Tris Speaker

Broadcasters Who Spent Part of Their Careers With the Athletics (Ford C. Frick Award): By Saam (1938-54); Harry Caray (1970); Jon Miller (1974); Lon Simmons (1981-1995)

Note: For purpose of comparison, the National Baseball Hall of Fame uses "games played" and "games won" as the determining factors for position players and pitchers who played for more than one club during their careers. Based on that criteria, Willie McCovey, for example, is not counted among the Athletics 15 representatives.

ATHLETICS RETIRED NUMBERS

(1928); Don Sutton (1985); Zack Wheat (1927); Billy Williams (1975-76).

JIM "CATFISH" HUNTER

Pitcher

Born: April 8, 1946 Batted: Right

Hall of Fame Induction: 1987

Birthplace: Hertford, NC

Threw: Right

A control pitcher with a sneaky fastball, Catfish Hunter enjoyed a 15-year major league career with the Kansas City/Oakland Athletics and the New York Yankees...posted a 224-166 career record with a 3.26 ERA before arm trouble ended his career at the age of 33...holds Oakland's



all-time career mark for wins (131)...won 20 or more games five consecutive seasons (1971-75), including his Cy Young Awardwinning season of 1974 when he won a career-high 25 games... won five World Series rings, three with the A's and two with the Yankees...was 4-0 with one save in seven World Series appearances with the A's...signed a free agent contract with the Yankees in 1975 and helped New York to three straight pennants (1976-78)...was an eight-time All-Star...pitched a perfect game on May 8, 1968 against the Minnesota Twins...made his major league debut in 1965 with the Kansas City Athletics and did not miss a start until 1977...a good hitting pitcher, he batted .350 (36-for-103) in 1971 and had a .226 lifetime average with six home runs... nicknamed "Catfish" for effect by A's owner Charles O. Finley...soft-spoken and humble with a dose of country charm, he was inducted into the Hall of Fame in 1987.

ROLLIE FINGERS

34


Pitcher

Born: August 25, 1946 Birthplace: Steubenville, OH

Batted: Right Threw: Right

Hall of Fame Induction: 1992

Almost as famous for his handlebar mustache as his pitching, Rollie Fingers is one of the greatest relief pitchers in major league history...in his 17-year career spent with Oakland (1968-76), San Diego (1977-80) and Milwaukee (1981-85), the seven-time All-Star chalked up 341



saves to go along with a 114-118 career mark...made his ML debut in 1968 and began the 1969, '70 and '71 seasons as a starter, but finished all three seasons in the bullpen...became a full-time reliever in 1972, winning 11 games in relief and saving 21 to help Oakland to its first World Series appearance...saved 22 games and posted a 1.92 ERA in 1973...earned a win and two saves in the '74 World Series against the Los Angeles Dodgers...in 1975, pitched the final two innings of a four-pitcher no-hitter as he, Vida Blue, Glenn Abbott and Paul Lindblad combined to blank the California Angels, 5-0...signed a free agent contract with San Diego following the 1976 season and promptly led the National League in appearances (78) and saves (35)...posted a career high 37 saves for the Padres in 1978...returned to the American League in 1981 after being traded to Milwaukee and led the AL in saves with 28 to go along with a 1.04 ERA as the Brewers made their first-ever postseason appearance... captured both the Cy Young and Most Valuable Player Awards in 1981 after figuring in 55 percent of the Brewers victories...retired following the 1985 season... inducted into the Hall of Fame in 1992.

REGGIE JACKSON

9

Outfielder

Born: May 18, 1946 Batted: Left

Hall of Fame Induction: 1993

Birthplace: Wyncote, PA

Threw: Left

raft vie

Was originally selected by the Kansas City Athletics in the first round of the 1966 June Draft and played for 21 seasons in the Major Leagues, including nine seasons in Oakland (1968-75; 1987)...was a .262 career hitter with 563 home runs and 1702 RBI...named American League

Most Valuable Player in 1973...appeared in 12 All-Star Games, 11 League Championship Series and five World Series..."Mr. October' played in five World Series (27 games) and was a part of four world championship clubs...earned World Series MVP honors in 1973 with Oakland and again in 1977 with New York...belted three home runs in Game Six of the 1977 World Series, all on the first pitch...once said, "Some people call October a time of pressure. I call it a time of character."...stole 228 bases in his career...finished among the AL Top 10 in home runs 13 times and led the circuit on four occasions...had 16 seasons of at least 20 home runs which ties an AL record...had six seasons of 100 or more RBI...when his number was retired on May 22, 2004, he ranked second on Oakland's career charts in home runs (268), double (230) and extra base hits (521)...became the eighth player to have his number retired by at least two teams and third to have two different numbers retired...inducted into the Hall of Fame in 1993.

DENNIS ECKERSLEY

43

Pitcher

Born: October 3, 1954


Batted: Right

Hall of Fame Induction: 2004

Birthplace: Oakland, CA

Threw: Right

Dennis Eckersley blazed a unique path to the Hall of Fame that most likely will never be repeated, beginning his career as a highly-touted starting pitcher before transforming into arguably the best closer the game has ever seen...from 1988 to 1992, Eck averaged 44 saves a



season and helped the A's to four American League West crowns, three AL pennants and a World Series title in 1989...had 15 career postseason saves, including four when he was named 1988 ALCS MVP against Boston...was a six-time All-Star, including four times with Oakland (1988, 90-92)...earned both the American League Cy Young and Most Valuable Player Awards in 1992 after recording a league leading, career high and Oakland record 51 saves in 54 opportunities...finished his Oakland career as the Athletics career leader in saves (320)...tossed a no-hitter against California on May 30, 1977 as a member of the Cleveland Indians...ended his 24-year major league career with a record of 197-171 to go along with 390 saves and a 3.50 ERA...inducted into the Hall of Fame in 2004...had his number retired by the Oakland Athletics on August 13, 2005.

Outfielder

Born: December 25, 1958

Batted: Right

Hall of Fame Induction: 2009

Birthplace: Chicago, IL

Threw: Left



Rickey Henderson is one of the greatest leadoff hitters in baseball history...when his 25-year career concluded following the 2003 season, he was Major League Baseball's all-time leader in runs (2295), stolen bases (1406) and walks (2190)...he also banged out 3,055 hits, 297 home

runs and 1,115 RBI with a .401 on-base percentage...he also hit 81 home runs leading off a game, still a ML mark...Henderson made his ML debut with Oakland in 1979 and had four stints with the A's (1979-84, 89-93, 94-95, 98)...he also played for both New York teams, San Diego, Boston, Los Angeles, Anaheim, Seattle and Toronto...Henderson was a 10-time All-Star and was named 1990 American League Most Valuable Player after batting .325 with 28 home runs, 61 RBI, 119 runs scored, 97 walks and 65 stolen bases...he set the ML single season stolen base record with 130 in 1982 and led the league in steals 12 times...inducted into the Hall of Fame in 2009...had his number retired by the Oakland Athletics on August 1, 2009...at the time, he was Oakland's all-time leader in games (1704), at bats (6140), runs (1270), hits (1768), doubles (289), triples (41), walks (1227) and stolen bases (867),

SPECIAL RECOGNITION

WALTER A. HAAS, JR.

Owner/Managing General Partner 1980-95

Born: January 24, 1916

Birthplace: San Francisco, CA

42

One of the most beloved owners in the history of the Athletics organization, Walter A. Haas, Jr. purchased the A's from Charles O. Finley in 1980, saving the team from potentially moving out of the area...during his 15-year ownership period, the A's won one World Championship (1989)

and captured three consecutive American League pennants (1988-90)...team broke franchise attendance records each of those seasons, attracting a record 2.9 million fans to the Coliseum in 1990...long considered one of the top business and civic leaders in the United States, Haas headed some of the finest corporations in the country, including Levi Strauss, Bank of America, United Air Lines and the Pacific Telephone Company...former A's slugger Mark McGwire once described Haas as "the nicest man who has ever been put on this earth"...the A's paid tribute to his ownership reign on September 17, 1995 on Haas Family Tribute Day, when an honorary jersey was retired... Haas passed away on September 20, 1995.

JACKIE ROBINSON

Second Baseman

Born: January 31, 1919


Batted: Right

Hall of Fame Induction: 1962

Birthplace: Cairo, GA

Threw: Right

Jackie Robinson burst onto the scene in 1947, breaking baseball's color barrier and bringing the Negro leagues' electrifying style of play to the majors...quickly became baseball's top drawing card and a symbol of hope to millions of Americans...led the Dodgers to six pennants in his 10



seasons...dominated games on the base paths, stealing home 19 times while riling opposing pitchers with his daring baserunning style...was named National League MVP in 1949, leading the loop in hitting (.342) and steals (37), while knocking in 124 runs... passed away on October 24, 1972 in Stamford, Conn...was named to Major League Baseball's All-Century Team...number 42 was retired by every Major League team in 1997.

ATHLETICS ALL-STAR GAME SELECTIONS

1933	Connie Mack (manager), Jimmie Foxx (1b), Lefty	1978	Matt Keough (p)
4004	Grove (p)	1979	Jeff Newman (c)
1934 1935	Jimmie Foxx (1b), Pinky Higgins (3b)	1980 1981	Rickey Henderson (of)
1936	Jimmie Foxx (1b), Bob Johnson (of)	1982	Tony Armas (of), Mike Norris (p)
1936	Pinky Higgins (3b)	1902	Billy Martin (manager), Art Fowler (coach), Jackie
1937	Wally Moses (of)	4002	Moore (coach), Rickey Henderson (of)*
1939	Bob Johnson (of)	1983 1984	Rickey Henderson (of)
1939	Russell Blackburne (coach), Frank Hayes (c), Bob	1904	Bill Caudill (p), Rickey Henderson (of), Jackie Moore (coach)
1940	Johnson (of) Frank Hayes (c), Bob Johnson (of)	1985	Jay Howell (p)
1940	Frank Hayes (c)	1986	Jose Canseco (of)
1942	Bob Johnson (of)	1987	Tony La Russa (coach), Rene Lachemann (coach),
1943	Russell Blackburne (coach), Dick Siebert (1b)	1901	Jay Howell (p), Mark McGwire (1b)
1944	Frank Hayes (c), Bobo Newsom (p)	1988	Jose Canseco (of)*, Dennis Eckersley (p), Carney
1945	NO GAME	1300	Lansford (3b), Mark McGwire (1b)*, Terry Steinbach
1946	Buddy Rosar (c), Sam Chapman (of)		(c)*
1947	Buddy Rosar (c)	1989	Tony La Russa (manager), Dave Duncan (coach),
1948	Buddy Rosar (c)*, Joe Coleman (p)	1303	Art Kusnyer (coach), Jose Canseco (of)**, Mark
1949	Eddie Joost (ss)*, Lou Brissie (p), Alex Kellner (p)		McGwire (1b)*, Mike Moore (p), Terry Steinbach (c)*,
1950	Ferris Fain (1b)		Dave Stewart (p)*
1951	Ferris Fain (1b)*, Bobby Shantz (p)	1990	Tony La Russa (manager), Dave Duncan (coach),
1952	Ferris Fain (1b), Bobby Shantz (p), Eddie Joost (ss)		Dave McKay (coach), Jose Canseco (of)*, Dennis
1953	Gus Zernial (of)*, Eddie Robinson (1b)		Eckersley (p), Rickey Henderson (of)*, Mark
1954	Jim Finigan (3b)		McGwire (1b)*, Bob Welch (p)*
1955	Jim Finigan (3b)*, Vic Power (1b)	1991	Tony La Russa (manager), Dave Duncan (coach),
1956	Harry Simpson (of), Vic Power (1b)		Rene Lachemann (coach), Tommie Reynolds
1957	Joe DeMaestri (ss)		(coach), Harold Baines (of), Dennis Eckersley (p),
1958	Bob Cerv (of)*		Dave Henderson (of)*, Rickey Henderson (of)*, Mark
1959	Harry Craft (coach), Bud Daley (p), Roger Maris		McGwire (1b)**
	(of)****	1992	Jose Canseco (of)**, Dennis Eckersley (p), Mark
1960	Bud Daley (p)		McGwire (1b)*
1961	Dick Howser (ss)	1993	Terry Steinbach (c)
1962	Norm Siebern (1b), Hank Bauer (coach)****	1994	Ruben Sierra (of)
1963	Norm Siebern (1b-of)	1995	Mark McGwire (1b)***, Steve Ontiveros (rhp)
1964	John Wyatt (p)	1996	Mark McGwire (1b)
1965	John O'Donoghue (p)	1997	Mark McGwire (1b)
1966	Jim Hunter (p)	1998	Art Howe (coach), Ben Grieve (of)
1967	Jim Hunter (p)	1999	John Jaha (1b)
1968	Bert Campaneris (ss), Rick Monday (of), John Odom	2000	Jason Giambi (1b)*, Tim Hudson (rhp), Jason
	(p)		Isringhausen (rhp)
1969	Sal Bando (3b)*, Reggie Jackson (of)*, John Odom	2001	Jason Giambi (1b)
	(p)	2002	Miguel Tejada (ss), Barry Zito (lhp)
1970	Jim Hunter (p)	2003	Ramon Hernandez (c), Keith Foulke (rhp), Mark
1971	Vida Blue (p), Dave Duncan (c), Reggie Jackson (of)		Mulder (lhp), Barry Zito (lhp)*****
1972	Dick Williams (coach), Sal Bando (3b), Bert	2004	Mark Mulder (lhp)*, Tim Hudson (rhp)***
	Campaneris (ss), Ken Holtzman (p), Jim Hunter (p),	2005	Justin Duchscherer (rhp), Ken Macha (coach)
	Reggie Jackson (of)*, Joe Rudi (of)	2006	Barry Zito (lhp)
1973	Dick Williams (manager), Sal Bando (3b), Bert	2007	Dan Haren (rhp)*
	Campaneris (ss), Rollie Fingers (p), Ken Holtzman	2008	Justin Duchscherer (rhp)
	(p), Jim Hunter (p), Reggie Jackson (of)*	2009	Andrew Bailey (rhp)
1974	Sal Bando (3b), Bert Campaneris (ss)*, Rollie	2010	Andrew Bailey (rhp), Trevor Cahill (rhp)*****, Bob
	Fingers (p), Jim Hunter (p), Reggie Jackson (of)*,		Geren (coach)
4075	Joe Rudi (of)		* All Ohan Carras Ohantarra
1975	Alvin Dark (manager), Wes Stock (coach), Vida Blue		* All-Star Game Starters
	(p), Bert Campaneris (ss)*, Rollie Fingers (p), Reggie		* Elected Starter, Injured
	Jackson (of)*, Joe Rudi (of)*, Gene Tenace (c),		* Injured, did not play
1076	Claudell Washington (of)		* Second game addition
1976 1977	Rollie Fingers (p), Phil Garner (2b) Wayne Gross (3b)		* Ineligible List, did not play

OAKLAND ATHLETICS IN SEASON OPENERS

Year	Date	Opponent	W-L	Score	WP	LP	Attendance
1968	April 10	at Baltimore	L	1-3	Phoebus	Hunter	22,050
1969	April 8	Chicago	W	5-2	Odom	Peters	23,610
1970	April 7	at Kansas City	W	6-4	Odom	Bunker	18,127
1971	April 5	at Washington	L	0-8	Bosman	Blue	45,061
1972	April 15	Minnesota	W	4-3 (11)	Locker	LaRoche	9,912
1973	April 6	Minnesota	L	3-8	Blyleven	Hunter	37,972
1974	April 4	at Texas	W	7-2	Hunter	Bibby	21,907
1975	April 8	Chicago	W	3-2	Blue	Wood	17,474
1976	April 9	at California	W	5-2	Torrez	Tanana	30,094
1977	April 9	Minnesota	W	7-4	Torrez	Schuler	12,562
1978	April 7	at California	L	0-1	Tanana	Langford	29,194
1979	April 6	Minnesota	L	3-5	Goltz	Langford	10,387
1980	April 10	Minnesota	L	7-9 (12)	Corbett	McCatty	24,415
1981	April 9	at Minnesota	W	5-1	Norris	Koosman	42,658
1982	April 6	California	W	3-2 (11)	Jones	Aase	48,348
1983	April 4	Cleveland	L	5-8	Sutcliffe	Langford	34,831
1984	April 3	Milwaukee	W	6-5	Burgmeier	Fingers	45,398
1985	April 9	at Seattle	L	3-6	Moore	Codiroli	37,161
1986	April 8	Minnesota	L	2-3	Viola	Codiroli	44,726
1987	April 7	at Minnesota	L	4-5 (10)	Frazier	Krueger	43,548
1988	April 4	Seattle	W	4-1	Stewart	Langston	45,333
1989	April 3	Seattle	W	3-2	Stewart	Langston	46,163
1990	April 9	Minnesota	W	8-3	Stewart	Anderson	45,207
1991	April 9	Minnesota	W	7-2	Stewart	Morris	44,373
1992	April 6	Kansas City	W	5-3	Honeycutt	Aquino	44,078
1993	April 5	Detroit	W	9-4	Welch	Moore	43,370
1994	April 5	at Milwaukee	L	7-11	Kiefer	Ontiveros	52,012
1995	April 26	at Toronto	L	1-13	Cone	Stewart	50,426
1996	April 1	vs. Toronto*	L	6-9	Hanson	Reyes	7,292
1997	April 2	Cleveland	L	7-9	Kline	Wengert	41,332
1998	April 1	Boston	L	0-2	Martinez	Candiotti	36,915
1999	April 4	New York	W	5-3 (8)	Mathews	Stanton	46,380
2000	April 3	Detroit	L	4-7	Nomo	Appier	53,498
2001	April 2	at Seattle	L	4-5	Rhodes	Mecir	45,911
2002	April 1	Texas	W	8-3	Mulder	Park	43,908
2003	April 1	Seattle	W	5-0	Hudson	Garcia	41,723
2004	April 5	Texas	W	5-4	Bradford	Nelson	45,122
2005	April 4	at Baltimore	L	0-4	Lopez	Zito	48,271
2006	April 3	New York	L	2-15	Johnson	Zito	35,077
2007	April 2	at Seattle	L	0-4	Hernandez	Haren	46,002
2008	March 25	vs. Boston**	L	5-6 (10)	Okajima	Street	44,628
2009	April 6	at Los Angeles	L	0-3	Saunders	Braden	43,220
2010	April 5	Seattle	L	3-5	League	Ziegler	30,686

*Las Vegas, Nev. **Tokyo, Japan

Overall Record: 20-23 (Oakland 16-10, Road 4-11, Las Vegas 0-1, Tokyo 0-1)

OAKLAND A'S OPENING DAY TRIVIA

Youngest Opening Day Starter	S	Oldest Opening Day Starters	
Claudell Washington, LF (1975)	20 yrs, 220 days	Reggie Jackson, DH (1987)	40 yrs, 324 days
Rickey Henderson, LF (1980)	21 yrs, 106 days	Tom Candiotti, P (1998)	40 yrs, 213 days
Eric Chavez, 3B (1999)	21 yrs, 119 days	Joe Morgan, 2B (1984)	40 yrs, 196 days
Claudell Washington, RF (1976)	21 yrs, 221 days	Tony Phillips, 2B (1999)	39 yrs, 344 days
Vida Blue, P (1971)	21 yrs, 251 days	Randy Velarde, 2B (2002)	39 yrs, 128 days
Jose Canseco, LF (1986)	21 yrs, 280 days	Rickey Henderson, LF (1998)	39 yrs, 97 days
Reggie Jackson, RF (1968)	21 yrs, 327 days	Don Baylor, DH (1988)	38 yrs, 281 days
Ben Grieve, RF (1998)	21 yrs, 332 days	Mike Piazza, DH (2007)	38 yrs, 209 days
		Dave Stewart, P (1995)	38 yrs, 66 days

OAKLAND A'S OPENING DAY LINEUPS

1968 Campaneris SS R. Jackson RF Bando 3B Webster 1B Donaldson 2B Pagliaroni C Gosger LF Monday CF Hunter P	1973 North DH Maxvill SS Rudi LF R. Jackson RF Bando 3B Tenace 1B Conigliaro CF Fosse C Green 2B Hunter P	1978 Dilone LF North CF Thomasson 1B Armas RF G. Alexander DH Essian C Gross 3B Guerrero SS Staggs 2B Langford P	1983 HendersonLF Davis RF Lansford3B Murphy CF BurroughsDH Moore 1B Lopes2B Kearney C Phillips SS LangfordP	Phillips 2B Lansford 3B Canseco RF McGwire 1B Parker LF Henderson CF Baylor DH Steinbach C Weiss SS Stewart P
Campaneris SS R. Jackson RF Hershberger LF Bando 3B Cater. 1B Green 2B Monday CF Duncan C Odom P	1974 North	Burke LF Dilone RF Page DH Newman C Revering 1B Edwards 2B Armas CF Klutts 3B Picciolo SS Langford P	HendersonLF Murphy CF Morgan 2B Lansford 3B Bochte 1B Kingman DH Davis RF Heath C Hill SS McCatty P	Phillips LF D. Henderson . CF Lansford 3B McGwire 1B Steinbach C Parker DH Hubbard 2B Javier RF Weiss SS Stewart P
1970 Campaneris SS Monday CF F. Alou LF R. Jackson RF Bando 3B Mincher 1B Green 2B Fernandez C Odom P	1975 North	Henderson .LF Murphy CF Heath C Newman .1B Essian DH Armas RF Guerrero .SS Klutts 3B Picciolo 2B Langford P	1985 Collins. LF Lansford 3B Murphy CF Kingman DH Bochte 1B Heath C Davis. RF Hill. 2B Griffin SS Codiroli P	R. Henderson . LF Lansford
1971 Campaneris SS F. Alou. LF R. Jackson RF Mincher. 1B Bando. 3B Monday. CF Duncan. C Green. 2B BlueP	North CF Campaneris SS C. Washington RF Baylor 1B Rudi LF Bando 3B Tenace C B. Williams DH Garner 2B M. Torrez. P	1981 Henderson LF Murphy CF C. Johnson DH Armas RF Heath C Newman 1B Babitt 2B McKay 3B Picciolo SS Norris P	1986 Phillips 2B Murphy CF Baker DH Kingman 1B Canseco LF Lansford 3B Davis. RF Griffin SS Tettleton C Codiroli P	R. Henderson . LF D. Henderson . CF Canseco . RF Baines . DH Steinbach . C McGwire . 1B Riles . 3B Weiss . SS Gallego . 2B Stewart . P
1972 Campaneris SS Rudi LF R. Jackson RF Bando 3B Epstein 1B B. Brooks CF Duncan C Green 2B Holtzman P	1977 North. CF Scott. 2B Page. LF Allen. 1B Sanguillen. C Gross. 3B E. Williams. DH Armas. RF Picciolo. SS M. Torrez. P	Henderson .LF Murphy CF Meyer DH Armas RF Gross 3B Spencer 1B Lopes 2B Kearney C Stanley SS Langford P	1987 Davis. RF Phillips 2B Lansford 3B Canseco LF Jackson DH Murphy CF R Nelson 1B Tettleton C Griffin SS Young P	R. Henderson . LF Wilson CF Canseco RF Baines DH McGwire 1B Steinbach C Lansford 3B Bordick SS Blankenship . 2B Stewart P

R. HendersonLF D. HendersonCF Sierra	1997 Batista. SS Brosius. 3B Canseco. RF McGwire. 1B Berroa. DH Giambi. LF Young. CF Spiezio. 2B Williams. C Prieto. .P	2001 Damon LF Ortiz 2B Giambi, Ja 1B Saenz DH Chavez 3B Tejada SS Long CF Giambi, Je RF Hernandez C Hudson P	2005 Kotsay. CF Kendall C Chavez. 3B Durazo DH Hatteberg 1B Byrnes LF Crosby SS Swisher RF Ellis 2B Zito P	2009 Sweeney
HendersonLF Javier CF Sierra RF McGwire 1B Gates 2B Neel DH Steinbach C Brosius 3B Bordick SS Witt P	1998 Henderson .LF Magadan. 3B Grieve .RF Stairs .DH Giambi .1B Spiezio .2B Hinch .C McDonald .CF Bournigal .SS Candiotti .P	Constitution of the state of th	Ellis 2B Kotsay CF Crosby SS Chavez 3B Thomas DH Bradley RF Payton LF Kendall C Swisher 1B Zito P	2010 Davis. CF Barton. 1B Sweeney. RF Kouzmanoff 3B Suzuki. C Chavez. DH Ellis. 2B Buck. LF Pennington. SS Sheets. .P
HendersonLF JavierCF BerroaDH SierraRF McGwire1B SteinbachC Brosius3B Gallego2B BordickSS StewartP	Phillips 2B McDonald CF Giambi DH Stairs RF Jaha 1B Grieve LF Chavez 3B Hinch C Tejada SS Heredia P	2003 Ellis 2B Hatteberg 1B Tejada SS Chavez 3B Dye RF Durazo DH Long LF Hernandez C Singleton CF Hudson P	2007 Kendall C Stewart LF Bradley CF Piazza DH Chavez 3B Swisher 1B Crosby SS Buck RF Ellis 2B Haren P	
1996 Young CF Gates 2B Giambi 1B Berroa DH Plantier LF Muñoz RF Steinbach C Lovullo 3B Bordick SS Reyes .P	Becker CF Tejada SS Giambi, Ja. 1B Jaha DH Stairs RF Grieve LF Hernandez C Chavez 3B Menechino 2B Appier P	2004 Kotsay. CF Kielty. LF Chavez. 3B Dye. RF Durazo. DH Karros. 1B Crosby. SS Miller. C Scutaro. 2B Hudson. .P	2008 Buck RF Ellis 2B Barton 1B Cust DH Brown LF Crosby SS Hannahan 3B Suzuki C R. Sweeney CF Blanton .P	

OAKLAND A'S OPENING DAY TRIVIA

Most Starts

- 12 Rickey Henderson
- 11 Eric Chavez
- 9 Sal Bando Reggie Jackson Carney Lansford Mark McGwire Terry Steinbach
- 8 Bert Campaneris Dwayne Murphy
- 7 Jose Canseco Mark Ellis Jason Giambi

Most Starts by Position

- P: Stewart 6, Langford, 5, Hunter 3, Hudson 3
- C: Steinbach 9, Heath 4, Hernandez 4 1B: McGwire 9, Giambi 4, seven with 2
- 2B: Ellis 7, Green 6, Phillips 4
- 3B: Chavez 10, Bando 9, Lansford 9 SS: Campaneris 8, Bordick 5, Tejada 5,
- Crosby 5 LF: Henderson 12, Rudi 4, three with 2
- CF: Murphy 8, North 5, D. Henderson 5 RF: Jackson 8, Armas 5, Canseco 5, Davis 5
- DH: Berroa 3, Durazo 3, five with 2

Most Consecutive Starts

- P: 5 Stewart (1988-92)
- C: 9 Steinbach (1988-96)
- 1B: 8 McGwire (1988-95)
- 2B: 6 Green (1969-74), Ellis (2005-)
- 3B: 9 Bando (1968-76); Chavez (1999-2007)
- SS: 5 Campaneris (1968-72), Bordick (1992-96), Tejada (1999-03), Crosby
- (2004-08)LF: 6 Henderson (1990-95)
- CF: 8 Murphy (1980-87)
- RF: 8 Jackson (1968-75)
- DH: 3 Berroa (1995-97), Durazo (2003-05)

THE CHAMPIONSHIP YEARS

1910: Finished with a 102-48 record and outdistanced the New York Highlanders by 14.5 games in the American League standings... defeated the Chicago Cubs in five games to win the first of five World Championships in Philadelphia...102 wins set a new American League record...opened the season in Washington in a game attended by President William Howard Taft, who honored the game by throwing out the first ball, setting a precedent which was followed by each of his successors until the Senators left Washington following the 1971 season...the pitching staff, headlined by Jack Coombs, Chief Bender, Cv Morgan and Eddie



1910 PHILADELPHIA ATHLETICS – Front row: Topsy Hartsel, Stuffy McInnis, Tom Atkins, Harry Krause, bat boy Louis Van Zelt, Jim Dygert, Eddie Collins, Jack Barry and Pat Livingston; Second row: Rube Oldring, Bris Lord, Danny Murphy, Manager Connie Mack, Eddie Plank, Jack Lapp and Amos Strunk; Top row: Harry Davis, Frank Baker, Jack Coombs, Ira Thomas, Chief Bender, Ben Hauser, Claude Derrick, Cy Morgan and Pat Donohue.

Plank, finished with a 1.79 ERA... Coombs emerged as the ace of the pitching staff and finished with a 31-9 record and a 1.30 ERA, including 13 shutouts...compiled a 46-inning scoreless streak during the season...the infield of Stuffy McInnis, Eddie Collins, Jack Barry, and Frank Baker would become known as the "\$100,000 Infield"...won the first three games of the World Series before the Cubs took game four, 4-3 in 10 innings...Coombs won his third game of the series in Game 5, out pitching Mordecai Brown to lift the A's to their first world title.

1911: Dominated the American League for the second straight season, finishing with a 101-50 record...defeated the New York Giants in six games to capture a second straight world championship...offense was paced by Eddie Collins, Frank Baker, John "Stuffy" McInnis, Eddie Murphy and Bris Lord...Baker captured the American League home run title with 11 round trippers, earning him the nickname "Home Run" Baker...clinched the pennant on Sept. 26 with an 11-5 win over Detroit at Shibe Park, as Baker hit two doubles and two home runs...faced the New York Giants in the World Series in a rematch of the 1905 Fall Classic, won by the Giants...Christy Mathewson and Chief Bender square-off in Game 1, just as they did in the 1905 Series finale...a run-scoring double by New York's Josh Devore in the seventh inning breaks a 1-1 tie as the Giants capture the first game...the A's won Game Two, 3-1, behind the pitching of Eddie Plank and a home run by Baker...A's took a 2-1 lead in the series by winning Game Three, 3-2 in 11 innings at the Polo Grounds...after heavy rains forced postponement of the series for a week, the A's captured Game Four at Shibe Park, 4-2, as Bender outdueled Mathewson...the Giants staved off elimination by winning Game Five at the Polo Grounds, 4-3 in 10 innings...the A's routed the Giants, 13-2 in Game Six to capture their second straight World Series title.



1911 PHILADELPHIA ATHLETICS – Front row: Topsy Hartsel, Doc Martin, Dave Danforth, Louis Van Zeldt (mascot), Stuffy McInnis, Eddie Collins, Jack Barry; Row two: Rube Oldring, Bris Lord, Danny Murphy, Manager Connie Mack, Eddie Plank, Jack Lapp, Amos Strunk; Top row: Harry Davis, Frank Baker, Jack Coombs, Harry Krause, Ira Thomas, Chief Bender, Claude Derrick, Cy Morgan, Padding Livingston

1913: The Athletics post a 96-57 regular season record and outdistanced Washington by six and a half games to reclaim the American League pennant...defeated the New York Giants in five games to capture its third World Series title in four years...moved into first place in April and stayed atop the AL standings the rest of the way...Jack Coombs. three years removed from a 31-win season, missed the entire campaign with typhoid fever...Chief Bender (21-10), Eddie Plank (18-10), Boardwalk Brown (17-11), Byron "Duke" Houck (14-6) and rookie "Bullet" Joe Bush (14-6) anchored the pitching staff... the "\$100.000 Infield" turned in another solid season...Frank Baker hit .336 to go along with an American Leaguebest 12 home runs and 117 RBI... Stuffy McInnis hit .324 with 90 RBI, Collins finished with a .345 average while Barry batted .275...the Athletics and Giants split the first two games of the series before the A's win Games Three, Four and Five to capture their third World Series title.

1929: Behind a high-powered offense that featured six .300 hitters and the league's best pitching staff paced by Lefty Grove and George Earnshaw, the A's finish with a 104-46 record and capture the American League pennant by 18 games over the New York Yankees...defeat the Chicago Cubs in five games to win their fourth



1913 PHILADELPHIA ATHLETICS – Front row: Byron Houck, Eddie Murphy, Eddie Plank, Amos Strunk, Danny Murphy, Jimmy Walsh, John Taff; Middle row: Tom Daley, Wally Schang, Jack Lapp, Boardwalk Brown, Chief Bender, Weldon Wyckoff, Harry Davis, Billy Orr; Top row: Joe Bush, Stuffy McInnis, Jack Barry, Eddie Collins, Frank Baker, Manager Connie Mack, Rube Oldring, Ira Thomas

World Series title...the championship is the culmination of a long journey back to the top of the baseball world for Connie Mack's club...after winning the 1914 pennant, the A's spent the next seven seasons in the AL cellar before finishing seventh in 1922...A's finished sixth in 1923, fifth in '24, second in '25, third in '26 and second in '27 and '28 before winning the pennant in 1929...Al Simmons leads the American League with 157 RBI and finishes second with a .365 batting average...Jimmie Foxx hits .354 with 33 home runs while catcher Mickey Cochrane finishes with a .331 average...Bing Miller (.335), Jimmy Dykes (.327) and Mule Haas (.313) also top the .300 mark for the season... Earnshaw (24-8, 3.29) and Grove (20-6, 2.81) combine for 44 wins.

1930: After posting a 102-52 regular season record, the Athletics successfully defend their World Championship by defeating a hard-nosed St. Louis Cardinal team in six games...offensively, Al Simmons leads the AL with a .381 average to go along with 36 home runs...Jimmie Foxx hits .335 and his 37 home runs rank tied for third in the league behind Babe Ruth (49) and Lou Gehrig (41)...Mickey Cochrane finishes the year with a .357 average...Lefty Grove posts a 28-5 record to go along with a 2.54 ERA while George Earnshaw finishes with a 22-13 record and a 4.44 ERA....the 1931 Athletics won a franchise record 107 games, but were denied a third straight championship after losing to the St. Louis Cardinals in a seven-game World Series...after finishing second in 1932 and third in 1933, the A's would average 92 losses a season for the next 21 years before relocating to Kansas City for the 1955 season.

1972: The Swingin' A's finished with a 93-62 regular season record and held off the Chicago White Sox to capture a second straight American League West title...defeated the Detroit Tigers in five games in the American League Championship Series to advance to the World Series, where they defeated the heavily-favored Cincinnati Reds in seven games...the pitching staff, led by Jim "Catfish" Hunter (21-7), Ken Holtzman (19-11), John "Blue Moon" Odom (15-6) and closer Rollie Fingers (11-9, 21 saves), finished second in the American League with a 2.58

1929 World Champion Philadelphia Athletics

1929 PHILADELPHIA ATHLETICS – Front row: Mule Haas, Joe Boley, Homer Summa, Walter French, Carroll Yerkes, Earl Mack, Eddie Collins, Jim Cronin, Sammy Hale, Max Bishop; Middle row: Charlie Perkins, Eddie Rommel, Jimmy Foxx, Trainer E.E. Ebling, Business Manager R. Von Ohl, Manager Connie Mack, President Thomas Shibe, Kid Gleason, Howard Emhke, Jimmy Dykes, Mickey Cochrane; Top row: Bill Shores, Bevo Lebourveau, George Burns, Lefty Grove, Rube Walberg, Steve Pflueger, George Earnshaw, Al Simmons, Bing Miller, Bill Breckinridge, Jack Quinn

ERA...a contract dispute forced Vida Blue, who won both the AL Cy Young Award and league MVP honors a year before, to miss spring training and he did not make his first start until May 28th...led by Mike Epstein (26) and Reggie Jackson (25), the A's led the American League with 134 home runs...Jackson tore a hamstring muscle in the fifth game of the ALCS vs. Detroit and was sidelined for the World Series...Gene Tenace. who hit just .225 with five home runs during the regular season, hits a then-Fall Classic record four home runs to go along with a .348 average to earn World Series MVP honors.

1973: The A's claim their third straight AL West title with a 94-68 record and dispatch the Baltimore Orioles to win a hard-fought five-game ALCS...defeat the New York Mets in seven games to capture a second straight World Championship... Reggie Jackson leads the American League in home runs (32) and RBI (117) and hits .293 to earn AL MVP honors...after hitting just .143 against Baltimore in the ALCS. Jackson earns World Series MVP honors after hitting .310 with three doubles, a triple and a home run against the Mets... third baseman Sal Bando hits .287 with 29 home runs and 98 RBI while playing all 162 games at third base... All-Star shortstop Campy Campaneris



1930 PHILADELPHIA ATHLETICS – Front row: Joe Boley, Max Bishop, Jimmy Dykes, Eddie Collins, Manager Connie Mack, Kid Gleason, Eddie Rommel, Al Simmons, Mickey Cochrane; Middle row: Ralph Perkins, Frank Higgins, Homer Summa, Jimmy Foxx, Dibrell Williams, Bing Miller, Lefty Grove, Jimmy Moore, Charlie Perkins; Top row: Trainer Dr. E. E. Ebling, Leroy Mahaffey, George Ernshaw, George Haas, William Shores, Wally Schang, Coach Earl Mack and Jack Quinn

reaches the 150-hit plateau for the second consecutive season and for the sixth time in 10 years...hit .333 vs. Baltimore and set then-ALCS records for total bases (14) and stolen bases (3) and ties an ALCS record with two home runs...hit .290 with six runs, three stolen bases, a triple and home run vs. the Mets in the World Series... Dick Green bounces back from an injury-plagued 1972 campaign to set a then-Oakland record for highest fielding percentage by a second baseman (.988)...Bill North, acquired in a trade with the Cubs in the off-season, emerges as the A's everyday center fielder, but a late season ankle injury forces him to miss both the ALCS and World Series... catcher Ray Fosse is acquired from Cleveland during spring training and establishes career highs in games played (143), at bats (492), doubles (23) and triples (2)...pitching staff is paced by 20-game winners Catfish Hunter (21-5), Ken Holtzman (21-13) and Vida Blue (20-9)...Hunter posts his third straight 21-win season despite missing a month of the season with an injury...strung together 13-straight victories from June 2 to September 5... Hunter posted two wins over Baltimore in the ALCS, including a 3-0 shutout in Game 5...he kept his perfect record perfect in World Series play, winning Game 6 against the Mets...Holtzman wins seven games in the month of May and finishes with four shutouts among his 16 complete games...after a slow start, Blue wins 11 of his last 13 decisions down the stretch to notch his second 20-win season in just his third full Major League season...Blue tossed a team-high four shutouts during the season...Manager Dick Williams resigns shortly after the season after failing to come to terms on a new contract.



1972 OAKLAND A's – Front row: Matty Alou, Mike Hegan, bat boy Ron Pieraldi, Tim Cullen, Dick Green; Second row: Travelling secretary Tom Corwin, Bert Campaneris, Angel Mangual, Coach Jerry Adair, Coach Bill Posedel, Manager Dick Williams, Coach Vern Hoscheit, Coach Irv Noren, John "Blue Moon" Odom, Ted Kubiak; Third row: Trainer Joe Romo, Reggie Jackson, Gonzalo Marquez, Joe Horlen, Darold Knowles, Gene Tenace, Dal Maxvill, Sal Bando, Dave Hamilton, Vida Blue, Frank Ciensczyk; Fourth row: Joe Rudi, Don Mincher, Ken Holtzman, Rollie Fingers, George Hendrick, Bob Locker, Mike Epstein, Dave Duncan, Jim "Catfish" Hunter

1974: Under new manager Alvin Dark, the A's defeat the Los Angeles Dodgers to claim their third straight World Series...finish the regular season with a 90-72 record and win their fourth straight AL West title by five games over Texas...defeat the Baltimore Orioles in a four-game ALCS to set up the first ever All-California World Series against the Dodgers...Catfish Hunter captures the American League Cy Young Award after winning a career high 25 games to go along with a 2.49 ERA... Rollie Fingers makes a career high 76 appearances to set a then-Oakland record...he was named World Series MVP after chalking up a win, two saves and a 1.93 ERA in four appearances...Fingers earned the win in Game One as he worked 4.1 innings

in relief of Ken Holtzman...Campy Campaneris hits a career high .290 and steals over 30 bases for the 10th straight season...Campy batted .353 in five World Series games against the Dodgers...Joe Rudi led the AL in doubles (39) and total bases (287) while finishing third in RBI (99), fourth in slugging (.484) and fifth in hits (174)...Sal Bando finishes second in the American League with 103 RBI... he hit game winning home runs in the second and third games of the ALCS vs. Baltimore...Reggie Jackson starts the season by batting .399 with 15 home runs and 42 RBI over the first 50 games...he made his fifth All-Star Game appearance in six years and amassed over 3.5 million votes in the fan balloting, nearly 800,000 more than runner up Hank Aaron...after a blazing start. Jackson hits just .239



1973 OAKLAND A's – Front row: Reggie Jackson, Jim "Catfish" Hunter, Pat Bourque, batboy Ron Pieraldi, Dick Green, Vic Davalilo, Billy North; Second row: Bert Campaneris, Vida Blue, Paul Lindblad, Coach Jerry Adair, Coach Vern Hoscheit, Manager Dick Williams, Coach Irv Noren, Coach Wes Stock, Sal Bando, Gene Tenace; Third row: Trainer Joe Romo, traveling secretary Jim Bank, Angel Mangual, Jesus Alou, Joe Rudi, John "Blue Moon" Odom, Mike Andrews, Ted Kubiak, equipment manager Frank Ciensczyk; Fourth Row: Horacio Pina, Ken Holtzman, Deron Johnson, Rollie Fingers, Billy Conigliaro, Ray Fosse, Darold Knowles and Allan Lewis

with 14 home runs and 51 RBI over the final 104 games of the season...Claudell Washington made the jump from Double A to appear in 73 games and is named to Topps Rookie All-Star Team...

1989: The A's posted a regular season mark of 99-63 and finished seven games ahead of Kansas City in the American League West Division...defeated Toronto in five games to win a second straight American League pennant...swept the San Francisco Giants in the "Battle of the Bay" World Series, which will always be remembered for the devastating earthquake that struck on Oct. 17 at 5:04 pm, just minutes before the first pitch of Game 3 at Candlestick Park... for the second straight season, won more regular season games than any team in the Majors...never led the AL West by more than 4.5 games until the final week and never were more than three games out of the division lead... were an injury-plagued team for the first four months of the season as 11 different players spent time on the disabled list, including Jose Canseco, Mark McGwire, Storm Davis, Walt Weiss, Dennis Eckersley and Bob Welch...pitching staff posted the lowest ERA in the American League (3.09) for the second straight season...tossed a Major League-best 20 shutouts on the year...starting pitchers Dave Stewart (21-9), Mike Moore (19-11), Storm Davis (19-7) and Bob Welch (17-8)—combined for a 76-35 record with a 3.25 ERA... Stewart became the first pitcher to string together three 20-win seasons since Hall of Famer Jim Palmer accomplished the feat from 1975-78...became just the second player in Oakland history to reel off three straight 20-win seasons since Catfish Hunter won 20 or more games during a four year stretch from 1971-74...was 4-0 in four postseason starts and earned World Series MVP honors...third

1974 World Champion Oakland Athletics

1974 OAKLAND A's – Front row: Jim "Catfish" Hunter, Dal Maxvill, Angel Mangual, Jim Holt; Second row: Bert Campaneris, Paul Lindblad, Vida Blue, Coach Bob Hofman, Coach Bobby Winkles, Manager Alvin Dark, Coach Wes Stock, Coach Jerry Adair, Sal Bando, Ted Kubiak, Billy North; Third row: Trainer Joe Romo, Traveling secretary Jim Bank, Herb Washington, Reggie Jackson, Jesus Alou, Dave Hamilton, Glenn Abbott, Joe Rudi, Ray Fosse, Dick Green, Phil Garner, Equipment manager Frank Ciensczyk; Top row: Claudell Washington, Gene Tenace, Larry Haney, Ken Holtzman, Rollie Fingers, John "Blue Moon" Odom, Darold Knowles

baseman Carney Lansford set an Oakland single-season record with a .336 batting average, which was the second best mark in the AL...offense received a tremendous boost when the team reacquired Oakland native Rickey Henderson in a trade with the New York Yankees on June 20th... Henderson hit .294 and reached base safely in 80 of the 85 games he played with Oakland down the stretch...tied Wade Boggs for the AL lead in runs scored (113) and topped the loop with a career high 126 walks...was named ALCS MVP after hitting .400 with 15 total bases, eight runs scored, five RBI and seven walks in five games vs. the Blue Javs...hit a combined .441 in nine postseason games... Dave Parker topped the team with 97

The Championship Years, continued

RBI to go along with 22 home runs... McGwire ranked third in the AL with 33 home runs and ranked 10th in RBI (95)...Mike Gallego, who was thrust into the starting shortstop's role with Weiss sidelined for 65 games with an injury, finished the season with career highs in virtually every offensive category, including average (.252), runs (45). hits (90) home runs (3) and RBI (30)...Canseco. who won AL MVP honors the year before, missed the first 88 games of the season due to a stress fracture of the hook of the hamate bone in his left hand...despite missing the first half of the season, still managed to finish third on the team in homers (17) and fourth in RBI (57)...hit a tremendous home run in Game 4 of the ALCS off Mike Flanagan, a blast that carried into the fifth deck in Toronto's SkyDome.



1989 OAKLAND A's – In front: Bat Boy Tori Lewis, Bat Boy Evan Mattrai, Bat Boy Brian Caskey; Front row: Mike Gallego, Jim Corsi, Felix Jose, Hitting Coach Merv Rettenmund, First Base Coach Dave McKay, Third Base Coach Rene Lachemann, Manager Tony La Russa, Pitching Coach Dave Duncan, Bullpen Coach Art Kusnyer, Bench Coach Tommy Reynolds, Glenn Hubbard, Matt Sinatro, Luis Polonia, Stan Javier; Second row: Traveling Secretary Mickey Morabito, Equipment manager Frank Ciensczyk, Jose Canseco, Storm Davis, Dennis Eckersley, Bob Welch, Carney Lansford, Mark McGwire, Eric Plunk, Dave Parker, Trainer Barry Weinberg, Assistant Trainer Larry Davis; Top row: Tony Phillips, Todd Burns, Brian Snyder, Dave Henderson, Ron Hassey, Greg Cadaret, Mike Moore, Dave Stewart, Walt Weiss, Gene Nelson, Terry Steinbach, Rick Honeycutt, Curt Young

ALL-TIME POSTSEASON RESULTS

AMERICAN LEAGUE DIVISION SERIES

	_			_				
1981	Date	Site	W/L	Score	Winner	Loser	Save	Attendance
1	10/6	at Kansas City	W	4-0	NORRIS	LEONARD		40,592
2	10/7	at Kansas City	W	2-1	McCATTY	Jones		40,274
3	10/8	at Oakland	W	4-1	Langford	Gura	Beard	40,002
2000	Date	Site	W/L	Score	Winner	Loser	Save	Attendance
1	10/3	at Oakland	W	5-3	Heredia	Clemens	Isringhausen	47,360
2	10/4	at Oakland	L	0-4	Pettitte	Appier	Rivera	47,860
3	10/6	at New York	L	2-4	Hernandez	HUDSON	Rivera	56,606
4	10/7	at New York	W	11-1	Zito	Clemens		56,915
5	10/8	at Oakland	L	5-7	Stanton	Heredia	Rivera	41,170
2001	Date	Site	W/L	Score	Winner	Loser	Save	Attendance
1	10/10	at New York	W	5-3	Mulder	Clemens	Isringhausen	56,697
2	10/11	at New York	W	2-0	Hudson	Pettitte	Isringhausen	56,684
3	10/13	at Oakland	L	0-1	Mussina	Zito	Rivera	55,861
4	10/14	at Oakland	L	2-9	Hernandez	Lidle		43,681
5	10/15	at New York	L	3-5	Stanton	Mulder	Rivera	56,642
2002	Date	Site	W/L	Score	Winner	Loser	Save	Attendance
1	10/1	at Oakland	L	5-7	Radke	Lilly	Guardado	34,853
2	10/2	at Oakland	W	9-1	Mulder	Mays		31,953
3	10/4	at Minnesota	W	6-3	Zito	Reed	Koch	55,932
4	10/5	at Minnesota	L	2-11	Milton	Hudson		55,960
5	10/6	at Oakland	L	4-5	Radke	Mulder		32,146
2003	Date	Site	W/L	Score	Winner	Loser	Save	Attendance
1	10/1	at Oakland	W	5-4 (12)	Harden	Lowe		50,606
2	10/2	at Oakland	W	5-1	Zito	Wakefield		36,305
3	10/4	at Boston	L	1-3 (11)	Williamson	Harden		35,460
4	10/5	at Boston	L	4-5	Williamson	Foulke		35,048
5	10/6	at Oakland	L	3-4	Martinez	Zito	Lowe	49,397

2006	Date	Site	W/L	Score	Winner	Loser	Save	Attendance
l	10/3	at Minnesota	W	3-2	Zito	Santana	Street	55,54
-	10/4	at Minnesota	W	5-2	Calero	Neshek	Street	55,71
3	10/6	Minnesota	W	8-3	Haren	Radke		35,69
AMER	ICAN LE	AGUE CHAMPIO	NSHIP SE	ERIES				
1971	Date	Site	W/L	Score	Winner	Loser	Save	Attendanc
	10/3	at Baltimore	L	3-5	McNally	Blue	Watt	42,62
-	10/4	at Baltimore	L	1-5	CUELLAR	HUNTER		35,00
3	10/5	at Oakland	L	3-5	PALMER	Segui		33,17
1972	Date	Site	W/L	Score	Winner	Loser	Save	Attendance
1	10/7	at Oakland	W	3-2 (11)	Fingers	Lolich		29,53
2	10/8	at Oakland	W	5-0	ODOM	Fryman		31,08
3	10/10	at Detroit	L	0-3	COLEMAN	Holtzman		41,15
1	10/11	at Detroit	L	3-4 (10)	Hiller	Horlen		37,61
5	10/12	at Detroit	W	2-1	Odom	Fryman	Blue	50,27
1973	Date	Site	W/L	Score	Winner	Loser	Save	Attendanc
l	10/6	at Baltimore	L	0-6	PALMER	Blue		41,27
2	10/7	at Baltimore	W	6-3	Hunter	McNally	Fingers	48,42
3	10/9	at Oakland	W	2-1 (11)	HOLTZMAN	CUELLAR		34,46
4	10/10	at Oakland	L	4-5	Jackson	Fingers		27,49
5	10/11	at Oakland	W	3-0	HUNTER	Alexander		24,26
1974	Date	Site	W/L	Score	Winner	Loser	Save	Attendance
1	10/5	at Oakland	L	3-6	Cuellar	Hunter		41,60
2	10/6	at Oakland	W	5-0	HOLTZMAN	McNally		42,81
3	10/8	at Baltimore	w	1-0	BLUE	PALMER		32,06
1	10/9	at Baltimore	W	2-1	Hunter	Cuellar	Fingers	28,13
1075	Data	Cita	W/L	C	Winner	1	Caus	Attendana
1975	Date 10/4	Site at Boston		Score 1-7	Winner TIANT	Loser Holtzman	Save	Attendance
1			L				D	35,57
2 3	10/5 10/7	at Boston at Oakland	L L	3-6 3-5	Moret Wise	Fingers Holtzman	Drago Drago	35,578 49,358
							· ·	,
1981	Date	Site	W/L	Score	Winner	Loser	Save	Attendance
1	10/13	at New York	L	1-3	John	Norris	Gossage	55,74
2	10/14	at New York	L	3-13	Frazier	McCatty		48,49
3	10/15	at Oakland	L	0-4	Righetti	Keough		47,30
1988	Date	Site	W/L	Score	Winner	Loser	Save	Attendance
1	10/5	at Boston	W	2-1	Honeycutt	HURST	Eckersley	34,10
2	10/6	at Boston	W	4-3	Nelson	Smith	Eckersley	34,60
3	10/8	at Oakland	W	10-6	Nelson	Boddicker	Eckersley	49,26
4	10/9	at Oakland	W	4-1	Stewart	Hurst	Eckersley	49,40
1989	Date	Site	W/L	Score	Winner	Loser	Save	Attendance
1	10/3	at Oakland	W	7-3	Stewart	Stieb		49,43
2	10/4	at Oakland	W	6-3	Moore	Stottlemyre	Eckersley	49,44
3	10/6	at Toronto	L	3-7	Key	Davis	,	50,26
4	10/7	at Toronto	W	6-5	Welch	Flanagan	Eckersley	50,070
5	10/8	at Toronto	W	4-3	Stewart	Stieb	Eckersley	50,024
1990	Date	Site	W/L	Score	Winner	Loser	Save	Attendance
1	10/6	at Boston	W	9-1	Stewart	Andersen		35,19
2	10/7	at Boston	W	4-1	Welch	Harris	Eckersley	35,070
3	10/9	at Oakland	W	4-1	Moore	BODDICKER	Eckersley	49,020
4	10/10	at Oakland	W	3-1	Stewart	Clemens	Honeycutt	49,05
1992	Date	Site	W/L	Score	Winner	Loser	Save	Attendance
1	10/7	at Toronto	W	4-3	Russell	MORRIS	Eckersley	51,039
2	10/8	at Toronto	Ľ	1-3	Cone	Moore	Henke	51,114
3	10/10	at Oakland	Ĺ	5-7	Guzman	Darling	Henke	46,91
1	10/10	at Oakland	Ĺ	6-7 (11)	Ward	Downs	Henke	47,73
	10/11	at Oakland	W	6-7 (11)	STEWART	Cone	1 ICHING	44,95
5	10/12	at Oakland at Toronto	VV L	6-2 2-9	Guzman	Moore		
6	10/14	at ioioiilo	L	Z-3	Guzillali	IVIOUI		51,33

All-Time Postseason Results, continued

2006	Date	Site	W/L	Score	Winner	Loser	Save	Attendance
1	10/10	Detroit	L	1-5	Robertson	Zito		35,655
2	10/11	Detroit	L	5-8	Verlander	Loaiza	Jones	36,168
3	10/13	at Detroit	L	0-3	Rogers	Harden	Jones	41,669
4	10/14	at Detroit	L	3-6	Ledezma	Street		42,967
WORL	D SERIE	S						
1905	Date	Site	W/L	Score	Winner	Loser	Save	Attendance
1	10/9	at Philadelphia	L	0-3	MATHEWSON	PLANK		17,955
2	10/10	at New York	W	3-0	BENDER	McGinnity		24,992
3	10/12	at Philadelphia	L	0-9	MATHEWSON	COAKLEY		10,991
4	10/13	at New York	L	0-1	McGINNITY	PLANK		13,598
5	10/14	at New York	L	0-2	MATHEWSON	BENDER		24,187
1910	Date	Site	W/L	Score	Winner	Loser	Save	Attendance
1	10/17	at Philadelphia	W	4-1	BENDER	Overall		26,891
2	10/18	at Philadelphia	W	9-3	COOMBS	Brown		24,597
3	10/20	at Chicago	W	12-5	COOMBS	McIntire		26,210
4	10/22	at Chicago	L	3-4 (10)	Brown	BENDER		19,150
5	10/23	at Chicago	W	7-2	COOMBS	BROWN		27,374
1911	Date	Site	W/L	Score	Winner	Loser	Save	Attendance
1	10/14	at New York	L	1-2	MATHEWSON	BENDER		38,281
2	10/16	at Philadelphia	W	3-1	PLANK	Marguard		26,286
3	10/17	at New York	W	3-2 (11)	COOMBS	MATHEWSON		37,216
4	10/24	at Philadelphia	W	4-2	BENDER	Mathewson		24,355
5	10/25	at New York	L	3-4 (10)	Crandall	Plank		33,228
6	10/26	at Philadelphia	W	13-2	BENDER	Ames		20,485
1913	Date	Site	W/L	Score	Winner	Loser	Save	Attendance
1	10/7	at New York	W	6-4	BENDER	Marquard		36,291
2	10/8	at Philadelphia	L	0-3 (10)	MATHEWSON	PLANK		20,563
3	10/9	at New York	W	8-2	BUSH	Tesreau		36,896
4	10/10	at Philadelphia	W	6-5	BENDER	Demaree		20,568
5	10/11	at New York	W	3-1	PLANK	MATHEWSON		36,632
1914	Date	Site	W/L	Score	Winner	Loser	Save	Attendance
1	10/9	at Philadelphia	L	1-7	RUDOLPH	Bender		20,562
2	10/10	at Philadelphia	L	0-1	JAMES	PLANK		20,562
3	10/12	at Boston	L	4-5 (12)	James	BUSH		35,520
4	10/13	at Boston	L	1-3	RUDOLPH	Shawkey		34,365
1929	Date	Site	W/L	Score	Winner	Loser	Save	Attendance
1	10/8	at Chicago	W	3-1	EHMKE	Root		50,740
2	10/9	at Chicago	W	9-3	Earnshaw	Malone		49,987
3	10/11	at Philadelphia	L	1-3	BUSH	EARNSHAW		29,921
4 5	10/12 10/14	at Philadelphia at Philadelphia	W	10-8 3-2	Rommel Walberg	Blake MALONE		29,921 29,921
					•		•	
1930 1	Date 10/1	Site at Philadelphia	W/L W	Score 5-2	Winner GROVE	Loser GRIMES	Save	Attendance 32,295
2	10/1	at Philadelphia	W	6-1	EARNSHAW	Rhem		32,295
3	10/2	at St. Louis	L	0-1	HALLAHAN	Walberg		36,944
4	10/5	at St. Louis	Ĺ	1-3	HAINES	GROVE		39,946
5	10/6	at St. Louis	W	2-0	Grove	GRIMES		38,844
6	10/8	at Philadelphia	W	7-1	EARNSHAW	Hallahan		32,295
1931	Date	Site	W/L	Score	Winner	Loser	Save	Attendance
1	10/1	at St. Louis	W	6-2	GROVE	Derringer	5410	38,529
2	10/1	at St. Louis	Ľ	0-2	HALLAHAN	EARNSHAW		35,947
3	10/5	at Philadelphia	Ĺ	2-5	GRIMES	Grove		32,295
4	10/6	at Philadelphia	W	3-0	EARNSHAW	Johnson		32,295
5	10/7	at Philadelphia	Ĺ	1-5	HALLAHAN	Hoyt		32,295
6	10/9	at St. Louis	W	8-1	GROVE	Derringer		39,401
7	10/10	at St. Louis	Ľ	2-4	Grimes	Earnshaw		20,805
								-,

1972	Date	Site	W/L	Score	Winner	Loser	Save	Attendance
1	10/14	at Cincinnati	W	3-2	Holtzman	Nolan	Blue	52,918
2	10/15	at Cincinnati	W	2-1	Hunter	Grimsley	Fingers	53,244
3	10/18	at Oakland	L	0-1	Billingham	Odom	Carroll	49,410
4	10/19	at Oakland	W	3-2	Fingers	Carroll		49,410
5	10/20	at Oakland	L	4-5	Grimsley	Fingers	Billingham	49,410
6	10/21	at Cincinnati	L	1-8	Grimsley	Blue	Hall	52,737
7	10/22	at Cincinnati	W	3-2	Hunter	Borbon	Fingers	56,040
1973	Date	Site	W/L	Score	Winner	Loser	Save	Attendance
1	10/13	at Oakland	W	2-1	Holtzman	Matlack	Knowles	46,021
2	10/14	at Oakland	L	7-10 (12)	McGraw	Fingers	Stone	49,151
3	10/16	at New York	W	3-2 (11)	Lindblad	Parker	Fingers	54,817
4	10/17	at New York	L	1-6 ` ′	Matlack	Holtzman	Sadecki	54,817
5	10/18	at New York	L	0-2	Koosman	Blue	McGraw	54,817
6	10/20	at Oakland	W	3-1	Hunter	Seaver	Fingers	49,333
7	10/21	at Oakland	W	5-2	Holtzman	Matlack	Knowles	49,333
4074	Dete	Site	W/L	C	Minner	1	Caus	Attandanas
<u>1974</u> 1	Date 10/12		W	Score 3-2	Winner	Loser Messersmith	Save Hunter	Attendance 55,974
	10/12	at Los Angeles		3-2 2-3	Fingers			
2		at Los Angeles	L		Sutton	Blue	Marshall	55,989
3	10/15	at Oakland	W	3-2	Hunter	Downing	F:	49,347
4	10/16	at Oakland	W	5-2	Holtzman	Messersmith	Fingers	49,347
5	10/17	at Oakland	W	3-2	Odom	Marshall	Fingers	49,347
1988	Date	Site	W/L	Score	Winner	Loser	Save	Attendance
1	10/15	at Los Angeles	L	4-5	Pena	Eckersley		55,983
2	10/16	at Los Angeles	L	0-6	HERSHISER	Davis		56,051
3	10/18	at Oakland	W	2-1	Honeycutt	Howell		49,316
4	10/19	at Oakland	L	3-4	Belcher	Stewart	Howell	49,317
5	10/20	at Oakland	L	2-5	HERSHISER	Davis		49,317
1989	Date	Site	W/L	Score	Winner	Loser	Save	Attendance
1	10/14	at Oakland	W	5-0	STEWART	Garrelts		49,385
2	10/15	at Oakland	W	5-1	Moore	Reuschel		49,388
3	10/27	at San Francisco	W	13-7	Stewart	Garrelts		62,038
4	10/28	at San Francisco	W	9-6	Moore	Robinson	Eckersley	62,032
1990	Date	Site	W/L	Score	Winner	Loser	Save	Attendance
1	10/16	at Cincinnati	L L	0-7	Rijo	Stewart	Jave	55,830
2	10/10	at Cincinnati	Ĺ	4-5 (10)	Dibble	Eckersley		55,832
3	10/17	at Oakland	Ĺ	4-3 (10) 3-8		,		48,269
3	10/19	at Oakland at Oakland	L	3-8 1-2	Browning	Moore	Muses	
4	10/20	at Oakianu	L	1-2	Rijo	STEWART	Myers	48,613
Capitals	denote coi	mplete game.						

MOST RECENT TRADES WITH EACH TEAM

Arizona Acquired OF Conor Jackson and cash for minor league P Sam Demel, June 15, 2010.

Atlanta Acquired P Joey Devine and P Jamie Richmond for OF Mark Kotsay and cash considerations, January 14,

Baltimore Acquired minor league P Ross Wolf and cash for C/IF Jake Fox, June 22, 2010. Boston Acquired minor league P Fabian Williamson for IF Eric Patterson, June 26, 2010.

Chicago-AL Acquired OF Ryan Sweeney, LHP Gio Gonzalez and RHP Fautino De Los Santos for OF Nick Swisher,

January 3, 2008.

Acquired IF Jake Fox, IF Aaron Miles and cash for P Jeff Gray, minor league P Ronny Morla and minor league Chicago-NL

OF Matt Spencer, December 3, 2009.

Cincinnati Acquired IF Adam Rosales and OF Willy Tayeras for IF Aaron Miles and a player to be named later. February

2. 2010.

Florida

Cleveland Acquired P Roy Smith for cash considerations on November 13, 2002.

Colorado Acquired minor league P Ethan Hollingsworth for P Clayton Mortensen, January 24, 2011.

Detroit Acquired P Jeff Weaver for IF Carlos Pena, minor league P Franklyn German and a player to be named later (P Jeremy Bonderman on Aug. 22) on July 5, 2002; trade was part of a three-team deal in which the A's

traded Weaver to New York-AL for P Ted Lilly and minor leaguers John-Ford Griffin and Jason Arnold).

Acquired P Mark Redman for P Mike Neu and minor league P Bill Murphy on December 16, 2003

Houston Acquired P Kirk Saarloos for P Chad Harville on April 17, 2004.

Kansas City Acquired OF David DeJesus for P Vin Mazzaro and minor league P Justin Marks, November 10, 2010.

Most Recent Trades With Each Team, continued

Los Angeles-AL Acquired P Omar Olivares and IF Randy Velarde for minor leaguers OF Jeff DaVanon, OF Nathan Haynes

and P Elvin Nina on July 21, 1999.

Los Angeles-NL Acquired OF Milton Bradley and IF Antonio Perez in exchange for OF Andre Ethier, December 13, 2005

Milwaukee Acquired IF Keith Ginter for P Justin Lehr and OF Nelson Cruz, December 15, 2004.

Minnesota Acquired minor league IF Tyler Ladendorf for IF Orlando Cabrera, July 31, 2009

New York-AL Acquired P Chris Hammond for P Eduardo Sierra and minor league INF J.T. Stotts on December 18, 2003

New York-NL Philadelphia Acquired P Frank Brooks for a player to be named later on December 15, 2003

Acquired P Frank Brooks for a player to be named later on December 15, 2003

Acquired IF Adrian Cardenas, P Josh Outman and OF Matt Spencer for P Joe Blanton, July 17, 2008.

Philadelphia Acquired IF Adrian Cardenas, P Josh Outman and OF Matt Spencer for P Joe Blanton, July 17, 2008.

Pittsburgh Acquired C Jason Kendall and cash in exchange for P Mark Redman, P Arthur Rhodes and cash, November

27, 2004.

St. Louis Acquired P Clayton Mortensen and minor league IF Brett Wallace and OF Shane Patterson for OF Matt

Holliday, July 24, 2009

San Diego Acquired IF Kevin Kouzmanoff and minor league IF Eric Sogard for OF Scott Hairston and OF Aaron

Cunningham, January 16, 2010

San Francisco Acquired OF Ernest Riles for OF Darren Lewis and minor league P Pedro Pena on December 4, 1990.

Seattle Acquired minor league P Justin Souza for IF Jack Hannahan, July 11, 2009

Tampa Bay Acquired OF Ryan Goleski in exchange for cash considerations, December 7, 2006.

Texas Acquired P Guillermo Moscoso for minor league P Ryan Kelly, January 8, 2011.

Toronto Acquired minor league Ps Trystan Magnuson and Daniel Farquhar for OF Rajai Davis, Nov. 17, 2010.

Washington Acquired OF Josh Willingham for P Henry Rodriguez and OF Corey Brown, December 16, 2010.

ATHLETICS ALL-TIME ROSTER

A	
Abad, Andy2001	
Abbott, Glenn 1973-76	
Abbott, Kurt1993, 98	
Aber, Al1957	
Abernathy, Tal 1942-44	
Acosta, Merito1918	
Acre, Mark 1994-97	
Adams, Dick1947	
Adams, Mike1978	
Adams, Willie 1918-19	
Adams, Willie 1996-97	
Adkins, Dick1942	
Afenir, Troy 1990-91	
Aker, Jack 1964-68	
Akerfelds, Darrel1986	
Aldrete, Mike 1993-95	
Alexander, Gary1978	
Alexander, Matt 1975-77	
Allen, Bob1919	
Allen, Dick1977	
Allison, Dana1991	
Almon, Bill	
Alou, Felipe 1970-71	
Alou, Jesus 1973-74	
Alou, Matty1972	
Alston, Dell1978	
Alusik, George 1962-64	
Alyea, Brant1972	
Ambler, Wayne 1937-39	
Ancker, Walter1915	
Anderson, Brett 2009-10	
Anderson, Dwain 1971-72	
Anderson, Walter1917, 19	
Andrews, Elbert1925	
Andrews, Mike1973	
Andujar, Joaquin 1986-87	
Appier, Kevin 1999-00	
Applegate, Fred1904	
Archer, Fred 1936-37	

Archer, Jim	1993 977-82 1906 1946 1911 1989 1943 982, 86 , 50-56 983-86 909-10
B Babe, Loren Babich, Johnny. 1 Babitt, Shooty Bacon, Eddie Bagwell, Bill Bahnsen, Stan 1 Bailey, Andrew 2 Bailey, Gene Baines, Harold 1 Bair, Doug 15 Baisey, Jeff Baker, Bock Baker, Bock Baker, Dusty 1 Baker, Frank 1 Baker, Frank 1 Baker, Steve 1 Bando, Chris Bando, Chris Bando, Chris Bandston, Everett Bankston, Wes Barbee, Dave Barna, Babe 1 Barr, Scotty 1 Barr, Scotty 1 Barr, Scotty 1 Barr, Scotty 1 Barrett, Bill 1	940-41 1981 11917 990-92 977, 86 908-14 985-86 908-14 1927 1989 966-76 1915 2088

1933
1912
1908-15
1904
1906-07
1938
2007-10
1905
1961-63
دס-۱ ספו ۱۸۵۶
1927
1917
1986
1996-97
1996
1976
1960-61
1918
1924-26
1956, 58
1976, 88
1989
1980-83
1999-00
1939-42
2000
1982
1959
1997-98
00-01
1903-14
1943, 46
1934-35
1922
1987
1901-02
1994-97
1925
34-36, 38
1906-07
1944-46
1344-40

Bertoia, RenoBesse, Herman. 194	1961
Besse, Herman. 194	10-43, 46
Bettendorf, Jeff	1984
Bevan, Hal	1952. 55
Biasatti, Hank	
Biabee, Lyle	1920
Binks. George	1947-48
Birtsas, Tim	1985-86
Bishop, Bill	
Bishop, Charlie	
Bishop, Max	1924-33
Bitker, Joe	1990
Black, Don	1943-45
Blackwell, Ewell	
Blaeholder, George.	
Blair, Buddy	1942
Blake, Ed	1957
Blanchard, Johnny	
Blanco, Gil	
Blankenship, Lance	1988-93
Blanton, Joe	2004-08
Blasingame, Don	1966
Blefary, Curt	1971-72
Blemker, Ray	1960
Blevins, Jerry	2007-10
Blowers, Mike	1998
Blue, Bert	1908
Blue, Vida	
Boak, Chet	
Boardman, Charlie	1913-14
Bocachica, Hiram	2005-07
Bochte, Bruce	
Bodie, Ping	
Boever, Joe	
Bogle, Warren	1968
Bohen, Pat	1913
Boley, Joe	1927-32
Bollweg, Don	
Bonner, Frank	
Bonser, Boof	
DOI 1301, DOUI	2010

Boone, Dan1919	Burgo, Bill 1943-44	Chapman, Fred 1939-41	Cox, Glenn 1955-58
Boone, Ray1959	Burke, Glenn 1978-79	Chapman, John1924	Cox, Jeff 1980-81
Bordi, Rich 1980-81, 88	Burnette, Wally 1956-58	Chapman, Sam 1938-41,	Coyne, Toots1914
Bordick, Mike 1990-96	Burns, Dennis 1923-24	45-51	Crabb, Roy1912
Bosetti, Rick 1981-82	Burns, George 1918-20, 29	Charles, Ed 1962-67	Craddock, Walt . 1955-56, 58
	-	Chavarria, Ossie 1966-67	Craig, George1907
Bosman, Dick 1975-76	Burns, Joe 1944-45		
Bostick, Henry1915	Burns, Todd 1988-91	Chavez, Eric 1998-2010	Cramer, Bobby2010
Bournigal, Rafael 1996-98	Burris, Ray1984	Chiti, Harry 1958-60	Cramer, Doc 1929-35
Bourque, Pat 1973-74	Burroughs, Jeff 1982-84	Chitren, Steve 1990-91	Crane, Sam 1914-16
Bowen, Rob 2007-08	Burrows, John1943	Chouinard, Bobby1996	Crawford, Willie1977
Bowers, Cedrick2010	Burrus, Dick 1919-20	Christenson, Ryan 1998-01	Crimian, Jack1956
Bowie, Jim1994	Burtschy, Moe 1950-51,	Christopher, Russ 1942-47	Crisp, Coco2010
Bowie, Micah 2002-03	54-56	Cias, Darryl1983	Cronin, Jim1929
Bowles, Charlie1943, 45	Busch, Ed 1943-45	Cicero, Joe1945	Crosby, Bobby 2003-09
Bowlin, Weldon1967	Buschhorn, Don1965	Cihocki, Ed 1932-33	Cross, Lave 1901-05
Bowman, Joe1932	Bush, Joe 1912-17, 28	Cimoli, Gino 1962-64	Cross, Monte 1902-07
Bowsfield, Ted 1963-64	Buxton, Ralph1938	Ciola, Lou1943	Crowell, Cap 1915-16
Boyd, Bob1961	Bynum, Freddie2005	Cipriani, Frank1961	Crowson, Woody1945
Boyer, Clete 1955-57	Byrd, Harry 1950, 52-53	Cissell, Bill1937	Cruthers, Press 1913-14
Boyer, Cloyd1955	Byrnes, Eric 2000-05	Clark, Allie 1951-53	Cruz, Fausto 1994-95
Braden, Dallas 2007-10	Byrnes, Jim1906	Clark, Doug2006	Cruz, Juan2005
	Byrries, Jirr1900		
Bradford, Bill1956	С	Clark, Jermaine2005	Cullen, Tim1972
Bradford, Chad 2001-04		Clark, Ron 1971-72	Culler, Dick1936
Bradley, Bert1983	Cabrera, Orlando2009	Claset, Gowell1933	Cunningham, Aaron 2008-09
Bradley, Milton 2006-07	Cadaret, Greg 1987-89	Clinton, Lou1965	Cunningham, Mike1906
Bradshaw, Dallas1917	Cahill, Trevor 2009-10	Clyde, Tom1943	Curry, Jim1909
Brancato, Al 1939-41, 45	Cain, Sugar 1932-35	Coakley, Andy 1902-06	Cust, Jack 2007-10
Branom, Dud1927	Calero, Kiko 2005-08	Cobb, Ty 1927-28	,
Brant, Marshall1983	Caligiuri, Fred 1941-42	Cochrane, Mickey 1925-33	D
	Callahan, Ben1983		D'Acquisto, John1982
Brazill, Frank 1921-22	· '	Codiroli, Chris 1982-87	
Breckinridge, Bill1929	Callaway, Frank 1921-22	Colangelo, Mike2002	Daley, Bud 1958-61
Breslow, Craig 2009-10	Camacho, Ernie1980	Colavito, Rocky1964	Daley, Pete1960
Bressler, Rube 1914-16	Cameron, Kevin2009	Colbert, Nate1976	Daley, Tom 1913-14
Brewer, Billy1997	Campaneris, Bert 1964-76	Coleman, Ed 1932-35	Daly, Bert1903
Brickley, George1913	Campbell, Kevin 1991-93	Coleman, Joe1942,	Damon, Johnny2001
Briggs, John1960	Candiotti, Tom 1998-99	46-51, 53	Damrau, Harry1915
Briscoe, John 1991-96	Canseco, Jose 1985-92, 97	Coleman, Joe 1977-78	Daney, Art1928
	Canseco, Ozzie1990		Danforth, Dave1911-12
Brissie, Lou 1947-51		Coleman, Ray1948	
Brito, Tilson1997	Cantrell, Guy1927	Coleman, Rip1957, 59	Danner, Buck1915
Broberg, Pete1978	Carey, Andy 1960-61	Collamore, Allan1911	Darling, Ron 1991-95
Brooks, Bobby 1969-72	Carr, Charlie1901	Collins, Dave1985	Davalillo, Vic 1973-74
Brosius, Scott 1991-97	Carrasquel, Chico1958	Collins, Eddie 1906-14,	DaVanon, Jeff2007
Brouthers, Art1906	Carroll, Doc1916	27-30	Davidson, Claude1918
Brown, Andrew 2007-08	Carroll, Tom1959	Collins, Eddie 1939, 41-42	Davies, Chick 1914-15
Brown, Boardwalk1911-14	Carson, Matt 2009-10	Collins, Jimmy 1907-08	Davis, Bob1958, 60
	Carter, Chris2010		Davis, Bud1915
Brown, Darrell1982		Collins, Zip1921	
Brown, Dee2007	Carter, Nick1908	Cone, Bob1915	Davis, Crash 1940-42
Brown, Emil2008	Carter, Sol1931	Conigliaro, Billy1973	Davis, Harry. 1901-11, 13-17
Brown, Jeremy2006	Carty, Rico1973, 78	Connelly, Bill1945	Davis, Mike 1980-87
Brown, Jim1916	Cascarella, Joe 1934-35	Connelly, Steve1998	Davis, Rajai 2008-10
Brown, Larry 1971-72	Casilla, Santiago 2004-09	Conrad, Brooks2008	Davis, Storm 1987-89, 93
Brown, Norm1943, 46	Caster, George 1934-35,	Conroy, Bill 1935-37	Davis, Tod1949, 51
Brown, Ollie1972	37-40	Conroy, Tim 1978, 82-85	Davis, Tommy 1970-71
	Castiglia, Jim1942	Consolo, Billy1962	Dawley, Bill1989
Browne, Jerry 1992-93	Castillo, Alberto2005		Dean, Chubby 1936-41
Bruce, Lou1904	l	Conway, Owen1915	
Brucker, Earle 1937-40, 43	Castro, Luis1902	Coombs, Bobby1933	Del Greco, Bobby 1961-63
Brucker, Earle1948	Castro, Ramon2004	Coombs, Jack 1906-14	Delsing, Jim1960
Bruggy, Frank 1922-24	Cater, Danny 1966-69	Cooper, Pat 1946-47	DeMaestri, Joe 1953-59
Brumley, Mike1994	Caudill, Bill1984, 87	Corcoran, Art1915	DeMars, Billy1948
Brunet, George 1956-57,	Caulfield, Jake1946	Corsi, Jim 1988-89,	Denorfia, Chris 2008-09
59-60	Causey, Wayne 1961-66	92, 95-96	Derrick, Claud 1910-12
	Ceccarelli, Art 1955-56	Cosey, Ray1980	Derry, Russ1946
Bryan, Billy	Cepeda, Orlando1972		Desautels, Gene1946
Bryant, Derek1979		Cottrell, Ensign1913	
Buck, Travis 2007-10	Cerv, Bob	Coughtry, Marlan1962	DeShong, Jimmie1932
Budaska, Mark1978, 81	Cey, Ron1987	Courtney, Clint1961	Devine, Joey2008
Bullock, Red1936	Chalk, Dave1979	Coveleski, Stan1912	Dickson, Jim 1965-66
Burgmeier, Tom 1983-84	Chant, Charlie1975	Covington, Wes1961	Dickson, Murry 1958-59

Athletics All-Time Roster, continued

Dietrich, Bill 1933-36, 47-48	Engle, Charlie1925-26	Freitas, Tony1932-33	Graff, Milt 1957-58
Dillinger, Bob1950	Epps, Hal1944	French, Pat1917	Grant, Mudcat 1970-71
Dilone, Miguel 1978-79	Epstein, Mike1971-72	French, Walter 1923, 25-29	Gray, Dolly 1924-27
DiNardo, Lenny 2007-08	Eschen, Larry1942	Fricano, Marion 1952-55	Gray, Jeff 2008-09
Ditmar, Art 1954-56, 61-62	Esposito, Sammy1963	Fritz, Charlie1907	Gray, Johnny 1954-55
Divis, Moxie1916	Essegian, Chuck1961, 63	Fritz, Harry1913	Green, Dick 1963-74
Dixon, Sonny 1954-55	Essian, Jim1978-80, 84	Fuentes, Tito1978-78	Green, Joe1924
			Gregg, Vean1918
Dobson, Chuck. 1966-71, 73	Estalella, Bobby 1943-45, 49	Fuhrman, Ollie1922	
Dolan, Joe1901	Etherton, Seth2005	Fulghum, Dot	Grevell, Bill1919
Donahue, Pat1910	Etten, Nick1938-39	Fultz, Dave1901-02	Grieve, Ben 1997-00
Donaldson, John 1966-70,	Eveland, Dana2008-09	Furmaniak, J.J2007	Griffeth, Lee1946
74	Everidge, Tommy2009	Fyhrie, Mike2001-02	Griffin, Alfredo 1985-87
Donaldson, Josh2010	Ewoldt, Art1919		Griffin, Ivy 1919-21
Dotel, Octavio 2004-05	_	G	Griffin, Pug1917
Dougherty, Jim1998	F	Galan, Augie 1949	Grilli, Guido1966
Dowd, Snooks1919	Fagan, Everett1943, 46	Gallagher, Sean2008-09	Grim, Bob 1958-59, 62
Downing, Al1970	Fahey, Frank1918	Gallego, Mike 1985-91, 95	Grimes, Oscar1946
Downs, Kelly 1992-93	Fahey, Howard1912	Galloway, Chick 1919-27	Grimm, Charlie1916
Doyle, Brian1981	Fain, Ferris1947-52	Ganley, Bob1909	Groh, Lew1919
Doyle, Carl 1935-36	Fairbank, Jim1903-04	Gant, Ron 2001, 03	Groom, Buddy 1996-99
Dozier, Tom1986	Fairly, Ron1976	Gantenbein, Joe 1939-40	Gross, Gabe2010
Drabowsky, Moe 1962-65	Falkenberg, Cy1917	Garbark, Bob 1944	Gross, Wayne 1976-83, 86
Drake, Larry1945	Fanovich, Frank1953	Garciaparra, Nomar 2009	
	Farmer, Ed1983	Gardner, Larry 1918	Groth, Johnny 1956-57
Dressendorfer, Kirk1991			Grove, Lefty 1925-33
Driscoll, Jim1970	Fasano, Sal2000-01	Gardner, Rob 1971, 73	Grover, Roy 1916-17, 19
Driscoll, Michael1916	Fazio, Ernie1966	Garner, Phil	Grunwald, Al1959
Drumright, Keith1981	Fermin, Ramon1995	Garrett, Adrian 1971-72	Grzenda, Joe1964, 66
Duchscherer, Justin 2003-08,	Fernandez, Frank 1970-71	Garrison, Ford 1944-46	Guerra, Mike 1947-50
10	Ferrazzi, Bill1935	Garrison, Webster 1996	Guerrero, Mario 1978-80
Duckworth, Jim1966	Ferrick, Tom1941	Garver, Ned1957-60	Guillen, Jose2003
Dugan, Joe 1917-21	Fetters, Mike1998	Gassaway, Charlie 1945	Guintini, Ben1950
Duggleby, Bill1902	Fetzer, Willy1906	Gates, Brent1993-96	Gumpert, Randy 1936-38
Duliba, Bob1967	Figueroa, Ed1981	Gaudin, Chad 2006-08, 10	Guthrie, Mark2001
Duncan, Dave 1964, 67-72	Fikac, Jeremy2003	Gautreau, Doc 1925	Guzman, Johnny 1991-92
Duncan, Taylor1978	Files, Eddie1908	Geary, Bob1918-19	3a2a, 33y 133 1 32
Dunning, Steve1977	Fillingim, Dana1915	Geier, Phil1901	Н
Durazo, Erubiel 2003-05	Fingers, Rollie1968-76	Gentile, Jim1964-65	Haas, Bruno1915
Duren, Ryne1957	Finigan, Jim1954-56	George, Alex1955	Haas, Moose 1986-87
	Fink, Herman1935-37	George, Greek1945	Haas, Mule 1928-32, 38
Durham, Ray2002	Finney, Lou1931, 33-39	Gerkin, Steve1945	Hadley, Bump1941
Duser, Carl1956, 58	Fiorentino, Jeff2008		Hadley, Kent 1958-59
Dye, Jermaine 2001-04		German, Esteban 2002-04	
Dygert, Jimmy 1905-10	Fischer, Bill1961-63	Giambi, Jason1995-01, 09	Haeffner, Bill1915
Dykes, Jimmie 1918-32	Flater, Jack1908	Giambi, Jeremy2000-02	Hairston, Scott2009
_	Fletcher, Paul1996	Gibson, Charlie1924	Halama, John2003
E	Flick, Elmer1902	Giebel, Joe1913	Hale, Sammy 1923-29
Earnshaw, George 1928-33	Flick, Lew1943-44	Giel, Paul1961	Haley, Ray 1916-17
Easterling, Paul1938	Flohr, Mort1934	Giese, Dan2009	Hall, Dick1960
Eaves, Vallie1935	Flores, Jesse1943-47	Giggie, Bob1960, 62	Hall, Irv 1943-46
Eccles, Harry1915	Flores, Jose2002	Ginsberg, Joe1956	Halsey, Brad2006
Eckersley, Dennis 1987-95	Flores, Ron2005-07	Ginter, Keith2005	Hamilton, Dave 1972-75,
Eckert, Charlie 1919-20, 22	Flythe, Stu1936	Giordano, Tommy 1953	79-80
Eddy, Chris1995	Foiles, Hank1960	Giusti, Dave1977	Hamilton, Tom 1952-53
Edgerton, Bill 1966-67	Fosse, Ray1973-75	Glass, Tom1925	Hamlin, Ken1960
Edwards, Doc 1963-65	Foulke, Keith2003, 08	Glynn, Ryan2005	Hamlin, Luke1944
Edwards, Mike 1978-80	Fowler, Dick . 1941-42, 45-52	Gonzalez, Carlos2008	Hammond, Chris2004
Edwards, Mike2003	Fox, Eric1992-94	Gonzalez, Edgar2009	Hamner, Granny1962
		Gonzalez, Gio2008-10	
Edwards, Ralph1915	Fox, Jack1908	Gonzalez, Glo1980	Hancken, Buddy1940
Egan, Ben1908, 12	Fox, Jake2010		Hancock, Garry 1983-84
Ehmke, Howard 1926-30	Fox, Nellie1947-49	Gooch, Lee1917	Handley, Gene 1946-47
Elliott, Randy1980	Foxx, Jimmie1925-35	Goodwin, Danny 1982	Handrahan, Vern 1964, 66
Ellis, Dock1977	Francona, Tito1969-70	Gorman, Tom1955-59	Haney, Larry 1969-70, 72-76
Ellis, Mark 2002-03, 05-10	Franks, Herman1947-48	Gosger, Jim1966-68	Hankins, Jay1961, 63
Ely, Bones1901	Fraser, Chick1901	Gossage, Rich1992-93	Hanna, Preston1982
Embree, Alan 2007-08	Freeman, Harvey1921	Grabarkewitz, Billy 1975	Hannahan, Jack 2007-09
Emerson, Chester1911-12	Freeman, Mark1959	Grabowski, Jason2002-03	Hannifin, Jack1906

Harang, Aaron 2002-03
Harden, Rich 2003-08
Haren, Dan 2005-07
Harikkala, Tim2005
Harkey, Mike1995
Harper, Brian1987, 95
Harper, Jack1915
Harper, Tommy1975
Harrell, Slim1912
Harrelson, Ken 1963-67
Harrington, Bill 1953, 55-56
Harris, Bob1942
Harris, Bubba 1948-49, 51
Harris, Lum 1941-44, 46
Harris, Reggie 1990-91
Harris, Spencer1930
Harrison, Tom1965
Harriss, Slim 1920-26
Hartsel, Topsy1902-11
Harville, Chad1999, 01,
03-04
Hassey, Ron 1988-90
Hassler, Joe 1928-29 Hasson, Gene 1937-38
Hasson, Gene 1937-38
Hasty, Bob 1919-24
Hatteberg, Scott 2002-05
Haught, Gary1997
Hauser, Joe 1922-24, 26, 28
Hausmann, Clem1949
Hawkins, Andy1991
Hayden, Jack1901
Hayes, Frankie 1933-34,
36-42, 44-45
Haynes, Jimmy 1997-99
Healy, Thomas 1915-16
Heath, Mike 1979-85
Heaverlo, Dave. 1978-79, 81
Heffner, Don1943
Hegan, Mike 1971-73
Heimach, Fred 1920-26
Heimueller, Gorman 1983-84

Heitmuller, Heinie 1909-10
Held Woodie 1957-58
Held, Woodie 1957-58 Helfand, Eric 1993-95
Hemond, Scott1989-94
Henderson, Dave 1988-93
Henderson, Rickey . 1979-84,
89-95, 98
Henderson, Steve 1985-87
Hendrick, George 1971-72
Henley, Weldon1903-05
Herbert, Ray 1955, 58-61
Heredia, Gil1998-01
Hermida, Jeremy2010
Hernandez, Fernando2008
Hernandez, Ramon . 1999-03
Herrera, Jose1995-96
Herriage, Troy1956
Hershberger, Mike 1965-69
Herzog, Whitey1958-60
Hesselbacher, George 1916
Heusser, Ed1940
Heving, Johnnie 1931-32
Hickman, Jesse 1965-66
Higgins, Pinky 1930, 33-36
High, Charlie1919-20
Hiljus, Erik2001-02
Hill, Dave1957
Hill, Donnie1983-86
Hill, Jesse 1937
Hill, Red1917
Hillegas, Shawn1992-93
Hilley, Ed1903
Hinch, A.J 1998-00
Hitchcock, Billy 1950-52
Hoffman, Danny 1903-06
Hogan, Willie 1911
Holborow, Wally1948
Holliday, Matt2009
Holmes, Chick
Holmes, Jim1906
Holt, Jim1974-76
11011, 311111974-70

Holt, Red1925
Holtz, Mike2002
Holtzman, Ken1972-75
Holzemer, Mark1998
Honeycutt, Rick .1987-93, 95
Hooks, Alex1935
Hooper, Bob1950-52
Hooten, Leon1974
Hope, Sam1907
Hopkins, Don1975-76
Horlen, Joe1972
Horsman, Vince1992-94
Horton, Willie1978
Hosley, Tim1973-74,
76-78, 81
Host, Gene1957
Houck, Byron1912-14
House, Frank1958-59
Houser, Ben1910
Hovley, Steve1970-71
Howard, Steve1990
Howell, Jay1985-87
Howitt, Dann1989-92
Howser, Dick1961-63
Hoyle, Tex1952
Hoyt, Waite1931
Hubbard, Glenn1988-89
Huckleberry, Earl1935
Hudgens, Dave1983-83
Hudson, Tim1999-04
Hulvey, Hank1923
Hunter, Billy1957-58
Hunter, Catfish1965-74
Husta, Carl1925
Husting, Bert1902
Huston, Warren1937
11000011, 11011011
I
Isringhausen, Jason 1999-01
Iwamura, Aki2010
iwamura, Aki2010

J
Jablonski, Ray 1959-60
Jackson, Conor2010
Jackson, Joe 1908-09
Jackson, Reggie 1967-75, 87
Jacobs, Spook 1954-56
Jacobson, Baby Doll1927
Jacoby, Brook1991
Jaha, John 1999-01
James, Justin2010
Jamieson, Charlie 1917-18
Jarvis, Kevin1999
Javier, Stan 1986-90, 94-95
Jenkins, Tom1926
Jennings, Doug 1988-91
Jennings, Robin2001
Jensen, Willie1914
Jimenez, D'Angelo2006
Jimenez, Manny 1962-64,
66
Jimenez, Miguel 1993-94
John, Tommy1985
Johns, Doug 1995-96
Johnson, Bill 1916-17
Johnson, Bob 1933-42
Johnson, Bob 1960, 69-70
Johnson, Cliff 1981-82
Johnson, Dan 2005-08
Johnson, Dane1997
Johnson, Deron 1961-62,
73.7/
Johnson, Hank1936
Johnson, Jing 1916-17,
19, 27-28
Johnson, John Henry
1978-79
Johnson, Ken 1958-61
Johnson, Mark2003
Johnson, Paul 1920-21
Johnson, Rankin1941
Johnson, Roy1918

	0/	AKLAND 20-GA	ME WINNERS		
Pitcher	Year	Record	Pct.	ERA	IP
Vida Blue	1971	24-8	.750	*1.82	312.0
Jim Hunter	1971	21-11	.656	2.96	274.0
Jim Hunter	1972	21-7	*.750	2.04	295.0
Vida Blue	1973	20-9	.690	3.20	263.2
Ken Holtzman	1973	21-13	.618	2.97	297.1
Jim Hunter	1973	21-5	*.808	3.34	256.0
Jim Hunter	1974	*25-12	.676	*2.49	318.0
Vida Blue	1975	22-11	.667	3.01	270.0
Mike Norris	1980	22-9	.710	2.63	284.0
Dave Stewart	1987	**20-13	.606	3.68	261.1
Dave Stewart	1988	21-12	.636	3.23	**275.2
Dave Stewart	1989	21-9	.700	3.32	257.2
Bob Welch	1990	*27-6	*.818	2.95	238.0
Dave Stewart	1990	22-11	.667	2.56	*267.0
Tim Hudson	2000	**20-6	*.769	4.14	202.1
Mark Mulder	2001	*21-8	.724	3.45	229.1
Barry Zito	2002	*23-5	.821	2.75	229.1
* Led league ** Tied for league lead	l				

Athletics All-Time Roster, continued

11 01 4004	101 Pill 4004	L L D 4000.04	
Johnson, Stan1961	Kirk, Bill1961	Larsen, Don	M
Johnson, Walt1917	Kirk, Tom1947	LaRussa, Tony 1963, 68-71	Maas, Duke1958
Johnston, Doc1922 Johnstone, Jay1973	Kish, Ernie1945 Klein, Lou1951	Lasorda, Tommy 1956 Lau, Charlie 1963-64	Mabry, John2002
Johnstone, John1997	Klieman, Ed1950	Lauder, Billy1901	Macfarlane, Mike 1998-99
Jones, Doug 1999-00	Klimchock, Lou1958-61	Lauzerique, George 1967-69	Mack, Earle1910-11, 14
Jones, Gordon1962	Klimkowski, Ron1971	Lavan, Doc1913	Mack, Shane1998
Jones, Jeff 1980-84	Kline, Bob1934	Lavelle, Gary 1987	Mackenzie, Eric1955 Mackenzie, Gordon1961
Jones, John1923, 32	Klink, Joe1990-91	Law, Vance1991	Mackiewicz, Felix 1941-43
Jones, Marcus2000	Klutts, Mickey1979-82	Lawry, Otis1916-17	Mackinson, John1953
Joost, Eddie 1947-54	Knerr, Lou1945-46	Laxton, Brett 1999	Madjeski, Ed 1932-34
Jorgensen, Mike1977	Knickerbocker, Austin 1947	Leahy, Tom1901	Magadan, Dave 1997-98
Jose, Felix 1988-90	Knickerbocker, Bill1942	Lear, Fred1915	Maggert, Harl1912
Joseph, Rick1964	Knight, John1905-07	LeBourveau, Bevo 1929	Magnante, Mike 2000-02
Joyce, Bob1939	Knott, Jack1941-42, 46	Lehner, Paul1950-51	Mahaffey, Roy 1930-35
Joyce, Dick1965	Knowles, Darold1971-74	Lehr, Justin2004	Mahay, Ron 1999-00
Jurak, Ed1988	Knowlson, Tom1915	Leiper, Dave 1984, 86-87,	Mahon, Al1930
Justice, David2002	Knowlton, Bill1920	94-95	Mailho, Emil1936
K	Koch, Billy2002	Leitner, Dummy1901	Mains, Jim1943
Kaiser, Jeff1985	Kolloway, Don1953	LeMaster, Johnnie 1987	Majeski, Hank 1946-49,
Kalahan, John1903	Komine, Shane2006-07	Lennon, Patrick	51-52
Kalfass, Bill1937	Komminsk, Brad1991	Lennox, Ed	Mallonee, Ben1921
Karros, Eric2004	Konopka, Bruce . 1942-43, 46	Leonard, Elmer	Mallory, Sheldon1977
Karsay, Steve 1993-94, 97,	Koonce, Graham2003 Kopf, Larry1914-15	Leovich, John1941 Lesher, Brian1996-98	Malone, Lew 1915-16
06	Kopp, Merlin1918-19	Lewis, Allan1967-70, 72-73	Mangual, Angel 1971-76
Kearney, Bob 1981-83	Kotsay, Mark2004-07	Lewis, Colby2007	Manrique, Fred1991
Kearns, Teddy1920	Kouzmanoff, Kevin2010	Lewis, Darren1990	Manush, Frank1908
Keefe, Dave 1917, 19-21	Krause, Harry1908-12	Lewis, Richie1997	Marchildon, Phil 1940-42, 45-49
Keegan, Ed1961	Krausse, Lew1931-32	Lidle, Cory2001-02	Marcum, Johnny 1933-35
Keen, Vic1918	Krausse, Lew1961, 64-69	Lieber, Dutch 1935-36	Maris, Roger 1958-59
Keesey, Jim1925, 30	Kravitz, Danny1960	Liebhardt, Glenn1930	Markland, Gene1950
Keisler, Randy2006	Kreevich, Mike1942	Lillard, Bill1939-40	Marquez, Gonzalo 1972-73
Kell, George 1943-46	Kretlow, Lou1956	Lilly, Ted2002-03	Marshall, Jay2007, 09
Kell, Skeeter1952	Krueger, Bill1983-87	Limmer, Lou 1951, 54	Martin, Billy1957
Kellett, Al1923	Kryhoski, Dick1955	Lindblad, Paul1965-71,	Martin, Doc1908, 11-12
Kelley, Harry 1936-38	Kubiak, Ted 1967-69, 72-75	73-76	Martin, Morrie 1951-54
Kellner, Alex 1948-58	Kubinski, Tim1997, 99	Lindemann, Bob 1901	Martin, Pat 1919-20
Kellner, Walt 1952-53	Kucab, Johnny1950-52	Lindstrom, Axel1916	Martinez, Hector 1962-63
Kellogg, Al1908	Kucks, Johnny1959-60	Lintz, Larry1976-77	Martinez, Marty1972
Kelly, Bill1920 Kelly, Ren1923	Kuczynski, Bert1943	Lisenbee, Hod	Martinez, Ted1975
Kendall, Jason 2005-07	Kull, John1909	Littrell, Jack 1952, 54-55	Martini, Wedo1935
Kenna, Ed1902	Kume, Mike1955	Livingston, Paddy 1909-11	Martyn, Bob 1957-59
Kennedy, Adam2009	Kunkel, Bill1961-62 Kutyna, Marty1959-60	Loaiza, Esteban2006-07 Lochhead, Harry1901	Mashore, Damon 1996-97
Kennedy, Joe 2005-07	ratyna, warty1000 00	Locker, Bob1970-72	Masters, Walt1939
Keough, Joe1968	L	Lockwood, Skip1965	Matarazzo, Len1952
Keough, Matt 1977-83	Laabs, Chet1947	Lodigiani, Dario1938-40	Mathes, Joe1912 Mathews, Nelson 1964-65
Keriazakos, Gus1955	Lacey, Bob1977-80	Long, Lep1911	Mathews, T.J 1997-01
Kern, Bill1962	Lachemann, Marcel .1969-71	Long, Terrence2000-03	Matos, Francisco1994
Ketchum, Fred1901	Lachemann, Rene1965-66,	Loos, Pete1901	Matthews, Wid1923
Ketchum, Gus1922	68	Lopes, Davey1982-84	Mattox, Cloy1929
Kiefer, Steve 1984-85	Lagger, Ed1934	Lopez, Hector 1955-59	Matuzak, Harry1934, 36
Kielty, Bobby 2004-07	Lajoie, Nap 1901-02, 15-16	Lord, Bris 1905-07, 10-12	Mauro, Carmen1953
Kiely, Leo1960	Lamar, Bill1924-27	Lorraine, Andrew 1997	Maxvill, Dal 1972-75
Kilby, Brad 2009-10	Lamp, Dennis1987	Lovrich, Pete1963	Maxwell, Bert1908
Kilkenny, Mike 1972-72	Landis, Bill1963	Lovullo, Torey	Mayne, Brent1997
Killeen, Evans1959	Landis, Jim1965	Lowry, Sam1942-43	Mayo, Eddie1943
King, Lee1916 Kingery, Mike1992	Langerhans, Ryan2007 Langford, Rick1977-86	Luby, Hal1936	Mazzaro, Vin 2009-10
Kingman, Brian 1979-82	Lanning, Red1916	Ludwick, Eric	McAvoy, Wickey 1913-15,
Kingman, Dave 1984-86	Lansford, Carney1983-92	Lugo, Ruddy1959-63	17-19
Kinney, Dennis1982	Lapp, Jack1908-15	Lydy, Scott1993	McCahan, Bill 1946-49
Kinney, Walt 1919-20, 23	Larish, Jeff2010	Lysander, Rick1980	McCarty David 2003
Kircher, Mike1919	Larkin, Ed1909	, ,	McCarty, David2003

McCatty, Steve 1977-85	Miller, Bing 1922-26, 28-34	Naktenis, Pete1936	Parnham, Rube 1916-17
McConnell, Sam1915	Miller, Damian2004	Nash, Jim1966-69	Parrett, Jeff1992
McCosky, Barney 1946-48,	Miller, Rudy1929	Naylor, Rollie1917, 19-24	Parsons, Bill1974
50-51	Milligan, Billy1901	Neel, Troy1992-94	Pate, Joe 1926-27
McCovey, Willie1976	Mills, Bill1944	Neill, Mike1998	Patterson, Daryl1971
McCoy, Benny 1940-41	Mincher, Don1970-72	Nelson, Gene1987-92	Patterson, Eric 2008-10
McCrabb, Les 1939-42, 50	Miner, Ray1921	Nelson, Lynn1937-39	Patterson, Mike1981
McCue, Frank1922	Minetto, Craig 1978-81	Nelson, Rob1986-87	Patton, Bill1935
McDermott, Mickey1957,	Mitchell, Craig 1975-77	Nettles, Jim1981	Payton, Jay 2005-06
61	Mitchell, Fred1902	Neu, Mike2003	Peck, Hal1944-46
McDevitt, Danny1962	Mitchell, Kevin1998	Newman, Jeff1976-82	Peerson, Jack 1935-36
McDonald, Hank1931, 33	Mitchell, Paul1976-77	Newsom, Bobo1944-46,	Peffer, Monte1913
McDonald, Jason 1997-99	Mitterling, Ralph1916	52-53	Pena, Carlos2002
McElwee, Lee1916	Mohler, Mike1993-98	Newsome, Skeeter 1935-39	Pena, Orlando 1962-65
McGee, Willie1990	Molina, Izzy1996-98	Nicholls, Simon1906-09	Pena, Roberto1970
McGeehan, Conny1903	Monahan, Rinty1953	Nicholson, Bill1936	Pennington, Cliff 2008-10
McGhee, Bill 1944-45	Monday, Rick1966-71	Niemiec, Al1936	Pennock, Herb 1912-15
McGhee, Ed 1953-54	Monteagudo, Aurelio	Noboa, Junior1994	Pepper, Bob1915
McGillen, John1944	1963-66		
		Noonan, Pete1904	Perez, Antonio2006
McGowan, Beauty 1922-23	Montgomery, Steve 1996-97	Noren, Irv1957	Perez, Marty 1977-78
McGwire, Mark 1986-97	Mooneyham, Bill1986	Norman, Fred1962-63	Perkins, Charlie1930
McInnis, Stuffy 1909-17	Moore, Ferdie	Norris, Mike1975-83, 90	Perkins, Cy 1915, 17-30
McIntyre, Matty1901	Moore, Jimmy 1930-31	North, Billy1973-78	Perry, Jim1975
McKay, Cody2002	Moore, Kelvin1981-83	Nossek, Joe1966-67, 69	Perry, Scott1918-21
McKay, Dave 1980-82	Moore, Kerwin 1996	Noyes, Win1917, 19	Peters, Rick1983, 86
McKeithan, Tim 1932-34	Moore, Mike1989-92	Nunez, Edwin1993-94	Peters, Rusty 1936-38
McKinney, Bob1901	Moore, Roy1920-22	Nuxhall, Joe1961	Peterson, Jim1931, 33
McKinney, Rich. 1973-75, 77	Morales, Jose1973		Petit, Gregorio 2008-09
McLain, Denny1972	Moran, Herbie1908	0	Pfister, Dan 1961-64
McLaughlin, Bo 1981-82	Morey, Dave1913	O'Brien, Charlie1985	Phelps, Ken 1989-90
McLaughlin, Pat1940	Morgan, Cy1909-12	O'Donoghue, John1963-65	Philley, Dave 1951-53
McLemore, Mark2004	Morgan, Joe1959	O'Neill, Harry1922-23	Phillips, Tony 1982-89, 99
McMahan, Jack1956	Morgan, Joe1984	O'Neill, Harry1939	Phoenix, Steve 1994-95
McManus, Jim1960	Morgan, Mike1978-79	Odom, Blue Moon1964-75	Piatt, Adam 2000-03
McMichael, Greg1999	Morgan, Tom1957	Ogden, Curly1922-24	Piatt, Wiley1901
McMillon, Billy 2001, 03-04	Morris, Doyt 1937	Oglesby, Jim1936	Piazza, Mike2007
McMullen, Ken1976	Morrisette, Bill1915-16	Oldring, Rube1906-16, 18	Picciolo, Rob 1977-82, 85
McNair, Eric 1929-35, 42	Morse, Bud 1929	Olivares, Omar1999-00	Picinich, Val 1916-17
McNamara, Bob1939	Mortensen, Clayton . 2009-10	Ontiveros, Steve 1985-88,	Pick, Charlie1916
McNealy, Rusty1983	Moses, Wally1935-41,	94-95	Pickering, Ollie 1903-04
McNulty, Bill1969, 72	49-51	Oquist, Mike1997-99	Pierce, Tony 1967-68
McPherson, John1901	Moss, Charlie1934-36	Orr, Billy1913-14	Pierson, William 1918-19, 24
McQuaig, Jerry1934	Mossi, Don1965	Ortiz, Jose2000-01	Pignatano, Joe1961
McQuinn, George1946	Mulder, Mark2000-04	Ortiz, Roberto1950	Pilarcik, Al1956, 61
Mecir, Jim 2000-04	Mullin, Jim1904	Orwoll, Ossie1928-29	Pillion, Squiz1915
Medich, Doc1977	Munch, Jake 1918	Osinski, Dan1962	Pina, Horacio1973
		Osteen, Darrell1970	
Meehan, Bill1915	Munoz, Pedro	Oster, Bill1954	Pinnance, Ed1903
Meeker, Roy 1923-24	Munson, Eric2009	Otto, Dave1987-90	Pippen, Cotton1939
Melhuse, Adam 2003-07	Mura, Steve 1985	Outman, Josh2008-09	Pisoni, Jim
Melillo, Kevin2007	Murphy, Danny 1902-13	The state of the s	Pitts, Gaylen 1974-75
Mellana, Joe1927	Murphy, Donnie2007-08	Owchinko, Bob1981-82	Pizarro, Juan1969
Meloan, John2009	Murphy, Dwayne 1978-87	Owens, Jack1935	Plank, Eddie 1901-14
Melton, Dave1956, 58	Murphy, Eddie1912-15	Ozmer, Doc1923	Plantier, Phil1996
Menechino, Frank 1999-04	Murphy, Mike 1916	Р	Plarski, Don1955
Mercado, Orlando1988	Murphy, Morgan1901		Pless, Rance1956
Mercedes, Henry 1992-93	Murray, Joe1950	Page, Mitchell1977-83	Plunk, Eric 1986-89
Metro, Charlie 1944-45	Murray, Larry1977-79	Page, Sam1939	Polonia, Luis 1987-89
Metzler, Alex1926	Murray, Ray1951-53	Pagliaroni, Jim1968-69	Poole, Jim 1925-27
Meyer, Billy 1916-17	Murton, Matt2008	Paige, Satchel1965	Poole, Ray1941, 47
Meyer, Bob1964	Myatt, Glenn1920-21	Palmer, Eddie1917	Porter, Bo2000
Meyer, Dan 1982-85	Myers, Elmer1915-18	Palmisano, Joe1931	Porter, Odie1902
Meyer, Dan 2007-08	Myers, Greg2001-02	Panther, Jim1971	Portocarrero, Arnie . 1954-57
Meyer, Russ1959	Myers, Joseph 1905	Paquette, Craig1993-95	Posada, Leo 1960-62
Meyer, Scott1978		Parisse, Tony1943-44	Potter, Nels 1938-41, 48
	I A.	Parker, Ace1937-38	
Michaels, Cass 1952-53	N		Powell, Landon 2009-10
Michaels, Cass 1952-53 Miles, Carl1940	N Nabors, Jack1915-17	Parker, Dave1988-89	Powell, Landon 2009-10 Power, Vic 1954-58
Michaels, Cass 1952-53 Miles, Carl1940 Miles, Dee1939-42			Power, Vic

Athletics All-Time Roster, continued

	•		
Powers, Ike 1927-28	Robinson, Floyd1968	Scheib, Carl1943-45, 47-54	Smith, Hal 1956-59
Prescott, Bobby1961	Rochefort, Ben1914	Schelle, Jim 1939	Smith, Harry1901
Prieto, Ariel 1995-98, 00	Rodriguez, Henry2009-10	Schillings, Red1922	Smith, Mark1983
Pruett, Jim 1944-45	Rodriguez, Rick1986-87	Schlitzer, Biff1908-09	Smith, Mayo1945
Puccinelli, George1936	Rodriguez, Roberto 1967,	Schreckengost, Ossee	Smith, Red1925
Putnam, Danny2007	70	1902-08	Smith, Syd1908
	Roettger, Oscar1932	Schumann, Hack 1906	Smithberg, Roger 1993-94
Q	Rogers, Kenny1998-99	Schwartz, Randy 1965-66	Snelling, Chris2007
Quinn, Jack 1925-30	Rogers, Tom1919	Schypinski, Jerry 1955	Snyder, Bernie1935
Quinn, Tad 1902-03	Roland, Jim1969-72	Scott, Dick1989	Snyder, Brian1989
Quinones, Luis1983	Romberger, Dutch 1954	Scott, Rodney1977	Snyder, Russ 1959-60
Quirk, Jamie 1989-92	Rommel, Eddie1920-32	Scutaro, Marco2004-07	Sogard, Eric2010
_	Roney, Matt2006	Segui, Diego 1962-68,	Sorensen, Lary1984
R	Roof, Phil1966-69	70-72	Sosa, Elias1978
Raczka, Mike1992	Rosales, Adam2010	Seibold, Socks1915-17, 19	Souza, Mark1980
Raether, Hal1954, 57	Rosar, Buddy1945-49	Seitzer, Kevin1993	Sparks, Steve2003
Raines, Tim1999	Rosario, Santiago1965	Service, Scott2000	Speaker, Tris1928
Rainey, Chuck1984	Rose, Mike2004	Sexton, Jimmy 1981-82	Spencer, Jim 1981-82
Rakow, Ed 1961-63	Rosenthal, Larry 1944-45	Seybold, Socks 1901-08	Sperry, Stan1938
Ramirez, Edwar2010	Ross, Buck1936-41	Shamsky, Art1972	Spicer, Bob 1955-56
Ramirez, Erasmo2007	Ross, Tyson2010	Shanner, Bill1920	Spiezio, Scott 1996-99
Ramirez, Milt1979	Roth, Braggo1919	Shannon, Red1917-21	Sprague, Ed 1968-69
Randolph, Willie1990	Rothrock, Jack1937	Shantz, Billy1954-55	Sprague, Ed1998
Raschi, Vic1955	Rouse, Mike2006	Shantz, Bobby 1949-56	Springer, Russ2009
Rath, Morrie 1909-10	Rowe, Harland1916	Sharman, Ralph1917	Stafford, Bill 1966-67
Ratliff, Jon2000	Rowland, Chuck1923	Shaughnessy, Shag 1908	Staggs, Steve1978
Ray, Carl 1915-16	Roy, Emil1933	Shaver, Jeff1988	Stahl, Larry 1964-66
Ready, Randy1992	Rozek, Dick1953-54	Shaw, Bob1961	Stainback, Tuck1946
Reames, Britt2005	Rubeling, Al1940-41	Shaw, Don 1972	Stairs, Matt 1996-00
Redman, Mark2004	Rudi, Joe1967-76, 82	Shawkey, Bob1913-15	Staley, Gerry1961
Reed, Howie 1958-60	Rullo, Joe1943-44	Shea, Red1918	Staller, George1943
Reineke, Chad2009	Russell, Jeff1992	Shean, Dave1906	Stanley, Fred 1981-82
Reiss, Al1932	Russell, Lefty1910-12	Sheehan, Tom 1915-16	Stanley, Mike2000
Reninger, Jim 1938-39	-	Sheets, Ben2010	Steelman, Farmer 1901-02
Renko, Steve1978	Rutner, Mickey1947 Ryan, Rob2001	Sheldon, Rollie 1965-66	Stein, Blake 1998-99
Renna, Bill 1954-56	Kyan, Kob2001	Sheldon, Scott1997	Stein, Irv1932
Repoz, Roger 1966-67	S		· ·
Rettig, Otto1922	Saarloos, Kirk2004-06, 08	Sherling, Ed	Steinbach, Terry 1986-96
Revenig, Todd1992	Saenz, Olmedo1999-02	Sherman, Joe	Stellbauer, Bill1916
Revering, Dave 1978-81	Saffell, Tom1955	Shirley, Tex1941-42	Stephens, Gene 1961-62
Reyes, Carlos 1994-97	Sain, Johnny1955	Shoemaker, Charlie	Stewart, Bill
Reynolds, Tommie. 1963-65,	Sakata, Lenn1986	1961-62, 64	Stewart, Dave 1986-92, 95
69	Salmon, Roger1912	Shores, Bill1928-31	Stewart, Shannon2007
Rhodes, Arthur2004	Salve, Gus1908	Show, Eric	Stock, Wes 1964-67
Rhodes, Gordon1936	*	Siebern, Norm 1960-63	Stokes, Art1925
Richards, Paul1935	Samcoff, Ed1951 Sanchez, Alejandro1987	Siebert, Dick1938-45	Stone, Ron1966
Richardson, Jack 1915-16	Sanders, John1965	Siebert, Sonny1975	Stottlemyre, Todd1995
Richardson, Ken1942	Sanders, Ken1964, 66, 68	Sierra, Ruben 1992-95	Strand, Paul1924
Richmond, Don. 1941, 46-47		Sigafoos, Frank 1926	Street, Huston 2005-08
Riconda, Harry 1923-24	Sanderson, Scott1990	Sima, Al	Strunk, Amos 1908-17,
Rigby, Brad1997, 99	Sands, Charlie1975	Simmons, Al1924-32,	19-20, 24
Righetti, Dave1994	Sandt, Tommy1975-76	40-41, 44	Sturdivant, Tom. 1959, 63-64
Rijo, Jose 1985-87	Sanford, Jack1967	Simpson, Harry 1955-59	Sturgis, Dean1914
	Sanguillen, Manny1977	Sinatro, Matt 1987-88	Styles, Lena 1919-21
Riles, Ernest1991	Santangelo, F.P2001	Singleton, Chris2003	Suarez, Ken 1966-67
Rincon, Ricardo 2002-05	Santiago, Jose1956	Skaff, Frank 1943	Suder, Pete 1941-43, 46-55
Rinker, Bob1950	Santiago, Jose1963-65	Skizas, Lou1956-57	Sullivan, Haywood 1961-63
Ripple, Jimmy1943	Sauerbeck, Scott2006	Slappey, John1920	Sullivan, Jim 1921-22
Rivera, Jim1961	Saunders, Rusty1927	Slaughter, Enos1955-56	Summa, Homer 1929-30
Roberts, Bip1998	Sauveur, Rich2000	Sleater, Lou1955	Summers, Champ1974
Roberts, Ray1919	Savage, Bob1942, 46-48	Slusarski, Joe1991-93	Sutton, Don1985
Robertson, Connor2007	Sax, Steve1994	Small, Aaron1996-98	Sutton, Larry2002
Robertson, Jim 1954-55	Schaefer, Jeff1994	Small, Jim1958	Suzuki, Kurt 2007-10
Robertson, Sherry1952	Schang, Wally1913-17, 30	Smith, Dave 1938-39	Sveum, Dale1993
Robinson, Bruce1978	Schauer, Rube1917	Smith, Eddie 1936-39	Sweeney, Buck1914
Robinson, Eddie1953, 56	Scheer, Heinie1922-23	Smith, Greg2008	

Sweeney, Mike
T Tabb, Jerry
Taylor, Arlas
Toppin, Rupe

Trillo, Manny
U 1977 Umbarger, Jim
V Valdez, Mario2000-01 Valo, Elmer1940-43, 46-56 Van Brabant, Ozzie1954-55 Van Poppel, Todd1991, 93-96
Vaughan, Porter 1940-41, 46
Vaughn, Roy 1934 Veach, Al. 1935 Velandia, Jorge 1998-00 Velarde, Randy 1999-00 Venafro, Mike 2002 Vickers, Rube 1907-09 Virgil, Ozzie 1961 Vizcaino, Luis 1999-01 Voigt, Jack 1998 Von Ohlen, Dave 1986-87 Vosberg, Ed 1994 Voss, Bill 1972
W Waddell, Rube

Walton, Bruce
Washington, Herb1974-75
Washington, nerb1974-75
Waslewski, Gary1972 Watlington, Neal1953
Watson, Matt2005, 10
Watson, Mule1918-19
Weaver, Harry1915-16
Wehn Skeeter 1948
Webb, Skeeter1948 Webster, Ray1967-69, 71
Weiss, Walt1987-92
Welaj, Johnny1943
Welch, Bob1988-94
Welch, Frank1919-26
Wellman, Bob 1948, 50
Wengert, Don1995-97
Werber, Billy1937-38
Wetzel, Buzz1927
Wheat, Lee1954-55
Wheat, Zack1927
Wheaton, Woody1943-44
White, Don1948-49
White, Jo-Jo1943-44
Whittaker, Walt1916
Wickersham, Dave1960-63
Wilhelm, Spider1953
Wilkins, Bobby1944-45
Willard, Jerry1986-87
Williams, Al1937-38
Williams, Billy1975-76
Williams, Dib1930-35
Williams, Dick1959-60
Williams, Don
Williams, Earl1977
Williams, George 1964
Williams, George1995-97 Williams, Mark1977
Williams, Marsh1916
Willis, Dale1963
Willis, Lefty1925-27
Wilshere, Whitey1934-36
Wilson, Bill1954-55
Wilson, Highball1902
Wilson, Jack1934
Wilson, Jim1949
Wilson Tom 2001
Wilson, Tom2001 Wilson, Willie1991-92
Wiltse, Snake1901-02
Windhorn, Gordie1962
,

Windsor, Jason2006
Wingo, Al1919
Wingo, Ed1920
Winston, Hank1933
Wirth, Alan 1978-80
Witasick, Jay 1996-98; 05-07
Witmeyer, Ron1991
Witt, Bobby 1992-94
Witt, Whitey . 1916-17, 19-21
Wojciechowski, Steve
1995-97
Wojcik, John 1962-64
Wojcik, John 1962-64
Wolf, Lefty1921
Wolf, Ross2010
Wolfe, Chuck1923
Wolff, Roger 1941-43
Womack, Dooley1970
Wood, Doc1923
Wood, Jason1998
Wood, Mike2003
Woodard, Darrell1978
Woods, Gary1976
Worden, Fred1914
Worrell, Tim 1998-99
Wortham, Rich1983
Wright, Ed1952
Wright, Taffy1949
Wuertz, Michael 2009-10
Wyatt, John 1961-66, 69
Wyckoff, Weldon 1913-16
Wyse, Hank 1950-51
•
Υ
Yabu, Keiichi2005
Yankowski, George1942
Yarrison, Rube1922
Yerkes, Carroll 1927-29
York, Lefty1919
York, Rudy1948
Yoter, Elmer1921
Young, Curt 1983-91, 93
Young, Ernie 1994-97
Young, Matt1989
Young, Ralph1922
Yount, Eddie1937
Z
Zachary, Tom1918
Zapustas, Joe1933
Zernial, Gus 1951-57
Ziegler, Brad 2008-10
Zinn, Jimmy1919
Zito, Barry2000-06
Zoldak, Sam 1951-52
∠uiuak, oaiii 1901-52

BIG FIRST INNINGS IN OAKLAND HISTORY								
Runs	Opponent	Date	Final Score	Runs	Opponent	Date	Final Score	
13	vs. California	July 5, 1996	W, 16-8	7	vs. Kansas City	July 25, 1976	W, 9-2	
9	vs. Texas	Sept. 30, 2000	W, 23-2	7	vs. Detroit	June 2, 1986	W, 7-1	
9	vs. Baltimore	Sept. 3, 2006	W, 10-1	7	at Chicago	June 16, 1990	W, 12-3	
8	vs. Minnesota	Aug. 4, 1980	W, 11-2	7	vs. Detroit	June 26, 1994	W, 10-5	
8	at Toronto	Aug. 14, 1999	W, 13-5	7	at Anaheim	July 2, 2000	W, 10-3	
7	vs. New York	July 24, 1970	W, 11-0					

OAKLAND A'S COACHES

Hudgens, Dave 99, 03	3-05
Jackson, Reggie	91
Jones, Gary	
Kusnyer, Art 89	
Lachemann, Rene 87	
	5-07
Lansford, Carney 94	
Lau, Charlie	70
Lefebvre, Jim 87-88, 94	1-95
Lollar, Sherm 68	3-69
Lonnett, Joe	76
Lumpe, Jerry	71
Luzinski, Greg	93
Macha, Ken 99	9-02
Maxvill, Dal	
McKay, Dave 84	
McKeon, Jack	
McNamara, John 68	
Metro, Charlie	
mono, onamo	

Mitterwald, George	
Moore, Jackie	
Monchak, Al	76
Newman, Jeff	86
Noren, Irv	71-74
Nottle, Ed	
Paul, Mike	87-88
Perry, Gerald	06
Peterson, Rick	
Plaza, Ron	
Posedel, Bill	68-72
Quade, Mike	00-02
Rader, Doug	92
Rettenmund, Merv	
Reynolds, Tommie	
Romanick, Ron	
Rudi, Joe	
Saul, Jim	
Schaefer, Bob	
Juliaciei, DUD	01


Schoendienst, Red	77-78
Schueler, Ron	83-84
Skaalen, Jim	09-10
Speier, Chris	04
Stange, Lee	77-79
Steverson, Todd	
Stock, Wes 73-76,	84-86
Van Burkleo, Ty	07-08
Wakamatsu, Don	08
Waller, Tye	
Walling, Denny	
Walls, Lee	
Washington, Ron	
Watson, Bob	
Williams, Billy	
Winkles, Bobby	
Young, Curt	04-10

OAKLAND A'S & SAN FRANCISCO GIANTS

Since 1968, there have been a total of 70 players who have played for both the Oakland Athletics and San Francisco Giants. Here is an alphabetical listing of those players.

Player	With A's	With Giants
Mike Aldrete	1993-95	1986-88
Gary Alexander	1978	1975-77
Felipe Alou	1970-71	1958-63
Jesus Alou	1973-74	1963-68
Matty Alou	1972	1960-65
Dusty Baker	1985-86	1984
Bill Bathe	1986	1989-90
Vida Blue	1969-77	1978-81; 1985-86
Ollie Brown	1972	1965-68
Ernie Camacho	1980	1989-90
Santiago Casilla	2004-09	2010
Alberto Castillo	2005	2003
Orlando Cepeda	1972	1958-66
Doug Clark	2005	2006
Joe Coleman	1977-78	1979
John D'Acquisto	1982	1973-76
Rajai Davis	2008-10	2007-08
Kelly Downs	1992-93	1986-92
Ray Durham	2002	2003-08
Randy Elliott	1980	1977
Alan Embree	2007-08	1999-2001
Keith Foulke	2003; 2008	1997
Tito Fuentes	1978	1965-67; 1969-74
Phil Garner	1973-76	1988
Dan Giese	2009	2007
Rich Gossage	1992-93	1989
Jose Guillen	2003	2010
Dave Heaverlo	1978-79; 1981	1975-77
Dave Henderson	1988-93	1987
Gil Heredia	1998-01	1991-92
Stan Javier	1986-90; 1994-95	1996-99
John Johnstone	1997	1997-2000
Ed Jurak	1988	1989
Bob Kearney	1981-83	1979
Mike Kingery	1992	1990-91

Player	With A's	With Giants
Brian Kingman	1979-82	1983
Dave Kingman	1984-86	1971-74
Brad Komminsk	1991	1990
Bob Lacey	1977-80	1984
Gary Lavelle	1987	1974-84
Johnnie LeMaster	1986	1975-85
Darren Lewis	1990	1991-95
Brent Mayne	1997	1998-99
David McCarty	2003	1995-96
Willie McCovey	1976	1959-73; 1977-80
Willie McGee	1990	1991-94
Kevin Mitchell	1998	1987-91
Joe Morgan	1984	1981-82
Bill North	1973-78	1979-81
Marty Perez	1977-78	1976
Luis Quinones	1983	1986
Dave Righetti	1994	1991-93
Ernest Riles	1991	1988-90
Rick Rodriguez	1986-87	1990
Alejandro Sanchez	1987	1984
Scott Sanderson	1990	1993
F.P. Santangelo	2001	1999
Scott Service	2000	1995
Lary Sorensen	1984	1988
Elias Sosa	1978	1972-74
Champ Summers	1974	1982-83
Gary Thomasson	1978	1972-77
Rusty Tillman	1986	1988
Brett Tomko	2009	2004-05
Manny Trillo	1973-74	1984-85
Ed Vosberg	1994	1990
Jay Witasick	1996-98; 05-07	2002
Tim Worrell	1998-99	2001-03; 06
Keiichi Yabu	2005	2008
Barry Zito	2000-06	2007-10



OPPONENTS

BALTIMORE ORIOLES



American League East
Oriole Park at Camden Yards
333 W. Camden Street
Baltimore, MD 21201
Switchboard: (410) 547-6100
Press Box: (410) 547-6257, 6259
Media Relations: (410) 547-6150
Communications FAX: (410) 547-6272

Chairman of the Board, Chief Executive Executive Vice President	•
President, Baseball Operations	Andy MacPhail
Manager	Buck Showalter
	916-856 (12 seasons overall)
	34-23 (1 season with Baltimore)
Director, Public Relations	Monica Barlow (410) 547-6160
Media Relations Manager	Jeff Lantz (410) 547-6106
Coordinator, Baseball Information	Jay Moskowitz (410) 547-6167
Team Travel Coordinator	Kevin Buck (410) 547-6075
Stadium	Oriole Park at Camden Yards
Capacity / Opened	45,971 / 1992

SERIES FACTS

Longest A's Winning Streak: 9, May 5, 2008-August 10, 2009
Longest Orioles Winning Streak: 13, August 14, 1977-April 27, 1979
Last A's Series Sweep at Oakland (3 games): June 5-7, 2009
Last A's Series Sweep at Oakland (4 games): August 23-26, 2004
Last A's Series Sweep at Baltimore (3 games): August 26-29, 2005
Last A's Series Sweep at Baltimore (4 games): August 26-29, 2005
Last Orioles Series Sweep at Oakland (3 games): August 15-17, 2005
Last Orioles Series Sweep at Oakland (4 games): May 22-25, 1987
Last Orioles Series Sweep at Baltimore (3 games): July 21-23, 1998
Last Orioles Series Sweep at Baltimore (4 games): July 27-9, 1961
Most Runs in a Game by Oakland: 15, August 30, 2001 (15-0)
Widest Margin of Victory by Oakland: 15, August 30, 2001 (15-0)
Widest Margin of Victory by Baltimore: 13, August 15, 1996 (18-5)

SERIES BREAKDOWN

	W	L	PCT.
PHI vs. Brewers (1901)	14	6	.700
PHI vs. Browns (1902-53)	606	513	.542
PHI vs. Orioles (1954)	12	10	.545
KC vs. Orioles (1955-67)	104	151	.408
OAK vs. Orioles (1968-2010)	239	237	.502
Totals	975	917	.515
at the Coliseum	117	124	.485
at Camden Yards	55	39	.585

2011 SCHEDULE

Dates	Site	Times
May 27-29	OAK	7:05, 6:05, 1:05
June 6-8	BAL	4:05, 4:05, 4:05
Aug. 15-17	OAK	7:05, 7:05, 12:35

2010 RECAP

Date	H-A	W-L	Score	Winner	Loser
4/15	Н	W	6-2	Sheets	Hernandez
4/16	Н	W	4-2	Braden	Millwood
4/17	Н	W	4-3	Blevins	Johnson
4/18	Н	L	3-8	Matusz	Anderson
5/25	Α	L	1-5	Guthrie	Ross
5/26	Α	W	6-1	Cahill	Matusz
5/27	Α	W	7-5	Wuertz	Hendrickson
6/29	Α	W	4-2	Mazzaro	Matusz
6/30	Α	L	6-9	Albers	Bowers
7/1	Α	W	8-1	Cahill	Arrieta
Totals		7-3	49-38		

Year	Home	Road	Totals	Year	Home	Road	Totals	Year	Home	Road	Totals
1968	6-4	3-5	9-9	1983	3-3	1-5	4-8	1998	1-4	2-4	3-8
1969	3-3	1-5	4-8	1984	2-4	4-2	6-6	1999	4-2	3-3	7-5
1970	3-3	2-4	5-7	1985	3-3	2-4	5-7	2000	4-2	4-2	8-4
1971	2-4	2-3	4-7	1986	5-3	2-2	7-5	2001	4-2	3-0	7-2
1972	1-5	5-1	6-6	1987	2-4	3-3	5-7	2002	1-2	4-2	5-4
1973	3-3	4-2	7-5	1988	4-2	4-2	8-4	2003	6-0	1-2	7-2
1974	2-4	4-2	6-6	1989	5-1	2-4	7-5	2004	4-0	3-0	7-0
1975	5-1	3-3	8-4	1990	3-3	5-1	8-4	2005	0-3	6-1	6-4
1976	4-2	4-2	8-4	1991	4-2	5-1	9-3	2006	2-1	2-1	4-2
1977	0-5	2-3	2-8	1992	1-5	5-1	6-6	2007	1-2	3-2	4-4
1978	0-6	0-5	0-11	1993	1-5	1-5	2-10	2008	3-0	2-0	5-0
1979	2-4	2-4	4-8	1994	3-3	2-4	5-7	2009	3-0	2-1	5-1
1980	2-4	3-3	5-7	1995	3-3	4-2	7-5	2010	3-1	4-2	7-3
1981	3-3	2-4	5-7	1996	2-5	2-4	4-9	Totals	117-124	122-113	239-237
1982	3-3	2-4	5-7	1997	1-5	2-3	3-8				

7-55 5-4 3-6 4-3 1-8 4-6 7-3 4-4 4-6 5-5 5-4 217-268

BOSTON RED SOX



American League East Fenway Park 4 Yawkey Way Boston, MA 02215-3496

Switchboard: (617) 226-6000 Press Box: (617) 226-6732 Media Relations: (617) 226-6613

Media Relations FAX: (617) 226-6713

Principal Owner	Larry Lucchino nagerTheo Epstein
_	939-843 (11 seasons overall)
	654-480 (7 seasons with Boston)
Director, Media Relations	Pam Ganley (617) 226-6715
Manager, Media Relations	Leah Tobin (617) 226-6519
Coordinator, Media Relations	Abby DeCiccio (617) 226-6214
Traveling Secretary	Jack McCormick (617) 226-6747
Stadium	Fenway Park
Capacity / Opened	37,493 (night); 37,065 (day) / 1912

SERIES FACTS

Longest A's Winning Streak: 6, June 13-August 3, 1969
Longest Red Sox Winning Streak: 11, July 10, 1993-April 28, 1994
Last A's Series Sweep at Oakland (3 games): May 23-25, 2008
Last A's Series Sweep at Dakland (4 games): None
Last A's Series Sweep at Boston (3 games): September 3-5, 1990
Last A's Series Sweep at Boston (4 games): September 6-8, 2004
Last Red Sox Series Sweep at Oakland (3 games): September 6-8, 2004
Last Red Sox Series Sweep at Boston (3 games): August 1-7, 1977
Last Red Sox Series Sweep at Boston (3 games): August 1-3, 2008
Last Red Sox Series Sweep at Boston (4 games): July 22-25, 1993
Most Runs in a Game by Oakland: 21, June 14, 1969 (21-7)
Most Runs in a Game by Boston: 16 (twice), last: May 20, 1996 (16-4)
Widest Margin of Victory by Oakland: 14, June 14, 1969 (21-7)
Widest Margin of Victory by Boston: 12 (three times), last: April 15, 2000
(14-2)

SERIES BREAKDOWN

	W	L	PCT.
PHI vs. Red Sox (1901-54)	533	632	.458
KC vs. Red Sox (1955-67)	109	149	.422
OAK vs. Red Sox (1968-2010)	217	268	.447
Totals	859	1049	.450
at the Coliseum	128	113	.531
at Fenway Park (since 1968)	88	154	.364

2011 SCHEDULE

Dates	Site	Times
April 19-20	OAK	7:05, 12:35
June 3-5	BOS	4:10, 4:10, 10:35
Aug. 26-28	BOS	4:10, 10:10, 10:35

2010 RECAP

Date	H-A	W-L	Score	Winner	Loser
6/1	Α	L	4-9	Lackey	Ross
6/2	Α	L	4-6	Matsuzaka	Sheets
6/3	Α	W	9-8	Mazzaro	Wakefield
7/19	Н	L	1-2	Matsuzaka	Sheets
7/20	Н	W	5-4	Bailey	Ramirez
7/21	Н	W	6-4	Gonzalez	Buchholz
9/10	Н	W	5-0	Cahill	Buchholz
9/11	Н	W	4-3	Anderson	Lackey
9/12	Н	L	3-5	Beckett	Braden
Totals		5-4	41-41		

Year	Home	Road	Totals	Year	Home	Road	Totals	Year	Home	Road
1968	6-3	4-5	10-8	1984	3-3	2-4	5-7	2000	2-2	3-3
1969	4-2	4-2	8-4	1985	2-4	2-4	4-8	2001	4-2	1-2
1970	4-2	1-5	5-7	1986	3-3	2-4	5-7	2002	0-3	3-3
1971	4-2	5-1	9-3	1987	5-1	3-3	8-4	2003	2-2	2-1
1972	1-5	2-4	3-9	1988	6-0	3-3	9-3	2004	0-3	1-5
1973	3-3	5-1	8-4	1989	4-2	1-5	5-7	2005	2-1	2-5
1974	2-4	2-4	4-8	1990	4-2	4-2	8-4	2006	4-2	3-1
1975	4-2	2-4	6-6	1991	2-4	2-4	4-8	2007	3-1	1-3
1976	5-1	3-3	8-4	1992	4-2	3-3	7-5	2008	4-3	0-3
1977	2-4	1-4	3-8	1993	2-4	1-5	3-9	2009	2-1	3-4
1978	3-2	2-3	5-5	1994	1-5	2-4	3-9	2010	4-2	1-2
1979	2-4	1-5	3-9	1995	2-5	2-3	4-8	Totals	129-114*	88-154
1980	2-4	1-5	3-9	1996	4-2	1-6	5-8			
1981	4-2	1-5	5-7	1997	3-3	1-4	4-7	*include	s 1-1 in Toky	o, Japan
1982	4-2	0-6	4-8	1998	1-4	1-5	2-9			
1983	2-4	2-4	4-8	1999	4-2	2-2	6-4	1		

CHICAGO WHITE SOX



American League Central U.S. Cellular Field 333 West 35th Street Chicago, IL 60616

Switchboard: (312) 674-1000 Press Box: (312) 674-5190 Media Relations: (312) 674-5300

Media Relations FAX: (312) 674-5116

Chairman	Jerry Reinsdorf
Senior Vice President, General Manage	r Ken Williams
Manager	Ozzie Guillen
	600-535 (7 seasons)
Senior Vice President, Communications	sScott Reifert (312) 674-5302
Director, Media Relations	Bob Beghtol (312) 674-5303
Assistant Director, Media Relations	.Patrick O'Connell (312) 674-5306
Coordinator, Media Services	Ray Garcia (312) 674-5300
Director of Team Travel	Ed Cassin (312) 674-5296
Stadium	U.S. Cellular Field
Capacity / Opened	40,615 / 1991

SERIES FACTS

Longest A's Winning Streak: 11, June 20-September 7, 1970
Longest White Sox Winning Streak: 9, August 1, 1996-August 5, 1997
Last A's Series Sweep at Oakland (3 games): August 14-16, 2007
Last A's Series Sweep at Oakland (4 games): August 5-8, 1999
Last A's Series Sweep at Chicago (3 games): July 8-10, 2005
Last A's Series Sweep at Chicago (4 games): May 22-24, 1970
Last White Sox Series Sweep at Oakland (3 games): Way 16-18, 1997
Last White Sox Series Sweep at Oakland (4 games): Sept. 24-27, 1987
Last White Sox Series Sweep at Chicago (3 games): May 22-24, 2006
Last White Sox Series Sweep at Chicago (4 games): May 8-11, 1997
Most Runs in a Game by Oakland: 16 (twice), last: April 27, 2002 (16-1)
Widest Margin of Victory by Oakland: 15, April 27, 2002 (16-1)
Widest Margin of Victory by Chicago: 16, October 3, 1987 (17-1)

SERIES BREAKDOWN

	W	L	PCT.
PHI vs. White Sox (1901-54)	585	589	.498
KC vs. White Sox (1955-67)	92	166	.357
OAK vs. White Sox (1968-2010)	283	261	.520
Totals	960	1016	.486
at the Coliseum	150	127	.542
at U.S. Cellular Field	51	46	.526

2011 SCHEDULE

Dates	Site	Times
April 11-13	CWS	5:10, 5:10, 11:10
May 13-15	OAK	7:05, 1:05, 1:05
June 9-12	CWS	5:10, 5:10, 4:10, 11:10

2010 RECAP

Date	H-A	W-L	Score	Winner	Loser
7/23	Н	L	1-5	BUEHRLE	Cahill
7/24	Н	W	10-2	Mazzaro	Garcia
7/25	Н	W	6-4	Braden	Hudson
7/30	Α	L	1-6	Harrell	Anderson
7/31	Α	W	6-2	BRADEN	Danks
8/1	Α	L	1-4	Floyd	GONZALEZ
9/20	Н	W	3-0	Bonser	Linebrink
9/21	Н	W	7-2	Cahill	Buehrle
9/22	Н	L	3-4	Thornton	Ziegler
Total	s	5-4	38-29		

Year	Home	Road	Totals	Year	Home	Road	Totals	Year	Home	Road	Totals
1968	4-5	4-5	8-10	1983	4-3	1-5	5-8	1998	3-2	4-2	7-4
1969	6-3	4-5	10-8	1984	4-2	3-4	7-6	1999	4-0	3-3	7-3
1970	7-2	9-0	16-2	1985	3-4	2-4	5-8	2000	2-4	1-2	3-6
1971	1-8	6-3	7-11	1986	4-2	2-5	6-7	2001	3-0	5-1	8-1
1972	6-3	2-4	8-7	1987	3-4	1-5	4-9	2002	6-0	1-2	7-2
1973	6-3	6-3	12-6	1988	3-3	5-2	8-5	2003	2-1	3-3	5-4
1974	7-2	4-5	11-7	1989	4-3	4-2	8-5	2004	5-1	2-1	7-2
1975	6-3	3-6	9-9	1990	1-5	4-3	5-8	2005	4-2	3-0	7-2
1976	6-3	3-5	9-8	1991	4-3	2-4	6-7	2006	3-0	0-3	3-3
1977	3-5	2-5	5-10	1992	4-2	4-3	8-5	2007	4-2	1-2	5-4
1978	3-4	5-3	8-7	1993	3-4	3-3	6-7	2008	1-2	3-3	4-5
1979	3-4	1-5	4-9	1994	1-5	2-1	3-6	2009	1-2	4-2	5-4
1980	3-3	4-3	7-6	1995	3-3	2-4	5-7	2010	4-2	1-2	5-4
1981	2-5	4-2	6-7	1996	2-4	5-1	7-5	Totals	150-127	133-134	283-261
1982	1-5	3-4	4-9	1997	1-4	2-4	3-8				

CLEVELAND INDIANS



American League Central
Progressive Field
2401 Ontario Street
Cleveland, OH 44115

Switchboard: (216) 420-4200 Press Box: (216) 420-4654 Media Relations: (216) 420-4380 Media Relations FAX: (216) 420-4396

Owner, Chief Executive Officer	
Executive Vice President, General Mana	
Manager	Manny Acta
	227-345 (4 seasons)
	69-93 (1 season with Cleveland)
Director of Media Relations	
Manager, Media Relations	Jeff Sibel (216) 420-4391
Manager of Media Relations, Administra	tion & Credentials
	Susie Giuliano (216) 420-4388
Assistant, Media Relations	Matt Whewell (216) 420-4658
Director of Team Travel	Mike Seghi (216) 420-4303
Stadium	Progressive Field
Capacity / Opened	43,441 / 1994

SERIES FACTS

Longest A's Winning Streak: 10, July 31, 1971-August 18, 1972
Longest Indians Winning Streak: 13, May 27, 1994-July 23, 1995
Last A's Series Sweep at Oakland (3 games): April 25-27, 2003
Last A's Series Sweep at Oakland (4 games): September 17-20, 2009
Last A's Series Sweep at Cleveland (3 games): September 18-20, 1989
Last A's Series Sweep at Cleveland (4 games): August 19-22, 2002
Last Indians Series Sweep at Oakland (3 games): April 10-12, 2000
Last Indians Series Sweep at Oakland (4 games): April 26-29, 1999
Last Indians Series Sweep at Cleveland (4 games): May 13-15, 2008
Last Indians Series Sweep at Cleveland (4 games): July 14-16, 1995
Most Runs in a Game by Oakland: 17, August 2, 2001 (17-4)
Most Runs in a Game by Cleveland: 20, May 4, 1991 (20-6)
Widest Margin of Victory by Oakland: 13, August 2, 2001 (17-4)
Widest Margin of Victory by Cleveland: 24, May 4, 1991 (20-6)

SERIES BREAKDOWN

	W	L	PCT.
PHI vs. Indians (1901-54)	529	642	.452
KC vs. Indians (1955-67)	106	151	.412
OAK vs. Indians (1968-2010)	248	215	.536
Totals	883	1008	.467
at the Coliseum	131	94	.582
at Progressive Field	32	52	.381

2011 SCHEDULE

Dates	Site	Times
May 3-5	OAK	7:05, 7:05, 12:35
Aug. 29-Sept. 1	CLE	4:05, 4:05, 4:04 10:05

2010 RECAP

Date	H-A	W-L	Score	Winner	Loser
4/23	Н	W	10-0	Duchscherer	Westbrook
4/24	Н	L	1-6	Carmona	Gaudin
4/25	Н	W	11-0	Gonzalez	Masterson
7/2	Α	W	3-0	Gonzalez	Talbot
7/3	Α	L	4-5	Sipp	Breslow
7/4	Α	W	3-1	Mazzaro	Carmona
8/24	Α	W	5-0	Gonzalez	Carmona
8/25	Α	W	6-1	Cahill	Talbot
8/26	Α	L	2-3	Masterson	Mazzaro
Total	s	6-3	45-16		

Year	Home	Road	Totals	Year	Home	Road	Totals	Year	Home	Road	Totals
1968	7-2	5-4	12-6	1983	1-5	4-2	5-7	1998	4-1	4-2	8-3
1969	3-3	4-2	7-5	1984	2-4	3-3	5-7	1999	1-5	1-5	2-10
1970	3-3	2-4	5-7	1985	5-1	4-2	9-3	2000	3-3	3-3	6-6
1971	4-2	4-2	8-4	1986	2-4	0-6	2-10	2001	1-3	2-1	3-4
1972	6-0	4-2	10-2	1987	4-2	4-2	8-4	2002	1-2	4-0	5-2
1973	5-1	4-2	9-3	1988	5-1	3-3	8-4	2003	5-1	1-2	6-3
1974	4-2	3-3	7-5	1989	4-2	6-0	10-2	2004	2-1	1-5	3-6
1975	5-1	5-1	10-2	1990	5-1	3-3	8-4	2005	2-1	1-5	3-6
1976	4-2	4-2	8-4	1991	3-3	4-2	7-5	2006	4-2	2-1	6-3
1977	1-4	2-3	3-7	1992	3-3	3-3	6-6	2007	2-1	2-5	4-6
1978	3-2	3-3	6-4	1993	2-4	2-4	4-8	2008	2-1	2-4	4-5
1979	3-3	1-5	4-8	1994	0-3	0-3	0-6	2009	4-0	1-2	5-2
1980	4-2	2-4	6-6	1995	0-3	0-4	0-7	2010	2-1	4-2	6-3
1981	1-1	1-2	2-3	1996	4-2	2-4	6-6	Totals	131-94	117-121	248-215
1982	3-3	5-1	8-4	1997	2-3	2-4	4-7				

DETROIT TIGERS



1)

American League Central
Comerica Park
2100 Woodward Avenue
Detroit, MI 48201
Switchboard: (313) 471-2000
Press Box: (313) 471-213, 2104
Media Relations: (313) 471-2114
Media Relations FAX: (313) 471-2138

Owner, Director President, Chief Executive Officer, Gene	
Manager	Jim Leyland
	1493-1518 (19 seasons overall)
	424-387 (5 seasons with Detroit)
Vice President, Communications	Ron Colangelo (313) 471-2024
Director, Baseball Media Relations	Brian Britten (313) 471-2276
Manager, Baseball Media Relations	Rick Thompson (313) 471-2114
Coordinator, Baseball Media Relations	Russ Carlton (313) 471-2227
Traveling Secretary	Bill Brown (313) 471-2092
Stadium	Comerica Park
Capacity / Opened	41,225 / 2000

SERIES FACTS

Longest A's Winning Streak: 7, September 6, 1986-May 9, 1987
Longest Tigers Winning Streak: 7, September 14, 1997-August 14, 1998
Last A's Series Sweep at Oakland (3 games): June 2-4, 2008
Last A's Series Sweep at Oakland (4 games): None
Last A's Series Sweep at Detroit (3 games): August 23-25, 2002
Last A's Series Sweep at Detroit (4 games): August 3-6, 2001
Last Tigers Series Sweep at Oakland (3 games): None
Last Tigers Series Sweep at Oakland (4 games): None
Last Tigers Series Sweep at Detroit (3 games): May 15-17, 2009
Last Tigers Series Sweep at Detroit (4 games): August 10-12, 1965
Most Runs in a Game by Oakland: 16 (twice), last: Aug. 10, 2007 (16-10)
Most Runs in a Game by Detroit: 20, April 13, 1993 (20-4)
Widest Margin of Victory by Oakland: 12 (twice), last: June 19, 1999 (13-

Widest Margin of Victory by Detroit: 16, April 13, 1993 (20-4)

SERIES BREAKDOWN

	W	L	PCT.
PHI vs. Tigers (1901-54)	562	601	.483
KC vs. Tigers (1955-67)	106	152	.411
OAK vs. Tigers (1968-2010)	231	223	.509
Totals	899	976	.479
at the Coliseum	128	97	.569
at Comerica Park	25	18	.581

2011 SCHEDULE

Dates	Site	Times
April 14-17	OAK	7:05, 7:05, 1:05, 1:05
July 19-20	DET	4:05, 4:05
Sept. 15-18	OAK	7:05, 7:05, 1:05, 1:05

2010 RECAP

Date	H-A	W-L	Score	Winner	Loser
5/19	Н	L	1-5	VERLANDER	Braden
5/20	Н	L	2-5	Bonderman	Ross
5/28	Α	W	5-4	Ziegler	Perry
5/29	Α	W	6-0	Anderson	Porcello
5/30	Α	L	2-10	Scherzer	Braden
5/31	Α	W	4-1	Cahill	Verlander
Total	s	3-3	20-25		

YEAR-BY-YEAR SERIES RESULTS

Year	Home	Road	Totals	Year	Home	Road	Totals
1968	3-6	2-7	5-13	1984	3-3	0-6	3-9
1969	3-3	2-4	5-7	1985	2-4	2-4	4-8
1970	3-3	3-3	6-6	1986	4-2	2-4	6-6
1971	4-2	4-2	8-4	1987	4-2	3-3	7-5
1972	4-2	4-2	8-4	1988	4-2	4-2	8-4
1973	4-2	1-5	5-7	1989	4-2	4-2	8-4
1974	3-3	4-2	7-5	1990	4-2	2-4	6-6
1975	2-4	4-2	6-6	1991	4-2	4-2	8-4
1976	4-2	2-4	6-6	1992	4-2	2-4	6-6
1977	3-2	2-3	5-5	1993	3-3	1-5	4-8
1978	2-3	2-3	4-6	1994	3-0	1-5	4-5
1979	2-4	3-3	5-7	1995	2-0	1-2	3-2
1980	4-2	2-4	6-6	1996	3-3*	5-1	8-4
1981	2-1	0-0	2-1	1997	2-4	2-3	4-7
1982	2-4	1-5	3-9	1998	3-3	1-4	4-7
1983	4-2	2-4	6-6	1999	2-2	4-2	6-4

Year	Home	Road	Totals
2000	3-3	1-3	4-6
2001	2-1	4-0	6-1
2002	3-1	3-0	6-1
2003	2-1	4-2	6-3
2004	3-3	2-1	5-4
2005	3-0	2-1	5-1
2006	3-3	1-2	4-5
2007	4-2	2-2	6-4
2008	3-0	3-3	6-3
2009	4-2	0-3	4-5
2010	0-2	3-1	3-3
Totals	130-99*	101-124	231-223

*includes 2-2 in Las Vegas

KANSAS CITY ROYALS



American League Central Kauffman Stadium 1 Royal Way Kansas City, MO 64129

Switchboard: (816) 921-8000 Press Box: (816) 504-4391, 4392, 4393

Media Relations: (816) 504-4362, 4368, 4369 Media Relations FAX: (816) 921-5775

Owner, Chief Executive Officer	David Glass
President	Dan Glass
Senior Vice President, Baseball Operations/GM	Dayton Moore
Manager	Ned Yost
	512-574 (7 seasons)
55-72 (1 sea	son with Kansas City)
Vice President, Communications and Broadcasting	Mike Swanson
	(816) 504-4713
Director, Media RelationsDavid Holt	zman (816) 504-4368
Coordinator, Media ServicesDina B	levins (816) 504-4369
Coordinator, Communications and Broadcasting	Collby Curry
	(816) 504-4362
Senior Director, Team Travel and Clubhouse Opera	tions Jeff Davenport
	(816) 504-4755
Stadium	Kauffman Stadium
Capacity / Opened	37,903 / 1973

SERIES FACTS

Longest A's Winning Streak: 10, May 31, 2003-May 23, 2004
Longest Royals Winning Streak: 8, September 4, 1978-June 18, 1979
Last A's Series Sweep at Oakland (3 games): April 18-20, 2008
Last A's Series Sweep at Oakland (4 games): September 26-28, 1977
Last A's Series Sweep at Kansas City (3 games): July 16-18, 2010
Last A's Series Sweep at Kansas City (4 games): None
Last Royals Series Sweep at Oakland (3 games): July 28-30, 2008
Last Royals Series Sweep at Kansas City (3 games): None
Last Royals Series Sweep at Kansas City (3 games): Sept. 2-4, 2008
Last Royals Series Sweep at Kansas City (4 games): August 1-4, 1994
Most Runs in a Game by Oakland: 21, June 18, 2000 (21-3)
Most Runs in a Game by Kansas City: 16 (seven times), last: September 14, 1998 (16-6)

Widest Margin of Victory by Oakland: 18, June 18, 2000 (21-3) Widest Margin of Victory by Kansas City: 16, June 25, 1984 (16-0)

SERIES BREAKDOWN

	W	L	PCT.
OAK vs. Royals (1969-2010)	291	239	.549
Total	291	239	.549
at the Coliseum	160	105	.604
at Kauffman Stadium	111	118	.485

2011 SCHEDULE

Dates	Site	Times
May 6-8	KC	5:10, 4:10, 11:10
June 14-16	OAK	7:05, 7:05, 12:35
Sept. 5-7	KC	1:05, 7:05, 12:35

2010 RECAP

Date	H-A	W-L	Score	Winner	Loser
7/16	Α	W	5-1	Gonzalez	Greinke
7/17	Α	W	6-5	Breslow	Soria
7/18	Α	W	9-6	Mazzaro	Bannister
8/2	Н	W	6-0	CAHILL	Bannister
8/3	Н	L	2-3	Chavez	Breslow
8/4	Н	W	4-3	Anderson	O'Sullivan
9/13	Α	W	3-1	Cramer	Hochevar
9/14	Α	L	3-11	Greinke	Gonzalez
9/15	Α	L	3-6	Chen	Cahill
Totals		6-3	41-36		

Year	Home	Road	Totals	Year	Home	Road	Totals	Year	Home	Road	Totals
1969	4-5	6-3	10-8	1984	4-2	4-3	8-5	1999	5-1	1-5	6-6
1970	7-2	4-5	11-7	1985	3-4	2-4	5-8	2000	3-3	5-1	8-4
1971	7-2	6-3	13-5	1986	2-4	3-4	5-8	2001	2-1	4-2	6-3
1972	7-2	4-5	11-7	1987	3-4	5-1	8-5	2002	5-1	3-0	8-1
1973	6-3	4-5	10-8	1988	2-4	3-4	5-8	2003	2-1	5-1	7-2
1974	7-2	3-6	10-8	1989	4-3	2-4	6-7	2004	4-2	3-0	7-2
1975	8-1	3-6	11-7	1990	5-1	4-3	9-4	2005	1-2	3-0	4-2
1976	5-4	4-5	9-9	1991	4-3	3-3	7-6	2006	1-2	4-2	5-4
1977	5-3	1-6	6-9	1992	5-1	4-3	9-4	2007	2-5	2-1	4-6
1978	3-4	2-6	5-10	1993	5-2	2-4	7-6	2008	3-3	0-3	3-6
1979	3-4	1-5	4-9	1994	1-2	2-5	3-7	2009	4-1	2-1	6-2
1980	4-2	3-4	7-6	1995	3-4	5-1	8-5	2010	2-1	4-2	6-3
1981	1-2	2-1	3-3	1996	5-1	2-4	7-5	Totals	160-105	131-134	291-239
1982	3-3	3-4	6-7	1997	3-2	5-1	8-3				
1983	4-3	2-4	6-7	1998	3-3	1-4	4-7				

LOS ANGELES ANGELS OF ANAHEIM



American League West
Angel Stadium of Anaheim
2000 Gene Autry Way
Anaheim, CA 92806
Switchboard: (714) 940-2000
Press Box: (714) 940-2705
Media Relations: (714) 940-2014
Media Relations FAX: (714) 940-2205

Owner	
General Manager	Tony Reagins
Manager	Mike Scioscia
	980-802 (11 seasons)
Vice President, Communications	Tim Mead (714) 940-2003
Communications Manager	Eric Kay (714) 940-2173
Media Relations Representative	Jennifer Hoyer (714) 940-2013
Media Relations Representative	Ryan Cavinder (714) 940-2014
Media Relations Representative	Jonathon Ciani (714) 940-2122
Traveling Secretary	Tom Taylor (714) 940-2016
Stadium	Angel Stadium of Anaheim
Capacity / Opened	45,389 / 1966

SERIES FACTS

Longest A's Winning Streak: 10 (twice), last: April 26, 1991-April 20, 1992
Longest Angels Winning Streak: 12, Sept. 18, 1996-Sept. 17, 1997
Last A's Series Sweep at Oakland (3 games): June 29-July 1, 2004
Last A's Series Sweep at Oakland (4 games): April 18-20, 1980
Last A's Series Sweep at Los Angeles (3 games): July 3-5, 1998
Last A's Series Sweep at Los Angeles (4 games): October 4-7, 2001
Last Angels Series Sweep at Oakland (3 games): October 2-4, 2009
Last Angels Series Sweep at Oakland (4 games): July 10-13, 1997
Last Angels Series Sweep at Los Angeles (3 games): Sept. 27-29, 2010
Last Angels Series Sweep at Los Angeles (4 games): June 19-22, 1997
Most Runs in a Game by Oakland: 18, June 27, 1996 (18-2)
Most Runs in a Game by Los Angeles: 17, July 4, 1979 (17-6)
Widest Margin of Victory by Oakland: 16, June 27, 1996 (18-2)
Widest Margin of Victory by Los Angeles: 12 (twice), last: July 28, 1982
(13-1)

SERIES BREAKDOWN

	W	L PC	T.
KC vs. Angels (1961-67)	49	77 .38	19
OAK vs. Angels (1968-2010)	365	296 .55	2
Totals	414	373 .52	26
at the Coliseum	190	140 .57	6
at Angel Stadium (since 1968)	175	156 .52	9

2011 SCHEDULE

Dates	Site	Times
April 25-27	LAA	7:05, 7:05, 4:05
May 16-17	OAK	7:05, 7:05
May 23-26	LAA	7:05, 7:05, 7:05, 12:35
July 15-17	OAK	7:05, 1:05-DH, 1:05
Sept. 12-14	OAK	7:05, 7:05, 12:35
Sept. 23-25	LAA	7:05, 6:05, 12:35

2010 RECAP

Date 4/9 4/10	A	W	Score	Winner	Loser
4/10	Δ		10-4	Gonzalez	Palmer
	/ \	L	3-4	Rodney	Breslow
4/11	Α	W	9-4	Braden	Saunders
5/14	Α	L	0-4	SAUNDERS	BRADEN
5/15	Α	L	3-12	Santana	Ross
5/16	Α	L	0-4	PINEIRO	Cahill
6/7	Н	L	2-4	Kazmir	Sheets
6/8	Н	W	10-1	Mazzaro	Weaver
6/9	Н	L	1-7	SAUNDERS	Braden
6/10	Н	W	6-1	Cahill	Santana
7/9	Н	L	5-6	Jepsen	Bailey
7/10	Н	W	15-1	Sheets	Kazmir
7/11	Н	W	5-2	Cahill	Weaver
9/3	Н	W	8-0	Gonzalez	Kazmir
9/4	Н	W	3-1	Cahill	Weaver
9/5	Н	L	4-7	Santana	Mazzaro
9/27	Α	L	5-6	Kohn	Ziegler
9/28	Α	L	2-4	Haren	Braden
9/29	Α	L	1-2	Cassevah	Ziegler

Totals 8-11 92-74

Year	Home	Road	Totals	Year	Home	Road	Totals	Year	Home	Road	Totals
1968	7-2	6-3	13-5	1983	4-2	4-3	8-5	1998	4-2	3-3	7-5
1969	7-2	5-4	12-6	1984	2-5	4-2	6-7	1999	3-3	1-5	4-8
1970	5-4	5-4	10-8	1985	4-2	3-4	7-6	2000	5-2	3-3	8-5
1971	4-5	7-2	11-7	1986	2-5	1-5	3-10	2001	7-3	7-3	14-6
1972	5-4	5-4	10-8	1987	2-4	5-2	7-6	2002	7-3	4-6	11-9
1973	5-4	7-2	12-6	1988	6-1	3-3	9-4	2003	7-3	5-5	12-8
1974	7-2	5-4	12-6	1989	4-2	4-3	8-5	2004	4-5	5-5	9-10
1975	6-3	5-4	11-7	1990	4-3	5-1	9-4	2005	5-5	4-5	9-10
1976	6-3	6-3	12-6	1991	6-0	6-1	12-1	2006	3-7	5-4	8-11
1977	6-1	4-4	10-5	1992	5-2	3-3	8-5	2007	5-4	5-5	10-9
1978	3-5	3-4	6-9	1993	4-2	3-4	7-6	2008	4-5	5-5	9-10
1979	1-5	2-5	3-10	1994	3-0	3-3	6-3	2009	1-8	6-4	7-12
1980	6-1	4-2	10-3	1995	5-1	2-5	7-6	2010	6-4	2-7	8-11
1981	4-2	4-0	8-2	1996	3-4	4-2	7-6	Totals	190-140	175-156	365-296
1982	3-4	1-5	4-9	1997	0-6	1-5	1-11				

MINNESOTA TWINS



1969 (16-4)

American League Central Target Field 1 Twins Way

Minneapolis, MN 55403 Switchboard: (612) 659-3400 Press Box: (612) 659-2135

Media Relations: (612) 659-3471 Media Relations FAX: (612) 659-4029

Chief Executive Officer Chairman, Executive Board President, Minnesota Twins Senior Vice President, General Manager Manager Director, Baseball Communications Senior Manager, Baseball Communications Manager, Publications & Media Services Coordinator, Baseball Communications Senior Director, Team Travel	Jerry Bell Dave St. Peter Bill Smith Ron Gardenhire 803-656 (9 seasons) Mike Herman (612) 659-3472 Dustin Morse (612) 659-3475 Molly Gallatin (612) 659-3473 Mitch Hestad (612) 659-3473 Remzi Kiratli
•	Remzi Kiratli Target Field

SERIES FACTS

Longest A's Winning Streak: 9, August 13, 1980-April 22, 1981
Longest Twins Winning Streak: 8 (twice), last: May 21-July 20, 2003
Last A's Series Sweep at Oakland (3 games): August 30-Sept. 1, 2002
Last A's Series Sweep at Oakland (4 games): April 28-30, 2000
Last A's Series Sweep at Minnesota (3 games): April 28-30, 2000
Last A's Series Sweep at Minnesota (4 games): April 9-12, 1981
Last Twins Series Sweep at Oakland (3 games): July 18-20, 1997
Last Twins Series Sweep at Oakland (4 games): August 13-15, 2010
Last Twins Series Sweep at Minnesota (4 games): July 12-15, 2017
Last Twins Series Sweep at Minnesota (5 games): July 30-Aug. 2, 1976
Most Runs in a Game by Oakland: 16, July 22, 2009 (16-1)
Most Runs in a Game by Minnesota: 20, April 27, 1980 (20-11)
Widest Margin of Victory by Oakland: 15, July 22, 2009 (16-1)
Widest Margin of Victory by Minnesota: 12 (twice), last: September 7,

SERIES BREAKDOWN

	W	L	PCT.
PHI vs. Senators (1901-54)	579	572	.503
KC vs. Senators (1955-60)	68	64	.515
KC vs. Twins (1961-67)	57	69	.452
OAK vs. Twins (1968-2010)	269	281	.489
Totals	973	986	.497
at the Coliseum	150	122	.551
at Target Field	2	4	.333

2011 SCHEDULE

Dates	Site	Times	
April 8-10	MIN	1:10, 4:10, 11:10	
May 18-19	OAK	7:05, 12:35	
July 29-31	OAK	7:05, 6:05, 1:05	

2010 RECAP

Date	H-A	W-L	Score	Winner	Loser
6/4	Н	L	4-5	Guerrier	Bailey
6/5	Н	L	3-4	Burnett	Ziegler
6/6	Н	W	5-4	Gonzalez	Blackburn
8/13	Α	L	3-4	Pavano	Gonzalez
8/14	Α	L	0-2	DUENSING	Cahill
8/15	Α	L	2-4	Slowey	Mazzaro
9/17	Α	W	3-1	Anderson	Blackburn
9/18	Α	L	2-4	Slowey	Braden
9/19	Α	W	6-2	Cramer	Liriano
Total	s	3-6	28-30		

Year	Home	Road	Totals	Year	Home	Road	Totals	Year	Home	Road	Totals
1968	6-3	4-5	10-8	1983	4-2	5-2	9-4	1998	3-3	4-1	7-4
1969	3-6	2-7	5-13	1984	4-3	1-5	5-8	1999	4-2	1-5	5-7
1970	2-7	3-6	5-13	1985	3-1	2-7	5-8	2000	2-4	5-1	7-5
1971	5-4	5-4	10-8	1986	4-3	3-3	7-6	2001	1-2	3-3	4-5
1972	6-2	3-6	9-8	1987	3-3	0-7	3-10	2002	4-2	2-1	6-3
1973	2-7	2-7	4-14	1988	4-3	4-2	8-5	2003	1-2	0-6	1-8
1974	7-2	6-3	13-5	1989	4-2	3-4	7-6	2004	2-1	3-1	5-2
1975	6-3	6-3	12-6	1990	5-2	2-4	7-6	2005	3-3	3-1	6-4
1976	6-3	1-8	7-11	1991	3-3	2-5	5-8	2006	3-1	1-5	4-6
1977	4-3	2-5	6-8	1992	4-3	4-2	8-5	2007	2-1	0-4	2-5
1978	3-5	3-4	6-9	1993	1-5	4-3	5-8	2008	4-3	1-2	5-5
1979	2-4	2-5	4-9	1994	2-2	3-0	5-2	2009	4-3	2-1	6-4
1980	5-2	2-4	7-6	1995	4-2	3-3	7-5	2010	1-2	2-4	3-6
1981	3-0	5-2	8-2	1996	4-2	3-4	7-6	Totals	150-122	119-159	269-281
1982	5-2	5-1	10-3	1997	2-4	2-3	4-7				

NEW YORK YANKEES



American League East Yankee Stadium One East 161st Street

Bronx, NY 10451 Switchboard: (718) 293-4300 Press Box: (718) 579-4460

Media Relations: (718) 579-4460 Media Relations FAX: (718) 293-8414

Managing General Partner / Co-Chairperson	
Senior Vice President, General Manager	Brian Cashman
Manager	Joe Girardi
_	365-283 (4 seasons overall)
287-	-199 (3 seasons with New York)
Dir., Communications and Media Relations	s Jason Zillo (718) 579-4515
Manager, Media Relations and Publicity	Jason Latimer (718) 579-4519
Manager, Media Relations and Publicity	Michael Margolis
Traveling Secretary	Ben Tuliebitz (718) 579-4447
Stadium	Yankee Stadium
Capacity / Opened	50,291 / 2009

SERIES FACTS

Longest A's Winning Streak: 16, September 9, 1989-May 1, 1991Longest Yankees Winning Streak: 8 (three times), last: June 12, 2008-July 24, 2009

Last A's Series Sweep at Oakland (3 games): August 10-12, 2001

Last A's Series Sweep at Oakland (4 games): None

Last A's Series Sweep at New York (3 games): June 9-11, 2006 Last A's Series Sweep at New York (4 games): July 14-16, 1972

Last Yankees Series Sweep at Oakland (3 games): July 5-7, 2010 Last Yankees Series Sweep at Oakland (4 games): None

Last Yankees Series Sweep at New York (3 games): July 18-20, 2008
Last Yankees Series Sweep at New York (4 games): August 30-September 2, 2010

Most Runs in a Game by Oakland: 19, August 29, 1989 (19-5)
Most Runs in a Game by New York: 18, August 26, 1997 (18-2)
Widest Margin of Victory by Oakland: 14, August 29, 1989 (19-5)
Widest Margin of Victory by New York: 16, August 26, 1997 (18-2)

SERIES BREAKDOWN

	W	L	PCT.
PHI vs. Orioles (1901-02)	21	18	.538
PHI vs. Yankees (1903-54)	445	665	.401
KC vs. Yankees (1955-67)	75	183	.291
OAK vs. Yankees (1968-2010)	218	255	.461
Totals	759	1121	.404
at the Coliseum	120	115	.511
at Yankee Stadium	1	9	.100

2011 SCHEDULE

Dates	Site	Times
May 30-June 1	OAK	1:05, 7:05, 12:35
July 22-24	NYY	4:05, 10:05, 10:05
Aug. 23-25	NYY	4:05, 4:05, 10:05

2010 RECAP

Date	H-A	W-L	Score	Winner	Loser
4/20	Н	L	3-7	Vazquez	Gonzalez
4/21	Н	L	1-3	Hughes	Sheets
4/22	Н	W	4-2	Braden	SABATHIA
7/5	Н	L	1-3	Vazquez	Sheets
7/6	Н	L	1-6	Sabathia	Cahill
7/7	Н	L	2-6	Burnett	Gonzalez
8/30	Α	L	5-11	Vazquez	Cahill
8/31	Α	L	3-9	Hughes	Mazzaro
9/1	Α	L	3-4	Burnett	Anderson
9/2	Α	L	0-5	Sabathia	Braden
Totals		1-9	23-56		

Year	Home	Road	Totals	Year	Home	Road	Totals	Year	Home	Road	Totals
1968	2-7	6-3	8-10	1983	2-4	2-4	4-8	1998	2-4	1-4	3-8
1969	5-1	1-5	6-6	1984	3-3	1-5	4-8	1999	2-4	2-2	4-6
1970	4-2	2-4	6-6	1985	4-2	1-5	5-7	2000	1-2	2-4	3-6
1971	2-4	5-1	7-5	1986	4-2	3-3	7-5	2001	6-0	0-3	6-3
1972	4-2	5-1	9-3	1987	4-2	3-3	7-5	2002	1-2	3-3	4-5
1973	5-1	3-3	8-4	1988	4-2	2-4	6-6	2003	4-2	2-1	6-3
1974	3-3	2-4	5-7	1989	4-2	5-1	9-3	2004	1-2	1-5	2-7
1975	3-3	3-3	6-6	1990	6-0	6-0	12-0	2005	1-5	1-2	2-7
1976	2-4	4-2	6-6	1991	3-3	3-3	6-6	2006	2-1	4-2	6-3
1977	1-4	1-5	2-9	1992	4-2	2-4	6-6	2007	2-1	2-1	4-2
1978	2-3	0-5	2-8	1993	4-2	2-4	6-6	2008	1-2	0-3	1-5
1979	1-5	2-4	3-9	1994	2-4	3-3	5-7	2009	1-2	1-5	2-7
1980	3-3	1-5	4-8	1995	5-1	4-3	9-4	2010	1-5	0-4	1-9
1981	2-2	1-2	3-4	1996	1-5	2-4	3-9	Totals	120-115	98-140	218-255
1982	3-3	2-4	5-7	1997	3-2	2-4	5-6				

SEATTLE MARINERS



American League West Safeco Field 1250 First Avenue South Seattle, WA 98134 Switchboard: (206) 346-4000

Press Box: (206) 346-4639, 4622 Media Relations: (206) 346-4000 Media Relations FAX: (206) 346-4400

Chairman, Chief Executive Officer President, Chief Operating Officer Executive V.P., Baseball Operations &	Chuck Armstrong
Manager	Eric Wedge
	561-573 (7 seasons overall)
	0-0 (0 seasons with Seattle)
Director, Baseball Information	Tim Hevly (206) 346-4402
Manager, Baseball Information	Jeff Evans (206) 346-4403
Coordinator, Baseball Information	Kelly Munro (206) 346-4401
Assistant, Baseball Information	Fernando Alcala (206) 346-4404
Director, Team Travel	Ron Spellecy (206) 346-4304
Stadium	Safeco Field
Capacity / Opened	

SERIES FACTS

Longest A's Winning Streak: 15, April 7-August 16, 2006

Longest Mariners Winning Streak: 7, September 26, 2008-May 1, 2009 Last A's Series Sweep at Oakland (3 games): September 19-21, 2008 Last A's Series Sweep at Oakland (4 games): September 10-13, 1992

Last A's Series Sweep at Seattle (3 games): August 4-6, 2006 Last A's Series Sweep at Seattle (4 games): Sept. 30-Oct. 3, 2010 Last Mariners Series Sweep at Oakland (3 games): April 10-12, 2009

Last Mariners Series Sweep at Oakland (4 games): None

Last Mariners Series Sweep at Seattle (3 games): Sept. 29-Oct. 1, 2009 Last Mariners Series Sweep at Seattle (4 games): August 12-15, 1991

Most Runs in a Game by Oakland: 16, April 17, 1981 (16-1)

Most Runs in a Game by Seattle: 15 (three times), last: August 6, 1995

(15-8)
Widest Margin of Victory by Oakland: 15, April 17, 1981 (16-1)
Widest Margin of Victory by Seattle: 13, July 2, 2003 (13-0)

SERIES BREAKDOWN

	W	L	PCT.
OAK vs. Mariners (1977-2010)	283	207	.578
Totals	283	207	.578
at the Coliseum	158	88	.642
at Safeco Field	49	55	.471

2011 SCHEDULE

Dates	Site	Times
April 1-3	OAK	7:05, 1:05, 1:05
April 21-24	SEA	7:10, 7:10, 6:10, 1:10
May 4-6	OAK	1:05, 7:05, 12:35
Aug. 1-3	SEA	7:10, 7:10, 12:40
Sept. 2-4	OAK	7:05, 1:05, 1:05
Sept. 26-28	SEA	7:10, 7:10, 7:10

2010 RECAP

Totals		13-6	84-54		
10/3	Α	W	4-3	Braden	Varvaro
10/2	Α	W	5-3	Anderson	Pauley
10/1	Α	W	9-0	Cahill	French
9/30	Α	W	8-1	Gonzalez	Fister
9/8	Н	W	4-3	Gonzalez	French
9/7	Н	L	5-7	Fister	Braden
9/6	Н	W	6-2	Anderson	Vargas
8/11	Α	W	5-1	BRADEN	French
8/10	Α	L	0-2	Hernandez	Anderson
8/9	Α	L	1-3	Fister	Mazzaro
5/18	Н	W	6-5	Breslow	League
5/17	Н	W	8-4	Gonzalez	Rowland-Smith
4/14	Α	L	2-4	Vargas	Gaudin
4/13	Α	L	0-3	Fister	Ziegler
4/12	Α	W	4-0	Duchscherer	Rowland-Smith
4/8	Н	W	6-2	Anderson	Fister
4/7	Н	W	6-5	Blevins	Lowe
4/6	Н	W	2-1	Ramirez	Texeira
4/5	Н	L	3-5	League	Ziegler
Date	H-A	W-L	Score	Winner	Loser

Year	Home	Road	Totals	Year	Home	Road	Totals	Year	Home	Road	Totals
1977	3-4	4-4	7-8	1989	5-1	4-3	9-4	2001	5-5	4-5	9-10
1978	7-1	6-1	13-2	1990	4-3	5-1	9-4	2002	4-5	4-6	8-11
1979	5-1	3-4	8-5	1991	6-0	0-7	6-7	2003	5-5	2-7	7-12
1980	4-3	4-2	8-5	1992	7-0	5-1	12-1	2004	7-3	4-5	11-8
1981	3-1	3-0	6-1	1993	3-3	6-1	9-4	2005	6-3	6-3	12-6
1982	4-3	2-4	6-7	1994	2-2	2-1	4-3	2006	9-0	8-2	17-2
1983	4-2	5-2	9-4	1995	5-2	2-4	7-6	2007	1-8	4-6	5-14
1984	6-1	2-4	8-5	1996	5-2	3-3	8-5	2008	6-3	4-6	10-9
1985	5-1	3-4	8-5	1997	2-4	3-3	5-7	2009	4-6	1-8	5-14
1986	5-2	5-1	10-3	1998	3-3	2-4	5-7	2010	7-2	6-4	13-6
1987	3-3	2-5	5-8	1999	4-2	2-4	6-6	Totals	158-88	125-119	283-207
1988	5-2	4-2	9-4	2000	4-2	5-2	9-4				

TAMPA BAY RAYS



American League East Tropicana Field One Tropicana Drive St. Petersburg, FL 33705 Switchboard: (727) 825-3137 Press Box: (727) 825-3129

Media Relations: (727) 825-3242 Communications FAX: (727) 825-3111

Principal OwnerPresident	
Executive Vice President, Baseball	
Senior Vice President, Baseball Ope	
Manager	
	431-430 (5 seasons + interim)
	404-406 (5 seasons with Tampa Bay)
Vice President, Communications	Rick Vaughn (727) 825-3237
Director, Communications	Dave Haller (727) 825-3485
Coordinator, Comminications	
Coordinator, Comminications	Andrew Heydt (727) 825-3160
Traveling Secretary	Jeff Ziegler (727) 825-3221
Stadium	Tropicana Field
Capacity / Opened	34,078 / 1998

SERIES FACTS

Longest A's Winning Streak: 7 (twice), last: Sept. 2, 2001-May 26, 2002 Longest Rays Winning Streak: 6, May 26-September 4, 1998

Last A's Series Sweep at Oakland (3 games): August 11-13, 2006 Last A's Series Sweep at Oakland (4 games): None

Last A's Series Sweep at Tampa Bay (3 games): None

Last A's Series Sweep at Tampa Bay (4 games): September 10-13, 1999

Last Rays Series Sweep at Oakland (3 games): None

Last Rays Series Sweep at Oakland (4 games): None

Last Rays Series Sweep at Tampa Bay (3 games): May 24-26, 2005 Last Rays Series Sweep at Tampa Bay (4 games): July 24-27, 1998 Most Runs in a Game by Oakland: 17, September 15, 2000 (17-3) Most Runs in a Game by Tampa Bay: 14 (twice), last: August 25, 2007

(14-3) Widest Margin of Victory by Oakland: 13, May 30, 2001 (15-2) Widest Margin of Victory by Tampa Bay: 11, August 25, 2007 (14-3)

SERIES BREAKDOWN

	W	L PCT.
OAK vs. Rays (1998-2010)	76	46 .623
Totals	76	46 .623
at the Coliseum	43	18 .705
at Tropicana Field	33	28 .541

2011 SCHEDULE

Dates	Site	Times
July 25-28	OAK	7:05, 7:05, 7:05, 12:35
Aug. 5-7	TB	4:10, 4:10, 10:40

2010 RECAP

Date	H-A	W-L	Score	Winner	Loser
4/27	Α	L	6-8	Davis	Sheets
4/28	Α	L	3-10	Shields	Braden
5/7	Н	L	1-4	Price	Gonzalez
5/8	Н	W	4-2	Sheets	Davis
5/9	Н	W	4-0	BRADEN	Shields
8/19	Н	W	4-3	Cahill	Wheeler
8/20	Н	W	5-4	Rodriguez	Benoit
8/21	Н	L	4-5	Choate	Breslow
8/22	Н	L	2-3	Garza	Braden
Total	s	4-5	33-39		

Year	Home	Road	Totals	Year	Home	Road	Totals
1998	3-2	2-4	5-6	2003	5-1	1-2	6-3
1999	5-1	4-0	9-1	2004	3-0	4-2	7-2
2000	3-1	4-1	7-2	2005	3-0	1-5	4-5
2001	5-1	2-1	7-2	2006	4-2	2-1	6-3
2002	3-0	5-1	8-1	2007	1-2	3-4	4-6

Year	Home	Road	Totals
2008	2-4	1-2	3-6
2009	2-1	4-3	6-4
2010	4-3	0-2	4-5
Totals	43-18	33-28	76-46

TEXAS RANGERS



American League West Rangers Ballpark in Arlington 1000 Ballpark Way, Suite 400 Arlington, TX 76011

Switchboard: (817) 273-5222 Press Box: (817) 273-5017, 5074 Media Relations: (817) 273-5203 Media Relations FAX: (817) 273-5110

Managing Partner & CEO	
General Manager	Jon Daniels
Manager	
	331-317 (4 seasons)
Executive Vice President, Communications	
Senior Director, Media Relations	Rich Rice (817) 273-5204
Manager, Media Relations and Publications	, , , ,
	(817) 273-5241
Coordinator, Media Relations and Credentia	alsBrian SanFilippo
	(817) 436-5909
Director, Team Travel	, , ,
Stadium	Rangers Ballpark in Arlington
Capacity / Opened	49,170 / 1994

SERIES FACTS

Longest A's Winning Streak: 9 (twice), last: June 26, 2003-April 6, 2004 Longest Rangers Winning Streak: 13, July 6, 1977-May 18, 1978 Last A's Series Sweep at Oakland (3 games): September 22-24, 2003 Last A's Series Sweep at Texas (3 games): September 14-16, 2009 Last A's Series Sweep at Texas (3 games): September 14-2005 Last Rangers Series Sweep at Oakland (3 games): May 2-4, 2005 Last Rangers Series Sweep at Oakland (3 games): Sept. 23-25, 1977 Last Rangers Series Sweep at Texas (3 games): September 7-9, 2007 Last Rangers Series Sweep at Texas (4 games): June 19-22, 1986 Most Runs in a Game by Oakland: 23, September 30, 2000 (23-2) Most Runs in a Game by Texas: 17, May 5, 2000 (17-16) Widest Margin of Victory by Oakland: 21, Sept. 30, 2000 (23-2) Widest Margin of Victory by Texas: 14, August 9, 2006 (14-0)

SERIES BREAKDOWN

	W	L	PCT.
KC vs. Senators (1961-67)	63	62	.504
OAK vs. Senators (1968-71)	34	20	.630
OAK vs. Rangers (1972-2010)	286	294	.493
Totals	383	376	.505
at the Coliseum	152	138	.524
at Rangers Ballpark	67	68	.496

2011 SCHEDULE

Dates	Site	Times
April 29-May 2	OAK	7:05, 1:05, 1:05, 12:35
May 9-11	TEX	5:05, 5:05, 11:05
July 8-10	TEX	5:05, 5:05, 12:05
Aug. 12-14	OAK	7:05, 1:05, 1:05
Sept. 9-11	TEX	5:05, 5:05, 12:05
Sept. 20-22	OAK	7:05, 7:05, 12:35

2010 RECAP

			_		
			Score	Winner	Loser
5/3	Н	L	2-4	Harden	Braden
5/4	Н	W	7-6	Ziegler	Feldman
5/5	Н	W	4-1	Cahill	Lewis
5/11	Α	W	7-6	Ross	Nippert
5/12	Α	L	1-10	Holland	Gonzalez
5/13	Α	L	1-2	Nippert	Bailey
7/27	Α	L	1-3	Feliz	Wuertz
7/28	Α	W	3-1	Cahill	Lewis
7/29	Α	L	4-7	Wilson	Mazzaro
8/6	Н	L	1-5	Lee	Braden
8/7	Н	W	6-2	Gonzalez	Harden
8/8	Н	W	3-2	Cahill	Oliver
8/27	Α	L	3-7	Hunter	Anderson
8/28	Α	W	5-0	BRADEN	Harden
8/29	Α	W	8-2	Gonzalez	Lewis
9/23	Н	W	5-0	Braden	Lee
9/24	Н	L	3-10	Hunter	Cramer
9/25	Н	L	3-4	Day	Wuertz
9/26	Н	L	9-16	Lewis	Cahill
Total	s	9-10	76-88		

YEAR-BY-YEAR SERIES RESULTS

Year	Home	Road	Totals	Year	Home	Road	Totals	Year	Home	Road	Totals
1972	4-2	7-2	11-4	1986	2-4	1-6	3-10	2000	4-2	1-5	5-7
1973	7-2	4-5	11-7	1987	3-4	3-3	6-7	2001	4-5	5-5	9-10
1974	3-6	5-4	8-10	1988	4-2	4-3	8-5	2002	8-2	5-4	13-6
1975	6-3	6-3	12-6	1989	4-3	4-2	8-5	2003	8-1	7-3	15-4
1976	4-5	3-6	7-11	1990	3-3	5-2	8-5	2004	6-4	5-5	11-9
1977	2-6	0-7	2-13	1991	2-5	2-4	4-9	2005	4-6	7-2	11-8
1978	4-2	2-7	6-9	1992	4-2	5-2	9-4	2006	4-5	5-5	9-10
1979	1-6	1-5	2-11	1993	4-3	1-5	5-8	2007	6-4	3-6	9-10
1980	3-3	4-3	7-6	1994	3-3	4-0	7-3	2008	4-6	3-6	7-12
1981	2-1	2-1	4-2	1995	3-4	2-4	5-8	2009	6-4	5-4	11-8
1982	3-3	2-5	5-8	1996	3-3	4-3	7-6	2010	5-5	4-5	9-10
1983	2-5	0-6	2-11	1997	3-3	2-4	5-7	Totals	152-138	134-156	286-294
1984	5-1	3-4	8-5	1998	2-4	4-2	6-6				

1-5

5-7

4-2

1999

1985

3-4

3-3

TORONTO BLUE JAYS



American League East Rogers Centre 1 Blue Jays Way, Suite 3200 Toronto, Ontario M5V 1J1

Switchboard: (416) 341-1000 Press Box: (416) 341-1178 Media Relations: (416) 341-1301

Media Relations FAX: (416) 341-1250

Longest A's Winning Streak: 9, July 22, 1980-May 24, 1981 Longest Blue Jays Winning Streak: 8, June 18-September 15, 1982 Last A's Series Sweep at Oakland (3 games): July 31-August 2, 2000

Last A's Series Sweep at Oakland (4 games): May 22-24, 1981 Last A's Series Sweep at Toronto (3 games): April 8-10, 2008

Last A's Series Sweep at Toronto (4 games): None

Last Blue Jays Series Sweep at Oakland (3 games): August 30-September 1, 1993

Last Blue Jays Series Sweep at Oakland (4 games): None

Last Blue Jays Series Sweep at Toronto (3 games): May 17-19, 2002 Last Blue Jays Series Sweep at Toronto (4 games): August 4-7, 2008

Most Runs in a Game by Oakland: 17 (twice), last: August 24, 2003 (17-2)
Most Runs in a Game by Toronto: 18, July 29, 1995 (18-11)

Widest Margin of Victory by Oakland: 15, August 24, 2003 (17-2) Widest Margin of Victory by Toronto: 12 (twice), last: May 29, 2008 (12-0)

SERIES BREAKDOWN

	W	L	PCT.
OAK vs. Blue Jays (1977-2010)	193	167	.536
Totals	193	167	.536
at the Coliseum	94	86	.522
at Rogers Centre	58	47	.552

2011 SCHEDULE

Dates	Site	Times
April 5-7	TOR	4:07, 4:07, 9:37
Aug. 9-11	TOR	4:07, 4:07, 9:37
Aug. 18-21	OAK	7:05, 7:05, 6:05, 1:05

2010 RECAP

Date	H-A	W-L	Score	Winner	Loser
4/29	Α	L	3-6	Romero	Duchscherer
4/30	Α	L	2-10	Morrow	Cahill
5/1	Α	W	4-3	Gonzalez	Eveland
5/2	Α	L	3-9	Marcum	Sheets
8/16	Н	L	1-3	MARCUM	Anderson
8/17	Н	W	6-2	Braden	Tallet
8/18	Н	W	5-4	Ziegler	Janssen
Total	s	3-4	24-37		

YEAR-BY-YEAR SERIES RESULTS

Year	Home	Road	Totals	Year	Home	Road	Totals
1977	2-3	5-0	7-3	1990	2-4	5-1	7-5
1978	5-0	2-4	7-4	1991	3-3	3-3	6-6
1979	2-4	2-4	4-8	1992	3-3	3-3	6-6
1980	4-2	4-2	8-4	1993	1-5	4-2	5-7
1981	6-0	4-2	10-2	1994	2-1	3-0	5-1
1982	0-6	3-3	3-9	1995	2-3	1-4	3-7
1983	4-2	2-4	6-6	1996	1-5*	3-3	4-8
1984	2-4	2-4	4-8	1997	4-1	2-4	6-5
1985	2-4	3-3	5-7	1998	3-3	2-3	5-6
1986	5-1	3-3	8-4	1999	2-2	6-0	8-2
1987	3-3	4-2	7-5	2000	4-2	3-1	7-3
1988	3-3	6-0	9-3	2001	2-1	4-2	6-3
1989	4-2	3-3	7-5	2002	3-3	0-3	3-6

Year	Home	Road	Totals
2003	2-1	3-1	5-2
2004	4-2	2-1	6-3
2005	4-3	1-2	5-5
2006	3-1	3-3	6-4
2007	2-4	3-0	5-4
2008	1-2	3-4	4-6
2009	2-4	1-2	3-6
2010	2-1	1-3	3-4
Totals	94-88*	99-79	193-167

*includes 0-2 in Las Vegas

ARIZONA DIAMONDBACKS



National League West Chase Field 401 East Jefferson Street

Phoenix, AZ 85004 **Switchboard:** (602) 462-6500 **Press Box:** (602) 462-4565

Media Relations: (602) 462-6519 Media Relations FAX: (602) 462-6527

President & Chief Executive Officer	Derrick. M. Hall
Executive Vice President, General Man	agerJosh Byrnes
Manager	Kirk Gibson
	34-49 (1 season)
Vice President, Communications	Shaun Rachau (602) 462-6686
Manager, Player and Media Relations	Casey Wilcox (602) 462-6661
Senior Director, Team Travel	Roger Riley (602) 462-6512
Stadium	Chase Field
Capacity / Opened	48,633 / 1998

SERIES FACTS

Longest A's Winning Streak: 3, July 6-8, 2001

Longest Diamondbacks Winning Streak: 4, June 18, 2008-May 23, 2009

Last A's Series Sweep at Arizona: July 6-8, 2001

Last Diamondbacks Series Sweep at Oakland: June 30-July 2, 2006 Most Runs in a Game by Oakland: 15, June 17, 2008 (15-1)

Most Runs in a Game by Arizona: 12, June 7, 1998 (12-4)
Widest Margin of Victory by Oakland: 14, June 17, 2008 (15-1)
Widest Margin of Victory by Arizona: 10, June 18, 2008 (11-1)

SERIES BREAKDOWN

	W	L	PCT.
OAK vs. Diamondbacks (1998-2009)	11	10	.524
Totals	11	10	.524
at the Coliseum	5	7	.417
at Chase Field	6	3	.667

2011 SCHEDULE

Dates	Site	Times	
July 1-3	OAK	7:05, 6:05, 1:05	

YEAR-BY-YEAR SERIES RESULTS

Year	Home	Road	Totals
1998	2-1	0-0	2-1
1999	0-0	2-1	2-1
2000	2-1	0-0	2-1
2001	0-0	3-0	3-0
2006	0-3	0-0	0-3
2008	0-0	1-2	1-2
2009	1-2	0-0	1-2
Totals	5-7	6-3	11-10

FLORIDA MARLINS



National League East Sun Life Stadium 2267 Dan Marino Boulevard Miami, FL 33056

Switchboard: (305) 626-7400 Press Box: (305) 626-7416 Media Relations: (305) 626-7492 Media Relations FAX: (305) 626-7302

Jeffrey H. Loria
David P. Samson
Michael Hill
Edwin Rodriguez
46-46 (1 season)
Matt Roebuck (305) 626-7476
Marty Sewell (305) 626-7474
Bill Beck (305) 626-7415
Sun Life Stadium
38,560 / 1987

SERIES FACTS

Longest A's Winning Streak: 1 (three times), last: June 22, 2008-present Longest Marlins Winning Streak: 1 (three times), last: June 21, 2008 Most Runs in a Game by Oakland: 7 (twice), last: June 22, 2008 (7-1) Most Runs in a Game by Florida: 13, June 3, 2003 (13-2) Widest Margin of Victory by Oakland: 6, June 22, 2008 (7-1) Widest Margin of Victory by Florida: 11, June 3, 2003 (13-2)

SERIES BREAKDOWN

	W	L PCT
OAK vs. Marlins (2003-08)	3	3 .500
Totals	3	3 .500
at the Coliseum	2	1 .667
at Sun Life Stadium	1	2 333

2011 SCHEDULE

Dates	Site	Times
June 28-30	OAK	7:05, 7:05, 12:35

Year	Home	Road	Totals
2003	0-0	1-2	1-2
2008	2-1	0-0	2-1
Totals	2-1	1-2	3-3

NEW YORK METS



Media Relations FAX: (718) 507-6395

Chairman & Chief Executive Officer	Fred Wilpon
President	Saul B. Katz
General Manager	Sandy Alderson
Manager	Terry Collins
	444-434 (6 career seasons)
	0-0 (0 seasons with New York)
Vice President, Media Relations	Jay Horwitz (718) 565-4330
Director, Media Relations	Shannon Forde (718) 565-4323
Traveling Secretary	Brian Small
Stadium	Citi Field
Capacity / Opened	41,800 / 2009

SERIES FACTS

Longest A's Winning Streak: 2, June 14-15, 2005 Longest Mets Winning Streak: 4, June 16, 2005-present Last Mets Series Sweep at New York (3 games): June 22-24, 2007

Most Runs in a Game by Oakland: 6, June 16, 2005 (6-9)
Most Runs in a Game by New York: 10, June 24, 2007 (10-2)
Widest Margin of Victory by Oakland: 5, June 14, 2005 (5-0)

Widest Margin of Victory by New York: 8 (twice), last: June 24, 2007 (10-2)

SERIES BREAKDOWN

	W	L	PCT.
OAK vs. Mets (2005-07)	2	4	.333
Totals	2	4	.333
at the Coliseum	2	1	.667
at Citi Field	0	0	_

2011 SCHEDULE

Dates	Site	Times
June 21-23	NYM	4:10, 4:10, 10:10

YEAR-BY-YEAR SERIES RESULTS

Year	Home	Road	Totals
2005	2-1	0-0	2-1
2007	0-0	0-3	0-3
Totals	2-1	0-3	2-4

PHILADELPHIA PHILLIES



National League East
Citizens Bank Park
One Citizens Bank Way
Philadelphia, PA 19148
Switchboard: (215) 463-6000
Press Box: (215) 248-5264
Media Relations: (215) 463-6000
Media Relations FAX: (215) 389-3050

President & CEO	
Senior Vice President & General Manager	Ruben Amaro, Jr.
Manager	Charlie Manuel
	764-618 (9 career seasons)
544-428	(6 seasons with Philadelphia)
Director, Baseball Communications Gro	eg Casterioto (215) 218-5297
Coordinator, Baseball Communications	Kevin Gregg (215) 218-5127
Assistant, Baseball Communications C	raig Hughner (215) 218-5248
Director, Team Travel Frank C	Soppenbarger (215) 218-5393
Stadium	Citizens Bank Park
Capacity / Opened	43,647 / 2004

SERIES FACTS

Longest A's Winning Streak: 3, June 18, 2005-June 24, 2008 Longest Phillies Winning Streak: 3, June 8, 2003-June 17, 2005 Most Runs in a Game by Oakland: 7, June 6, 2003 (7-4) Most Runs in a Game by Philadelphia: 8, June 8, 2003 (8-3) Widest Margin of Victory by Oakland: 5, June 26, 2008 (5-0) Widest Margin of Victory by Philadelphia: 6, June 8, 2003 (7-1)

SERIES BREAKDOWN

	W	L PCT.
OAK vs. Phillies (2003-08)	5	4 .556
Totals	5	4 .556
at the Coliseum	4	2 .667
at Citizens Bank Park	0	0 —

2011 SCHEDULE

Dates	Site	Times	
June 24-26	PHI	4:05, 4:05, 10:35	

Year	Home	Road	Totals
2003	0-0	1-2	1-2
2005	2-1	0-0	2-1
2008	2-1	0-0	2-1
Totals	4-2	1-2	5-4

SAN FRANCISCO GIANTS



National League West
AT&T Park
24 Willie Mays Plaza
San Francisco, CA 94107
Switchboard: (415) 972-2000
Press Box: (415) 972-2450/2451

Media Relations: (415) 972-2445 Media Relations FAX: (415) 947-2800

Managing General Partner President Senior Vice President, General Manager	Laurence M. Baer
Manager	Bruce Bochy
-	1274-1300 (16 seasons overall)
323-325	(4 seasons with San Francisco)
Senior Director, Broadcast Services	Maria Jacinto (415) 972-2447
Senior Director, Media Relations	Jim Moorehead (415) 972-2449
Media Relations Manager	Matt Chisholm (415) 972-2441
Coordinator, Team Travel	Michael King (415) 972-1652
Stadium	AT&T Park
Capacity / Opened	41,915 / 2000

SERIES FACTS

Longest A's Winning Streak: 7, June 8, 2007-June 27, 2008
Longest Giants Winning Streak: 5, June 28, 2008-June 14, 2009
Last A's Series Sweep at Oakland (3 games): May 21-23, 2010
Last A's Series Sweep at San Francisco (3 games): June 13-15, 2008
Last Giants Series Sweep at Oakland (3 games): None
Last Giants Series Sweep at San Francisco (3 games): June 11-13, 2010

Most Runs in a Game by Oakland: 16, June 26, 2005 (16-0)
Most Runs in a Game by San Francisco: 15, June 30, 1997 (15-6)
Widest Margin of Victory by Oakland: 16, June 26, 2005 (16-0)
Widest Margin of Victory by San Francisco: 16, June 4, 2000 (18-2)

SERIES BREAKDOWN

	W	L	PCT.
OAK vs. Giants (1997-2010)	42	38	.525
Totals	42	38	.525
at the Coliseum	23	17	.575
at AT&T Park	15	18	.455

2011 SCHEDULE

Dates	Site	Times
May 20-22	SF	7:15, 4:10, 1:05
June 17-19	OAK	7:05, 6:05, 1:05

2010 RECAP

Date	H-A	W-L	Score	Winner	Loser
5/21	Н	W	6-1	Cahill	Zito
5/22	Н	W	1-0	Gonzalez	CAIN
5/23	Н	W	3-0	Wuertz	Sanchez
6/11	Α	L	2-6	Lincecum	Gonzalez
6/12	Α	L	4-5	Zito	Sheets
6/13	Α	L	2-6	Cain	Mazzaro
Totals	5	3-3	18-18		

YEAR-BY-YEAR SERIES RESULTS

Year	Home	Road	Totals	Year	Home	Road	Totals	Year	Home	Road	Totals
1997	1-1	1-1	2-2	2002	2-1	2-1	4-2	2007	2-1	3-0	5-1
1998	0-2	2-0	2-2	2003	2-1	1-2	3-3	2008	1-2	3-0	4-2
1999	2-1	1-2	3-3	2004	1-2	2-1	3-3	2009	1-2	0-3	1-5
2000	2-1	1-2	3-3	2005	3-0	1-2	4-2	2010	3-0	0-3	3-3
2001	2-1	0-3	2-4	2006	1_2	2-1	3_3	Totals	23-17	19-21	42-38

MAJOR LEAGUE BASEBALL DIRECTORY

Office of the Commissioner • 245 Park Avenue • New York, NY 10167 • (212) 931-7800

Senior Vice President, Public Relations: Patrick Courtney (212) 931-7878
Senior Vice President, Club Relations: Phyllis Merhige (212) 931-7616
Senior Vice President, Club Relations & Scheduling: Katy Feeney (212) 931-7706





NATIONAL BASEBALL HALL OF FAME AND MUSEUM

25 Main Street, Cooperstown, New York 13326 Phone: (607) 547-7200 Fax: (607) 547-2044 Public Relations: (607) 547-0215

e-mail address: info@baseballhalloffame.org

Web site: baseballhall.org
Summer Hours: Memorial Day Weekend - Labor Day Weekend: 9 a.m. to 9 p.m.

Regular Hours: 9 a.m. to 5 p.m.

Holiday Closings: Thanksgiving Day, Christmas Day, and New Year's Day.

DIRECTORY: Jane Forbes Clark (Chairman), Joe Morgan (Vice Chairman), Jeff Idelson (President), Bill Haase (Senior Vice President), Sean Gahagan (Vice President, Retail Marketing & Licensing), Erik Strohl (Senior Director of Exhibitions and Collections), Ken Meifert (Senior Director, Development), Brad Horn (Senior Director, Communications & Education), Jim Gates (Librarian), Tim Wiles (Research Director)

COMMUNICATIONS CONTACTS: Craig Muder (Comm. Director), Jackie Brown (Comm. Associate)

HALL OF FAME WEEKEND 2011: July 22-25

Inductees: Roberto Alomar, Bert Blyleven & Pat Gillick Awards: Sat. July 23, 4:30 p.m. ET, Doubleday Field Induction: Sun. July 24, 1:30 p.m. ET, Clark Sports Center

HALL OF FAME CLASSIC 2011: June 18-19

Golf tournament & other events all weekend Game: Sun. June 19, 2 p.m., Doubleday Field; For more information, visit <u>baseballhall.org</u>

ATHLETICS IN THE HALL OF FAME

A total of 36 players, managers and executives in the Hall of Fame spent some of their professional careers with the Philadelphiar/Kansas City/Oakland Athletics, including 2010 Inductee Whitey Herzog, who played for the team in Kansas City in 1958-1960. Fourteen of the 36 spent the majority of their careers in an Athletics uniform, including Frank Baker (1908-1914), Chief Bender (1903-1914), Mickey Cochrane (1925-1933), Dennis Eckersley (1987-1995), Rollie Fingers (1968-1976), Jimmie Foxx (1925-1935), Lefty Grove (1925-1933), Rickey Henderson (1979-1984, 1989-1993, 1994-1995, 1998), Catfish Hunter (1965-1974), Reggie Jackson (1967-1975, 1987), Connie Mack (1901-1950), Eddie Plank (1901-1914), Al Simmons (1924-1932) and Rube Waddell (1902-1907). For a complete list of Philadelphia/Kansas City/Oakland Athletics in the Hall of Famers" team pages at www.baseballhall.org.

NOTABLE ATHLETICS ARTIFACTS IN COOPERSTOWN

- Spikes worn by Dallas Braden during his perfect game against the Tampa Bay Rays May 9, 2010, along with a ball and a score sheet from the game.
- Ball pitched by Brad Ziegler on July 27, 2008, to record the out that set the mark for most innings pitched at the beginning of a major league career without allowing a run, and his spikes from the record-setting streak.
- Prototype ticket book for 2008 season.
- Jersey worn by pitcher Tim Hudson during the 2004 season.
- Ball hit by Scott Hatteberg for a game-winning home run in Oakland's AL record 20th straight win, in September 2002.
- Lineup card from American League-tying 19th consecutive win, in September 2002.
- Ball and glove from Randy Velarde's unassisted triple play on May 29, 2000; it was the 10th in history.
- · Bat used by Mark McGwire in 1996 when he hit 52 home runs.
- Oakland A's cap worn by Dennis Eckersley on May 24, 1995, during his 300th career save.
- Spikes worn by Rickey Henderson while breaking Lou Brock's single-season stolen base record in 1982.
- Ball from Vida Blue's no-hit game on Sept. 21, 1970.
- Ball from Catfish Hunter's perfect game on May 8,1968.

Dallas Braden perfect

Dallas Braden perfect game artifacts.

A LOOK AHEAD TO 2012


Ballots for the 2012 Hall of Fame/BBWAA election will be distributed in early December with results from the voting scheduled to be announced in January 2012. A partial list of first-year candidates for election include: David Bell, Jeromy Burnitz, Vinny Castilla, Scott Erickson, Javy Lopez, Bill Mueller, Terry Mulholland, Brad Radke, Tim Salmon, Ruben Sierra and Bernie Williams. Historical voting data from all past BBWAA elections can be accessed at www.baseballhall.org or by contacting the Hall of Fame Public Relations department.

CONNECT TO COOPERSTOWN

- For up-to-the-minute news from Cooperstown, visit at <u>www.baseballhall.org</u>. Stay up-to-date on all the activity at the Hall of Fame's official site and through social networking on Facebook, LinkedIn, Twitter and YouTube.
- If you would like to receive interesting stories and timely news items direct from the Hall of Fame and get the inside track on
 the latest happenings in Cooperstown, sign up for Inside Pitch. There's no cost to receive our weekly electronic newsletter in
 your e-mail box at home or work and it's easy to enroll: Just log on to www.hofclubhouse.com.
- If you have an interest in receiving Around The Horn, the Hall's monthly media newsletter, please send an e-mail to info@baseballhalloffame.org. Be sure to include your name, name of organization and e-mail address.

RESEARCH ASSISTANCE

The Hall of Fame is pleased to provide assistance in baseball research and members of the media are encouraged to utilize this valuable baseball resource whenever necessary by calling the Public Relations department at (607) 547-0215, or the Library Reference desk at (607) 547-0330.



PLAYER DEVELOPMENT

ATHLETICS MINOR LEAGUE DIRECTORY

SCOUTING DIRECTORY

D: 1 (O !:		E : 1/ 1 1
	nal Scouting	
	rsonnel	
	erican Operations	
Assistant Director of	Scouting	Michael Holmes
	ational Operations/Baseball Operations Analyst	
	ing	
	American Scouting	
	ker	
Western Cross Chec	ker	Scott Kidd
Midwest Cross Chec	ker	Steve Bowden
DI AVED DEVELO	ADMENT DIDECTORY	
	DPMENT DIRECTORY	
	velopment	
	gue Operations	
	Administration	
	of Baseball Operations	
	g Hitting Instructor	
	g Pitching Instructor	
Minor League Roving	g Infield Instructor	Juan Navarrete
	g Instructor	
Minor League Instruc	stor	Ruben Escalera
Coordinator of Medic	al Services	Larry Davis
Minor League Medic	al Coordinator	Jeff Collins
Minor League Streng	th and Conditioning Coordinator	Mike Henriques
Minor League Streng	th and Conditioning Assistant Coordinator	Thomas Shea
	ng Rehab Coordinator	
	Coordinator	
	Supervisor	
	Manager	
	Staff	
Arizona Grounds Ke	eper	
	eperant Player Development	Chad Huss
Administrative Assist	ant Player Development	Chad Huss
Administrative Assist	ant Player Development	Chad Huss Valerie Vander Heyden
Administrative Assist TERRITORIAL SO Name	ant Player Development	Chad Huss Valerie Vander Heyden Resides
Administrative Assist TERRITORIAL SO Name Neil Avent	ant Player Development	Chad Huss Valerie Vander Heyden Resides Greensboro, NC
Administrative Assist TERRITORIAL SO Name Neil Avent Yancy Ayres	ant Player Development	Chad Huss Valerie Vander Heyden Resides Greensboro, NC Topeka, KS
Administrative Assist TERRITORIAL SO Name Neil Avent	ant Player Development COUTS Territory North Carolina, South Carolina, Virginia Kansas, Oklahoma, Nebraska, Western Missouri, Arkansas Texas.	Chad Huss Valerie Vander Heyden Resides Greensboro, NC Topeka, KS Houston, TX
Administrative Assist TERRITORIAL SO Name Neil Avent Yancy Ayres	ant Player Development	Chad Huss Valerie Vander Heyden Resides Greensboro, NC Topeka, KS Houston, TX
Administrative Assist TERRITORIAL SO Name Neil Avent Yancy Ayres Armann Brown	ant Player Development COUTS Territory North Carolina, South Carolina, Virginia Kansas, Oklahoma, Nebraska, Western Missouri, Arkansas Texas Tennessee, Kentucky, West Virginia Northern California, Northern Nevada	Chad Huss Valerie Vander Heyden Resides Greensboro, NC Topeka, KS Houston, TX Nashville, TN Livermore, CA
Administrative Assist TERRITORIAL SO Name Neil Avent Yancy Ayres Armann Brown Marcus Cayenne	ant Player Development COUTS Territory North Carolina, South Carolina, Virginia Kansas, Oklahoma, Nebraska, Western Missouri, Arkansas Texas Tennessee, Kentucky, West Virginia Northern California, Northern Nevada	Chad Huss Valerie Vander Heyden Resides Greensboro, NC Topeka, KS Houston, TX Nashville, TN Livermore, CA
Administrative Assist TERRITORIAL SO Name Neil Avent Yancy Ayres Armann Brown Marcus Cayenne Jermaine Clark	ant Player Development COUTS Territory North Carolina, South Carolina, Virginia Kansas, Oklahoma, Nebraska, Western Missouri, Arkansas Texas Tennessee, Kentucky, West Virginia	Chad Huss Valerie Vander Heyden Resides Greensboro, NC Topeka, KS Houston, TX Nashville, TN Livermore, CA Portland, OR
Administrative Assist TERRITORIAL SO Name Neil Avent Yancy Ayres Armann Brown Marcus Cayenne Jermaine Clark Jim Coffman	ant Player Development COUTS Territory North Carolina, South Carolina, Virginia Kansas, Oklahoma, Nebraska, Western Missouri, Arkansas Texas Tennessee, Kentucky, West Virginia Northern California, Northern Nevada Washington, Idaho, Oregon, Montana, Western Canada	Chad Huss Valerie Vander Heyden Resides Greensboro, NC Topeka, KS Houston, TX Nashville, TN Livermore, CA Portland, OR Oakville, ON
Administrative Assist TERRITORIAL SO Name Neil Avent Yancy Ayres Armann Brown Marcus Cayenne Jermaine Clark Jim Coffman Matt Higginson	ant Player Development COUTS Territory North Carolina, South Carolina, Virginia Kansas, Oklahoma, Nebraska, Western Missouri, Arkansas Texas. Tennessee, Kentucky, West Virginia Northern California, Northern Nevada Washington, Idaho, Oregon, Montana, Western Canada Canada	Chad Huss Valerie Vander Heyden Resides Greensboro, NC Topeka, KS Houston, TX Nashville, TN Livermore, CA Portland, OR Oakville, ON Sherman Oaks, CA
Administrative Assist TERRITORIAL SO Name Neil Avent Yancy Ayres Armann Brown Marcus Cayenne Jermaine Clark Jim Coffman Matt Higginson Rick Magnante	ant Player Development COUTS Territory North Carolina, South Carolina, Virginia Kansas, Oklahoma, Nebraska, Western Missouri, Arkansas Texas. Tennessee, Kentucky, West Virginia Northern California, Northern Nevada Washington, Idaho, Oregon, Montana, Western Canada Canada Southern California, Hawaii, Southern Nevada	Chad Huss Valerie Vander Heyden Resides Greensboro, NC Topeka, KS Houston, TX Nashville, TN Livermore, CA Portland, OR Oakville, ON Sherman Oaks, CA Diamond Bar, CA
Administrative Assist TERRITORIAL SO Name Neil Avent Yancy Ayres Armann Brown Marcus Cayenne Jermaine Clark Jim Coffman Matt Higginson Rick Magnante Eric Martins	ant Player Development COUTS Territory North Carolina, South Carolina, Virginia Kansas, Oklahoma, Nebraska, Western Missouri, Arkansas Texas Tennessee, Kentucky, West Virginia Northern California, Northern Nevada Washington, Idaho, Oregon, Montana, Western Canada Canada Southern California, Hawaii, Southern Nevada Southern California Illinois, Iowa, Minnesota, Eastern Missouri, North Dakota, South Dakota. Wisconsin, Central Canada	Chad Huss Valerie Vander Heyden Resides Greensboro, NC Topeka, KS Houston, TX Nashville, TN Livermore, CA Portland, OR Oakville, ON Sherman Oaks, CA Diamond Bar, CA Champaign, IL
Administrative Assist TERRITORIAL SO Name Neil Avent Yancy Ayres Armann Brown Marcus Cayenne Jermaine Clark Jim Coffman Matt Higginson Rick Magnante Eric Martins Kevin Mello	ant Player Development COUTS Territory North Carolina, South Carolina, Virginia Kansas, Oklahoma, Nebraska, Western Missouri, Arkansas Texas Tennessee, Kentucky, West Virginia Northern California, Northern Nevada Washington, Idaho, Oregon, Montana, Western Canada Canada Southern California, Hawaii, Southern Nevada Southern California Illinois, Iowa, Minnesota, Eastern Missouri, North Dakota, South Dakota. Wisconsin, Central Canada	Chad Huss Valerie Vander Heyden Resides Greensboro, NC Topeka, KS Houston, TX Nashville, TN Livermore, CA Portland, OR Oakville, ON Sherman Oaks, CA Diamond Bar, CA Champaign, IL
Administrative Assist TERRITORIAL SO Name Neil Avent Yancy Ayres Armann Brown Marcus Cayenne Jermaine Clark Jim Coffman Matt Higginson Rick Magnante Eric Martins Kevin Mello Kelcey Mucker	ant Player Development COUTS Territory North Carolina, South Carolina, Virginia Kansas, Oklahoma, Nebraska, Western Missouri, Arkansas Texas Tennessee, Kentucky, West Virginia Northern California, Northern Nevada Washington, Idaho, Oregon, Montana, Western Canada Canada Southern California, Hawaii, Southern Nevada Southern California Illinois, Iowa, Minnesota, Eastern Missouri, North Dakota, South Dakota. Wisconsin, Central Canada Alabama, Louisiana, Mississispi	Chad Huss Valerie Vander Heyden Resides Greensboro, NC Topeka, KS Houston, TX Nashville, TN Livermore, CA Portland, OR Oakville, ON Sherman Oaks, CA Diamond Bar, CA Champaign, IL Baton Rouge, LA
Administrative Assist TERRITORIAL SO Name Neil Avent Yancy Ayres Armann Brown Marcus Cayenne Jermaine Clark Jim Coffman Matt Higginson Rick Magnante Eric Martins Kevin Mello Kelcey Mucker Matt Ranson	ant Player Development COUTS Territory North Carolina, South Carolina, Virginia Kansas, Oklahoma, Nebraska, Western Missouri, Arkansas Texas. Tennessee, Kentucky, West Virginia Northern California, Northern Nevada Washington, Idaho, Oregon, Montana, Western Canada Canada Southern California, Hawaii, Southern Nevada. Southern California, Hawaii, Southern Nevada. Southern California Illinois, lowa, Minnesota, Eastern Missouri, North Dakota, South Dakota. Wisconsin, Central Canada Alabama, Louisiana, Mississispii Georgia, North Florida.	Chad Huss Valerie Vander Heyden Resides Greensboro, NC Topeka, KS Houston, TX Nashville, TN Livermore, CA Portland, OR Oakville, ON Sherman Oaks, CA Diamond Bar, CA Champaign, IL Baton Rouge, LA Nicholasville, KY
Administrative Assist TERRITORIAL SO Name Neil Avent Yancy Ayres Armann Brown Marcus Cayenne Jermaine Clark Jim Coffman Matt Higginson Rick Magnante Eric Martins Kevin Mello Kelcey Mucker Matt Ranson Marc Sauer	ant Player Development COUTS Territory North Carolina, South Carolina, Virginia Kansas, Oklahoma, Nebraska, Western Missouri, Arkansas Texas. Tennessee, Kentucky, West Virginia Northern California, Northern Nevada Washington, Idaho, Oregon, Montana, Western Canada Canada Southern California, Hawaii, Southern Nevada Southern California, Hawaii, Southern Nevada Southern California Illinois, Iowa, Minnesota, Eastern Missouri, North Dakota, South Dakota. Wisconsin, Central Canada Alabama, Louisiana, Mississispi Georgia, North Florida New Jersey, Delaware, Connecticut, New England, Eastern New York, Eastern Pennsylvania	Chad Huss Valerie Vander Heyden Resides Greensboro, NC Topeka, KS Houston, TX Nashville, TN Livermore, CA Portland, OR Oakville, ON Sherman Oaks, CA Diamond Bar, CA Champaign, IL Baton Rouge, LA Nicholasville, KY Cliffwood Beach, NJ
Administrative Assist TERRITORIAL SO Name Neil Avent Yancy Ayres Armann Brown Marcus Cayenne Jermaine Clark Jim Coffman Matt Higginson Rick Magnante Eric Martins Kevin Mello Kelcey Mucker Matt Ranson Marc Sauer Trevor Schaffer	ant Player Development COUTS Territory North Carolina, South Carolina, Virginia Kansas, Oklahoma, Nebraska, Western Missouri, Arkansas Texas Tennessee, Kentucky, West Virginia Northern California, Northern Nevada Washington, Idaho, Oregon, Montana, Western Canada Canada Southern California, Hawaii, Southern Nevada Southern California Illinois, Iowa, Minnesota, Eastern Missouri, North Dakota, South Dakota Wisconsin, Central Canada Alabama, Louisiana, Mississispipi Georgia, North Florida New Jersey, Delaware, Connecticut, New England, Eastern New York, Eastern Pennsylvania Florida	Chad Huss Valerie Vander Heyden Resides Greensboro, NC Topeka, KS Houston, TX Nashville, TN Livermore, CA Oakville, ON Sherman Oaks, CA Diamond Bar, CA Champaign, IL Baton Rouge, LA Nicholasville, KY Cliffwood Beach, NJ Belleair, FL
Administrative Assist TERRITORIAL SO Name Neil Avent Yancy Ayres Armann Brown Marcus Cayenne Jermaine Clark Jim Coffman Matt Higginson Rick Magnante Eric Martins Kevin Mello Kelcey Mucker Matt Ranson Marc Sauer Trevor Schaffer Jeremy Schied	ant Player Development COUTS Territory North Carolina, South Carolina, Virginia Kansas, Oklahoma, Nebraska, Western Missouri, Arkansas Texas. Tennessee, Kentucky, West Virginia Northern California, Northern Nevada Washington, Idaho, Oregon, Montana, Western Canada Canada Southern California, Hawaii, Southern Nevada Southern California Illinois, Iowa, Minnesota, Eastern Missouri, North Dakota, South Dakota. Wisconsin, Central Canada Alabama, Louisiana, Mississippi Georgia, North Florida New Jersey, Delaware, Connecticut, New England, Eastern New York, Eastern Pennsylvania Florida Arizona, Colorado, New Mexico, Utah, Wyoming	Chad Huss Valerie Vander Heyden Resides Greensboro, NC Topeka, KS Houston, TX Nashville, TN Livermore, CA Oakville, ON Sherman Oaks, CA Diamond Bar, CA Champaign, IL Baton Rouge, LA Nicholasville, KY Cliffwood Beach, NJ Belleair, FL Queen Creek, AZ
Administrative Assist TERRITORIAL SO Name Neil Avent Yancy Ayres Armann Brown Marcus Cayenne Jermaine Clark Jim Coffman Matt Higginson Rick Magnante Eric Martins Kevin Mello Kelcey Mucker Matt Ranson Marc Sauer Trevor Schaffer Jeremy Schied Rich Sparks	ant Player Development COUTS Territory North Carolina, South Carolina, Virginia Kansas, Oklahoma, Nebraska, Western Missouri, Arkansas Texas. Tennessee, Kentucky, West Virginia Northern California, Northern Nevada Washington, Idaho, Oregon, Montana, Western Canada Canada Southern California, Hawaii, Southern Nevada Southern California Illinois, Iowa, Minnesota, Eastern Missouri, North Dakota, South Dakota. Wisconsin, Central Canada Alabama, Louisiana, Mississippi Georgia, North Florida New Jersey, Delaware, Connecticut, New England, Eastern New York, Eastern Pennsylvania Florida Arizona, Colorado, New Mexico, Utah, Wyoming Indiana, Michigan, Ohio, Western New York and Western Pennsylvania	Chad Huss Valerie Vander Heyden Resides Greensboro, NC Topeka, KS Houston, TX Nashville, TN Livermore, CA Portland, OR Oakville, ON Sherman Oaks, CA Diamond Bar, CA Champaign, IL Baton Rouge, LA Nicholasville, KY Cliffwood Beach, NJ Belleair, FL Queen Creek, AZ Macomb Township, MI
Administrative Assist TERRITORIAL SO Name Neil Avent Yancy Ayres Armann Brown Marcus Cayenne Jermaine Clark Jim Coffman Matt Higginson Rick Magnante Eric Martins Kevin Mello Kelcey Mucker Matt Ranson Marc Sauer Trevor Schaffer Jeremy Schied	ant Player Development COUTS Territory North Carolina, South Carolina, Virginia Kansas, Oklahoma, Nebraska, Western Missouri, Arkansas Texas. Tennessee, Kentucky, West Virginia Northern California, Northern Nevada Washington, Idaho, Oregon, Montana, Western Canada Canada Southern California, Hawaii, Southern Nevada Southern California Illinois, Iowa, Minnesota, Eastern Missouri, North Dakota, South Dakota. Wisconsin, Central Canada Alabama, Louisiana, Mississippi Georgia, North Florida New Jersey, Delaware, Connecticut, New England, Eastern New York, Eastern Pennsylvania Florida Arizona, Colorado, New Mexico, Utah, Wyoming	Chad Huss Valerie Vander Heyden Resides Greensboro, NC Topeka, KS Houston, TX Nashville, TN Livermore, CA Portland, OR Oakville, ON Sherman Oaks, CA Diamond Bar, CA Champaign, IL Baton Rouge, LA Nicholasville, KY Cliffwood Beach, NJ Belleair, FL Queen Creek, AZ Macomb Township, MI
Administrative Assist TERRITORIAL SONAME Neil Avent Yancy Ayres Armann Brown Marcus Cayenne Jermaine Clark Jim Coffman Matt Higginson Rick Magnante Eric Martins Kevin Mello Kelcey Mucker Matt Ranson Marc Sauer Trevor Schaffer Jeremy Schied Rich Sparks JT Stotts	ant Player Development COUTS Territory North Carolina, South Carolina, Virginia Kansas, Oklahoma, Nebraska, Western Missouri, Arkansas Texas. Tennessee, Kentucky, West Virginia Northern California, Northern Nevada Washington, Idaho, Oregon, Montana, Western Canada Canada Southern California, Hawaii, Southern Nevada Southern California Hawaii, Southern Nevada Southern California Hillinois, lowa, Minnesota, Eastern Missouri, North Dakota, South Dakota. Wisconsin, Central Canada Alabama, Louisiana, Mississispi Georgia, North Florida New Jersey, Delaware, Connecticut, New England, Eastern New York, Eastern Pennsylvania Florida Arizona, Colorado, New Mexico, Utah, Wyoming Indiana, Michigan, Ohio, Western New York and Western Pennsylvania Southern California	Chad Huss Valerie Vander Heyden Resides Greensboro, NC Topeka, KS Houston, TX Nashville, TN Livermore, CA Portland, OR Oakville, ON Sherman Oaks, CA Diamond Bar, CA Champaign, IL Baton Rouge, LA Nicholasville, KY Cliffwood Beach, NJ Belleair, FL Queen Creek, AZ Macomb Township, MI
Administrative Assist TERRITORIAL SO Name Neil Avent Yancy Ayres Armann Brown Marcus Cayenne Jermaine Clark Jim Coffman Matt Higginson Rick Magnante Eric Martins Kevin Mello Kelcey Mucker Matt Ranson Marc Sauer Trevor Schaffer Jeremy Schied Rich Sparks	ant Player Development COUTS Territory North Carolina, South Carolina, Virginia Kansas, Oklahoma, Nebraska, Western Missouri, Arkansas Texas. Tennessee, Kentucky, West Virginia Northern California, Northern Nevada Washington, Idaho, Oregon, Montana, Western Canada Canada Southern California, Hawaii, Southern Nevada Southern California Hawaii, Southern Nevada Southern California Hillinois, lowa, Minnesota, Eastern Missouri, North Dakota, South Dakota. Wisconsin, Central Canada Alabama, Louisiana, Mississispi Georgia, North Florida New Jersey, Delaware, Connecticut, New England, Eastern New York, Eastern Pennsylvania Florida Arizona, Colorado, New Mexico, Utah, Wyoming Indiana, Michigan, Ohio, Western New York and Western Pennsylvania Southern California	Chad Huss Valerie Vander Heyden Resides Greensboro, NC Topeka, KS Houston, TX Nashville, TN Livermore, CA Portland, OR Oakville, ON Sherman Oaks, CA Diamond Bar, CA Champaign, IL Baton Rouge, LA Nicholasville, KY Cliffwood Beach, NJ Belleair, FL Queen Creek, AZ Macomb Township, MI
Administrative Assist TERRITORIAL SONAME Neil Avent Yancy Ayres Armann Brown Marcus Cayenne Jermaine Clark Jim Coffman Matt Higginson Rick Magnante Eric Martins Kevin Mello Kelcey Mucker Matt Ranson Marc Sauer Trevor Schaffer Jeremy Schied Rich Sparks JT Stotts INTERNATIONAL Name	ant Player Development COUTS Territory North Carolina, South Carolina, Virginia Kansas, Oklahoma, Nebraska, Western Missouri, Arkansas Texas. Tennessee, Kentucky, West Virginia Northern California, Northern Nevada Washington, Idaho, Oregon, Montana, Western Canada Canada Southern California, Hawaii, Southern Nevada Southern California Illinois, Iowa, Minnesota, Eastern Missouri, North Dakota, South Dakota. Wisconsin, Central Canada Alabama, Louisiana, Mississispipi Georgia, North Florida New Jersey, Delaware, Connecticut, New England, Eastern New York, Eastern Pennsylvania Florida Arizona, Colorado, New Mexico, Utah, Wyoming Indiana, Michigan, Ohio, Western New York and Western Pennsylvania Southern California SCOUTS	Chad Huss Valerie Vander Heyden Resides Greensboro, NC Topeka, KS Houston, TX Nashville, TN Livermore, CA Portland, OR Oakville, ON Sherman Oaks, CA Diamond Bar, CA Champaign, IL Baton Rouge, LA Nicholasville, KY Cliffwood Beach, NJ Belleair, FL Queen Creek, AZ Macomb Township, MI Moorpark, CA
Administrative Assist TERRITORIAL SO Name Neil Avent Yancy Ayres Armann Brown Marcus Cayenne Jermaine Clark Jim Coffman Matt Higginson Rick Magnante Eric Martins Kevin Mello Kelcey Mucker Matt Ranson Marc Sauer Trevor Schaffer Jeremy Schied Rich Sparks JT Stotts INTERNATIONAL Name Dominican Republic	ant Player Development COUTS Territory North Carolina, South Carolina, Virginia Kansas, Oklahoma, Nebraska, Western Missouri, Arkansas Texas Tennessee, Kentucky, West Virginia Northern California, Northern Nevada Washington, Idaho, Oregon, Montana, Western Canada Canada Southern California, Hawaii, Southern Nevada Southern California, Hawaii, Southern Nevada Southern California, Hawaii, Southern Nevada Southern California, Mississipii Georgia, North Dakota, South Dakota. Wisconsin, Central Canada Alabama, Louisiana, Mississippi Georgia, North Florida New Jersey, Delaware, Connecticut, New England, Eastern New York, Eastern Pennsylvania Florida Arizona, Colorado, New Mexico, Utah, Wyoming Indiana, Michigan, Ohio, Western New York and Western Pennsylvania Southern California SCOUTS Juan Carlos De La Cruz, Angel Eusebio, Pablo M	Chad Huss Valerie Vander Heyden Resides Greensboro, NC Topeka, KS Houston, TX Nashville, TN Livermore, CA Portland, OR Oakville, ON Sherman Oaks, CA Diamond Bar, CA Champaign, IL Baton Rouge, LA Nicholasville, KY Cliffwood Beach, NJ Belleair, FL Queen Creek, AZ Macomb Township, MI Moorpark, CA
Administrative Assist TERRITORIAL SONAME Neil Avent Yancy Ayres Armann Brown Marcus Cayenne Jermaine Clark Jim Coffman Matt Higginson Rick Magnante Eric Martins Kevin Mello Kelcey Mucker Matt Ranson Marc Sauer Trevor Schaffer Jeremy Schied Rich Sparks JT Stotts INTERNATIONAL Name Dominican Republic Venezuela	ant Player Development COUTS Territory North Carolina, South Carolina, Virginia Kansas, Oklahoma, Nebraska, Western Missouri, Arkansas Texas Tennessee, Kentucky, West Virginia Northern California, Northern Nevada Washington, Idaho, Oregon, Montana, Western Canada Canada Southern California, Hawaii, Southern Nevada Southern California, Hawaii, Southern Nevada Southern California, Hawaii, Southern Nevada Southern California Illinois, Iowa, Minnesota, Eastern Missouri, North Dakota, South Dakota. Wisconsin, Central Canada Alabama, Louisiana, Mississippi Georgia, North Florida New Jersey, Delaware, Connecticut, New England, Eastern New York, Eastern Pennsylvania Florida Arizona, Colorado, New Mexico, Utah, Wyoming Indiana, Michigan, Ohio, Western New York and Western Pennsylvania Southern California SCOUTS Juan Carlos De La Cruz, Angel Eusebio, Pablo M Ruben Barradas, Andri Garcia, Oswaldo Troconis,	Chad Huss Valerie Vander Heyden Resides Greensboro, NC Topeka, KS Houston, TX Nashville, TN Livermore, CA Portland, OR Oakville, ON Sherman Oaks, CA Diamond Bar, CA Champaign, IL Baton Rouge, LA Nicholasville, KY Cliffwood Beach, NJ Belleair, FL Queen Creek, AZ Macomb Township, MI Moorpark, CA Territory armol, Amaurys Reyes Juan Carlos Villanueva
Administrative Assist TERRITORIAL SONAME Neil Avent Yancy Ayres Armann Brown Marcus Cayenne Jermaine Clark Jim Coffman Matt Higginson Rick Magnante Eric Martins Kevin Mello Kelcey Mucker Matt Ranson Marc Sauer Trevor Schaffer Jeremy Schied Rich Sparks JT Stotts INTERNATIONAL Name Dominican Republic Venezuela Europe Light Agree Europe Light Agree Europe Light Agree	ant Player Development COUTS Territory North Carolina, South Carolina, Virginia Kansas, Oklahoma, Nebraska, Western Missouri, Arkansas Texas. Tennessee, Kentucky, West Virginia Northern California, Northern Nevada Washington, Idaho, Oregon, Montana, Western Canada Canada Southern California, Hawaii, Southern Nevada. Southern California, Hawaii, Southern Nevada. Southern California Illinois, Iowa, Minnesota, Eastern Missouri, North Dakota, South Dakota. Wisconsin, Central Canada Alabama, Louisiana, Mississippi Georgia, North Florida New Jersey, Delaware, Connecticut, New England, Eastern New York, Eastern Pennsylvania Florida Arizona, Colorado, New Mexico, Utah, Wyoming Indiana, Michigan, Ohio, Western New York and Western Pennsylvania Southern California SCOUTS Juan Carlos De La Cruz, Angel Eusebio, Pablo M Ruben Barradas, Andri Garcia, Oswaldo Troconis,	Chad Huss Valerie Vander Heyden Resides Greensboro, NC Topeka, KS Houston, TX Nashville, TN Livermore, CA Portland, OR Oakville, ON Sherman Oaks, CA Diamond Bar, CA Champaign, IL Baton Rouge, LA Nicholasville, KY Cliffwood Beach, NJ Belleair, FL Queen Creek, AZ Macomb Township, MI Moorpark, CA Territory armol, Amaurys Reyes Juan Carlos Villanueva Tom Gillespie
Administrative Assist TERRITORIAL SONAME Neil Avent Yancy Ayres Armann Brown Marcus Cayenne Jermaine Clark Jim Coffman Matt Higginson Rick Magnante Eric Martins Kevin Mello Kelcey Mucker Matt Ranson Marc Sauer Trevor Schaffer Jeremy Schied Rich Sparks JT Stotts INTERNATIONAL Name Dominican Republic Venezuela Europe South Korea	ant Player Development COUTS Territory North Carolina, South Carolina, Virginia Kansas, Oklahoma, Nebraska, Western Missouri, Arkansas Texas Tennessee, Kentucky, West Virginia Northern California, Northern Nevada Washington, Idaho, Oregon, Montana, Western Canada Canada Southern California, Hawaii, Southern Nevada Southern California, Hawaii, Southern Nevada Southern California, Hawaii, Southern Nevada Southern California Illinois, Iowa, Minnesota, Eastern Missouri, North Dakota, South Dakota. Wisconsin, Central Canada Alabama, Louisiana, Mississippi Georgia, North Florida New Jersey, Delaware, Connecticut, New England, Eastern New York, Eastern Pennsylvania Florida Arizona, Colorado, New Mexico, Utah, Wyoming Indiana, Michigan, Ohio, Western New York and Western Pennsylvania Southern California SCOUTS Juan Carlos De La Cruz, Angel Eusebio, Pablo M Ruben Barradas, Andri Garcia, Oswaldo Troconis,	Chad Huss Valerie Vander Heyden Resides Greensboro, NC Topeka, KS Houston, TX Nashville, TN Livermore, CA Portland, OR Oakville, ON Sherman Oaks, CA Diamond Bar, CA Champaign, IL Baton Rouge, LA Nicholasville, KY Cliffwood Beach, NJ Belleair, FL Queen Creek, AZ Macomb Township, MI Moorpark, CA Territory armol, Amaurys Reyes Juan Carlos Villanueva Tom Gillespie Lewis Kim

OAKLAND A'S SCOUTING ASSIGNMENTS



Bryn Alderson Professional Scout



Neil Avent NC, SC, VA



Yancy Ayres KS, OK, NE, W. MO, AR



Jeff Bittiger Professional Scout



Steve Bowden Midwest Crosschecker



Armann Brown TX



Marcus Cayenne TN, KY, WV



Jermaine Clark No CA, No NV



Jim Coffman WA, ID, OR, MO, Western Canada



Matt Higginson Canada



Michael Holmes Assistant Director of Scouting



Scott Kidd Western Crosschecker



Rick Magnante So CA, HI. , South. NV



Eric Martins So CA



Kevin Mello IL, IA, MN, E MO, ND, SD, WI, Cent Canada



Kelcey Mucker AL, LA, MI



Matt Ranson GA, N. Florida



Marc Sauer NJ, DE, CT, New Eng., E. NY, E. PA



Trevor Schaffer FL



Jeremy Schied AZ, CO, NM, UT, WY



Will Schock Professional Scout



Steve Sharpe Professional Scout



Rich Sparks IN, MI, OH, West NY, West PA



JT Stotts Southern CA



Ron Vaughn National Crosschecker



Craig Weissmann Professional Scout



Mike Ziegler Professional Scout

ATHLETICS MINOR LEAGUE AFFILIATES

SACRAMENTO RIVER CATS (TRIPLE-A)

400 Ballpark Drive West Sacramento, CA 95691 (916) 376-4700 FAX: 376-4710 www.rivercats.com

Raley Field

591

League: Pacific Coast League
Principal Owner/CEO: Susan Savage

President/General Manager/COO: Alan Ledford Media Relations: Rebecca Brutlag

rbrutlag@rivercats.com; (916) 376-4850 Media Relations: Nick Lozito Manager: Darren Bush Pitching Coach: Scott Emerson

Hitting Coach: Todd Steverson Trainer: Brad LaRosa

MIDLAND ROCKHOUNDS (DOUBLE-A)

Citibank Ballpark 5514 Champions Drive Midland, TX 79706 (432) 520-2255 FAX: 520-8326



www.midlandrockhounds.org League: Texas League

Principal Owners: Miles Prentice, Bob Richmond

President: Miles Prentice General Manager: Monty Hoppel Media Relations: Greg Bergman

gbergman@midlandrockhounds.org, (432) 520-2255

Manager: Steve Scarsone Pitching Coach: Don Schulze Hitting Coach: Tim Garland Trainer: Justin Whitehouse

STOCKTON PORTS (SINGLE-A)

Banner Island Ballpark 404 West Fremont Street Stockton, CA 95203 (209) 644-1900

FAX: 644-1931 www.stocktonports.com League: California League Chairman/CEO: Tom Volpe General Manger: Pat Filippone Media Relations: Jeremy Neisser

jneisser@stocktonports.com; (209) 644-1906

Manager: Webster Garrison
Pitching Coach: Craig Lefferts
Hitting Coach: Brian McArn
Trainer: Nate Brooks



Community Field 2712 Mt. Pleasant Street Burlington, IA 52601 (319) 754-5705

FAX: 754-5882 www.gobees.com League: Midwest League

President: Dave Walker General Manager: Chuck Brockett Media Relations: Jared Schjei jared@gobees.com; (319) 754-5705 Manager: Aaron Nieckula Pitching Coach: Jimmy Escalante Hitting Coach: Haas Pratt

VERMONT LAKE MONSTERS (SHORT A)

Centennial Field 1 King Street Ferry Dock Burlington, VT 05401 (802) 655-4200 FAX: 655-5660

Trainer: Brian Thorson

www.vermontlakemonsters.com League: New York-Penn League Principal Owner/President: Ray Pecor Vice President: Kyle Bostwick

General Manager: Nate Cloutier Media Relations: Paul Stanfield

paul.lakemonsters@hotmail.com (802) 363-8586

Manager: Rick Magnante Pitching Coach: John Wasdin Hitting Coach: Casey Myers Trainer: Travis Tims

ARIZONA A'S (ROOKIE)

Papago Park Baseball Complex 1802 North 64th Street Phoenix, AZ 85008 (480) 949-5951 FAX: 945-0557

League: Arizona League Manager: Marcus Jensen Pitching Coach: Ariel Prieto Hitting Coach: Juan Dilone Trainer: Chris Lessner



MINOR LEAGUE FIELD STAFF

GREG SPARKS

Minor League Roving Hitting Instructor

Greg Sparks enters his eighth season as the organization's minor league roving hitting instructor. He previously served as a manager in the A's minor league system for six years, compiling a 359-352-1 record during that span. Sparks managed at Midland in 2003, Single-A Modesto from 2000-02 and Single-A Southern Oregon of the Northwest League from 1998-99. He earned co-manager of the year honors



in 1999 while with Southern Oregon. Sparks joined the A's organization as a coach at Single-A Visalia in 1997.

Originally a fifth-round January draft pick of the San Diego Padres in 1984 out of Mesa Community College, Sparks' playing career spanned 12 seasons and took him to 16 different cities in nine Major League organizations. He also played for an independent team and the Mexico City Tigers. He was in the San Diego farm system for three seasons before signing with the A's organization as a free agent prior to the 1987 campaign. His only two stops at the Triple-A level came in 1991 and 1992, when he played 55 games for Buffalo and 23 games for Toledo, respectively. Sparks concluded his playing career in 1995 in the Atlanta farm system.

Sparks makes his offseason home in Phoenix, Ariz.

GIL PATTERSON

Minor League Roving Pitching Instructor

Gil Patterson returns for his fifth season as the A's minor league roving pitching instructor. Patterson previously served as the pitching coach for the Yankees affiliate in the Gulf Coast Rookie League for two seasons and served as the pitching coach for Triple-A Columbus in 2005. Patterson joined the Toronto Blue Jays in 2001 as the bullpen coach and served as their pitching coach from 2002-04. He spent the



previous four seasons with the Arizona Diamondbacks as their minor league pitching coordinator.

Patterson originally joined the Oakland organization in 1991, coaching in the Arizona Rookie League in Scottsdale. He coached for the A's Single-A affiliate in Madison from 1992-93, Single-A West Michigan in 1994 and the Rookie League Scottsdale A's in 1995 before serving as the roving minor league pitching instructor in 1996. He began his coaching career in Triple-A Columbus and Single-A Oneonta with the New York Yankees organization in 1984.

Patterson was the Yankees first selection of the secondary phase of the 1975 June draft. He made his professional debut in 1975 with Single-A Oneonta, leading the New York-Penn League in strikeouts (97). Patterson tossed a no-hitter on June 28, 1976 with Double-A West Haven before being promoted to Triple-A Syracuse. He opened the 1977 season in Syracuse before making his Major League debut with the Yankees at age 21. He appeared in 10 games (six starts) with the eventual World Series champions in 1977 while posting a 1-2 record and 5.45 ERA. Patterson suffered a torn rotator cuff and spent considerable time on the disabled list in 1978 and 1979. He pitched in the Yankees minor league system in 1980-81 and the San Francisco Giants organization in 1982 before having career-ending "Tommy John" surgery following spring training in 1983. In total, Patterson underwent eight operations during his career.

Patterson makes his offseason home in Odessa, Fla. with his wife, Jan. The couple has four children — Brandy, Raquel, Kyle and G.T.

JUAN NAVARRETE

Minor League Roving Infield Instructor

Juan Navarrete enters his eighth season as the A's minor league roving infield instructor after serving two years as the organization's minor league roving hitting instructor. Navarrete spent the previous seven seasons as a minor league manager and compiled a 390-338 record during that span. In his first two seasons as a manager for the A's Arizona Rookie League team (1995-97), he earned manager and



co-manager of the year honors after guiding the team to first- and second-place finishes, respectively. Navarrete was promoted to Single-A Modesto in 1998 and took over the managerial duties at Single-A Visalia in 1999, where he guided the Oaks to playoff appearances in two of his three seasons.

A former infielder, Navarrete's playing career spanned 21 years (1970-90). He spent the majority of his career with the Saltillo Saraperos of the Mexican League as a player (1970-71; 78-82) and as a player-manager (1983-85). Navarrete was an eight-time all-star and a member of Saltillo's 1980 championship squad. He also played six seasons in the Montreal organization (1972-77). Navarrete spent his winters in the Mexican-Pacific Winter League (1972-90) and is among the all-time leaders in various statistical categories. In 1998, Navarrete was inducted into the Mexican Baseball Hall of Fame.

Navarrete makes his home in Saltillo, Mexico with his wife, Maria, and two daughters, Airam and Ana.

RON PLAZA

Minor League Roving Instructor

Ron Plaza begins his 29th season as the A's minor league roving instructor. He joined the Oakland organization in 1983 after 14 years in the Cincinnati Reds organization. Plaza was the Reds minor league roving instructor from 1970-77 before serving on the Major League coaching staff for six seasons (1978-83). He managed on various levels in the Cardinals chain from 1963-68, and was named Florida State



League manager of the year in 1967. In 1969, he worked as a base coach for the Seattle Pilots.

A former infielder, Plaza played in the St. Louis Cardinals minor league system for 12 seasons (1951-62), including six years on the Triple-A level.

Plaza makes his offseason home in St. Petersburg, Fla.

SACRAMENTO RIVER CATS

DARREN BUSH

Manager

Darren Bush enters his first season as manager at Sacramento, having managed Midland the past two years. He led Midland to Texas League championship appearances both seasons, winning the title in his first season. Bush previously served in the same capacity with Stockton for two seasons, guiding the team to a California League title in 2008.



Bush first joined the Athletics in 2005 as hitting coach at Stockton, a role he served in for two years. Prior to his stay in Stockton, Bush managed independent teams, spending 2004 with Quebec, 2003 with Berkshire and 2002 with Yuba-Sutter

A former catcher, Bush spent three seasons in the minor leagues with San Diego (1999-2000) and Philadelphia (2001). Prior to signing as a minor league free agent in 1998, he played three seasons in the Frontier League.

Bush resides in Dunedin, Fla. during the offseason.

MANAGERIAL RECORD

Year	Team	League	Record	Finish
2007	Stockton (A)	California League	64-76	2nd/4th
2008	Stockton (A)	California League	76-64	2nd/3rd
2009	Midland (AA)	Texas League	78-62	2nd/3rd
2010	Midland (AA)	Texas League	70-70	3rd/1st
Totale			288-272	

2008 Playoffs: California League champions; defeated Modesto 2-1 in division series; defeated San Jose 3-2 in division championship series; defeated Lancaster 3-1 in championship series

2009 Playoffs: Texas League champions; defeated San Antonio 3-1 in division series; defeated Northwest Arkansas 3-1 in championship series

2010 Playoffs: Defeated Frisco 3-1 in division series; defeated by Northwest Arkansas 3-1 in championship series

SCOTT EMERSON

Pitching Coach

Scott Emerson enters his ninth season as a pitching coach in the A's organization, his first with Sacramento after serving in the same capacity with Midland for four seasons. He spent the previous four seasons with the organization's Single-A affiliates, spending 2005-06 with Stockton and the 2003-04 seasons with Modesto. Emerson previously served in the same role for three seasons in the Pittsburgh



Pirates farm system, spending two seasons with the Rookie League club at Bradenton (2000-01) before moving to Single-A Williamsport in the New York-Penn League (2002).

Emerson was selected by Baltimore in the 40th round of the 1991 June draft. He played parts of four seasons in the Orioles farm system before being traded to Boston during the 1995 campaign. He was a 10-game winner with Single-A Albany in 1993 and retired as a player following the 1998 season.

Emerson and his wife, Jill, make their offseason home in Rockingham, N.C.

TODD STEVERSON

Hitting Coach

Todd Steverson returns to Sacramento after spending two seasons as the A's first base coach. Prior to joining the Major League coaching staff, Steverson spent the previous four seasons managing in the A's farm system, compiling a 297-264 (.529) record.



Steverson joined the A's organization in 2004 as hitting coach for their short-season Single-A affiliate at Vancouver. He was named manager at Single-A Stockton in 2005 and guided the Ports to a 78-62 record and playoff appearance. Steverson returned to Stockton in 2006, then spent one year at Double-A Midland in 2007 before moving to Triple-A Sacramento. His River Cats compiled an 83-61 record and won their second consecutive Triple-A and Pacific Coast League championships in 2008. Steverson began his coaching career in the St. Louis Cardinals farm system and spent five seasons with Potomac (1999; 2001-02), Peoria (2000) and Palm Beach (2003), all Single-A affiliates.

Steverson played professionally for seven seasons, including two seasons in the Major Leagues with Detroit (1995) and San Diego (1996). He compiled a .256 batting average, two home runs and six RBI in 31 games, including 30 with the Tigers and one with the Padres. Steverson was drafted by St. Louis in the sixth round out of Culver City (CA) High School in 1989, but did not sign and attended Arizona State University. Three years later, he was a first-round pick (25th overall) of Toronto and spent three seasons in the Blue Jays farm system before he was selected by Detroit in the Rule 5 draft. He concluded his playing career at Triple-A Memphis in 1998.

Steverson makes his offseason home in Phoenix, Ariz., with his wife Theresa, daughter Joya and son Jaryn.

2010 SACRAMENTO SEASON SUMMARY

League: Pacific Coast League (16 teams).

Team Record: Finished 79-65 (1st/--) overall in the Pacific Southern Division.

Playoffs: Were eliminated by Tacoma 3-2 in the Pacific Conference Championship Series...Eric Sogard hit .316 (6 for 19) with seven runs scored, two RBI, five walks and a .458 on-base percentage in five playoff games...Matt Watson went 5 for 17 (.294) with five runs, a home run, four RBI, five walks and a .984 OPS in five games...Corey Brown batted .273 (3 for 11) with a double and two RBI in four games...Brett Tomko (1-0) did not allow a run in six innings in one playoff start...Vin Mazzaro (1-0) allowed one run in five innings in one start...Fernando Hernandez did not allow a run in two relief appearances (1.2 ip).

Individual Honors: Chris Carter was named a PCL Post-Season All-Star...Bobby Cramer was named Pitcher of the Week for the period ending August 23...Kyle Middleton was the Pitcher of the Week for the period ending June 28...Clayton Mortensen was a PCL Mid-Season All-Star.

Team League Rankings: Ranked first in walks (588), second in RBI (783) and stolen bases (133), and third in runs scored (827)...were second in strikeouts (1,065), fourth in wins (79) and fifth in ERA (4.31).

Individual League Rankings: Carter finished fourth in the PCL in home runs (31) and was fifth in RBI (95), runs scored (92) and walks (73)...Mortensen was tied for second in wins (13), fourth among starting pitchers in opponents batting average (.258) and was eighth in ERA (4.25)...Corey Wimberly ranked first in stolen bases (56) and was tied for second in runs scored (97).

2010 SACRAMENTO FINAL STATISTICS

BATTERS	AVG	G	AB	R	Н	2B	3B	HR	RBI	SH	SF	HP	ВВ	IBB	SO	SB	CS	DP	SLG	OBP	E
Affronti, Michael	.214	46	145	18	31	6	1	1	14	3	0	1	5	0	23	1	0	0	.290		8
Baisley, Jeff	.274	49	179	26	49	14	0	6	32	0	1	7	17	2	39	1	0	8	.453		2
Brown, Corey	.193	41	135	21	26	4	3	5	20	2	0	0	11	1	36	3	1	1	.378	.253	3
Buck, Travis	.298	32	121	22	36	7	2	3	17	1	4	4	11	0	28	3	2	4	.463	.364	0
Cardenas, Adrian	.267	58	210	30	56	8	1	1	21	3	1	0	17	2	28	2	2	7	.329	.320	12
Carson, Matt	.303	64	244	53	74	18	2	13	36	0	2	6	24	1	58	13	4	7	.553	.377	2
Carter, Chris	.258	125	465	92	120	29	2	31	94	0	5	8	73	1	138	1	1	8	.529	.365	12
Crisp, Coco	.591	6	22	7	13	2	1	0	5	0	0	0	2	1	3	2	1	0	.773	.625	0
Cust, Jack	.273	33	110	21	30	6	0	4	19	0	0	1	33	2	33	0	0	2	.436	.444	1
Donaldson, Josh	.238	86	294	52	70	14	1	18	67	0	7	2	45	2	79	3	1	15	.476	.336	9
Ellis, Mark	.250	1	4	0	1	0	0	0	0	0	0	0	0	0	1	0	0	0	.250	.250	0
Everidge, Tommy	.233	7	30	3	7	1	0	1	7	0	1	0	2	0	7	0	0	1	.367	.273	1
Harper, Brett	.231	14	52	4	12	3	0	1	11	0	0	2	2	0	12	0	0	0	.346	.286	1
Heether, Adam	.228	49	145	27	33	8	0	1	13	0	2	4	31	0	33	5	2	2	.303	.374	1
Hermida, Jeremy	.308	3	13	3	4	2	0	0	3	0	0	0	1	0	3	0	0	0	.462	.357	0
Jackson, Conor	.000	2	8	1	0	0	0	0	0	0	0	0	1	0	1	0	0	0	.000	.111	0
Jernigan, Ryne	_	1	0	0	0	0	0	0	0	0	0	0	0	0	0	0	0	0	_	_	0
Ladendorf, Tyler	.100	4	10	0	1	1	0	0	0	0	0	0	1	0	2	0	0	0	.200	.182	0
Larish, Jeff	.361	8	36	8	13	2	0	5	19	0	0	0	3	0	9	0	1	1	.833	.410	1
McPherson, Dallas	.267	84	318	49	85	17	2	22	75	0	1	4	31	3	101	1	0	4	.541	.339	5
Miller, Jai	.118	10	34	2	4	0	0	0	1	0	0	0	3	0	19	3	0	0	.118	.189	0
Mitchell, Jermaine	.182	3	11	1	2	1	0	0	2	0	0	0	1	0	3	1	0	0	.273	.250	0
Napoleon, Dusty	.231	5	13	2	3	1	0	1	1	0	0	0	5	1	4	0	0	0	.538	.444	0
Powell, Landon	.200	14	45	6	9	2	0	1	2	0	0	0	10	0	9	0	0	2	.311	.345	1
Price, Jared	.167	20	54	3	9	2	0	2	7	2	2	1	3	0	19	0	0	0	.315	.217	1
Recker, Anthony	.288	80	250	36	72	18	2	10	42	0	4	0	22	1	62	0	1	5	.496	.341	9
Sogard, Eric	.300	137	514	82	154	28	6	5	65	1	3	4	75	2	68	14	9	7	.407	.391	14
Suzuki, Kurt	.375	3	8	4	3	2	0	1	5	0	0	0	2	0	1	0	0	1	1.000	.500	0
Taylor, Michael	.272	127	464	79	126	26	6	6	78	0	3	5	51	1	92	16	5	22	.392	.348	9
Tolleson, Steven	.332	80	292	52	97	17	3	9	43	4	2	4	37	0	50	8	2	6	.503	.412	18
Watson, Matt	.288	37	153	25	44	12	0	9	26	0	0	1	11	0	24	0	0	4	.542	.339	2
Wimberly, Corey	.284	135	531	97	151	14	7	3	57	14	2	18	58	2	64	56	18	12	.354	.373	17
Team Total	.272	144	4916	827	1337	266	39	159	783	30	40	72	588	22	1053	133	50	119	.439	.356	137

PITCHERS	W	L		G	GS	CGS	НО	SV	SVO	IP	Н	R	ER	HR	НВ	ВВ	IBB		WP	BK	AVG
Anderson, Brett	1	0	4.05	3	3	0	0	0	0	13.1	19	6	6	0	1	3	0	12	0	0	.333
Bailey, Andrew	0		27.00	1	1	0	0	0	0	0.2	3	2	2	0	0	0	0	1	2	0	.750
Banwart, Travis	4	2	4.81	15	11	0	0	0	1	73.0	78	40	39	9	1	29	4	71	3	0	.270
Benacka, Michael	6	2	4.08	40	0	0	0	5	7	46.1	30	22	21	5	2	39	3	61	9	0	.189
Blackley, Travis	2	1	2.52	15	4	0	0	0	1	35.2	31	10	10	2	2	22	1	35	1	1	.230
Bonser, Boof	2	1	4.56	5	5	0	0	0	0	23.2	20	14	12	2	0	11	0	17	0	0	
Bowers, Cedrick	2	1	3.66	29	0	0	0	0	1	32.0	24	14	13	1	1	26	0	50	1	0	
Cahill, Trevor	1	0	1.04	2	2	0	0	0	0	8.2	7	3	1	0	0	5	0	8	1	0	.226
Cramer, Bobby	2	2	1.94	7	7	0	0	0	0	41.2	41	10	9	0	0	11	0	35	3	0	.252
Demel, Sam	2	0	1.26	22	0	0	0	6	7	28.2	22	6	4	1	1	9	0	28	1	0	.212
DiNardo, Lenny	2	5	3.40	10	9	1	0	0	0	47.2	57	27	18	5	3	15	1	28	1	0	.302
Giese, Dan	0	0	1.74	8	0	0	0	0	0	10.1	9	2	2	2	0	2	0	4	0	0	.225
Godfrey, Graham	4	7	5.59	24	16	0	0	0	0	106.1	108	76	66	9	8	53	3	87	4	0	.266
Halama, John	6	2	5.44	18	14	0	0	0	1	87.2	106	59	53	12	2	27	2	40	2	0	.308
Haviland, Shawn	0	0	5.40	1	1	0	0	0	0	3.1	6	5	2	0	0	2	0	3	0	0	.353
Hernandez, Fernando	5	6	4.77	45	4	0	0	4	6	77.1	82	52	41	8	6	26	1	65	4	0	.266
Hunton, Jon	6	6	3.57	51	0	0	0	0	4	63.0	72	35	25	5	1	25	2	40	4	0	.283
James, Justin	1	1	1.37	16	0	0	0	4	5	19.2	14	3	3	0	1	9	3	28	1	0	.194
Jennings, Jason	0	0	6.23	3	3	0	0	0	0	13.0	16	9	9	1	2	4	1	9	2	0	.296
Kilby, Brad	0	0	5.54	12	0	0	0	0	0	13.0	18	8	8	0	1	6	0	18	0	0	.327
Lansford, Jared	1	2	7.94	16	0	0	0	0	0	17.0	22	16	15	1	3	8	0	15	1	0	.310
Mazzaro, Vin	3	1	3.13	7	6	0	0	0	0	37.1	35	16	13	2	3	17	0	38	2	0	.245
McBeth, Marcus	0	1	6.46	14	0	0	0	0	2	15.1	18	14	11	2	0	16	1	14	2	0	.290
Middleton, Kyle	6	8	3.77	23	14	0	0	1	1	102.2	97	56	43	10	3	48	1	69	4	0	.255
Mortensen, Clay	13	6	4.25	26	26	0	0	0	0	165.1	161	91	78	20	2	53	3	112	14	0	.258
Price, Jared	0	0	0.00	1	0	0	0	0	0	1.0	0	0	0	0	0	1	0	1	0	0	.000
Ramirez, Edwar	3	4	3.62	36	0	0	0	0	1	49.2	48	24	20	5	1	23	3	35	5	0	.257
Rodriguez, Henry	0	2	1.69	20	0	0	0	11	13	21.1	10	8	4	1	0	9	1	31	5	0	.133
Ross, Tyson	2	1	3.55	6	6	0	0	0	0	25.1	22	10	10	1	4	13	0	30	1	0	.253
Sanchez, Jesus	0	1	12.00	3	3	0	0	0	0	12.0	16	16	16	3	1	12	0	8	2	1	.348
Souza, Justin	0	0	8.00	5	0	0	0	0	0	9.0	8	11	8	2	1	6	1	7	0	0	.242
Storey, Mickey	1	1	5.54	11	0	0	0	1	1	13.0	15	10	8	3	0	5	0	14	1	1	.278
Tomko, Brett	2	1	7.16	6	6	0	0	0	0	27.2	42	22	22	2	1	9	1	14	0	1	.356
Vaughan, Beau	1	0	7.04	6	0	0	0	0	0	7.2	10	6	6	1	1	6	1	7	0	1	.323
Wolf, Ross	0	1	5.59	10	0	0	0	3	5	9.2	13	8	6	1	1	3	0	11	0	0	.289
Wright, Jamey	1	0	9.00	10	0	0	0	1	2	14.0	23	14	14	2	0	9	1	16	1	0	.371
Wuertz, Michael	0	0	0.00	4	3	0	0	0	0	4.2	4	0	0	0	1	3	0	3	0	0	.235
Team Total	79	65	4.31	144	144	1	5	36	58	1277.2	1307	725	612	118	54	565	34	1065	77	5	.266

2011 SACRAMENTO SCHEDULEAPRIL | 18...... Off Day | 29

APRIL
7-10 Tacoma
11-14 Las Vegas
15-18 at Tacoma
19-22 at Reno
23-26 Tucson
27 Off Day
28-30 at Las Vegas
MAY
S
MAY
MAY 1 at Las Vegas
MAY 1 at Las Vegas 2-5 Salt Lake
MAY 1 at Las Vegas 2-5 Salt Lake 6-9 Colorado Springs

19-22 Oklahoma City 23-26 New Orleans 27-30 at Reno 31 Salt Lake
JUNE
1-3 Salt Lake
4-7 at Colorado Springs
8 Off Day
9-12 Tacoma
13-16 at Salt Lake
17-20 Fresno
21-24 at Tucson
25-28 Reno

30 Tucson
JULY
1-3 Tucson
4-6 at Fresno
7-9 at Las Vegas
10 Off Day
11-13 All Star Break
14-17 Fresno
18-21 at Salt Lake
22-25 Reno
26-29 at Tacoma
30-31 Colorado Springs

AUGUST
1-2 Colorado Springs
3-6 at Omaha
7-10 at lowa
11 Off Day
12-15 Round Rock
16-19 Albuquerque
20-23at Tucson
24-28 at Fresno
29-31 Las Vegas
SEPTEMBER
1 Las Vegas
O.E. At Coloreda Caringa

MIDLAND ROCKHOUNDS

STEVE SCARSONE

Manager

Steve Scarsone enters his first season as manager at Midland after holding the same position with Stockton and Kane County in 2010 and 2009, respectively. He previously logged managerial stints with Single-A South Bend (2001) and Single-A Lancaster (2002).



Scarsone played seven seasons as a Major League utility infielder with Philadelphia (1992), Baltimore (1992), San Francisco (1993-96), St. Louis (1997) and Kansas City (1999). He had his best season in 1995, batting .266 with 11 home runs and 29 RBI for the Giants. Scarsone was originally drafted by Philadelphia in the 2nd round of the 1986 draft. He played six seasons in the minors before making his Major League debut with the Phillies in 1992.

Scarsone makes his offseason home in Scottsdale, Ariz. with his wife, Becki. The couple has two children – a daughter, Leah, and son, Ty.

MANAGERIAL RECORD

Year	Team	League	Record	Finish
2001	South Bend (A)	Midwest League	70-66	4th/3rd
2002	Lancaster (A)	California League	63-77	5th/2nd
2009	Kane County (A)	Midwest League	76-64	1st/4th
2010	Stockton (A)	California League	74-66	4th/1st
Totals		<u>-</u>	283-273	

2001 Playoffs: Defeated Michigan 2-0 in quarterfinals; defeated Dayton 2-0 in semifinals; final series was abandoned due to attacks on September 11

2002 Playoffs: Defeated by Lake Elsinore 2-0 in quarterfinals 2009 Playoffs: Defeated by Burlington 2-0 in quarterfinals 2010 Playoffs: Defeated by Modesto 2-0 in quarterfinals

DON SCHULZE

Pitching Coach

Don Schulze, a former first-round pick (1980, Cubs), begins his first season as pitching coach with Midland. He previously served in the same capacity with Stockton (2009-10) and Kane County (2007-08). Schulze made his coaching debut with the A's entry in the Arizona Rookie League in 2006.



The former Major League pitcher compiled a 15-25 record and 5.47 career ERA while playing for the Cubs (1983-84), Indians (1984-86), Mets (1987), Yankees (1989) and Padres (1989). From 1990-92, Schulze pitched for the Orix Blue Wave in Japan. He then closed out his career in 1993 with Minnesota's Triple-A affiliate.

Schulze makes his offseason home in Dixon, Ill. with his wife, Jeanne, and daughters, Sarah and Madeline.

TIM GARLAND

Hitting Coach

Tim Garland enters his first season as the Midland hitting coach after spending four seasons in the same role with Stockton. He made his coaching debut in 2006 at Kane County.



Garland played 15 seasons as a minor league outfielder after being drafted by the New York Yankees in 1989. He advanced as far as Double-A with the A's affiliate in

Midland in 1999 after spending time with New York (1989-92), San Francisco (1996-98) and Baltimore (1998). He played in the independent leagues during the 1994-95 seasons.

After his one-year stint at Midland, Garland spent the next three seasons splitting time between the Mexican League and independent leagues, compiling a .308 batting average while playing for Campeche (2000), Tabasco (2001) and Reynosa (2002) in the Mexican League. He closed out his career playing for various independent league teams through the 2004 season.

Garland makes his offseason home in Danville, Va.

2010 MIDLAND SEASON SUMMARY

League: Texas League (8 teams).

Team Record: Finished 35-35 (T-3rd/-3.5) in the first half...35-35 (1st/--) in the second half...70-70 (2^{nd} /-2.5) overall in the Southern Division.

Playoffs: Defeated Frisco 3-1 in the Division Series...were defeated by Northwest Arkansas 3-1 in the Championship Series...Archie Gilbert batted .409 (9 for 22) with five runs, one RBI, seven walks and a .567 on-base percentage in seven postseason games...Alex Valdez hit .371 (13 for 35) with two runs, three doubles, a home run, eight RBI and a .914 OPS in eight games...Jermaine Mitchell was 7 for 20 (.350) with five runs, three doubles, two RBI and a .962 OPS in eight games...Josh Horton was 10 for 30 (.333) with two doubles and five RBI...Petey Paramore (7 for 23) and Shane Peterson (10 for 33) batted .304 and .303, respectively...Neil Wagner did not allow a run in five playoff appearances (5.1 ip, 0 bb, 10 so)...Anthony Capra did not allow a hit in six innings in one start (1 r, 6 bb, 5 so).

Individual Honors: Baisley, Travis Banwart, Carlos Hernandez and Valdez were all named TL Mid-Season All-Stars...Gilbert was also a Mid-Season All-Star and was named Player of the Week for the period ending May 3...Brown and Horton were named both Mid-Season and Post-Season All-Stars.

Team League Rankings: Were first in triples (42), second in steals (126), tied for second in hitting (.264) and were third in runs scored (646), RBI (593), walks (525) and on-base percentage (.341)...were tied for second in saves (38), were fourth in wins (70) and strikeouts (997) and fifth in ERA (4.10)

Individual League Rankings: Brown was second in on-base percentage (.415), tied for second in triples (8), was third in hitting (.320) and fourth in slugging (.502)...Capra finished tied for first in games started (28) and third in opponents batting average (.249) and strikeouts (118)...Ryan Edell was third in WHIP (1.25) and ranked sixth in ERA (3.17)...Gilbert was third in stolen bases (28) and tied for third in doubles (31)...Valdez was tied for second in triples (8) and was fourth in runs scored (82) and total bases (222).

2010 MIDLAND FINAL STATISTICS

BATTERS	AVG	G	AB	R	Н	2B	3B	HR	RBI	SH	SF	HP	ВВ	IBB	SO	SB	CS	DP	SLG (OBP	Е
Affronti, Michael	.231	4	13	0	3	0	0	0	0	0	0	1	0	0	5	0	1	0	.231 .	286	0
Baisley, Jeff	.325	51	197	23	64	19	1	4	34	0	5	3	19	1	53	3	2	2	.492 .	384	3
Brown, Corey	.320	90	331	63	106	14	8	10	49	0	1	2	52	1	93	19	1	5	.502 .	415	4
Cardenas, Adrian	.345	51	194	36	67	15	0	3	32	0	6	3	33	3	23	4	6	8	.469 .	436	11
Carter, Yusuf	.206	41	131	13	27	5	1	1	8	0	1	0	12	1	37	4	0	5	.282 .		4
Chen, Yung Chi	.168	28	101	11	17	5	2	0	9	1	2	0	7	0	14	0	0	3	.257 .	218	4
Gilbert, Archie	.247	116	445	65	110	31	1	11	54	1	4	8	51	0	69	28	11	11	.396 .	333	3
Holt, J.C.	.229	51	210	27	48	3	1	2	19	3	2	1	11	0	45	10	1	9	.281 .	268	8
Horton, Josh	.286	108	420	60	120	18	3	3	51	0	4	5	41	1	50	4	3	11	.364 .	353	14
Kleen, Steve	.197	39	132	13	26	6	0	4	20	0	2	4	14	1	33	1	1	5	.333 .	289	3
Majewski, Val	.262	81	302	36	79	18	0	9	56	0	3	1	37	1	69	5	2	11	.411 .	341	0
Mitchell, Jermaine	.223	37	121	16	27	3	3	0	11	1	1	1	19	0	41	2	6	1	.298 .	331	3
Napoleon, Dusty	.200	4	10	0	2	1	0	0	0	0	0	0	3	0	0	0	0	1	.300 .	385	1
Ortiz, Gabriel	.226	34	115	11	26	6	0	1	12	0	1	1	5	0	31	1	1	6	.304 .	262	4
Paramore, Petey	.263	65	205	20	54	8	0	3	19	0	0	2	33	1	54	0	0	6	.346 .	371	3
Peterson, Shane	.265	128	460	61	122	24	4	5	59	0	8	11	57	1	108	11	2	9	.367 .	354	3
Price, Jared	.250	1	4	0	1	0	0	0	0	0	0	0	0	0	1	0	0	0	.250 .	250	0
Recker, Anthony	.211	11	38	8	8	1	0	1	3	0	0	2	7	0	12	1	0	0	.316 .	362	0
Richard, Michael	.185	9	27	1	5	0	0	0	2	0	0	0	4	0	6	1	0	0	.185 .	290	3
Sulentic, Matthew	.275	123	440	55	121	18	3	1	45	3	3	2	49	1	109	11	5	11	.336 .	348	4
Thomas, David	.333	1	3	1	1	1	0	0	2	0	0	0	0	0	1	0	0	0	.667 .	333	0
Valdez, Alex	.262	134	526	82	138	29	8	13	74	1	3	5	39	4	123	10	1	10	.422 .	318	20
Weeks, Jemile	.267	67	273	43	73	14	7	3	33	2	6	3	28	0	37	11	6	5	.403 .	335	9
Whitney, Matthew	.095	6	21	1	2	0	0	0	1	0	1	0	4	1	8	0	0	1	.095 .	231	1
Team Total	.264	140	4719	646	1247	239	42	74	593	12	53	55	525	17	1022	126	49	120	.380 .	341	118

Midland Rockhounds, continued

PITCHERS	W	L	ERA	G	GS	CGSH	Ю	S۷	svo	IP	Н	R	ER	HR	НВ	ВВ	IBB	SO	WP	BK AVG	ì
Banwart, Travis	5	5	2.92	14	14	0	0	0	0	83.1	71	36	27	7	3	31	0	59	4	0 .231	ĺ
Capra, Anthony	6	13	4.27	28	28	0	0	0	0	130.2	120	72	62	9	6	89	0	118	15	0 .249)
Daley, Gary	0	0	19.29	2	0	0	0	0	0	2.1	5	5	5	0	0	5	1	1	1	0 .500)
De Los Santos, Fauti		5	6.54	25	0	0	0	0	1	31.2	31	26	23	1	2	16	1	51	5	0 .250	
Edell, Ryan	10	4	3.17	21	20	0	0	0	0	125.0	136	47	44	6	3	20	0	92	4	0 .277	
Figueroa, Pedro	1	6	5.30	13	13	0	0	0	0	71.1	84	45	42	6	2	29	1	57	4	5 .295	
Friend, Justin	3	3	3.70	36	1	0	0	0	2	56.0	63	29	23	1	1	38	1	50	7	1 .292	_
Godfrey, Graham	0	1	3.86	5	4	0	0	0	0	18.2	22	9	8	0	1	9	1	16	1	0 .301	
Gordon, Derrick	2	2	5.43	40	1	0	0	1	2	71.1	69	48	43	7	3	35	3	63	8	0 .256	
Hernandez, Carlos	9	3	4.37	26	25	0	0	0	0	129.2	145	66	63	6	3	48	0	96	3	0 .286	
Holt, J.C.	1		15.43	2	0	0	0	0	0	2.1	4	4	4	0	0	2	0	0	0	0 .333	
Hornbeck, Ben	2	3	5.87	8	7	0	0	1	1	38.1	43	27	25	3	3	19	0	26	7	0 .289	
James, Justin	1	0	2.29	12	0	0	0	1	3	19.2	11	5	5	1	0	7	2	21	0	0 .157	
Lansford, Jared	4	1	2.43	30	0	0	0	12	12	37.0	31	11	10	0	2	19	0	29	2	0 .242	_
Leon, Arnold	0	0	6.23	3	0	0	0	0	0	4.1	6	3	3	1	0	3	0	1	2	0 .333	
Lyman, Jeff	0	4	8.58	10	8	0	0	0	0	28.1	40	28	27	5	0	15	1	25	9	0 .331	
Majewski, Val	0	0	0.00	1	0	0	0	1	1	1.0	1	0	0	0	0	0	0	1	0	0 .250)
Murray, Justin	0	1	4.32	4	3	0	0	0	0	16.2	21	10	8	0	0	11	0	7	1	0 .313	
Ortiz, Gabriel	0	0	0.00	2	0	0	0	0	0	1.2	0	0	0	0	0	3	0	0	0	0 .000	
Ray, Jason	3	3	4.41	24	0	0	0	0	1	34.2	37	22	17	4	1	21	1	17	10	0 .272	_
Sattler, Daniel	1	2	4.17	33	0	0	0	1	2	45.1	45	22	21	4	5	24	2	38	3	0 .260	
Sewell, Lance	0	0	3.94	13	0	0	0	0	1	16.0	18	10	7	0	0	3	0	10	2	0 .281	
Souza, Justin	2	2	3.38	28	0	0	0	6	6	40.0	35	17	15	1	0	20	2	38	3	0 .230	
Storey, Mickey	5	4	3.30	43	1	0	0	8	11	71.0	58	31	26	5	3	22	2	63	5	1 .222	_
Vaughan, Beau	1	3	1.95	24	0	0	0	6	8	32.1	30	12	7	0	1	6	2	29	1	0 .238	5
Wagner, Neil	6	2	3.70	33	0	0	0	1	6	48.2	55	25	20	1	0	27	4	45	3	0 .282	!
Wright, Matt	7	3	3.20	15	15	0	0	0	0	78.2	88	35	28	8	2	12	0	44	3	1 .278	_
Team Total	70	70	4.10	140	140	0	4	38	57	1236.0	1269	645	563	76	41	534	24	997	103	8 .266	j

2011 MIDLAND SCHEDULE

APRIL	16-19 at Frisco
7-9 Arkansas	20-23 at Corpus Christi
10-12 Springfield	24 Off Day
13 Off Day	25-27 Tulsa
14-16 at Arkansas	28-30Northwest Arkansas
17-19 at Springfield	31 Off Day
20 Off Day	
21-24 San Antonio	JUNE
25-28 Corpus Christi	1-3 at Tulsa
29-30 at San Antonio	4-6at Northwest Arkansas
	7 Off Day
MAY	8-11 Corpus Christi
1-2 at San Antonio	12-15 Frisco
3-6 at Corpus Christi	16-19 at San Antonio
7-10 Frisco	20-23at Frisco
11 Off Day	24-27 at San Antonio
12-15 San Antonio	28 Off Day

JULY
1-2
26-28at Frisco 29-31Corpus Christi

29 All Star Game

AUGUST
1 Corpus Christi
2-4Frisco
5-8 at Corpus Christi
9 Off Day
10-12 Tulsa
13-15 Northwest Arkansas
16 Off Day
17-19 at Tulsa
20-22 at Northwest Arkansas
23-26 Corpus Christi
27-29Frisco
30-31 at San Antonio
SEPTEMBER
1-2 at San Antonio

STOCKTON PORTS

WEBSTER GARRISON

Manager

Webster Garrison enters his first season as the Stockton manager after spending the past two years as hitting coach with Midland.

Garrison has managed various teams in the A's minor league system for five years and has compiled a career record of 334-302 (.525). He led Kane County and Visalia to the playoffs in 2003 and 2002, respectively. Garrison also spent two years as manager at Midland (2004, 2008). He began his managerial career with Vancouver in 2001.



A second-round selection of the Toronto Blue Jays in the 1983 June draft, Garrison spent seven seasons of his 16-year playing career in the Blue Jays farm system. He signed with the Oakland organization as a free agent on April 4, 1991 and batted a career-best .303 with seven home runs and 73 RBI for Triple-A Tacoma in 1993. Garrison then spent the next two seasons at Triple-A Colorado Springs before returning to the A's organization in 1996. He made his Major League debut with the A's on August 2, 1996 and appeared in five games. He spent the 1997 season at Triple-A Edmonton and 1998 season at Double-A Huntsville before assuming a role as player-coach in 1999.

Garrison makes his offseason home in his hometown of Marrero, La.

MANAGERIAL RECORD

Year	Team	League	Record	Finish
2001	Vancouver (Short A)	Northwest League	37-39	2nd
2002	Visalia (A)	California League	70-71	t-4th/3rd
2003	Kane County (A)	Midwest League	80-59	1st/2nd
2004	Midland (AA)	Texas League	72-68	2nd/3rd
2008	Midland AA)	Texas League	75-65	3rd/2nd
Totals	·	<u> </u>	334-302	

2002 Playoffs: Defeated by Modesto 2-0 in California League Wild Card Series 2003 Playoffs: Defeated by Clinton 2-1 in first round of Midwest League Playoffs

CRAIG LEFFERTS

Pitching Coach

Former Major League pitcher Craig Lefferts enters his ninth season as a pitching coach in Oakland's minor league system, his first with Stockton. He previously spent seven seasons with Vancouver (2004-2010) and one season with Midland (2003). Additionally, Lefferts served in the same capacity at Double-A Tennessee (2000-02) and Medicine Hat (1999) in the Toronto Blue Jays system.



In his 12-year Major League career, Lefferts compiled a 58-72 record with a 3.43 ERA, which included stints with the Cubs, Padres, Giants, Orioles, Rangers and Angels. A ninth-round selection by the Cubs in 1980, Lefferts made his major league debut with Chicago in 1983. In 1984, Lefferts posted a career-best 2.13 ERA for the National League West Division champion Padres and tossed 10 scoreless innings in six postseason appearances. He was the winning pitcher in the final two NLCS games against Chicago and earned the save in the Padres only World Series victory against Detroit.

In 1987, Lefferts made 44 appearances for San Francisco, including three scoreless outings in the NLCS against St. Louis. In 1989, he matched Gary Lavelle's team record for saves by a left-handed pitcher with 20 and appeared in five postseason games, making two appearances in the NLCS versus Chicago and three against the A's in the World Series. After recording 23 saves in 1991, he was converted to a starter in 1992 and finished with a 13-9 record to go along with a 3.69 ERA in 27 starts for the Padres. Lefferts retired after making 30 appearances for the California Angels during the 1994 season.

Lefferts and his wife, Wendy, reside in Anthem, Ariz. with their five children, Brock, Brady, Taylor, Tanner and Lindsay.

BRIAN MCARN

Hitting Coach

Brian McArn enters his first season as hitting coach at Stockton after serving in the same capacity for the last six seasons at Sacramento. He was also the hitting coach for Midland in 2004, and spent the previous six years with Single-A Modesto of the California League.



Prior to joining the A's organization, McArn spent one season as the hitting coach for the Single-A Vermont Expos in the New York-Penn League. McArn began his coaching career at American River Junior College in Sacramento, where he served as an assistant coach.

Selected in the 26th round of the 1991 June draft, McArn spent two seasons in the A's organization before injuries ended his career in 1992.

McArn makes his off-season home in Elk Grove, Calif.

2010 STOCKTON SEASON SUMMARY

League: California League (10 teams).

Team Record: Finished 31-39 (4^{th} /-14.0) in the first half...43-27 (1^{st} /--) in the second half...74-66 (2^{nd} /-2.0) overall in the Northern Division.

Playoffs: Were defeated by Modesto 2-0 in the California League Mini-Series...Tyler Ladendorf batted .429 (3 for 7) with a run, home run and RBI in two playoff games...Todd Johnson was 3 for 8 (.375) with a double in two games...Grant Green was 3 for 9 (.333) with two runs and a double in two games... Shawn Haviland (0-1) allowed three runs in 7.2 innings in one start (4 h, 2 bb, 8 so).

Individual Honors: Green was selected to the Futures Game, was named the CL Player of the Week for the period ending Aug. 23 and was a Post-Season All-Star...Haviland was named a Post-Season All-Star and was the Pitcher of the Week for the periods ending Aug. 2 and Aug. 23...Stephen Parker was named a Mid-Season and Post-Season All-Star and was also named the Player of the Week for the period ending May 3.

Team League Rankings: Were second in doubles (277), home runs (143), RBI (701) and walks (563) and third in both runs (755) and OPS (.782)...were first in strikeouts (1,163), second in holds (58), third in saves (42) and fifth in wins (74).

Individual League Rankings: Green finished second in hits (174), third in doubles (39) and total bases (285), tied for third in extra-base hits (65) and runs scored (107), and was seventh in hitting (.318)... Haviland was second in strikeouts (166) and fifth in ERA (3.65)...Parker finished second in walks (84) and fifth in doubles (38) and RBI (98)...Paul Smyth finished tied for second in saves (28), was fourth in games finished (45) and fifth among relievers in opponents batting average (.231).

2010 STOCKTON FINAL STATISTICS

BATTERS	AVG	G	AB	R	Н	2B	3B	HR	RBI	SH	SF	HP	ВВ	IBB	SO	SB	CS	DP	SLG	OBP	Е
Barfield, Jeremy	.272	135	508	72	138	21	1	17	92	1	11	6	52	1	93	1	1	22	.417	.340	11
Carter, Yusuf	.278	48	180	32	50	14	0	13	42	0	1	1	12	0	51	1	0	4	.572	.325	2
Castillo, Gernaldo	.176	5	17	1	3	0	0	0	0	0	0	0	2	0	3	0	0	0	.176	.263	1
Christian, Jason	.162	12	37	5	6	0	0	0	2	0	0	0	7	0	10	1	1	1	.162	.295	1
Crisotomo, Jose	.192	9	26	1	5	0	0	0	2	0	0	0	1	0	4	0	1	1	.192	.222	0
Crisp, Coco	.833	2	6	2	5	0	1	1	3	0	0	0	1	0	0	0	0	0	1.667	.857	0
Ellis, Mark	.200	2	5	0	1	0	0	0	1	0	1	0	1	0	0	0	0	0	.200	.286	0
Galarraga, Joel	.235	5	17	2	4	0	0	0	0	0	0	0	1	0	3	0	0	0	.235	.278	0
Green, Grant	.318	131	548	107	174	39	6	20	87	3	10	7	38	2	117	9	5	14	.520	.363	37
Horton, Josh	.467	8	30	5	14	5	1	2	6	0	0	0	1	0	5	0	1	0	.900	.484	0
Jackson, Conor	.286	2	7	1	2	1	0	0	2	0	1	0	0	0	1	0	0	0	.429	.250	0
Johnson, Todd	.205	82	307	39	63	13	3	6	38	0	3	2	25	1	66	6	5	9	.326	.267	1
Ka'aihue, Kala	.167	23	66	11	11	4	0	3	12	0	1	2	20	1	19	2	0	2	.364	.371	1
Keough, Shane	.223	67	251	31	56	12	2	2	27	2	2	4	21	0	78	8	7	3	.311	.291	5
Ladendorf, Tyler	.274	126	478	60	131	30	4	5	41	5	3	3	35	0	110	20	4	12	.385	.326	20
Lopez, Diomendes	.667	1	3	0	2	0	0	0	0	0	0	0	1	0	1	0	0	0	.667	.750	1
Mitchell, Jermaine	.309	78	304	68	94	21	7	10	32	1	0	3	51	0	86	21	9	1	.523	.413	6
Napoleon, Dusty	.143	11	28	3	4	0	0	0	1	0	0	1	12	0	9	0	0	3	.143	.415	1
Ortiz, Ryan	.277	58	188	35	52	12	1	8	35	1	1	1	36	0	47	1	0	3	.479	.394	8
Paramore, Petey	.255	46	149	18	38	7	0	3	23	0	1	0	34	1	37	0	1	2	.362	.391	2
Parker, Stephen	.296	139	524	102	155	38	5	21	98	0	12	7	84	2	105	3	1	13	.508	.392	33
Pinckney, Brandon	.320	24	75	8	24	6	1	1	9	3	2	0	11	0	12	0	0	0	.467	.398	2
Richard, Michael	.214	33	98	13	21	3	0	0	5	1	1	2	11	0	21	2	5	4	.245	.304	6
Soto, Ramon	.231	4	13	1	3	1	0	0	1	0	0	1	0	0	5	0	1	0	.308	.286	2
Spina, Michael	.253	135	514	74	130	27	1	23	88	0	3	13	64	1	142	1	0	11	.444	.348	17
Thomas, David	.233	65	223	40	52	14	4	2	30	5	1	10	22	0	41	6	5	3	.359	.328	3
Walton, Kent	.257	41	140	18	36	7	0	3	17	1	1	0	14	0	35	4	1	3	.371	.323	0
Whitney, Matthew	.279	12	43	6	12	2	1	3	7	0	0	2	5	0	7	0	0	2	.581	.380	3
Team Total	.269	140	4788	755	1286	277	38	143	701	23	55	65	563	9	1109	86	48	113	.432	.350	185

PITCHERS	W	L	ERA	G	GS	CGS	НО	SV	SVO	IP	Н	R	ER	HR	НВ		IBB		WP	BK	AVG
Barham, Trey	3	2	2.77	59	0	0	0	1	6	68.1	67	30	21	5	3	19	2	56	2	0	.257
Blackley, Travis	0	0	1.80	2	2	0	0	0	0	5.0	3	1	1	0	0	0	0	2	2	0	.167
Braden, Dallas	0	0	6.75	1	1	0	0	0	0	4.0	7	3	3	2	0	1	0	4	0	0	.333
Carignan, Andrew	3	3	6.27	30	0	0	0	0	2	33.0	28	31	23	2	5	34	0	44	7	0	.228
Deal, Scott	3	4	3.15	39	1	0	0	1	2	68.2	61	29	24	6	9	23	2	44	7	2	.237
De Los Santos, Fautir	10 no	0	2.30	12	0	0	0	1	1	15.2	13	4	4	0	0	3	0	22	0	0	.224
Hart, Mike	2	0	2.77	9	0	0	0	1	1	13.0	12	7	4	0	2	7	0	12	1	0	.240
Haviland, Shawn	9	6	3.65	27	27	0	0	0	0	150.1	156	77	61	15	17	40	0	166	12	1	.266
Hodsdon, Scott	2	3	6.18	45	0	0	0	4	5	71.1	88	68	49	3	5	33	2	54	5	1	.300
Hornbeck, Ben	7	3	4.44	18	18	0	0	0	0	93.1	113	62	46	18	7	41	0	112	16	1	.300
Hunter, Brett	2	1	6.51	25	0	0	0	0	1	27.2	32	21	20	4	0	25	1	44	5	1	.294
Huttenlocker, Anthony	1	0	5.79	6	0	0	0	1	3	9.1	12	8	6	1	1	1	0	8	0	1	.300
Krol, lan	1	0	3.66	4	4	0	0	0	0	19.2	18	9	8	3	1	9	0	20	0	0	.247
Madsen, Michael	1	4	5.00	6	6	0	0	0	0	27.0	30	19	15	2	3	8	0	32	2	0	.275
Marks, Justin	3	1	4.58	5	4	0	0	0	0	19.2	17	13	10	4	1	8	0	17	3	0	.239
McDaniel, Dan	0	0	10.38	4	0	0	0	0	0	4.1	4	5	5	1	0	6	0	6	0	0	.235
Murray, Justin	10	4	3.67	26	18	1	0	1	2	117.2	133	59	48	11	1	54	1	83	9	0	.284
Oseguera, Paul	2	4	6.16	7	7	0	0	0	0	38.0	49	29	26	2	6	16	0	37	0	0	.316
Pina, Jose	2	4	6.66	31	1	0	0	1	3	48.2	57	39	36	11	6	19	0	45	7	0	.298
Pinckney, Brandon	0	0	7.71	3	0	0	0	0	0	2.1	3	2	2	1	0	0	0	0	0	0	.375
Ramirez, Anvioris	0	6	7.94	8	8	0	0	0	0	39.2	54	35	35	6	2	14	1	17	1	0	.329
Sattler, Daniel	0	1	2.35	8	0	0	0	2	3	7.2	5	2	2	0	1	3	0	8	0	0	.192
Sewell, Lance	7	0	1.76	33	0	0	0	0	0	46.0	30	12	9	5	2	11	0	41	4	0	.181
Smalley, Kenny	3	6	6.46	18	12	0	0	0	0	76.2	85	57	55	13	0	41	0	64	7	0	.282
Smith, Murphy	3	5	6.19	10	9	0	0	0	0	48.0	72	38	33	4	3	12	1	34	6	0	.350
Smyth, Paul	3	6	3.01	58	0	0	0	28	38	77.2	68	35	26	4	4	21	4	94	6	0	.231
Thomas, Daniel	0	0	8.71	9	0	0	0	1	2	10.1	7	11	10	0	2	13	1	13	3	0	.189
Thomson, Matthew	1	0	0.00	1	1	0	0	0	0	5.0	2	0	0	0	0	2	0	10	0	0	.125
Tomko, Brett	0	1	7.52	6	6	0	0	0	0	26.1	37	22	22	11	3	7	0	22	3	0	.322
Williamson, Fabian	5	2	4.57	13	13	0	0	0	0	63.0	67	35	32	6	4	45	0	49	5	0	.288
Wuertz, Michael	0	0	0.00	2	2	0	0	0	0	3.0	3	0	0	0	0	0	0	3	0	0	.250
Team Total	74	66	4.60	140	140	1	2	42	69	1240.1	1333	763	634	140	88	516	15	1163	113	7	.274

2011 STOCKTON SCHEDULE

APRIL
7-10 at Modesto
11-13 at Visalia
14-16
17-20 Visalia
21-23at Lancaster
24 Off Day
25-28 Lake Elsinore
29-30Bakersfield
MAY
1 Bakersfield
2-5 at Inland Empire
6-8 at Lake Elsinore
9 Off Day
10-13 Modesto
14-16 at San Jose

17-20 at Bakersfield
21-23 San Jose
24 Off Day
25-28 at Visalia
29-31 at San Jose
JUNE
1-4Bakersfield
5-7 San Jose
8 Off Day
9-12 at Bakersfield
13-15 High Desert
16-19 . Rancho Cucamonga
10-13 . Italicilo cucamonga
20-22 All Star Break
•
20-22 All Star Break

JULY
1-3 San Jose
4-6 at High Desert
7-10 Modesto
11 Off Day
12-15 at Bakersfield
16-18 Visalia
19 Off Day
20-22 at Modesto
23-25Bakersfield
26 Off Day
27-30 at Visalia
31 at Modesto
AUGUST
1-2 at Modesto
3-6 Visalia

7-9 Rancho Cucamonga
10 Off Day
11-14 at High Desert
15-17at Rancho Cucamonga
18-21Lancaster
22 Off Day
23-25 at San Jose
26-29 Inland Empire
30-31 Modesto
SEPTEMBER
1 Modesto
2-5 at Inland Empire

ORGANIZATIONAL PLAYER AND PITCHER OF THE YEAR

1995	Steve Cox, Derek Manning	2003	Graham Koonce, Rich Harden
1996	D.T. Cromer, Willie Adams	2004	Dan Johnson, Jairo Garcia
1997	Ben Grieve, Brad Rigby	2005	Andre Ethier, Dallas Braden
1998	Eric Chavez, Jay Witasick	2006	Jeff Baisley, Jason Windsor
1999	Adam Piatt, Tim Hudson	2007	Daric Barton, Trevor Cahill
2000	Jose Ortiz, Barry Zito	2008	Chris Carter, Trevor Cahill
2001	Esteban German, Mario Ramos	2009	Chris Carter, Pedro Figueroa
2002	Graham Koongo Digh Hardon	2010	Grant Green, Jan Krol

BURLINGTON BEES

AARON NIECKULA

Manager

Aaron Nieckula enters his first season as Burlington manager after leading Kane County (2010) and Stockton (2009) the previous two seasons. He also managed Kane County during the 2006-08 seasons, leading the team to the Midwest League championship series in his first year at the helm. Nieckula served as hitting coach for Kane County during the 2004-05 seasons.



Nieckula was taken by the A's in the 22nd round of the 1998 June draft. He spent five years as a catcher in the Oakland (1998-2001) and San Francisco (2002) minor league systems. His best season came in 2000, where he hit .262 with 34 RBI between Single-A Visalia and Single-A Modesto.

Nieckula resides in Aurora, Ill. with his wife, Renee.

MANAGERIAL RECORD

Year	Team	League	Record	Finish
2006	Kane County (A)	Midwest League	79-60	2nd/T2nd
2007	Kane County (A)	Midwest League	63-76	7th/4th
2008	Kane County (A)	Midwest League	72-66	2nd/6th
2009	Stockton (A)	California League	61-79	5th/5th
2010	Kane County (A)	Midwest League	71-67	6th/2nd
Totals		-	346-348	

2006 Playoffs: Defeated Quad Cities 2-1 in the first round playoff series; defeated Beloit 2-0 in second round playoff series; was defeated by West Michigan 3-1 in the Midwest League Championship Series

2007 Playoffs: Was defeated by Burlington 2-1 in the first round of the Midwest League Playoffs

2010 Playoffs: Defeated Quad Cities 2-1 in the first round of the playoffs; defeated by Clinton 2-1 in the championship series

JIMMY ESCALANTE

Pitching Coach

Jimmy Escalante begins his first season as Burlington pitching coach after previously holding the same position for two years apiece with Kane County (2009-10) and the Arizona A's (2007-08).



Escalante, who was selected by Baltimore in the 1996 draft, spent three years in the Orioles farm system (1997-99) and the 2000 campaign in the Angels chain after being acquired in the Rule 5 minor league draft in 1999. In addition, he pitched two years in the independent leagues, spending the 2002 season with the Sonoma County Crushers and 2005 with the

Escalante resides in Woodside, Calif. with his wife, Michele, during the offseason.

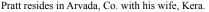
HAAS PRATT

Fargo-Moorhead RedHawks.

Hitting Coach

Haas Pratt enters his first season as hitting coach at Burlington after spending the last three years in the same capacity with Kane County.

Pratt spent four years as an infielder in the A's minor league system, playing with Rookie League Arizona (2004), Single-A Vancouver (2005), Single-A Stockton and Triple-A Sacramento (2006) and Single-A Kane County (2007). He was selected in the 30th round of the June 2004 draft out of Arkansas.





2010 KANE COUNTY SEASON SUMMARY

League: Midwest League (16 teams).

Team Record: Finished 32-37 (6^{th} /-11.5) in the first half...39-30 (2^{nd} /-4.0) in the second half...71-67 (6^{th} /-12.0) overall in the Western Division.

Playoffs: Defeated Quad Cities 2-1 in the first round of the playoffs...were eliminated by Clinton 2-1 in the West Division Championship Series...Rashun Dixon hit .409 (9 for 22) with four runs, two doubles, two home runs, eight RBI a .458 on-base percentage and slugged .773 in six playoff games... Myrio Richard was 6 for 16 (.375) with two doubles, two RBI, three walks and a .974 OPS in five games...Michael Choice batted .333 (4 for 12) with three runs, two home runs, four RBI and a .833 slugging percentage...Aaron Larsen did not allow a run in two postseason appearances (1.2 ip)...Murphy Smith had a 2.25 ERA in two starts (12.0 ip, 9 h, 4 r, 3 er, 3 bb, 12 so).

Individual Honors: Connor Hoehn and Max Stassi were named ML Mid-Season All-Stars...Ian Krol was named a Mid-Season and Post-Season All-Star.

Team League Rankings: Led the league in walks (612) and were third in on-base percentage (.347)...were tied for second in WHIP (1.29), were fourth in strikeouts recorded (1,161) and fifth in ERA (3.89).

Individual League Rankings: Conner Crumbliss finished first in walks (126) and runs scored (95) and was second in on-base percentage (.421)...Krol ranked first in ERA (2.65) and WHIP (0.99) and was fourth in opponents batting average (.223)...Dan Straily was second in strikeouts (149), tied for second in games started (28) and tied for fourth in innings pitched (148.0).

2010 KANE COUNTY FINAL STATISTICS

BATTERS	ΑV	3	G	AB	R	Н	2B	3B	HR	RBI	SH	SF	HP	ВВ	IBB	SO	SB	CS	DP	SLG	OBP	Е
Affinito, Chris	.16	7	32	108	11	18	4	0	3	14	1	2	1	12	0	51	0	0	1	.287	.252	5
Aliotti, Anthony	.27	8	133	478	75	133	29	2	5	77	3	7	7	92	1	132	14	4	9	.379	.397	11
Christian, Jason	.27	7	58	213	31	59	13	2	4	32	1	3	1	17	3	56	11	2	2	.413	.329	8
Crisotomo, Jose	.26	0	49	173	23	45	4	2	0	25	9	0	0	10	0	17	6	4	2	.306	.301	2
Crumbliss, Conner	.27	1 .	134	491	95	133	30	2	5	56	5	6	6	126	0	92	24	8	6	.371	.421	11
Dixon, Rashun	.27	5	119	444	69	122	18	3	8	54	0	2	11	58	0	135	9	7	6	.383	.371	4
Gil, Leonardo	.25	2	117	437	63	110	26	6	13	72	2	10	6	26	0	107	4	2	14	.428	.296	17
Gilmartin, Michael	.24	5	119	421	41	103	30	4	5	53	7	4	7	46	0	118	15	5	8	.371	.326	26
Hernandez, Franklin	.19	3	33	109	9	21	5	0	1	13	1	0	1	5	0	26	1	1	4	.266	.235	6
House, Tyreace	.24	5	121	424	83	104	10	3	1	32	7	4	12	96	0	88	37	13	9	.290	.396	8
LeVier, Mitch	.31	3	25	96	17	30	6	1	3	21	0	0	0	9	0	23	1	0	0	.490	.371	3
Levia, Nino	.22	4	37	125	13	28	2	0	0	11	2	0	0	8	0	38	4	2	3	.240	.271	2
Napoleon, Dusty	.40	0	2	5	0	2	1	0	0	0	0	0	0	4	0	2	0	0	1	.600	.667	0
Nunez, Juan	.17	1	44	152	12	26	4	0	1	16	2	1	1	6	0	51	0	1	1	.217	.206	10
Richard, Myrio	.28	1	98	359	48	101	27	2	2	34	2	1	6	38	0	58	11	7	7	.384	.359	6
Stassi, Max	.22		110	411	54	94	21	1	13	51	1	3	5	45	1	141	3	3	12	.380		14
Walton, Kent	.27		52	204	25	55	18	2	2	32	0	3	6	14	0	49	4	2	6	.407		2
Team Total	.25					1184		30		593	43	46		612		1184	144	61	91		.347	
PITCHERS	W	L	ERA	G	GS	CGS	SHO	S۷	svo		ΙP	Н	R	ER	HR	ΗВ	BB	IBB	SO	WP	BK A	WG
Christensen, Kyle	0	2	6.92	2 5	2	0	0	0	0	13	3.0	13	10	10	0	3	6	0	4	1	0.	265
Doolittle, Ryan	0	0	4.07	18	0	0	0	2	4	24	1.1	34	11	11	3	2	1	1	19	1	0.	330
Garcia, Hector	0	1	4.34	12	0	0	0	0	1	18	3.2	17	13	9	1	2	15	0	18	6	1.	233
Gil, Leonardo	0	1	13.50) 1	0	0	0	0	0	().2	0	1	1	0	0	4	0	1	0	0.	000
Gilliam, Robert	7	6	3.89	24	18	0	0	0	0	111	.0	105	53	48	7	7	35	0	101	10	2 .	253
Guzman, Jose	4	2	3.40	45	0	0	0	18	20	50).1	46	23	19	3	2	15	0	49	6	1.	241
Hoehn, Connor	7	4	3.80	44	0	0	0	1	3	87	7.2	69	40	37	6	7	39	1	101	9	0 .	216
Huttenlocker, Anthony	1	2	3.02	28	0	0	0	1	1	44	.2	39	15	15	1	1	13	0	46	1	1.	238
Joseph, Jonathan	2	5	3.33	14	9	0	0	0	0	54	1.0	49	27	20	2	4	26	1	55	10	2 .	241
Krol, lan	9	4	2.65	24	23	0	0	0	0	118	3.2	98	42	35	5	7	19	1	91	2	3 .	223
Lansford, Josh	1	2	4.11	40	0	0	0	1	3	50).1	53	29	23	5	3	16	0	58	5	2 .	268
Larsen, Aaron	0	1	7.94	2	2	0	0	0	0	5	5.2	10	10	5	3	0	3	0	5	0	0 .	357
Macias, Jose	0	1	6.43	3 2	2	0	0	0	0	7	.0	10	5	5	0	0	3	0	4	0	0 .	345
Marks, Justin	3	12	4.92	20	20	0	0	0	0	109	9.2	109	66	60	11	9	41	0	119	7	0 .	261
Mederos, Chris	7	5	3.01	15	13	0	0	0	0	71	.2	60	32	24	4	2	22	0	57	5	0 .:	224
Nunez, Juan	0	0	0.00) 1	0	0	0	0	0	C).1	0	0	0	0	0	1	0	0	0	0 .	000
Peterson, Max	4	5	3.76	34	0	0	0	2	5	52	2.2	40	23	22	4	2	30	1	70	9	0 .:	214
Pina, Jose	2	1	3.74	13	0	0	0	1	1	21	.2	27	15	9	3	3	6	0	29	2	0 .	307
Quigley, Ryan	0	0	6.62	11	0	0	0	0	2	17	.2	22	16	13	3	0	10	0	17	6	1.	310
Ramirez, Anvioris	0	1	5.89		2	0	0	1	1	18		23	14	12	1	0	7	0	10	0		315
Schultz, Bo	6	1	2.87		0	0	0	0	1	75		57	31	24	2	10	34	3	65	3		208
Smalley, Kenny	0	2	5.88		3	0	0	0	0	26		27	17	17	3	0	15	0	23	0		273
Smith, Murphy					-	0	0	0	0	96		91	50	39	1	8	25	1	70	1		251
Straily, Daniel	Ö	- 2	3.04	- 17	ın	υ	U	U	()	- 9r). I	91	OU.									
otraliv, Darrier	8 10	2 7	3.64 4.32		16 28	0	0	0	0	148		138	75	71	13	7	61	3	149	10		254

2011 BURLINGTON BEES SCHEDULE

APRIL	20-23 at Wisconsin	27-29 Kane County	AUGUST
7-10 at Clinton	24-26 at Beloit	30 Peoria	1 at Wisconsin
11-14 Peoria	27-30 Quad Cities		2-5 at Peoria
15-17 at Quad Cities	31 at Great Lakes	JULY	6-9 Clinton
18-20 at Kane County		1-2 Peoria	10-12 at Quad Cities
21-23 Wisconsin	JUNE	3-5 at Cedar Rapids	13-15 at Beloit
24 Off Day	1-2 at Great Lakes	6-8 Quad Cities	16 Off Day
25-27 at Beloit	3-5 at Lansing	9-11 at Kane County	17-19 Cedar Rapids
28-30 Kane County	6 Off Day	12 Off Day	20-23 Wisconsin
•	7-9 South Bend	13-15 Fort Wayne	24-26 at Beloit
MAY	10-12 West Michigan	16-18 Lake County	27-30 at Quad Cities
1-3 Peoria	13 Off Cay	19 Off Day	31 Wisconsin
4-6 at Cedar Rapids	14-16 Kane County	20-22 Bowling Green	
7-9 at Clinton	17-19 Beloit	23-25 at Dayton	SEPTEMBER
10-12 at Peoria	20 Off Day	26 Off Day	1-2 Wisconsin
13-15 Cedar Rapids	21 All Star Break	27-29 Beloit	3-5 Cedar Rapids
16 Off Day	22 Off Day	30-31 at Wisconsin	·
17-19 Clinton	23 Off Day		
	24-26 at Clinton		

VERMONT LAKE MONSTERS

RICK MAGNANTE

Manager

Rick Magnante enters his first season as manager at Vermont after spending the past five seasons at the helm with Vancouver. He has managed in the minor leagues for a total of eight years, and also managed the South African national team in the inaugural World Baseball Classic in 2006.

As

In addition, Magnante has also served as an area scout for the A's since 1996.

He is credited with signing Barry Zito and Bobby Crosby, among other players. He was the recipient of the Southern California Scouts Association Scout of the Year Award and the A's Dick Bogard Memorial Award in 2001 and 2003, respectively.

Magnante, who began his career in professional baseball with the Cleveland Indians in 1969, has also held managerial positions in the Detroit Tigers minor league system (1987-89) as well as with the Novara Serie A team of the Italian Professional League (1990).

Magnante resides in Van Nuys, Calif. He has two sons, Bobby and Daniel.

MANAGERIAL RECORD

Year	Team	League	Record	Finish
1987	Bristol (Rookie)	Appalachian League	20-49	8th
1988	Bristol (Rookie)	Appalachian League	46-27	2nd
1989	Niagara Falls Rapids (Short A)	New York-Penn League	43-33	5th
2006	Vancouver (Short A)	Northwest League	39-37	3rd
2007	Vancouver (Short A)	Northwest League	37-38	2nd
2008	Vancouver (Short A)	Northwest League	34-42	3rd
2009	Vancouver (Short A)	Northwest League	36-40	3rd
2010	Vancouver (Short A)	Northwest League	42-34	2nd
Totals	·	-	207-300	

1988 Playoffs: Defeated by Kingsport in championship game 2010 Playoffs: Defeated by Everett in the semifinals

JOHN WASDIN

Pitching Coach

John Wasdin begins his first season as pitching coach at Vermont, his first career coaching assignment.

Wasdin, a former A's first round draft choice (25th pick overall) in the 1993 draft, played 12 seasons in the Major Leagues with Oakland (1995-96), Boston (1997-2000), Colorado (2000-01), Baltimore (2001), Toronto (2003), Texas (2004-



06) and Pittsburgh (2007). His best season came in 1999, when he went 8-3 with a 4.12 ERA in 45 games for the Red Sox. Wasdin also spent the 2008 season in the minor leagues, and pitched in Japan in both 2002 and 2009.

CASEY MYERS

Hitting Coach

Casey Myers enters his first season as hitting coach with Vermont after serving in the same role in Vancouver the past two years. He began his coaching career as a player-coach with Midland in 2008. Selected by the A's in the ninth round of the 2001 June draft, he compiled a .291 career batting average over eight seasons in the A's minor league system.



Myers makes his offseason home in Phoenix, Ariz.

2010 VANCOUVER SEASON SUMMARY

League: Northwest League (8 teams).

Team Record: Finished 17-21 (4^{th} /-10.0) in the first half...25-13 (1^{st} /--) in the second half...42-34 (2^{th} /-7.0) overall in the Western Division.

Playoffs: Were defeated by Everett 2-0 in the semifinals...Ryan Pineda batted .500 (4 for 8) with three runs, two doubles, a home run, two RBI, two walks and a 1.725 OPS in two playoff games...Jeff Bercume was 3 for 8 (.375) with a walk...Michael Choice hit .333 (3 for 9) with a walk...Jacob Brown pitched three scoreless innings in relief (2 h, 0 bb, 3 so).

Individual Honors: A.J. Griffin was named a NL Post-Season All-Star...A.J. Kirby-Jones was also named a Post-Season All-Star and was Player of the Week for the periods ending Aug. 2 and Sept. 6... Matt Thomson was named the Pitcher of the Week for the periods ending July 19, Aug. 9 and Aug. 30.

Team League Rankings: Were fourth in walks (273) and on-base percentage (.330) and were fifth in RBI (285)...were second in ERA (3.27) and saves (24), tied for third in shutouts (4) and fourth in wins (42) and WHIP (1.31).

Individual League Rankings: Griffin was first in saves (15) and tied for third in games finished (18)...Kirby-Jones finished first in walks (61), second in on-base percentage (.417) and was tied for second in home runs (14)...Nathan Long finished first in innings pitched (87.0), tied for first in wins (8) and eighth in ERA (3.10).

OAKLAND'S 20-GAME WINNING STREAK

During the 2002 season, the Oakland Athletics set an American League record by winning 20 consecutive games from August 13 to September 4. It was the third longest winning streak in the Major Leagues since 1900 and was the longest in 67 years. The streak broke the previous American League record of 19 set by the 1906 Chicago White Sox (Aug. 2 to 23) and matched by the 1947 New York Yankees (June 29 to July 17). The streak also bettered the previous Athletics franchise record of 17 set in 1931 (May 5 to 25) as well as the previous Oakland record of 14 set in 1988 (April 23 to May 9). The A's outscored the opposition 141-65 during the streak and trailed in just 10 of the 180 innings. Here's a game-by-game look at Oakland's American League-record 20-game winning streak.

Date	Opponent	Score	Date	Opponent	Score
Aug. 13	Toronto	5-4	Aug. 24	at Detroit	12-3
Aug. 14	Toronto	4-2	Aug. 25	at Detroit	10-7
Aug. 16	Chicago	1-0	Aug. 26	at Kansas City	6-3
Aug. 17	Chicago	9-2	Aug. 27	at Kansas City	6-4
Aug. 18	Chicago	7-4	Aug. 28	at Kansas City	7-1
Aug. 19	at Cleveland	8-1	Aug. 30	Minnesota	4-2
Aug. 20	at Cleveland	6-3	Aug. 31	Minnesota	6-3
Aug. 21	at Cleveland	6-0	Sept. 1	Minnesota	7-5
Aug. 22	at Cleveland	9-3	Sept. 2	Kansas City	7-6
Aug. 23	at Detroit	9-1	Sept. 4	Kansas City	12-11

2010 VANCOUVER FINAL STATISTICS

BATTERS	AVG	G	AB	R	Н	2B	3B	HR	RBI	SH	SF	ΗР	ВВ	IBB	SO	SB	CS	DP	SLG	ОВР	Ε
Affinito, Chris	.320	16	50	5	16	3	0	1	7	0	1	3	15	0	17	0	0	0	.440	.493	1
Bercume, Jeff	.280	65	254	31	71	10	3	0	24	7	3	5	22	0	38	10	4	3	.343	.345	1
Castillo, Gernaldo	.125	18	48	3	6	1	0	0	2	2	0	0	7	0	10	1	0	2	.146	.236	10
Choice, Michael	.284	27	102	20	29	10	2	7	26	0	1	3	15	1	43	6	1	1	.627	.388	2
Crisotomo, Jose	.267	13	45	4	12	0	0	0	4	1	0	0	1	1	9	1	2	2	.267	.283	0
Fabiaschi, Michael	.234	31	94	13	22	6	1	0	4	3	0	4	17	0	25	2	2	0	.319	.374	2
Hurley, Zachary	.271	19	59	9	16	4	1	0	5	1	0	0	2	0	12	0	0	3	.373	.295	1
Kirby-Jones, A.J.	.259	75	247	41	64	10	0	14	42	0	3	8	61	3	82	1	1	6	.470	.417	12
Kirkland, Wade	.271	68	280	34	76	18	2	0	27	3	3	2	9	0	59	4	2	7	.350	.296	24
Landaeta, Douglas	.293	71	280	28	82	15	1	2	32	2	3	1	18	2	36	5	9	11	.375	.334	3
LeVier, Mitch	.318	5	22	3	7	2	0	1	3	2	0	0	0	0	8	0	0	0	.545	.318	0
Leyja, Nino	.220	43	141	19	31	3	1	1	7	2	3	2	13	0	35	3	2	1	.277	.289	12
Lipkin, Ryan	.272	52	184	21	50	12	0	1	33	3	1	3	13	0	32	1	1	7	.353	.328	5
Luis, Marcos	.205	15	39	1	8	0	0	0	2	1	0	2	0	0	6	0	0	2	.205	.244	3
Nester, John	.182	22	77	7	14	3	0	0	7	3	1	0	8	1	26	0	1	1	.221	.256	1
Petitti, Daniel	.123	26	73	3	9	1	1	0	6	4	1	2	6	0	26	0	0	2	.164	.207	2
Pineda, Ryan	.221	26	95	16	21	9	0	0	8	1	1	0	17	0	20	1	0	0	.316	.336	2
Thompson, Tony	.246	62	236	30	58	11	0	3	21	0	0	3	23	0	43	1	1	7	.331	.321	21
Tripp, Jordan	.125	18	56	9	7	1	0	0	2	2	0	2	7	0	21	0	2	1	.143	.246	1
Wells, Jeremy	.231	6	13	1	3	0	0	0	1	0	0	1	3	0	4	1	0	1	.231	.412	0
Whitaker, John	.232	43	142	19	33	5	0	4	22	3	3	1	16	0	40	6	2	3	.352	.309	1
Team Total	.250	76	2537	317	635	124	12	34	285	40	24	42	273	8	592	43	30	60	.349	.330	117

PITCHERS	W	L	ERA	G	GS	CGS	НО	SV	SVO	IP	Н	R	ER	HR	НВ	ВВ	IBB	SO	WP	BK	AVG
Bowman, Josh	0	2	3.74	14	0	0	0	0	0	21.2	29	16	9	2	2	5	1	23	2	0	.302
Brown, Jacob	2	3	1.82	19	0	0	0	0	3	29.2	24	9	6	0	0	5	0	31	2	0	.218
Chitwood, Logan	1	1	4.66	9	0	0	0	1	2	9.2	12	5	5	1	1	4	0	6	1	0	.308
Christensen, Kyle	0	2	4.32	13	9	0	0	0	0	41.2	39	21	20	3	1	19	0	23	2	0	.250
Doolittle, Ryan	2	0	0.00	6	0	0	0	0	0	16.0	7	3	0	0	0	1	0	18	0	0	.127
Fabiaschi, Michael	0	0	0.00	1	0	0	0	0	0	0.1	0	0	0	0	0	0	0	0	0	0	.000
Frankoff, Seth	3	2	3.30	7	7	0	0	0	0	30.0	31	13	11	0	1	13	0	31	0	1	.263
Griffin, A.J.	1	1	2.95	20	0	0	0	15	16	21.1	14	9	7	0	3	7	1	27	2	0	.184
Hart, Mike	1	1	1.06	13	0	0	0	6	8	17.0	21	4	2	0	0	5	0	27	2	0	.304
Hassebrock, Blake	0	1	5.12	14	0	0	0	0	1	19.1	25	11	11	0	4	8	1	18	3	0	.329
Jimenez, Deyvi	4	4	3.54	12	12	0	0	0	0	61.0	61	28	24	5	2	13	1	48	4	1	.264
Joseph, Jonathan	1	1	2.68	8	8	0	0	0	0	40.1	37	17	12	0	5	14	0	35	3	1	.240
Long, Nathan	8	2	3.10	15	15	0	0	0	0	87.0	95	34	30	4	2	19	2	47	3	1	.284
McDaniel, Dan	1	1	3.64	20	1	0	0	0	1	29.2	22	20	12	1	5	16	0	32	2	0	.208
Quigley, Ryan	3	3	7.39	20	1	0	0	0	1	35.1	56	32	29	1	2	20	1	25	3	0	.361
Ramirez, Anvioris	2	6	3.41	14	14	0	0	0	0	63.1	63	31	24	6	3	17	0	55	3	5	.255
Tenholder, Daniel	4	0	1.86	24	0	0	0	2	5	38.2	26	12	8	0	2	11	3	38	0	0	.188
Thomson, Matthew	3	2	2.15	12	9	0	0	0	0	46.0	35	13	11	0	2	8	0	61	2	1	.202
Thornton, Zachary	2	2	4.39	15	0	0	0	0	1	26.2	33	21	13	2	1	8	1	29	1	0	.314
Tyson, Drew	0	0	1.00	6	0	0	0	0	0	9.0	10	1	1	0	1	4	0	8	1	0	.294
Vidal, Pedro	4	0	2.92	24	0	0	0	0	0	37.0	46	16	12	0	0	10	0	31	3	0	.303
Team Total	42	34	3.27	76	76	0	3	24	38	680.2	686	316	247	25	37	207	11	613	39	10	.261

2011 VERMONT SCHEDULE

JUNE
17-19 at Tri City
20-22 Lowell
23-25 Connecticut
26-28 at Lowell
29-30 at Connecticut
JULY
1 at Connecticut
2-3 Tri City
4-5 at Tri City

6-8 at Brooklyn
9-11 Staten Island
12 Off Day
13-15 at Aberdeen
16-18 Aberdeen
19-20 at Lowell
21-22 Lowell
23-25 Jamestown
26 Off Day
27-29 at Williamsport
30-31 Brooklyn

AUGUST
1 Brooklyn
2-4 State College
5-6 at Tri City
7-8 Tri City
9-11 at Auburn
12-14 at Batavia
15 Off Day
16 All Star Game at Lowell
17-19 Mahoning Valley
20-21 Hudson Valley

23-25	at Hudson Valley
26-27	at Connecticut
28-29	Connecticut
30-31	at Staten Island

SEPTEMBE	R
1	. at Staten Island
2-4	Tri City

ARIZONA A'S

MARCUS JENSEN

Manager

Marcus Jensen begins his third season as manager of the Arizona A's after spending two years as the hitting coach.

Jensen, a former catcher, was drafted by San Francisco in the 33rd round of the 1990 June draft. He spent the first six years of his career playing at various levels in the Giants minor league system before making his Major League debut on April 14,



1996. He compiled a .184 batting average while playing in 145 career games with San Francisco (1996-1997), Detroit (1997), Milwaukee (1998; 2002), St. Louis (1999), Minnesota (2000), Boston (2001) and Texas (2001). He spent the 2003 season with the Yankee's Triple-A affiliate before closing out his career playing for various independent league teams from 2004-2006. In addition, Jensen was a member of the 2000 U.S. Olympic team that defeated Cuba for the gold medal.

Jensen makes his off-season home in Scottsdale, Ariz. with his son, Marcus.

MANAGERIAL RECORD

Year	Team	League	Record	Finish
2009	Arizona (Rookie)	Arizona League	22-34	5th
2010	Arizona (Rookie)	Arizona League	30-26	2nd
Totals			52-60	

ARIEL PRIETO

Pitching Coach

Ariel Prieto enters his third season as pitching coach of the Arizona A's.

A former A's first round draft selection (5th pick overall) in the June 1995 draft, Prieto spent five seasons with Oakland (1995-2000) and one campaign with Tampa Bay (2001). He was the A's Opening Night starter in 1997, recording a career-high 22 starts and team-best six wins that season. The right-handed pitcher spent stints



on the disabled list each season before undergoing multiple surgeries in 1998 and missing all of the 1999 season due to injury. He compiled a 15-24 record and 4.85 ERA in 70 career appearances, 60 starts. From 2003-05, Prieto played in the minor leagues. He was with a winter league team in Mexico in 2006.

Prieto is a graduate of Fajardo University in the Isle of Pines, Cuba. He was a member of the Cuban National team from 1990-94, where he set the national team record for strikeouts in one game when he fanned 20 at Nicaragua in 1990.

A native of Havana, Cuba, Prieto makes his offseason home in Miami, Fla. with his wife, Janet, and daughters, Ariel and Melanea.

JUAN DILONE

Hitting Coach

Juan Dilone is in his second stint (third season) as hitting coach for the Arizona A's. He also held the position in 2004 before spending four seasons as coordinator of Dominican instruction. He previously served as hitting coach at Visalia (2002) and Vancouver (2003).



Dilone signed a free agent contract with Oakland in 1990 and spent six seasons (1991-94; 96-97) in the A's farm system. A former infielder, Dilone spent his final two seasons at Single-A Modesto, where he batted a career-best .265 with 14 home runs in 1996.

A native of Santo Domingo, Dominican Republic, Dilone makes his offseason home in Higuey, Dominican Republic.

2010 ARIZONA A'S SEASON SUMMARY

League: Arizona League (12 teams).

Team Record: Finished 30-26 (2nd/-5.0) overall in the Eastern Division.

Playoffs: Did not qualify for the postseason.

Individual Honors: Royce Consigli and Omar Duran were both named AL Post-Season All-Stars.

Team League Rankings: Finished fifth in doubles (100) and walks (177)...were first in WHIP (1.23), second in ERA (3.49) and third in strikeouts (533).

Individual League Rankings: Consigli finished third in hitting (.340) and was tied for fourth in onbase percentage (.406)...Duran finished fourth among relievers in SO/9 IP (12.96)...Argenis Paez was tied for second in wins (6), third in innings pitched (65.2) and seventh in ERA (3.15).

2010 ARIZONA A'S FINAL STATISTICS

BATTERS	AVG	G	AB	R	Н	2B	3B	HR	RBI	SH	SF	HP	ВВ	IBB	SO	SB	CS	DP	SLG	OBP	Е
Affinito, Chris	.286	9	28	9	8	1	0	3	10	0	0	0	10	0	12	0	0	2	.643	.474	0
Brazoban, Yeudy	.204	28	98	8	20	6	1	2	9	0	1	0	4	1	25	4	0	4	.347		3
Buck, Travis	.188	6	16	3	3	1	0	0	4	0	0	0	5	0	4	0	0	0	.250	.381	0
Cabrera, Yordy	.188	5	16	3	3	1	0	0	0	0	0	0	4	0	5	0	0	0	.250	.350	0
Carter, Yusuf	.333	3	9	1	3	1	0	0	4	0	1	0	1	0	1	0	0	0		.364	0
Chavez, Eric	.333	1	3	0	1	0	0	0	0	0	0	0	0	0	1	0	0	0	.333	.333	
Choice, Michael	.000	3	7	1	0	0	0	0	0	0	0	0	2	0	2	0	0	0	.000	.222	0
Christian, Jason	.167	3	12	2	2	0	0	0	0	0	0	0	2	0	5	2	0	0	.167		1
Clime, Neudy	.278	35	133	22	37	6	2	1	19	2	0	1	9	0	33	9	1	0	.376	.329	14
Consigli, Royce	.340	41	156	25	53	12	4	1	31	0	4	0	20	0	33	4	3	2	.487		3
Galarraga, Joel	.197	19	61	8	12	2	0	0	5	0	1	1	7	0	18	3	0	0	.230	.286	2
Garcia, Elvis	.197	45	132	21	26	3	2	1	9	4	2	3	12	0	28	4	3	3	.273	.275	0
Jackson, Conor	.000	3	7	0	0	0	0	0	1	0	1	0	0	0	2	0	0	0	.000	.000	0
LeVier, Mitch	.200	10	35	6	7	3	1	0	4	0	0	0	3	0	11	0	0	0	.343	.263	0
Lewis, Chad	.231	4	13	5	3	0	0	0	3	0	0	0	3	0	5	0	0	2	.231	.375	3
Lopez, Diomendes	.266	36	109	11	29	11	0	1	12	1	0	4	12	0	39	0	1	2	.394	.360	3
Marte, Miguel	.230	52	204	21	47	9	0	4	27	1	1	6	4	0	73	1	0	6	.333	.265	8
Martinez, Hiram	.188	26	64	6	12	2	0	0	4	1	0	0	8	0	17	1	0	1	.219	.278	14
Pan, Zhi Fang	.331	43	157	31	52	9	4	0	11	1	0	1	13	2	24	3	4	2	.439	.386	16
Peralta, Jensi	.223	32	103	11	23	5	1	0	8	0	0	0	4	0	38	0	1	3	.291	.252	15
Pineda, Ryan	.143	4	14	2	2	0	0	0	0	0	0	1	3	0	6	0	0	1	.143	.333	3
Ramsey, Rashad	.152	25	66	11	10	0	1	0	4	0	1	0	4	0	20	6	0	0	.182	.197	1
Rojas, Kelvin	.216	16	51	5	11	2	0	0	8	1	0	0	6	0	11	1	0	1	.255	.298	0
Santana, Jonatan	.228	45	149	18	34	7	1	0	17	3	1	4	11	0	40	2	0	6	.289	.297	5
Shaw, Anthione	.167	25	48	6	8	1	1	0	4	0	0	0	9	0	21	3	0	0	.229	.298	1
Shipman, Aaron	.118	4	17	2	2	0	0	0	2	0	0	0	0	0	6	3	0	0	.118	.118	0
Soto, Ramon	.275	28	102	13	28	7	1	2	14	3	0	3	7	0	27	1	0	0	.422	.339	2
Thomas, David	.357	3	14	4	5	0	0	1	4	0	0	0	1	0	7	1	0	0	.571	.400	0
Tripp, Jordan	.261	13	46	8	12	3	1	1	7	0	0	2	4	0	16	0	0	0	.435	.346	0
Weeks, Jemile	.306	10	36	9	11	2	1	0	1	0	0	1	7	0	4	5	1	1	.417	.432	1
Whitaker, John	.333	10	39	4	13	6	0	0	4	0	0	0	2	0	7	1	0	0	.487	.366	0
Team Total	.245	56	1945	276	477	100	21	17	226	17	13	27	177	3	541	54	14	36	.344	.315	100

FRANCHISE MONTHLY BESTS											
Wins 26 July, 1931 25 July, 1928 24 August, 2002 24 July, 1929 23 August, 1971 23 May, 1931 23 July, 1930 23 August, 1914	Losses 28 July, 1916 27 September, 1940 27 September, 1915 26 August, 1960 26 August, 1945 26 August, 1943 25 July, 1936 25 August, 1938	Highest Winning Pct. 857 (24-4) August, 2002 857 (18-3) April, 1981 852 (23-4) May, 1931 821 (23-5) August, 1914 815 (22-5) May, 1929 810 (17-4) Sept., 2001 800 (20-5) May, 1910 788 (26-7) July, 1931	Lowest Winning Pct. .067 (2-28) July, 1916 .077 (1-12) April, 1951 .103 (3-26) August, 1943 .130 (3-20) July, 1938 .136 (3-19) June, 1916 .143 (4-24) June, 1920 .156 (5-27) Sept., 1915 .167 (4-20) August, 1915								
22 five times	24 June, 1979 24 June, 1920	.778 (21-6) Sept., 1911 .778 (21-6) August, 2006	.167 (2-10) April, 1966 .167 (2-10) April, 1935								

PITCHERS	W	L	ERA	G	GS	CGS	НО	SV	svo	IP	Н	R	ER	HR	НВ	ВВ	IBB	SO	WP	BK	AVG
Adames, Joselito	2	4	5.26	15	11	0	0	0	0	53.0	56	37	31	0	3	18	0	59	13	1	.257
Anderson, Brett	0	0	3.00	2	2	0	0	0	0	6.0	11	2	2	0	1	0	0	6	0	0	.458
Avila, Andres	0	2	5.65	12	0	0	0	2	3	14.1	13	12	9	1	2	6	0	16	4	0	.232
Bailey, Andrew	0	0	4.38	7	0	0	0	0	0	12.1	9	11	6	0	3	11	2	11	1	0	.196
Bowman, Josh	0	0	0.00	1	0	0	0	0	0	1.0	0	0	0	0	0	0	0	2	0	0	.000
Chitwood, Logan	0	0	2.84	6	0	0	0	1	1	6.1	3	3	2	0	0	3	0	10	4	0	.136
DiNardo, Lenny	0	0	5.40	2	2	0	0	0	0	3.1	3	2	2	1	0	5	0	2	0	0	.231
Duran, Omar	3	1	2.01	14	2	0	0	0	0	40.1	33	20	9	0	4	17	0	54	10	1	.221
Frankoff, Seth	2	3	2.28	8	4	0	0	0	0	27.2	14	8	7	0	1	14	0	35	6	1	.146
Griffin, A.J.	0	0	0.00	4	0	0	0	0	0	5.0	1	0	0	0	0	0	0	6	0	0	.063
Hassebrock, Blake	0	0	10.80	3	1	0	0	0	0	3.1	6	6	4	0	1	1	0	7	0	1	.353
Hughes, Ryan	2	0	4.73	9	0	0	0	1	1	13.1	13	7	7	0	1	4	0	13	0	0	.265
Jennings, Jason	0	0	1.00	3	3	0	0	0	0	9.0	3	2	1	0	0	3	0	10	0	0	.097
Larsen, Aaron	5	2	2.89	14	4	0	0	0	1	37.1	25	18	12	3	2	10	0	31	6	0	.177
Macias, Jose	3	0	1.29	7	0	0	0	0	0	14.0	9	3	2	1	0	3	1	11	1	0	.188
Mederos, Chris	0	1	13.50	2	1	0	0	0	0	2.2	3	4	4	0	2	0	0	6	2	0	.273
Menna, J.C.	1	2	5.79	13	1	0	0	0	0	23.1	25	24	15	0	5	13	0	15	5	1	.263
Murphy, Sean	3	0	2.57	14	0	0	0	2	3	21.0	15	9	6	0	1	8	1	32	1	0	.190
Mye, Charles	1	4	3.52	16	0	0	0	1	2	23.0	25	12	9	3	0	11	1	23	0	0	.263
Paez, Argenis	6	3	3.15	14	10	0	0	0	0	65.2	69	29	23	3	4	17	0	53	10	0	.268
Skaalen, Chris	0	0	8.68	9	0	0	0	0	0	9.1	20	13	9	0	1	5	0	8	3	0	.417
Thornton, Zachary	0	0	0.00	3	0	0	0	0	0	3.1	2	0	0	0	0	0	0	2	0	0	.182
Tomko, Brett	0	1	6.23	2	2	0	0	0	0	8.2	13	8	6	4	0	0	0	14	1	0	.333
Tyson, Drew	1	0	1.33	13	0	0	0	1	2	27.0	21	4	4	0	1	3	0	41	2	1	.214
Urlaub, Jeff	1	0	2.39	15	0	0	0	2	3	26.1	23	10	7	0	2	3	1	26	2	1	.235
Vail, Tyler	0	2	3.13	13	10	0	0	0	0	31.2	26	14	11	1	6	8	0	29	7	0	.218
Ynoa, Michael	0	1	5.00	3	3	0	0	0	0	9.0	6	5	5	1	1	4	0	11	3	0	.188
Team Total	30	26	3.49	56	56	0	1	10	16	497.1	447	263	193	18	41	167	6	533	81	7	.234

2011 ARIZONA SCHEDULE

2011 ARIZONA SCIILDULL										
JUNE	6 Reds	25 Dodgers	11 at Indians							
20 at Angels	7 at Diamondbacks	26 at Reds	12 at Diamondbacks							
21 Cubs	8 Off Day	27 at Cubs	13 Off Day							
22 Brewers	9 at Mariners	28 Royals	14 at Padres							
23 Off Day	10 at Rangers	29 Off Day	15 Rangers							
24 at Indians	11 Angels	30 at Angels	16 Giants							
25 at Royals	12 Off Day	31 Padres	17 at Cubs							
26 Indians	13 Diamondbacks		18 Off Day							
27 Diamondbacks	14 Off Day	AUGUST	19 Indians							
28 Off Day	15 at Angels	1 at Brewers	20 Angels							
29 at Brewers	16 Cubs	2 Brewers	21 at Diamondbacks							
30 Rangers	17 at Giants	3 Off Day	22 at Dodgers							
	18 Giants	4 at Diamondbacks	23 Off Day							
JULY	19 Off Day	5 Mariners	24 at Giants							
1 Cubs	20 at Dodgers	6 Giants	25 at Angels							
2 Padres	21 at Giants	7 at Rangers	26 Cubs							
3 Off Day	22 Mariners	8 Off Day	27 Diamondbacks							
4 at Royals	23 Angels	9 at Mariners	28 Off Day							
5 Giants	24 Off Day	10 Reds	29 at Giants							

DOMINICAN REPUBLIC A'S

2010 DOMINICAN A'S SEASON SUMMARY

League: Dominican Summer League (34 teams).

Team Record: Finished 32-39 (3rd/-11.0) overall in the Santo Domingo Northern Division.

Playoffs: Did not qualify for the postseason.

Team League Rankings: Were tied for fourth in home runs (22) and were seventh in walks (310)... ranked sixth in saves (20).

Individual League Rankings: Robinson De Los Santos ranked fourth among starting pitchers in opponents batting average (.162).

BATTERS

2010 DOMINICAN A'S FINAL STATISTICS

AVG		U	MD	- n		ZD	JD	пп		OI1	OI.	пг		ьь	30	OD	CO	DΓ	OLO	ODF	
.282		52	170	24	48	15	1	4	23	3	1	4	8	0	30	10	5	9	.453	.328	6
.211		37	95	13	20	6	1	1	10	3	3	5	8	1	36	5	2	1	.326	.297	0
.284		25	67	10	19	3	1	2	11	0	0	0	13	0	10	4	1	0	.448	.400	5
.182		61	181	18	33	4	1	2	17	3	3	4	23	0	47	7	7	5	.249	.284	4
.209		26	67	8	14	4	0	0	7	1	0	3	10	0	12	0	1	2	.269	.338	6
.164		20	55	4	9	1	0	1	3	1	0	1	1	0	9	0	2	1	.236	.193	0
.270		11	37	7	10	2	0	2	12	0	0	3	5	1	10	1	0	1	.486	.400	0
.152		33	79	6	12	1	0	0	3	2	0	3	18	0	22	3	3	0	.165	.330	12
.236		56	157	19	37	9	0	1	14	0	3	8	32	1	36	6	1	1	.312	.385	8
.227		55	172	29	39	12	1	1	16	0	3	3	31	0	40	15	4	7	.326	.349	7
.243		46	103	12	25	2	1	0	8	2	0	3	18	1	18	12	8	0	.282	.371	6
.138		14	29	1	4	0	0	0	0	0	0	1	4	0	10	0	1	1	.138	.265	0
.273		3	11	1	3	0	0	1	2	1	0	0	1	0	0	0	0	0	.545	.333	0
.241		51	158	16	38	7	0	1	16	2	4	4	20	0	23	5	2	7	.304	.333	4
.234		45	137	24	32	3	0	0	5	1	2	9	13	0	25	2	5	1	.255	.335	2
.183		54	142	20	26	8	1	0	11	3	1	5	25	0	51	2	2	3	.254	.324	4
.179		45	156	22	28	2	0	0	10	1	1	1	30	0	30	6	2	3	.192	.314	9
.192		33	73	8	14	1	0	1	6	4	2	0	11	0	20	4	2	1	.247	.291	0
.238		64	210	25	50	8	1	5	36	0	6	3	35	0	63	2	4	3	.357	.346	9
.233		10	30	6	7	0	1	0	2	1	0	2	4	0	7	3	0	0	.300	.361	0
.220		71 2 ⁻	129	274	468	88	9	22	212	28	29	62	310	4	499	87	52	46	.301	.332	101
W																					
	L	ERA	G	GS	CGS	_	_	svo		IP	Н	R	ER	HR	НВ		IBB			BK A	
3	<u>L</u>	3.00	18	6	0	0	0	0	60	0.0	46	25	20	1	10	22	0	32	6	3	227
3 1	4 2	3.00 3.69	18 10	6 6	0	0	0	0	60).0).0	46 39	25 19	20 16	1	10 5	22 6	0	32 28	6 2	3	227 262
3	2	3.00 3.69 0.95	18 10 6	6 6 4	0 0 0	0 0 0	0 0 1	0 0 1	60 39 19).0).0).0	46 39 20	25 19 6	20 16 2	1 0 0	10 5 2	22 6 5	0 0 0	32 28 12	6 2 1	3 .: 0 .: 1 .:	227 262 274
3 1	2 1 3	3.00 3.69 0.95 7.64	18 10 6 17	6 6 4 1	0 0 0	0 0 0	0 0 1 1	0 0 1 3	60 39 19 35).0).0).0 j.1	46 39 20 50	25 19 6 32	20 16 2 30	1 0 0 2	10 5 2 1	22 6 5 21	0 0 0	32 28 12 15	6 2 1 5	3 0 1 0	227 262 274 340
3 1 0 1	2 1 3 2	3.00 3.69 0.95 7.64 7.11	18 10 6 17 7	6 6 4 1 3	0 0 0 0	0 0 0 0	0 0 1 1 0	0 0 1 3 0	60 39 19 35	0.0 0.0 0.0 0.1 0.0	46 39 20 50 17	25 19 6 32 17	20 16 2 30 15	1 0 0 2 1	10 5 2 1 3	22 6 5 21 24	0 0 0 0	32 28 12 15 11	6 2 1 5 4	3 0 1 0	227 262 274 340 250
3 1 0 1	2 1 3	3.00 3.69 0.95 7.64 7.11 4.28	18 10 6 17	6 6 4 1 3 6	0 0 0	0 0 0	0 0 1 1 0 0	0 0 1 3 0	60 39 19 35 19 27	0.0 0.0 0.0 0.1 0.0 7.1	46 39 20 50 17 20	25 19 6 32 17 20	20 16 2 30 15 13	1 0 0 2 1 1	10 5 2 1	22 6 5 21 24 25	0 0 0	32 28 12 15 11 27	6 2 1 5 4 9	3 0 1 0 1	227 262 274 340 250 208
3 1 0 1	2 1 3 2	3.00 3.69 0.95 7.64 7.11	18 10 6 17 7	6 6 4 1 3	0 0 0 0	0 0 0 0	0 0 1 1 0 0	0 0 1 3 0	60 39 19 35 19 27 43	i.0 i.0 i.1 i.0 i.1	46 39 20 50 17	25 19 6 32 17 20 34	20 16 2 30 15 13 29	1 0 0 2 1	10 5 2 1 3	22 6 5 21 24	0 0 0 0	32 28 12 15 11	6 2 1 5 4 9	3 0 1 0 1 0	227 262 274 340 250 208 256
3 1 0 1 1 2 1 0	2 1 3 2 5 0	3.00 3.69 0.95 7.64 7.11 4.28 5.98 40.50	18 10 6 17 7 9 17	6 6 4 1 3 6 6	0 0 0 0 0 0	0 0 0 0 0 0	0 0 1 1 0 0 2	0 0 1 3 0	60 39 19 35 19 27 43	0.0 0.0 0.0 0.1 0.0 7.1 0.2	46 39 20 50 17 20 42 3	25 19 6 32 17 20 34 3	20 16 2 30 15 13 29 3	1 0 0 2 1 1	10 5 2 1 3 5 7 0	22 6 5 21 24 25 25 1	0 0 0 0 0	32 28 12 15 11 27 30 0	6 2 1 5 4 9 6 0	3 0 1 0 1 0 0	227 262 274 340 250 208 256 600
3 1 0 1 1 2	2 1 3 2 5	3.00 3.69 0.95 7.64 7.11 4.28 5.98 40.50 1.73	18 10 6 17 7 9 17 1	6 6 4 1 3 6 6	0 0 0 0 0	0 0 0 0 0	0 0 1 1 0 0	0 0 1 3 0 1 3	60 39 19 35 19 27 43 0	0.0 0.0 0.0 0.1 0.0 0.1 0.2 0.2	46 39 20 50 17 20 42 3 36	25 19 6 32 17 20 34 3 13	20 16 2 30 15 13 29 3	1 0 0 2 1 1 3	10 5 2 1 3 5 7 0 7	22 6 5 21 24 25 25 1 22	0 0 0 0 0	32 28 12 15 11 27 30 0	6 2 1 5 4 9 6 0 6	3 0 1 0 1 0 0	227 262 274 340 250 208 256 600 162
3 1 0 1 1 2 1 0	2 1 3 2 5 0	3.00 3.69 0.95 7.64 7.11 4.28 5.98 40.50	18 10 6 17 7 9 17	6 6 4 1 3 6 6	0 0 0 0 0 0	0 0 0 0 0 0	0 0 1 1 0 0 2	0 0 1 3 0 1 3 0	60 39 19 35 19 27 43	0.0 0.0 0.0 0.1 0.0 7.1 0.2 0.2 0.2	46 39 20 50 17 20 42 3	25 19 6 32 17 20 34 3	20 16 2 30 15 13 29 3	1 0 0 2 1 1 3 0	10 5 2 1 3 5 7 0	22 6 5 21 24 25 25 1	0 0 0 0 0 0	32 28 12 15 11 27 30 0	6 2 1 5 4 9 6 0 6 3	3 0 1 0 1 0 0 2	227 262 274 340 250 208 256 600
	.211 .284 .182 .209 .164 .270 .152 .236 .227 .243 .138 .273 .241 .234 .179 .192 .238 .233 .220	.211 .284 .182 .209 .164 .270 .152 .236 .227 .243 .138 .273 .241 .234 .179 .192 .238 .238	211 37 284 25 182 61 209 26 164 20 270 11 152 33 236 56 227 55 243 46 138 14 273 3 241 51 234 45 183 54 179 45 183 54 179 45 192 33 238 64 2	.211 37 95 .284 25 67 .182 61 181 .209 26 67 .164 20 55 .270 11 37 .152 33 79 .236 56 157 .227 55 172 .243 46 103 .138 14 29 .273 3 11 .241 51 158 .234 45 137 .183 54 142 .179 45 156 .179 45 156 .192 33 73 .238 64 210 .233 10 30	.211 37 95 13 .284 25 67 10 .182 61 181 18 .209 26 67 8 .104 20 55 4 .270 11 37 7 .152 33 79 6 .236 56 157 19 .227 55 172 29 .243 46 103 12 .138 14 29 1 .241 51 158 16 .234 45 137 24 .183 54 142 20 .179 45 156 22 .233 64 210 25 .233 10 30 6	.211 37 95 13 20 .284 25 67 10 19 .182 61 181 18 33 .209 26 67 8 14 .164 20 55 4 9 .270 11 37 7 10 .152 33 79 6 12 .236 56 157 19 37 .227 55 172 29 39 .243 46 103 12 25 .138 14 29 1 4 .273 3 11 1 3 .241 51 158 16 38 .234 45 137 24 32 .183 54 142 20 26 .179 45 156 22 28 .192 33 73 8 14	.211 37 95 13 20 6 .284 25 67 10 19 3 .182 61 181 18 33 4 .209 26 67 8 14 4 .209 26 67 8 14 4 .270 11 37 7 10 2 .152 33 79 6 12 1 .236 56 157 19 37 9 .227 55 172 29 39 12 .243 46 103 12 25 2 .138 14 29 1 4 0 .273 3 11 1 3 0 .241 51 158 16 38 7 .234 45 137 24 32 3 .183 54 142 20 26 8 .179 45 156 22 28 2 .192 33 73 8 14 1 .238 64 210 25 50 8 .233 10 30 6 7 0	.211 37 95 13 20 6 1 .284 25 67 10 19 3 1 .182 61 181 18 33 4 1 .209 26 67 8 14 4 0 .270 11 37 7 10 2 0 .270 11 37 7 10 2 0 .152 33 79 6 12 1 0 .236 56 157 19 37 9 0 .227 55 172 29 39 12 1 .243 46 103 12 25 2 1 .138 14 29 1 4 0 0 .273 3 11 1 3 0 0 .241 51 158 16 38 7 0 .234 45 137 24 32 3 0 .183 54 142 20 26 8 1 .179 45 156 22 28 2 0 .238 64 210 25 50 8 1 .233 10 30 6 7 0 1	.211 37 95 13 20 6 1 1 1 2.284 25 67 10 19 3 1 2 2 182 61 181 18 33 4 1 2 2 209 26 67 8 14 4 0 0 0 0 1 2 0 2 0 2 1 0 0 2 1 0 0 2 2 0 2 1 0 0 2 2 1 0 0 2 2 1 0 0 2 2 1 0 0 2 2 1 0 0 2 2 1 0 0 2 2 1 0 0 2 2 1 0 0 2 2 1 0 0 1 3 0 0 1 1 3 0 0	.211 37 95 13 20 6 1 1 10 .284 25 67 10 19 3 1 2 11 .182 61 181 18 33 4 1 2 17 .209 26 67 8 14 4 0 0 7 .164 20 55 4 9 1 0 1 3 .270 11 37 7 10 2 0 2 12 .152 33 79 6 12 1 0 0 3 .236 56 157 19 37 9 0 1 14 .227 55 172 29 39 12 1 1 16 .243 46 103 12 25 2 1 0 8 .138 14 29 <td>.211 37 95 13 20 6 1 1 10 3 .284 25 67 10 19 3 1 2 11 0 .182 61 181 18 33 4 1 2 17 3 .209 26 67 8 14 4 0 0 7 1 .270 11 37 7 10 2 0 2 12 0 .152 33 79 6 12 1 0 0 3 2 .236 56 157 19 37 9 0 1 14 0 .227 55 172 29 39 12 1 1 16 0 .243 46 103 12 25 2 1 0 8 2 .273 3 11 1</td> <td>.211 37 95 13 20 6 1 1 10 3 3 .284 25 67 10 19 3 1 2 11 0 0 .182 61 181 18 33 4 1 2 17 3 3 .209 26 67 8 14 4 0 0 7 1 0 .270 11 37 7 10 2 0 2 12 0 0 .152 33 79 6 12 1 0 0 3 2 0 .236 56 157 19 37 9 0 1 14 0 3 .243 46 103 12 25 2 1 0 8 2 0 .273 3 11 1 3 0 0 1</td> <td>.211 37 95 13 20 6 1 1 10 3 3 5 .284 25 67 10 19 3 1 2 11 0 0 0 .182 61 181 18 33 4 1 2 17 3 3 4 .209 26 67 8 14 4 0 0 7 1 0 3 4 .270 11 37 7 10 2 0 2 12 0 0 3 3 2 0 3 3 2 0 3 3 2 0 3 3 2 0 3 3 2 0 3 3 2 0 3 3 2 0 3 3 2 0 3 3 2 0 3 3 2 0 3</td> <td>.211 37 95 13 20 6 1 1 1 10 3 3 5 8 .284 25 67 10 19 3 1 2 11 0 0 0 13 .182 61 181 18 33 4 1 2 17 3 3 4 23 .209 26 67 8 14 4 0 0 7 1 0 3 10 .210 26 67 8 14 4 0 0 7 1 0 3 10 .270 11 37 7 10 2 0 2 12 0 0 3 5 .152 33 79 6 12 1 0 0 3 2 0 3 18 .236 56 157 19 37 9 0 1 14 0 3 8 32 .227 55 172 29 39 12 1 1 16 0 3 3 3 11 .243 46 103 12 25 2 1 0 8 2 0 3 18 .237 3 3 11 1 3 0 0 1 2 1 0 0 0 1 4 .273 3 11 1 3 0 0 1 2 1 0 0 1 1 .241 51 158 16 38 7 0 1 16 2 4 20 .234 45 137 24 32 3 0 0 5 1 2 9 13 .183 54 142 20 26 8 1 0 11 3 1 5 25 .179 45 156 22 28 2 0 0 10 1 1 1 1 3 .248 64 210 25 50 8 1 5 36 0 6 3 35 .233 10 30 6 7 0 1 0 2 1 0 2 4</td> <td>.211 37 95 13 20 6 1 1 10 3 3 5 8 1 .284 25 67 10 19 3 1 2 11 0 0 0 13 0 .182 61 181 18 33 4 1 2 17 3 3 4 23 0 .209 26 67 8 14 4 0 0 7 1 0 3 10 0 .270 11 37 7 10 2 0 2 12 0 0 3 5 1 1 0 .270 11 37 7 10 2 0 2 12 0 0 3 5 1 1 0 0 3 2 0 3 18 0 .236 56 157</td> <td>.211 37 95 13 20 6 1 1 10 3 3 5 8 1 36 .284 25 67 10 19 3 1 2 11 0 0 0 13 0 10 .182 61 181 18 33 4 1 2 17 3 3 4 23 0 47 .209 26 67 8 14 4 0 0 7 1 0 3 10 0 12 .270 11 37 7 10 2 0 2 12 0 0 3 5 1 10 9 .270 11 37 7 10 2 0 2 12 0 0 3 5 1 10 9 .233 79 6 12 1 0</td> <td>.211 37 95 13 20 6 1 1 10 3 3 5 8 1 36 5 .284 25 67 10 19 3 1 2 11 0 0 0 13 0 10 4 .182 61 181 18 33 4 1 2 17 3 3 4 23 0 47 7 .209 26 67 8 14 4 0 0 7 1 0 3 10 0 12 0 0 1 1 1 0 9 0 1 3 1 0 1 3 1 0 1 0 1 1 1 0 9 0 1 14 0 3 5 1 1 1 1 0 0 3 3 18 0</td> <td>.211 37 95 13 20 6 1 1 10 3 3 5 8 1 36 5 2 .284 25 67 10 19 3 1 2 11 0 0 0 13 0 10 4 1 .182 61 181 18 33 4 1 2 17 3 3 4 23 0 47 7 7 .209 26 67 8 14 4 0 0 7 1 0 3 10 0 12 0 1 .270 11 37 7 10 2 0 2 12 0 0 3 5 1 10 1 0 .152 33 79 6 12 1 0 0 3 2 0 3 18 0</td> <td>.211 37 95 13 20 6 1 1 10 3 3 5 8 1 36 5 2 1 .284 25 67 10 19 3 1 2 11 0 0 0 13 0 10 4 1 0 .182 61 181 18 33 4 1 2 17 3 3 4 23 0 47 7 7 5 .209 26 67 8 14 4 0 0 7 1 0 3 10 0 12 0 1 2 .270 11 37 7 10 2 0 2 12 0 0 3 5 1 10 1 1 0 1 14 0 3 8 32 1 36 6 1 <t< td=""><td>.211 37 95 13 20 6 1 1 10 3 3 5 8 1 36 5 2 1 .326 .284 25 67 10 19 3 1 2 11 0 0 0 13 0 10 4 1 0 .448 .182 61 181 18 33 4 1 2 17 3 3 4 23 0 47 7 7 5 249 .209 26 67 8 14 4 0 0 7 1 0 3 10 0 12 0 1 236 .270 11 37 7 10 2 0 2 12 0 0 3 5 1 10 1 486 .152 33 79 6 12 1 0<</td><td>.211 37 95 13 20 6 1 1 1 10 3 3 5 8 1 36 5 2 1 .326 .297 .284 25 67 10 19 3 1 2 11 0 0 0 13 0 10 4 1 0 .448 .400 .182 61 181 18 33 4 1 2 17 3 3 4 23 0 47 7 7 5 249 .284 .209 26 67 8 14 4 0 0 7 1 0 3 10 0 12 0 1 2 .669 .338 .270 11 37 7 10 2 0 2 12 0 0 3 5 1 10 1 0 1 0 1 .486 .400 .152 33 79 6 12 1 0 0 3 2 0 3 18 0 22 3 3 0 .165 .330 .236 56 157 19 37 9 0 1 14 0 3 8 32 1 36 6 1 1 .312 .385 .227 55 172 29 39 12 1 1 16 0 3 8 32 1 36 6 1 1 .312 .385 .227 55 172 29 39 12 1 1 16 0 3 8 3 3 1 0 40 15 4 7 .326 .349 .243 46 103 12 25 2 1 0 8 2 0 3 18 1 18 12 8 0 .282 .371 .381 4 29 1 4 0 0 0 0 0 0 1 4 0 10 0 1 1 138 .265 .273 3 11 1 3 0 0 1 1 6 2 4 4 20 0 23 5 2 7 .304 .333 .241 51 158 16 38 7 0 1 16 2 4 4 20 0 23 5 2 7 .304 .333 .234 45 137 24 32 3 0 0 5 1 2 2 9 13 0 25 2 5 1 .255 .335 .183 54 142 20 26 8 1 0 11 3 1 5 25 0 51 1 0 2 0 3 0 .30 6 2 3 .392 .316 .238 64 210 25 5 0 8 1 5 36 0 6 3 35 0 63 2 4 3 .357 .346 .238 64 210 25 5 50 8 1 5 36 0 6 3 35 0 63 2 4 3 .357 .346 .238 64 210 25 5 50 8 1 5 36 0 6 6 3 35 0 63 2 4 3 .357 .346 .238 64 210 25 5 50 8 1 5 36 0 6 6 3 35 0 63 2 4 3 .357 .346 .238 64 210 25 5 50 8 1 5 5 36 0 6 6 3 35 0 63 2 4 3 .357 .346 .238 10 30 6 7 0 1 0 2 1 0 2 4 0 7 3 0 0 .300 .361</td></t<></td>	.211 37 95 13 20 6 1 1 10 3 .284 25 67 10 19 3 1 2 11 0 .182 61 181 18 33 4 1 2 17 3 .209 26 67 8 14 4 0 0 7 1 .270 11 37 7 10 2 0 2 12 0 .152 33 79 6 12 1 0 0 3 2 .236 56 157 19 37 9 0 1 14 0 .227 55 172 29 39 12 1 1 16 0 .243 46 103 12 25 2 1 0 8 2 .273 3 11 1	.211 37 95 13 20 6 1 1 10 3 3 .284 25 67 10 19 3 1 2 11 0 0 .182 61 181 18 33 4 1 2 17 3 3 .209 26 67 8 14 4 0 0 7 1 0 .270 11 37 7 10 2 0 2 12 0 0 .152 33 79 6 12 1 0 0 3 2 0 .236 56 157 19 37 9 0 1 14 0 3 .243 46 103 12 25 2 1 0 8 2 0 .273 3 11 1 3 0 0 1	.211 37 95 13 20 6 1 1 10 3 3 5 .284 25 67 10 19 3 1 2 11 0 0 0 .182 61 181 18 33 4 1 2 17 3 3 4 .209 26 67 8 14 4 0 0 7 1 0 3 4 .270 11 37 7 10 2 0 2 12 0 0 3 3 2 0 3 3 2 0 3 3 2 0 3 3 2 0 3 3 2 0 3 3 2 0 3 3 2 0 3 3 2 0 3 3 2 0 3 3 2 0 3	.211 37 95 13 20 6 1 1 1 10 3 3 5 8 .284 25 67 10 19 3 1 2 11 0 0 0 13 .182 61 181 18 33 4 1 2 17 3 3 4 23 .209 26 67 8 14 4 0 0 7 1 0 3 10 .210 26 67 8 14 4 0 0 7 1 0 3 10 .270 11 37 7 10 2 0 2 12 0 0 3 5 .152 33 79 6 12 1 0 0 3 2 0 3 18 .236 56 157 19 37 9 0 1 14 0 3 8 32 .227 55 172 29 39 12 1 1 16 0 3 3 3 11 .243 46 103 12 25 2 1 0 8 2 0 3 18 .237 3 3 11 1 3 0 0 1 2 1 0 0 0 1 4 .273 3 11 1 3 0 0 1 2 1 0 0 1 1 .241 51 158 16 38 7 0 1 16 2 4 20 .234 45 137 24 32 3 0 0 5 1 2 9 13 .183 54 142 20 26 8 1 0 11 3 1 5 25 .179 45 156 22 28 2 0 0 10 1 1 1 1 3 .248 64 210 25 50 8 1 5 36 0 6 3 35 .233 10 30 6 7 0 1 0 2 1 0 2 4	.211 37 95 13 20 6 1 1 10 3 3 5 8 1 .284 25 67 10 19 3 1 2 11 0 0 0 13 0 .182 61 181 18 33 4 1 2 17 3 3 4 23 0 .209 26 67 8 14 4 0 0 7 1 0 3 10 0 .270 11 37 7 10 2 0 2 12 0 0 3 5 1 1 0 .270 11 37 7 10 2 0 2 12 0 0 3 5 1 1 0 0 3 2 0 3 18 0 .236 56 157	.211 37 95 13 20 6 1 1 10 3 3 5 8 1 36 .284 25 67 10 19 3 1 2 11 0 0 0 13 0 10 .182 61 181 18 33 4 1 2 17 3 3 4 23 0 47 .209 26 67 8 14 4 0 0 7 1 0 3 10 0 12 .270 11 37 7 10 2 0 2 12 0 0 3 5 1 10 9 .270 11 37 7 10 2 0 2 12 0 0 3 5 1 10 9 .233 79 6 12 1 0	.211 37 95 13 20 6 1 1 10 3 3 5 8 1 36 5 .284 25 67 10 19 3 1 2 11 0 0 0 13 0 10 4 .182 61 181 18 33 4 1 2 17 3 3 4 23 0 47 7 .209 26 67 8 14 4 0 0 7 1 0 3 10 0 12 0 0 1 1 1 0 9 0 1 3 1 0 1 3 1 0 1 0 1 1 1 0 9 0 1 14 0 3 5 1 1 1 1 0 0 3 3 18 0	.211 37 95 13 20 6 1 1 10 3 3 5 8 1 36 5 2 .284 25 67 10 19 3 1 2 11 0 0 0 13 0 10 4 1 .182 61 181 18 33 4 1 2 17 3 3 4 23 0 47 7 7 .209 26 67 8 14 4 0 0 7 1 0 3 10 0 12 0 1 .270 11 37 7 10 2 0 2 12 0 0 3 5 1 10 1 0 .152 33 79 6 12 1 0 0 3 2 0 3 18 0	.211 37 95 13 20 6 1 1 10 3 3 5 8 1 36 5 2 1 .284 25 67 10 19 3 1 2 11 0 0 0 13 0 10 4 1 0 .182 61 181 18 33 4 1 2 17 3 3 4 23 0 47 7 7 5 .209 26 67 8 14 4 0 0 7 1 0 3 10 0 12 0 1 2 .270 11 37 7 10 2 0 2 12 0 0 3 5 1 10 1 1 0 1 14 0 3 8 32 1 36 6 1 <t< td=""><td>.211 37 95 13 20 6 1 1 10 3 3 5 8 1 36 5 2 1 .326 .284 25 67 10 19 3 1 2 11 0 0 0 13 0 10 4 1 0 .448 .182 61 181 18 33 4 1 2 17 3 3 4 23 0 47 7 7 5 249 .209 26 67 8 14 4 0 0 7 1 0 3 10 0 12 0 1 236 .270 11 37 7 10 2 0 2 12 0 0 3 5 1 10 1 486 .152 33 79 6 12 1 0<</td><td>.211 37 95 13 20 6 1 1 1 10 3 3 5 8 1 36 5 2 1 .326 .297 .284 25 67 10 19 3 1 2 11 0 0 0 13 0 10 4 1 0 .448 .400 .182 61 181 18 33 4 1 2 17 3 3 4 23 0 47 7 7 5 249 .284 .209 26 67 8 14 4 0 0 7 1 0 3 10 0 12 0 1 2 .669 .338 .270 11 37 7 10 2 0 2 12 0 0 3 5 1 10 1 0 1 0 1 .486 .400 .152 33 79 6 12 1 0 0 3 2 0 3 18 0 22 3 3 0 .165 .330 .236 56 157 19 37 9 0 1 14 0 3 8 32 1 36 6 1 1 .312 .385 .227 55 172 29 39 12 1 1 16 0 3 8 32 1 36 6 1 1 .312 .385 .227 55 172 29 39 12 1 1 16 0 3 8 3 3 1 0 40 15 4 7 .326 .349 .243 46 103 12 25 2 1 0 8 2 0 3 18 1 18 12 8 0 .282 .371 .381 4 29 1 4 0 0 0 0 0 0 1 4 0 10 0 1 1 138 .265 .273 3 11 1 3 0 0 1 1 6 2 4 4 20 0 23 5 2 7 .304 .333 .241 51 158 16 38 7 0 1 16 2 4 4 20 0 23 5 2 7 .304 .333 .234 45 137 24 32 3 0 0 5 1 2 2 9 13 0 25 2 5 1 .255 .335 .183 54 142 20 26 8 1 0 11 3 1 5 25 0 51 1 0 2 0 3 0 .30 6 2 3 .392 .316 .238 64 210 25 5 0 8 1 5 36 0 6 3 35 0 63 2 4 3 .357 .346 .238 64 210 25 5 50 8 1 5 36 0 6 3 35 0 63 2 4 3 .357 .346 .238 64 210 25 5 50 8 1 5 36 0 6 6 3 35 0 63 2 4 3 .357 .346 .238 64 210 25 5 50 8 1 5 36 0 6 6 3 35 0 63 2 4 3 .357 .346 .238 64 210 25 5 50 8 1 5 5 36 0 6 6 3 35 0 63 2 4 3 .357 .346 .238 10 30 6 7 0 1 0 2 1 0 2 4 0 7 3 0 0 .300 .361</td></t<>	.211 37 95 13 20 6 1 1 10 3 3 5 8 1 36 5 2 1 .326 .284 25 67 10 19 3 1 2 11 0 0 0 13 0 10 4 1 0 .448 .182 61 181 18 33 4 1 2 17 3 3 4 23 0 47 7 7 5 249 .209 26 67 8 14 4 0 0 7 1 0 3 10 0 12 0 1 236 .270 11 37 7 10 2 0 2 12 0 0 3 5 1 10 1 486 .152 33 79 6 12 1 0<	.211 37 95 13 20 6 1 1 1 10 3 3 5 8 1 36 5 2 1 .326 .297 .284 25 67 10 19 3 1 2 11 0 0 0 13 0 10 4 1 0 .448 .400 .182 61 181 18 33 4 1 2 17 3 3 4 23 0 47 7 7 5 249 .284 .209 26 67 8 14 4 0 0 7 1 0 3 10 0 12 0 1 2 .669 .338 .270 11 37 7 10 2 0 2 12 0 0 3 5 1 10 1 0 1 0 1 .486 .400 .152 33 79 6 12 1 0 0 3 2 0 3 18 0 22 3 3 0 .165 .330 .236 56 157 19 37 9 0 1 14 0 3 8 32 1 36 6 1 1 .312 .385 .227 55 172 29 39 12 1 1 16 0 3 8 32 1 36 6 1 1 .312 .385 .227 55 172 29 39 12 1 1 16 0 3 8 3 3 1 0 40 15 4 7 .326 .349 .243 46 103 12 25 2 1 0 8 2 0 3 18 1 18 12 8 0 .282 .371 .381 4 29 1 4 0 0 0 0 0 0 1 4 0 10 0 1 1 138 .265 .273 3 11 1 3 0 0 1 1 6 2 4 4 20 0 23 5 2 7 .304 .333 .241 51 158 16 38 7 0 1 16 2 4 4 20 0 23 5 2 7 .304 .333 .234 45 137 24 32 3 0 0 5 1 2 2 9 13 0 25 2 5 1 .255 .335 .183 54 142 20 26 8 1 0 11 3 1 5 25 0 51 1 0 2 0 3 0 .30 6 2 3 .392 .316 .238 64 210 25 5 0 8 1 5 36 0 6 3 35 0 63 2 4 3 .357 .346 .238 64 210 25 5 50 8 1 5 36 0 6 3 35 0 63 2 4 3 .357 .346 .238 64 210 25 5 50 8 1 5 36 0 6 6 3 35 0 63 2 4 3 .357 .346 .238 64 210 25 5 50 8 1 5 36 0 6 6 3 35 0 63 2 4 3 .357 .346 .238 64 210 25 5 50 8 1 5 5 36 0 6 6 3 35 0 63 2 4 3 .357 .346 .238 10 30 6 7 0 1 0 2 1 0 2 4 0 7 3 0 0 .300 .361

AVG G AB R H 2B 3B HR RBI SH SF HP BB IBB SO SB CS DP SLG OBP E

Juma, Alexis 1 1 2.25 0 0 20.0 3 0 .206 3 6 9.17 13 0 0 1 .291 Merestil, Rene 36.1 45 37 46 12 Navas, Carlos 2 2 1.66 13 0 0 43.1 1 .201 2 0 3.38 12 0 0 18.2 Nolasco, Alex 1 .141 Perez, Cristhian 2 2 5.68 18 0 2 31.2 25 20 3 15 1 .295 Ramirez, Benito 0 0 21.94 0 0 5.1 13 13 0 .429 Rodriguez, Kevin 0 2 6.75 0 0 10.2 0.263 0 0 0.00 0 0 0.2 0.000 Rosario, Jose Trinidad, Victor 3 0 2.27 24 0 10 31.2 1 .178 Zapata, Roberto 0 113.50 0 0 3.1 0 .444 Team Total 32 39 4.22 71 6 20 30 588.2 514 333 276 78 317 2 490 81 13 .238

ORGANIZATIONAL STANDINGS

	F	irst Half	f	S	Second Half			(Overall	
Club	W-L	Pos.	GB	W-L	Pos.	GB	W-L	Pos.	GB	Pct.
Sacramento (AAA)		-	-	-	-	-	79-65	1st		.549
Midland (AA)	35-35	T-3rd	-3.5	35-35	1st		70-70	2nd	-2.5	.500
Stockton (A)	31-39	4th	-14.0	43-27	1st		74-66	2nd	-2.0	.529
Kane County (A)	32-37	6th	-11.5	39-30	2nd	-4.0	71-67	6th	-12.0	.514
Vancouver (Short-A)	17-21	4th	-10.0	25-13	1st		42-34	2nd	-7.0	.553
Arizona (Rookie)	-			-			30-26	2nd	-5.0	.536
Dominican (Rookie)					-		32-39	3rd	-11.0	.451

ORGANIZATIONAL LEADERS

ORGANIZATIONAL BATTING LEADERS

BATTING AVERAG	E CLUB(S)	Avg.		AB	R	Н	HR	RBI
Green, Grant	STO		.318 ′	131 5	548	107	174	20	87
Cardenas, Adrian	SAC, N	1ID	.304	109 4	404	66	123	4	53
Baisley, Jeff	SAC, M	1ID	.301 ′	100 3	376	49	113	10	66
Sogard, Eric	SAC		.300	137	514	82	154	5	65
Horton, Josh	MID, S	TO	.298	116 4	450	65	134	5	57
Parker, Stephen	STO		.296	139 5	524	102	155	21	98
Wimberly, Corey	SAC		.284	135 5	531	97	151	3	57
Brown, Corey	SAC, M	1ID	.283	131	466	84	132	15	69
Richard, Myrio	KC		.281		359	48	101	2	34
Aliotti, Anthony	KC				478	75	133	5	77
(Minimum 313 AB)									
HITS	CLUB(S)	<u>H</u>	HOME RUNS	CLUB(S)	HR	RBI		CLUB(S)	RBI
Green, Grant	STO	174	Carter, Chris	SAC	31	Parker, S		STO	98
Parker, Stephen	STO	155	Spina, Michael	STO	23	Carter, C		SAC	94
Sogard, Eric	SAC	154	McPherson, Dallas	SAC	22	Barfield,		STO	92
Wimberly, Corey	SAC	151	Parker, Stephen	STO	21	Spina, M		STO	88
Valdez, Alex	MID	138	Green, Grant	STO	20	Green, G		STO	87
Barfield, Jeremy	STO	138	Donaldson, Josh	SAC	18	Taylor, M		SAC	78
Horton, Josh	MID, STO	134	Barfield, Jeremy	STO	17	Aliotti, Ar	,	KC	77
Aliotti, Anthony	KC	133	Brown, Corey	SAC, MID	15		on, Dallas	SAC	75
Crumbliss, Conner	KC	133	Kirby-Jones, A.J.	VAN	14	Valdez, A	lex	MID	74
two players tied		132	two players tied		13	Gil, Leon	ardo	KC	72
RUNS SCORED	CLUB(S)	R	DOUBLES	CLUB(S)	2B	TRIPLES	6	CLUB(S)	3B
Green, Grant	STO	107	Green, Grant	STO	39	Brown, C		SAC, MID	11
Parker, Stephen	STO	102	Parker, Stephen	STO	38		Jermaine	SAC, MID,	
Wimberly, Corey	SAC	97	Baisley, Jeff	SAC, MID	33	Valdez, A		MID	8
Crumbliss, Conner	KC	95	Gilbert, Archie	MID	31	Weeks, J		MID, AZ	8
Carter, Chris	SAC	92	Ladendorf, Tyler	SAC, STO		Wimberly		SAC	7
Mitchell, Jermaine	SAC, MID, S		Crumbliss, Conner	KC KC	30	Sogard, I		SAC	6
Brown, Corey	SAC, MID	84	Gilmartin, Michael	KC	30	Taylor, M		SAC	6
House, Tyreace	KC KC	83	Carter, Chris	SAC	29	Green, G		STO	6
Sogard, Eric	SAC	82	Valdez, Alex	MID	29	Gil, Leon		KC	6
Valdez, Alex	MID	82	Aliotti, Anthony	KC	29	Parker, S		STO	5
	OLUB(O)	DD	070151104050	OLUDIO)	0.0		•	OLUB(O)	VDII
WALKS	CLUB(S)	BB	STOLEN BASES	CLUB(S)	SB		BASE HITS		XBH
Crumbliss, Conner	KC	126	Wimberly, Corey	SAC	56	Green, G		STO	65
House, Tyreace	KC	96	House, Tyreace	KC_	37	Parker, S		STO	65
Aliotti, Anthony	KC	92	Gilbert, Archie	MID	28	Carter, C		SAC	62
Parker, Stephen	STO	84	Crumbliss, Conner	KC	24	Spina, M		STO	51
Sogard, Eric	SAC	75	Mitchell, Jermaine	SAC, MID, S		Valdez, A		MID	50
Carter, Chris	SAC	73	Brown, Corey	SAC, MID	22	,	Jermaine	SAC, MID, S	
Mitchell, Jermaine	SAC, MID, S		Ladendorf, Tyler	SAC, STO		Brown, C	•	SAC, MID	44
Paramore, Petey	MID, STO	67	Taylor, Michael	SAC	16	Baisley, c		SAC, MID	44
Spina, Michael	STO	64	Gilmartin, Michael	KC	15	Gilbert, A		MID	43
Brown, Corey	SAC, MID	63	two players tied		14	McPhers	on, Dallas	SAC	41
TOTAL BASES	CLUB(S)	ТВ	SLUGGING PCT.	CLUB(S)	SLG	ON-BAS	E PCT.	CLUB(S)	OBP
Green, Grant	STO	285	McPherson, Dallas	SAC	.541	Crumblis	s, Conner	KC	.421
Parker, Stephen	STO	266	Carter, Chris	SAC	.529	Aliotti, Ar	ithony	KC	.397
Carter, Chris	SAC	246	Green, Grant	STO	.520	House, T	yreace	KC	.396
Spina, Michael	STO	228	Parker, Stephen	STO	.508	Parker, S	•	STO	.392
Valdez, Alex	MID	222	Baisley, Jeff	SAC, MID	.473	Sogard, I		SAC	.391
Brown, Corey	SAC, MID	217	Brown, Corey	SAC, MID	.466	•	Jermaine	SAC, MID, S	
Barfield, Jeremy	STO	212	Mitchell, Jermaine	SAC, MID, S		Paramor		MID, STO	.380
Sogard, Eric	SAC	209	Spina, Michael	STO	.444	Cardena		SAC, MID	.379
Mitchell, Jermaine	SAC, MID, STO		Gil, Leonardo	KC	.428	Wimberly		SAC	.373
Wimberly, Corey	SAC	188	Valdez, Alex	MID	.422	two playe			.371
,, -,			•			,			

Organizational Leaders, continued

ORGANIZATIONAL PITCHING LEADERS

EARNED RUN AVERAGE	CLUB(S)	W-L	ERA	IP	Н	BB	SO
Krol, lan	STO, KC	10-4	2.80	138.1	116	28	111
Joseph, Jonathan	VAN, KC	3-6	3.05	94.1	86	40	90
Edell, Ryan	MID	10-4	3.17	125.0	136	20	92
Haviland, Shawn	SAC, STO	9-6	3.69	153.2	162	42	169
Murray, Justin	MID, STO	10-5	3.75	134.1	154	65	90
Middleton, Kyle	SAC	6-8	3.77	102.2	97	48	69
Banwart, Travis	SAC, MID	9-7	3.80	156.1	149	60	130
Gilliam, Robert	KC	7-6	3.89	111.0	105	35	101
Mortensen, Clayton	SAC	13-6	4.25	165.1	161	53	112
Capra, Anthony (Minimum 93 IP)	MID	6-13	4.27	130.2	120	89	118

WINS	CLUB(S)	W
Mortensen, Clayton	SAC	13
Smith, Murphy	STO, KC	11
Krol, lan	STO, KC	10
Edell, Ryan	MID	10
Murray, Justin	MID, STO	10
Straily, Dan	KC	10
Haviland, Shawn	SAC, STO	9
Hernandez, Carlos	MID	9
Hornbeck, Ben	MID, STO	9
Long, Nathan	VAN	8
INNINGS PITCHED	CLUB(S)	IP
	0.4.0	405.4

SAVES	CLUB(S)	SV
Smyth, Paul	STO	28
Guzman, Jose	KC	18
Griffin, A.J.	VAN, AZ	15
Lansford, Jared	SAC, MID	12
Rodriguez, Henry	SAC	11
Storey, Mickey	SAC, MID	9
Hart, Mike	STO, VAN	7
Souza, Justin	SAC, MID	6
Vaughan, Beau	SAC, MID	6
Benacka, Michael	SAC	5

STRIKEOUTS	CLUB(S)	SO
Haviland, Shawn	SAC, STO	169
Straily, Daniel	KC	149
Hornbeck, Ben	MID, STO	138
Marks, Justin	STO, KC	136
Banwart, Travis	SAC, MID	130
Capra, Anthony	MID	118
Mortensen, Clayton	SAC	112
Krol, lan	STO, KC	111
Smith, Murphy	STO, KC	104
Godfrey, Graham	SAC, MID	103

Long, Nathan	V/ ((4	U
INNINGS PITCHED	CLUB(S)	IP
Mortensen, Clayton	SAC	165.1
Banwart, Travis	SAC, MID	156.1
Haviland, Shawn	SAC, STO	153.2
Straily, Daniel	KC	148.0
Smith, Murphy	STO, KC	144.1
Krol, lan	STO, KC	138.1
Murray, Justin	MID, STO	134.1
Hornbeck, Ben	MID, STO	131.2
Capra, Anthony	MID	130.2
Hernandez, Carlos	MID	129.2

COMPLETE GAM	ESCLUB(S)	CG
DiNardo, Lenny	SAC	1
Murray, Justin	MID. STO	1

					DR			

1965	Rick Monday, OF	1979	Juan Bustabad, INF*
1966	Reggie Jackson, OF	1980	Mike King, LHP
1967	Brian Bickerton, LHP	1981	Tim Pyznarski, 3B
1968	Pete Broberg, RHP*	1982	None (2)
1969	Dan Stanhouse, RHP/SS	1983	Stan Hilton, RHP
1970	Dan Ford, OF	1984	Mark McGwire, 1B
1971	William Daniels, RHP	1985	Walt Weiss, SS
1972	Chet Lemon, SS	1986	Scott Hemond, C
1973	Randy Scarbery, RHP	1987	Lee Tinsley, OF
1974	Jerry Johnson, C*	1988	Stan Royer, 3B
1975	Bruce Robinson, C	1989	None (3)
1976	Mike Sullivan, RHP*	1990	Todd Van Poppel, RHP (4)
1977	Craig Harris, RHP		Don Peters, RHP
1978	Mike Morgan, RHP	1991	Brent Gates, SS
	Tim Conroy, LHP (1)	1992	Benji Grigsby, RHP

זט ט	KAFI PICKS
1993	John Wasdin, RHP
1994	Ben Grieve, OF
1995	Ariel Prieto, RHP
1996	Eric Chavez, SS
1997	Chris Enochs, RHP
	Eric DuBose, LHP (5)
1998	Mark Mulder, LHP
1999	Barry Zito, LHP
2000	None (6)
2001	Bobby Crosby, SS
0000	Jeremy Bonderman, RHP (7)
2002	Nick Swisher, OF (8)
	Joe Blanton, RHP (9)
	John McCurdy, SS
	Ben Fritz, RHP (10)

2003	Brad Sullivan, RHP Brian Snyder, 3B (11)
2004	Landon Powell, C (12) Richie Robnett, OF
2005	Cliff Pennington, SS
2006	None (13)
2007	James Simmons, RHP
2008	Jemile Weeks, 2B
2009	Grant Green, SS
2010	Michael Choice, OF

- * Did not sign with A's
- (1) Compensation for the loss of free agent Mike Jorgensen
- (2) Choice to Boston as compensation for Joe Rudi
- (3) Choice to Seattle as compensation for Mike Moore
- (4) Compensation for the loss of free agent Dave Parker
- (5) Compensation for the loss of free agent Mike Bordick
- (6) Choice to Anaheim as compensation for Mike Magnante
- (7) Compensation for the loss of free agent Kevin Appier
- (8) Compensation for the loss of free agent Johnny Damon
- (9) Compensation for the loss of free agent Jason Giambi
- (10) Compensation for the loss of free agent Jason Isringhausen
- (11) Compensation for the loss of free agent Ray Durham
- (12) Compensation for the loss of free agent Keith Foulke
- (13) Choice to Washington as compensation for Esteban Loaiza

2010 DRAFT PICKS

1 Michael Choice CF Texas-Arlington Arlington, TX R/R 6-0 212 2 Yordy Caberea SS Lakeland Senior HS Lukland, FL R/R 6-4 200 3 Aaron Shipman CF Brooks County HS Quitman, GA L/L 6-1 185 4 Chad Lewis 3B Marina HS Huntington Beach, CA R/R 6-3 200 6 Tony Thompson 3B Kansas Reno, NV R/R 6-4 215 8 Blake Hassebrock RHP UNC-Greensboro High Point, NC R/R 6-5 210 10 Josh Bowman RHP Tampa St. Petersburg, FL R/R 6-0 2210 11 Wade Kirkland SS Florida Southern Lakeland, FL R/R 6-3 200 12 Matt Thomson RHP San Diego El Cajon, CA R/R 6-3 200 13 A.J. Griffin RHP San Diego <td< th=""><th>Rd</th><th>Name</th><th>Pos</th><th>School</th><th>Hometown</th><th>В/Т</th><th>Ht</th><th>Wt</th></td<>	Rd	Name	Pos	School	Hometown	В/Т	Ht	Wt
3 Aaron Shipman CF Brooks County HS Quitman, GA L/L 6-1 185 4 Chad Lewis 3B Marina HS Huntington Beach, CA R/R 6-3 200 5 Tyler Vail RHP Notre Dame HS Easton, PA R/R 6-2 190 6 Tonry Thompson 3B Kansas Reno, NV R/R 6-4 210 8 Blake Hassebrock RHP UNC-Greensboro High Point, NC R/R 6-5 210 9 A.J. Kirby-Jones 1B Tennessee Tech Knoxville, TN R/R 6-5 210 10 Josh Bowman RHP Tampa St. Petersburg, FL R/R 6-3 200 11 Wade Kirkland SS Florida Southern Lakeland, FL R/R 6-3 200 12 Marth Thomson RHP San Diego Santa Rosa, CA R/R 6-4 200 13 Asso Modical CLI Prosokale CC Ti	1	Michael Choice	CF	Texas-Arlington	Arlington, TX	R/R	6-0	215
4 Chad Lewis 3B Marina HS Huntington Beach, CA R/R 6-3 205 5 Tyler Vail RHP Notre Dame HS Easton, PA R/R 6-2 190 6 Tony Thompson 3B Kansas Reno, NV R/R 6-4 220 7 Jordan Tripp CF Golden West Coll. La Palma, CA R/R 6-4 2215 8 Blake Hassebrock RHP UNC-Greensboro High Point, NC R/R 6-5 210 9 A.J. Kirby-Jones 1B Tennessee Tech Knoxville, TN R/R 6-0 210 10 Josh Bowman RHP Tampa St. Petersburg, FL R/R 6-1 210 11 Wade Kirkland SS Florida Southern Lakeland, FL R/R 6-1 220 12 Mart Thomson RHP San Diego El Cajon, CA R/R 6-4 200 14 J.C. Menna RHP Brookdale CC Tinton Falls, NJ R/R 6-4 210 15 Scott Woodward 3B Coastal Carolina Marke, In	2	Yordy Cabrera	SS	Lakeland Senior HS	Lakeland, FL	R/R	6-4	200
5 Tyler Vail RHP Notre Dame HS Easton, PA RR 6-2 190 6 Tony Thompson 3B Kansas Reno, NV R/R 6-4 220 7 Jordan Tripp CF Golden West Coll. La Palma, CA R/R 6-4 221 8 Blake Hassebrock RIPP UNC-Greensboro High Point, NC RR 6-5 210 9 A.J. Kirby-Jones 1B Tennessee Tech Knoxville, TN R/R 6-3 200 10 Josh Bowman RHP Tampa St. Petersburg, FL R/R 6-3 200 11 Wade Kirkland SS Florida Southern Lakeland, FL R/R 6-3 200 13 A.J. Griffin RHP San Diego Sat Rosa, CA R/R 6-4 200 14 J.C. Menna RHP Brookdale CC Tinton Falls, NJ R/R 6-2 205 16 Ryan Hughes LPP Brookdale CC Tinton	3	Aaron Shipman	CF	Brooks County HS	Quitman, GA	L/L	6-1	185
6 Tony Thompson 3B Kansas Reno, NV RIR 6-4 220 7 Jordan Tripp CF Golden West Coll. La Palma, CA RIR 6-5 210 9 A.J. Kirby-Jones 1B Tennessee Tech Knoxville, TN RIR 6-5 210 10 Josh Bowman RHP Tampa St. Petersburg, FL RIR 6-0 210 11 Wade Kirkland SS Florida Southern Lakeland, FL RIR 5-11 190 12 Matt Thomson RIP San Diego El Cajon, CA RIR 6-4 200 14 J.C. Menna RHP Brookdale CC Tinton Falls, NJ RIR 6-4 210 15 Scott Woodward 3B Coastal Carolina Markle, IN RIR 6-5 220 16 Ryan Hughes LHP Nebraska Pleasanton, CA LL Arc 6-2 215 17 Drew Tyson RIP Franklin Pierce <td>4</td> <td>Chad Lewis</td> <td>3B</td> <td>Marina HS</td> <td>Huntington Beach, CA</td> <td>R/R</td> <td>6-3</td> <td>205</td>	4	Chad Lewis	3B	Marina HS	Huntington Beach, CA	R/R	6-3	205
7 Jordan Tripp CF Golden West Coll. La Palma, CA R/R 6-4 215 8 Blake Hassebrock RHP UNC-Greensboro High Point, NC R/R 6-5 210 10 Josh Bowman RHP Tampa St. Petersburg, FL R/R 6-3 200 11 Wade Kirkland SS Florida Southern Lakeland, FL R/R 6-3 200 12 Matt Thomson RHP San Diego Santa Rosa, CA R/R 6-4 200 13 A.J. Griffin RHP San Diego El Cajon, CA R/R 6-4 210 15 Scott Woodward 3B Coastal Carolina Markle, IN R/R 6-4 210 16 Ryan Hughes LHP Nebraska Pleasanton, CA L/L 6-7 245 16 Ryan Lughes LHP Nebraska Pleasanton, CA R/R 6-4 210 15 Scott Woodward 3B Coastal Carolina	5	Tyler Vail	RHP	Notre Dame HS	Easton, PA	R/R	6-2	190
8 Blake Hassebrock RHP UNC-Greensboro High Point, NC R/R 6-5 210 9 A.J. Kirby-Jones 1B Tennessee Tech Knoxville, TN R/R 6-0 210 10 Josh Bowman RHP Tampa St. Petersburg, FL R/R 6-3 220 11 Wade Kirkland SS Florida Southern Lakeland, FL R/R 6-1 190 12 Matt Thomson RHP San Diego El Cajon, CA R/R 6-4 200 13 A.J. Griffin RHP San Diego El Cajon, CA R/R 6-5 220 14 J.C. Menna RHP Brookadle CC Tinton Falls, NJ R/R 6-4 200 15 Scott Woodward 3B Coastal Carolina Markle, IN R/R 6-4 200 16 Ryan Hughes LHP Nebraska Pleasanton, CA L/L 6-7 245 17 Drew Tyson RHP Reinhard W	6	Tony Thompson	3B	Kansas	Reno, NV	R/R	6-4	220
9 A.J. Kirby-Jones 1B Tennessee Tech Knoxville, TN R/R 6-0 210 10 Josh Bowman RHP Tampa St. Petersburg, FL R/R 6-3 200 11 Wade Kirkland SS Florida Southern Lakeland, FL R/R 6-4 200 12 Matt Thomson RHP San Diego Santa Rosa, CA R/R 6-4 200 13 A.J. Griffin RHP San Diego El Cajon, CA R/R 6-4 200 14 J.C. Menna RHP Brookdale CC Tinton Falls, NJ R/R 6-4 210 15 Scott Woodward 3B Coastal Carolina Marke, IN R/R 6-2 205 16 Ryan Hughes LHP Nebraska Pleasanton, CA L/L 6-2 205 18 Jose Macias RHP Frankin Pierce Broxx, NY R/R 6-2 180 19 Logan Chitwood RHP Chattooga HS S	7	Jordan Tripp	CF	Golden West Coll.	La Palma, CA	R/R	6-4	215
10	8	Blake Hassebrock	RHP	UNC-Greensboro	High Point, NC	R/R	6-5	210
11 Wade Kirkland SS Florida Southern Lakeland, FL R/R 5-11 190 12 Matt Thomson RHP San Diego Santa Rosa, CA R/R 6-4 220 14 J.C. Menna RHP Brookdale CC Tinton Falls, NJ R/R 6-4 210 15 Scott Woodward 3B Coastal Carolina Markle, IN R/R 6-4 210 16 Ryan Hughes LHP Nebraska Pleasanton, CA L/L 6-7 245 17 Drew Tyson RHP Reinhardt Woodstock, GA R/R 6-4 190 18 Jose Macias RHP Franklin Pierce Bronx, NY RR 6-2 180 20 Rashad Ramsey RHP Chattooga HS Summerville, GA R/R 6-1 185 21 Michael Aranumo LHP Chattooga HS Summerville, GA R/R 6-1 185 21 Michael Strong LHP Chattooga HS	9	A.J. Kirby-Jones	1B	Tennessee Tech	Knoxville, TN	R/R	6-0	210
Matt Thomson	10	Josh Bowman	RHP	Tampa	St. Petersburg, FL	R/R	6-3	200
13	11	Wade Kirkland	SS	Florida Southern	Lakeland, FL	R/R	5-11	190
14 J.C. Menna RHP Brookdale CC Tinton Falls, NJ R/R 6-4 210	12	Matt Thomson	RHP	San Diego	Santa Rosa, CA	R/R	6-4	200
15 Scott Woodward 3B Coastal Carolina Markle, IN R/R 6-2 205 16 Ryan Hughes LHP Nebraska Pleasanton, CA L/L 6-7 245 17 Drew Tyson RHP Reinhardt Woodstock, GA R/R 6-4 190 18 Jose Macias RHP Franklin Pierce Bronx, NY R/R 6-2 180 19 Logan Chitwood RHP Texas-Tyler Kilgore, TX R/R 6-1 185 20 Rashad Ramsey RHP Chattooga HS Summerville, GA R/R 6-1 185 21 Michael Anarumo LHP De Mathoma State Afton, MN L/L 6-5 200 22 Michael Strong LHP Oklahoma State Afton, MN L/L 6-0 175 23 Zachary Thornton RHP Oregon Oak Park, CA R/R 6-4 210 24 Ryan Lipkin C USF Vacaville, CA </td <td>13</td> <td>A.J. Griffin</td> <td>RHP</td> <td>San Diego</td> <td>El Cajon, CA</td> <td>R/R</td> <td>6-5</td> <td>220</td>	13	A.J. Griffin	RHP	San Diego	El Cajon, CA	R/R	6-5	220
16 Ryan Hughes LHP Nebraska Pleasanton, CA L/L 6-7 245 17 Drew Tyson RHP Reinhardt Woodstock, GA R/R 6-4 190 18 Jose Macias RHP Franklin Pierce Bronx, NY R/R 6-2 180 19 Logan Chitwood RHP Texas-Tyler Kilgore, TX R/R 6-1 185 20 Rashad Ramsey RHP Chattooga HS Summerville, GA R/R 6-1 185 21 Michael Strong LHP Doklahoma State Afton, MN L/L 6-5 200 23 Zachary Thornton RHP Oregon Oak Park, CA R/R 6-4 210 24 Ryan Lipkin C USF Vacaville, CA R/R 6-0 195 25 John Whitaker OF Kennesaw St. Grovetown, GA R/R 6-0 195 26 Jacob Brown LHP Georgia Southern Forest Hill, MD<	14	J.C. Menna	RHP	Brookdale CC	Tinton Falls, NJ	R/R	6-4	210
17 Drew Tyson RHP Reinhardt Woodstock, GA R/R 6-4 190 18 Jose Macias RHP Franklin Pierce Bronx, NY R/R 6-2 180 19 Logan Chitwood RHP Texas-Tyler Kilgore, TX R/R 6-1 185 20 Rashad Ramsey RHP Chattooga HS Summerville, GA R/R 6-1 185 21 Michael Anarumo LHP Le Moyne College Levittown, NY L/L 6-5 200 22 Michael Strong LHP Oklahoma State Afton, MM L/L 6-0 175 23 Zachary Thornton RHP Oregon Oak Park, CA R/R 6-4 210 24 Ryan Lipkin C USF Vacaville, CA R/R 6-4 210 25 John Whitaker OF Kennesaw St. Grovetown, GA R/R 6-2 220 27 James Frankoff RHP Goorgia Southern For	15	Scott Woodward	3B	Coastal Carolina	Markle, IN	R/R	6-2	205
18	16	Ryan Hughes	LHP	Nebraska	Pleasanton, CA	L/L	6-7	245
19 Logan Chitwood RHP Texas-Tyler Kilgore, TX R/R 6-1 185 20 Rashad Ramsey RHP Chattooga HS Summerville, GA R/R 6-1 185 21 Michael Strong LHP Le Moyne College Levittown, NY L/L 6-5 200 22 Michael Strong LHP De Moyne Celege Levittown, NY L/L 6-5 200 23 Zachary Thornton RHP Oregon Oak Park, CA R/R 6-4 210 24 Ryan Lipkin C USF Vacaville, CA R/R 6-0 195 25 John Whitaker OF Kennesaw St. Grovetown, GA R/R 6-3 230 26 Jacob Brown LHP Georgia Southern Forest Hill, MD R/L 6-2 220 27 James Frankoff RHP UNC-Wilmington Raleigh, NC R/R 6-5 205 28 Ryan Pineda 2B Cal St	17	Drew Tyson	RHP	Reinhardt	Woodstock, GA	R/R	6-4	190
20 Rashad Ramsey RHP Chattooga HS Summerville, GA R/R 6-1 185 21 Michael Anarumo LHP Le Moyne College Levittown, NY L/L 6-5 200 22 Michael Strong LHP Oklahoma State Afton, MN L/L 6-0 175 23 Zachary Thornton RHP Oregon Oak Park, CA R/R 6-4 210 24 Ryan Lipkin C USF Vacaville, CA R/R 6-0 195 25 John Whitaker OF Kennesaw St. Grovetown, GA R/R 6-3 230 26 Jacob Brown LHP Georgia Southern Forest Hill, MD R/L 6-2 220 27 James Frankoff RHP UNC-Wilmington Raleigh, NC R/R 6-3 230 28 Ryan Pineda 2B Cal St. Northridge Las Vegas, NV R/R 6-0 185 29 Zachary Hurley OF Ohio State	18	Jose Macias	RHP	Franklin Pierce	Bronx, NY	R/R	6-2	180
21 Michael Anarumo LHP Le Moyne College Levittown, NY L/L 6-5 200 22 Michael Strong LHP Oklahoma State Afton, MN L/L 6-0 175 23 Zachary Thornton RHP Oregon Oak Park, CA R/R 6-4 210 24 Ryan Lipkin C USF Vacaville, CA R/R 6-0 195 25 John Whitaker OF Kennesaw St. Grovetown, GA R/R 6-3 230 26 Jacob Brown LHP Georgia Southern Forest Hill, MD R/L 6-2 220 27 James Frankoff RHP UNC-Wilmington Raleigh, NC R/R 6-5 205 28 Ryan Pineda 2B Cal St. Northridge Las Vegas, NV R/R 6-0 205 29 Zachary Hurley OF Ohio State Springboro, OH L/L 6-0 205 30 Jeff Urlaub LHP Grand Canyon	19	Logan Chitwood	RHP	Texas-Tyler	Kilgore, TX	R/R	6-1	185
22 Michael Strong LHP Oklahoma State Afton, MN L/L 6-0 175 23 Zachary Thornton RHP Oregon Oak Park, CA R/R 6-4 210 24 Ryan Lipkin C USF Vacaville, CA R/R 6-0 195 25 John Whitaker OF Kennesaw St. Grovetown, GA R/R 6-3 230 26 Jacob Brown LHP Georgia Southern Forest Hill, MD R/R 6-5 205 28 Ryan Pineda 2B Cal St. Northridge Las Vegas, NV R/R 6-5 205 28 Ryan Pineda 2B Cal St. Northridge Las Vegas, NV R/R 6-0 185 29 Zachary Hurley OF Ohio State Springboro, OH L/L 6-0 205 30 Jeff Urlaub LHP Grand Canyon Scottsdale, AZ L/L 6-1 175 31 Aaron Judge 1B Linden HS Lin	20	Rashad Ramsey	RHP	Chattooga HS	Summerville, GA	R/R	6-1	185
23 Zachary Thornton RHP Oregon Oak Park, CA R/R 6-4 210 24 Ryan Lipkin C USF Vacaville, CA R/R 6-0 195 25 John Whitaker OF Kennesaw St. Grovetown, GA R/R 6-3 230 26 Jacob Brown LHP Georgia Southern Forest Hill, MD R/L 6-2 220 27 James Frankoff RHP UNC-Wilmington Raleigh, NC R/R 6-5 205 28 Ryan Pineda 2B Cal St. Northridge Las Vegas, NV R/R 6-0 185 29 Zachary Hurley OF Ohio State Springboro, OH L/L 6-0 205 30 Jeff Urlaub LHP Grand Canyon Scottsdale, AZ L/L 6-1 175 31 Aaron Judge 1B Linden HS Linden, CA R/R 6-7 230 32 Todd McInnis RHP Southern Miss. Brando	21	Michael Anarumo	LHP	Le Moyne College	Levittown, NY	L/L	6-5	200
24 Ryan Lipkin C USF Vacaville, CA R/R 6-0 195 25 John Whitaker OF Kennesaw St. Grovetown, GA R/R 6-3 230 26 Jacob Brown LHP Georgia Southern Forest Hill, MD R/L 6-2 220 27 James Frankoff RHP UNC-Wilmington Raleigh, NC R/R 6-5 205 28 Ryan Pineda 2B Cal St. Northridge Las Vegas, NV R/R 6-0 185 29 Zachary Hurley OF Ohio State Springboro, OH L/L 6-0 205 30 Jeff Urlaub LHP Grand Canyon Scottsdale, AZ L/L 6-1 175 31 Aaron Judge 1B Linden HS Linden, CA R/R 6-7 230 32 Todd McInnis RHP Southern Miss. Brandon, MS R/R 6-1 175 34 Aaron Larsen RHP Bethany Fallbrook,	22	Michael Strong	LHP	Oklahoma State	Afton, MN	L/L	6-0	175
25 John Whitaker OF Kennesaw St. Grovetown, GA R/R 6-3 230 26 Jacob Brown LHP Georgia Southern Forest Hill, MD R/L 6-2 220 27 James Frankoff RHP UNC-Wilmington Raleigh, NC R/R 6-5 205 28 Ryan Pineda 2B Cal St. Northridge Las Vegas, NV R/R 6-0 185 29 Zachary Hurley OF Ohio State Springboro, OH L/L 6-0 205 30 Jeff Urlaub LHP Grand Canyon Scottsdale, AZ L/L 6-1 175 31 Aaron Judge 1B Linden HS Linden, CA R/R 6-7 230 32 Todd McInnis RHP Southern Miss. Brandon, MS R/R 6-1 170 33 Sean Murphy RHP Keystone Philadelphia, PA S/R 6-6 215 34 Aaron Larsen RHP Bethany	23	Zachary Thornton	RHP	Oregon	Oak Park, CA	R/R	6-4	210
26 Jacob Brown LHP Georgia Southern Forest Hill, MD R/L 6-2 220 27 James Frankoff RHP UNC-Wilmington Raleigh, NC R/R 6-5 205 28 Ryan Pineda 2B Cal St. Northridge Las Vegas, NV R/R 6-0 185 29 Zachary Hurley OF Ohio State Springboro, OH L/L 6-1 175 30 Jeff Urlaub LHP Grand Canyon Scottsdale, AZ L/L 6-1 175 31 Aaron Judge 1B Linden HS Linden, CA R/R 6-7 230 32 Todd McInnis RHP Southern Miss. Brandon, MS R/R 6-1 170 33 Sean Murphy RHP Keystone Philadelphia, PA S/R 6-6 215 34 Aaron Larsen RHP Bethany Fallbrook, CA R/R 6-1 190 35 Andrew Bailey RHP Coccord Univ. <t< td=""><td>24</td><td>Ryan Lipkin</td><td>С</td><td>USF</td><td>Vacaville, CA</td><td>R/R</td><td>6-0</td><td>195</td></t<>	24	Ryan Lipkin	С	USF	Vacaville, CA	R/R	6-0	195
27 James Frankoff Ryan Pineda RHP 2B UNC-Wilmington Cal St. Northridge Raleigh, NC Las Vegas, NV R/R R/R 6-5 6-0 205 185 29 Zachary Hurley OF Ohio State Springboro, OH Springboro, OH Jeff Urlaub L/L Linden Ganyon L/L Linden, CA R/R L/L R-175 6-1 175 175 31 Aaron Judge Todd McInnis 1B RHP RHP RHP Rosuthern Miss. Brandon, MS Brandon, MS Brandon, MS R/R R/R R-1 170 6-1 170 170 33 Sean Murphy RHP Reystone Philadelphia, PA Philadelphia, PA R/R R-1 190 S/R R-1 190 6-1 190 190 35 Andrew Bailey RHP Concord Univ. Christiansburg, VA Christiansburg, VA R/R R/R R-1 185 6-1 185 190 36 Bobby Geren 3B San Ramon Valley HS Danville, CA L/R 6-1 185 Danville, CA R/R 6-1 185 L/R 6-1 185 R/R 6-1 185 185 37 Daniel Petitti C C North Georgia Col & St. North Georgia Col & St. Roswell, GA R/R 6-1 190 R/R 6-1 190 R/R 6-1 190 R/R 6-1 190 38 Michael Fabiaschi 2B James Madison Torrington, CT R/R 6-1 190 R/R 6-1 190 R/R 6-1 190 R/R 6-1 190 R/R 6-1 190 40 <t< td=""><td>25</td><td>John Whitaker</td><td>OF</td><td>Kennesaw St.</td><td>Grovetown, GA</td><td>R/R</td><td>6-3</td><td>230</td></t<>	25	John Whitaker	OF	Kennesaw St.	Grovetown, GA	R/R	6-3	230
28 Ryan Pineda 2B Cal St. Northridge Las Vegas, NV R/R 6-0 185 29 Zachary Hurley OF Ohio State Springboro, OH L/L 6-0 205 30 Jeff Urlaub LHP Grand Canyon Scottsdale, AZ L/L 6-1 175 31 Aaron Judge 1B Linden HS Linden, CA R/R 6-7 230 32 Todd McInnis RHP Southern Miss. Brandon, MS R/R 6-1 170 33 Sean Murphy RHP Keystone Philadelphia, PA S/R 6-6 215 34 Aaron Larsen RHP Bethany Fallbrook, CA R/R 6-1 190 35 Andrew Bailey RHP Concord Univ. Christiansburg, VA R/R 6-5 210 36 Bobby Geren 3B San Ramon Valley HS Danville, CA R/R 6-1 185 37 Daniel Petititi C North Georgia Col & St. </td <td>26</td> <td>Jacob Brown</td> <td>LHP</td> <td>Georgia Southern</td> <td>Forest Hill, MD</td> <td>R/L</td> <td>6-2</td> <td>220</td>	26	Jacob Brown	LHP	Georgia Southern	Forest Hill, MD	R/L	6-2	220
29 Zachary Hurley OF Ohio State Springboro, OH L/L 6-0 205 30 Jeff Urlaub LHP Grand Canyon Scottsdale, AZ L/L 6-1 175 31 Aaron Judge 1B Linden HS Linden, CA R/R 6-7 230 32 Todd McInnis RHP Southern Miss. Brandon, MS R/R 6-1 170 33 Sean Murphy RHP Keystone Philadelphia, PA S/R 6-6 215 34 Aaron Larsen RHP Bethany Fallbrook, CA R/R 6-1 190 35 Andrew Bailey RHP Concord Univ. Christiansburg, VA R/R 6-5 210 36 Bobby Geren 3B San Ramon Valley HS Danville, CA L/R 6-1 185 37 Daniel Petitti C North Georgia Col & St. Roswell, GA R/R 6-1 190 38 Michael Fabiaschi 2B James Madison <td>27</td> <td>James Frankoff</td> <td>RHP</td> <td>UNC-Wilmington</td> <td>Raleigh, NC</td> <td>R/R</td> <td>6-5</td> <td>205</td>	27	James Frankoff	RHP	UNC-Wilmington	Raleigh, NC	R/R	6-5	205
30 Jeff Urlaub LHP Grand Canyon Scottsdale, AZ L/L 6-1 175 31 Aaron Judge 1B Linden HS Linden, CA R/R 6-7 230 32 Todd McInnis RHP Southern Miss. Brandon, MS R/R 6-1 170 33 Sean Murphy RHP Keystone Philadelphia, PA S/R 6-6 215 34 Aaron Larsen RHP Bethany Fallbrook, CA R/R 6-1 190 35 Andrew Bailey RHP Bethany Fallbrook, CA R/R 6-1 190 36 Bobby Geren 3B San Ramon Valley HS Danville, CA L/R 6-1 185 37 Daniel Petitti C North Georgia Col & St. Roswell, GA R/R 6-1 190 38 Michael Fabiaschi 2B James Madison Torrington, CT R/R 6-1 190 39 John Nester C C Clemson Gr	28	Ryan Pineda	2B	Cal St. Northridge	Las Vegas, NV	R/R	6-0	185
31 Aaron Judge 1B Linden HS Linden, CA R/R 6-7 230 32 Todd McInnis RHP Southern Miss. Brandon, MS R/R 6-1 170 33 Sean Murphy RHP Keystone Philadelphia, PA S/R 6-6 215 34 Aaron Larsen RHP Bethany Fallbrook, CA R/R 6-1 190 35 Andrew Bailey RHP Concord Univ. Christiansburg, VA R/R 6-5 210 36 Bobby Geren 3B San Ramon Valley HS Danville, CA L/R 6-1 185 37 Daniel Petitti C North Georgia Col & St. Roswell, GA R/R 6-1 185 38 Michael Fabiaschi 2B James Madison Torrington, CT R/R 5-11 185 39 John Nester C C Clemson Greer, SC R/R 6-1 210 40 Andrew Smith RHP Roswell HS	29	Zachary Hurley	OF	Ohio State	Springboro, OH	L/L	6-0	205
32 Todd McInnis RHP Southern Miss. Brandon, MS R/R 6-1 170 33 Sean Murphy RHP Keystone Philadelphia, PA S/R 6-6 215 34 Aaron Larsen RHP Bethany Fallbrook, CA R/R 6-1 190 35 Andrew Bailey RHP Concord Univ. Christiansburg, VA R/R 6-5 210 36 Bobby Geren 3B San Ramon Valley HS Danville, CA L/R 6-1 185 37 Daniel Petitti C North Georgia Col & St. Roswell, GA R/R 6-1 190 38 Michael Fabiaschi 2B James Madison Torrington, CT R/R 5-11 185 39 John Nester C Clemson Greer, SC R/R 6-1 210 40 Andrew Knapp C Granite Bay HS Granite Bay, CA R/R 6-1 175 41 Andrew Knapp C Granite Bay HS <td>30</td> <td>Jeff Urlaub</td> <td>LHP</td> <td>Grand Canyon</td> <td>Scottsdale, AZ</td> <td>L/L</td> <td>6-1</td> <td>175</td>	30	Jeff Urlaub	LHP	Grand Canyon	Scottsdale, AZ	L/L	6-1	175
33 Sean Murphy RHP Keystone Philadelphia, PA S/R 6-6 215 34 Aaron Larsen RHP Bethany Fallbrook, CA R/R 6-1 190 35 Andrew Bailey RHP Concord Univ. Christiansburg, VA R/R 6-5 210 36 Bobby Geren 3B San Ramon Valley HS Danville, CA L/R 6-1 185 37 Daniel Petitti C North Georgia Col & St. Roswell, GA R/R 6-1 190 38 Michael Fabiaschi 2B James Madison Torrington, CT R/R 6-1 190 39 John Nester C Clemson Greer, SC R/R 6-1 210 40 Andrew Knapp C Granite Bay HS Granite Bay, CA R/R 6-2 190 41 Andrew Knapp C Granite Bay HS Granite Bay, CA S/R 6-1 175 42 Louie Lechich OF St. Mary's HS </td <td>31</td> <td>Aaron Judge</td> <td>1B</td> <td>Linden HS</td> <td>Linden, CA</td> <td>R/R</td> <td>6-7</td> <td>230</td>	31	Aaron Judge	1B	Linden HS	Linden, CA	R/R	6-7	230
34 Aaron Larsen RHP Bethany Fallbrook, CA R/R 6-1 190 35 Andrew Bailey RHP Concord Univ. Christiansburg, VA R/R 6-5 210 36 Bobby Geren 3B San Ramon Valley HS Danville, CA L/R 6-1 185 37 Daniel Petititi C North Georgia Col & St. Roswell, GA R/R 6-1 190 38 Michael Fabiaschi 2B James Madison Torrington, CT R/R 5-11 185 39 John Nester C C Clemson Greer, SC R/R 6-1 210 40 Andrew Smith RHP Roswell HS Roswell, GA R/R 6-2 190 41 Andrew Knapp C Granite Bay HS Granite Bay, CA S/R 6-1 175 42 Louie Lechich OF St. Mary's HS Stockton, CA L/L 6-3 185 43 Spencer Haynes SS Brandon HS <td>32</td> <td>Todd McInnis</td> <td>RHP</td> <td>Southern Miss.</td> <td>Brandon, MS</td> <td>R/R</td> <td>6-1</td> <td>170</td>	32	Todd McInnis	RHP	Southern Miss.	Brandon, MS	R/R	6-1	170
35 Andrew Bailey RHP Concord Univ. Christiansburg, VA R/R 6-5 210 36 Bobby Geren 3B San Ramon Valley HS Danville, CA L/R 6-1 185 37 Daniel Petitti C North Georgia Col & St. Roswell, GA R/R 6-1 190 38 Michael Fabiaschi 2B James Madison Torrington, CT R/R 5-11 185 39 John Nester C Clemson Greer, SC R/R 6-1 210 40 Andrew Smith RHP Roswell HS Roswell, GA R/R 6-2 190 41 Andrew Knapp C Granite Bay HS Granite Bay, CA S/R 6-1 175 42 Louie Lechich OF St. Mary's HS Stockton, CA L/L 6-3 185 43 Spencer Haynes SS Brandon HS Valrico, FL R/R 5-10 160 44 Lonnie Kauppila SS Burbank HS <td>33</td> <td>Sean Murphy</td> <td>RHP</td> <td>Keystone</td> <td>Philadelphia, PA</td> <td>S/R</td> <td>6-6</td> <td>215</td>	33	Sean Murphy	RHP	Keystone	Philadelphia, PA	S/R	6-6	215
36 Bobby Geren 3B San Ramon Valley HS Danville, CA L/R 6-1 185 37 Daniel Petitti C North Georgia Col & St. Roswell, GA R/R 6-1 190 38 Michael Fabiaschi 2B James Madison Torrington, CT R/R 5-11 185 39 John Nester C Clemson Greer, SC R/R 6-1 210 40 Andrew Smith RHP Roswell HS Roswell, GA R/R 6-2 190 41 Andrew Knapp C Granite Bay HS Granite Bay, CA S/R 6-1 175 42 Louie Lechich OF St. Mary's HS Stockton, CA L/L 6-3 185 43 Spencer Haynes SS Brandon HS Valrico, FL R/R 5-10 160 44 Lonnie Kauppila SS Burbank HS Burbank, CA R/R 6-1 175 45 Krey Bratsen CF Bryan HS <th< td=""><td>34</td><td>Aaron Larsen</td><td>RHP</td><td>Bethany</td><td>Fallbrook, CA</td><td>R/R</td><td>6-1</td><td>190</td></th<>	34	Aaron Larsen	RHP	Bethany	Fallbrook, CA	R/R	6-1	190
37 Daniel Petitti C North Georgia Col & St. Roswell, GA R/R 6-1 190 38 Michael Fabiaschi 2B James Madison Torrington, CT R/R 5-11 185 39 John Nester C Clemson Greer, SC R/R 6-1 210 40 Andrew Smith RHP Roswell HS Roswell, GA R/R 6-2 190 41 Andrew Knapp C Granite Bay HS Granite Bay, CA S/R 6-1 175 42 Louie Lechich OF St. Mary's HS Stockton, CA L/L 6-3 185 43 Spencer Haynes SS Brandon HS Valrico, FL R/R 5-10 160 44 Lonnie Kauppila SS Burbank HS Burbank, CA R/R 6-1 175 45 Krey Bratsen CF Bryan HS Bryan, TX R/R 6-1 160 46 Tyler Skulina RHP Walsh Jesuit HS Str	35	Andrew Bailey	RHP	Concord Univ.	Christiansburg, VA	R/R	6-5	210
38 Michael Fabiaschi 2B James Madison Torrington, CT R/R 5-11 185 39 John Nester C Clemson Greer, SC R/R 6-1 210 40 Andrew Smith RHP Roswell HS Roswell, GA R/R 6-2 190 41 Andrew Knapp C Granite Bay HS Granite Bay, CA S/R 6-1 175 42 Louie Lechich OF St. Mary's HS Stockton, CA L/L 6-3 185 43 Spencer Haynes SS Brandon HS Valrico, FL R/R 5-10 160 44 Lonnie Kauppila SS Burbank HS Burbank, CA R/R 6-1 175 45 Krey Bratsen CF Bryan HS Bryan, TX R/R 6-1 160 46 Tyler Skulina RHP Walsh Jesuit HS Strongsville, OH R/R 6-2 250 47 Tony McClendon OF Fullerton College San	36	Bobby Geren	3B	San Ramon Valley HS	Danville, CA	L/R	6-1	185
39 John Nester C Clemson Greer, SC R/R 6-1 210 40 Andrew Smith RHP Roswell HS Roswell, GA R/R 6-2 190 41 Andrew Knapp C Granite Bay HS Granite Bay, CA S/R 6-1 175 42 Louie Lechich OF St. Mary's HS Stockton, CA L/L 6-3 185 43 Spencer Haynes SS Brandon HS Valrico, FL R/R 5-10 160 44 Lonnie Kauppila SS Burbank HS Burbank, CA R/R 6-1 175 45 Krey Bratsen CF Bryan HS Bryan, TX R/R 6-1 160 46 Tyler Skulina RHP Walsh Jesuit HS Strongsville, OH R/R 6-6 250 47 Tony McClendon OF Fullerton College San Ramon, CA R/R 6-2 195 48 Zach Johnson 3B Ohlone College San Ramon		Daniel Petitti	-		Roswell, GA	R/R		
40 Andrew Smith RHP Roswell HS Roswell, GA R/R 6-2 190 41 Andrew Knapp C Granite Bay HS Granite Bay, CA S/R 6-1 175 42 Louie Lechich OF St. Mary's HS Stockton, CA L/L 6-3 185 43 Spencer Haynes SS Brandon HS Valrico, FL R/R 5-10 160 44 Lonnie Kauppila SS Burbank HS Burbank, CA R/R 6-1 175 45 Krey Bratsen CF Bryan HS Bryan, TX R/R 6-1 160 46 Tyler Skulina RHP Walsh Jesuit HS Strongsville, OH R/R 6-6 250 47 Tony McClendon OF Fullerton College San Dimas, CA R/R 6-2 195 48 Zach Johnson 3B Ohlone College San Ramon, CA R/R 5-11 200 49 Nicholas Rosso OF Lincoln HS <	38	Michael Fabiaschi		James Madison	Torrington, CT	R/R	5-11	185
41 Andrew Knapp C Granite Bay HS Granite Bay, CA S/R 6-1 175 42 Louie Lechich OF St. Mary's HS Stockton, CA L/L 6-3 185 43 Spencer Haynes SS Brandon HS Valrico, FL R/R 5-10 160 44 Lonnie Kauppila SS Burbank HS Burbank, CA R/R 6-1 175 45 Krey Bratsen CF Bryan HS Bryan, TX R/R 6-1 160 46 Tyler Skulina RHP Walsh Jesuit HS Strongsville, OH R/R 6-6 250 47 Tony McClendon OF Fullerton College San Dimas, CA R/R 6-2 195 48 Zach Johnson 3B Ohlone College San Ramon, CA R/R 5-11 200 49 Nicholas Rosso OF Lincoln HS Stockton, CA L/L 6-1 180	39	John Nester	С	Clemson	Greer, SC	R/R	6-1	210
42 Louie Lechich OF St. Mary's HS Stockton, CA L/L 6-3 185 43 Spencer Haynes SS Brandon HS Valrico, FL R/R 5-10 160 44 Lonnie Kauppila SS Burbank HS Burbank, CA R/R 6-1 175 45 Krey Bratsen CF Bryan HS Bryan, TX R/R 6-1 160 46 Tyler Skulina RHP Walsh Jesuit HS Strongsville, OH R/R 6-6 250 47 Tony McClendon OF Fullerton College San Dimas, CA R/R 6-2 195 48 Zach Johnson 3B Ohlone College San Ramon, CA R/R 5-11 200 49 Nicholas Rosso OF Lincoln HS Stockton, CA L/L 6-1 180		Andrew Smith		Roswell HS	Roswell, GA			
43 Spencer Haynes SS Brandon HS Valrico, FL R/R 5-10 160 44 Lonnie Kauppila SS Burbank HS Burbank, CA R/R 6-1 175 45 Krey Bratsen CF Bryan HS Bryan, TX R/R 6-1 160 46 Tyler Skulina RHP Walsh Jesuit HS Strongsville, OH R/R 6-6 250 47 Tony McClendon OF Fullerton College San Dimas, CA R/R 6-2 195 48 Zach Johnson 3B Ohlone College San Ramon, CA R/R 5-11 200 49 Nicholas Rosso OF Lincoln HS Stockton, CA L/L 6-1 180	41	Andrew Knapp	С	Granite Bay HS	Granite Bay, CA			175
44 Lonnie Kauppila SS Burbank HS Burbank, CA R/R 6-1 175 45 Krey Bratsen CF Bryan HS Bryan, TX R/R 6-1 160 46 Tyler Skulina RHP Walsh Jesuit HS Strongsville, OH R/R 6-6 250 47 Tony McClendon OF Fullerton College San Dimas, CA R/R 6-2 195 48 Zach Johnson 3B Ohlone College San Ramon, CA R/R 5-11 200 49 Nicholas Rosso OF Lincoln HS Stockton, CA L/L 6-1 180				St. Mary's HS	Stockton, CA			
45 Krey Bratsen CF Bryan HS Bryan, TX R/R 6-1 160 46 Tyler Skulina RHP Walsh Jesuit HS Strongsville, OH R/R 6-6 250 47 Tony McClendon OF Fullerton College San Dimas, CA R/R 6-2 195 48 Zach Johnson 3B Ohlone College San Ramon, CA R/R 5-11 200 49 Nicholas Rosso OF Lincoln HS Stockton, CA L/L 6-1 180	43	Spencer Haynes	SS	Brandon HS	Valrico, FL	R/R	5-10	160
46 Tyler Skulina RHP Walsh Jesuit HS Strongsville, OH R/R 6-6 250 47 Tony McClendon OF Fullerton College San Dimas, CA R/R 6-2 195 48 Zach Johnson 3B Ohlone College San Ramon, CA R/R 5-11 200 49 Nicholas Rosso OF Lincoln HS Stockton, CA L/L 6-1 180	44	Lonnie Kauppila	SS	Burbank HS	Burbank, CA	R/R	6-1	175
47 Tony McClendon OF Fullerton College San Dimas, CA R/R 6-2 195 48 Zach Johnson 3B Ohlone College San Ramon, CA R/R 5-11 200 49 Nicholas Rosso OF Lincoln HS Stockton, CA L/L 6-1 180		Krey Bratsen		Bryan HS	Bryan, TX			
48 Zach Johnson 3B Ohlone College San Ramon, CA R/R 5-11 200 49 Nicholas Rosso OF Lincoln HS Stockton, CA L/L 6-1 180		Tyler Skulina		Walsh Jesuit HS	Strongsville, OH			
49 Nicholas Rosso OF Lincoln HS Stockton, CA L/L 6-1 180					,			
				Ohlone College	San Ramon, CA			
50 Thomas Walz RHP Kansas Omaha, NE R/R 6-0 175								
	50	Thomas Walz	RHP	Kansas	Omaha, NE	R/R	6-0	175

Bold indicated players signed

ORGANIZATIONAL PLAYERS

RONY ACEVEDO (LUGO)

RHP

Born: San Cristobal, Dominican Republic, September 18, 1988; Home: San Cristobal, Dominican Republic

Bats: Right; Throws: Right; Height: 6-2; Weight: 165 Obtained: Signed as a non-drafted free agent, March 26, 2008

Signed by Juan Carlos De La Cruz.

Year	Club	W	L	ERA	G	GS	CG	SHO	SV	IP	Н	R	ER	HR	HB	BB	IBB	SO	WP	BK
2008	DSL A's-2 (R)	1	2	4.67	14	8	0	0	1	44.1	40	25	23	2	6	27	1	49	11	_2
2009	DSL A's (R)	0	0	4.26	2	1	0	0	0	6.1	7	4	3	0	1	0	0	8	0	0
	AZL A's (R)	1	1	7.67	19	1	0	0	0	31.2	47	31	27	3	4	14	0	22	7	0
2010	2010 (Injured – Did Not Play)																			

JOSELITO ADAMES (RIVAS)

RHP

Born: Elias Pina, Dominican Republic, November, 26, 1988; Home: Elias Pina, Dominican Republic

Bats: Right; Throws: Right; Height: 6-3; Weight: 175

Obtained: Signed as a non-drafted free agent, September 4, 2006

Signed by Juan Carlos De La Cruz.

Year	Club	W	L	ERA	G	GS	CG	SHO	SV	IP	Н	R	ER	HR	HB	BB	IBB	SO	WP	BK
2007	DSL A's-2 (R)	1	4	5.11	15	12	0	0	0	37.0	42	28	21	3	3	38	0	44	4	0
2008	DSL A's-1 (R)	0	0	0.00	1	1	0	0	0	4.0	2	0	0	0	0	2	0	5	1	0
	AZL A's (R)	0	3	8.31	14	3	0	0	0	30.1	45	39	28	0	0	17	0	20	8	3
2009	Stockton (A)	0	0	4.50	1	0	0	0	0	4.0	2	2	2	0	0	2	0	3	0	0
	Vancouver (A)	5	6	6.47	16	16	0	0	0	72.1	92	57	52	3	9	32	0	40	9	0
2010	AZL A's (R)	2	4	5.26	15	11	0	0	0	53.0	56	37	31	0	3	18	0	59	13	1

CHRISTOPHER MATHEW AFFINITO

С

Born: East Brunswick, New Jersey, February 10, 1987; Home: Edison, New Jersey

Bats: Right; Throws: Right; Height: 6-2; Weight: 260 Obtained: Signed as a non-drafted free agent, June 18, 2009

Graduated from East Brunswick HS...attended Seton Hall University... earned second team All-NJCBA in 2008 and All-Big East and All-NJCBA first team honors in 2009...signed by Marc Sauer...finished ranked seventh in the Arizona League in RBI and tied for seventh in strikeouts in 2009.

Year	Club	AVG.	G	AB	R	Н	2B	3B	HR	RBI	SH	SF	HP	BB	SO	SB	CS S	SLG	OBP	Ε
2009	AZL A's (R)	.300	48	180	21	54	11	1	5	36	0	3	3	18	56	0	1.	456	.368	4
2010	Vancouver (A)	.320	16	50	5	16	3	0	1	7	0	1	3	15	17	0	0.	.440	.493	1
	Kane County (A)	.167	32	108	11	18	4	0	3	14	1	2	1	12	51	0	0.	.287	.252	5
	AZL A's (R)	.286	9	28	9	8	1	0	3	10	0	0	0	10	12	0	0.	.643	.474	0

ANTHONY PETE ALIOTTI

IF.

Born: February 16, 1987; Boise, Idaho; Home: Concord, California

Bats: Left; Throws: Left; Height: 6-1; Weight: 214

Obtained: Selected in the 15th round of the 2009 First-Year Player Draft

Graduated from De La Salle HS (Concord, CA)...attended St. Mary's College...was an honorable mention selection on the All-WCC team for St. Mary's in 2009...signed by Jermaine Clark...ranked 10th among all A's minor leaguers in batting average, second in on-base percentage, third in walks, seventh in RBI and tied for eighth in hits and doubles in 2010.

Year	Club	AVG.	G	AB	R	Н	2B	3B	HR	RBI	SH	SF	HP	BB	SO	SB	CS	SLG	OBP	Ε
2009	Vancouver (A)	.239	60	218	19	52	8	0	0	25	2	2	3	36	63	6	1	.275	.351	5
2010	Kane County (A)	.278	133	478	75	133	29	2	5	77	3	7	7	92	132	14	4	.379	.397	11

ANDRES AVILA (NAVARRO)

RHP

Born: Guaymas, Sonora, Mexico, June 20, 1990; Home: Guaymas, Sonora, Mexico

Bats: Right; Throws: Right; Height: 6-0; Weight: 185

Obtained: Signed as a free agent to a minor league contract, April 5, 2010

Signed by Craig Weissman...played for the Caneros de los Mochis of the Mexican Pacific League following the 2010 season.

OF

 Year
 Club
 W
 L
 ERA
 G
 GS
 CG
 SHO
 SV
 IP
 H
 R
 ER
 HR
 HB
 BB
 IBB
 SO
 WP
 BI

 2010
 AZLA'S (R)
 0
 2
 5.65
 12
 0
 0
 0
 2
 14.1
 13
 12
 9
 1
 2
 6
 0
 16
 4

ANDREW BAILEY RHP

Goes by "Drew"

Born: Christiansburg, Virginia, March 30, 1989; Home: Christiansburg, Virginia

Bats: Right; Throws: Right; Height: 6-5; Weight: 210

Obtained: Selected in the 35th round of the 2010 First-Year Player Draft

Graduated from Christiansburg HS (VA)...attended Concord University...signed by Marcus Cayenne.

 Year
 Club
 W
 L
 ERA
 G
 GS
 CG
 SHO
 SV
 IP
 H
 R
 ER
 HR
 HB
 BB
 IBB
 SO
 WP
 BK

 2010
 AZLA'S (R)
 0
 0
 4.38
 7
 0
 0
 0
 12.1
 9
 11
 6
 0
 3
 11
 2
 11
 1
 0

TRAVIS JORDAN BANWART RHP

Born: Wichita, Kansas, February 14, 1986; Home: Wichita, Kansas

Bats: Right; Throws: Right; Height: 6-3; Weight: 212

Obtained: Selected in the 4th round of the 2007 First-Year Player Draft

Graduated from Goddard HS (KS)...attended Wichita State University...signed by Jeremy Scheid...named Texas League pitcher of the week from August 3-10 and named to the TL Mid-season All-Star Team in 2009...tied for sixth among all 2009 A's minor league pitchers with 10 wins and finished sixth in innings pitched...was named to the 2010 TL mid-season All-Star Team...ranked seventh among A's farmhands in ERA, fifth in strikeouts and second in innings pitched in 2010...played for the Phoenix Desert Dogs of the Arizona Fall League following the 2010 season.

Year	Club	W	L	ERA	G	GS	CG	SHO	SV	ΙP	Н	R	ER	HR	HB	BB	IBB	SO	WP	BK
2007	Kane County (A)	2	1	2.60	12	6	0	0	1	45.0	36	21	13	2	0	10	0	41	2	0
2008	Kane County (A)	2	3	2.38	7	7	1	0	0	41.2	39	15	11	0	1	11	0	41	2	0
	Stockton (A)	2	4	4.45	14	14	0	0	0	58.2	63	35	29	7	0	32	0	54	4	0
2009	Sacramento	0	1	10.50	1	1	0	0	0	6.0	11	7	7	0	0	1	0	5	0	0
	Midland (AA)	10	5	4.89	27	27	0	0	0	140.0	165	87	76	13	4	44	1	77	13	0
2010	Midland (AA)	5	5	2.92	14	14	0	0	0	83.1	71	36	27	7	3	31	0	59	4	0
	Sacramento (AAA)	4	2	4.81	15	11	0	0	0	73.0	78	40	39	9	1	29	4	71	3	0

JEREMY LEE BARFIELD

Born: Houston, Texas, July 12, 1988; Home: Spring, Texas Bats: Right; Throws: Right; Height: 6-5; Weight: 251

Obtained: Selected in the 8th round of the 2008 First-Year Player Draft

Graduated from Klein HS (TX)...attended San Jacinto College...signed by Blake Davis...ranked among Northwest League leaders in RBI (T-5th) and doubles (T-10th) in 2008...named to 2009 Midwest League mid-season All-Star team...ranked among A's farmhands in 2010 in RBI (3rd), hits (T-5th), total bases (7th) and home runs (7th).

Year	Club	AVG.	G	AB	R	Н	2B	3B	HR	RBI	SH	SF	HP	BB	SO	SB	CS	SLG	OBP	Ε
2008	Vancouver (A)	.271	69	251	28	68	17	0	3	41	2	1	1	26	42	5	3	.375	.341	5
2009	Kane County (A)	.262	116	404	48	106	23	2	8	52	0	4	4	48	98	1	5	.389	.343	9
2010	Stockton (A)	.272	135	508	72	138	21	1	17	92	1	11	6	52	93	1	1	.417	.340	11

DONALD EARL BARHAM LHP

Goes by "Trey"

Born: Norfolk, Virginia, November 7, 1985; Home: Portsmouth, Virginia

Bats: Left; Throws: Left; Height: 6-0; Weight: 238

Obtained: Selected in the 25th round of the 2008 First-Year Player Draft

Graduated from Greenbrier Christian Academy (VA)...graduated from Virginia Military Institute...signed by Matt Ranson.

Year	Club	W	L	ERA	G	GS	CG	SHO	SV	IP	Н	R	ER	HR	HB	BB	IBB	SO	WP	BK
2008	Vancouver (A)	4	4	3.46	20	7	0	0	0	52.0	51	23	20	1	5	17	0	36	7	0
2009	Kane County (A)	4	1	1.24	28	1	0	0	2	43.2	26	7	6	1	1	11	1	41	1	0
2010	Stockton (A)	3	2	2.77	59	0	0	0	1	68.1	67	30	21	5	3	19	2	56	2	0

JOE W. BATEMAN RHP

See biography in 2011 Non-Roster Players section.

MICHAEL JOSEPH BENACKA

Born: Chicago, Illinois, August 2, 1982; Home: Algonquin, Illinois

Bats: Right; Throws: Right; Height: 6-1; Weight: 221

Obtained: Signed as a free agent to a minor league contract, July 23, 2008

Graduated from Marian Central Catholic HS...attended Lindenwood University...named to the 2009 Texas League mid-season All-Star Team...finished ranked 10th in saves among 2010 A's farmhands...played for the Phoenix Desert Dogs of the Arizona Fall League following the 2010 season.

Year	Club	W	L	ERA	G	GS	CG	SHO	SV	IP	Н	R	ER	HR	HB	BB	IBB	SO	WP	BK
2008	Stockton (A)	4	2	2.39	15	0	0	0	0	26.1	18	8	7	4	3	11	1	37	4	0
2009	Sacramento (AAA)	0	1	1.98	10	0	0	0	0	13.2	6	3	3	0	3	6	0	18	4	0
	Midland (AA)	3	0	2.74	45	0	0	0	4	65.2	52	21	20	0	2	32	2	72	8	0
2010	Sacramento (AAA)	6	2	4.08	40	0	0	0	5	46.1	30	22	21	5	2	39	3	61	9	0

JEFFREY MARSHALL BERCUME JR.

OF

RHP

Born: Worcester, Massachusetts, June 15, 1987; Home: Leicester, Massachusetts

Bats: Left; Throws: Right; Height: 5-8; Weight: 175

Obtained: Signed as a free agent to a minor league contract, May 17, 2010

Signed by Craig Weissmann.

3B HR RBI HP BB SO Year Club AB 2B SH SF SB CS SLG OBP 2010 Vancouver (A) .280 65 254 31 71 10 3 0 38 10 4 343 345

JOSH C. BOWMAN

RHP

Born: St. Petersburg, Florida, Sept. 9, 1988; Home: St. Petersburg, Florida

Bats: Right; Throws: Right; Height: 6-3; Weight: 210

Obtained: Selected in the 10th round of the 2010 First-Year Player Draft

Graduated from Northeast HS (FL)...attended the University of Tampa...named to CoSIDA ESPN The Magazine Academic All-District first team as a sophomore...signed by Trevor Schaffer.

Year Club W L ERA G GS CG SHO SV IP н R ER HR HB BB IBB SO 2010 0 0 0.00 1 0 0 0 1.0 0 0 0 0 0 0 2 0 AZL A's (R) 0 0 0 Vancouver (A) 0 2 3.74 14 0 0 0 0 21.2 29 16 9 2 2 5 1 23 2 0

JACOB BROWN

LHP

Born: Baltimore, Maryland, Dec. 28, 1986; Home: Forest Hill, Missouri

Bats: Right; Throws: Left; Height: 6-2; Weight: 210

Obtained: Selected in the 26th round of the 2010 First-Year Player Draft

Graduated from North Harford HS (MD)...attended Pitt CC...attended Georgia Southern University...signed by Matt Ranson.

Year Club W ERA G GS CG SHO SV IP Н R ER HR HB BB IBB SO WP BK 29.2 2010 Vancouver (A) 3 1.82 19 0 0 24 9 31 2

FERNANDO J. CABRERA

RHP

See biography in 2011 Non-Roster Players section.

YORDY BASILLO CABRERA

IF

Born: Santo Domingo, Dominican Republic, Sept. 3, 1990; Home: Lakeland, Florida

Bats: Right; Throws: Right; Height: 6-4; Weight: 200

Obtained: Selected in the 2nd round of the 2010 First-Year Player Draft

Graduated from Lakeland SR HS (FL)...signed by Trevor Schaffer...played for the Leones de Ponce of the Puerto Rico Winter League following the 2010 season.

<u>Year Club</u> <u>AVG. G AB R H 2B 3B HR RBI SH SF HP BB SO SB CS SLG OBP E</u> 2010 AZLA'S (R) .188 5 16 3 3 1 0 0 0 0 0 0 4 5 0 0.250 .350 (

ANTHONY GUERINO SALVATORE CAPRA

LHP

Born: Wheat Ridge, Colorado, April 3, 1987; Home: Arvada, Colorado

Bats: Left; Throws: Left; Height: 6-1; Weight: 235

Obtained: Selected in the 4th round of the 2008 First-Year Player Draft.

Graduated from Arvada West HS (CO)...attended Wichita State University...signed by Yancy Ayres...earned Midwest League pitcher of the week honors from July 6-13, 2009...finished ranked third among all A's minor leaguers in ERA, ranked first in strikeouts and tied for third in innings pitched...ranked among Texas League leaders in games started (T-1st), opponents batting average (3st) and strikeouts (3st) in 2010...ranked among A's farmhands in ERA (10th). strikeouts (6th) and innings pitched (9th) in 2010.

Year	Club	W	L	ERA	G	GS	CG	SHO	S۷	ΙP	Н	R	ER	HR	HB	BB	IBB	SO	WP	BK
2008	Kane County (A)	4	3	4.22	10	10	0	0	0	49.0	48	25	23	3	2	22	0	39	6	0
2009	Kane County (A)	4	7	3.24	18	18	0	0	0	100.0	70	39	36	9	3	40	0	103	14	0
	Stockton (A)	2	2	3.12	9	9	0	0	0	52.0	42	24	18	6	2	21	0	67	4	1
2010	Midland (AA)	6	13	4.27	28	28	0	0	0	130.2	120	72	62	9	6	89	0	118	15	0

GARY ANDREW CARIGNAN RHP

Goes by "Andrew"

Born: New London, Connecticut, July 23, 1986; Home: Norwich, Connecticut

Bats: Right; Throws: Right; Height: 5-11; Weight: 233

Obtained: Selected in the 5th round of the 2007 First-Year Player Draft

Graduated from Nonwich (CT) Free Academy HS...attended University of North Carolina...led the ACC and tied for fourth nationally with 15 saves in 2006...was named All-ACC in 2007 after tying for the NCAA Division I lead with 18 saves...his great-grandfather, Augustine "Lefty" Dugas, played for the Pittsburgh Pirates (1930, 32), Philadelphia Phillies (1933) and Washington Senators (1934)...signed by A's scout Neil Avent...led the A's farm system in saves in 2008, which were tied for 11th in all of minor league baseball...was named to the Texas League All-Start team...also pitched for the Arizona Fall League Champion Phoenix Desert Dogs and led the league with six saves that year.

Year	Club	W	L	ERA	G	GS	CG	SHO	SV	IP	Н	R	ER	HR	НВ	BB	IBB	SO	WP	BK
2007	Kane County (A)	1	1	2.03	12	0	0	0	4	13.1	6	7	3	0	0	11	1	19	4	0
2008	Stockton (A)	1	1	0.90	9	0	0	0	4	10.0	5	1	1	0	1	5	0	17	1	0
	Midland (AA)	3	3	2.22	46	0	0	0	24	52.2	36	15	13	4	3	39	1	67	4	0
2009	Stockton (A)	0	0	4.50	2	0	0	0	0	2.0	1	1	1	0	0	3	0	2	0	0
2010	Stockton (A)	3	3	6.27	30	0	0	0	0	33.0	28	31	23	2	5	34	0	44	7	0

MATTHEW REESE CARSON

OF

See biography in 2011 Non-Roster Players section.

YUSUF ALI CARTER OF

Born: New York, New York, February 6, 1985; Home: Brooklyn, New York

Bats: Switch; Throws: Right; Height: 6-3; Weight: 228

Obtained: Selected in the Triple-A portion of the Rule 5 Draft, December 11, 2008

Graduated from Canarsie High School (NY)...attended El Paso Community College...originally selected by Chicago Cubs in the 12th round of the 2005 First-Year Player Draft...finished ranked among all 2009 As minor league players in batting average (3rd), slugging percentage (6th), home runs (8th) and on-base percentage (10th).

Year	Club	AVG.	G	AB	R	Н	2B	3B	HR	RBI	SH	SF	HP	ВВ	so	SB	CS	SLG	OBP	Ε
2005	Mesa (R)	.263	11	38	6	10	2	0	1	8	0	0	0	1	14	1	0	.395	.275	0
2006	Peoria (A)	.210	78	276	36	58	8	1	12	54	0	4	1	23	88	3	3	.377	.270	9
2007	Peoria (A)	.258	68	252	37	65	9	5	10	41	2	2	0	10	84	11	4	.452	.284	5
	Daytona (A)	.190	58	195	17	37	9	2	6	28	1	1	0	10	64	4	2	.349	.228	7
2008	Daytona (A)	.233	83	279	55	65	18	1	13	40	2	3	2	27	69	16	4	.444	.302	6
2009	Stockton (A)	.318	91	352	61	112	12	4	14	52	0	4	2	31	89	4	2	.494	.373	9
2010	Midland (AA)	.206	41	131	13	27	5	1	1	8	0	1	0	12	37	4	0	.282	.271	4
	AZL A's (R)	.333	3	9	1	3	1	0	0	4	0	1	0	1	1	0	0	.444	.364	0
	Stockton (A)	.278	48	180	32	50	14	0	13	42	0	1	1	12	51	1	0	.572	.325	2

JEILER CASTILLO RHP

Born: Barquisimeto, Venezuela, Oct. 26, 1987; Home: Barquisimeto, Venezuela

Bats: Right; Throws: Right; Height: 6-0; Weight: 155

Obtained: Selected in the 2nd round of the Triple-A phase of the 2010 Rule 5 draft from Houston

Was originally signed by Houston as a non-drafted free agent, April 25, 2006...signed by Astros scouts Pablo Torrealba and Orlando Fernandez...pitched for Leones del Caracas for the Venezuelan Winter League following the 2010 season.

Year	Club	W	L	ERA	G	GS	CG	SHO	S۷	IP	Н	R	ER	HR	НВ	ВВ	IBB	SO	WP	BK
2006	VSL Astros (R)	5	2	3.32	16	0	0	0	1	38.0	34	16	14	2	2	13	1	15	4	1
2007	VSL Astros (R)	1	3	2.69	13	11	0	0	1	67.0	69	30	20	3	3	16	1	33	5	1
2008	Greeneville (R)	0	3	5.66	13	0	0	0	0	20.2	23	20	13	2	1	21	0	18	5	0
2009	Greeneville (R)	1	1	5.61	19	0	0	0	3	33.2	44	26	21	5	1	14	0	34	6	0
2010	Tri-City (A)	0	0	3.18	3	0	0	0	0	5.2	7	3	2	1	0	3	0	6	4	0
	Greeneville (R)	3	3	4.21	18	2	0	0	1	36.1	40	19	17	3	0	9	0	21	4	0

Organizational Players, continued

LOGAN T. CHITWOOD RHP

Born: Kilgore, Texas, March 28, 1989; Home: Kilgore, Texas Bats: Right: Throws: Right: Height: 6-1: Weight: 185

Obtained: Selected in the 19th round of the 2010 First-Year Player Draft

Graduated from Kilgore HS (TX)...attended Navarro JC...attended University of Tennessee at Tyler...signed by Armann Brown.

Year	Club	W	L	ERA	G	GS	CG	SHO	SV	IP	Н	R	ER	HR	HB	BB	IBB	SO	WP	BK	
2010	AZL A's (R)	0	0	2.84	6	0	0	0	1	6.1	3	3	2	0	0	3	0	10	4	0	
	Vancouver (A)	1	1	4.66	9	0	0	0	1	9.2	12	5	5	1	1	4	0	6	1	0	

MICHAEL B. CHOICE OF

See biography in 2011 Non-Roster Players section.

JASON RYAN CHRISTIAN IF

Born: Cincinnati, Ohio, June 16, 1987; Home: Loveland, Ohio Bats: Left; Throws: Right; Height: 6-3; Weight: 187

Obtained: Selected in the 5th round of the 2008 First-Year Player Draft

Graduated from Loveland HS (OH)...attended University of Michigan...signed by Rich Sparks...ranked among Northwest League leaders in on-base percentage (7th) in 2008...named to the 2009 Midwest League mid-season All-Star team...ranked fourth in stolen bases among all A's minor leaguers in 2009.

Year	Club	AVG.	G	AB	R	Н	2B	3B	HR	RBI	SH	SF	HP	BB	SO	SB	CS	SLG	OBP	Ε
2008	Vancouver (A)	.291	62	213	27	62	16	1	4	24	1	1	2	39	65	13	1	.432	.404	18
	Kane County (A)	.320	6	25	3	8	1	0	0	1	0	0	0	0	8	0	0	.360	.320	1
2009	Kane County (A)	.261	86	330	51	86	12	4	7	46	3	3	1	41	69	28	3	.385	.341	13
2010	Stockton (A)	.162	12	37	5	6	0	0	0	2	0	0	0	7	10	1	1	.162	.295	1
	AZL A's (R)	.167	3	12	2	2	0	0	0	0	0	0	0	2	5	2	0	.167	.286	1
	Kane County (A)	.277	58	213	31	59	13	2	4	32	1	3	1	17	56	11	2	.413	.329	8

CHARLES VINCENT CHULK

RHP

See biography in 2011 Non-Roster Players section.

NEUDY CLIME (DE JESUS)

Born: Santo Domingo, Dominican Republic, February 1, 1989; Home: Santo Domingo, Dominican Republic

Bats: Right; Throws: Right; Height: 5-11; Weight: 185 Obtained: Signed as a non-drafted free agent, July 2, 2007

Signed by Juan Carlos De La Cruz.

Year	Club	AVG.	G	AB	R	Н	2B	3B	HR	RBI	SH	SF	HP	BB	SO	SB	CS	SLG	OBP	Ε
2008	DSL A's-2 (R)	.275	48	131	22	36	5	2	1	14	5	0	3	31	14	9	9	.366	.424	12
2009	AZL A's (R)	.244	41	127	18	31	1	1	0	8	3	0	2	13	40	11	2	.268	.324	17
2010	AZL A's (R)	.278	35	133	22	37	6	2	1	19	2	0	1	9	33	9	1	.376	.329	14

DUSTIN MICHAEL COLEMAN IF

Goes by "Dusty"

Born: Sioux Falls, South Dakota, April 20, 1987; Home: Sioux Falls, South Dakota

Bats: Right; Throws: Right; Height: 6-2; Weight: 211

Obtained: Selected in the 28th round of the 2008 First-Year Player Draft

Graduated from O'Gorman HS (SD)...attended Wichita State University...signed by Yancy Ayres...named to the 2009 Midwest League mid-season All-Star team...ranked ninth in stolen bases, tied for third in triples and 10th in extra-base hits and runs scored among all A's minor leaguers in 2009.

Year	Club	AVG.	G	AB	R	<u>H</u>	2B	3B	HR	RBI	SH	SF	HP	BB	SO	SB	CS	SLG	OBP	E
2008	AZL A's (R)	.222	7	27	4	6	0	0	1	5	0	0	1	2	10	1	1	.333	.300	2
	Vancouver (A)	.319	19	72	13	23	8	1	0	6	2	0	0	4	26	1	0	.458	.355	3
2009	Kane County (A)	.254	93	346	56	88	22	4	8	42	0	0	8	40	115	18	8	.410	.345	24
	Stockton (A)	.220	26	100	14	22	4	2	1	8	0	0	2	10	39	2	2	.330	.304	4
2010					(Ir	jured	– Dio	d Not	Play)										

Goes by "Rory"

Born: Welland, Ontario, September 7, 1991; Home: Welland, Ontario, Canada

Bats: Left; Throws: Right; Height: 6-2; Weight: 208

Obtained: Selected in the 30th round of the 2009 First-Year Player Draft

Attended Notre Dame College HS...signed by Matt Higginson...was named to the Arizona League post-season All-Star team in 2010...finished third in the AL in batting average and tied for fourth in OBP in 2010.

Year	Club	AVG.	G	AB	R	Н	2B	3B	HR	RBI	SH	SF	HP	BB	SO	SB	CS	SLG	OBP	Ε
2009	AZL A's (R)	.202	26	94	14	19	3	1	0	13	1	0	2	16	20	3	0	.255	.330	5
2010	AZL A's (R)	.340	41	156	25	53	12	4	1	31	0	4	0	20	33	4	3	.487	.406	3

JOSE CRISOTOMO (DIAZ)

OF

Born: San Pedro Macoris, Dominican Republic, April 20, 1989; Home: San Pedro Macoris, Dominican Republic

Bats: Left; Throws: Left; Height: 6-1; Weight: 176

Obtained: Signed as a non-drafted free agent, September 4, 2006

Signed by Amaurys Reyes.

Year	Club	AVG.	G	AB	R	Н	2B	3B	HR	RBI	SH	SF	HP	BB	SO	SB	CS	SLG	OBP	Ε
2007	DSL A's-1 (R)	.247	52	166	30	41	7	2	3	31	2	1	2	32	25	13	8	.367	.373	2
2008	DSL A's-1 (R)	.400	3	10	5	4	2	0	0	1	0	0	0	2	2	0	0	.600	.500	0
	AZL A's (R)	.308	28	104	17	32	5	3	0	9	0	1	0	13	24	8	6	.413	.381	3
2009	Vancouver (A)	.297	47	158	23	47	5	0	0	16	2	1	1	15	25	4	4	.329	.360	4
2010	Stockton (A)	.192	9	26	1	5	0	0	0	2	0	0	0	1	4	0	1	.192	.222	0
	Vancouver (A)	.267	13	45	4	12	0	0	0	4	1	0	0	1	9	1	2	.267	.283	0
	Kane County (A)	.260	49	173	23	45	4	2	0	25	9	0	0	10	17	6	4	.306	.301	2

CONNOR RICHARD CRUMBLISS

OF

Born: Arkansas City, Kansas, April 19, 1987; Home: Arkansas City, Kansas

Bats: Left; Throws: Right; Height: 5-8; Weight: 170

Obtained: Selected in the 30th round of the 2009 First-Year Player Draft

Graduated from Arkansas City HS...attended Emporia State University...signed by Yancy Ayres...in 2010, lead the Midwest League in walks and runs scored and finished ranked second in on-base percentage...ranked among 2010 A's farmhands in hits (T-8"), walks (1st), stolen bases (T-4"), runs scored (4th), doubles (T-6th) and OBP (1st).

Year	Club	AVG.	G	AB	R	Н	2B	3B	HR	RBI	SH	SF	HP	BB	SO	SB	CS	SLG	OBP	Ε
2009	Vancouver (A)	.293	57	205	40	60	9	4	2	25	2	4	1	0	28	11	2	.405	.425	7
	Kane County (A)	.280	14	50	11	14	4	1	0	3	1	0	3	0	9	2	1	.400	.438	2
2010	Kane County (A)	.271	134	491	95	133	30	2	5	56	5	6	6	126	92	24	8	.371	.421	11

GARY L. DALEY, JR. RHP

Born: Grass Valley, California, Nov. 1, 1985; Home: Grass Valley, California

Bats: Right; Throws: Right; Height: 6-3; Weight: 200

.273

7 11

2

3 0 0

2010 Springfield (AA)

Obtained: Signed as a free agent to a minor league contract, August 13, 2010

Graduated from Nevada Union HS (Grass Valley, CA)...attended Cal Poly, San Luis Obispo...was originally selected by St. Louis in the 3rd round of the June, 2006 First-Year Player Draft...ranked sixth-lowest among qualifying Cardinals minor league pitchers in ERA in 2006...pitched for the Surprise Rafters in the Arizona Fall League following the 2009 season...was released by St. Louis on July 22, 2010.

Year	Club	W	L	ERA	G	GS	CG	SHO	sv	ΙP	Н	R	ER	HR	НВ	ВВ	IBB	SO	WP	BK
2006	State College (A)	5	6	3.28	15	14	0	0	0	74.0	76	37	27	0	3	32	0	64	4	1
2007	Palm Beach (A)	3	3	4.94	12	12	0	0	0	58.1	57	37	32	3	6	44	0	39	3	0
	GCL Cardinals (R)	0	2	15.43	5	4	0	0	0	14.0	18	28	24	0	11	18	0	14	10	0
2008	Palm Beach (A)	0	0	6.75	4	0	0	0	0	2.2	1	2	2	0	5	4	0	1	2	0
	GCL Cardinals (R)	0	5	24.39	17	11	0	0	0	10.1	15	34	28	0	9	32	0	5	19	0
2009	Quad Cities (A)	4	3	6.93	32	10	0	0	0	76.2	89	65	59	7	6	51	0	72	12	0
	Springfield (AA)	0	2	4.76	9	0	0	0	0	11.1	9	6	6	1	1	7	0	7	3	0
2010	Springfield (AA)	3	11	6.70	20	18	0	0	0	88.2	117	81	66	10	18	53	2	62	6	0
	Midland (AA)	0	0	19.29	2	0	0	0	0	2.1	5	5	5	0	0	5	1	1	1	0
.,	•		_		_															_
Year	Club	AVG.	G	AB	R	<u>H</u>	2E	3 <u>3B</u>	HR	RBI	SH	SF	HP	BB	SO	SB	CS	SLG	OBP	<u>E</u>
2009	Springfield (AA)	.000	5	1	0	0	(0 (0	0	0	0	0	0	1	0	0	.000	.000	

2 0

0 .545 .333

ABRAHAM DE LEON (MONSERRATE)

Born: Azua, Dominican Republic, February 20, 1989; Home: Azua, Dominican Republic

Bats: Right; Throws: Right; Height: 6-0; Weight: 194

Obtained: Signed as a non-drafted free agent, October 4, 2006

Signed by Juan Carlos De La Cruz.

Year	Club	AVG.	G	AB	R	Н	2B	3B	HR	RBI	SH	SF	HP	BB	SO	SB	CS	SLG	OBP	Ε
2007	DSL A's-2 (R)	.285	48	158	25	45	8	0	0	16	3	1	7	18	29	10	6	.335	.380	5
2008	DSL A's-1 (R)	.245	56	139	21	34	5	1	0	13	2	1	5	32	18	10	4	.295	.401	10
2009	AZL A's (R)	.140	24	50	6	7	0	0	1	4	1	2	1	5	22	0	0	.200	.224	2
	DSL A's (R)	.222	5	9	1	2	0	0	0	1	0	0	0	1	1	0	0	.222	.300	1
2010	DSL A's (R)	.209	26	67	8	14	4	0	0	7	1	0	3	10	12	0	1	.269	.338	6
Year	Club	W	L	ERA	G	GS	CG S	OH	SV	ΙP	Н	R	ER	HR	HB	BB	IBB	SO	WP	BK
2008	DSL A's-1 (R)	0	0	0.00	1	0	0	0	1	1.0	0	0	0	0	0	1	0	1	1	0
2010	DSL A's (R)	0	0 4	0.50	1	0	0	0	0	0.2	3	3	3	0	0	1	0	0	0	0
	. ,																			

SCOTT LEE DEAL RHP

Born: Tacoma, Washington, December 11, 1986; Home: University Place, Washington

Bats: Right; Throws: Right; Height: 6-3; Weight: 211

Obtained: Selected in the 5th round of the 2005 First-Year Player Draft

Graduated from Curtis HS (WA) in 2005...signed by Darren Watkins...ranked second in the Northwest League in wins in 2006.

Year	Club	W	L	ERA	G	GS	CG	SHO	sv	IP	Н	R	ER	HR	НВ	ВВ	IBB	SO	WP	BK
2005	AZL A's (R)	1	2	4.97	9	7	0	0	0	25.1	34	17	14	2	4	12	0	19	2	0
2006	Vancouver (A)	8	4	3.91	15	15	0	0	0	76.0	73	37	33	3	8	17	0	35	2	0
2007	Kane County (A)	7	10	4.29	27	25	1	0	0	149.0	183	82	71	10	10	38	1	74	3	2
2008	Kane County (A)	6	6	4.73	32	17	0	0	1	121.2	131	69	64	19	4	40	2	86	6	0
2009	Kane County (A)	1	3	3.56	41	1	0	0	3	73.1	68	34	29	3	9	20	0	4	53	0
2010	Stockton (A)	3	4	3.15	39	1	0	0	1	68.2	61	29	24	6	9	23	2	44	7	2

GABE DEHOYOS RHP

See biography in 2011 Non-Roster Players section.

RASHUN DEONTE DIXON OF

Born: Jackson, Mississippi, August 27, 1990; Home: Terry, Mississippi

Bats: Right; Throws: Right; Height: 6-2; Weight: 234
Obtained: Selected in the 10th round of the 2008 First-Year Player Draft

Graduated from Terry HS (MS)...signed by Kelcey Mucker...ranked among Arizona League leaders in triples (T-1st), RBI (T-2nd) and home runs (3rd) in 2008...ranked among Northwest League leaders in strikeouts (4th) in 2009.

Year	Club	AVG.	G	AB	R	Н	2B	3B	HR	RBI	SH	SF	HP	BB	SO	SB	CS	SLG	OBP	Ε
2008	AZL A's (R)	.263	45	179	32	47	3	10	8	42	0	3	1	18	68	5	2	.525	.328	2
2009	Vancouver (A)	.214	57	196	25	42	7	0	2	16	0	2	2	23	73	6	4	.281	.300	1
2010	Kane County (A)	.275	119	444	69	122	18	3	8	54	0	2	11	58	135	9	7	.383	.371	4

RYAN SCOTT DOOLITTLE RHP

Born: Tabernacle, New Jersey, March 25, 1988; Home: Tabernacle, New Jersey

Bats: Right; Throws: Right; Height: 6-2; Weight: 194

Obtained: Selected in the 26th round of the 2008 First-Year Player Draft

Graduated from Seneca HS (NJ)...attended Cumberland County College...signed by Marc Sauer.

Year	Club	W	L	ERA	G	GS	CG	SHO	SV	IP	Н	R	ER	HR	HB	BB	IBB	SO	WP	BK
2008	AZL A's (R)	2	3	4.44	14	7	0	0	0	46.2	50	28	23	2	2	10	0	36	3	0
2009	, ,									(Injur	ed – I	Did N	ot Pla	y)						
2010	Vancouver (A)	2	0	0.00	6	0	0	0	0	16.0	7	3	0	0	0	1	0	18	0	0
	Kane County (A)	0	0	4.07	18	0	0	0	2	24.1	34	11	11	3	2	1	1	19	1	0

454 > 2011 OAKLAND ATHLETICS MEDIA GUIDE

С

RHP

RHP

С

OMAR DURAN (CASTILLO) LHP

Born: San Francisco De Macoris, Dominican Republic, Feb. 26, 1990; Home: San Francisco De Macoris, Dominican Republic

Bats: Left; Throws: Left; Height: 6-3; Weight: 180

Obtained: Signed as a non-drafted free agent, November 28, 2007

Signed by Raymond Abreu...was named to the Arizona League post-season All-Star team in 2010...finished ranked fourth among AL leaders in SO/9.0 IP in 2010.

Year	Club	W	L	ERA	G	GS	CG	SHO	S۷	IP	Н	R	ER	HR	НВ	BB	IBB	SO	WP	BK
2008	DSL A's-2 (R)	1	4	5.71	11	9	0	0	0	34.2	29	24	22	0	5	34	1	37	9	1
2009	AZL A's (R)	1	1	5.40	12	1	0	0	0	15.0	14	17	9	0	3	11	0	21	5	3
	DSL A's (R)	0	0	1.00	3	1	0	0	0	9.0	2	2	1	0	0	3	0	14	6	1
2010	AZL A's (R)	3	1	2.01	14	2	0	0	0	40.1	33	20	9	0	4	17	0	54	10	1

WILLIAM MAYS EYRE

See biography in 2011 Non-Roster Players section.

MICHAEL JOHN FABIASCHI

Born: Torrington, Connecticut, August 17, 1988; Home: Torrington, Connecticut

Bats: Right; Throws: Right; Height: 5-11; Weight: 185

Obtained: Selected in the 38th round of the 2010 First-Year Player Draft

Graduated from Torrington HS (CT)...attended James Madison University...named first-team All-Colonial Athletic Association as a junior...signed by Neil Avent.

Year Club AB 3B HR RBI SH HP BB SO SB CS SLG OBP 2010 Vancouver (A) .234 31 94 13 22 3 17 25 2 2 .319 .374

DANIEL A. FARQUHAR

See biography in 2011 Non-Roster Players section.

SETH S. FRANKOFF RHP

Born: Raleigh, North Carolina, August 27, 1988; Home: Raleigh, North Carolina

Bats: Right; Throws: Right; Height: 6-5; Weight: 205

Obtained: Selected in the 27th round of the 2010 First-Year Player Draft

Graduated from Apex HS (NC)...attended University of North Carolina Wilmington...signed by Neil Avent.

Year	Club	W	L	ERA	G	GS	CG	SHO	SV	IP	Н	R	ER	HR	HB	BB	IBB	SO	WP	BK
2010	AZL A's (R)	2	3	2.28	8	4		0 0) (27.2	14	8	7	0	1	14	0	35	6	1
	Vancouver (A)	3	2	3.30	7	7	7	0 0) (30.0	31	13	11	0	1	13	0	31	0	1

JOEL GALARRAGA (RUIZ)

Born: Havana, Cuba, March 20, 1982; Home: Vera Cruz, Mexico

Bats: Right; Throws: Right; Height: 5-11; Weight: 196

Obtained: Purchased the rights to his contract, December 8, 2008

Spent the 2007 and 2008 seasons with Minatitlan of the Mexican League.

Year	Club	AVG.	G	AB	R	Н	2B	3B	HR	RBI	SH	SF	HP	BB	SO	SB	CS	SLG	OBP	Ε
2009	Sacramento (AAA)	.357	13	42	9	15	3	1	0	6	1	0	1	6	10	0	1	.476	.449	1
2010	AZL A's (R)	.197	19	61	8	12	2	0	0	5	0	1	1	7	18	3	0	.230	.286	2
	Stockton (A)	.235	5	17	2	4	0	0	0	0	0	0	0	1	3	0	0	.235	.278	0

LEONARDO JOSE GIL

Born: Barquisimeto, Lara, Venezuela, August 18, 1987; Home: Barquisimeto, Lara, Venezuela

Bats: Right; Throws: Right; Height: 6-1; Weight: 200

Obtained: Signed as a non-drafted free agent, January 16, 2006

Signed by Julio Franco...ranked among A's organizational leaders in 2010 in RBI (10th), triples (T-6th) and slugging percentage (9th)....pitched for Leones del Caracas for the Venezuelan Winter League following the 2010 season.

Organizational Players, continued

Year	Club	AVG.	G	AB	R	Н	2B	3B	HR	RBI	SH	SF	HP	BB	SO	SB	CS	SLG	OBP	Ε
2006	DSL A's-1 (R)	.308	50	182	26	56	4	1	0	15	0	1	2	13	32	3	1	.341	.359	11
2007	AZL A's (R)	.257	39	140	22	36	5	4	0	20	1	0	2	14	39	5	2	.350	.333	13
2008	AZL A's (R)	.235	23	81	10	19	6	0	1	10	1	2	2	12	19	2	0	.346	.340	9
	Vancouver (A)	.208	25	72	5	15	3	0	1	8	1	2	3	10	29	1	1	.292	.322	4
2009	Kane County (A)	.263	53	217	27	57	8	1	1	15	2	0	3	16	46	9	8	.323	.322	6
	Vancouver (A)	.250	9	32	8	8	1	2	0	8	0	1	1	4	8	0	0	.406	.342	4
2010	Kane County (A)	.252	117	437	63	110	26	6	13	72	2	10	6	26	107	4	2	.428	.296	17
Year	Club	w	L	ERA	G	GS	CG S	НО	sv	ΙP	н	R	ER	HR	НВ	ВВ	IBB	SO	WP	BK
2010	Kane County (A)	0	1 1	3.50	1	0	0	0	0	0.2	0	1	1	0	0	4	0	1	0	0

ROBERT LAWRENCE GILLIAM

RHP

Born: Manassas, Virginia, November 29, 1987; Home: Chapel Hill, North Carolina

Bats: Right; Throws: Right; Height: 6-1; Weight: 216

Obtained: Selected in the 8th round of the 2009 First-Year Player Draft

Graduated from East Chapel Hill HS...attended the University of North Carolina at Greensboro...signed by Neil Avent.

Year	Club	W	L	ERA	G	GS	CG	SHO	SV	ΙP	Н	R	ER	HR	HB	BB	IBB	SO	WP	BK
2009	AZL A's (R)	0	1	0.00	2	0	0	0	0	3.0	4	3	0	0	1	0	0	2	0	0
	Vancouver (A)	2	0	5.19	6	0	0	0	0	8.2	9	5	5	1	0	5	0	11	1	0
2010	Kane County (A)	7	6	3.89	24	18	0	0	0	111.0	105	53	48	7	7	35	0	101	10	2

MICHAEL PAUL GILMARTIN

IF

Born: Moorpark, California, July 14, 1987; Home: Moorpark, California Bats: Switch; Throws: Right; Height: 5-11; Weight: 188

Obtained: Selected in the 27th round of the 2009 First-Year Player Draft

Graduated from Crespi Carmelite HS (Encino, CA)...attended Wofford College...signed Neil Avent...in 2010 ranked ninth among A's organizational leaders in stolen bases, and tied for sixth in doubles.

Year	Club	AVG.	G	AB	R	Н	2B	3B	HR	RBI	SH	SF	HP	ВВ	so	SB	CS	SLG	OBP	Е
2009	Vancouver (A)	.232	60	228	34	53	10	1	3	22	6	1	5	25	51	5	2	.325	.320 1	13
2010	Kane County (A)	.245	119	421	41	103	30	4	5	53	7	4	7	46	118	15	5	.371	.326 2	26

GRAHAM H. GODFREY

RHP

Born: Tampa, Florida, August 9, 1984; Home: Birmingham, Alabama

Bats: Right; Throws: Right; Height: 6-3; Weight: 204

Obtained: Acquired from the Toronto Blue Jays with pitcher Kristian Bell for infielder Marco Scutaro, November 18, 2007

Attended College of Charleston...originally drafted by Toronto in the 34th round of the 2006 First-Year Player Draft...signed by Marc Tramuta...ranked fifth in the A's farm system in strikeouts in 2008...ranked fifth among A's farmhands in ERA, fourth in wins, eighth in strikeouts and led in innings pitched in 2009...ranked 10th in strikeouts among the A's 2010 organizational leaders.

Year	Club	W	L	ERA	G	GS	CG	SHO	sv	IP	Н	R	ER	HR	НВ	ВВ	IBB	SO	WP	BK
2007	Lansing (A)	6	7	3.98	21	21	0	0	0	110.2	132	63	49	8	3	36	1	74	5	0
2008	Stockton (A)	5	8	5.10	29	24	0	0	0	134.0	157	90	76	14	14	37	2	119	2	0
	Sacramento (AAA)	0	0	4.05	2	0	0	0	0	6.2	6	3	3	1	0	2	0	4	0	0
2009	Midland (AA)	11	8	3.50	28	28	1	0	0	159.1	153	70	62	8	7	51	0	110	5	0
2010	Sacramento (AAA)	4	7	5.59	24	16	0	0	0	106.1	108	76	66	9	8	53	3	87	4	0
	Midland (AA)	0	1	3.86	5	4	0	0	0	18.2	22	9	8	0	1	9	1	16	1	0

GRANT THOMAS GREEN

IF

See biography in 2011 Non-Roster Players section.

ARTHUR JOSEPH GRIFFIN

RHP

Goes by "A.J."

Born: El Cajon, California, Jan. 28, 1988; Home: El Cajon, California

Bats: Right; Throws: Right; Height: 6-5; Weight: 220

Obtained: Selected in the 13th round of the 2010 First-Year Player Draft

Graduated from Grossmont HS (CA)...attended the University of San Diego...named first-team All-West Coast Conference as a junior...signed by Eric Martins...was named to the Northwest League post-season All-Star team in 2010...finished 2010 leading the NL in saves and ranked tied for third in games finished...ranked third among all A's minor leaguers in saves in 2010.

Year Club GS CG SHO SV **IBB** 2010 AZL A's (R) 0 0.00 4 0 0 5.0 0 0 6 0 2.95 20 0 0 27 2 0 Vancouver (A) 1 0 15 21.1 14 9

JOSE LUIS GUZMAN RHP

Born: San Cristobal, Dominican Republic, November 5, 1987; Home: San Cristobal, Dominican Republic

Bats: Right; Throws: Right; Height: 5-11; Weight: 220

Obtained: Signed as a non-drafted free agent, February 23, 2005

Signed by Bernardino Rosario...named to Northwest League postseason All-Star team in 2008...ranked third in the A's farm system in saves in 2008...led the NL in saves (15) and games pitched (30) in 2008...ranked tied for seventh in saves the A's farm system in 2009...finished ranked second in saves among 2010 A's farmhands.

Year	Club	W	L	ERA	G	GS	CG	SHO	SV	IP	Н	R	ER	HR	HB	BB	IBB	SO	WP	BK
2005	DSL A's-1 (R)	5	2	3.25	13	9	1	0	0	52.2	61	29	19	1	3	10	0	40	1	1
2006	DSL A's-2 (R)	1	1	3.72	2	2	0	0	0	9.2	10	5	4	0	1	0	0	5	1	0
	AZL A's (R)	2	0	3.03	13	3	0	0	0	35.2	31	18	12	2	6	7	0	27	3	0
	Sacramento (AAA)	0	0	13.50	1	0	0	0	0	0.2	3	1	1	0	0	0	0	0	0	0
2007	Stockton (A)	1	3	6.91	7	5	0	0	0	28.2	36	23	22	4	3	15	0	15	3	1
	Vancouver (A)	3	4	4.59	15	12	0	0	0	64.2	65	43	33	4	6	24	0	39	7	0
2008	Stockton (A)	0	0	2.08	4	0	0	0	0	4.1	5	2	1	0	1	0	0	1	1	0
	Vancouver (A)	2	2	2.25	30	0	0	0	15	36.0	34	14	9	1	2	12	2	38	3	0
2009	Kane County (A)	2	1	5.01	25	0	0	0	4	32.1	34	19	18	2	0	11	0	34	1	0
	Vancouver (A)	0	1	2.61	9	0	0	0	6	10.1	7	3	3	1	0	2	1	11	0	0
2010	Kane County (A)	4	2	3.40	45	0	0	0	18	50.1	46	23	19	3	2	15	0	49	6	1

MICHAEL RICHARD HART

RHP

Born: Staten Island, New York, February 9, 1987; Home: Staten Island, New York

Bats: Right; Throws: Right; Height: 6-1; Weight: 226

Obtained: Selected in the 19th round of the 2008 First-Year Player Draft

Graduated from Monsignor Farrell HS (NY)...attended Texas State University...signed by Blake Davis...finished ranked seventh in saves among 2010 A's farmhands.

Year	Club	W	L	ERA	G	GS	CG	SHO	SV	IP	Н	R	ER	HR	НВ	BB	IBB	SO	WP	BK
2008	Vancouver (A)	0	2	2.52	15	6	0	0	1	35.2	26	11	10	1	1	13	1	40	1	0
2009	Kane County	0	2	2.96	17	0	0	0	0	24.1	22	12	8	1	1	13	0	23	1	0
2010	Vancouver (A)	1	1	1.06	13	0	0	0	6	17.0	21	4	2	0	0	5	0	27	2	0
	Stockton (A)	2	0	2.77	9	0	0	0	1	13.0	12	7	4	0	2	7	0	12	1	0

BLAKE WHITTINGTON HASSEBROCK

RHP

Born: Littleton, Colorado, July 15, 1989; Home: High Point, North Carolina

Bats: Right; Throws: Right; Height: 6-5; Weight: 210

Obtained: Selected in the 8th round of the 2010 First-Year Player Draft

Graduated from Southwest Guilford HS (NC)...attended the University of North Caroline at Greensboro...signed by Neil Avent.

Year	Club	W	L	ERA	G	GS	CG	SHO	sv	ΙP	Н	R	ER	HR	НВ	ВВ	IBB	SO	WP	BK
2010	AZL A's (R)	0	0	10.80	3	1	0	0	0	3.1	6	6	4	0	1	1	0	7	0	1
	Vancouver (A)	0	1	5 12	14	0	0	0	0	19 1	25	11	11	0	4	8	1	18	3	0

SHAWN PARKER HAVILAND

RHP

Born: Middletown, Connecticut, November 10, 1985; Home: Farmington, Connecticut

Bats: Left; Throws: Right; Height: 6-1; Weight: 212

Obtained: Selected in the 33rd round of the 2008 First-Year Player Draft

Graduated from Farmington HS...graduated from Harvard University...signed by Marc Sauer...ranked among Northwest League leaders in strikeouts (T-10th) in 2008...named to 2009 Midwest League mid-season All-Star team...finished tied for fourth in the ML in strikeouts and losses...ranked ninth among all A's minor leaguers in ERA, fourth in strikeouts and second in innings pitched in 2009...in 2010 was named a post-season All-Star and earned Pitcher of the Week honors for the periods ending Aug. 2 and Aug. 23...finished second in the California League in strikeouts and fifth in ERA in 2010...ranked fourth among all A's minor leaguers in ERA, first in strikeouts, tied for seventh in wins, and third in innings pitched.

Year	Club	W	L	ERA	G	GS	CG	SHO	SV	ΙP	Н	R	ER	HR	HB	BB	IBB	SO	WP	BK
2008	Vancouver (A)	2	3	3.48	18	9	0	0	0	54.1	56	25	21	1	3	18	1	61	8	1
2009	Kane County (A)	6	10	4.43	27	27	0	0	0	148.1	160	83	73	8	13	49	0	118	11	1
2010	Sacramento (AAA)	0	0	5.40	1	1	0	0	0	3.1	6	5	2	0	0	2	0	3	0	0
	Stockton (A)	9	6	3.65	27	27	0	0	0	150.1	156	77	61	15	17	40	0	166	12	1

Organizational Players, continued

Year	Club	AVG.	G	AB	R	Н	2B	3B	HR	RBI	SH	SF	HP	BB	SO	SB	CS	SLG	OBP	Ε
2010	Stockton (A)	.000	1	1	0	0	0	0	0	0	0	0	0	1	1	0	0	.000	.500	_

ADAM RICKY HEETHER

Born: Castro Valley, California, Jan. 14, 1982; Home: Modesto, California

Bats: Right; Throws: Right; Height: 6-0; Weight: 195

Obtained: Claimed off waivers from Milwaukee, June 3, 2010

Graduated from Ripon HS (CA)...attended Long Beach State University...was originally selected in the 11th round of the 2003 First-Year Player Draft by Milwaukee...signed by Brewers scout Bruce Seid...in 2004, ranked among the Midwest League leaders in doubles (3rd) and extra-base hits (4th)...in 2005, earned Florida State League post-season All-Star team honors and was among the league leaders in on-base percentage (2nd) and batting average (7th)...was named Southern League Player of the Week for the weeks of July 9-15 and July 30-Aug. 5, 2007...following the 2007 season played for the Mesa Solar Sox in the Arizona Fall League...was named Milwaukee's Organizational Player of the Month for June, 2009...played for Caracas in the Venezuelan Winter League following the 2009 season.

Year	Club A	VG.	G	AB	R	Н	2B	3B	HR	RBI	SH	SF	HP	BB	SO	SB	CS	SLG	OBP	Ε
2003	AZL Brewers (R) .	.000	3	11	1	0	0	0	0	0	0	0	1	2	1	0	0	.000	.214	1
2003	Beloit Snappers (A).	.228	47	171	28	39	12	1	2	22	4	0	3	18	28	4	4	.345	.313	0
2004	Beloit Snappers (A).	.252	128	476	65	120	35	4	17	72	0	4	7	37	93	2	1	.450	.313	0
2005	Brevard County (A) .	.305	93	338	48	103	27	2	6	54	0	4	13	34	48	3	1	.450	.386	17
	Huntsville (AA) .	.314	14	51	11	16	5	0	0	9	0	2	1	2	8	2	1	.412	.339	8
2006	Huntsville (AA) .	.213	70	244	21	52	6	0	1	18	1	1	1	26	51	1	1	.250	.290	9
	Brevard County (A) .	.217	49	166	20	36	10	0	3	16	0	2	4	25	37	0	0	.331	.330	4
2007	Huntsville (AA) .	.299	120	432	60	129	27	5	9	62	3	4	1	51	89	2	6	.447	.371	20
2008	Nashville (AAA) .	.272	124	390	70	106	31	2	11	51	1	6	10	64	89	11	1	.446	.383	16
2009	Huntsville (AA) .	.325	9	40	5	13	3	0	2	12	0	2	2	1	10	0	0	.550	.356	3
	Nashville (AAA) .	.293	112	379	62	111	29	1	16	59	0	3	11	59	84	5	1	.501	.400	14
2010	Nashville (AAA) .	245	50	184	30	45	7	1	9	28	0	3	6	23	35	2	1	.440	.343	6
	Sacramento (AAA) .	.228	49	145	27	33	8	0	1	13	0	2	4	31	33	5	2	.303	.374	7

CARLOS DANIEL HERNANDEZ

LHP

Born: Santa Clara, California, March 4, 1987; Home: Santa Clara, California

Bats: Left; Throws: Left; Height: 5-11; Weight: 199

Obtained: Selected in the 35th round of the 2006 First-Year Player Draft

Attended West Valley College...signed by Sam Geaney on May 24, 2007...ranked among all A's minor league players in wins (1st), innings pitched (5th), strikeouts (6th) and ERA (6th) in 2009...in 2010, was named to the Texas League mid-season All-Star team... in 2010, ranked among A's farmhands in wins (T-7th) and innings pitched (10th)...played for the Phoenix Desert Dogs of the Arizona Fall League following the 2010 season.

Year	Club	W	L	ERA	G	GS	CG	SHO	SV	ΙP	Н	R	ER	HR	HB	BB	IBB	SO	WP	BK
2007	Vancouver (A)	0	0	11.57	2	0	0	0	0	2.1	6	4	3	0	0	1	0	2	0	0
	AZL A's (R)	2	1	5.59	6	0	0	0	0	9.2	9	6	6	0	0	3	0	14	1	0
2008	Vancouver (A)	2	0	1.82	7	7	0	0	0	39.2	32	9	8	0	3	7	0	38	0	1
	Kane County (A)	5	0	2.29	7	6	0	0	0	35.1	30	9	9	1	0	7	0	29	2	0
2009	Sacramento (AAA)	0	0	0.00	1	0	0	0	0	3.1	2	0	0	0	0	1	0	5	0	0
	Midland (AA)	6	1	4.62	9	6	0	0	0	39.0	55	22	20	2	0	16	1	21	2	0
	Stockton (A)	9	7	3.99	19	19	0	0	0	108.1	107	59	48	9	5	36	0	90	5	0
2010	Midland (AA)	9	3	4.37	26	25	0	0	0	129.2	145	66	63	6	3	48	0	96	3	0

SCOTT BENJAMIN HODSDON

RHP

Born: Geldora, California, May 31, 1985; Home: Rancho Cucamonga, California

Bats: Right; Throws: Right; Height: 6-2; Weight: 214

Obtained: Selected in the 6th round of the 2007 First-Year Player Draft

Graduated from Rancho Cucamonga HS...attended Azusa Pacific University...signed by Craig Weissman...finished tied for third in the Northwest League in wins in 2007...ranked among Midwest League leaders in ERA (9th) in 2008...ranked fourth in the A's farm system in ERA in 2008...ranked eighth in the A's farm system in innings pitched in 2009.

Year	Club	W	L	ERA	G	GS	CG	SHO	SV	ΙP	Н	R	ER	HR	НВ	BB	IBB	SO	WP	BK
2007	Vancouver (A)	7	1	4.57	16	10	1	0	0	67.0	65	39	34	5	5	23	0	67	4	0
2008	Kane County (A)	5	8	2.93	25	23	0	0	0	120.0	134	60	39	7	17	23	0	86	4	0
2009	Sacramento (AAA)	0	0	4.32	2	1	0	0	0	8.1	9	4	4	1	0	4	0	2	0	0
	Stockton (A)	6	10	5.22	27	21	0	0	0	127.2	153	94	74	14	14	37	1	103	14	0
2010	Stockton (A)	2	3	6.18	45	0	0	0	4	71.1	88	68	49	3	5	33	2	54	5	1

CONNOR BURKE HOEHN RHP

Born: Rockville, Maryland, July 5, 1989; Home: Ocean View, Delaware

Bats: Right; Throws: Right; Height: 6-1; Weight: 210

Obtained: Selected in the 46th round of the 2009 First-Year Player Draft

Graduated from St. John's College (Washington DC)...attended University of Alabama before transferring to attend St. Petersburg CC...signed by Trevor Schaffer...ranked tied for 10th in the A's farm system in saves in 2009...was named to the 2010 Midwest League All-Star team in 2010.

Year	Club	W	L	ERA	G	GS	CG	SHO	SV	IP	Н	R	ER	HR	HB	BB	IBB	SO	WP	BK
2009	Vancouver (A)	0	1	1.00	15	0	0	0	7	18.0	9	3	2	0	0	7	0	25	2	0
	AZL A's (R)	0	1	4.50	2	1	0	0	0	2.0	1	1	1	0	0	2	0	3	0	0
2010	Kane County (A)	7	4	3.80	44	0	0	0	1	87.2	69	40	37	6	7	39	1	101	9	0

PHILLIP ETHAN HOLLINGSWORTH

LHP

Goes by "Ethan"

Born: Joliet, Illinois, May 4, 1987; Home: Joliet, Illinois Bats: Right; Throws: Right; Height: 6-2; Weight: 200

Obtained: Acquired from the Colorado Rockies for pitcher Clayton Mortensen, January 24, 2011

Was originally drafted by Colorado in the 4th round of the 2008 First-Year Player Draft...signed by Rockies scout Mike Garlatti... attended Western Michigan.

Year	Club	W	L	ERA	G	GS	CG	SHO	sv	IP	Н	R	ER	HR	НВ	ВВ	IBB	SO	WP	BK
2008	Casper (A)	4	7	6.10	14	13	0	0	0	59.0	80	49	40	7	3	16	0	55	7	1
2009	Asheville (A)	5	6	4.05	16	15	2	1	0	86.2	87	43	39	9	2	18	0	76	3	0
	Modesto (A)	3	3	4.83	11	10	0	0	0	59.2	77	39	32	3	1	16	0	56	6	0
2010	Modesto (A)	12	8	3.31	25	25	0	0	0	160.1	161	79	59	14	13	34	0	153	7	0
	Tulsa (AA)	0	0	9.58	2	2	0	0	0	10.1	15	13	11	2	0	4	0	9	0	0

BENJAMIN CHARLES HORNBECK

LHP

Born: Phoenix, Arizona, July 22, 1987; Home: Phoenix, Arizona

Bats: Right; Throws: Left; Height: 6-5; Weight: 200

Obtained: Selected in the 32nd round of the 2008 First-Year Player Draft

Graduated from Sunnyslope HS (AZ)...attended Kansas State University...signed by Yancy Ayres...was Midwest League Pitcher of the Week from May 11-18, 2009...ranked second among all A's farmhands in ERA in 2009, also ranked second in strikeouts and tied for seventh in wins...in 2010, ranked among A's minor leaguers in strikeouts (3rd), wins (T-7th) and innings pitched (8th).

Year	Club	W	L	ERA	G	GS	CG	SHO	SV	IP	Н	R	ER	HR	HB	BB	IBB	SO	WP	BK
2008	Vancouver (A)	2	2	4.88	18	0	0	0	1	31.1	30	18	17	2	1	18	0	40	3	1
	Kane County (A)	1	0	2.25	3	0	0	0	0	4.0	3	1	1	0	0	1	0	5	1	0
2009	Midland (AA)	0	1	16.20	1	1	0	0	0	3.1	5	7	6	0	0	4	0	1	2	0
	Stockton (A)	5	4	3.52	21	11	0	0	1	76.2	64	36	30	3	6	32	2	111	9	1
	Kane County (A)	4	0	1.24	7	4	0	0	0	36.1	19	6	5	2	1	10	0	47	4	0
2010	Midland (AA)	2	3	5.87	8	7	0	0	1	38.1	43	27	25	3	3	19	0	26	7	0
	Stockton (A)	7	3	4.44	18	18	0	0	0	93.1	113	62	46	18	7	41	0	112	16	1

JOSHUA RYAN HORTON

IF

See biography in 2011 Non-Roster Players section.

TYREACE DEWAYNE HOUSE

OF

Born: San Diego, California, March 1, 1988; Home: Palmdale, California

Bats: Right; Throws: Right; Height: 5-11; Weight: 214

Obtained: Selected in the 6th round of the 2008 First-Year Player Draft

Graduated from Palmdale HS...attended College of the Canyons...signed by JT Stotts...in 2009 ranked tied for second in the Northwest League in stolen bases and 10th among all A's minor league players in this category...in 2010, ranked among all A's minor leaguers in walks (2nd), stolen bases (2nd), on-base percentage (3nd) and runs scored (8th).

Year	Club	AVG.	G	AB	R	Н	2B	3B	HR	RBI	SH	SF	HP	BB	SO	SB	CS	SLG	OBP	Ε
2008	AZL A's (R)	.263	29	99	25	26	1	0	0	10	1	1	1	18	22	12	1	.273	.378	1
2009	Vancouver (A)	.291	56	196	31	57	3	0	0	16	3	0	6	17	38	19	10	.306	.365	3
2010	Kane County (A)	.245	121	424	83	104	10	3	1	32	7	4	12	96	88	37	13	.290	.396	8

RYAN SULLIVAN HUGHES LHP

Born: Livermore, California, May 20, 1988; Home: Pleasanton, California

Bats: Left; Throws: Left; Height: 6-7; Weight: 245

Obtained: Selected in the 16th round of the 2010 First-Year Player Draft

Graduated from Foothill HS (CA)...attended Chabot College...attended the University of Nebraska...named to the Big 12 Commissioner's Honor Roll for Fall, 2009...signed by Yancy Ayres.

 Year
 Club
 W
 L
 ERA
 G
 GS
 CG
 SHO
 SV
 IP
 H
 R
 ER
 HR
 HB
 BB
 IBB
 SO
 WP
 BK

 2010
 AZLA's (R)
 2
 0
 4.73
 9
 0
 0
 1
 13.1
 13
 7
 7
 0
 1
 4
 0
 13
 0
 0

BRETT T. HUNTER RHP

Born: Westlake, California, June 27, 1987; Home: Moorpark, California

Bats: Right; Throws: Right; Height: 6-4; Weight: 223

Obtained: Selected in the 7th round of the 2008 First-Year Player Draft

Graduated from Moorpark (CA) HS in 2005...was All-CIF as a senior after posting a 1.16 ERA...attended Pepperdine University... was All-WCC as a freshman and was a *Collegiate Baseball* Freshman All-American in 2006...pitched for Team USA (Collegiate) following the season and was 2-0 with a 1.47 ERA and 26 strikeouts in 18.1 innings...originally signed by A's scout JT Stotts...did not sign until August 15, 2008.

Year	Club	W	L	ERA	G	GS	CG	SHO	sv	IP	Н	R	ER	HR	НВ	ВВ	IBB	SO	WP	BK
2008	AZL A's	0	0	0.00	1	1	0	0	0	1.0	1	0	0	0	0	0	0	2	0	0
	Kane County	0	0	5.40	2	0	0	0	0	1.2	0	1	1	0	0	2	0	1	0	0
2009	Kane County (A)	0	1	6.85	21	8	0	0	0	47.1	38	42	36	2	3	59	0	55	10	2
	Vancouver (A)	0	0	7.20	4	0	0	0	0	5.0	10	5	4	0	0	3	0	4	0	0
	AZL A's (R)	0	1	1.93	4	3	0	0	0	4.2	0	2	1	0	3	1	0	5	2	0
2010	Stockton (A)	2	1	6.51	25	0	0	0	0	27.2	32	21	20	4	0	25	1	44	5	1

RHP

JONATHAN PHILIP HUNTON

Born: Plainfield, New Jersey, November 30, 1982; Home: North Plainfield, New Jersey

Bats: Right; Throws: Right; Height: 6-9; Weight: 232

Obtained: Signed as a free agent to a minor league contract, January 9, 2009

Graduated from North Plainfield HS (NJ)...attended Lamar University...ranked tied for seventh in saves in the A's farm system in 2009...played for Naranjeros de Hermosillo and Algodoneros de Guasave in the Mexican Pacific League following the 2010 season.

Year	Club	W	L	ERA	G	GS	CG	SHO	SV	IP	Н	R	ER	HR	НВ	BB	IBB	SO	WP	BK
2004	Boise (A)	1	1	4.03	21	0	0	0	2	29.0	26	15	13	1	1	24	1	34	7	0
2005	Peoria (A)	0	2	7.42	25	0	0	0	3	30.1	38	28	25	3	4	17	0	30	3	2
	Boise (A)	1	3	3.20	19	0	0	0	4	25.1	22	16	9	2	3	15	0	28	5	0
2006	Daytona (A)	6	5	4.32	48	0	0	0	3	66.2	62	40	32	4	6	34	0	54	15	1
2007	Coastal Bend (Ind.)	1	2	2.23	36	0	0	0	2	40.1	29	11	10	1	0	16	1	54	5	0
	New Jersey (Ind.)	0	1	8.10	3	0	0	0	0	3.1	7	4	3	0	0	3	0	1	0	0
	Lancaster (Ind.)	0	0	0.00	3	0	0	0	0	4.0	2	0	0	0	0	4	1	2	1	0
2008	Fort Worth (Ind.)	5	1	0.81	48	0	0	0	23	55.2	26	7	5	3	0	18	3	71	6	0
	Somerset (Ind.)	0	0	3.68	8	0	0	0	1	7.1	6	3	3	1	0	4	0	8	0	0
2009	Midland (AA)	4	4	3.33	40	0	0	0	4	54.0	45	23	20	2	2	13	1	46	2	0
	Stockton (A)	2	0	1.80	13	0	0	0	6	20.0	14	4	4	1	0	6	1	27	4	0
2010	Sacramento (AAA)	6	6	3.57	51	0	0	0	0	63.0	72	35	25	5	1	25	2	40	4	0

ZACHARY D. HURLEY OF

Born: Lubbock, Texas, May 27, 1987; Home: Springsboro, Ohio

Bats: Left; Throws: Left; Height: 6-0; Weight: 205

Obtained: Selected in the 29th round of the 2010 First-Year Player Draft

Graduated from Springboro HS (OH)...attended Ohio State University...signed by Rich Sparks.

Year	Club	AVG.	G	AB	R	Н	2B	3B	HR	RBI	SH	SF	HP	BB	SO	SB	CS	SLG	OBP	Ε
2010	Vancouver (A)	271	19	59	9	16	4	1	0	5	1	0	0	2	12	0	0	373	295	1

Goes by "A.J."

Born: Buckley, Washington, August 5, 1986; Home: Buckley, Washington

Bats: Left; Throws: Left; Height: 6-4; Weight: 248

Obtained: Selected in the 44th round of the 2009 First-Year Player Draft

Graduated from White River HS (Buckley, WA)...attended Edmonds CC...attended Missouri Western State University... named to the All-MIAA First Team and Second Team Daktronics All-South Central Region as a senior in 2009... named the MIAA Pitcher of the Week twice in 2009...signed by Kevin Mello.

Year	Club	W	L	ERA	G	GS	CG	SHO	SV	IP	Н	R	ER	HR	HB	BB	IBB	SO	WP	BK
2009	Kane County (A)	1	2	2.74	13	0	0	0	0	23.0	13	9	7	1	1	3	0	28	0	0
	AZL A's (R)	1	1	2.70	10	0	0	0	3	13.1	14	6	4	0	1	1	0	17	1	0
2010	Kane County (A)	1	2	3.02	28	0	0	0	1	44.2	39	15	15	1	1	13	0	46	1	1
	Stockton (A)	1	0	5.79	6	0	0	0	1	9.1	12	8	6	1	1	1	0	8	0	1

DEYVI ALBERTO JIMENEZ (ZARZUELA)

RHP

Born: Las Matas, Dominican Republic, December 30, 1989; Home: Las Matas, Dominican Republic

Bats: Right; Throws: Right; Height: 6-4; Weight: 220

Obtained: Signed as a non-drafted free agent, October 18, 2007

Signed by Juan Carlos De La Cruz.

Year	Club	W	L	ERA	G	GS	CG	SHO	SV	IP	Н	R	ER	HR	HB	BB	IBB	SO	WP	BK
2008	DSL A's-1 (R)	1	4	3.81	13	12	0	0	0	49.2	48	30	21	3	4	21	0	32	5	1
2009	AZL A's (R)	2	5	6.49	14	9	0	0	0	51.1	68	47	37	7	7	15	0	46	4	0
2010	Vancouver (A)	4	4	3.54	12	12	0	0	0	61.0	61	28	24	5	2	13	1	48	4	1

TODDRIC LAWRENCE JOHNSON

CF

Born: Jackson, Mississippi, December 17, 1984; Home: Jackson, Mississippi

Bats: Left; Throws: Left; Height: 6-1; Weight: 200

Obtained: Selected in the 14th round of the 2006 First-Year Player Draft

Graduated from Provine HS (MS)...attended University of Southern Mississippi...signed by Kelcey Mucker...ranked among Midwest League leaders in RBI (8th) in 2008...ranked tied for eight in doubles among A's minor league players in 2009.

Year	Club	AVG.	G	AB	R	Н	2B	3B	HR	RBI	SH	SF	HP	ВВ	SO	SB	CS	SLG	OBP	Е
2006	Vancouver (A)	.333	10	36	9	12	3	1	0	3	1	0	1	5	7	3	0	.472	.429	0
	Kane County (A)	.286	28	105	21	30	2	1	0	12	1	0	0	5	15	3	3	.324	.318	1
2007	Kane County (A)	.242	104	372	45	90	16	1	6	48	1	3	5	35	85	3	1	.339	.313	3
2008	Kane County (A)	.281	109	413	55	116	24	5	13	74	3	7	5	42	81	11	4	.458	.349	4
2009	Stockton (A)	.264	110	416	45	110	29	2	5	54	1	5	4	37	91	2	7	.380	.327	5
2010	Stockton (A)	.205	82	307	39	63	13	3	6	38	0	3	2	25	66	6	5	.326	.267	1

JONATHAN JOHNSTON

С

Born: Trenton, New Jersey, February 13, 1984; Home: Hamilton Township, New Jersey

Bats: Left; Throws: Right; Height: 5-11; Weight: 198

Obtained: Selected in the 42nd round of the 2007 First-Year Player Draft

Graduated from Peddie School HS (NJ)...graduated from the United States Naval Academy...on military leave in 2007, called back in 2008...signed by Craig Weissmann.

Year	Club	AVG.	G	AB	R	Н	2B	3B	HR	RBI	SH	SF	НР	ВВ	SO	SB	CS	SLG	OBP	Ε
2008	Kane County (A)	.228	36	114	21	26	4	0	1	11	1	3	2	21	38	11	4	.289	.350	2

LUIS J. JOSE RHP

Born: El Seibo, Dominican Republic, Jan. 3, 1979; Home: El Seibo, Dominican Republic

Bats: Right; Throws: Right; Height: 6-4; Weight: 195

Obtained: Singed as a non-drafted free agent, September 25, 2006

Signed by Angel Eusebio.

Year	Club	W	L	ERA	G	GS	CG	SHO	SV	IP	Н	R	ER	HR	HB	BB	IBB	SO	WP	BK
2006	DSL Reds (R)	1	0	6.48	8	0	0	0	0	8.1	8	7	6	0	2	7	0	4	2	0
2007	DSL A's-2 (R)	1	2	2.83	15	2	0	0	1	28.2	20	14	9	0	6	16	1	16	4	1
2008	DSL A's (R)	3	5	3.71	14	11	0	0	0	53.1	58	32	22	2	4	25	0	38	9	1
2009	DSL A's (R)	3	4	1.93	21	0	0	0	2	42.0	28	15	9	2	6	20	1	25	7	0
2010	DSL A's (R)	5	2	2.76	19	0	0	0	4	42.1	34	17	13	1	3	14	2	44	2	1

JONATHAN JOSEPH (RICHARDSON)

Born: San Pedro de Macoris, Dominican Republic, May 17, 1988; Home: San Pedro de Macoris, Dominican Republic

Bats: Right; Throws: Right; Height: 6-1; Weight: 175

Obtained: Signed as a non-drafted free agent, June 15, 2006

Signed by Amaurys Reyes...ranked second in ERA among all A's farmhands in 2010.

Year	Club	W	L	ERA	G	GS	CG	SHO	sv	IP	Н	R	ER	HR	НВ	ВВ	IBB	SO	WP	BK
2006	DSL A's-1 (R)	4	1	3.53	11	8	0	0	0	43.1	43	21	17	4	4	18	0	36	10	1
2007	DSL A's-1 (R)	1	0	1.23	2	1	0	0	0	7.1	3	1	1	0	1	3	0	5	1	0
	AZL A's (R)	1	3	7.62	16	1	0	0	2	39.0	55	37	33	4	3	13	0	38	7	1
2008	DSL A's-2 (R)	1	1	4.50	3	2	0	0	0	10.0	9	6	5	0	2	4	0	13	1	0
	AZL A's (R)	1	1	4.56	16	0	0	0	4	23.2	30	17	12	1	2	11	1	37	6	0
2009	Vancouver (A)	0	2	4.94	16	8	0	0	0	54.2	65	40	30	4	4	25	0	35	5	0
2010	Vancouver (A)	1	1	2.68	8	8	0	0	0	40.1	37	17	12	0	5	14	0	35	3	1
	Kane County (A)	2	5	3.33	14	9	0	0	0	54.0	49	27	20	2	4	26	1	55	10	2

CHARLES STERLINGS KERFOOT

RHP

RHP

Goes by "Chad"

Born: Annapolis, Maryland, April 1, 1985; Home: Owings, Maryland Bats: Right; Throws: Right; Height: 6-0; Weight: 189

Obtained: Selected in the 30th round of the 2007 First-Year Player Draft

Graduated from Northern High School (MD)...attended University of Maryland...signed by Jeff Bittinger.

Year	Club	W	L	ERA	G	GS	CG	SHO	SV	IP	Н	R	ER	HR	НВ	ВВ	IBB	SO	WP	BK
2007	Vancouver (A)	0	2	3.47	19	0	0	0	2	36.1	36	20	14	2	2	8	0	37	2	0
2008	Kane County (A)	8	1	2.35	34	2	0	0	4	72.2	64	27	19	5	5	15	2	73	3	1
2009	Stockton (A)	2	1	6.52	13	0	0	0	0	19.1	30	17	14	3	3	7	1	12	1	0
2010	. ,				(Injure	d – [Did No	t Pla	y)										

BRAD THOMAS KILBY

RHP

Born: Modesto, California, Feb. 18, 1983; Home: Elk Grove, California

Bats: Left; Throws: Left; Height: 6-1; Weight: 251

Obtained: Selected in the 29th round of the 2005 First-Year Player Draft

Graduated from Laguna Creek HS (Elk Grove, CA) in 2001...attended San Jose State University and led the Western Athletic Conference with a 1.86 ERA in 2005...signed by A's scout Scott Kidd...named to the Northwest League post-season All-Star team in 2005...did not allow a home run in 60.2 innings at Kane County in 2006...pitched for Phoenix in the Arizona Fall League following the 2007 season...pitched for Cibao in the Dominican Winter League following the 2008 season...made his Major League debut in 2009 and posted a 0.53 ERA in 11 appearances.

Year	Club	W	L	ERA	G	GS	CG	SHO	SV	IP	Н	R	ER	HR	HB	BB	IBB	SO	WP	BK
2005	Vancouver (A)	2	0	1.95	23	0	0	0	14	27.2	20	7	6	2	0	11	0	38	1	0
2006	Kane County (A)	5	1	1.63	49	0	0	0	9	60.2	38	13	11	0	4	23	1	73	2	0
2007	Stockton (A)	0	0	3.24	7	0	0	0	3	8.1	6	5	3	0	0	6	1	16	2	0
	Midland (ÀÁ)	3	3	2.88	47	0	0	0	0	65.2	63	24	21	6	2	22	1	69	1	1
2008	Sacramento (AAA)	7	2	3.47	51	0	0	0	2	70.0	51	33	27	9	3	26	1	66	3	0
2009	Sacramento (AAA)	4	2	2.13	45	0	0	0	2	63.1	40	15	15	5	2	24	1	77	5	0
	OAKLAND (AL)	1	0	0.53	11	1	0	0	0	17.0	10	2	1	1	0	4	0	20	0	0
2010	OAKLAND (AL)	0	0	2.16	5	0	0	0	0	8.1	7	2	2	2	0	0	0	8	0	0
	Sacramento (AAA)	0	0	5.54	12	0	0	0	0	13.0	18	8	8	0	1	6	0	18	0	0
ML To	otals	1	0	1.07	16	1	0	0	0	25.1	17	4	3	3	0	4	0	28	0	0

ANTWOIN JARELLE KIRBY-JONES

IF

Goes by "A.J."

Born: Charleston, South Carolina, Oct. 2, 1988; Home: Knoxville, Tennessee

Bats: Right; Throws: Right; Height: 6-0; Weight: 210

Obtained: Selected in the 9th round of the 2010 First-Year Player Draft

Graduated from Webb School (TN)...attended Tennessee Tech University...signed by Marcus Cayenne...named to the 2010 Northwest League post-season All-Star team and was league Player of the Week for the periods ending Aug. 2 and Sept. 6... ranked ninth among 2010 A's minor leaguers in home runs (14).

Year	Club	AVG.	G	AB	R	Н	2B	3B	HR	RBI	SH	SF	HP	BB	SO	SB	CS	SLG	OBP	Е
2010	Vancouver (A)	.259	75	247	41	64	10	0	14	42	0	3	8	61	82	1	1	.470	.417	12

WADE KIRKLAND IF

Born: Lakeland, Florida, April 4, 1989; Home: Lakeland, Florida Bats: Right; Throws: Right; Height: 5-11; Weight: 190

Obtained: Selected in the 11th round of the 2010 First-Year Player Draft

Graduated from McKeel Academy...attended Florida Southern University...named first-team All-Sunshine State Conference as a sophomore...signed by Trevor Schaffer.

G 3B HR RBI SH HP BB SO SB CS SLG OBP Year Club AVG. AB R н 2B SF Ε 2010 Vancouver (A) 18 27 68 280 76 2 .350 .296 24

IAN A. KROL LHP

Born: Hinsdale, Illinois, May 9, 1991; Home: Naperville, Illinois

Bats: Left; Throws: Left; Height: 6-1; Weight: 186

Obtained: Selected in the 7th round of the 2009 First-Year Player Draft

Attended Neuqua Valley HS...went 9-1 with a 0.94 ERA and tossed three no-hitters (including a perfect game) as a junior at Neuqua Valley HS (2008)...signed by Kevin Mello...was named to the Midwest League mid-season and post-season All-Star teams in 2010...finished 2010 leading the ML in ERA and finished fourth in opponents batting average...led all A's farmhands in 2010 in ERA, ranked eighth in strikeouts, tied for third in wins and sixth in innings pitched.

Year	Club	W	L	ERA	G	GS	CG	SHO	sv	IP	Н	R	ER	HR	НВ	BB	IBB	SO	WP	BK
2009	Vancouver (A)	0	1	8.10	3	1	0	0	0	3.1	6	5	3	0	0	1	0	4	0	0
	AZL A's (R)	0	0	0.00	1	1	0	0	0	1.0	0	0	0	0	0	0	0	0	0	0
2009	AZL A's (R)	0	0	0.00	1	1	0	0	0	1.0	0	0	0	0	0	0	0	0	0	0
	Vancouver (A)	0	1	8.10	3	1	0	0	0	3.1	6	5	3	0	0	1	0	4	0	0
2010	Kane County (A)	9	4	2.65	24	23	0	0	0	118.2	98	42	35	5	7	19	1	91	2	3
	Stockton (A)	1	0	3.66	4	4	0	0	0	19.2	18	9	8	3	1	9	0	20	0	0

TYLER JAMES LADENDORF

IF .

Born: Park Ridge, Illinois, March 7, 1988; Home: Des Plaines, Illinois

Bats: Right; Throws: Right; Height: 6-1; Weight: 205

Obtained: Acquired from the Minnesota Twins in exchange for shortstop Orlando Cabrera and cash, July 31, 2009

Graduated from Maine West HS (Des Plaines, IL)...attended Howard CC (TX)...was the Minnesota Twins' second round draft pick in the 2008 First-Year Player Draft...was originally signed by Marty Esosito...ranked seventh among A's farmhands in stolen bases and tied for fourth in doubles in 2010.

Year	Club	AVG.	G	AB	R	Н	2B	3B	HR	RBI	SH	SF	HP	ВВ	SO	SB	CS	SLG	OBP	Ε
2008	GCL Twins (R)	.204	45	147	17	30	8	1	1	13	3	2	6	17	29	6	0	.293	.308	7
2009	Elizabethton (A)	.410	17	61	18	25	7	0	4	17	0	1	1	11	7	1	0	.721	.500	4
	Beloit (A)	.233	15	60	7	14	2	0	0	4	0	0	1	4	13	2	1	.267	.292	2
	Kane County (A)	.231	35	130	13	30	4	2	2	15	2	0	3	10	19	2	2	.338	.301	1
2010	Sacramento (AAA)	.100	4	10	0	1	1	0	0	0	0	0	0	1	2	0	0	.200	.182	0
	Stockton (A)	.274	126	478	60	131	30	4	5	41	5	3	3	35	110	20	4	.385	.326	20

DOUGLAS ALBERTO LANDAETA

OF

Born: Cabudare, Venezuela, November 25, 1988; Home: Cabudare, Venezuela

Bats: Right; Throws: Right; Height: 6-2; Weight: 193

Obtained: Signed as a non-drafted free agent, September 18, 2006

Signed by Julio Franco and Ruben Barradas.

Year	Club	AVG.	G	AB	R	Н	2B	3B	HR	RBI	SH	SF	HP	BB	SO	SB	CS	SLG	OBP	Ε
2007	DSL A's-1 (R)	.292	39	106	19	31	4	0	0	6	1	0	2	12	17	1	2	.330	.375	1
2008	DSL A's-2 (R)	.267	51	176	25	47	9	3	0	16	2	2	0	12	23	5	5	.352	.311	2
2009	AZL A's (R)	.248	39	141	18	35	6	5	0	18	0	1	1	13	27	3	1	.362	.314	5
2010	Vancouver (A)	.293	71	280	28	82	15	1	2	32	2	3	1	18	36	5	9	.375	.334	3

JARED TYLER LANSFORD

RHP

Born: Livermore, California, October 22, 1986; Home: Santa Clara, California

Bats: Right; Throws: Right; Height: 6-2; Weight: 198

Obtained: Selected in the 2nd round of the 2005 First-Year Player Draft

Organizational Players, continued

Graduated from St. Francis (Mountain View, CA) HS in 2005...is the son of Carney Lansford, who played for the A's from 1983-92 as well as California (1978-80) and Boston (1981-82), and brother of Josh Lansford also in the A's organization... uncles Phil Lansford and Joe Lansford also played in the majors...was signed by A's scout Scott Kidd... in 2006, was named Midwest League Pitcher of the Week twice, May 8-14 and July 10-16...pitched for the Waikiki Beach Boys in the Hawaii Winter Baseball League following the 2007 season...pitched for the Arizona Fall League Champion Phoenix Desert Dogs after the 2008 season...finished ranked tied for fourth in saves among 2009 A's minor league players...finished ranked fourth in saves among 2010 A's farmhands.

Year	Club	W	L	ERA	G	GS	CG	SHO	SV	IP	Н	R	ER	HR	HB	BB	IBB	SO	WP	BK
2005	AZL A's (R)	0	1	1.27	7	6	0	0	0	21.1	16	4	3	0	1	5	0	20	0	0
2006	Kane County (A)	11	6	2.86	18	18	2	1	0	104.0	87	40	33	1	12	42	0	50	5	3
	Stockton (A)	0	1	12.71	3	3	0	0	0	11.1	23	19	16	4	2	5	0	9	2	0
2007	Stockton (A)	0	1	9.00	1	1	0	0	0	4.0	5	4	4	0	0	3	0	2	0	0
2008	Stockton (A)	2	6	4.41	31	2	0	0	3	63.1	62	33	31	4	5	20	3	75	3	0
	Midland (AA)	3	1	0.70	15	0	0	0	5	25.2	20	2	2	0	0	9	0	19	2	0
2009	Sacramento (AAA)	0	1	9.00	8	0	0	0	0	11.0	13	12	11	2	1	12	3	1	2	0
	Midland (AA)	1	2	2.36	36	0	0	0	12	45.2	43	12	12	2	3	20	0	29	4	0
2010	Midland (AA)	4	1	2.43	30	0	0	0	12	37.0	31	11	10	0	2	19	0	29	2	0
	Sacramento (AAA)	1	2	7.94	16	0	0	0	0	17.0	22	16	15	1	3	8	0	15	1	0

JOSHUA ADAM LANSFORD

RHP

Born: Livermore, California, July 31, 1984; Home: Queen Creek, Arizona

Bats: Right; Throws: Right; Height: 6-2; Weight: 215

Obtained: Signed as a free agent to a minor league contact, March 30, 2010

Graduated from St. Francis HS (Mountain View, CA)...attended Cal Ply State University...originally selected by the Chicago Cubs in the 6th round of the 2006 First-Year Player Draft...signed by Cubs scout Steve Fuller... is the son of Carney Lansford, who played for the A's from 1983-92 as well as California (1978-80) and Boston (1981-82), and brother of Jared Lansford also in the A's organization...uncles Phil Lansford and Joe Lansford also played in the majors...converted from an infielder to a pitcher at the start of the 2009 season...was released by the Cubs on March 26, 2010.

Year	Club	W	L	ERA	G	GS	CG	SHO	SV	IP	Н	R	ER	HR	HB	BB	IBB	SO	WP	BK
2008	Tennessee (AA)	0	0	0.00	1	0	0	0	0	0.2	0	0	0	0	1	1	0	1	0	0
2009	Boise (A)	1	1	3.51	22	0	0	0	0	33.1	33	15	13	2	3	15	0	22	3	1
2010	Kane County (A)	1	2	4.11	40	0	0	0	1	50.1	53	29	23	5	3	16	0	58	5	2
	, ,																			
Year	Club	AVG.	G	AB	R	Н	2B	3B	HR	RBI	SH	SF	HP	BB	SO	SB	CS	SLG	OBP	Ε
2006	Boise (A)	.255	62	235	32	60	7	1	5	35	0	3	5	24	43	4	1	.357	.333	8
2007	Peoria (A)	.273	84	322	29	88	17	0	3	42	6	3	0	16	33	2	7	.354	.305	14
2008	Daytona (A)	.249	61	217	22	54	10	0	1	17	7	0	3	12	35	1	4	.309	.297	14
	Tennessee (AA)	.236	48	161	14	38	15	0	1	16	4	0	1	6	23	0	1	.348	.268	0

ANDREW CHRISTIAN LAROCHE

IF

See biography in 2011 Non-Roster Players section.

AARON LARSEN LHP

Born: San Diego, California; March 1, 1987 Home: Fallbrook, California

Bats: Right; Throws: Right; Height: 6-1; Weight: 190

Obtained: Selected in the 34th round of the 2010 First-Year Player Draft

Graduated from Fallbrook HS (CA)...attended Lee University...attended Bethany College...signed by Yancy Ayres.

Year	Club	W	L	ERA	G	GS	CG	SHO	SV	IP	Н	R	ER	HR	HB	BB	IBB	SO	WP	BK
2010	AZL A's (R)	5	2	2.89	14	4	0	0	0	37.1	25	18	12	3	2	10	0	31	6	0
	Kane County (A)	0	1	7.94	2	2	0	0	0	5.2	10	10	5	3	0	3	0	5	0	0

ALEX ARNOLD LEON RHP

Goes by "Arnold"

Born: Culiacan, Mexico, September 6, 1988; Home: Culiacan, Mexico

Bats: Right; Throws: Right; Height: 6-1; Weight: 206

Obtained: Purchased his contract from Saltillo (Mexican League), March 15, 2008

Was recommended by A's minor league roving infield instructor, Juan Navarrete.... pitched for Culiacan in the Mexican Pacific Winter League after the 2007 season.

Year	Club	W	L	ERA	G	GS	CG	SHO	SV	IP	Н	R	ER	HR	HB	BB	IBB	SO	WP	BK
2006	Saltillo (Mexico)	0	0	2.70	4	0	0	0	0	3.1	2	1	1	0	0	2	0	2	0	0
2007	Saltillo (Mexico)	3	0	1.94	35	0	0	0	1	41.2	31	11	9	2	1	24	2	38	4	0
2008	Stockton (A)	0	0	2.86	20	0	0	0	2	28.1	25	12	9	1	1	9	0	28	1	1
	Saltillo (Mexico)	2	1	4.30	13	0	0	0	0	14.2	12	7	7	0	0	2	0	21	1	0
2009	Midland (AA)	2	3	3.51	33	7	0	0	1	74.1	71	35	29	3	5	28	0	63	5	0
2010	Midland (AA)	0	0	6.23	3	0	0	0	0	4.1	6	3	3	1	0	3	0	1	2	0

MITCHELL WILLIAM LEVIER

Born: Whittier, California, January 12, 1988; Home: Whittier, California

Bats: Left; Throws: Left; Height: 5-11; Weight: 196

Obtained: Selected in the 9th round of the 2008 First-Year Player Draft

Graduated from California HS...attended Fullerton College...signed by Eric Martins.

Year	Club	AVG.	G	AB	R	Н	2B	3B	HR	RBI	SH	SF	HP	ВВ	SO	SB	CS	SLG	OBP	Е
2008	Vancouver (A)	.241	50	170	15	41	7	1	0	12	5	1	1	9	52	4	2	.294	.282	0
2009	Kane County (A)	.246	35	122	18	30	7	0	2	18	1	3	3	7	25	3	0	.352	.296	
2010	AZL A's (R)	.200	10	35	6	7	3	1	0	4	0	0	0	3	11	0	0	.343	.263	
	Vancouver (A)	.318	5	22	3	7	2	0	1	3	2	0	0	0	8	0	0	.545	.318	
	Kane County (A)	.313	25	96	17	30	6	1	3	21	0	0	0	9	23	1	0	.490	.371	

CHAD A. LEWIS

IE

OF

Born: Fountain Valley, California, December 10, 1991; Home: Huntington Beach, California

Bats: Right; Throws: Right; Height: 6-3; Weight: 205

Obtained: Selected in the 4th round of the 2010 First-Year Player Draft

Graduated form Marina HS (CA)...signed by Eric Martins.

 Year
 Club
 AVG.
 G
 AB
 R
 H
 2B
 3B
 HR
 RBI
 SH
 HP
 BB
 SO
 SB
 CS
 SLG
 OBP
 E

 2010
 AZLA'S (R)
 .231
 4
 13
 5
 3
 0
 0
 3
 0
 0
 0
 3
 5
 0
 0
 .231
 .375
 3

MARCELINO DE ROYCE LEYJA

IF.

Goes by "Nino"

Born: Houston, Texas, October 2, 1990; Home: Houston, Texas Bats: Right; Throws: Right; Height: 5-11; Weight: 176

Obtained: Selected in the 15th round of the 2008 First-Year Player Draft

Graduated from Houston Christian HS...signed by Blake Davis...named to Arizona League post-season All-Star team in 2008... finished tied for fourth in runs scored in the AZL in 2008...ranked fourth in the A's farm system in batting average in 2008.

Year	Club	AVG.	G	AB	R	Н	2B	3B	HR	RBI	SH	SF	HP	ВВ	SO	SB	CS	SLG	OBP	Е
2008	AZL A's (R)	.315	43	165	42	52	12	6	1	25	0	3	1	19	31	10	2	.479	.383	15
2009	Kane County (A)	.231	33	121	18	28	4	2	2	5	1	0	0	13	33	7	2	.347	.306	11
	Vancouver (A)	.269	16	67	5	18	3	0	1	7	3	0	0	3	19	3	0	.358	.300	4
2010	Kane County (A)	.224	37	125	13	28	2	0	0	11	2	0	0	8	38	4	2	.240	.271	5
	Vancouver (A)	.220	43	141	19	31	3	1	1	7	2	3	2	13	35	3	2	.277	.289	14

JOSHUA SEAN LEYLAND

С

Born: Glendora, California, July 6, 1991; Home: San Dimas, California

Bats: Left; Throws: Right; Height: 6-3; Weight: 251

Obtained: Selected in the 16th round of the 2009 First-Year Player Draft

Attended San Dimas HS...signed by Eric Martins.

 Year
 Club
 AVG.
 G
 AB
 R
 H
 2B
 3B
 HR
 RBI
 SH
 HP
 BB
 SO
 SB
 CS
 SLG
 OBP
 E

 2009
 AZL A's (R)
 .150
 7
 20
 3
 3
 0
 0
 0
 1
 0
 0
 3
 4
 11
 0
 1
 .150
 .370
 0

 2010
 (Injured – Did Not Play)
 (Injured – Did Not Play)

RYAN D. LIPKIN

С

Born: Vallejo, California, Oct. 8, 1987; Home: Vacaville, California

Bats: Right; Throws: Right; Height: 6-0; Weight: 195

Obtained: Selected in the 24th round of the 2010 First-Year Player Draft

Graduated from Vanden HS...attended Solano CC...attended the University of San Francisco...was a member of the gold medalwinning USA Collegiate National Team that went 24-0 in international play in the summer of 2008...signed by Jermaine Clark.

Organizational Players, continued

Year	Club	AVG.	G	AB	R	Н	2B	3B	HR	RBI	SH	SF	HP	BB	SO	SB	CS	SLG	OBP	Ε
2010	Vancouver (A)	.272	52	184	21	50	12	0	1	33	3	1	3	13	32	1	1	.353	.328	5

NATHAN JAMES LONG

Born: Fort Worth, Texas, February 9, 1986; Home: Fort Worth, Texas

Bats: Right; Throws: Right; Height: 6-2; Weight: 211

Obtained: Selected in the 26th round of the 2009 First-Year Player Draft

Graduated from All Saints Episcopal HS...attended Texas-Arlington University... as a senior, led the Southland Conference and broke the school's single-season record with 104 strikeouts with 29 walks in 2009...signed by Armann Brown...in 2010, lead the Northwest League in innings pitched, tied for first in wins and ranked eighth in ERA...ranked among 2010 A's minor leaguers in wins (10th).

Year	Club	W	L	ERA	G	GS	CG	SHO	SV	ΙP	Н	R	ER	HR	HB	BB	IBB	SO	WP	BK
2009	Vancouver (A)	1	2	6.69	22	0	0	0	0	36.1	45	31	27	5	2	14	2	25	6	2
2010	Vancouver (A)	8	2	3.10	15	15	0	0	0	87.0	95	34	30	4	2	19	2	47	3	1

DIOMENDES AUGUSTO LOPEZ (REYES)

С

RHP

Born: San Pedro de Macoris, Dominican Republic, January 30, 1989; Home: San Pedro de Macoris, Dominican Republic

Bats: Right; Throws: Right; Height: 6-2; Weight: 222

Obtained: Signed as a non-drafted free agent, October 4, 2006

Signed by Amaurys Reyes.

Year	Club	AVG.	G	AB	R	Н	2B	3B	HR	RBI	SH	SF	HP	BB	SO	SB	CS	SLG	OBP	Ε
2007	DSL A's-2 (R)	.189	38	95	11	18	5	0	2	8	0	1	0	17	30	1	1	.305	.310	1
2008	DSL A's-2 (R)	.245	40	94	10	23	11	0	0	11	0	0	3	5	28	2	0	.362	.304	8
2009	AZL A's (R)	.212	16	52	6	11	2	1	0	4	0	0	1	5	24	0	0	.288	.293	1
2010	Stockton (A)	.667	1	3	0	2	0	0	0	0	0	0	0	1	1	0	0	.667	.750	1
	AZL A's (R)	.266	36	109	11	29	11	0	1	12	1	0	4	12	39	0	1	.394	.360	3

JEFFREY TURNER LYMAN

RHP

RHP

Born: San Francisco, California, January 14.1987; Home: San Francisco, California

Bats: Right; Throws: Right; Height: 6-3; Weight: 225 Obtained: Claimed off waivers from Atlanta, July 2, 2010

Attended Monte Vista HS (CA)...originally selected by Atlanta in the 2nd round of the 2005 First-Year Player Draft...signed by Braves scout Nick Hostetler...was named the Gulf Coast League Pitcher of the Month in July, 2005...ranked fifth among all Braves minor league pitchers in innings pitched in 2007...ranked eighth in the Braves organization in opponents batting average in 2009...pitched for the Peoria Saguaros of the Arizona Fall League after the 2009 season.

Year	Club	W	L	ERA	G	GS	CG	SHO	S۷	ΙP	Н	R	ER	HR	НВ	BB	IBB	SO	WP	BK
2005	GCL Braves (R)	0	3	4.24	8	7	0	0	0	34.0	41	27	16	2	4	7	0	28	2	0
2006	GCL Braves (R)	0	0	1.50	2	2	0	0	0	6.0	2	1	1	0	0	1	0	9	0	0
	Rome (A)	6	6	4.49	22	18	0	0	0	100.1	118	57	50	3	10	47	0	80	10	0
2007	Rome (A)	5	8	4.59	20	20	0	0	0	104.0	122	64	53	10	4	39	1	77	12	0
	Myrtle Beach (A)	0	5	8.90	8	2	0	0	0	31.1	39	42	31	4	3	20	0	17	6	0
2008	Myrtle Beach (A)	3	6	4.59	32	7	0	0	0	84.1	75	50	43	5	7	46	1	82	4	0
	Mississippi (AA)	0	0	0.00	1	1	0	0	0	5.0	2	0	0	0	1	2	0	3	0	0
2009	Mississippi (AA)	5	7	3.12	33	8	0	0	0	86.2	70	36	30	3	1	43	2	76	4	0
	Gwinnett (AAA)	0	2	4.91	5	2	0	0	0	11.0	11	6	6	0	0	10	2	11	3	0
2010	Gwinnett (AAA)	0	0	4.72	21	0	0	0	0	34.1	32	24	18	2	3	23	0	26	2	0
	Mississippi (AA)	0	0	9.00	1	0	0	0	0	1.0	2	1	1	0	0	0	0	1	0	0
	Midland (AA)	0	4	8.58	10	8	0	0	0	28.1	40	28	27	5	0	15	1	25	9	0
Year	Club	AVG.	G	AB	R	н	26	3 3B	HR	RBI	SH	SF	НР	вв	so	SB	cs	SLG	ОВР	Е
2009	Mississippi (AA)	.364	20	11	2	4		1 0	(1	0	1	2	5	0	0	.455	.500	<u>-</u>
2000	Gwinnett (AAA)	.000	1	1	0	0		0	Ċ	_	0	0	0	0	0	0	0	.000	.000	1

JOSE MACIAS

Born: Caracas, Venezuela, July 18, 1989; Home: Bronx, New York Bats: Right; Throws: Right; Height: 6-2; Weight: 180

Dats. Right, Throws. Right, Height. 0-2, Weight. 100

Obtained: Selected in the 18th round of the 2010 First-Year Player Draft

Graduated from Dewitt Clinton HS (NY)...attended Monroe College...attended Franklin Pierce University...signed by Marc Sauer.

Year Club GS CG SHO SV BK 2010 AZL A's (R) 3 0 1.29 0 14.0 9 3 3 0 6.43 2 0 10 3 n 0 0 Kane County (A) 1 0 7.0

MIGUEL ALEJANDRO MARTE (RODRIGUEZ)

Born: Santiago, Dominican Republic, Aug. 29, 1989; Home: Santiago, Dominican Republic

Bats: Right; Throws: Right; Height: 6-3; Weight: 230

Obtained: Signed as a non-drafted free agent, September 26, 2007

Signed by Angel Eusebio.

Year	Club	AVG.	G	AB	R	Н	2B	3B	HR	RBI	SH	SF	HP	BB	SO	SB	CS	SLG	OBP	Ε
2008	DSL A's-1 (R)	.194	43	98	13	19	4	0	1	15	0	1	2	13	23	0	0	.265	.298	4
2009	DSL A's (R)	.304	39	102	10	31	9	0	0	17	0	2	1	18	28	2	1	.392	.407	4
2010	DSL A's (R)	.270	11	37	7	10	2	0	2	12	0	0	3	5	10	1	0	.486	.400	0
	AZL A's (R)	.230	52	204	21	47	9	0	4	27	1	1	6	4	73	1	0	.333	.265	8

YADEL MARTI (CARRILLO)

RHP

IF.

See biography in 2011 Non-Roster Players section.

HIRAM GABRIEL MARTINEZ (BALDENEGRO)

IE

Born: Hermosillo, Sonora, Mexico, Sept. 30, 1992; Home: Hermosillo, Sonora, Mexico

Bats: Switch; Throws: Right; Height: 6-1; Weight: 143

Obtained: Signed as a free agent to a minor league contract, April 5, 2010

Signed by Craig Weissmann...played for Naranjeros de Hermosillo in the Mexican Pacific League following the 2010 season.

Year Club 3B HR RBI SF CS SLG OBP AB BB SO SB 2010 AZL A's (R) .188 26 64 12 17 0 .219 .278 14

CHRIS SCOTT MEDEROS

RHP

Born: Valdosta, Georgia, May 17, 1987; Home: Valdosta, Georgia

Bats: Right; Throws: Right; Height: 6-1; Weight: 169

Obtained: Selected in the 25th round of the 2009 First-Year Player Draft

Graduated from Lowndes County HS...attended Gordon JC...attended Georgia Southern University...earned All-Southern Conference honors in 2009...signed by Leland Maddox.

Year	Club	W	L	ERA	G	GS	CG	SHO	SV	IP	Н	R	ER	HR	HB	BB	IBB	SO	WP	BK
2009	AZL A's (R)	3	1	2.14	11	2	0	0	0	21.0	14	5	5	1	0	2	0	26	1	0
2010	AZL A's (R)	0	1 1	3.50	2	1	0	0	0	2.2	3	4	4	0	2	0	0	6	2	0
	Kane County (A)	7	5	3.01	15	13	0	0	0	71.2	60	32	24	4	2	22	0	57	5	0

JONATHAN MICHAEL MELOAN

RHP

Born: Houston, Texas, July 11, 1984; Home: Lenexa, Texas Bats: Right; Throws: Right; Height: 6-3; Weight: 231

Obtained: Claimed off waivers from Pittsburgh, September 2, 2009

Attended Taylor HS (Houston, TX) where he was an All-State pitcher, leading the Greater Houston area in strikeouts in 2002... tossed a school-record three no-hitters during his career, including a 20-strikeout no-no against Mayde Creek HS his senior year... earned a pair of varsity letters in football and was named to the all-district football team after leading Taylor in receptions and touchdowns catches...was an academic all-district honoree and a member of the National Honor Society...was nominated for acceptance into the United States Air Force Academy...attended the University of Arizona from 2003-2005...pitched in the Cape Cod League for the Yarmouth-Dennis Red Sox in the summer of 2003...led the Wildcats to their first College World Series in 18 years by going 10-0 in 2004...was originally a fifth round pick of Los Angeles Dodgers in the 2005 draft...pitched for the Mesa Solar Sox in the Arizona Fall League in 2006...earned a spot in the "Rising Stars Showcase" in 2006 and ranked the seventh best prospect and as having the best slider among Dodger prospects, according to Baseball America that year...made his Major League debut with the Dodgers in 2007...was named to the Southern League mid-season All-Star team in 2007 after saving 19 games for Jacksonville...named the Dodgers' Minor League Pitcher of the Month in June, 2007...was named the Double-A Reliever of the Year by milb.com and was rated the best reliever in the Southern League by Baseball America in its "Best Tools" issue in 2007... prior to the 2008 season, he was named the eighth best prospect in the Dodgers organization by Baseball America...was traded to Cleveland with Carlos Santana for Casey Blake and cash considerations, July 26, 2008...traded to the Tampa Bay organization for Winston Abreu, July 2, 2009...claimed off waivers by Pittsburgh, August 12, 2009.

Organizational Players, continued

Year	Club	W	L	ERA	G	GS	CG	SHO	S۷	IP	Н	R	ER	HR	НВ	BB	IBB	SO	WP	BK
2005	Ogden (R)	0	2	3.69	16	6	0	0	1	39.0	30	16	16	4	2	18	0	54	6	1
2006	Columbus (A)	1	1	1.54	12	0	0	0	1	23.1	9	5	4	2	0	7	0	41	0	0
	Vero Beach (A)	1	0	2.50	4	3	0	0	0	18.0	15	6	5	2	1	4	0	27	2	0
	Jacksonville (AA)	1	0	1.69	5	0	0	0	0	10.2	3	2	2	1	0	5	0	23	0	0
2007	Jacksonville (AA)	5	2	2.18	35	0	0	0	19	45.1	24	13	11	3	2	18	0	70	3	0
	Las Vegas (AAA)	2	0	1.69	14	0	0	0	1	21.1	12	5	4	2	1	9	0	21	1	0
	LOS ANGELES (NL)	0	0	11.05	5	0	0	0	0	7.1	8	9	9	1	1	8	0	7	0	0
2008	Las Vegas (AAA)	5	10	4.97	21	20	0	0	0	105.0	119	72	58	7	9	60	1	99	2	2
	Buffalo (AAA)	0	1	4.30	12	0	0	0	0	14.2	12	8	7	1	1	9	0	12	0	0
	CLEVELAND	0	0	0.00	2	0	0	0	0	2.0	0	0	0	0	0	1	0	2	0	0
2009	Columbus (AAA)	0	0	5.52	25	2	0	0	0	44.0	52	27	27	6	1	17	0	37	1	0
	Durham (AAA)	0	0	3.38	10	0	0	0	0	13.1	13	5	5	2	1	10	1	15	1	0
	Indianapolis (AAA)	0	0	1.17	6	0	0	0	0	7.2	3	1	1	1	0	1	0	8	0	0
	Sacramento (AAA)	0	0	0.00	3	0	0	0	0	3.0	0	0	0	0	0	2	0	1	0	0
	OAKLAND (AL)	0	0	0.00	6	0	0	0	0	8.1	3	1	0	0	0	2	0	11	0	0
2010					(njure	d – [Did No	l Pla	y)										
ML To	otals	0	0	4.58	13	0	0	0	0	17.2	11	10	9	1	1	11	0	20	0	0
																				_
Year		AVG.	G	AB	R	H		_	HR		SH	SF	HP	BB	SO	SB		SLG	OBP	<u>E</u>
2006	Jacksonville (AA)	.000	4	1	0	0	0	0	0	0	0	0	0	0	0	0	0	.000	.000	0
2007	Las Vegas (AAA)	.000	9	1	0	0	0	0	0	0	0	0	0	0	0	0	0	.000	.000	0
2008	Las Vegas (AAA)	.167	14	24	1	4	1	0	0	2	3	0	0	0	15	0	0	.208	.167	2

GERALD C. MENNA

RHP

Goes by "J.C."

Born: Long Branch, New Jersey, Dec. 24, 1988; Home: Tinton Falls, New York

Bats: Right; Throws: Right; Height: 6-4; Weight: 210

Obtained: Selected in the 14th round of the 2010 First-Year Player Draft

Graduated from Red Bank Regional HS (NJ)...attended Brookdale CC...signed by Marc Sauer.

Year	Club	W	L	ERA	G	GS	CG	SHO	SV	IP	Н	R	ER	HR	HB	BB	IBB	SO	WP	BK
2010	AZL A's (R)	1	2	5.79	13	1	0	0	0	23.1	25	24	15	0	5	13	0	15	5	1

RANDALL JAI MILLER

OF

See biography in 2011 Non-Roster Players section.

JERMAINE CORNELIUS MITCHELL

OF

RHP

Born: Naples, Texas, November 2, 1984; Home: Daingerfield, Texas

Bats: Left; Throws: Left; Height: 6-0; Weight: 216

Obtained: Selected in the 5th round of the 2006 First-Year Player Draft

Graduated from Daingerfield HS (TX)...attended Texarkana CC (TX)...attended University of North Carolina Greensboro...signed by Neil Avent...ranked among Midwest League leaders in runs scored (4th) and on-base percentage (T3rd) in 2007...finished ranked third in the California League and third among all A's mior leaguers in walks in 2009, also ranked tied for third to triples among A's farmhands that season...in 2010, ranked seventh among all A's farmhands in walks, tied for fourth in stolen bases, second in triples, sixth in extra-base hits and on-base percentage, seventh in slugging percentage and tied for ninth in total bases.

Year	Club	AVG.	G	AB	R	Н	2B	3B	HR	RBI	SH	SF	HP	BB	SO	SB	CS	SLG	OBP	Ε
2006	Vancouver (A)	.362	37	138	23	50	7	2	3	23	0	0	3	22	27	14	6	.507	.460	2
2007	Kane County (A)	.288	122	431	79	124	20	5	8	58	3	4	1	74	115	24	8	.413	.390	5
2008	Stockton (A)	.244	114	422	55	103	20	3	10	49	3	2	7	54	116	23	6	.377	.338	9
2009	Stockton (A)	.247	124	450	63	111	15	6	3	34	8	5	1	73	128	17	10	.327	.350	3
2010	Stockton (A)	.309	78	304	68	94	21	7	10	32	1	0	3	51	86	21	9	.523	.413	6
	Sacramento (AAA)	.182	3	11	1	2	1	0	0	2	0	0	0	1	3	1	0	.273	.250	0
	Midland (AA)	.223	37	121	16	27	3	3	0	11	1	1	1	19	41	2	6	.298	.331	3

Born: El Seibo, Dominican Republic, February 18, 1987; Home: El Seibo, Dominican Republic

Bats: Right; Throws: Right; Height: 6-4; Weight: 264

Obtained: Signed as a non-drafted free agent, February 10, 2006

Signed by Amaurys Reyes.

DAVID MOTA

Year Club ERA GS CG SHO SV R ER HB BB **IBB** SO WP BK 2006 DSL A's-2 (R) 12.19 11 0 0 0 0 10.1 13 18 14 2 2 15 0 10 4 0 2 2 7.71 0 0 0 0 20 0 18 8 0 2007 DSL A's-2 (R) 1 11 0 16.1 18 18 14 0 3.38 0 2.2 0 3 2 0 2 0 0 0 2 1 1 0 0 1 0 DSL A's-1 (R) 2008 (Injured - Did Not Play) 2009 AZL A's (R) 0 6.14 6 n 0 0 0 7.1 5 5 0 7 11 6 0 2010 (Injured - Did Not Play)

SEAN MURPHY RHP

Born: Philadelphia, Pennsylvania, Aug. 23, 1988; Home: Philadelphia, Pennsylvania

Bats: Switch; Throws: Right; Height: 6-6; Weight: 215

Obtained: Selected in the 33rd round of the 2010 First-Year Player Draft

Graduated from North Catholic HS (PA)...attended Keystone College...signed by Marc Sauer.

G GS CG SHO SV **IBB** ERA HR BB 2010 AZL A's (R) 3 0 2.57 2 21.0 9 32 0 14 0 0 0 15 6 0 1 8 1 1

JUSTIN CHARLES MURRAY

RHP

Born: Manhattan, Kansas, May 11, 1987; Home: Manhattan, Kansas

Bats: Right; Throws: Right; Height: 6-4; Weight: 235

Obtained: Selected in the 29th round of the 2008 First-Year Player Draft

Graduated from Manhattan HS (KS)...attended Kansas State University...signed by Yancy Ayres...finished tied for fourth in saves in the A's farm system in 2009...finished fifth in ERA, tied for third in wins and seventh in innings pitched in the A's farm system in 2010.

Year	Club	W	L	ERA	G	GS	CG	SHO	S۷	IP	Н	R	ER	HR	НВ	ВВ	IBB	SO	WP	BK
2008	AZL A's (R)	0	1	1.69	3	1	0	0	0	10.2	6	5	2	1	1	2	0	7	0	0
	Midland (AA)	2	1	5.52	5	3	0	0	0	14.2	15	9	9	0	0	5	0	5	1	0
2009	Stockton (A)	1	4	6.04	7	3	0	0	0	25.1	31	28	17	3	4	11	1	19	0	0
	Kane County (A)	5	1	2.84	37	0	0	0	12	44.1	43	16	14	5	2	14	2	45	2	0
2008	AZL A's (R)	0	1	1.69	3	1	0	0	0	10.2	6	5	2	1	1	2	0	7	0	0
	Midland (AA)	2	1	5.52	5	3	0	0	0	14.2	15	9	9	0	0	5	0	5	1	0
2009	Stockton (A)	1	4	6.04	7	3	0	0	0	25.1	31	28	17	3	4	11	1	19	0	0
	Kane County (A)	5	1	2.84	37	0	0	0	12	44.1	43	16	14	5	2	14	2	45	2	0
2010	Midland (AA)	0	1	4.32	4	3	0	0	0	16.2	21	10	8	0	0	11	0	7	1	0
	Stockton (A)	10	4	3.67	26	18	1	0	1	117.2	133	59	48	11	1	54	1	83	9	0

CHARLES EDWARD MYE

LHP

Goes by "Chaz"

Born: Amherst, New York, April 27, 1988; Home: North Tonawanda, New York

Bats: Left; Throws: Left; Height: 6-3; Weight: 200

Obtained: Signed as a non-drafted free agent, June 17, 2010

Graduated from St. Joseph HS (Buffalo, NY)...attended Lake Sumter CC...attended the University of Buffalo...signed by Matt Higginson.

 Year
 Club
 W
 L
 ERA
 G
 GS
 CG
 SHO
 SV
 IP
 H
 R
 ER
 HR
 BB
 IBB
 SO
 WP
 BK

 2010
 AZLA's (R)
 1
 4
 3.52
 16
 0
 0
 0
 1
 23.0
 25
 12
 9
 3
 0
 11
 1
 23
 0
 0

MICHAEL DUSTIN NAPOLEON

С

Goes by "Dusty"

Born: Park Ridge, Illinois, May 21, 1986; Home: Wilmette, Illinois

Bats: Left; Throws: Right; Height: 6-2; Weight: 234

Obtained: Selected in the 19th round of the 2007 First-Year Player Draft

Graduated from New Trier HS (IL)...was named 2004 Chicago Sun-Times Athlete of the Year...named Central Suburban League Player of the Year as a senior...was all-state in football as a quarterback and broke the school career records for touchdown passes and passing yards...attended University of Iowa...signed by Kevin Mello.

Organizational Players, continued

Year	Club	AVG.	G	AB	R	Н	2B	3B	HR	RBI	SH	SF	HP	BB	SO	SB	CS	SLG	OBP	Ε
2007	Vancouver (A)	.235	42	136	14	32	5	0	1	16	1	1	8	19	32	1	1	.294	.360	3
2008	Kane County (A)	.205	16	44	3	9	1	0	0	3	0	1	1	9	12	0	1	.227	.345	2
	Vancouver (A)	.244	61	209	29	51	12	1	2	28	3	1	2	41	41	0	0	.340	.372	9
2009	Kane County (A)	.218	78	229	25	50	12	0	0	16	5	2	4	51	49	0	3	.271	.367	3
2010	Sacramento (AAA)	.231	5	13	2	3	1	0	1	1	0	0	0	5	4	0	0	.538	.444	0
	Kane County (A)	.400	2	5	0	2	1	0	0	0	0	0	0	4	2	0	0	.600	.667	0
	Midland (AA)	.200	4	10	0	2	1	0	0	0	0	0	0	3	0	0	0	.300	.385	1
	Stockton (A)	.143	11	28	3	4	0	0	0	1	0	0	1	12	9	0	0	.143	.415	1

JOHN NESTER C

Born: Huntington, West Virginia, May 28, 1989; Home: Greer, South Carolina

Bats: Right; Throws: Right; Height: 6-1; Weight: 210

Obtained: Selected in the 39th round of the 2010 First-Year Player Draft

Graduated from Riverside HS (SC)...attended Clemson University...signed by Neil Avent.

 Year
 Club
 AVG.
 G
 AB
 R
 H
 2B
 3B
 HR
 RBI
 SH
 SF
 HP
 BB
 SO
 SB
 CS
 SLG
 OBP
 E

 2010
 Vancouver(A)
 .182
 22
 77
 7
 14
 3
 0
 0
 7
 3
 1
 0
 8
 26
 0
 1
 .221
 .256
 1

JUAN GABRIEL NUNEZ (MEJIA)

С

Born: Bani, Dominican Republic, August 27, 1987; Home: Bani, Dominican Republic

Bats: Right; Throws: Right; Height: 6-1; Weight: 215 Obtained: Signed as a non-drafted free agent, February 1, 2006

Signed by Bernardino Rosario...played for Estrellas de Oriente of the Dominican Winter League following the 2009 season.

Year	Club	AVG.	G	AB	R	Н	2B	3B	HR	RBI	SH	SF	HP	ВВ	SO	SB	CS	SLG	OBP	Ε
2006	DSL A's-2 (R)	.184	15	38	7	7	0	0	1	3	0	0	0	7	7	1	1	.263	.311	1
	DSL A's-1 (R)	.282	34	110	17	31	3	0	0	9	2	0	1	8	22	1	0	.309	.336	4
2007	AZL A's (R)	.188	21	69	7	13	1	1	0	5	1	0	0	15	22	0	3	.232	.333	2
2008	Stockton (A)	.042	11	24	2	1	0	0	0	0	0	0	0	5	9	1	0	.042	.207	1
	Vancouver (A)	.206	22	63	8	13	3	0	1	4	3	0	0	6	18	0	1	.302	.275	3
	Kane County (A)	.333	7	21	3	7	0	0	0	1	1	0	1	2	5	0	0	.333	.417	1
2009	Kane County (A)	.224	51	161	18	36	7	0	1	10	5	1	1	7	44	1	0	.286	.259	10
2010	Kane County (A)	.171	44	152	12	26	4	0	1	16	2	1	1	6	51	0	1	.217	.206	10

JONATHAN ALEXANDER ORTIZ (DIAZ)

RHP

Born: Bani, Dominican Republic, Oct. 29, 1985; Home: Bani, Dominican Republic

Bats: Right; Throws: Right; Height: 5-10; Weight: 170

Obtained: Signed as a free agent to a minor league contract, December 14, 2010

Originally signed by the New York Yankees as a non-drafted free agent on Aug. 19, 2004...in 2007, ranked second among all Yankees minor leaguers in strikeouts per 9.0IP and ranked 10th in opponents batting average...ranked fourth in the New York-Penn League with 13 saves in 2007...named NYPL Pitcher of the Week for July 30-Aug. 6, 2007...led the South Atlantic League and all Yankees' farmhands in saves in 2008, while ranking 11th among all minor league pitchers with a 12.63X/9.0IP ratio... also led the league in appearances in 2008 en route to being named the "Best Reliever" in the SAL by Baseball America... was selected to the 2008 mid-season SAL All-Star team...pitched in one game with Licey in the Dominican Winter League following the 2008 season... was selected to the 2009 Florida State League's mid-season All-Star team...made six relief appearances with the Tigres del Licey of the Dominican Winter League following the 2009 season... in 2010, ranked among the Florida State League leaders in saves (4th) and games finished (5th)...finished second in saves among all Yankees minor leaguers in 2010.

Year	Club	W	L	ERA	G	GS	CG	SHO	SV	IP	Н	R	ER	HR	HB	BB	IBB	SO	WP	BK
2004	DSL Yankee-1 (R)	4	1	2.27	10	7	0	0	0	47.2	40	15	12	0	5	6	0	42	4	0
2005	DSL Yankees-1 (R)	5	0	1.03	25	0	0	0	13	52.2	26	7	6	1	7	4	0	58	1	0
2006	DSL Yankees-1 (R)	1	0	0.64	10	0	0	0	7	14.0	5	1	1	0	2	3	0	17	0	0
	DSL Yankees-2 (R)	3	0	0.73	8	7	0	0	0	37.0	19	4	3	1	1	4	0	40	1	0
2007	Tampa Yankees (A)	0	0	3.86	2	0	0	0	0	4.2	3	2	2	0	1	1	0	9	0	0
	GCL Yankees (R)	0	0	0.00	3	0	0	0	2	3.0	0	0	0	0	0	0	0	5	0	0
	Staten Island (A)	5	0	1.80	21	0	0	0	13	25.0	14	5	5	1	1	8	2	39	0	0
2008	Charleston (A)	4	2	2.03	57	0	0	0	33	62.0	48	21	14	2	5	13	4	87	3	1
2009	Charleston (A)	0	1	1.26	24	0	0	0	9	28.2	21	6	4	1	2	3	0	40	3	1
	Tampa (A)	3	3	4.67	24	0	0	0	8	27.0	35	16	14	3	0	7	1	36	2	0
2010	Tampa (A)	7	1	2.47	46	0	0	0	21	54.2	41	17	15	4	0	11	1	62	1	0

RYAN RANDAL ORTIZ C

Born: San Pedro, California, September 29, 1987; Home: San Diego, California

Bats: Right; Throws: Right; Height: 6-3; Weight: 200

Obtained: Selected in the 6th round of the 2009 First-Year Player Draft

Graduated from St. Augustine HS (San Diego)...attended Oregon State University...two-time Pac-10 Conference first team selection...named the Pac-10 Player of the Week March 25, 2008 and April 6, 2009...signed by Jim Coffman.

Year	Club	AVG.	G	AB	R	Н	2B	3B	HR	RBI	SH	SF	HP	BB	SO	SB	CS	SLG	OBP	Ε
2009	Vancouver (A)	.258	48	151	25	39	12	1	4	24	0	0	6	26	29	3	0	.430	.388	5
2010	Stockton (A)	.277	58	188	35	52	12	1	8	35	1	1	1	36	47	1	0	.479	.394	8

ARGENIS RICARDO PAEZ RHP

Born: Valencia, Venezuela, October 20, 1990; Home: Valencia, Venezuela

Bats: Right; Throws: Right; Height: 6-3; Weight: 195 Obtained: Signed as a non-drafted free agent, February 28, 2008

Signed by Julio Franco and Juan Villanueva...in 2010 ranked tied for second in wins, third in innings pitched and seventh in ERA among Arizona League leaders.

Year	Club	W	L	ERA	G	GS	CG	SHO	sv	IP	Н	R	ER	HR	НВ	ВВ	IBB	so	WP	BK
2008	DSL A's-1 (R)	1	6	3.57	12	12	0	0	0	45.1	45	32	18	0	2	27	0	30	7	0
2009	DSL A's (R)	1	1	6.75	3	1	0	0	0	6.2	9	5	5	0	0	4	0	6	4	0
	AZL A's (R)	0	5	3.68	15	9	0	0	0	51.1	44	26	21	1	4	21	0	46	5	0
2010	AZL A's (R)	6	3	3.15	14	10	0	0	0	65.2	69	29	23	3	4	17	0	53	10	0

CHIH-FANG PAN IF

Born: Kaohsiung, Taiwan, Nov. 12, 1990; Home: Kaohsiung, Taiwan Bats: Switch; Throws: Right; Height: 6-1; Weight: 170

Obtained: Signed as a non-drafted free agent, April 2, 2010

Signed by Adam Hislop.

Year Club AVG. G R н 2B 3B HR RBI SH HP BB SO SB CS SLG OBP 2010 AZL A's (R) .331 43 157 31 52 9 0 11 13 24 3 4 .439 .386 16

PRESTON JAMES PARAMORE

С

Goes by "Petey"

Born: McKinney, Texas, October 30, 1986; Home: Allen, Texas Bats: Switch; Throws: Right; Height: 6-2; Weight: 243

Obtained: Selected in the 3rd round of the 2008 First-Year Player Draft

Graduated from Allen HS (TX)...attended Arizona State University...signed by Jeremy Schied...tied for eighth among A's minor leaguers in walks in 2009...in 2010, ranked among A's farmhands in walks (8th) and on-base percentage (7th).

Year	Club	AVG.	G	AB	R	Н	2B	3B	HR	RBI	SH	SF	HP	BB	SO	SB	CS	SLG	OBP	Ε
2008	AZL A's (R)	.364	9	22	7	8	2	0	0	4	0	0	0	10	2	0	0	.455	.563	0
	Kane County (A)	.225	31	102	14	23	8	0	1	14	1	0	1	22	30	0	0	.333	.368	0
2009	Kane County (A)	.230	101	326	33	75	9	0	4	36	1	3	3	55	55	1	2	.294	.344	4
2010	Stockton (A)	.255	46	149	18	38	7	0	3	23	0	1	0	34	37	0	1	.362	.391	2
	Midland (AA)	263	65	205	20	54	8	Ω	3	19	Ω	Ω	2	33	54	0	Ω	346	371	3

STEPHEN CALDER PARKER

IF

Born: San Diego, California, September 3, 1987; Home: American Fork, Utah

Bats: Left; Throws: Right; Height: 6-2; Weight: 206

Obtained: Selected in the 5th round of the 2009 First-Year Player Draft

Graduated from American Fork HS...attended Brigham Young University...was First-Team All-Mountain West Conference selection in 2009...signed by Jeremy Schied...was named a mid-season and post-season California League All-Star and was named Player of the Week for the period ending May 3, 2010...finished second in the CL in walks and fifth in doubles and RBI in 2010...led all A's farmhands in RBI, ranked tied for first in extra base hits, second in hits, doubles, total bases and runs scored, fourth in walks, home runs, slugging percentage and on-base percentage, sixth in batting average and 10th in triples...played for the Phoenix Desert Dogs of the Arizona Fall League following the 2010 season.

Year	Club	AVG.	G	AB	R	Н	2B	3B	HR	RBI	SH	SF	HP	BB	SO	SB	CS	SLG	OBP	Ε
2009	AZL A's (R)	.214	3	14	2	3	2	0	0	2	0	0	0	1	6	0	0	.357	.267	0
	Kane County (A)	.244	70	254	27	62	11	2	5	39	1	4	2	25	55	1	4	.362	.312	3
2010	Stockton (A)	.296	139	524	102	155	38	5	21	98	0	12	7	84	105	3	1	.508	.392	33

JORGE LUIS PENA (LANTIGUA)

Born: Salcedo, Dominican Republic, December 31, 1988; Home: Salcedo, Dominican Republic

Bats: Right; Throws: Right; Height: 6-6; Weight: 195 Obtained: Signed as a non-drafted free agent, July 21, 2006

Signed by Juan Carlos De La Cruz.

Year	Club	W	L	ERA	G	GS	CG	SHO	SV	IP	Н	R	ER	HR	HB	BB	IBB	SO	WP	BK
2007	DSL A's-2 (R)	1	3	5.54	15	3	0	0	1	26.0	17	19	16	2	2	26	2	27	7	1
2008	DSL A's-2 (R)	4	1	1.90	13	10	0	0	0	52.0	33	14	11	0	9	31	1	41	7	2
2009	Stockton (A)	0	1	6.00	1	1	0	0	0	3.0	4	3	2	0	2	4	0	3	0	0
	AZL A's (R)	1	1	2.87	4	3	0	0	0	15.2	12	5	5	1	0	4	0	17	1	0
2010	. ,				(Injure	d – [Did Not	Pla	y)										

JENSI MOISES PERALTA (GOLIAL)

IF I

RHP

Born: Caracas, Dominican Republic, July 2, 1991; Home: San Pedro de Macoris, Dominican Republic

Bats: Right; Throws: Right; Height: 6-2; Weight: 180

Obtained: Signed as a non-drafted free agent, February 8, 2008

Signed by Raymond Abreu.

Year	Club	AVG.	G	AB	R	Н	2B	3B	HR	RBI	SH	SF	HP	ВВ	SO	SB	CS	SLG	OBP	Ε
2008	DSL A's-2 (R)	.156	32	90	9	14	3	0	0	6	0	1	1	14	25	5	1	.189	.274	11
2009	DSL A's (R)	.246	52	179	20	44	6	2	1	14	0	0	6	10	48	6	7	.318	.308	9
2010	AZL A's (R)	.223	32	103	11	23	5	1	0	8	0	0	0	4	38	0	1	.291	.252	15

MAXWELL TAYLOR PETERSON

LHP

Born: San Diego, California, June 27, 1988; Home: San Diego, California

Bats: Left; Throws: Left; Height: 6-2; Weight: 233

Obtained: Selected in the 18th round of the 2009 First-Year Player Draft

Graduated from Westview HS...attended San Diego Mesa College...attended San Jose State University...signed by Jermaine Clark.

Year	Club	W	L	ERA	G	GS	CG	SHO	SV	IP	H	R	ER	HR	HB	BB	IBB	SO	WP	BK
2009	Vancouver (A)	2	1	4.71	17	1	0	0	0	21.0	30	20	11	2	3	16	0	25	2	0
	AZL A's (R)	0	0	0.00	3	0	0	0	1	4.0	3	0	0	0	0	0	0	6	0	0
2010	Kane County (A)	4	5	3.76	34	0	0	0	2	52.2	40	23	22	4	2	30	1	70	9	0

SHANE AARON PETERSON

OF

Born: Fallbrook, California, February 11, 1988; Home: Temecula, California

Bats: Left; Throws: Left; Height: 6-0; Weight: 215

Obtained: Acquired from the St. Louis Cardinals with pitcher Clay Mortensen and infielder Brett Wallace for outfielder Matt Holliday,

July 24, 2009.

Graduated from Chaparral HS...attended Long Beach State University...named First Team All-Big West in 2007 and Second Team in 2006...named co-Big West Player of the Year at Long Beach State after batting .390 in 2008...was the St. Louis Cardinals second round draft pick of the 2008 First-Year Player Draft...originally signed Dan Kantrovitz ...named to the New York-Penn League midseason All-Star team in 2008...ranked tied for second in the NYPL in doubles and ranked third in walks and OBP in 2008.

Year	Club	AVG.	G	AB	R	Н	2B	3B	HR	RBI	SH	SF	HP	BB	SO	SB	CS	SLG	OBP	Ε
2008	Batavia (A)	.291	65	230	35	67	20	2	1	39	0	2	4	39	65	3	2	.409	.400	1
2009	Palm Beach (A)	.298	76	285	32	85	11	4	6	39	0	2	11	21	52	10	1	.428	.367	3
	Springfield (AA)	.284	18	74	10	21	4	1	1	7	0	0	1	5	10	2	0	.405	.338	3
	Midland (AA)	.273	39	154	16	42	10	0	3	17	1	2	2	13	32	4	0	.396	.333	8
2010	Midland (AA)	.265	128	460	61	122	24	4	5	59	0	8	11	57	108	11	2	.367	.354	3

DANIEL PETITTI

С

Born: Atlanta, Georgia, May 12, 1988; Home: Roswell, Georgia

Bats: Right; Throws: Right; Height: 6-1; Weight: 190

Obtained: Selected in the 37th round of the 2010 First-Year Player Draft

Graduated from Roswell HS (GA)...attended North Georgia College & State University...signed by Matt Ranson.

Year	Club	AVG.	G	AB	R	Н	2B	3B	HR	RBI	SH	SF	HP	BB	SO	SB	CS	SLG	OBP	Ε
2010	Vancouver (A)	.123	26	73	3	9	1	1	0	6	4	1	2	6	26	0	0	.164	.207	2

RYAN PINEDA IF

Born: Las Vegas, Nevada, April 17, 1989; Home: Las Vegas, Nevada

Bats: Right; Throws: Right; Height: 6-0; Weight: 185

Obtained: Selected in the 28th round of the 2010 First-Year Player Draft

Graduated from Bonanza HS (NV)...attended California State University, Northridge...also named first-team All-Big West Conference as a junior...signed by JT Stotts.

Year	Club	AVG.	G	AB	R	Н	2B	3B	HR	RBI	SH	SF	HP	BB	SO	SB	CS	SLG	OBP	Ε
2010	AZL A's (R)	.143	4	14	2	2	0	0	0	0	0	0	1	3	6	0	0	.143	.333	3
	Vancouver (A)	.221	26	95	16	21	9	0	0	8	1	1	0	17	20	1	0	.316	.336	2

MATHIEU LEBLANC POIRIER

RHP

Born: Montreal, Quebec, Canada, March 10, 1987; Home: Laval, Quebec, Canada

Bats: Left: Throws: Right: Height: 6-1: Weight: 176

Obtained: Selected in the 21st round of the 2008 First-Year Player Draft

Attended College Ahuntsic...signed by Matt Higginson...his 2009 combined ERA (4.66) ranked eighth among all A's farmhands.

Year	Club	W	L	ERA	G	GS	CG	SHO	SV	ΙP	Н	R	ER	HR	HB	BB	IBB	SO	WP	BK
2008	AZL A's (R)	0	1	7.89	11	2	0	0	0	21.2	34	23	19	1	5	6	0	18	2	1
	Vancouver (A)	1	0	0.93	6	0	0	0	0	9.2	4	1	1	0	1	7	0	9	1	0
2009	Kane County (A)	5	7	4.13	14	13	0	0	0	69.2	71	40	32	3	11	29	0	49	14	1
	Stockton (A)	0	3	5.44	10	9	0	0	0	46.1	42	31	28	7	9	24	1	28	8	1
2010					(Injure	ed – [Did No	t Pla	y)										

RYAN ROBERT QUIGLEY

LHP

Born: Taunton, Massachusetts, September 11, 1987; Home: Taunton, Massachusetts

Bats: Left; Throws: Left; Height: 6-4; Weight: 228

Obtained: Selected in the 22nd round of the 2009 First-Year Player Draft

Graduated from Taunton HS...attended Northeastern University (Boston, MA)...ranks among school leaders in career SO/9.0IP (2nd), strikeouts (10th) and saves (5h)...signed by Marc Sauer.

Year	Club	W	L	ERA	G	GS	CG	SHO	SV	IP	Н	R	ER	HR	HB	BB	IBB	SO	WP	BK
2009	AZL A's (R)	3	2	4.62	17	0	0	0	0	25.1	25	18	13	0	3	16	0	31	12	0
2010	Kane County (A)	0	0	6.62	11	0	0	0	0	17.2	22	16	13	3	0	10	0	17	6	1
	Vancouver (A)	3	3	7.39	20	1	0	0	0	35.1	56	32	29	1	2	20	1	25	3	0

JULIO CESAR RAMOS (DICHARDO)

LHP

Born: La Vega, Dominican Republic, February 13, 1988; Home: La Vega, Dominican Republic

Bats: Left; Throws: Left; Height: 6-1; Weight: 187

Obtained: Signed as a non-drafted free agent, February 10, 2006

Signed by Amaurys Reyes...named to Arizona League post-season All-Star team in 2008...led the A's farm system in ERA in 2008... ranked second in ERA in the AZL in 2008....finished second in the Northwest League in ERA and tied for fourth in wins in 2009.

Year	Club	W	L	ERA	G	GS	CG	SHO	SV	IP	Н	R	ER	HR	HB	BB	IBB	SO	WP	BK
2006	DSL A's-1 (R)	4	1	2.13	13	3	0	0	0	38.0	31	13	9	1	3	11	0	50	2	0
2007	DSL A's-1 (R)	0	0	5.68	2	1	0	0	0	6.1	7	5	4	0	2	3	0	6	2	0
	AZL A's (R)	0	1	5.40	2	2	0	0	0	8.1	9	6	5	2	0	3	0	5	3	0
2008	DSL A's-1 (R)	0	1	1.50	2	1	0	0	0	6.0	6	2	1	0	0	2	0	7	2	0
	AZL A's (R)	3	2	1.41	14	7	0	0	0	51.0	56	17	8	0	1	12	0	36	4	0
2009	Stockton (A)	0	1	3.75	2	2	0	0	0	12.0	12	5	5	0	0	3	0	11	0	0
	Vancouver (A)	6	5	2.38	13	13	0	0	0	72.0	67	30	19	4	1	18	0	64	4	0
2010	. ,				(Injure	ed – [Did No	t Pla	y)										

ERIC RASHAD RAMSEY

OF

Goes by "Rashad"

Born: Rome, Georgia, May 10, 1992; Home: Summerville, Georgia

Bats: Right; Throws: Right; Height: 6-1; Weight: 185

Obtained: Selected in the Selected in the 20th round of the 2010 First-Year Player Draft

Graduated from Chattooga HS (GA)...signed by Matt Ranson.

Year	Club	AVG.	G	AB	R	Н	2B	3B	HR	RBI	SH	SF	HP	BB	SO	SB	CS	SLG	OBP	Ε
2010	AZL A's (R)	.152	25	66	11	10	0	1	0	4	0	1	0	4	20	6	0	.182	.197	1

ANTHONY VITO RECKER

See biography in 2011 Non-Roster Players section.

See biography in 2011 Non-Roster Players Section.

MYRIO DOMINICK RICHARD

OF

С

Born: Lake Charles, Louisiana, August 27, 1988; Home: Lake Charles, Louisiana

Bats: Right; Throws: Right; Height: 6-2; Weight: 187

Obtained: Selected in the 9th round of the 2009 First-Year Player Draft

Graduated from Barbe HS...attended Prairie View A&M University...named 2008 Southwestern Athletic Conference Baseball All-Conference Player of the Year...signed by Armann Brown...ranked ninth among A's minor leaguers in batting average.

Year	Club	AVG.	G	AB	R	Н	2B	3B	HR	RBI	SH	SF	HP	ВВ	SO	SB	CS	SLG	OBP	Е
2009	Vancouver (A)	.255	53	192	26	49	4	2	1	22	2	5	4	26	41	4	2	.313	.348	1
	AZL A's (R)	.308	4	13	1	4	2	0	0	0	0	0	0	1	3	2	0	.462	.357	0
2010	Kane County (A)	.281	98	359	48	101	27	2	2	34	2	1	6	38	58	11	7	.384	.359	6

JAMES MARK RICHMOND

RHP

Goes by "Jamie"

Born: Toronto, Ontario, Canada, March 23 1986; Home: Mississauga, Ontario, Canada

Bats: Right; Throws: Right; Height: 6-3; Weight: 206

Obtained: Acquired from the Atlanta Braves with pitcher Joey Devine for outfielder Mark Kotsay, January 14, 2008

Graduated from Cawthraw Secondary School (Canada)...attended Texarkana College (TX)...originally selected by Atlanta in the 34th round of the 2004 First-Year Player Draft...signed by Atlanta on May 31, 2005 by Lonnie Goldberg...ranked seventh among South Atlantic League leaders in ERA in 2007...named to Midwest League mid-season All-Star team in 2008...led the ML in innings pitched in 2008...named to 2009 ML Mid-season All-Star team.

Year	Club	W	L	ERA	G	GS	CG	SHO	sv	ΙP	Н	R	ER	HR	HB	BB	IBB	SO	WP	BK
2005	GCL Braves (R)	2	0	3.09	8	0	0	0	0	11.2	7	4	4	0	0	2	0	12	0	0
2006	Danville (R)	7	1	1.21	14	12	0	0	0	67.0	51	11	9	0	0	4	0	52	3	0
2007	Rome (A)	7	6	3.05	25	24	0	0	0	138.2	141	71	47	9	8	25	0	98	8	2
2008	Kane County (A)	7	11	4.79	28	28	1	0	0	163.1	175	99	87	16	11	27	1	98	10	0
2009	Stockton (A)	2	0	5.40	14	0	0	0	1	26.2	31	18	16	7	0	3	0	27	2	0
	Kane County (A)	4	3	2.70	26	0	0	0	4	50.0	48	17	15	3	1	5	1	40	4	0
2010					(Injure	ed – [Did No	t Pla	y)										

JOSE MANUEL RIVERO (SANCHEZ)

OF

Born: Caracas, Venezuela, Jan. 8, 1980; Home: Margarita Edo Esparta, Venezuela

Bats: Right; Throws: Right; Height: 6-2; Weight: 210

Obtained: Acquired from Arizona in exchange for cash, December 9, 2010

Attended Colegio Santo Tomas De Villanueva...originally signed by Seattle as a non-drafted free agent, July 2, 2006...signed by Mariners scouts Bob Engle and Pedro Avila...participated in the Venezuelan Summer League in 2007 and led the league in RBI and finished tied for first in extra-base hits...was named a post-season All-Star in the Appalachian League in 2010...was acquired by Arizona in the Triple-A phase of the 2010 Rule 5 Draft, December 9, 2010.

Year	Club	AVG.	G	AB	R	Н	2B	3B	HR	RBI	SH	SF	HP	BB	SO	SB	CS	SLG	OBP	Ε
2007	VSL Mariners (R)	.300	70	240	42	72	12	2	11	61	0	2	21	25	74	4	3	.504	.410	4
2008	Pulaski Mariners (I	R).251	63	223	38	56	5	3	5	33	1	5	9	22	67	6	2	.368	.336	5
2009	AZL Mariners (R)	.143	2	7	1	1	0	1	0	0	0	0	0	1	2	0	0	.429	.250	0
	Everett (A)	.251	62	207	35	52	10	3	4	32	2	2	4	23	66	8	0	.386	.335	2
2010	Everett (A)	.189	17	53	8	10	2	1	0	6	0	0	2	7	20	2	1	.264	.306	0
	Pulaski (A)	.295	46	190	39	56	7	3	7	35	0	0	1	13	54	11	4	.474	.343	1

KELVIN ALFREDO ROJAS

OF

Born: Santo Domingo, Dominican Republic, August 7, 1989; Home: Monte Plata, Dominican Republic

Bats: Right; Throws: Right; Height: 6-2; Weight: 188

Obtained: Signed as a non-drafted free agent, November 26, 2006

Signed by Angel Eusebio.

Year	Club	AVG.	G	AB	R	Н	2B	3B	HR	RBI	SH	SF	HP	BB	SO	SB	CS	SLG	OBP	Ε
2007	DSL A's-2 (R)	.201	53	159	16	32	3	1	2	13	1	2	3	17	42	5	3	.270	.287	8
2008	DSL A's-1 (R)	.216	51	171	22	37	4	3	2	21	1	2	2	11	43	10	1	.310	.269	3
2009	DSL A's (R)	.265	49	162	29	43	12	2	5	20	0	3	7	14	39	8	5	.457	.344	1
2010	DSL A's (R)	.273	3	11	1	3	0	0	1	2	1	0	0	1	0	0	0	.545	.333	0
	AZL A's (R)	.216	16	51	5	11	2	0	0	8	1	0	0	6	11	1	0	.255	.298	0

ROBIN ANDRES ROSARIO (MATOS)

OF

Born: Santo Domingo, Dominican Republic, November 28, 1990; Home: Santo Domingo, Dominican Republic

Bats: Right; Throws: Right; Height: 6-2; Weight: 170

Obtained: Signed as a non-drafted free agent, February 8, 2008

Signed by Juan Carlos De La Cruz.

Year	Club	AVG.	G	AB	R	Н	2B	3B	HR	RBI	SH	SF	HP	BB	SO	SB	CS	SLG	OBP	Ε
2008	DSL A's-2 (R)	.281	42	128	17	36	5	6	0	10	2	0	2	11	25	4	5	.414	.348	3
2009	AZL A's (R)	.163	29	98	15	16	4	2	2	8	0	1	0	10	37	1	0	.306	.239	6
2010					(In	jured	- Dio	d Not	Play)										

JOSE GREGORIO SANCHEZ (ORELLANA)

RHP

Born: Acarigua, Venezuela, October 24, 1989; Home: Acarigua, Venezuela

Bats: Right; Throws: Right; Height: 6-2; Weight: 170 Obtained: Signed as a non-drafted free agent, July 2, 2006

Signed by Julio Franco and Ruben Barradas.

Year	Club	W	L	ERA	G	GS	CG	SHO	SV	IP	Н	R	ER	HR	НВ	BB	IBB	SO	WP	BK
2007	DSL A's-2 (R)	0	1	12.15	8	0	0	0	0	6.2	12	13	9	0	5	9	0	9	2	1
	DSL A's-1 (R)	0	0	12.46	3	1	0	0	0	4.1	5	7	6	1	1	5	1	2	0	0
2008	DSL A's-2 (R)	4	3	3.30	12	10	0	0	1	43.2	34	23	16	0	11	24	1	43	13	2
2009	AZL A's (R)	2	0	3.41	15	0	0	0	0	29.0	27	11	11	1	8	17	0	24	6	1
2010					(Injure	ed – [Did No	t Pla	y)										

JONATAN SANTANA (DE LA CRUZ)

F

Born: San Jose de Ocoa, Dominican Republic, May 28, 1988; Home: San Cristobal, Dominican Republic

Bats: Right; Throws: Right; Height: 6-0; Weight: 160 Obtained: Signed as a non-drafted free agent, April 6, 2006

Signed by Bernardino Rosario.

Year	Club	AVG.	G	AB	R	Н	2B	3B	HR	RBI	SH	SF	НР	ВВ	so	SB	cs	SLG	ОВР	Е
2006	DSL A's-2 (R)	.180	51	178	17	32	2	2	1	15	0	0	4	15	29	6	2	.230	.259	21
2007	DSL A's-1 (R)	.225	45	120	21	27	2	0	0	9	1	0	1	20	18	6	2	.242	.340	11
2008	DSL A's-1 (R)	.286	59	206	36	59	12	5	1	28	3	4	3	32	30	20	6	.408	.384	22
2009	DSL A's (R)	.265	43	151	25	40	4	3	2	24	2	0	2	11	12	7	6	.371	.323	8
2010					(In	jured	– Dio	d Not	Play)										

PATRICK BOWEN SCHULTZ

RHP

Goes by "Bo"

Born: Dallas, Texas, September 25, 1985; Home: Dallas, Texas Bats: Right; Throws: Right; Height: 6-3; Weight: 216 Obtained: Signed as a non-drafted free agent, June 22, 2008

Graduated from Highland Park HS...graduated from Northwestern University...named the 2009 Northwest League Player of the Week from Aug. 31-Sept. 8, 2009.

Year	Club	W	L	ERA	G	GS	CG	SHO	SV	IP	Н	R	ER	HR	НВ	ВВ	IBB	SO	WP	BK
2008	AZL A's (R)	4	3	5.24	14	7	0	0	0	44.2	43	33	26	0	1	25	0	30	5	1
2009	Vancouver (A)	2	3	2.66	26	0	0	0	0	44.0	29	19	13	0	4	19	2	48	5	0
2010	Kane County (A)	6	1	2.87	41	0	0	0	0	75.1	57	31	24	2	10	34	3	65	3	2

LANCE WILLIAM SEWELL

LHP

Born: San Antonio, Texas, June 17, 1986; Home: Gilbert, Arizona

Bats: Left; Throws: Left; Height: 6-3; Weight: 222

Obtained: Selected in the 7th round of the 2007 First-Year Player Draft

Organizational Players, continued

Graduated from Highland HS (TX)...attended San Diego State University...signed by Craig Weissman...played for the Phoenix Desert Dogs of the Arizona Fall League following the 2010 season.

Year	Club	W	L	ERA	G	GS	CG	SHO	SV	IP	Н	R	ER	HR	HB	BB	IBB	SO	WP	BK
2007	Vancouver (A)	0	1	4.05	5	0	0	0	0	6.2	5	3	3	1	1	5	0	10	0	0
2008	Kane County (A)	5	5	2.88	26	6	0	0	2	78.0	61	33	25	7	4	28	1	78	9	0
2009	Stockton (A)	1	1	4.36	32	0	0	0	0	43.1	40	21	21	8	4	27	0	8	56	0
2010	Stockton (A)	7	0	1.76	33	0	0	0	0	46.0	30	12	9	5	2	11	0	41	4	0
	Midland (AA)	0	0	3.94	13	0	0	0	0	16.0	18	10	7	0	0	3	0	10	2	0

AARON LAMONT SHIPMAN

OF

Born: Winter Haven, Florida, Jan. 27, 1992; Home: Quitman, Georgia

Bats: Left; Throws: Left; Height: 6-1; Weight: 185

Obtained: Selected in the 3rd round of the 2010 First-Year Player Draft

Graduated from Brooks County HS (GA)...signed by Matt Ranson.

Year	Club	AVG.	G	AB	R	Н	2B	3B	HR	RBI	SH	SF	HP	BB	SO	SB	CS	SLG	OBP	Ε
2010	AZL A's (R)	.118	4	17	2	2	0	0	0	2	0	0	0	0	6	3	0	.118	.118	0

DONALD JAMES SIMMONS

RHP

Goes by "James"

Born: Yorba Linda, California, September 29, 1986; Home: Seabrook, Texas

Bats: Right; Throws: Right; Height: 6-3; Weight: 219

Obtained: Selected in the 1st round (26th selection overall) of the 2007 First-Year Player Draft

Graduated from Norco (CA) High School in 2004...earned all-league honors as a junior and senior...attended UC Riverside and earned Big West Pitcher of the Year honors as a junior...signed by Craig Weissmann... pitched for the Arizona Fall League Champion Phoenix Desert Dogs following the 2007 season...was named Texas League Pitcher of the Week, April 28-May 4, 2008... was named to the 2008 TL mid-season All-Star team.

Year	Club	W	L	ERA	G	GS	CG	SHO	SV	ΙP	Н	R	ER	HR	HB	BB	IBB	SO	WP	BK
2007	Midland (A)	0	0	3.94	13	2	0	0	0	29.2	36	16	13	2	1	8	1	23	0	0
2008	Midland (A)	9	6	3.51	25	25	0	0	0	136.0	150	58	53	11	3	32	0	120	3	0
2009	Sacramento (AAA)	7	7	5.72	23	22	1	0	0	119.2	139	81	76	8	4	47	3	81	7	0
2010					(Injure	ed – [Did No	t Pla	y)										

CHRISTOPHER LEE SKAALEN

RHP

Born: Carlsbad, California, March, 9, 1988; Home: Carlsbad, California

Bats: Right; Throws: Right; Height: 6-4; Weight: 190

Obtained: Signed as a free agent to a minor league contract, June 17, 2010

Graduated from Carlsbad HS (Calif.)...attended California State University San Marcos ...is the son of former A's hitting coach, Jim Skaalen.

Year	Club	W	L	ERA	G	GS	CG	SHO	SV	IP	Н	R	ER	HR	HB	BB	IBB	SO	WP	BK
2010	AZL A's (R)	0	0	8.68	9	0	0	0	0	9.1	20	13	9	0	1	5	0	8	3	0

KENNETH JAMES SMALLEY

RHP

Goes by "Kenny"

Born: Geneva, Illinois, June 25, 1987; Home: Mt. Morris, Illinois

Bats: Right; Throws: Right; Height: 6-2; Weight: 223

Obtained: Selected in the 24th round of the 2008 First-Year Player Draft

Graduated from St. Charles HS (IL)...attended Delta State University...signed by Kelcey Mucker...named to 2009 Midwest League mid-season and post-season All-Star teams...finished second in the ML in ERA and seventh in strikeouts, however issued the seventh most walks in the league...led A's farmhands in ERA and ranked fifth in strikeouts, tied for seventh in wins and ranked ninth in innings pitched in 2009.

Year	Club	W	L	ERA	G	GS	CG	SHO	SV	IP	<u>H</u>	R	ER	HR	HB	BB	IBB	SO	WP	BK
2008	Vancouver (A)	5	1	3.07	20	0	0	0	1	29.1	19	11	10	2	1	12	0	34	3	0
2009	Kane County (A)	9	8	2.73	29	21	0	0	0	131.2	109	49	40	6	9	60	1	119	9	0
2010	Stockton (A)	3	6	6.46	18	12	0	0	0	76.2	85	57	55	13	0	41	0	64	7	0
	Kane County (A)	0	2	5.88	13	3	0	0	0	26.0	27	17	17	3	0	15	0	23	0	0

RHP

Born: Clifton Park, New York, August 25, 1987; Home: Clifton Park, New York

Bats: Right; Throws: Right; Height: 6-3; Weight: 213

Obtained: Selected in the 13th round of the 2009 First-Year Player Draft

Graduated from Shenendehowa HS...attended Binghamton University...was the America East Conference Pitcher of the Year in 2009 at Binghamton after leading the league in wins (7), strikeouts (84) and ERA (3.12)...signed by Marc Sauer...ranked among A's minor leaguers in wins (2nd), innings pitched (5th) and strikeouts (9th) in 2010.

Year	Club	W	L	ERA	G	GS	CG	SHO	SV	IP	Н	R	ER	HR	HB	BB	IBB	SO	WP	BK
2009	Kane County (A)	2	2	4.75	9	9	0	0	0	36.0	40	19	19	2	1	17	0	31	1	
	Vancouver (A)	0	0	0.00	1	1	0	0	0	4.0	2	1	0	0	0	1	0	5	0	1
	AZL A's (R)	0	1	6.00	3	2	0	0	0	6.0	6	4	4	1	1	0	0	4	0	0
2010	Stockton (A)	3	5	6.19	10	9	0	0	0	48.0	72	38	33	4	3	12	1	34	6	0
	Kane County (A)	8	2	3.64	17	16	0	0	0	96.1	91	50	39	1	8	25	1	70	1	2

PAUL JOSEPH SMYTH

Born: Templeton, California, April 1, 1987; Home: Atascadero, California

Bats: Right; Throws: Right; Height: 6-0; Weight: 210

Obtained: Selected in the 35th round of the 2009 First-Year Player Draft

Graduated from Atascadero HS...attended University of Kansas...selected All-Big 12 Honorable Mention as well as Academic All-Big 12 in 2007 and 2008...signed by Yancy Ayres...ranked 6th in saves among 2009 A's minor leaguers...finished tied for second in saves and fifth among California League relievers in opponents batting average in 2010...led all A's farmhands in saves in 2010.

Year	Club	W	L	ERA	G	GS	CG	SHO	SV	IP	Н	R	ER	HR	HB	BB	IBB	SO	WP	BK
2009	Kane County (A)	1	0	0.00	5	0	0	0	2	7.0	2	0	0	0	0	0	0	7	0	0
	Vancouver (A)	1	0	0.00	20	0	0	0	9	29.1	12	0	0	0	1	4	1	37	0	0
2010	Stockton (A)	3	6	3.01	58	0	0	0	28	77.2	68	35	26	4	4	21	4	94	6	0

WILFRIDO DANIEL SOSA

г

Born: San Pedro De Macoris, Dominican Republic, October 24, 1988; Home: San Pedro De Macoris, Dominican Republic

Bats: Right; Throws: Right; Height: 6-2; Weight: 170

Obtained: Signed as a non-drafted free agent, November 21, 2006

Signed by Amaurys Reyes.

Year	Club	AVG.	G	AB	R	Н	2B	3B	HR	RBI	SH	SF	НР	ВВ	so	SB	cs	SLG	ОВР	Ε
2007	DSL A's-2 (R)	.264	56	182	24	48	10	0	1	18	1	1	6	27	41	10	11	.335	.375	23
2008	DSL A's-1 (R)	.129	19	62	13	8	6	0	0	5	0	1	3	10	15	2	1	.226	.276	8
	AZL A's (R)	.200	31	95	8	19	6	2	0	13	3	2	4	8	33	3	0	.305	.284	10
2009	Vancouver(A)	.213	41	141	23	30	10	0	2	19	5	2	4	12	49	3	1	.326	.289	13
2010					(Ir	iured	- Dic	l Not	Plav)										

JUSTIN RICHARD SOUZA

RHP

Born: Stockton, CA, Oct. 22, 1985; Home: Galt, California Bats: Right; Throws: Right; Height: 6-1; Weight: 200

Obtained: Acquired from the Seattle Mariners for Jack Hannahan, July 11, 2009

Graduated from Galt HS (CA) in 2003...was a second-team All-League Selection and MVP his senior season...attended American River College and Sacramento City College...named to the first-team All-Big 7 Conference in California...was originally selected by the Seattle Mariners organization in the 9th round of the First-Year Player Draft...signed by Seattle scout Stacey Pettis...led Midwest League relievers with an average of 0.80 walks per nine innings at Wisconsin in 2007...earned the 2007 Ellis Award, along with Tony Butler, for involvement in the community...finished ranked eighth in saves among 2010 AS farmhands.

Year	Club	W	L	ERA	G	GS	CG	SHO	SV	IP	Н	R	ER	HR	НВ	ВВ	IBB	SO	WP	BK
2006	Everett (A)	2	2	4.99	17	0	0	0	1	30.2	32	21	17	5	2	13	2	33	2	0
	Wisconsin (A)	5	5	4.73	49	3	0	0	2	91.1	119	65	48	12	5	8	1	58	7	1
2008	Wisconsin (A)	3	3	3.69	30	0	0	0	4	39.0	36	20	16	3	5	13	2	40	0	1
	Tacoma (AAA)	0	0	2.08	2	0	0	0	0	4.1	4	1	1	0	0	0	0	3	0	0
	High Desert (a)	2	1	4.31	12	5	0	0	0	39.2	46	20	19	5	2	13	0	39	2	0
2009	West Tennessee (AA)	6	6	3.35	20	14	0	0	0	78.0	73	34	29	4	8	18	0	62	0	0
	Midland (AA)	0	2	10.35	5	5	0	0	0	20.0	32	28	23	1	2	10	0	13	1	1
2010	Sacramento (AAA)	0	0	8.00	5	0	0	0	0	9.0	8	11	8	2	1	6	1	7	0	0
	Midland (AA)	2	2	3.38	28	0	0	0	6	40.0	35	17	15	1	0	20	2	38	3	0

MICHAEL DENNIS SPINA

Born: Newberry, Florida, December 17, 1986; Home: Newberry, Florida

Bats: Right; Throws: Right; Height: 6-0; Weight: 231

Obtained: Selected in the 11th round of the 2009 First-Year Player Draft

Graduated from Newberry HS...attended Florida CC...attended University of Cincinnati...signed by Rich Sparks...ranked second among A's minor leaguers in home runs, fourth in RBI, total bases and extra-base hits, eighth in slugging percentage and ninth in walks.

Year	Club	AVG.	G	AB	R	Н	2B	3B	HR	RBI	SH	SF	HP	BB	SO	SB	CS	SLG	OBP	Ε
2009	Kane County (A)	.255	52	184	21	47	10	0	7	28	0	5	5	25	48	1	0	.424	.352	10
	AZL A's (R)	.500	2	6	1	3	1	0	0	0	0	0	0	0	0	0	0	.667	.500	2
2010	Stockton (A)	.253	135	514	74	130	27	- 1	23	88	0	3	13	64	142	1	0	.444	.348	17

MAX ROBERT STASSI

С

ΙF

See biography in 2011 Non-Roster Players section.

MICKEY CHARLES STOREY

RHP

Born: Ft. Lauderdale, Florida, March 16, 1986; Home: Pompano Beach, Florida

Bats: Right; Throws: Right; Height: 6-1; Weight: 174

Obtained: Selected in the 31st round of the 2008 First-Year Player Draft

Graduated from Deerfield Beach HS (FL)...attended Florida Atlantic University...signed by Trevor Schaffer...led A's farmhands with 18 saves in 2009... played for Phoenix in the Arizona Fall League following the 2009 season...finished ranked sixth in saves among 2010 A's farmhands...played for Bravos de Margarita of the Venezuelan Winter League following the 2010 season.

Year	Club	W	L	ERA	G	GS	CG	SHO	SV	ΙP	Н	R	ER	HR	НВ	BB	IBB	SO	WP	BK
2008	AZL A's (R)	2	2	3.27	14	0	0	0	1	22.0	17	8	8	2	1	6	0	23	1	0
2009	Sacramento (AAA)	0	0	0.00	2	0	0	0	0	3.0	0	0	0	0	0	0	0	4	0	0
	Midland (AA)	1	0	0.00	4	0	0	0	0	7.2	3	0	0	0	1	1	0	9	0	0
	Stockton (A)	1	1	2.28	22	0	0	0	9	23.2	19	10	6	2	1	6	0	35	1	0
	Kane County (A)	0	0	0.52	13	0	0	0	9	17.1	5	1	1	0	2	1	0	23	0	0
2010	Sacramento (AAA)	1	1	5.54	11	0	0	0	1	13.0	15	10	8	3	0	5	0	14	1	1
	Midland (AA)	5	4	3.30	43	1	0	0	8	71.0	58	31	26	5	3	22	2	63	5	1

DANIEL STEVEN STRAILY

RHP

Born: Springfield, Oregon, December 1, 1988; Home: Springfield, Oregon

Bats: Right; Throws: Right; Height: 6-2; Weight: 221

Obtained: Selected in the 24th round of the 2009 First-Year Player Draft

Graduated from Springfield HS, where he was named to the second-team All-Mid-Western League...attended Western Oregon University...attended Marshall University...signed by Matt Ranson...earned Northwest League Pitcher of the Week honors, from August 24-31, 2009...finished ranked second in strikeouts, tied for second in games started and tied for fourth in innings pitch among ML leaders in 2010...ranked second in strikeouts, tied for third in wins and fourth in innings pitched among A's farmhands in 2010.

Year	Club	W	L	ERA	G	GS	CG	SHO	sv	IP	Н	R	ER	HR	НВ	ВВ	IBB	so	WP	BK
2009	Vancouver (A)	5	3	4.12	16	11	0	0	0	59.0	66	27	27	5	5	18	0	66	2	0
2009	Vancouver (A)	5	3	4.12	16	11	0	0	0	59.0	66	27	27	5	5	18	0	66	2	0
2010	Kane County (A)	10	7	4.32	28	28	0	0	0	148.0	138	75	71	13	7	61	3	149	10	1

MATTHEW ROBERT SULENTIC

OF

Born: Voorhees, New Jersey, October 6, 1987; Home: Dallas, Texas

Bats: Left; Throws: Right; Height: 5-10; Weight: 188

Obtained: Selected in the 3rd round of the 2006 First-Year Player Draft

Graduated from Hillcrest HS (TX)...signed by Blake Davis...ranked among California League leaders in batting average (8th) in 2008.

Year	Club	AVG.	G	AB	R	Н	2B	3B	HR	RBI	SH	SF	HP	BB	SO	SB	CS	SLG	OBP	Ε
2006	Vancouver (A)	.354	38	144	24	51	10	1	2	22	3	1	0	14	30	3	4	.479	.409	4
	Kane County (A)	.235	30	98	12	23	4	1	1	13	0	1	2	12	19	1	2	.327	.327	2
2007	Kane County (A)	.175	56	206	14	36	6	0	1	16	0	0	3	13	37	2	0	.218	.234	3
	Vancouver (A)	.261	71	276	41	72	19	2	4	40	1	2	3	42	79	2	5	.388	.362	2
2008	Stockton (A)	.309	95	343	52	106	24	4	9	55	3	2	3	30	91	7	2	.481	.368	3
2009	Midland (ÀÁ)	.288	113	413	60	119	21	5	7	52	1	6	4	35	103	21	9	.414	.345	6
2010	Midland (AA)	.275	123	440	55	121	18	3	1	45	3	3	2	49	109	11	5	.348	.336	4

DANIEL ANTHONY TENHOLDER

RHP

Born: Clarksville, Tennessee, July 6, 1988; Home: Clarksville, Tennessee

Bats: Right; Throws: Right; Height: 6-2; Weight: 202

Obtained: Selected in the 19th round of the 2009 First-Year Player Draft

Graduated from Rossview HS...attended Austin Peay State University...named All-Ohio Valley Conference second team selection and led the conference with nine saves in 2009...signed by Matt Ranson.

Year	Club	W	L	ERA	G	GS	CG	SHO	sv	IP	Н	R	ER	HR	НВ	ВВ	IBB	so	WP	BK
2009	AZL A's (R)	0	2	5.26	19	0	0	0	1	25.2	31	17	15	1	4	10	1	26	0	0
2010	Vancouver (A)	4	0	1.86	24	0	0	0	2	38.2	26	12	8	0	2	11	3	38	0	0

DANIEL KYLE THOMAS

RHP

Born: Tampa, Florida, February 10, 1986; Home: Lakeland, Florida

Bats: Right; Throws: Right; Height: 6-2; Weight: 199

Obtained: Selected in the 13th round of the 2008 First-Year Player Draft

Attended University of South Florida...signed by Trevor Schaffer.

Year	Club	W	L	ERA	G	GS	CG	SHO	SV	IP	Н	R	ER	HR	HB	BB	IBB	SO	WP	BK
2008	Vancouver (A)	2	1	2.41	13	0	0	0	0	18.2	11	5	5	0	1	9	0	20	0	0
2009	Stockton (A)	0	1	13.50	5	0	0	0	1	3.1	7	7	5	2	0	3	0	6	0	0
	Kane County (A)	0	1	5.23	15	0	0	0	4	20.2	22	12	12	0	1	12	3	23	0	0
	AZL A's (R)	0	0	4.50	2	1	0	0	0	2.0	1	1	1	0	0	1	0	2	0	0
2010	Stockton (A)	0	0	8.71	9	0	0	0	1	10.1	7	11	10	0	2	13	1	13	3	0

DAVID LEE THOMAS

OF

Born: Winston-Salem, North Carolina, July 29, 1986; Home: Winston-Salem, North Carolina

Bats: Switch; Throws: Right; Height: 5-11; Weight: 189

Obtained: Selected in the 14th round of the 2008 First-Year Player Draft

Graduated from Ledford HS (NC)...attended Catawba College...signed by Neil Avent...ranked among Northwest League leaders in doubles (T-6th) in 2008.

Year	Club	AVG.	G	AB	R	Н	2B	3B	HR	RBI	SH	SF	НР	ВВ	SO	SB	CS	SLG	OBP	Е
2008	AZL A's (R)	.462	5	13	3	6	2	0	0	3	1	0	0	2	1	1	0	.615	.533	1
	Vancouver (A)	.290	57	207	30	60	18	2	2	32	5	6	8	29	43	7	4	.425	.388	2
2009	Stockton (A)	.218	46	165	22	36	6	2	2	19	6	2	6	16	42	3	1	.315	.307	1
	Kane County (A)	.273	36	139	26	38	5	1	4	13	1	1	2	13	21	7	4	.410	.342	1
2010	Midland (AA)	.333	1	3	1	1	1	0	0	2	0	0	0	0	1	0	0	.667	.333	0
	AZL A's (R)	.357	3	14	4	5	0	0	1	4	0	0	0	1	7	1	0	.571	.400	0
	Stockton (A)	.233	65	223	40	52	14	4	2	30	5	1	10	22	41	6	5	.359	.328	3

ANTHONY M. THOMPSON

IF

Born: Monterey, California, Dec. 19, 1988; Home: Reno, Nevada

Bats: Right; Throws: Right; Height: 6-4; Weight: 220

Obtained: Selected in the 6th round of the 2010 First-Year Player Draft

Graduated from Galena HS (NV)...attended the University of Kansas...was first-team All-Big 12, named Ping! Baseball All-America second team and NCBWA and Louisville Slugger All-America third teams in 2009...recorded the first triple crown in Big 12 history, leading the league in batting average (.389), home runs (21) and RBI (82) in 2009...named 2010 Northwest League Player of the Week for the period ending July 12...signed by Yancy Ayres.

Year	Club	AVG.	G	AB	R	Н	2B	3B	HR	RBI	SH	SF	HP	ВВ	so	SB	CS	SLG	OBP	Ε
2010	Vancouver (A)	.246	62	236	30	58	11	0	3	21	0	0	3	23	43	1	1	.331	.321	21

MATTHEW DEREK THOMSON

Born: Santa Rosa, California, March, 22, 1988; Home: Santa Rosa, California

Bats: Right; Throws: Right; Height: 6-4; Weight: 200

Obtained: Selected in the 12th round of the 2010 First-Year Player Draft

Graduated from El Molino HS (CA)...attended Santa Rosa Community College...attended the University of San Diego...signed by Eric Martins....was named Northwest League Pitcher of the Week for the periods ending July 19, Aug. 9 and Aug. 30, 2010.

Year Club W ERA G GS CG SHO SV ΙP н R ER HR HB BB IBB SO WP BK L 2010 0 0.00 0 5.0 2 0 n Stockton (A) 1 U n n 2 U 10 n 2 2.15 0 13 0 2 8 0 61 2 1 3 9 n 0 46.0 35 Vancouver (A) 12 11

ZACHARY J. THORNTON

Born: Los Angeles, California, May 19, 1988; Home: Oak Park, California

Bats: Right; Throws: Right; Height: 6-4; Weight: 210

Obtained: Selected in the 23rd round of the 2010 First-Year Player Draft

Graduated from Oak Park HS (CA)...attended Ventura CC...attended the University of Oregon...signed by Jim Coffman.

G GS CG SHO SV HR HB BB IBB SO WP BK Year Club ERA 2010 AZL A's (R) 0 0 0.00 3 0 3.1 2 0 0 2 0 2 0 0 0 26.2 33 21 13 2 8 29 1 0 Vancouver (A) 4.39

WESLEY R. TIMMONS

IF

RHP

RHP

See biography in 2011 Non-Roster Players section.

STEVEN WAYNE TOLLESON

JORDAN R. TRIPP

IF

OF

See biography in 2011 Non-Roster Players section.

Born: Arteria, California, Oct. 27, 1989; Home: La Palma, California

Bats: Right; Throws: Right; Height: 6-4; Weight: 215

Obtained: Selected in the 7th round of the 2010 First-Year Player Draft

Graduated from Los Alamitos HS (CA)...attended Golden West College...signed by Eric Martins.

Year Club AVG G AB R н 2B 3B HR RBI SH SF HP BB SO SB CS SLG OBP Ε 2010 Vancouver (A) .125 18 56 9 0 0 2 2 0 2 21 0 .143 .246 1 2 8 3 .435 0 AZL A's (R) 261 13 46 346

DREW TYSON

RHP

Born: Lawrenceville, Georgia, Aug. 11, 1989; Home: Woodstock, Georgia

Bats: Right; Throws: Right; Height: 6-4; Weight: 190

Obtained: Selected in the 17th round of the 2010 First-Year Player Draft

Graduated from Etowah HS (GA)...attended Reinhardt College...became first-ever Reinhardt player to be selected in the MLB First-Year Player Draft...signed by Matt Ranson.

Year Club W L ERA G GS CG SHO SV IP H R ER HR HB BB IBB SO WP BK

2010 AZL A's (R) 1 0 1.33 13 0 0 0 1 27.0 21 0 41 2 0 0 Λ 0 Λ Vancouver (A) Λ 1 00 Λ Λ 90 10 1

JEFFREY ROBERT URLAUB

LHP

Born: Scottsdale, Arizona, April 24, 1987; Home: Scottsdale, Arizona

Bats: Left; Throws: Left; Height: 6-1; Weight: 175

Obtained: Selected in the 30th round of the 2010 First-Year Player Draft

Graduated from Horizon HS (AZ)...attended Arizona State University...attended Grand Canyon University...signed by Jeremy Schied.

G GS CG SHO SV Year Club FRA R HR HB BB IBB SO 23 2010 AZL A's (R) 0 2.39 15 0 0 0 2 26.1 10 2 3 26 2 TYLER FRANCIS VAIL RHP

Born: Easton, Pennsylvania, Nov. 3, 1991; Home: Easton, Pennsylvania Bats: Right; Throws: Right; Height: 6-2; Weight: 190

Obtained: Selected in the 5th round of the 2010 First-Year Player Draft

Graduated from Notre Dame HS (PA)...signed by Marc Sauer.

 Year
 Club
 W
 L
 ERA
 G
 GS
 CG
 SHO
 SV
 IP
 H
 R
 ER
 HR
 HB
 BB
 IBB
 SO
 WP
 BK

 2010
 AZLA'S (R)
 0
 2
 3.13
 13
 10
 0
 0
 31.2
 26
 14
 11
 1
 6
 8
 0
 29
 7
 0

PEDRO VIDAL (AMADOR) RHP

Born: San Juan De La Maguana, Dominican Republic, July 31, 1987; Home: San Juan De La Maguana, Dominican Republic

Bats: Right; Throws: Right; Height: 6-3; Weight: 194 Obtained: Signed as a non-drafted free agent, June 7, 2006

Signed by Juan Carlos De La Cruz.

Year	Club	W	L	ERA	G	GS	CG	SHO	SV	IP	Н	R	ER	HR	HB	BB	IBB	SO	WP	BK
2006	DSL A's-1 (R)	0	0	4.91	4	0	0	0	0	11.0	9	6	6	0	0	2	0	4	0	0
	DSL A's-2 (R)	2	2	2.36	6	6	2	0	0	34.1	33	10	9	0	1	4	0	22	2	0
2007	DSL A's-2 (R)	1	5	2.43	9	9	0	0	0	40.2	37	20	11	1	1	7	1	31	2	1
	DSL A's-1 (R)	0	0	2.60	7	4	0	0	0	34.2	31	12	10	1	0	12	0	15	2	0
2008	DSL A's-2 (R)	0	1	1.80	3	2	0	0	0	15.0	8	4	3	1	1	4	0	11	1	0
	AZL A's (R)	1	0	2.95	14	5	0	0	0	39.2	30	21	13	5	2	10	0	32	3	0
2009	Vancouver (A)	0	1	10.24	6	0	0	0	0	9.2	13	11	11	2	0	4	1	8	0	0
	AZL A's (R)	0	1	3.71	13	0	0	0	3	17.0	22	11	7	1	2	3	0	23	3	1
2010	Vancouver (A)	4	0	2.92	24	0	0	0	0	37.0	46	16	12	0	0	10	0	31	3	0

NEIL K. WAGNER RHP

Born: Minneapolis, Minnesota, Jan. 1, 1984; Home: Eden Prairie, Minnesota

Bats: Right; Throws: Right; Height: 6-0; Weight: 195

Obtained: Acquired from Cleveland in exchange for cash, May 14, 2010

Graduated from Eden Prairie HS (MN)...attended North Dakota State University...broke NDSU school records for career saves (18), single-season saves (12 in 2004) and single-season appearances (28 in 2004)...was a two-time North Central Conference Pitcher of the Week in 2004 and was named to first-team All-NCC and all-Central Region that year...was selected by Cleveland in the 21st round of the 2005 First-Year Player Draft...signed by Indians scout Les Pajari...named to the 2006 Topps/Minor League Baseball Short-A/Rookie All-Star Team...played for the Surprise Rafters of the Arizona Fall League following the 2008 season.

Year	Club	W	L	ERA	G	GS	CG	SHO	SV	IP	Н	R	ER	HR	HB	BB	IBB	SO	WP	BK
2006	Mahoning Valley (A)	0	1	1.39	26	0	0	0	17	32.1	16	5	5	1	0	9	0	50	2	0
2007	Lake County (A)	1	4	3.68	34	0	0	0	11	44.0	41	21	18	3	3	11	0	49	1	0
	Kinston (A)	0	0	3.00	16	0	0	0	0	24.0	17	8	8	2	0	6	0	18	1	0
2008	Kinston (A)	3	6	4.50	41	0	0	0	3	62.0	67	34	31	1	1	21	0	81	5	1
	Akron (AAA)	0	2	3.60	7	0	0	0	0	10.0	10	5	4	1	0	4	0	11	0	0
2009	Akron (AAA)	1	3	2.95	46	0	0	0	2	61.0	48	24	20	3	1	32	2	69	6	0
2010	Akron (AAA)	1	1	6.28	13	0	0	0	4	14.1	17	12	10	0	1	7	0	15	0	0
	Midland (AA)	6	2	3.70	33	0	0	0	1	48.2	55	25	20	1	0	27	4	45	3	0

KENT WAYNE WALTON OF

Born: Redlands, California, December 11, 1986; Home: Mesa, Arizona

Bats: Right; Throws: Right; Height: 5-11; Weight: 199

Obtained: Selected in the 23rd round of the 2009 First-Year Player Draft

Graduated from Yucaipa HS (Yucaipa, AZ)...attended Brigham Young University...signed Jeremy Scheid...finished among Northwest League leaders in doubles (T-3rd), hits (T-7th) and total bases (T-10th).

Year	Club	AVG.	G	AB	R	Н	2B	3B	HR	RBI	SH	SF	HP	ВВ	SO	SB	CS	SLG	OBP	Ε
2009	Vancouver (A)	.296	67	270	28	80	20	1	2	36	1	3	2	19	45	5	2	.400	.344	0
2010	Kane County (A)	.270	52	204	25	55	18	2	2	32	0	3	6	14	49	4	2	.407	.330	2
	Stockton (A)	257	41	140	18	36	7	Λ	3	17	1	1	Λ	14	35	4	1	371	323	Λ

JEMILE NYKIWA WEEKS IF

See biography in 2011 Non-Roster Players section.

JOHN WESLEY WHITAKER OF

Goes by "Josh"

Born: Augusta, Georgia, Feb. 8, 1989; Home: Grovetown, Georgia Bats: Right; Throws: Right; Height: 6-3; Weight: 230

Obtained: Selected in the 25th round of the 2010 First-Year Player Draft

Graduated from Augusta Christian HS (GA)...attended Kennesaw State University...signed by Matt Ranson.

Year	Club	AVG.	G	AB	R	Н	2B	3B	HR	RBI	SH	SF	HP	BB	SO	SB	CS	SLG	OBP	Ε
2010	AZL A's (R)	.333	10	39	4	13	6	0	0	4	0	0	0	2	7	1	0	.487	.366	
	Vancouver (A)	.232	43	142	19	33	5	0	4	22	3	3	1	16	40	6	2	.352	.309	

FABIAN WILLIAMSON RHP

Born: Panorama City, California, Oct. 20, 1988; Home: Sun Valley, California

Bats: Right; Throws: Left; Height: 6-2; Weight: 175

Obtained: Acquired from the Boston Red Sox in exchange for OF Eric Patterson, June 26, 2010

Graduated from Kennedy HS (CA) in 2006...was named First Team All-City in 2005 and 2006...originally selected by Seattle in the 22nd round of the 2006 First-Year Player Draft...signed by Mariners scouts Phil Pote and Greg Whitworth...finished among Arizona League leaders in strikeouts (T-2nd), innings pitched (2nd) and ERA (9th) in 2007...ranked 5th among Appalachian League leaders in strikeouts in 2008...was traded to the Red Sox for David Aardsma prior to the 2009 season...ranked among Red Sox minor leaguers in wins (T-2nd) and strikeouts (3rd) in 2009.

Year	Club	W	L	ERA	G	GS	CG	SHO	sv	IP	Н	R	ER	HR	НВ	ВВ	IBB	so	WP	BK
2007	AZL Mariners (R)	6	2	3.43	14	12	0	0	0	65.2	68	32	25	3	2	25	0	73	8	3
	Wisconsin (A)	0	0	0.00	1	1	0	0	0	6.0	3	0	0	0	1	2	0	4	0	0
2008	Pulaski (R)	4	3	4.10	11	11	0	0	0	52.2	57	26	24	6	2	27	0	67	10	1
2009	Greenville (A)	10	5	2.42	28	12	0	0	5	108.0	71	34	29	3	2	53	0	104	4	2
2010	Salem (A)	4	3	3.72	14	14	0	0	0	65.1	58	30	27	3	2	34	0	40	3	1
	Stockton (A)	5	2	4.57	13	13	0	0	0	63.0	67	35	32	6	4	45	0	49	5	0

MICHAEL JOSE YNOA (VENTURA)

RHP


Born: Puerto Plata, Dominican Republic, September 24, 1991; Home: Puerto Plata, Dominican Republic

Bats: Right; Throws: Right; Height: 6-7; Weight: 211 Obtained: Signed as a non-drafted free agent, July 2, 2008

Signed by Raymond Abreu.

Year	Club	W	L	ERA	G	GS	CG S	SHO	SV	IP	Н	R	ER	HR	HB	BB	IBB	SO	WP	BK
2009						(1	njured	d – Dio	l No	t Play)										
2010	AZL A's (R)	0	1	5.00	3	3	0	0	0	9.0	6	5	5	1	1	4	0	11	3	0

Craig Breslow (left) receives the Dave Stewart Community Service Award for his work with the "Strike 3 Foundation".



MISCELLANEOUS

OAKLAND-ALAMEDA COUNTY COLISEUM



The Oakland-Alameda County Coliseum plays host to concerts, conventions and other large gatherings in addition to serving as the home for the Oakland Athletics and Oakland Raiders.

The A's have used the facility to their advantage over the years, posting the fifth best home record (579-393, .596) in the Major Leagues over the last 12 seasons. In 2003, the A's set an Oakland record for home wins as they finished with a 57-24 (.704) record in the Coliseum, marking the most home wins in franchise history since 1931 when the Philadelphia Athletics went 60-15 at home. In addition, two of the A's World Championships have been clinched on the Coliseum's turf. The Coliseum's exceptional sight lines, fine weather and sizable staging areas have all contributed to its popularity among performers, promoters and the Bay Area public.

The facility is conveniently located adjacent to I-880 with two exits (Hegenberger Road/66th Avenue) leading directly to the complex. Along with the Oracle Arena, which is located adjacently, it is the only major entertainment facility with a dedicated stop on the Bay Area Rapid Transit (BART) system. The Oakland International Airport is less than a two-mile drive from the Coliseum with shuttle service to several local hotels and restaurants.

In October of 1995, the Coliseum began a one-year, \$120 renovation project that added 22,000 new seats, 90 luxury suites, two private clubs and two state-of-the-art scoreboards.

The first crowd filled the Oakland-Alameda County Coliseum on Sept. 8, 1966, when the AFL's Oakland Raiders played the Kansas City Chiefs. The adjacent arena celebrated its grand opening on

Nov. 9, 1966, when the Oakland Seals met the San Diego Gulls in hockey. In the ensuing 44 years, the facility has hosted every conceivable event in the entertainment industry. Audiences numbering nearly 100 million have made the Coliseum and Arena the premier entertainment facilities in Northern California.

The Coliseum is currently one of only two stadiums in the country that houses both a MLB and NFL team, the others being Sun Life Stadium in Miami, Fla. (Marlins and Dolphins).

OAKLAND-ALAMEDA COUNTY COLISEUM QUICK FACTS

Location: Adjacent to 880 freeway between Hegenberger Road and 66th Avenue Seating Capacities: 35,067 (baseball); 63,024 (football); 70,000 (concerts)

Parking Capacity: 8500 slots Ground Breaking: April 15, 1964

First Event: Oakland Raiders vs. Kansas City Chiefs, Sept. 8, 1966 First Baseball Game: Oakland A's vs. Baltimore Orioles, Apr. 17, 1968

Complex Area: 120 acres Surface: Natural Grass Elevation: 22' below sea level

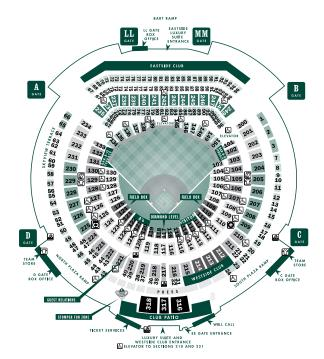
STADIUM DIMENSIONS

Left Field Line: 330 feet Straight Away Left Field: 367 feet

Left Center Field: 362

Left Center Power Alley: 388 feet Straight Away Center Field: 400 feet Right Field Line: 330 feet Straight Away Right Field: 367 feet Right Center Field: 362 feet Right Center Power Alley: 388 feet

Height of Wall: 8 feet down the lines and to center field; 15 feet in the alleys Distance Between First and Third Base to Bullpen Mounds: 100 feet Distance Between First and Third Base to Middle of Dugouts: 75 feet





OAKLAND-ALAMEDA COUNTY COLISEUM BATTING PRACTICE SCHEDULE

	12:35 Game Time	1:05 Game Time	5:05 Game Time	6:05 Game Time	7:05 Game Time	7:35 Game Time
Auto Gates Open	10:00	10:30	2:30	3:30	4:30	5:00
A's Hit	Until 11:10	Until 11:40	Until 3:40	Until 4:40	Until 5:40	Until 6:10
Visitors Hit	11:10 - 11:50	11:40 - 12:20	3:40-4:20	4:40-5:20	5:40 - 6:20	6:10 - 6:50
A's Infield	11:50 am - Noon	12:20 - 12:30	4:20-4:30	5:20-5:30	6:20 - 6:30	6:50 - 7:00
Visitors Infield	Noon - 12:10	12:30 - 12:40	4:30-4:40	5:30-5:40	6:30 - 6:40	7:00 - 7:10

OAKLAND-ALAMEDA COUNTY COLISEUM GROUND RULES

Fly ball striking foul poles and/or screen above fence	Home Run
Ball sticking or going behind fence padding in right or left field	Two Bases
Ball going into bullpen bench and rebounding on to playing field.	In Play
Ball remaining on or under bullpen bench	Two Bases
Ball hitting any portion of the fence or screen in back of home plate.	In Play

OAKLAND-ALAMEDA COUNTY COLISEUM SINGLE-GAME TICKET PRICES									
Diamond Level \$200 Field Box \$90	Plaza Infield \$26 Field Level \$26	Value Deck\$12							
MVP Box	Plaza Level\$24 Plaza Outfield\$18	*The nine premium games (Opening Night, Yankees, Red Sox, Giants) will be priced							
Lower Box\$30 Plaza Club\$32	Bleachers \$13 Plaza Reserved \$9	dynamically based on market demand.							

COLISEUM ATTENDANCE RECORDS

YEARLY ATTENDANCE TOTALS

1968 78 837.466 10.737 47.233.Apr.17 vs. BAL 68 960.210 14.121 1969 72 778.232 10.809 35.243.Mpr.17 vs. BAL 68 960.210 14.121 1970 77 778.355 10.109 48,758, June 6 vs. DET 73 971.658 13.306 1971 73 914.993 12.534 42.970. Mpy 22 vs. MIN 70 1.222.741 17.466 1972 70 921.323 13.162 47.741. June 12 vs. BAL 71 1.115.553 15.712 1973 79 1,000.763 12.666 47.7741. June 12 vs. BAL 71 1.115.553 15.713 1974 76 845.693 11,128 47.570. July 8 vs. CLE 77 1,526.630 19.826 1975 77 1.075.518 13.968 46.378. Aug.1 1 vs. BOS 72 1.436.383 19.956 1976 79 780.593 9.881 42.592. July 24 vs. KC 74 1.392.109 18.812 1977 72 495.412 6.881 32.346, May 16 vs. NY 75 1.195.138 15.933 1977 72 495.412 6.881 32.346, May 16 vs. NY 75 1.195.138 15.933 1978 72 526.999 7.319 36.463, June 5 vs. BOS 76 1.381.142 18.173 1979 77 306.763 3.984 19.538. July 6 vs. NY 80 1.393.196 17.418 1980 75 842.259 11.230 49.300. Aug. 25 vs. NY 78 1.572.926 20.166 1981 51 1.311.761 25.721 48.592. July 6 vs. NY 80 1.393.196 17.418 1982 78 1.735.489 22.250 48.348, Apr.6 vs. CAL 78 1.709.054 21.911 1983 77 1.294.941 16.817 45.413. July 4 vs. TOR 80 1.566.480 20.831 1985 77 1.334.599 17.332 46.278. July 4 vs. TOR 80 1.666.480 20.831 1986 79 1.353.819 17.332 46.770. July 4 vs. TOR 80 1.666.480 20.831 1986 79 1.353.819 17.332 46.770. July 4 vs. TOR 80 1.666.480 20.831 1989 81 2.667.225 32.929 46.163. Apr.10 vs. SEA 80 2.251.515 28.144 1989 81 2.667.225 32.929 46.163. Apr.10 vs. SEA 80 2.251.515 28.144 1989 81 2.667.225 32.929 46.163. Apr.10 vs. SEA 80 2.251.515 28.149 1990 80 2.900.217 36.253 45.207. Apr.9 vs. MIN 79 2.597.903 39.881 2.667.225 32.929 46.163. Apr. 10 vs. SEA 80 2.251.515 28.149 1991 81 2.743.493 33.300 44.595. July 4 vs. NY 79 2.326.919 2.366.649 2.919 44.501. Apr. 10 vs. SEA 80 2.263.228 22.506. 49.245. 49.199 80 2.200.217 36.253 45.207. Apr.9 vs. MIN 79 2.326.919 3.350 45.207. Apr.9 vs. MIN 79 2.326.919 3.350.00 4.900.200.200.200.200.200.200.200.200.200	Voor	Home	Total Home	Home	•	Road Dates	Total Road	Road
1969 72								
1970 77 778,355 10,109 48,758, June 6 vs. DET 73 971,568 13,305 1971 73 914,993 12,534 42,970, May 22 vs. MINN 70 1,222,741 17,465 1972 70 921,323 13,162 47,741, June 12 vs. BAL 71 1,115,553 15,712 1973 79 1,000,763 12,668 47,670, Sept. 10 vs. KC 75 1,382,250 18,430 1974 76 845,693 11,128 47,570, July 8 vs. CLE 77 1,526,630 19,826 1976 77 1,075,518 13,968 46,378, Aug. 11 vs. BOS 72 1,436,383 19,956 1976 79 780,593 9,881 42,592, July 24 vs. KC 74 1,392,109 18,812 1977 72 495,412 6,881 32,346, May 16 vs. BOS 76 1,381,142 18,173 1979 77 306,763 3,984 19,538, July 6 vs. BOS 76 1,381,142 18,173 1979 77 306,763 3,984 19,538, July 6 vs. BOS 76 1,381,142 18,173 1979 77 306,763 3,984 19,538, July 6 vs. BOS 76 1,381,142 18,173 1979 77 306,763 3,984 19,538, July 6 vs. BOS 76 1,381,142 18,173 1979 77 306,763 3,984 19,538, July 6 vs. BOS 76 1,381,142 18,173 1980 75 842,259 11,230 49,300, Aug. 25 vs. NY 78 1,572,926 20,166 1981 51 1,311,761 25,721 49,500, Aug. 25 vs. NY 78 1,105,337 21,673 1982 78 1,735,489 22,250 48,348, Apr. 6 vs. CAL 78 1,709,054 21,911 1983 77 1,294,941 16,817 45,413, July 4 vs. TOR 80 1,666,480 20,831 1986 79 1,354,599 17,332 46,770, July 4 vs. TOR 80 1,666,480 20,831 1988 79 2,287,335 29,954 46,120, Apr. 10 vs. SCAL 81 1,930,731 23,836 1998 87 9 2,287,335 29,954 45,333, Apr. 4 vs. SEA 80 2,251,515 28,144 1990 80 2,900,217 36,253 45,207,Apr. 9 vs. MIN 79 2,597,900 32,885 1999 81 2,667,225 32,929 46,163, Apr. 3 vs. SEA 80 2,261,515 28,144 1990 80 1,148,380 14,555 36,129, July 4 vs. NC 81 2,438,292 30,102 1993 79 2,035,025 25,760 43,627, July 4 vs. KC 81 2,438,292 30,102 1999 81 1,433,610 17,711 51,263, July 17 vs. SF 80 2,286,614 28,335 200 81 1,426,892 22,191 44,501, Aug. 1 vs. SF 80 2,286,614 28,335 200 81 1,434,610 17,771 51,263, July 17 vs. SF 80 2,286,614 28,335 200 81 1,436,810 17,771 55,899 June 26 vs. San Francisco 81 2,494,160 30,792 44,078, Apr. 6 vs. KC 81 2,438,292 30,102 1999 81 1,434,610 17,771 51,263, July 17 vs. SF 80 2,236,619 29,856 1999 81 1,439,610 17,771 51,503, July 17 vs. SF 80 2,2				,				
1971 73 914.993 12.534 42.970, May 22 vs. MIN 70 1,222.741 17.46E 1972 70 921,323 13,162 47.741, June 12 vs. BAL 71 1,115.553 15,712 1973 79 1,000,763 12,668 47,570, July 8 vs. CLE 75 1,382.250 18,436 1974 76 845,693 11,128 47,570, July 8 vs. CLE 77 1,526,630 19,82E 1975 77 1,075,518 13,968 46,378, Aug. 11 vs. BOS 72 1,436,383 19,950 1976 79 780,593 9,881 42,592, July 24 vs. KC 74 1,382,109 18,812 1977 72 495,412 6,881 32,346, May 16 vs. NY 75 1,195,138 15,933 1978 72 526,999 73,19 36,643, June 5 vs. BOS 76 1,381,142 18,173 1979 77 306,763 3,984 19,538, July 6 vs. NY 80 1,393,196 17,415 1980 75 842,259 11,230 49,300, Aug. 25 vs. NY 78 1,572,926 20,166 1981 75 1,311,761 25,721 48,592, May 3 vs. NY 51 1,105,337 21,673 1982 78 1,735,489 22,250 48,348, Apr. 6 vs. CAL 78 1,709,054 21,911 1983 77 1,294,941 16,817 45,413, July 4 vs. TEX 76 1,557,202 20,490 1986 79 1,335,281 17,130 46,238, May 28 vs. DET 79 1,565,597 19,816 1986 79 1,334,599 17,332 46,770, July 4 vs. TOR 80 1,666,480 20,831 1986 79 1,334,599 17,332 46,770, July 4 vs. TOR 80 1,666,480 20,831 1986 79 1,314,646 16,641 44,726, Apr. 8 vs. MIN 78 1,614,837 20,703 1987 80 1,678,921 20,987 46,120, Apr. 10 vs. CAL 81 1,930,731 22,838 1988 79 2,287,335 28,954 45,333, Apr. 4 vs. SEA 80 2,251,515 28,144 1990 80 2,290,217 36,253 46,507, Apr. 9 vs. MIN 79 2,597,920 32,868 1991 81 2,713,491 33,500 44,595, June 9 vs. BOS 80 2,263,6157 39,956 1991 81 2,713,493 33,500 44,595, June 9 vs. BOS 80 2,263,6157 39,956 1994 81 2,471,4391 33,500 44,595, June 9 vs. BOS 80 2,263,6157 39,956 1994 81 2,471,4391 33,500 44,595, June 9 vs. BOS 80 2,263,6157 39,956 1994 81 2,471,4391 33,500 44,595, June 9 vs. MIN 79 2,597,920 32,868 1994 86 1,448,641 44,726, Apr. 10 vs. CAL 79 2,936,919 29,455 1994 81 2,471,4391 33,500 44,595, June 9 vs. MIN 79 2,597,920 32,868 1994 86 1,448,641 44,726,444 44,726,444 44,726,444 44,726,444 44,726,444 44,726,444 44,726,444 44,726,444 44,726,444 44,726,444 44,726,444 44,726,444 44,726,444 44,726,444 44,726,444 44,726,444 44,726,444 44,726,444 44,726,444 44				,	•		,	
1972 70 921,323 13,162 47,741,June 12 vs. BAL 71 1,115,553 15,712 1973 79 1,000,763 12,668 47,570, Sept. 10 vs. NC 75 1,382,250 18,430 1974 76 845,693 11,128 47,570, July 8 vs. CLE 77 1,526,630 19,826 1975 77 1,075,518 13,968 46,378, Aug. 11 vs. BOS 72 1,436,383 19,950 1976 79 780,593 9,881 42,592, July 24 vs. RCC 74 1,392,109 18,812 1977 72 495,412 6,881 32,346, May 16 vs. NY 75 1,195,138 15,933 1978 72 526,999 7,319 36,463, June 5 vs. BOS 76 1,381,142 18,173 1979 77 306,763 3,984 19,538, July 6 vs. NY 80 1,393,196 17,415 1980 75 842,259 11,230 49,300, Aug. 25 vs. NY 80 1,393,196 17,415 1981 51 1,311,761 25,721 48,592, May 3 vs. NY 51 1,105,337 21,673 1982 78 1,735,489 22,250 48,348, Apr. 6 vs. CAL 78 1,709,054 21,911 1983 77 1,294,941 16,817 45,413, July 4 vs. TEX 76 1,557,202 20,490 1984 79 1,353,281 17,130 46,238, May 28 vs. DET 79 1,565,597 19,818 1985 77 1,334,599 17,332 46,770, July 4 vs. TEX 76 1,557,202 20,490 1986 79 1,314,646 16,641 44,726, Apr. 6 vs. Miln 78 1,646,480 20,831 1986 79 1,314,646 16,641 44,726, Apr. 6 vs. Miln 78 1,146,437 20,703 1987 80 1,678,921 20,987 46,120, Apr. 10 vs. CAL 81 1,930,731 22,838 1988 79 2,287,335 28,954 45,333, Apr. 4 vs. SEA 80 2,251,515 28,144 1989 81 2,667,225 32,929 46,163, Apr. 3 vs. SEA 80 2,251,515 28,144 1989 81 2,667,225 32,929 46,163, Apr. 3 vs. SEA 80 2,251,515 28,144 1989 81 2,494,160 30,792 44,078, Apr. 6 vs. KIN 79 2,597,920 32,885 1992 81 2,494,160 30,792 44,078, Apr. 6 vs. KIN 79 2,256,6167 32,952 1993 79 2,035,025 25,760 43,627, Apr. 9 vs. Miln 79 2,597,920 32,885 1999 81 1,434,640 17,711 51,263, July 4 vs. NY 79 2,326,619 29,494 1996 80 1,148,380 14,355 36,129, July 4 vs. NY 79 2,326,619 29,494 1996 80 1,148,380 14,355 36,129, July 5 vs. CAL 79 2,091,333 1997 91 1,264,218 16,003 50,792, Sept. 1 vs. F 80 2,236,151 29,949 1999 81 1,434,640 17,711 51,263, July 17 vs. EX 88 12,233,175 28,878 1999 81 1,434,640 17,711 51,263, July 17 vs. EX 80 2,238,151 27,976 1999 81 1,434,640 17,711 51,263, July 18 vs. APX 80 2,266,894 30,832 2001 81 1,294,184 23,726 35,							,	
1973 79 1,000,763 12,668 47,570, Sept. 10 vs. KC 75 1,382,250 18,430 1974 76 845,693 11,128 47,570, July 8 vs. CLE 77 1,526,630 19,826 1975 77 1,075,518 13,968 46,378, Aug. 11 vs. BOS 72 1,436,383 19,950 1976 79 780,593 9,881 42,592, July 24 vs. KC 74 1,392,109 18,812 1977 72 495,412 6,881 32,346, May 16 vs. NY 75 1,195,138 15,938 1978 72 526,999 7,319 36,463, June 5 vs. BOS 76 1,381,142 18,173 1979 77 306,763 3,984 19,538, July 6 vs. NY 80 1,393,196 17,415 1980 75 842,259 11,230 49,300, Aug. 25 vs. NY 78 1,572,266 20,166 1981 51 13,11,761 25,721 48,592, May 3 vs. NY 51 1,105,337 21,673 1982 78 1,735,489 22,250 48,348, Apr. 6 vs. CAL 78 1,709,054 21,911 1983 77 1,294,941 16,817 45,413, July 4 vs. TEX 76 1,557,202 20,496 1984 79 1,353,281 17,130 46,238, May 28 vs. DET 79 1,565,597 19,818 1985 77 1,334,599 17,332 46,770, July 4 vs. TOR 80 1,666,480 20,831 1986 79 1,314,646 16,641 44,726, Apr. 8 vs. MIN 78 1,614,837 20,703 1988 79 2,287,335 28,954 45,333, Apr. 4 vs. SEA 80 2,251,515 28,144 1989 81 2,667,225 32,929 46,163, Apr. 3 vs. SEA 80 2,251,515 28,144 1989 81 2,667,225 32,929 46,163, Apr. 3 vs. SEA 80 2,251,515 28,144 1999 81 2,494,160 30,792 44,078, Apr. 6 vs. KC 81 2,438,292 30,102 1993 79 1,234,641 16,540 44,078, Apr. 6 vs. KC 81 2,438,292 30,102 1993 79 1,236,239 15,599 44,595, June 9 vs. BOS 80 2,636,157 32,955 1993 81 2,494,160 30,792 44,078, Apr. 6 vs. KC 81 2,438,292 30,102 1995 71 1,174,310 16,540 42,596, July 3 vs. MIL 71 1,753,085 24,691 1994 56 1,242,692 22,191 44,501, Aug. 7 vs. TEX 58 1,799,360 31,023 1995 71 1,174,310 16,540 42,596, July 3 vs. MIL 71 1,753,085 24,691 1994 56 1,242,692 22,191 44,501, Aug. 7 vs. TEX 58 1,799,360 31,023 1995 77 1,174,310 16,540 42,596, July 3 vs. MIL 71 1,753,085 24,691 1994 56 1,242,692 22,191 44,501, Aug. 7 vs. TEX 58 0,236,619 29,456 1994 56 1,242,692 22,191 44,501, Aug. 7 vs. TEX 58 0,236,619 29,456 1994 56 1,242,692 22,191 44,501, Aug. 7 vs. TEX 58 0,236,619 29,456 1999 81 1,434,610 17,711 5,5589 40,414,078,078 80 2,266,814 29,336 1999 81 1,434,610 17,711 5,5							, ,	
1974 76 845,693 11,128 47,570, July 8 vs. CLE 77 1,526,630 19,826 1975 77 1,075,518 13,986 46,378, Aug. 11 vs. BOS 72 1,436,383 19,965 1976 79 780,593 9,881 42,592, July 24 vs. KC 74 1,392,109 18,811 1977 72 495,412 6,881 32,346, May 16 vs. NY 75 1,195,138 15,938 1978 72 526,999 7,319 36,463, June 5 vs. BOS 76 1,381,142 18,173 1979 77 306,763 3,984 19,538, July 6 vs. NY 80 1,393,196 17,415 1980 75 842,259 11,230 49,300, Aug. 25 vs. NY 76 1,595,138 15,938 1978 75 1,311,761 25,721 48,592, May 3 vs. NY 76 1,572,926 20,166 1981 51 1,311,761 25,721 48,592, May 3 vs. NY 51 1,105,337 21,673 1982 78 1,735,489 2,250 48,348,Apr. 6 vs. CAL 78 1,709,054 21,911 1983 77 1,294,941 16,817 45,413, July 4 vs. TEX 76 1,557,202 20,495 1984 79 1,353,281 17,130 46,238, May 28 vs. DET 79 1,565,597 19,816 1986 79 1,314,646 16,641 44,726,Apr. 8 vs. MIN 78 1,666,480 20,831 1986 79 1,314,646 16,641 44,726,Apr. 8 vs. MIN 78 1,666,480 20,831 1986 79 1,314,646 16,641 44,726,Apr. 8 vs. MIN 78 1,666,480 20,831 1988 79 2,287,335 28,954 45,333,Apr. 4 vs. SEA 80 2,283,228 28,544 1989 81 2,667,225 32,929 46,163,Apr. 10 vs. SEA 80 2,283,228 28,544 1999 80 2,900,217 36,253 45,207,Apr. 9 vs. MIN 79 2,597,920 32,886 1991 81 2,713,493 33,500 44,595,July 4 vs. NY 79 2,326,919 29,455 1993 79 2,035,025 25,760 43,627,July 4 vs. NY 79 2,326,919 29,455 1993 79 2,035,025 25,760 43,627,July 4 vs. NY 79 2,326,919 29,455 1993 79 2,035,025 25,760 43,627,July 4 vs. NY 79 2,326,919 29,455 1994 56 1,242,692 2,191 44,501,Aug. 7 vs. TEX 58 1,799,360 31,022 30,102 31,123,339 15,599 44,616,Apr. 6 vs. KC 81 2,434,610 17,711 51,263,July 3 vs. MIL 71 1,753,085 24,691 1995 71 1,174,310 16,540 42,596,July 3 vs. MIL 71 1,753,085 24,691 1995 71 1,174,310 16,540 42,596,July 3 vs. MIL 71 1,753,085 24,691 1995 71 1,174,310 16,540 42,596,July 3 vs. MIL 71 1,753,085 24,691 1995 71 1,174,310 16,540 42,596,July 3 vs. MIL 71 1,753,085 24,691 1995 71 1,174,310 16,540 42,596,July 3 vs. MIL 71 1,753,085 24,691 1996 80 1,148,380 14,355 36,129,July 5 vs. CAL 79 2,031,333 16,666,526 27,365								
1975 77 1,075,518 13,968 46,378, Aug. 11 vs. BOS 72 1,436,383 19,950 1976 79 780,593 9,881 42,592, July 24 vs. KC 74 1,392,109 18,812 1977 72 496,412 6,881 32,346, May 16 vs. NY 75 1,196,138 15,938 1978 72 526,999 7,319 36,463, June 5 vs. BOS 76 1,381,142 18,173 1979 77 306,763 3,984 19,538, July 6 vs. NY 80 1,393,196 17,415 1980 75 842,259 11,230 49,300, Aug. 25 vs. NY 80 1,393,196 17,415 1980 75 842,259 11,230 49,300, Aug. 25 vs. NY 78 1,572,926 20,166 1981 51 1,311,761 25,721 48,592, May 3 vs. NY 78 1,105,337 21,673 1982 78 1,735,489 22,250 48,348, Apr. 6 vs. CAL 78 1,709,054 21,911 1983 77 1,294,941 16,817 45,413, July 4 vs. TEX 76 1,557,202 20,499 1984 79 1,353,281 17,130 46,238, May 28 vs. DET 79 1,565,597 19,816 1985 77 1,334,599 17,332 46,770, July 4 vs. TDR 80 1,666,480 20,831 1986 79 1,314,646 16,641 44,726, Apr. 8 vs. MIN 78 1,614,837 20,703 1987 80 1,676,921 20,987 46,120, Apr. 10 vs. CAL 81 1,930,731 23,836 1988 79 2,287,335 28,954 45,333, Apr. 4 vs. SEA 80 2,261,515 28,144 1990 80 2,900,217 36,253 45,207,Apr. 9 vs. MIN 79 2,597,920 32,886 1991 81 2,713,493 33,500 44,595, June 9 vs. BOS 80 2,263,6157 32,956 1991 81 2,713,493 33,500 44,595, June 9 vs. BOS 80 2,636,157 32,956 1991 81 2,494,160 30,792 44,078, Apr. 6 vs. KC 81 2,438,292 30,102 1993 79 2,036,025 25,760 43,627, July 4 vs. NY 79 2,326,919 29,455 1994 56 1,242,692 22,191 44,501,Aug. 7 vs. TEX 58 1,799,360 31,025 1995 71 1,174,310 16,540 42,596, July 3 vs. NIL 71 1,753,085 24,691 1995 71 1,743,310 16,540 42,596, July 3 vs. NIL 71 1,753,085 24,691 1999 81 2,462,418 16,003 50,792, Sept. 1 vs. SF 80 2,236,514 29,326 200 81 1,483,80 15,599 44,735, March 26 vs. KC 81 2,336,526 32,526 40,232 39,102 44,735, March 26 vs. KC 81 2,236,526 23,647 29,526 200 81 1,483,80 15,599 48,241,Aug. 1 vs. SF 80 2,236,526 24,20,94 29,838 200 81 1,483,80 17,711 55,589, June 26 vs. San Francisco 81 2,585,607 31,914 2000 81 1,483,80 17,711 55,589, June 26 vs. San Francisco 81 2,585,607 31,914 2000 81 1,483,80 17,711 55,589, June 26 vs. San Francisco 81 2,585,607 31,9							, ,	
1976 79 780,593 9,881 42,592, July 24 vs. KC 74 1,392,109 18,812 1977 72 495,412 6,881 32,346, May 16 vs. NY 75 1,195,138 15,938 15,938 1978 72 526,999 7,319 36,463, June 5 vs. BOS 76 1,381,142 18,175 1979 77 306,763 3,984 19,538, July 6 vs. NY 80 1,393,196 17,415 1980 75 842,259 11,230 49,300, Aug. 25 vs. NY 78 1,572,926 20,166 1981 51 1,311,761 25,721 48,592, May 3 vs. NY 51 1,105,337 21,673 1982 78 1,735,489 22,250 48,348, Apr. 6 vs. CAL 78 1,709,054 21,911 1983 77 1,294,941 16,817 45,413, July 4 vs. TEX 76 1,557,202 20,496 1984 79 1,353,281 17,130 46,238, May 28 vs. DET 79 1,565,597 19,816 79 1,334,599 17,332 46,770, July 4 vs. TEX 76 1,657,597 19,816 79 1,314,646 16,641 44,726, Apr. 8 vs. MIN 78 1,614,837 20,703 1987 80 1,676,921 20,987 46,120, Apr. 10 vs. CAL 81 1,930,731 23,836 1988 79 2,287,335 28,954 45,207, Apr. 9 vs. MIN 79 2,597,920 32,885 1990 80 2,900,217 36,253 45,207, Apr. 9 vs. MIN 79 2,597,920 32,885 1991 81 2,749,4160 30,792 44,078, Apr. 6 vs. KC 81 2,436,292 30,102 1993 79 2,035,025 25,760 43,627, July 4 vs. NY 79 2,326,919 29,456 11,48,380 14,355 36,129, July 5 vs. CAL 79 2,091,338 26,473 1999 81 1,434,610 17,711 51,263, July 3 vs. NY 79 2,326,919 29,456 1999 81 1,434,610 17,711 51,263, July 3 vs. NY 79 2,326,919 29,456 1999 81 1,434,610 17,711 51,263, July 3 vs. ANA 80 2,268,111 27,976 2000 81 1,226,321 16,500 35,792, Sept. 1 vs. SF 80 2,265,054 29,526 200 81 1,216,811 26,038 47,385, July 3 vs. ANA 80 2,266,814 28,333 200 81 2,216,516 27,179 55,989, June 9 vs. BOS 80 2,266,519 30,832 200 81 1,428,886 21,344 54,268, July 3 vs. ANA 80 2,266,614 28,333 200 81 2,266,614 22,333,350 44,595, July 5 vs. CAL 79 2,091,338 26,473 200 81 1,428,886 21,344 54,268, July 3 vs. MIL 71 1,753,085 29,599 81 1,434,610 17,711 51,263, July 17 vs. SF 80 2,265,054 29,565,054 29,580 200 81 1,428,886 21,344 54,268, July 3 vs. ANA 80 2,266,814 28,333,200 81 2,216,516 27,365 55,601, July 5 vs. Anaheim 80 2,151,375 28,892 200 81 1,428,843 317,592 36,067, April 10 vs. Seattle 80 2,266,526 29,432 200 81 1,489,747 44,735,								
1977 72 495,412 6,881 32,346, May 16 vs. NY 75 1,195,138 15,935 1978 72 526,999 7,319 36,463, June 5 vs. BOS 76 1,381,142 18,172 1979 77 306,763 3,984 19,538, July 6 vs. NY 80 1,381,142 18,172 1980 75 842,259 11,230 49,300, Aug. 25 vs. NY 78 1,572,926 20,166 1981 51 1,311,761 25,721 48,592, May 3 vs. NY 51 1,105,337 21,673 1982 78 1,735,489 22,250 48,348, Apr. 6 vs. CAL 78 1,709,654 21,911 1983 77 1,294,941 16,817 45,413, July 4 vs. TEX 76 1,557,202 20,490 1984 79 1,353,281 17,130 46,238, May 28 vs. DET 79 1,566,597 19,816 1985 77 1,334,599 17,332 46,770, July 4 vs. TOR 80 1,666,480 20,831 1986 79 1,314,646 16,641 44,726, Apr. 6 vs. MIN 78 1,614,837 20,703 1987 80 1,678,921 20,987 46,120, Apr. 10 vs. CAL 81 1,930,731 23,836 1988 79 2,287,335 28,954 45,333, Apr. 4 vs. SEA 80 2,251,515 28,144 1989 81 2,667,225 32,929 46,163, Apr. 3 vs. SEA 80 2,251,515 28,144 1989 81 2,667,225 32,929 46,163, Apr. 3 vs. SEA 80 2,251,515 28,144 1999 80 2,900,217 36,253 45,207, Apr. 9 vs. MIN 79 2,597,920 32,886 1991 81 2,713,493 33,500 44,595, June 9 vs. BOS 80 2,636,157 32,955 1994 56 1,242,692 22,191 44,501, Aug. 7 vs. TEX 58 1,799,360 31,025 1994 56 1,242,692 22,191 44,501, Aug. 7 vs. TEX 58 1,799,360 31,025 1995 79 1,264,218 16,003 50,792, Sept. 1 vs. SF 80 2,362,054 29,526 1999 81 1,483,801 14,355 36,129, July 5 vs. CAL 79 2,091,338 26,473 1997 79 1,264,218 16,003 50,792, Sept. 1 vs. SF 80 2,362,054 29,526 200 81 1,728,886 21,344 54,268, July 3 vs. MIL 71 1,753,085 200 2,362,054 29,526 200 81 1,242,696 27,365 55,601, July 5 vs. CAL 79 2,091,338 26,473 1999 81 1,434,610 17,711 51,263, July 17 vs. SF 80 2,262,054 29,526 200 81 1,242,696 27,365 55,601, July 5 vs. Anaheim 80 2,151,375 28,893 200 81 1,483,801 14,355 36,129, July 5 vs. CAL 79 2,091,338 26,473 1999 81 1,434,610 17,711 51,263, July 17 vs. SF 80 2,262,054 29,526 200 81 1,483,801 14,355 36,077, nine times 80 2,265,054 29,528 200 81 1,483,801 17,511 35,067, twice 81 2,407,313 29,720 200 81 1,408,783 17,392 36,067, April 10 vs. Seattle 80 2,316,520 28,983 2010 81 1,408,78					, , ,			
1978 72 526,999 7,319 36,463, June 5 vs. BOS 76 1,381,142 18,173 1979 77 306,763 3,984 19,538, July 6 vs. NY 80 1,393,196 17,415 1980 75 842,259 11,230 49,300, Aug. 25 vs. NY 78 1,572,926 20,166 1981 51 1,311,761 25,721 48,592, May 3 vs. NY 51 1,105,337 21,673 1982 78 1,735,489 22,250 48,348, Apr. 6 vs. CAL 78 1,709,054 21,911 1983 77 1,294,941 16,817 45,413, July 4 vs. TEX 76 1,557,202 20,490 1984 79 1,353,281 17,130 46,238, May 28 vs. DET 79 1,565,597 19,816 79 1,314,646 16,641 44,726, Apr. 6 vs. KINN 78 1,614,837 20,703 1986 79 1,314,646 16,641 44,726, Apr. 6 vs. KINN 78 1,614,837 20,703 1988 79 2,287,335 28,954 45,333, Apr. 4 vs. SEA 80 2,251,515 28,144 1989 81 2,667,225 32,929 46,163, Apr. 30, Vs. SEA 80 2,251,515 28,144 1990 80 2,900,217 36,253 45,207, Apr. 9 vs. MIN 79 2,597,920 32,885 1991 81 2,494,160 30,792 44,078, Apr. 6 vs. KC 81 2,438,292 30,102 1993 79 2,035,025 25,760 43,627, July 3 vs. MIL 71 1,753,085 24,691 1995 71 1,174,310 16,540 42,596, July 3 vs. MIL 71 1,753,085 24,691 1996 80 1,148,380 14,355 36,129, July 5 vs. CAL 79 2,091,338 20,454 1999 81 1,244,690 22,2191 44,501,Aug. 7 vs. TEX 58 1,799,360 31,023 1995 71 1,174,310 16,540 42,596, July 3 vs. MIL 71 1,753,085 24,691 1996 80 1,148,380 14,355 36,129, July 5 vs. CAL 79 2,091,338 26,473 1999 81 1,434,610 17,711 51,263, July 17 vs. SF 80 2,336,157 29,526 200 81 1,246,292 22,191 44,501,Aug. 7 vs. TEX 58 1,799,360 31,023 1993 79 1,262,339 15,599 48,241,Aug. 1 vs. CLE 81 2,331,755 28,787 1999 81 1,434,610 17,711 51,263, July 17 vs. SF 80 2,236,154 29,326 200 81 1,728,886 21,344 54,268, July 3 vs. ANA 80 2,266,814 28,335 200 81 2,216,596 21,344 54,268, July 3 vs. ANA 80 2,266,814 28,335 200 81 2,216,596 21,344 54,268, July 3 vs. ANA 80 2,266,814 28,335 200 81 2,216,596 21,344 54,268, July 3 vs. ANA 80 2,266,814 28,335 200 81 2,216,596 21,344 54,268, July 3 vs. ANA 80 2,266,814 28,335 200 81 1,224,834 23,726 35,777, nine times 80 2,275,336 32,192 200 81 1,481,391 17,511 35,067, twice 81 2,407,313 29,720 200 81 1,483,391 17,511 35,067, twice 81 2								
1979 77 306,763 3,984 19,538, July 6 vs. NY 80 1,393,196 17,415 1980 75 842,259 11,230 49,300, Aug. 25 vs. NY 78 1,572,926 20,166 1981 51 1,311,761 25,721 48,592, May 3 vs. NY 51 1,105,337 21,673 1982 78 1,735,489 22,250 48,348, Apr. 6 vs. CAL 78 1,709,054 21,911 1983 77 1,294,941 16,817 45,413, July 4 vs. TEX 76 1,557,202 20,490 1984 79 1,334,599 17,332 46,770, July 4 vs. TEX 76 1,557,202 20,490 1986 79 1,314,646 16,641 44,726, Apr. 8 vs. MIN 78 1,614,837 20,703 1987 80 1,678,921 20,987 46,120, Apr. 10 vs. CAL 81 1,930,731 23,836 1988 79 2,287,335 28,954 45,333, Apr. 4 vs. SEA 80 2,251,515 28,144 1990 80 2,900,217 36,253 45,207, Apr. 9 vs. MIN 79 2,597,920 32,885 1991 81 2,713,493 33,500 44,595, June 9 vs. BOS 80 2,636,157 32,952 1992 81 2,494,160 30,792 44,078, Apr. 6 vs. KC 81 2,438,292 30,102 1993 79 2,035,025 25,760 43,627, July 4 vs. TEX 58 1,799,360 31,023 1994 56 1,242,692 22,191 44,501, Aug. 7 vs. TEX 58 1,799,360 31,023 1995 71 1,174,310 16,540 42,596, July 5 vs. CAL 79 2,091,338 26,473 1999 81 1,434,610 17,711 51,264,218 16,003 50,792, Sept. 1 vs. SF 80 2,238,115 1999 81 1,434,610 17,711 51,263, July 5 vs. CAL 79 2,091,338 26,473 1999 81 1,242,339 15,599 48,241, Aug. 1 vs. SF 80 2,238,115 1999 81 1,434,610 17,711 51,263, July 5 vs. CAL 79 2,091,338 26,473 1999 81 1,434,610 17,711 51,263, July 17 vs. SF 80 2,362,054 29,526 2000 81 1,728,886 21,344 54,268, July 8 vs. ARZ 80 2,266,814 28,335 2001 81 2,199,811 26,788 55,528, Sept. 4 vs. KC 81 2,440,496 29,883 2001 81 2,199,811 26,788 55,528, Sept. 4 vs. KC 81 2,440,496 29,883 2002 81 2,109,811 26,788 55,528, Sept. 4 vs. KC 81 2,440,496 29,883 2003 81 2,216,596 27,365 55,601, July 5 vs. Anaheim 80 2,151,375 26,892 2004 81 1,921,834 23,726 33,607, hire times 81 2,440,496 29,883 2005 81 1,921,839 17,392 36,607, April 10 vs. Seattle 80 2,316,520 29,943 2008 81 1,488,891 17,511 35,007, hire times 81 2,440,731 2,970 2008 81 1,480,747					•			
1980 75 842,259 11,230 49,300, Aug. 25 vs. NY 78 1,572,926 20,166 1981 51 1,311,761 25,721 48,592, May 3 vs. NY 51 1,105,337 21,673 1982 78 1,735,489 22,250 48,348, Apr. 6 vs. CAL 78 1,709,054 21,911 1983 77 1,294,941 16,817 45,413, July 4 vs. TEX 76 1,557,202 20,490 1984 79 1,353,281 17,130 46,238, May 28 vs. DET 79 1,565,597 19,816 1985 77 1,334,599 17,332 46,770, July 4 vs. TOR 80 1,666,480 20,831 1986 79 1,314,646 16,641 44,726, Apr. 8 vs. MilN 78 1,614,837 20,703 1987 80 1,678,921 20,987 46,120, Apr. 10 vs. CAL 81 1,930,731 23,836 1988 79 2,287,335 28,954 45,333, Apr. 4 vs. SEA 80 2,281,515 28,144 1989 81 2,667,225 32,929 46,163, Apr. 3 vs. SEA 80 2,283,228 28,540 1990 80 2,900,217 36,253 45,207, Apr. 9 vs. MilN 79 2,597,920 32,886 1991 81 2,713,493 33,500 44,595, June 9 vs. BOS 80 2,636,157 32,952 1992 81 2,494,160 30,792 44,078, Apr. 6 vs. KC 81 2,438,292 30,102 1993 79 2,035,025 25,760 43,627, July 4 vs. NY 79 2,236,919 29,455 1993 79 2,035,025 25,760 43,627, July 4 vs. NY 79 2,236,919 29,455 1994 56 1,242,692 22,191 44,501, Aug. 7 vs. TEX 58 1,799,360 31,023 1995 71 1,174,310 16,540 42,596, July 3 vs. MilL 71 1,753,085 24,691 1996 80 1,148,380 14,355 36,129, July 5 vs. CAL 79 2,091,338 26,473 1999 81 1,434,610 17,711 51,263, July 17 vs. SF 80 2,238,111 27,976 2000 81 1,232,339 15,599 48,241, Aug. 1 vs. CLE 81 2,331,755 28,787 1999 81 1,434,610 17,711 51,263, July 17 vs. SF 80 2,238,111 27,976 2000 81 1,232,339 15,599 48,241, Aug. 1 vs. CLE 81 2,331,755 28,787 1999 81 1,434,610 17,711 51,263, July 17 vs. SF 80 2,238,111 27,976 2000 81 1,232,339 15,599 48,241, Aug. 1 vs. CLE 81 2,331,755 28,787 2000 81 1,232,339 15,599 48,241, Aug. 1 vs. CLE 81 2,331,755 28,787 2000 81 1,232,339 15,599 48,241, Aug. 1 vs. CLE 81 2,331,755 28,787 2000 81 1,232,339 15,599 48,241, Aug. 1 vs. CLE 81 2,331,755 28,787 2000 81 1,232,339 15,599 48,241, Aug. 1 vs. CLE 81 2,331,755 28,787 2000 81 1,246,596 27,576 55,560, July 3 vs. Anhae 80 2,266,614 28,333 2000 81 2,216,596 27,565 55,601, July 6 vs. Anhaeim 80 2,216,500 29,526 20,				,				,
1981 51 1,311,761 25,721 48,592, May 3 vs. NY 51 1,105,337 21,673 1982 78 1,735,489 22,250 48,348, Apr. 6 vs. CAL 78 1,709,054 21,911 1983 77 1,294,941 16,817 45,413, July 4 vs. TEX 76 1,557,202 20,490 1984 79 1,353,281 17,130 46,238, May 28 vs. DET 79 1,565,597 19,818 1985 77 1,334,599 17,332 46,770, July 4 vs. TOR 80 1,666,480 20,831 1986 79 1,314,646 16,641 44,726, Apr. 8 vs. MIN 78 1,614,837 20,703 1987 80 1,678,921 20,987 46,120, Apr. 10 vs. CAL 81 1,930,731 23,836 1988 79 2,287,335 28,954 45,333, Apr. 4 vs. SEA 80 2,251,515 28,144 1989 81 2,667,225 32,929 46,163, Apr. 3 vs. SEA 80 2,251,515 28,144 1989 81 2,667,225 32,929 46,163, Apr. 3 vs. SEA 80 2,251,515 28,144 1990 80 2,900,217 36,253 45,207, Apr. 9 vs. MIN 79 2,597,920 32,886 1991 81 2,713,493 33,500 44,595, June 9 vs. BOS 80 2,636,157 32,952 1992 81 2,494,160 30,792 44,078, Apr. 6 vs. KC 81 2,438,292 30,102 1993 79 2,035,025 25,760 43,627, July 4 vs. NY 79 2,326,919 29,455 1994 56 1,242,692 22,191 44,501, Aug. 7 vs. TEX 58 1,799,360 31,023 1995 71 1,174,310 16,540 42,596, July 3 vs. MIL 71 1,753,085 24,691 1996 80 1,148,380 14,355 36,129, July 5 vs. CAL 79 2,091,338 26,473 1997 79 1,264,218 16,003 50,792, Sept. 1 vs. SF 80 2,362,054 29,526 1998 79 1,232,339 15,599 48,241, Aug. 1 vs. CLE 81 2,331,755 28,787 1999 81 1,434,610 17,711 51,263, July 17 vs. SF 80 2,238,111 27,976 2000 81 1,728,886 21,344 54,268, July 8 vs. ARZ 80 2,466,594 30,832 2001 81 2,169,811 26,6788 55,528, Sept. 1 vs. SF 80 2,238,111 27,976 2003 81 2,201,516 27,179 55,989, June 26 vs. San Francisco 81 2,469,528 22,710 2004 81 2,201,516 27,179 55,989, June 26 vs. San Francisco 81 2,469,528 22,710 2008 81 1,408,783 17,392 36,067, April 10 vs. Seattle 80 2,316,520 28,957 2009 81 1,408,783 17,392 36,067, April 10 vs. Seattle 80 2,316,520 28,957 2010 81 1,418,391 17,511 35,067, twice 81 2,407,313 29,720 2009 81 1,480,747								,
1982 78 1,735,489 22,250 48,348, Apr. 6 vs. CAL 78 1,709,054 21,911 1983 77 1,294,941 16,817 45,413, July 4 vs. TEX 76 1,557,202 20,499 1984 79 1,353,281 17,130 46,238, May 28 vs. DET 79 1,565,597 19,815 1985 77 1,334,599 17,332 46,770, July 4 vs. TOR 80 1,666,480 20,831 1986 79 1,314,646 16,641 44,726, Apr. 8 vs. MIN 78 1,614,837 20,703 1987 80 1,678,921 20,987 46,120, Apr. 10 vs. CAL 81 1,930,731 23,836 1988 79 2,287,335 28,954 45,333, Apr. 4 vs. SEA 80 2,251,515 28,144 1989 81 2,667,225 32,929 46,163, Apr. 3 vs. SEA 80 2,283,228 28,544 1990 80 2,900,217 36,253 45,207, Apr. 9 vs. MIN 79 2,597,920 32,885 1991 81 2,713,493 33,500 44,595, June 9 vs. BOS 80 2,636,157 32,952 1992 81 2,494,160 30,792 44,078, Apr. 6 vs. KC 81 2,438,292 30,102 1993 79 2,035,025 25,760 43,627, July 4 vs. NY 79 2,326,919 29,455 1994 56 1,242,692 22,191 44,501, Aug. 7 vs. TEX 58 1,799,360 31,023 1995 71 1,174,310 16,540 42,596, July 3 vs. MIL 71 1,753,085 24,691 1996 80 1,148,380 14,355 36,129, July 5 vs. CAL 79 2,091,338 26,473 1997 79 1,264,218 16,003 50,792, Sept. 1 vs. SF 80 2,362,054 29,526 1998 79 1,232,339 15,599 48,241, Aug. 1 vs. CLE 81 2,331,755 28,767 1999 81 1,434,610 17,711 51,263, July 1 vs. SF 80 2,238,111 27,976 2000 81 1,728,886 21,344 54,268, July 3 vs. ARZ 80 2,466,594 30,832 2001 81 2,199,811 26,736 55,560, July 3 vs. ARA 80 2,266,814 28,335 2002 81 2,199,811 26,736 55,560, July 5 vs. ARA 80 2,266,814 28,335 2003 81 2,216,596 27,365 55,601, July 5 vs. ARA 80 2,266,814 28,335 2004 81 2,199,118 26,038 47,385, August 13 vs. Minnesota 81 2,404,960 29,833 2006 81 1,976,625 24,403 35,077, nine times 80 2,575,336 32,192 2007 81 1,991,834 23,726 35,057, nine times 81 2,420,496 29,833 2009 81 1,408,783 17,392 36,067, April 10 vs. Seattle 80 2,316,520 29,943 2009 81 1,408,783 17,392 36,067, April 10 vs. Seattle 80 2,316,520 29,945 2010 81 1,418,391 17,511 35,067, twice 81 2,407,313 29,707 Yearly Average 1,480,747				,			, ,	-,
1983 77 1,294,941 16,817 45,413, July 4 vs. TEX 76 1,557,202 20,490 1984 79 1,353,281 17,130 46,238, May 28 vs. DET 79 1,565,597 19,816 1985 77 1,334,599 17,332 46,770, July 4 vs. TOR 80 1,666,480 20,831 1986 79 1,314,646 16,641 44,726, Apr. 8 vs. MIN 78 1,614,837 20,703 1987 80 1,678,921 20,987 46,120, Apr. 10 vs. CAL 81 1,930,731 23,836 1988 79 2,287,335 28,954 45,333, Apr. 4 vs. SEA 80 2,251,515 28,144 1989 81 2,667,225 32,929 46,163, Apr. 3 vs. SEA 80 2,251,515 28,144 1989 81 2,667,225 32,929 46,163, Apr. 3 vs. SEA 80 2,283,228 28,540 1990 80 2,900,217 36,253 45,207, Apr. 9 vs. MIN 79 2,597,920 32,886 1991 81 2,713,493 33,500 44,595, June 9 vs. BOS 80 2,636,157 32,952 1992 81 2,494,160 30,792 44,078, Apr. 6 vs. KC 81 2,438,292 30,102 1993 79 2,035,025 25,760 44,078, Apr. 6 vs. KC 81 2,438,292 30,102 1993 79 2,035,025 25,760 44,595, July 4 vs. NY 79 2,326,919 29,455 1994 56 1,242,692 22,191 44,501, Aug. 7 vs. TEX 58 1,799,360 31,023 1995 71 1,174,310 16,540 42,596, July 3 vs. MIL 71 1,753,085 24,691 1996 80 1,148,380 14,355 36,129, July 5 vs. CAL 79 2,091,338 26,473 1997 79 1,264,218 16,003 50,792, Sept. 1 vs. SF 80 2,362,054 29,526 1998 79 1,232,339 15,599 48,241, Aug. 1 vs. CLE 81 2,331,755 28,787 1999 81 1,434,610 17,711 51,263, July 17 vs. SF 80 2,238,111 27,976 2000 81 1,728,886 21,344 54,268, July 8 vs. ARZ 80 2,466,594 30,832 2001 81 2,169,811 26,788 55,528, Sept. 4 vs. KC 81 2,416,196 29,836 2002 81 2,169,811 26,788 55,528, Sept. 4 vs. KC 81 2,416,196 29,836 2002 81 2,109,118 26,038 47,385, August 13 vs. Minnesota 81 2,266,814 28,335 2006 81 1,976,625 24,403 35,077, nine times 81 2,420,496 29,886 2009 81 1,408,783 17,392 36,067, April 10 vs. Seattle 80 2,316,520 29,947 2009 81 1,408,783 17,392 36,067, April 10 vs. Seattle 80 2,316,520 29,947 2009 81 1,408,783 17,392 36,067, April 10 vs. Seattle 80 2,316,520 29,947 2001 81 1,418,391 17,511 35,067, twice 81 2,407,313 29,720 2001 81 1,418,391 17,511 35,067, twice 81 2,407,313 29,720 2001 81 1,418,391 17,511 35,067, twice 81 2,407,313 29,720 2001 81 1,41							, ,	
1984 79 1,353,281 17,130 46,238, May 28 vs. DET 79 1,565,597 19,816 1985 77 1,334,599 17,332 46,770, July 4 vs. TOR 80 1,666,480 20,831 1986 79 1,314,646 16,641 44,726, Apr. 8 vs. MINN 78 1,614,837 20,703 1987 80 1,678,921 20,987 46,120, Apr. 10 vs. CAL 81 1,930,731 23,836 1988 79 2,287,335 28,954 45,333, Apr. 4 vs. SEA 80 2,251,515 28,144 1989 81 2,667,225 32,929 46,163, Apr. 3 vs. SEA 80 2,283,228 28,540 1990 80 2,900,217 36,253 45,207, Apr. 9 vs. MINN 79 2,597,920 32,886 1991 81 2,713,493 33,500 44,595, June 9 vs. BOS 80 2,636,157 32,952 1992 81 2,494,160 30,792 44,078, Apr. 6 vs. KC 81 2,438,292 30,102 1993 79 2,035,025 25,760 43,627, July 4 vs. NY 79 2,326,919 29,455 1994 56 1,242,692 22,191 44,501, Aug. 7 vs. TEX 58 1,799,360 31,023 1995 71 1,174,310 16,540 42,596, July 3 vs. MIL 71 1,753,085 24,691 1996 80 1,148,380 14,355 36,129, July 5 vs. CAL 79 2,091,338 26,473 1997 79 1,264,218 16,003 50,792, Sept. 1 vs. SF 80 2,362,054 29,526 1998 79 1,232,339 15,599 48,241, Aug. 1 vs. CLE 81 2,331,755 28,787 1999 81 1,434,610 17,711 51,263, July 17 vs. SF 80 2,336,054 29,526 1900 81 2,733,277 26,337 51,838, July 3 vs. ANA 80 2,266,694 30,832 2001 81 2,169,811 26,788 55,528, Sept. 4 vs. KC 81 2,416,196 29,833 2002 81 2,169,811 26,788 55,528, Sept. 4 vs. KC 81 2,416,196 29,833 2004 81 2,216,596 27,365 55,601, July 5 vs. Anaheim 80 2,151,375 26,892 2007 81 1,921,834 23,726 35,077, nine times 80 2,575,336 32,194 2007 81 1,921,834 23,726 35,077, nine times 80 2,575,336 32,194 2009 81 1,408,783 17,392 36,067, April 10 vs. Seattle 80 2,316,520 28,985 2009 81 1,408,783 17,391 35,067, twice 81 2,407,313 29,720 2010 81 1,418,391 17,511 35,067, twice 81 2,407,313 29,720 2011 81 1,418,391 17,511 35,067, twice 81 2,407,313 29,720 2010 81 1,408,783 17,391 35,067, twice 81,407,407 24,710 24,710 24,804,804,804,804,804,804,804,804,804,80								
1985 77 1,334,599 17,332 46,770, July 4 vs. TOR 80 1,666,480 20,831 1986 79 1,314,646 16,641 44,726, Apr. 8 vs. MIN 78 1,614,837 20,703 1987 80 1,678,921 20,987 46,120, Apr. 10 vs. CAL 81 1,930,731 23,836 1988 79 2,287,335 28,954 45,333, Apr. 4 vs. SEA 80 2,261,515 28,144 1989 81 2,667,225 32,929 46,163, Apr. 3 vs. SEA 80 2,263,228 28,544 1990 80 2,900,217 36,253 45,207, Apr. 9 vs. MIN 79 2,597,920 32,885 1991 81 2,713,493 33,500 44,595, June 9 vs. BOS 80 2,636,157 32,952 1992 81 2,494,160 30,792 44,078, Apr. 6 vs. KC 81 2,438,292 30,102 1993 79 2,035,025 25,760 43,627, July 4 vs. NY 79 2,326,919 29,455 1994 56 1,242,692 22,191 44,501, Aug. 7 vs. TEX 58 1,799,360 31,023 1995 71 1,174,310 16,540 42,596, July 3 vs. MIL 71 1,753,085 24,691 1996 80 1,148,380 14,355 36,129, July 5 vs. CAL 79 2,091,338 24,697 1996 80 1,148,380 14,355 36,129, July 5 vs. CAL 79 2,091,338 26,473 1998 79 1,264,218 16,003 50,792, Sept. 1 vs. SF 80 2,362,054 29,526 1998 79 1,264,218 16,003 50,792, Sept. 1 vs. SF 80 2,238,111 27,976 1998 81 1,434,610 17,711 51,263, July 17 vs. SF 80 2,238,111 27,976 2000 81 1,728,886 21,344 54,268, July 8 vs. ARZ 80 2,466,594 30,832 2001 81 2,133,277 26,337 51,838, July 8 vs. ARZ 80 2,466,594 30,832 2002 81 2,169,811 26,788 55,528, Sept. 4 vs. KC 81 2,441,619 29,833 2004 81 2,226,566 27,365 55,601, July 5 vs. Anaheim 80 2,151,375 26,892 2004 81 2,201,516 27,179 55,989, June 26 vs. San Francisco 81 2,585,067 31,914 2005 81 1,921,834 23,726 35,077, nine times 80 2,575,336 32,192 2007 81 1,921,834 23,726 35,077, nine times 80 2,575,336 32,192 2009 81 1,408,783 17,392 36,067, April 10 vs. Seattle 80 2,316,520 28,857 2009 81 1,408,783 17,392 36,067, April 10 vs. Seattle 80 2,316,520 28,857 2009 81 1,408,783 17,391 35,067, twice 81 2,407,313 29,720 2001 81 1,418,391 17,511 35,067, twice 81 2,407,313 29,720 2001 81 1,418,391 17,511 35,067, twice 81 2,407,313 29,720 24,710 24,7							, ,	
1986 79 1,314,646 10,641 44,726, Apr. 8 vs. MIN 78 1,614,837 20,703 1987 80 1,678,921 20,987 46,120, Apr. 10 vs. CAL 81 1,930,731 23,836 1988 79 2,287,335 28,954 45,333, Apr. 4 vs. SEA 80 2,251,515 28,144 1989 81 2,667,225 32,929 46,163, Apr. 3 vs. SEA 80 2,283,228 28,544 1990 80 2,900,217 36,253 45,207, Apr. 9 vs. MIN 79 2,597,920 32,888 1991 81 2,713,493 33,500 44,595, June 9 vs. BOS 80 2,636,157 32,952 1992 81 2,494,160 30,792 44,078, Apr. 6 vs. KC 81 2,438,292 30,102 1993 79 2,035,025 25,760 43,627, July 4 vs. NY 79 2,326,919 29,455 1994 56 1,242,692 22,191 44,501, Aug. 7 vs. TEX 58 1,799,360 31,023 1995					•			
1987 80 1,678,921 20,987 46,120, Apr. 10 vs. CAL 81 1,930,731 23,836 1988 79 2,287,335 28,954 45,333, Apr. 4 vs. SEA 80 2,251,515 28,144 1989 81 2,667,225 32,929 46,163, Apr. 3 vs. SEA 80 2,283,228 28,544 1990 80 2,900,217 36,253 45,207, Apr. 9 vs. MIN 79 2,597,920 32,885 1991 81 2,713,493 33,500 44,595, June 9 vs. BOS 80 2,636,157 32,952 1992 81 2,494,160 30,792 44,078, Apr. 6 vs. KC 81 2,438,292 30,102 1993 79 2,035,025 25,760 43,627, July 4 vs. NY 79 2,326,919 29,455 1994 56 1,242,692 22,191 44,501, Aug. 7 vs. TEX 58 1,799,360 31,023 1995 71 1,174,310 16,540 42,596, July 3 vs. MIL 71 1,753,085 24,691 1996 80 1,148,380 14,355 36,129, July 5 vs. CAL 79 2,091,338 26,473 1996 80 1,148,380 14,355 36,129, July 5 vs. CAL 79 2,091,338 26,473 1997 79 1,264,218 16,003 50,792, Sept. 1 vs. SF 80 2,362,054 29,526 1998 79 1,232,339 15,599 48,241, Aug. 1 vs. CLE 81 2,231,755 28,787 1999 81 1,434,610 17,711 51,263, July 17 vs. SF 80 2,238,111 27,976 2000 81 1,728,886 21,344 54,268, July 8 vs. ARZ 80 2,466,594 30,832 2001 81 2,169,811 26,788 55,528, Sept. 4 vs. KC 81 2,416,196 29,832 2002 81 2,169,811 26,788 55,528, Sept. 4 vs. KC 81 2,416,196 29,832 2002 81 2,169,811 26,788 55,528, Sept. 4 vs. KC 81 2,416,196 29,832 2007 81 1,921,834 23,726 35,077, nine times 80 2,575,336 32,192 2007 81 1,921,834 23,726 35,077, nine times 81 2,420,496 29,883 2006 81 1,976,625 24,403 35,077, nine times 81 2,420,496 29,883 2006 81 1,921,834 23,726 35,077, nine times 81 2,420,496 29,883 2006 81 1,966,256 20,559 44,735, March 26 vs. Boston* 79 2,365,526 29,943 2001 81 1,488,391 17,511 35,067, April 10 vs. Seattle 80 2,316,520 28,957 10tals 3316 63,672,136 19,201				,				,
1988 79 2,287,335 28,954 45,333, Apr. 4 vs. SEA 80 2,251,515 28,144 1989 81 2,667,225 32,929 46,163, Apr. 3 vs. SEA 80 2,283,228 28,540 1990 80 2,900,217 36,253 45,207, Apr. 9 vs. MIN 79 2,597,920 32,885 1991 81 2,713,493 33,500 44,595, June 9 vs. BOS 80 2,636,157 32,952 1992 81 2,494,160 30,792 44,078, Apr. 6 vs. KC 81 2,438,292 30,102 1993 79 2,035,025 25,760 43,627, July 4 vs. NY 79 2,326,919 29,455 1994 56 1,242,692 22,191 44,501, Aug. 7 vs. TEX 58 1,799,360 31,023 1995 71 1,174,310 16,540 42,596, July 3 vs. MIL 71 1,753,085 24,691 1996 80 1,148,380 14,355 36,129, July 5 vs. CAL 79 2,091,338 26,473 1997 79 1,264,218 16,003 50,792, Sept. 1 vs. SF 80 2,362,054 29,526 1998 79 1,232,339 15,599 48,241, Aug. 1 vs. CLE 81 2,331,755 28,787 1999 81 1,434,610 17,711 51,263, July 17 vs. SF 80 2,238,111 27,976 2000 81 1,728,886 21,344 54,268, July 8 vs. ARZ 80 2,466,594 30,832 2001 81 2,133,277 26,337 51,838, July 3 vs. ANA 80 2,266,814 28,335 2002 81 2,169,811 26,788 55,528, Sept. 4 vs. KC 81 2,416,196 29,830 2003 81 2,201,516 27,179 55,989, June 26 vs. San Francisco 81 2,450,496 29,830 2006 81 1,976,625 24,403 35,077, nine times 80 2,575,336 32,192 2007 81 1,921,834 23,726 35,077, nine times 80 2,575,336 32,192 2009 81 1,408,783 17,392 36,067, April 10 vs. Seattle 80 2,316,520 29,943 2001 81 1,488,91 17,511 35,067, April 10 vs. Seattle 80 2,316,520 29,943 2009 81 1,408,783 17,392 36,067, April 10 vs. Seattle 80 2,316,520 29,943 2001 81 1,488,91 17,511 35,067, April 10 vs. Seattle 80 2,316,520 29,943 2001 81 1,448,391 17,511 35,067, April 10 vs. Seattle 80 2,316,520 29,943 2001 81 1,489,747				,	, , , ,			,
1989 81 2,667,225 32,929 46,163, Apr. 3 vs. SEA 80 2,283,228 28,540 1990 80 2,900,217 36,253 45,207, Apr. 9 vs. MIN 79 2,597,920 32,885 1991 81 2,713,493 33,500 44,595, June 9 vs. BOS 80 2,636,157 32,952 1992 81 2,494,160 30,792 44,078, Apr. 6 vs. KC 81 2,438,292 30,102 1993 79 2,035,025 25,760 43,627, July 4 vs. NY 79 2,326,919 29,455 1994 56 1,242,692 22,191 44,501, Aug. 7 vs. TEX 58 1,799,360 31,023 1995 71 1,174,310 16,540 42,596, July 3 vs. MIL 71 1,753,085 24,691 1996 80 1,148,380 14,355 36,129, July 5 vs. CAL 79 2,091,338 26,473 1997 79 1,264,218 16,003 50,792, Sept. 1 vs. SF 80 2,362,054 29,526 1998								,
1990 80 2,900,217 30,253 45,207, Apr. 9 vs. MIN 79 2,597,920 32,885 1991 81 2,713,493 33,500 44,595, June 9 vs. BOS 80 2,636,157 32,952 1992 81 2,494,160 30,792 44,078, Apr. 6 vs. KC 81 2,438,292 30,102 1993 79 2,035,025 25,760 43,627, July 4 vs. NY 79 2,326,919 29,455 1994 56 1,242,692 22,191 44,501, Aug. 7 vs. TEX 58 1,799,360 31,023 1995 71 1,174,310 16,540 42,596, July 3 vs. MIL 71 1,753,085 24,691 1996 80 1,148,380 14,355 36,129, July 5 vs. CAL 79 2,091,338 26,473 1997 79 1,264,218 16,003 50,792, Sept. 1 vs. SF 80 2,362,054 29,526 1998 79 1,232,339 15,599 48,241, Aug. 1 vs. CLE 81 2,331,715 2,976 1999 <								
1991 81 2,713,493 33,500 44,595, June 9 vs. BOS 80 2,636,157 32,952 1992 81 2,494,160 30,792 44,078, Apr. 6 vs. KC 81 2,438,292 30,102 1993 79 2,035,025 25,760 43,627, July 4 vs. NY 79 2,326,919 29,455 1994 56 1,242,692 22,191 44,501, Aug. 7 vs. TEX 58 1,799,360 31,023 1995 71 1,174,310 16,540 42,596, July 3 vs. MIL 71 1,753,085 24,691 1996 80 1,148,380 14,355 36,129, July 5 vs. CAL 79 2,091,338 26,473 1997 79 1,264,218 16,003 50,792, Sept. 1 vs. SF 80 2,362,054 29,526 1998 79 1,232,339 15,599 48,241, Aug. 1 vs. CLE 81 2,331,755 28,787 1999 81 1,434,610 17,711 51,263, July 17 vs. SF 80 2,238,111 27,976 2000								
1992 81 2,494,160 30,792 44,076, Apr. 6 vs. KC 81 2,438,292 30,102 1993 79 2,035,025 25,760 43,627, July 4 vs. NY 79 2,326,919 29,455 1994 56 1,242,692 22,191 44,501, Aug. 7 vs. TEX 58 1,799,360 31,023 1995 71 1,174,310 16,540 42,596, July 3 vs. MIL 71 1,753,085 24,691 1996 80 1,148,380 14,355 36,129, July 5 vs. CAL 79 2,091,338 26,473 1997 79 1,264,218 16,003 50,792, Sept. 1 vs. SF 80 2,362,054 29,526 1998 79 1,232,339 15,599 48,241, Aug. 1 vs. CLE 81 2,331,755 28,787 1999 81 1,434,610 17,711 51,263, July 17 vs. SF 80 2,238,111 27,976 2000 81 1,728,886 21,344 54,268, July 8 vs. ARZ 80 2,466,594 30,832 2001 81 2,169,811 26,788 55,528, Sept. 4 vs. KC 81 2,416,196 29,830 2002 81 2,169,811 26,788 55,528, Sept. 4 vs. KC 81 2,416,196 29,830 2004 81 2,201,516 27,179 55,989, June 26 vs. San Francisco 81 2,585,067 31,914 2005 81 2,109,118 26,038 47,385, August 13 vs. Minnesota 81 2,420,496 29,883 2006 81 1,976,625 24,403 35,077, nine times 80 2,575,336 32,192 2009 81 1,921,834 23,726 35,077, nine times 80 2,575,336 32,192 2009 81 1,408,783 17,392 36,067, April 10 vs. Seattle 80 2,316,520 29,943 70tals 3316 63,672,136 19,201 70tals 3316 63,672,136 19,201			2,900,217					
1993 79 2,035,025 25,760 43,627, July 4 vs. NY 79 2,326,919 29,455 1994 56 1,242,692 22,191 44,501, Aug. 7 vs. TEX 58 1,799,360 31,023 1995 71 1,174,310 16,540 42,596, July 3 vs. MIL 71 1,753,085 24,691 1996 80 1,148,380 14,355 36,129, July 5 vs. CAL 79 2,091,338 26,473 1997 79 1,264,218 16,003 50,792, Sept. 1 vs. SF 80 2,362,054 29,526 1998 79 1,232,339 15,599 48,241, Aug. 1 vs. CLE 81 2,331,755 28,767 1999 81 1,434,610 17,711 51,263, July 17 vs. SF 80 2,238,111 27,976 2000 81 1,728,886 21,344 54,268, July 8 vs. ARZ 80 2,466,594 30,832 2001 81 2,169,811 26,788 55,528, Sept. 4 vs. KC 81 2,416,196 29,833 2002				,				,
1994 56 1,242,692 22,191 44,501, Aug. 7 vs. TEX 58 1,799,360 31,023 1995 71 1,174,310 16,540 42,596, July 3 vs. MIL 71 1,753,085 24,691 1996 80 1,148,380 14,355 36,129, July 5 vs. CAL 79 2,091,338 26,473 1997 79 1,264,218 16,003 50,792, Sept. 1 vs. SF 80 2,362,054 29,526 1998 79 1,232,339 15,599 48,241, Aug. 1 vs. CLE 81 2,331,755 28,787 1999 81 1,434,610 17,711 51,263, July 17 vs. SF 80 2,238,111 27,976 2000 81 1,728,886 21,344 54,268, July 8 vs. ARZ 80 2,466,594 30,832 2001 81 2,159,811 26,788 55,528, Sept. 4 vs. KC 81 2,416,196 29,832 2002 81 2,16,596 27,365 55,601, July 5 vs. Anaheim 80 2,151,375 26,895 2004				,				30,102
1995 71 1,174,310 10,540 42,596, July 3 vs. MIL 71 1,753,085 24,691 1996 80 1,148,380 14,355 36,129, July 5 vs. CAL 79 2,091,338 26,473 1997 79 1,264,218 16,003 50,792, Sept. 1 vs. SF 80 2,362,054 29,526 1998 79 1,232,339 15,599 48,241, Aug. 1 vs. CLE 81 2,331,755 28,787 1999 81 1,434,610 17,711 51,263, July 17 vs. SF 80 2,238,111 27,976 2000 81 1,728,886 21,344 54,268, July 8 vs. ARZ 80 2,466,594 30,832 2001 81 2,133,277 26,337 51,838, July 3 vs. ANA 80 2,266,814 28,335 2002 81 2,169,811 26,788 55,528, Sept. 4 vs. KC 81 2,416,196 29,83 2003 81 2,216,596 27,365 55,601, July 5 vs. Anaheim 80 2,151,375 26,897 2004							, ,	
1996 80 1,148,380 14,355 36,129, July 5 vs. CAL 79 2,091,338 26,473 1997 79 1,264,218 16,003 50,792, Sept. 1 vs. SF 80 2,362,054 29,526 1998 79 1,232,339 15,599 48,241, Aug. 1 vs. CLE 81 2,331,755 28,787 1999 81 1,434,610 17,711 51,263, July 17 vs. SF 80 2,238,111 27,976 2000 81 1,728,886 21,344 54,268, July 8 vs. ARZ 80 2,266,894 30,832 2001 81 2,133,277 26,337 51,838, July 3 vs. ANA 80 2,266,814 28,335 2002 81 2,169,811 26,788 55,528, Sept. 4 vs. KC 81 2,416,196 29,830 2003 81 2,216,596 27,365 55,601, July 5 vs. Anaheim 80 2,585,067 31,914 2004 81 2,201,516 27,179 55,989, June 26 vs. San Francisco 81 2,420,496 29,883 2				,	44,501, Aug. 7 vs. TEX			
1997 79 1,264,218 10,003 50,792, Sept. 1 vs. SF 80 2,362,054 29,526 1998 79 1,232,339 15,599 48,241, Aug. 1 vs. CLE 81 2,331,755 28,787 1999 81 1,434,610 17,711 51,263, July 17 vs. SF 80 2,238,111 27,976 2000 81 1,728,886 21,344 54,268, July 8 vs. ARZ 80 2,466,594 30,832 2001 81 2,133,277 26,337 51,838, July 3 vs. ANA 80 2,266,814 28,335 2002 81 2,169,811 26,788 55,528, Sept. 4 vs. KC 81 2,416,196 29,830 2003 81 2,216,596 27,365 55,601, July 5 vs. Anaheim 80 2,151,375 26,892 2004 81 2,201,516 27,179 55,989, June 26 vs. San Francisco 81 2,585,067 31,914 2005 81 2,109,118 26,038 47,385, August 13 vs. Minnesota 81 2,420,496 29,883			1,174,310		42,596, July 3 vs. MIL		1,753,085	24,691
1998 79 1,232,339 15,599 48,241, Aug. 1 vs. CLE 81 2,331,755 28,787 1999 81 1,434,610 17,711 51,263, July 17 vs. SF 80 2,238,111 27,976 2000 81 1,728,886 21,344 54,268, July 8 vs. ARZ 80 2,466,594 30,832 2001 81 2,133,277 26,337 51,838, July 3 vs. ANA 80 2,266,814 28,335 2002 81 2,169,811 26,788 55,528, Sept. 4 vs. KC 81 2,416,196 29,835 2003 81 2,216,596 27,365 55,601, July 5 vs. Anaheim 80 2,113,375 26,892 2004 81 2,201,516 27,179 55,989, June 26 vs. San Francisco 81 2,585,067 31,914 2005 81 2,109,118 26,038 47,385, August 13 vs. Minnesota 81 2,420,496 29,883 2006 81 1,976,625 24,403 35,077, nine times 80 2,575,336 32,192			1,148,380				2,091,338	26,473
1999 81 1,434,610 17,711 51,263, July 17 vs. SF 80 2,238,111 27,976 2000 81 1,728,886 21,344 54,268, July 8 vs. ARZ 80 2,466,594 30,832 2001 81 2,133,277 26,337 51,838, July 3 vs. ANA 80 2,266,814 28,335 2002 81 2,169,811 26,788 55,528, Sept. 4 vs. KC 81 2,416,196 29,830 2003 81 2,216,596 27,365 55,601, July 5 vs. Anaheim 80 2,151,375 26,892 2004 81 2,201,516 27,179 55,989, June 26 vs. San Francisco 81 2,585,067 31,914 2005 81 2,109,118 26,038 47,385, August 13 vs. Minnesota 81 2,420,496 29,883 2006 81 1,976,625 24,403 35,077, nine times 80 2,575,336 32,192 2007 81 1,921,834 23,726 35,077, nine times 81 2,649,528 32,710		79	1,264,218		50,792, Sept. 1 vs. SF	80	2,362,054	29,526
2000 81 1,728,886 21,344 54,268, July 8 vs. ARZ 80 2,466,594 30,832 2001 81 2,133,277 26,337 51,838, July 3 vs. ANA 80 2,266,814 28,335 2002 81 2,169,811 26,788 55,528, Sept. 4 vs. KC 81 2,416,196 29,830 2003 81 2,216,596 27,365 55,601, July 5 vs. Anaheim 80 2,151,375 26,892 2004 81 2,201,516 27,179 55,989, June 26 vs. San Francisco 81 2,585,067 31,914 2005 81 2,109,118 26,038 47,385, August 13 vs. Minnesota 81 2,420,496 29,832 2006 81 1,976,625 24,403 35,077, nine times 80 2,575,336 32,192 2007 81 1,921,834 23,726 35,077, nine times 81 2,649,528 32,710 2008 81 1,665,256 20,559 44,735, March 26 vs. Boston* 79 2,365,526 29,943			1,232,339	15,599	48,241, Aug. 1 vs. CLE		2,331,755	28,787
2001 81 2,133,277 20,337 51,838, July 3 vs. ANA 80 2,266,814 28,335 2002 81 2,169,811 26,788 55,528, Sept. 4 vs. KC 81 2,416,196 29,830 2003 81 2,216,596 27,365 55,601, July 5 vs. Anaheim 80 2,151,375 26,892 2004 81 2,201,516 27,179 55,989, June 26 vs. San Francisco 81 2,585,067 31,914 2005 81 2,109,118 26,038 47,385, August 13 vs. Minnesota 81 2,420,496 29,883 2006 81 1,976,625 24,403 35,077, nine times 80 2,575,336 32,192 2007 81 1,921,834 23,726 35,077, nine times 81 2,649,528 32,710 2008 81 1,665,256 20,559 44,735, March 26 vs. Boston* 79 2,365,526 29,942 2010 81 1,418,391 17,511 35,067, April 10 vs. Seattle 80 2,407,313 29,720	1999	81	1,434,610	17,711	51,263, July 17 vs. SF	80	2,238,111	27,976
2002 81 2,169,811 20,788 55,528, Sept. 4 vs. KC 81 2,416,196 29,830 2003 81 2,216,596 27,365 55,601, July 5 vs. Anaheim 80 2,151,375 26,892 2004 81 2,201,516 27,179 55,989, June 26 vs. San Francisco 81 2,585,067 31,914 2005 81 2,109,118 26,038 47,385, August 13 vs. Minnesota 81 2,420,496 29,883 2006 81 1,976,625 24,403 35,077, nine times 80 2,575,336 32,192 2007 81 1,921,834 23,726 35,077, nine times 81 2,649,528 32,712 2008 81 1,665,256 20,559 44,735, March 26 vs. Boston* 79 2,365,526 29,943 2009 81 1,418,391 17,392 36,067, April 10 vs. Seattle 80 2,316,520 28,957 2010 81 1,418,391 17,511 35,067, twice 81 2,407,313 29,720 <	2000		1,728,886	21,344	54,268, July 8 vs. ARZ	80	2,466,594	30,832
2003 81 2,216,596 27,365 55,601, July 5 vs. Anaheim 80 2,151,375 26,892 2004 81 2,201,516 27,179 55,989, June 26 vs. San Francisco 81 2,585,067 31,914 2005 81 2,109,118 26,038 47,385, August 13 vs. Minnesota 81 2,420,496 29,883 2006 81 1,976,625 24,403 35,077, nine times 80 2,575,336 32,192 2007 81 1,921,834 23,726 35,077, nine times 81 2,649,528 32,719 2008 81 1,665,256 20,559 44,735, March 26 vs. Boston* 79 2,365,526 29,943 2009 81 1,408,783 17,392 36,067, April 10 vs. Seattle 80 2,316,520 28,957 2010 81 1,418,391 17,511 35,067, twice 81 2,407,313 29,720 Totals 3316 63,672,136 19,201 35,067, twice 81 2,407,313 2,4710 Y	2001	81	2,133,277	26,337	51,838, July 3 vs. ANA	80	2,266,814	28,335
2003 81 2,216,596 27,365 55,601, July 5 vs. Anaheim 80 2,151,375 26,892 2004 81 2,201,516 27,179 55,989, June 26 vs. San Francisco 81 2,585,067 31,914 2005 81 2,109,118 26,038 47,385, August 13 vs. Minnesota 81 2,420,496 29,883 2006 81 1,976,625 24,403 35,077, nine times 80 2,575,336 32,192 2007 81 1,921,834 23,726 35,077, nine times 81 2,649,528 32,710 2008 81 1,665,256 20,559 44,735, March 26 vs. Boston* 79 2,365,526 29,943 2009 81 1,408,783 17,392 36,067, April 10 vs. Seattle 80 2,316,520 28,957 2010 81 1,418,391 17,511 35,067, twice 81 2,407,313 29,720 Totals 3316 63,672,136 19,201 35,067, twice 81 2,407,313 29,720 Y	2002	81	2,169,811	26,788	55,528, Sept. 4 vs. KC	81	2,416,196	29,830
2005 81 2,109,118 20,038 47,385, August 13 vs. Minnesota 81 2,420,496 29,883 2006 81 1,976,625 24,403 35,077, nine times 80 2,575,336 32,192 2007 81 1,921,834 23,726 35,077, nine times 81 2,649,528 32,710 2008 81 1,665,256 20,559 44,735, March 26 vs. Boston* 79 2,365,526 29,945 2009 81 1,408,783 17,392 36,067, April 10 vs. Seattle 80 2,316,520 28,957 2010 81 1,418,391 17,511 35,067, twice 81 2,407,313 29,720 Totals 3316 63,672,136 19,201 3295 81,421,707 24,710 Yearly Average 1,480,747 1,893,528	2003	81	2,216,596	27,365		80	2,151,375	26,892
2006 81 1,976,625 24,403 35,077, nine times 80 2,575,336 32,192 2007 81 1,921,834 23,726 35,077, nine times 81 2,649,528 32,710 2008 81 1,665,256 20,559 44,735, March 26 vs. Boston* 79 2,365,526 29,943 2009 81 1,408,783 17,392 36,067, April 10 vs. Seattle 80 2,316,520 28,957 2010 81 1,418,391 17,511 35,067, twice 81 2,407,313 29,720 Totals 3316 63,672,136 19,201 3295 81,421,707 24,710 Yearly Average 1,480,747 1,893,528	2004	81	2,201,516	27,179	55,989, June 26 vs. San Francisc	o 81	2,585,067	31,914
2007 81 1,921,834 23,726 35,077, nine times 81 2,649,528 32,710 2008 81 1,665,256 20,559 44,735, March 26 vs. Boston* 79 2,365,526 29,943 2009 81 1,408,783 17,392 36,067, April 10 vs. Seattle 80 2,316,520 28,957 2010 81 1,418,391 17,511 35,067, twice 81 2,407,313 29,720 Totals 3316 63,672,136 19,201 3295 81,421,707 24,710 Yearly Average 1,480,747 1,893,528	2005	81	2,109,118	26,038	47,385, August 13 vs. Minnesota	81	2,420,496	29,883
2008 81 1,665,256 20,559 44,735, March 26 vs. Boston* 79 2,365,526 29,943 2009 81 1,408,783 17,392 36,067, April 10 vs. Seattle 80 2,316,520 28,957 2010 81 1,418,391 17,511 35,067, twice 81 2,407,313 29,720 Totals 3316 63,672,136 19,201 3295 81,421,707 24,710 Yearly Average 1,480,747 1,893,528	2006	81	1,976,625	24,403	35,077, nine times	80	2,575,336	32,192
2008 81 1,665,256 20,559 44,735, March 26 vs. Boston* 79 2,365,526 29,943 2009 81 1,408,783 17,392 36,067, April 10 vs. Seattle 80 2,316,520 28,957 2010 81 1,418,391 17,511 35,067, twice 81 2,407,313 29,720 Totals 3316 63,672,136 19,201 3295 81,421,707 24,710 Yearly Average 1,480,747 1,893,528	2007	81		23,726		81	2,649,528	32,710
2009 81 1,408,783 17,392 36,067, April 10 vs. Seattle 80 2,316,520 28,957 2010 81 1,418,391 17,511 35,067, twice 81 2,407,313 29,720 Totals 3316 63,672,136 19,201 3295 81,421,707 24,710 Yearly Average 1,480,747 1,893,528	2008	81				79		29,943
2010 81 1,418,391 17,511 35,067, twice 81 2,407,313 29,720 Totals 3316 63,672,136 19,201 3295 81,421,707 24,710 Yearly Average 1,480,747 1,893,528								28,957
Totals 3316 63,672,136 19,201 3295 81,421,707 24,710 Yearly Average 1,480,747 1,893,528	2010	81				81		29,720
Yearly Average 1,480,747 1,893,528		3316	, ,					24,710
		erage		•				•
	•	•						

YOUNGEST OAKLAND ATHLETICS NAMED TO THE AL ALL-STAR TEAM

 20 years, 318 days
 Claudell Washington, 1975

 21 years, 196 days
 Rickey Henderson, 1980

 21 years, 350 days
 Vida Blue, 1971

 22 years, 13 days
 Jose Canseco, 1986

 22 years, 134 days
 Ben Grieve, 1998

 22 years, 134 days
 Trevor Cahill, 2010

*players age on the date of the All-Star Game

•	T	5 400 407 (4000)
Season		
	•	
	Consecutive Sellouts	
Single Game	Home	55,989 (San Francisco; June 26, 2004-N)
	Home, Regular Season	55,989 (San Francisco; June 26, 2004-N)
	Road	
	Road, Regular Season	
	Day, Home	55,413 (San Francisco; June 22, 2003)
	Day, Road	
	Night, Home	55,989 (San Francisco; June 26, 2004-N)
	Smallest, Home	
	Smallest, Road	
Doubleheader	Home	
	Road	
	• ,	
Season Opener		
Three Date Series	, ,	
22.0 001100		
Four Date Series		

TOP REGULAR SEASON CROWDS IN OAKLAND

Attend.	Opponent	Date	Day	W-L
55,989	San Francisco	June 26, 2004	Saturday-N	W
55,601	Anaheim	July 5, 2003	Saturday-N	L
55,528	Kansas City	Sept. 4, 2002	Wednesday-N	W
55,413	San Francisco	June 22, 2003	Sunday-D	W
54,513	New York	Apr. 24, 2002	Wednesday-N	L
54,268	Arizona	July 8, 2000	Saturday-N	W
54,123	San Francisco	June 30, 2002	Sunday-D	W
53,974	San Francisco	June 27, 2004	Sunday-D	L
53,802	Kansas City	July 5, 2002	Friday-N	W
53,501	San Francisco	June 29, 2002	Saturday-D	L

LARGEST COLISEUM BASEBALL CROWDS

Opponent	Date	Day	W-L
San Francisco	June 26, 2004	_	W
New York	Oct. 13, 2001	ALDS, Game 3	3 L
Anaheim	July 5, 2003	Fireworks	L
Kansas City	Sept. 4, 2002	AL Record 20th	h W
		straight win	
San Francisco	June 22, 2003	_	W
New York	Apr. 24, 2002	_	L
Arizona	July 8, 2000	Fireworks	W
San Francisco	June 30, 2002	_	W
San Francisco	June 27, 2004	_	L
Kansas City	July 5, 2002	Fireworks	W
	San Francisco New York Anaheim Kansas City San Francisco New York Arizona San Francisco San Francisco	San Francisco June 26, 2004 New York Oct. 13, 2001 Anaheim July 5, 2003 Kansas City Sept. 4, 2002 San Francisco June 22, 2003 New York Apr. 24, 2002 Arizona July 8, 2000 San Francisco June 30, 2002 San Francisco June 27, 2004	San Francisco June 26, 2004 —

TOP REGULAR SEASON CROWDS ON THE ROAD

Attend.	Opponent	Date	Day	W-L
61,696	California	Aug. 11, 1989	Friday-N	W
60,326	California	Aug. 13, 1989	Sunday-D	L
58,963	California	Apr. 24, 1982	Saturday-N	L
56,717	New York	Apr. 10, 1998	Friday-D	L
56,710	New York	Apr. 11, 1997	Friday-D	W
56,535	Seattle	Sept. 20, 1996	Friday-N	L
56,103	Seattle	Sept. 21, 1996	Saturday-N	L
55,927	Seattle	Sept. 28, 1997	Sunday-D	W
55,588	Seattle	Sept. 26, 1997	Friday-N	W
55,034	New York	May 30, 1987	Sunday-D	L

LARGEST CROWDS ON THE ROAD

Attend.	Opponent	Date	Day	W-L
62,038	San Francisco	Oct. 27, 1989	World Series,	W
62,032	San Francisco	Oct. 28, 1989	Game 3 World Series,	W
			Game 4	
61,696	California	Aug. 11, 1989	_	W
60,326	California	Aug. 13, 1989	_	L
58,963	California	Apr. 24, 1982	_	L
56,915	New York	Oct. 7, 2000	ALDS, Game 4	4 W
56,717	New York	Apr. 10, 1998	_	L
56,710	New York	Apr. 11, 1997	_	W
56,697	New York	Oct. 10, 2001	ALDS, Game 1	1 W
56,684	New York	Oct. 11, 2001	ALDS, Game 2	2 W

TOP REGULAR SEASON CROWDS VS. CLUBS

	Home	1		Road	
Club	Attendance	Date	Club	Attendance	Date
Arizona	54,268	. July 8, 2000	Arizona	36,976	. July 7, 2001
Atlanta	35,618	. June 11, 2003	Atlanta	38,324	. May 17, 2008
Baltimore	47,741	. June 12, 1972	Baltimore	50,071	. July 27, 1991
Boston	50,863	. Aug. 8, 2001	Boston	38,294	. July 6, 2009
Chicago	45,712	. July 2, 2005	Chicago	43,297	. June 16, 1990
Cincinnati	29,601	. June 9, 2004	Chicago-NL	40,145	. June 20, 2004
Cleveland	48,241	. Aug. 1, 1998	Cincinnati	27,246	. June 22, 2002
Colorado	25,333	. June 15, 1997	Cleveland	49,989	. July 7, 1990
Detroit	53,498	. Apr. 3, 2000	Colorado	48,308	. Aug. 30, 1997
Florida	22,461	. June 22, 2008	Detroit	53,565	. July 25, 1971
Houston	35,065	. June 9, 2002	Florida	10,215	. June 4, 2003
Kansas City	55,528	. Sept. 4, 2002	Houston	42,024	. June 14, 2007
Los Angeles-AL	55,601	. July 5, 2003	Kansas City	41,329	. Sept. 21, 1980
Los Angeles-NL	35,163	. July 14, 2001	Los Angeles-AL	61,696	. Aug. 11, 1989
Milwaukee	45,398	. Apr. 3, 1984	Los Angeles-NL	51,392	. Aug. 28, 1997
Minnesota	47,385	. Aug. 13, 2005	Milwaukee	54,987	. Sept. 27, 1992
Montreal	31,024	. June 15, 2003	Minnesota	52,080	. Aug. 17, 1991
New York-AL	54,513	. Apr. 24, 2002	New York	56,717	. Apr. 10, 1998
New York-NL	27,598	. June 15, 2005	New York-NL	52,920	. June 23, 2007
Philadelphia	30,619	. June 19, 2005	Philadelphia	37,662	. June 8, 2003
Pittsburgh	34,328	. June 13, 2004	Pittsburgh	30,549	. June 19, 2002
San Diego	40,374	. July 2, 1998	San Diego	39,874	. June 28, 2006
San Francisco	55,989	. June 26, 2004	San Francisco	47,719	. July 3, 1997
Seattle	46,786	. Apr. 17, 1981	Seattle	56,535	. Sept. 20, 1996
St. Louis	35,077	. June 17, 2007	St. Louis	43,682	. June 19, 2010
Tampa Bay	48,089	. August 28, 2004	Tampa Bay	35,325	. July 26, 1998
Texas	45,606	. Oct. 1, 2000	Texas	50,708	. July 31, 2004
Toronto	46,770	. July 4, 1985	Toronto	50,529	. Sept. 8, 1993
			Washington	28,741	. June 8, 2005

COLISEUM RAINOUTS & SHORTENED GAMES

RAINOUTS AT OAKLAND-ALAMEDA COUNTY COLISEUM

1972	vs. Minnesota, Sept. 25	1982	vs. Seattle, Apr. 10	1993	vs. Cleveland, Apr. 23
	vs. Minnesota, Sept. 26	1983	vs. Boston, Apr. 23		vs. Minnesota, May 27
	vs. Cincinnati, Oct. 17		vs. Detroit, Apr. 30	1996	vs. Baltimore, May 15
1978	vs. California, Apr. 15		vs. Chicago, Sept. 30	1997	vs. Boston, Aug. 19
	vs. Minnesota, Apr. 24	1988	vs. Cleveland, May 6	1998	vs. New York, Apr. 3
1979	vs. New York, Apr. 26	1990	vs. Cleveland, May 27		vs. Detroit, May 5

SHORTENED GAMES IN OAKLAND

1968	vs. Detroit, May 24 (called after 7 innings tied at 2-2)
1971	vs. Kansas City, Apr. 9 (called after top of the 6th; A's won 5-0)
1999	vs. New York, Apr. 5 (called after 8 innings; A's won 5-3)
2002	vs. Seattle, Apr. 16 (called after top of the 7th; A's lost 6-2)
2005	vs. Texas, May 4 (called after top of the 9th; A's lost 16-7)

ATHLETICS BIGGEST COMEBACK

On July 20, 2009, the A's set an Oakland record by overcoming an eight-run deficit to win. Trailing Minnesota 12-2 entering the bottom of the third inning, the A's scored three times in the third, twice in the fourth and seven times in the seventh to win 14-13. The all-time Athletics record is also the Major League record, set by the Philadelphia A's on June 15, 1925 against Cleveland. The A's trailed by 12 runs in that game and scored 13 times in the bottom of the eighth to win 17-15.

MEDIA INFORMATION AND POLICIES

WORKING PRESS CREDENTIALS: Credentials will be issued only to legitimate media. Season credentials will be issued to those news agencies that cover the Athletics on a daily basis. Requests for daily credentials must be made by the affiliation's editor, producer or director on official company letterhead 24 hours in advance of the game. All credentials are non-transferable. All members of the media must be on assignment. No freelance journalists will be credentialed. Please submit all credential requests to Debbie Gallas, media services manager.

PHOTO CREDENTIALS: Photo passes will be issued to photographers on assignment from legitimate news gathering organizations and representatives licensed by Major League Baseball. The Oakland A's will not issue credentials to freelance photographers. Priority in all photo areas will be granted to news organizations on deadline and those holding season credentials. All photographs taken are to be used for news-gathering purposes or officially licensed products. Any other use of photographs will be considered a violation of existing trademark and copyright restrictions.

ON-LINE CREDENTIALING POLICY: Media credentials for on-line media services will be granted only to those agencies licensed by Major League Baseball (MLBAM, News Digital Media and ESPN Internet Ventures) to provide "real-time" accounts and descriptions of A's home games; or to those online services that are part of a national newsgathering agency; reach a broad audience; produces original content; has an established record of producing original content; and employ full-time journalists. This policy is encouraged by Major League Baseball and allows the Oakland Athletics to maintain quality control in the press box and clubhouses.

ROVING CAMERAS: Television cameras are prohibited from roving in the stands at all times. For the comfort of fans, interviews are to be conducted on the concourse and not in the stands while the game is in progress.

PRESS WILL CALL: Starting two-and-a-half hours before game time, credentials may be picked up at Press Will Call located on the Plaza Level between the Stadium and the Arena. Prior to that, credentials may be picked at the Ticket Services Office located in the Coliseum across the plaza from the A's executive offices.

CLUBHOUSES: The Athletics clubhouse is located on the third base side and the visitors' is located on the first base side. Access can be obtained by taking the press elevator to the first floor or through the door on the right near the end of the hall after you enter through the North Press Gate. Only credentialed media with clubhouse access will be admitted. TV cameras and photographers are not allowed in the clubhouse prior to the game and only TV cameras are permitted in the clubhouse following the game (no still photographers). The A's clubhouse is open to the media three and one-half hours prior to the game and then will close during the A's posted batting practice time. The clubhouse will then reopen at the conclusion of batting practice and will close one hour prior to game time. The clubhouse will open no earlier than five minutes or no later than 10 minutes following the game. At times, certain additional restrictions may be imposed. Please do not lounge in the clubhouse at any time. The break area, the trainer's room and the umpire's dressing room are off limits to the media. If a comment or interpretation from the umpire crew chief is needed, a pool reporter may be assigned.

FIELD ACCESS: Only credentialed media with field access will be allowed onto the field. All media must clear the field immediately following batting practice. Only newspaper and magazine photographers will be allowed on the field level during the game.

POST-GAME PROCEDURES: Manager Bob Geren will be available to the media in the media interview room immediately after the conclusion of the game. Please ask any questions of the manager related to the game during this post-game session. Following Geren, the A's PR staff will bring the team's starting pitcher into the interview room followed by any star players in a victory. Also, please be respectful of those members of the media who are on deadline when directing questions to the manager and players. **Once again, please do not lounge in the clubhouse or attempt to conduct full-length interviews after a game.**

LIVE TRANSMISSIONS: Non-rightsholders are permitted to transmit live reports from Oakland-Alameda County Coliseum prior to and after every game. Live television shots by non-rightsholders are prohibited while the rightsholder is on the air and the game is in progress. Radio stations and assigned correspondents for out-of-town reports are allowed to give inning or half-inning updates. Reports must be confined to between-innings only, limited to 60 seconds in length, and limited to six per game. A violation of these Major League Baseball guidelines may result in the revocation of credentials.

Media Information and Policies, continued

CELLULAR PHONES: The use of cellular phones for radio interviews is prohibited on the field or in the clubhouse. All phone interviews must be arranged through the Athletics Public Relations Department.

FLIP CAMS: No flip cams are allowed in the A's clubhouse.

SCOUTS: Major League scouts are not allowed to scout from the press box during the game. However, scouts are welcomed in the press box prior to first pitch to pick up game information.

PRESS BOX: The press box and all broadcast positions are located on the loge level. Access is by the press elevator only. The first base side of the press box is reserved for print media while the third base side is reserved for electronic media. The press box is a working area. Cheering and loud conversation will not be permitted. The Oakland A's prohibit any person under the age of 18 from entering the press box on game days without prior approval from the A's public relations department. Guests are not allowed in the press box without prior approval from the A's Public Relations Department.

PRESS LOUNGE: The press lounge is located behind Section 117 (level one from the press elevator). It opens two hours prior to the game and closes at game time. The charge is \$10.00 and meal tickets are available for purchase in the lounge. Media members must be properly credentialed for admittance into the dining room.

PUBLIC RELATIONS OFFICE: The Oakland Athletics Public Relations Office is located within the team's executive offices on the east side of the Coliseum Arena. The offices are located directly across the plaza from the Ticket Services Office.

PRESS BOX SERVICES: Game notes, statistics, starting lineups and other pertinent news releases from both teams are available on the first base side of the press box for working press and scouts only. Post-game notes and the game's box score will be available shortly after the conclusion of the game. Information guides for all clubs are available upon request from a member of the A's public relations staff in the press box.

AUTOGRAPH POLICY: Credentialed members of the media are prohibited from requesting autographs or equipment on the playing field, in the dugout or in the clubhouses. Any violation of this policy will result in immediate revocation of the credential and bar future use.

TELEPHONES, WIFI SERVICE: Phone lines in the main press box may be ordered by calling Doug Tsang of AT&T at (510) 334-4175. Additionally, complimentary WiFi service is available in the press box

TICKETS: All requests for media complimentary tickets must be made to Debbie Gallas at least 48 hours prior to game time. When available, tickets may be picked up at Press Will Call. There is a limit of two tickets per game.

OAKLAND ATHLETICS PUBLIC RELATIONS DEPARTMENT











Bob Rose

Mike Selleck

Kristy Fick

Debbie Gallas

E-Mail Address brose@oaklandathletics.com

mselleck@oaklandathletics.com

Public Relations Staff	Direct Phone
Bob Rose, Director of Public Relations	(510) 563-2380
Mike Selleck, Baseball Information Manager	563-2233
Kristy Fick, Player and Media Relations Manager	563-2236
Debbie Gallas, Media Services Manager	563-2207
Adam Loberstein, Media Relations & Broadcasting Coordinator	563-2248

kfick@oaklandathletics.com dgallas@oaklandathletics.com aloberstein@oaklandathletics.com

7000 Coliseum Way • Oakland, CA 94621 (510) 638-4900 • FAX: (510) 562-1633 Website: oaklandathletics.com

ATHLETICS ON THE AIR

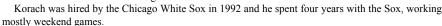
KEN KORACH

Radio Play-by-Play

The 2011 season marks Ken Korach's 20th year in the American League, his 16th season with the A's, and his sixth as the team's lead radio announcer.

In the long history of the A's in Oakland, only the legendary Bill King has spent more years doing radio play-by-play for the team.

Korach began his baseball career in 1981, when he worked the first of two seasons with the Redwood Pioneers of the California League. He also spent five full seasons broadcasting in the Pacific Coast League, in 1986-87 for Phoenix and 1989-1991 for Las Vegas.



Korach began his broadcasting career at KTOB Radio in Petaluma in 1980, and he was hired as a sports anchor and voice of San Jose State football by KCBS Radio in San Francisco in 1985. He spent 22 seasons broadcasting college basketball and 14 seasons of college football for Sonoma State University, San Jose State and UNLV, where he spent 12 seasons as the voice of the Runnin' Rebels on radio and television.

Korach was inducted into the Nevada Broadcasters Hall of Fame in 2003, was the 2001 Nevada Sportscaster of the Year, and his 1986 KCBS broadcast of the San Jose State-Fresno State football game was voted the top play-by-play performance that year for California and Nevada by the Associated Press Radio and Television Association.

Korach's national work includes broadcasting selected major league games for ESPN Radio in 2009, and several bowl games, including the Peach and Senior Bowls. Ken made his acting debut last year, playing himself in the Moneyball movie, which is scheduled for release in September 2011.

Korach's charitable work includes the establishment of Ken Korach's A's Winning for the Community, which raised over \$50,000 for the high school baseball programs in Oakland, including Ken's personal donation of \$15,000. Korach was honored with a proclamation by the Oakland School Board in 2009, and he currently serves on the advisory board for the Oakland Tech High School Field of Dreams.

Ken is a graduate of UC Santa Barbara and lives in Henderson, Nev. in the off-season with his daughter, Emilee, and wife Denise, the director of baseball administration for the Las Vegas 51s of the PCL.

VINCE COTRONEO

Radio Play-by-Play

Vince Cotroneo begins his sixth season in the A's radio booth, where he again will work with broadcast partners Ken Korach and Ray Fosse in continuing the team's tradition of broadcasting excellence.

Prior to joining the A's, Cotroneo spent six seasons (1998-2003) as an announcer on the Texas Rangers broadcasts, where he partnered with Eric Nadel on the Rangers Radio Network. He also worked a handful of games on the television side during the 2002 season. Cotroneo joined the Rangers broadcast team in 1998 after spending seven seasons (1990-96) with the Houston Astros.



A 22-year broadcasting veteran, Cotroneo began his career with the Single-A Lynchburg Mets in 1984. He spent the next three seasons with the Double-A El Paso Diablos in the Milwaukee system before moving onto the Triple-A Iowa Cubs for the 1988 season. In his only season with Iowa, he was selected as the National Association's Minor League Announcer of the Year. Cotroneo joined the Astros organization the following season and was the radio voice of the Tucson Toros for two seasons (1989-90) before landing his first Major League job with the Astros in 1991.

A 1983 graduate of the University of Central Florida, Cotroneo and his wife, Veronica, have three children, Dominic, Olivia and Sophia.

RAY FOSSE

Radio and Television Analyst

Ray Fosse, former two-time major league all-star catcher and Emmy Awardwinning broadcaster, celebrates his 26th consecutive season on radio and his 23rd season in the television booth as the A's game analyst.

Fosse, a 12-year major league veteran, played for the Cleveland Indians, Oakland A's, Seattle Mariners and Milwaukee Brewers, compiling a .256 batting average with 61 home runs. A native of Marion, Ill., Fosse attended Southern Illinois University, and was Cleveland's No. 1 draft pick in 1965. He



made his major league debut with the Tribe in 1967 and spent the next six seasons in Cleveland. Fosse enjoyed his most productive season in 1970 when he batted .307 with a career-high 18 home runs and 61 RBI. He was named the American League All-Star catcher, received the Rawlings Gold Glove as the best defensive catcher in the American League, and was voted Co-Man of the Year with Sam McDowell that season.

In 1971, Fosse was named starting catcher for the American League All-Star Team and received his second Rawlings Gold Glove. He was traded to the Oakland A's in 1973, and played for the 1973 and 1974 World Champions in Oakland. In 2002, Fosse was voted one of the 100 greatest players in Cleveland Indians' history.

Ray and his wife, Carol, were married April 4, 1970, and reside in California and Arizona, where they are active in several charitable organizations. They have two daughters, Nikki and Lindsey, and one grandson, Matthew.

GLEN KUIPER

Television Play-by-Play

Glen Kuiper begins his eighth season in the A's television booth as the club's lead play-by-play voice.

Kuiper has covered the Bay Area baseball scene for Comcast SportsNet since 1992, serving as pre-game host and fill-in play-by-play announcer for both A's and Giants telecasts. He has also worked on Comcast SportsNet's Golden State Warrior and San Jose Sharks telecasts, along with numerous collegiate assignments. He has also handled sideline reporting duties for select



National Football League games on Fox. Kuiper has won seven Northern California Emmy Awards for his coverage of Bay Area Sports teams.

Glen is the youngest brother in a talented broadcasting family. His oldest brother, Duane, is a long-time member of the San Francisco Giants announcing team while older brother, Jeff, produces the Giants Comcast SportsNet Bay Area telecasts.

Kuiper graduated from San Francisco State University with a bachelor's degree in broadcasting. He also attended the University of New Orleans and spent three years in the minor leagues. A native of Racine, Wis., Kuiper resides in Danville, Calif. with his wife, Amanda and two children, Jack and Annette.

OAKLAND-ALAMEDA COUNTY COLISEUM FIRSTS

Game: April 17, 1968
Final Score: Baltimore 4, Oakland 1
Winning Pitcher: Dave McNally
Losing Pitcher: Lew Krausse
Attendance: 47,233
First Victory: April 18, 1968
Final Score: Oakland 4, Baltimore 3
Winning Pitcher: Paul Lindblad
Losing Pitcher: Gene Brabender
Batter: Curt Blefary, Baltimore
(walked by Lew Krausse)

A's Batter: Bert Campaneris (popped out to second baseman Davey Johnson) Hit: Boog Powell (Home run off Lew Krausse, 2nd inning, Apr. 17) A's Hit: Rick Monday (Home run off

Dave McNally, 6th inning, Apr. 17)
Run: Boog Powell (Home run off Lew Krausse, 2nd inning, Apr. 17)
A's Run: Rick Monday (Home run off

Dave McNally, 6th inning, Apr. 17)

Apr. 17)
Pinch Hit: Tony La Russa (single off Dave McNally, 9th inning, Apr. 17)
Relief Pitcher: Diego Segui (relieved Lew Krausse in 6th inning, Apr. 17)
un off Lew inning, Apr. 17)

Error: Bert Campaneris, SS (ball hit

by Frank Robinson, 4th inning,

COMCAST SPORTSNET CALIFORNIA: The Oakland Athletics entered into a long-term agreement with Comcast SportsNet California in 2009. Under the new contract, over 145 A's games are televised exclusively on the Northern California cable outlet with Glen Kuiper and Ray Fosse calling the action. For the first time in club history, the A's began airing all games in High Definition, beginning in 2010. CSNCA will also produce a pre- and post-game show for every telecast.

XTRA SPORTS 860 AM: The Oakland Athletics and XTRA Sports 860 AM are in the second year of a 10-year contract for the station to serve as flagship of the A's Radio Network. XTRA Sports 860 AM, a San Francisco-based station featuring a daily talk format, will broadcast all 162 regular season games, plus 17 Spring Training games. The 50,000-watt signal will provide a clear and consistent broadcast throughout the Bay Area and Northern California.

Merle Harmon, Bill Grigsby

ATHLETICS BROADCAST HISTORY

1961 WDAF

1938 WIBG By Saam 1939 WIBG By Saam 1940 WIBG By Saam, Claude Haring **1941** WIBG By Saam, Claude Haring 1942 WIBG By Saam, Claude Haring 1943 WIBG By Saam, Claude Haring 1944 WIBG By Saam, Claude Haring 1945 WIBG By Saam, Claude Haring 1946 WIBG By Saam, Claude Haring 1947 WIBG By Saam, Claude Haring 1948 WIRG By Saam, Claude Haring By Saam, Claude Haring By Saam, Claude Haring 1951 WIBG By Saam, Claude Haring 1952 WIBG By Saam, Claude Haring 1953 WIBG By Saam, Claude Haring 1954 WIBG By Saam, Claude Haring 1955 WDAF Merle Harmon, Larry Ray 1956 WDAF Merle Harmon, Larry Ray

1957 WDAF

1958 WDAF

1959 WDAF

1960 WDAF

Bill Grigsby

Merle Harmon, Ed Edwards

Merle Harmon, Ed Edwards,

Merle Harmon, Bill Grigsby

Merle Harmon, Bill Grigsby

1962 KCMO Monte Moore, Bruce Rice 1963 KCMO Monte Moore, George Bryson 1964 KCMO Monte Moore, George Bryson 1965 KCMO Monte Moore, Red Rush 1966 KCMO Monte Moore, Lynn Faris 1967 KCMO Monte Moore, Lynn Faris **1968** KNBR Monte Moore, Al Helfer KBHK-TV Monte Moore, Al Helfer 1969 KNBR Monte Moore, Al Helfer KBHK-TV Monte Moore, Al Helfer 1970 KNBR Monte Moore, Harry Caray KBHK-TV Monte Moore, Harry Caray 1971 KEEN Monte Moore, Bob Elson, Red Rush KBHK-TV Monte Moore, Bob Elson Monte Moore, Jim Woods, Jim Piersall KBHK-TV Monte Moore, Jim Woods 1973 KEEN Monte Moore, Jim Woods KTVU-TV Monte Moore, Jim Woods 1974 KEEN Monte Moore, Jon Miller, Bill Rianev

KTVU-TV

Monte Moore, Jon Miller

Monte Moore, Wayne Walker 1977 KNBR Monte Moore, Bob Waller KPIX-TV Monte Moore, Wayne Walker 1978 KNEW Bud Foster, Jim Peterson. Curt Flood KPIX-TV Monte Moore, Wayne Walker, Curt Flood 1979 KKIS Red Rush, Hal Ramey KPIX-TV Monte Moore, Wayne Walker Red Rush, Dom Valentino, Ted Rohinson KPIX-TV Monte Moore, Wayne Walker Bill King, Lon Simmons. Wavne Hagin KPIX-TV Bill King, Wayne Walker 1982 KSFO Bill King, Lon Simmons, Wayne Hagin KCRA-TV Bill King, Lon Simmons, Harmon Killebrew 1983 KSFO Bill King, Lon Simmons, Wavne Hagin KBHK-TV Bill King, Lon Simmons, Bill Rigney

1975 KEEN

1976 KNBR

KPIX-TV

KPIX-TV

Monte Moore, Bob Waller

Monte Moore, Bob Waller

Monte Moore, Bob Waller

tory, continued

Athl	letics Broadcast Hist
1984	KSFO Bill King, Lon Simmons, Wayne Hagin KBHK-TV
1985	Bill King, Lon Simmons, Bill Rigney KSFO
	Bill King, Lon Simmons, Wayne Hagin KPIX-TV
1986	Bill King, Lon Simmons, Ted Robinson KSFO
	Bill King, Lon Simmons, Ray Fosse KPIX-TV
1987	Bill King, Lon Simmons, Ted Robinson KSFO
	Bill King, Lon Simmons, Ray Fosse KPIX-TV
1988	Bill King, Lon Simmons, Ted Robinson KSFO
	Bill King, Lon Simmons, Ray Fosse KPIX-TV
1989	Monte Moore, John Shrader, Ray Fosse KSFO
	Bill King, Lon Simmons, Ray Fosse KPIX-TV, KICU-TV
1990	Monte Moore, John Shrader, Ray Fosse KSFO Bill King, Lon Simmons, Ray
	Fosse KPIX-TV, KICU-TV, SportsChannel
1991	Monte Moore, Ray Fosse KSFO Bill King, Lon Simmons, Ray
	Fosse

KPIX-TV, KICU-TV,

Monte Moore, Ray Fosse,

Reggie Jackson, Bill Rigney

SportsChannel

Greg Papa.

ontir	nued
1992	KSFO
1332	Bill King, Lon Simmons, Ray
	Fosse
	KPIX-TV, KICU-TV,
	SportsChannel Monte Moore, Ray Fosse,
	Greg Papa, Reggie Jackson,
	Bill Rigney
1993	KNEW
	Bill King, Lon Simmons, Ray
	Fosse KRON-TV, SportsChannel
	Greg Papa, Dick Stockton,
	Ray Fosse
1994	KFRC
	Bill King, Lon Simmons, Ray Fosse
	KRON-TV, SportsChannel
	Greg Papa, Dick Stockton,
	Ray Fosse
1995	KFRC Bill King, Lon Simmons, Ray
	Fosse
	KRON-TV, SportsChannel
	Greg Papa, Dick Stockton,
1996	Ray Fosse KFRC
1990	Bill King, Ken Korach, Ray
	Fosse
	KRON-TV, Sports Channel
	Greg Papa, Ken Wilson, Ray
1997	Fosse KFRC
	Bill King, Ken Korach, Ray
	Fosse
	KRON-TV, SportsChannel Greg Papa, Ken Wilson, Ray
	Fosse
1998	KFRC
	Bill King, Ken Korach, Ray
	Fosse
	KRON-TV, Fox Sports Bay Area
	Greg Papa, Ken Wilson, Ray
	Fosse
1999	KABL
	Bill King, Ken Korach, Ray Fosse
	KICU-TV, Fox Sports Bay Area
	Greg Papa, Ray Fosse
2000	KABL Bill King Kon Koroch Boy
	Bill King, Ken Korach, Ray Fosse
	140117115 0 1 0 1

2001 KABL Bill King, Ken Korach, Ray Fosse KICU-TV, Fox Sports Bay Area Greg Papa, Ray Fosse 2002 KFRC Bill King, Ken Korach, Ray Fosse KICU TV, Fox Sports Bay Area Greg Papa, Ray Fosse 2003 KFRC Bill King, Ken Korach, Ray Fosse KICU-TV, Fox Sports Bay Area Greg Papa, Ray Fosse 2004 KFRC Bill King, Ken Korach, Ray Fosse KICU-TV, Fox Sports Bay Area Hank Greenwald, Ray Fosse, Glen Kuiper, Tim Roye 2005 KFRC Bill King, Ken Korach, Ray Fosse KICU-TV, Fox Sports Bay Area Hank Greenwald, Ray Fosse, Glen Kuiper, Tim Roye 2006 KYCY Ken Korach, Vince Cotroneo, Ray Fosse KICU-TV. Fox Sports Bay Area Glen Kuiper, Ray Fosse, Tim Rove 2007 KFRC/KYCY Ken Korach, Vince Cotroneo, Ray Fosse KICU-TV, Fox Sports Bay Area Glen Kuiper, Ray Fosse 2008 KFRC/KYCY Ken Korach, Vince Cotroneo, Ray Fosse KICU-TV, Comcast SportsNet Bay Area Glen Kuiper, Ray Fosse 2009 KTRB Ken Korach, Vince Cotroneo. Ray Fosse Comcast SportsNet California Glen Kuiper, Ray Fosse 2010 KTRB Ken Korach, Vince Cotroneo, Ray Fosse Comcast SportsNet California Glen Kuiper, Ray Fosse

2011 A'S RADIO NETWORK								
Station	On Dial	City	Station	On Dial	City	Station	On Dial	City
KAHI	950 AM	Auburn	KNRO	1670 AM	Redding	KTRB	860 AM	San Francisco
KATA	1340 AM	Eureka	KPOD	1240 AM	Crescent City	KWNA	1400 AM	Winnemucca, NV
KBLF	1490 AM	Red Bluff	KRKC	1490 AM	King City	KXBX	1270 AM	Lakeport
KCWH	102.3 FM	Mt. Shasta	KSAC	105.5 FM	Sacramento			·
KESP	970 AM	Modesto	KVON	1440 AM	Napa			

KICU-TV, Fox Sports Bay Area Greg Papa, Ray Fosse

MISCELLANEOL

SPRING TRAINING INFORMATION

REPORTING DATES: Pitchers and catchers report Tuesday, February 15 with the first workout the next day. The full squad reports on Sunday, February 20 with the first full squad workout the next day.

MEDIA INFORMATION: For credentials or broadcast space, please contact Bob Rose at (602) 797-5632 or Kristy Fick at (602) 797-5634. A media lunch is served before all home games at a cost of \$8.00.

IMPORTANT PHONE NUMBERS IN PHOENIX

Public Relations Department		
Main Office	(602)	225-9400
Bob Rose, Director of Public Relations	(602)	797-5632
Kristy Fick, Media Relations Manager	(602)	797-5634
Adam Loberstein, MR & Broadcasting Coord	(602)	797-5639
Press Box Direct Line	(602)	797-5644
Office Facsimile	(602)	225-9473

HEADQUARTERS HOTEL: Doubletree Guest Suites, 320 North 44th Street, Phoenix, Arizona, 85008. (602) 225-0500.

MINOR LEAGUE HEADQUARTERS: Papago Park Baseball Complex, 1802 North 64th Street, Phoenix, Arizona, 85008. (480) 949-5951.

STADIUM: Phoenix Municipal Stadium (Capacity: 7,881), 5999 East Van Buren, Phoenix, Arizona. (602) 225-9400.

SPRING TRAINING SCHEDULE

Day Date Opponent Site	Time
Sun Feb 27 Chicago Cubs (XTRA Sports 860 AM) Mesa	12:05 pm
Mon Feb 28 Los Angeles Angels Tempe	12:05 pm
Tues March 1 Cincinnati Phoenix	12:05 pm
Wed March 2 Cleveland Phoenix	12:05 pm
Thur March 3 Milwaukee Maryvale	12:05 pm
Fri March 4 Texas Phoenix	12:05 pm
Sat March 5 San Francisco (XTRA Sports 860 AM) Phoenix	12:05 pm
Sun March 6 Milwaukee (ss) (XTRA Sports 860 AM) Phoenix	12:05 pm
San Diego (ss) Peoria	12:05 pm
Mon March 7 Seatte Phoenix	12:05 pm
Tues March 8 San Diego Phoenix	12:05 pm
Wed March 9 Texas Surprise	12:05 pm
Thur March 10 Kansas City Phoenix	12:05 pm
Fri March 11 Los Angeles Dodgers (ss) Phoenix	12:05 pm
Milwaukee (ss) Maryvale	12:05 pm
Sat March 12 Seattle (XTRA Sports 860 AM) Peoria	12:05 pm
Sun March 13 Colorado (XTRA Sports 860 AM / CSNCA) Phoenix	1:05 pm
Mon March 14 Cleveland Goodyear	1:05 pm
Tues March 15 Kansas City (ss) Surprise	1:05 pm
Chicago Cubs (ss) Phoenix	1:05 pm
Wed March 16 OFF DAY	
Thur March 17 Chicago Cubs Phoenix	1:05 pm
Fri March 18 Chicago White Sox (XTRA Sports 860 AM) Glendale	4:05 pm
Sat March 19 Chicago White Sox (XTRA Sports 860 AM) Phoenix	1:05 pm
Sun March 20 Arizona (ss) (XTRA Sports 860 AM) Phoenix	1:05 pm
San Francisco (ss) Scottsdale	1:05 pm
Mon March 21 Los Angeles Dodgers Glendale	1:05 pm
Tues March 22 Cincinnati Goodyear	1:05 pm
Wed March 23 Chicago Cubs Mesa	1:05 pm
Thur March 24 Arizona Scottsdale	1:05 pm
Fri March 25 Los Angeles Angels Phoenix	1:05 pm
Sat March 26 Colorado (XTRA Sports 860 AM) Phoenix	7:05 pm
Sun March 27 Colorado (XTRA Sports 860 AM) Scottsdale	1:05 pm
Mon March 28 San Francisco (XTRA Sports 860 AM) San Francisco	7:15 pm
Tues March 29 San Francisco (XTRA Sports 860 AM / CSNCA) Oakland	7:05 pm
	12:45 pm
Thur March 31 OFF DAY	

All Times are Pacific (ss) denotes split squad

PAST SPRING TRAINING RECORDS

YEAR	SITE	RECORD	HOME ATTENDANCE	DATES
1968	Bradenton, FL		_	_
1969	Mesa, AZ	10-14	12,003	13
1970	Mesa, AZ	15-13	17,614	14
1971	Mesa, AZ	12-15	14,889	16
1972	Mesa, AZ	9-11	17,295	13
1973	Mesa, AZ	14-10	21,206	14
1974	Mesa, AZ	8-16	26,732	12
1975	Mesa, AZ	7-11	36,732	10
1976	Mesa, AZ	4-10	21,373	9
1977	Mesa, AZ	12-15	24,446	16
1978	Mesa, AZ	9-15	28,695	12
1979	Scottsdale, AZ	12-10	13,295	9
1980	Scottsdale, AZ	13-7	19,098	10
1981	Scottsdale, AZ	17-10	37,899	13
1982	Phoenix, AZ	8-14	42,043	10
1983	Phoenix, AZ	14-11	28,621	9
1984	Phoenix, AZ	12-14	33,352	12
1985	Phoenix, AZ	13-13-1	49,718	13
1986	Phoenix, AZ	17-12	68,292	15
1987	Phoenix, AZ	14-15	88,994	14
1988	Phoenix, AZ	14-16	129,120	15
1989	Phoenix, AZ	19-13	152,416	16
1990	Phoenix, AZ	6-10	81,490	9
1991	Phoenix, AZ	13-16-1	156,345	16
1992	Phoenix, AZ	15-13	131,460	14
1993	Phoenix, AZ	15-18-1	174,911	19
1994	Phoenix, AZ	19-11	126,160	15
1995	Phoenix, AZ	15-11-1	41,893	15
		6-4-2	16,617	6
1996	Phoenix, AZ	16-16-1	86,543	15
1997	Phoenix, AZ	17-15-1	103,298	18
1998	Phoenix, AZ	18-13	93,261	17
1999	Phoenix, AZ	16-17	92,110	16
2000	Phoenix, AZ	20-11-1	77,781	14
2001	Phoenix, AZ	22-10	110,876	15
2002	Phoenix, AZ	17-15-1	118,268	17
2003	Phoenix, AZ	16-13-2	81,537	14
2004	Phoenix, AZ	19-14-1	123,535	16
2005	Phoenix, AZ	15-18	129,434	17
2006	Phoenix, AZ	15-17	113,077	16
2007	Phoenix, AZ	17-12-2	113,033	15
2008	Phoenix, AZ	18-8	88,617	13
2009	Phoenix, AZ	17-18-2	105,147	18
2010	Phoenix, AZ	12-17-3	105,507	16



OAKLAND A'S IN THE COMMUNITY

(a) Community FUND

The Oakland Athletics organization, in conjunction with the A's Community Fund, strives to make a positive impact in the Bay Area and Northern California. A's players, coaches, and front office employees, together with fans and sponsors, are committed to meeting the social, cultural and educational demands in the community. The A's host numerous fundraising events, implement several educational programs and support various organizations that reach out to people of diverse backgrounds throughout the community.

Information regarding Oakland Athletics community programs can be found online at oaklandathletics. com. Requests for donations and player appearances must be submitted in writing and addressed to the following: Oakland Athletics, Community Relations Department, 7000 Coliseum Way, Oakland, CA 94621.

OAKLAND A'S COMMUNITY FUND: The Oakland A's Community Fund supports more than 1,500 charitable organizations through monetary contributions and donated auction items in its efforts to support charitable organizations in improving the quality of life for people throughout the Bay Area. The Fund supports endeavors to improve educational programs, aid the underprivileged, assist in crime and drug prevention, promote health awareness, and champion children and senior welfare. The A's Community Fund believes in the need to invest in the community's future by donating approximately \$600,000 annually to various community programs.

A'S BREAST CANCER AWARE-NESS DAY: The A's host a Breast Cancer Awareness Day each year to raise funds for breast cancer education and research. Funds are raised through commemorative pins and caps, an A's autographed quilt raffle and sponsor support. Pre-game ceremonies include the formation of a symbolic human pink ribbon on the field by over 500 Bay Area survivors, the release of white doves as a symbol of hope and a presentation of the "Gift of Faith" grant, which donates \$5,000 annually to a local breast can-



cer charity in memory of the late longtime KTVU news reporter, Faith Fancher. Over the past 12 years, the A's have raised over \$1 million for breast cancer education and research.



MUG ROOT BEER FLOAT DAY: Each year the A's and Pepsi host MUG Root Beer Float Day to raise funds for the Juvenile Diabetes Research Foundation. Proceeds are raised through the sale of root beer floats, tips given to "celebrity scoopers," the sale of autographed mugs and silent auction of sports memorabilia. Since 2003, the A's have raised over \$300,000 for the Juvenile Diabetes Research Foundation through MUG Root Beer Float Day.

Oakland A's In The Community, continued


HOME RUN READERS PROGRAM: The A's Home Run Readers program encourages teachers to establish reading goals for their students based on each child's individual reading level. As incentives, A's players, coaches, mascot Stomper and A's staff visit participating schools to congratulate the students and to encourage them to continue reading, both inside and outside of the classroom. Students who participate in the program attend the game on Home Run Readers Day as guests of the A's.

"MATHLETICS" PROGRAM: The "Mathletics" program is a unique program designed to stress the importance of students utilizing math in their daily lives. The A's design and distribute workbooks to participating schools which use simple formulas for calculating statistics of A's players. Students who complete their workbooks correctly and submit the answer sheet to the A's receive two ticket vouchers. In addition, one school that demonstrates outstanding participation in the program receives a visit from an A's player. The "Mathletics" program is sponsored by Ross Dress For Less and Comcast SportsNet California.



GREEN STAMPEDE HOMEWORK CLUB: Before select A's home games, volunteers from local public schools offer tutoring for at-risk students at the Oakland-Alameda County Coliseum. Students who attend the study group are rewarded with tickets to that night's game and if they attend all eight sessions they receive a visit from an A's player.

WELLS FARGO SCHOOL SUPPLY DONATION AND EDUCATOR FUND PROGRAM: This program collects school supplies at every A's Friday home game at A's Guest Relations behind Section 119 to benefit local schools in need. Fans who donate a new school supply, worth \$5 or more, receive a two-for-one Field Level ticket voucher for a future A's game. At the end of the season, collected supplies will be donated to various schools in the East Bay and the children may receive a visit by the A's mascot Stomper. In addition, throughout the season the A's will honor local teachers for their dedication to education in a special on-field pre-game ceremony and Wells Fargo will provide additional funding to those schools.



TAKE THE FIELD WITH THE A'S: Prior to select home games, members of local baseball and softball teams accompany A's players as they take the field, stand with them during the National Anthem and receive an autographed baseball.

LITTLE LEAGUE DAYS: Members of organized youth baseball programs are offered discounted group ticket prices to attend one of the two designated Little League Days with the A's. Little Leaguers (age 14 and under) attend a pre-game festival and participate in the on-field parade that honors youth baseball. A's Little League Days are sponsored by Chevy.

A'S DINNER ON THE DIAMOND: This annual dinner with A's players and their families is hosted by A's Owner and Managing Partner Lew Wolff and his daughter Kari Wolff with proceeds benefitting the Oakland A's Community Fund and a designated local charity. The A's Dinner on the Diamond is sponsored by the Wolff and Fisher families.

MISCELLANEOUS

A'S AMIGOS: The A's Amigos program gives Hispanic children the opportunity to hear an A's player speak about the importance of education, sportsmanship and hard work. In addition to a pre-game visit, each child receives a game ticket and an A's cap. The A's Amigos program is sponsored by XFINITY, Home of the Most Live Sports.

LITTLE A'S: Each year, over 10,000 children from low to moderate-income families are treated to A's games and receive a Bank of America water bottle and family



passes to the Oakland Zoo. The Little A's program is sponsored by Bank of America and supported by Clorox and the Oakland Zoo.

HOLIDAY PARTY: The A's Community Fund, Round Table Pizza and the Oakland Zoo host an annual holiday party for local school children. Current and former A's players are present to sign autographs and distribute gifts to each child. The holiday festival features an animal presentation in the Wildlife Theater by the Oakland Zoo, lunch, face painters, arts and crafts, and a visit by Santa and the A's mascot Stomper.



HOLIDAY CARAVAN: During the offseason, current and former A's players and the A's mascot Stomper make stops around the Bay Area during the A's Holiday Caravan. The caravan features visits to schools, hospitals, shelters, meet-and-greets and appearances at holiday parades and malls and other public places.

TICKET PURCHASE PROGRAM: Oakland A's players, the A's Community Fund and corporate sponsors purchase and donate thousands of game tickets to various charitable and non-profit groups each season.

SILENT AUCTION: The A's Community Fund holds silent auctions of various sports memorabilia behind section 120 on all Saturday and Sunday home dates. The A's Community Fund donated a portion of the proceeds to designated charitable groups as a silent auction partner on selected dates throughout the season.

FIELD RENOVATIONS: The A's Community Fund, in partnership with the Good Tidings Foundation, renovates a local baseball or softball field in order to provide local youth a state-of-the-art facility. Over the past few years, the A's and the Good Tidings Foundation renovated the baseball and softball fields at Washington High School in Fremont, Rickey Henderson Baseball Field located at the Arroyo Viejo Recreation Center in East Oakland and Bambino Field at the Greenman Field Baseball Complex.

A'S COMMUNITY FUND GOLF CLASSIC: This annual tournament pairs participants with A's players, former players, coaches and A's staff for a day of golf at one of the Bay Area's top courses. The event, sponsored by Chevron and State Roofing Systems of San Leandro, features breakfast, tee prizes, an awards dinner banquet and live and silent auctions of sports memorabilia and other prizes. All proceeds benefit the Oakland A's Community Fund.

A'S PROMOTION AND EVENTS SCHEDULE

Day	Date	Opponent	Promotion/Event (Sponsor)	Distribution
Friday	April 1	Seattle	A's Magnetic Schedules (Farmers Insurance)	32,000 Fans
Saturday	April 2	Seattle	A's Calendar (AvoDerm Natural) / Pet Adoption Day (AvoDerm Natural)	10,000 Fans
Sunday	April 3	Seattle	Japanese Heritage Day (Super Street Fighter IV 3D Edition) /	10,000 Fans
			Matsui Player T-Shirt (Super Street Fighter IV 3D Edition)	
Friday	April 15	Detroit	A's Fleece Blanket (Bay Area News Group)	10,000 Fans
Saturday	April 16	Detroit	A's Home Cap (Cache Creek Casino Resort)	10,000 Fans
Sunday	April 17	Detroit	A's Kids Wristbands (Chevy) / Little League Day #1 (Chevy)	7,500 Kids
Saturday	April 30	Texas	Rickey Henderson Bobblehead (Kingsford Capital Management)	20,000 Fans
Sunday	May 1	Texas	Magnet Set / Scout Day	7,500 Kids
Thursday	May 5	Cleveland	Atleticos Shirt (Chevy) / Cinco de Mayo (Chevy)	10,000 Fans
Saturday	May 14	Chicago	Kids Bat (Ross Dress For Less) / "Mathletics" Day (Ross Dress For Less)	7,500 Kids
Sunday	May 15	Chicago	A's Kids Baseball Hat (Chevy) / Little League Day #2 (Chevy)	7,500 Kids
Tuesday	May 17	Los Angeles	Jewish Heritage Night	
Saturday	May 28	Baltimore	A's Fireworks Show (XFINITY)	
Thursday	June 30	Florida	MUG Root Beer Float Day (Pepsi)	
Saturday	July 2	Arizona	A's Fireworks Show	
Monday	July 4	Seattle	Fourth of July A's Visor / Salute to Armed Forces Day	10,000 Fans
Friday	July 15	Los Angeles	A's Dog Day at the Park (AvoDerm Natural)	
Sunday	July 17	Los Angeles	MC Hammer Bobblehead (Supercuts) / '80s Day	15,000 Fans
Friday	July 29	Minnesota	A's Fireworks Show (Bay Area News Group)	
Saturday	July 30	Minnesota	A's BeerFest	21 or older
Sunday	July 31	Minnesota	Suzuki Replica Gold Jersey (Pepsi)	15,000 Fans
Friday	Aug. 12	Texas	Italian Heritage Night	
Saturday	Aug. 13	Texas	Ray Fosse Bobblehead (Comcast SportsNet California) / Law Enforcement Day	10,000 Fans
Sunday	Aug. 14	Texas	A's Fiesta Day (Chevy) / Giveaway Item TBD (Chevy)	10,000 Fans
Friday	Aug. 19	Toronto	Filipino Heritage Night	10,000 1 0113
Saturday	Aug. 20	Toronto	A's Fireworks Show (Chevron)	
Saturday	Sept. 3	Seattle	Church Community Day	
Sunday	Sept. 4	Seattle	Pink Argyle Rally Scarf / Breast Cancer Awareness Day	10,000 Fans
Friday	Sept. 16	Detroit	A's Fireworks Show	. 5,000 1 0110
Saturday	Sept. 17	Detroit	A's Team Photo / Firefighter Appreciation Day	10,000 Fans
Jaturuay	30pt. 11	23000		. 0,000 1 0110

Dates, giveaways and events are tentative and subject to change.

Visit the A's website at oaklandathletics.com for the most up-to-date promotional schedule.

TO PURCHASE A'S TICKETS CALL (877) 493-BALL.

MEDIA GUIDE CREDITS

The 2011 Oakland Athletics Media Guide is a production of the Oakland Athletics Public Relations Department, Oakland-Alameda County Coliseum, 7000 Coliseum Way, Oakland, CA 94621. The guide was edited by Baseball Information Manager Mike Selleck with assistance from Bob Rose, Director of Public Relations; Kristy Fick, Player and Media Relations Manager; Debbie Gallas, Media Services Manager; and Adam Loberstein, Media Relations and Broadcasting Coordinator.

The 2011 Oakland Athletics Media Guide was printed by Dumont Printing, 1333 G Street, Fresno, CA 93706. Special thanks to Marion Broughton and Lori Sakoda. The cover was designed by Dumont Printing.

The A's would like to extend special thanks to Major League Baseball's Information System, Elias Sports Bureau, Stats Inc., Bill Arnold of The Sports Features Group, David Vincent and Retrosheet for their contributions to this year's guide.

Photography by Michael Zagaris, Oakland A's; Ron Riesterer, Oakland Tribune; Brad Newton, Texas Rangers; National Baseball Hall of Fame; Minor League Baseball and Oakland A's archives.

Additional and updated information, statistics or photos are available to accredited news sources by contacting the A's Public Relations Department or by logging onto the team's virtual pressbox—pressbox.oaklandathletics.com.