# PADRES.

# 2020 Additional Bios

- -- Austin Adams RHP
- 24 Greg Allen OF
- 57 Dan Altavilla RHP
- 11 Jason Castro C
- 52 Mike Clevinger RHP
- 25 Tim Hill LHP
- 3 Jorge Mateo INF/OF
- 18 Mitch Moreland 1B/DH
- 22 Austin Nola C
- 47 Trevor Rosenthal RHP
- 45 Taylor Williams RHP



# **AUSTIN ADAMS**

# #63 RIGHT-HANDED PITCHER

AGE: 28, turns 29 on May 5

BATS: Right THROWS: Right HEIGHT: 6-3 WEIGHT: 220

ML SERVICE: 1 Year, 15 Days OPTIONS REMAINING: 0

**CONTRACT STATUS:** Signed through 2020

**ACQUIRED:** In trade with Washington in exchange for Nick Wells (lhp) and cash considerations on May 4, 2019.

# 2019:

- Seattle Totals Went 2-2 with 10 holds while posting a 3.77 ERA (13 ER, 31.0 IP) with 51 strikeouts and 14 walks in 29 appearances (2 starts) with the Mariners.
- Ouch Underwent left ACL reconstruction surgery in Dallas, performed by Dr. Daniel Cooper, on October 15...sustained the injury on September 21 at Baltimore.
- What a Relief In 27 relief outings with Seattle, posted a 3.07 ERA (10 ER, 29.1 IP) with 49 strikeouts and 12 walks...tallied at least 1 strikeout in 23 of 27 relief appearances as a Mariner, including 13 games with multiple strikeouts.
- Ring 'Em Up Posted 15.03 strikeouts-per-9.0-innings as a reliever (49 K, 29.1 IP), 3rd-best among American League relievers (min. 100 BF)... trailed Darwinzon Hernández-BOS (16.46) and Matt Barnes-BOS (15.39)...ranked ahead of Josh James-HOU (14.77) and Ken Giles-TOR (14.09).

# **ADAMS' CAREER HIGHS**

MOST STRIKEOUTS: 4 − 3 times, last: 7/2/19 vs. STL LOW-HIT GAME: None

**LONGEST WINNING STREAK:** 1 - 2 times,

last: 9/15/19-active

**LONGEST LOSING STREAK:** 2 - 7/3-9/7/19

**MOST INNINGS:** 2.0 - 3 times,

last: 9/7/19 at HOU

# MOST K/9.0 IP AMONG AL RELIEVERS IN 2019 (MIN. 100 BF)

Rk.	Name K/9.0 IP	
1.	Darwinzon Hernández-BOS16.46	
2.	Matt Barnes-BOS 15.39	
3.	Austin Adams-SEA15.03	
4.	Josh James-HOU 14.77	
5.	Ken Giles-TOR14.09	

- Seattle Strikeout Rate In 27 relief appearances with the Mariners, averaged 15.03 strikeouts-per-9.0-innings (49 K, 29.1 IP), 3rd-best by a Mariners reliever in single-season club history (min. 100 BF)...trails only Edwin Díaz in 2016 (15.33) and Díaz in 2018 (15.22).
- On the Shelf Placed on the 10-day Injured List with a right shoulder strain on July 6 (retro to 7/4)...made 4 appearances on a rehab assignment with Triple-A Tacoma, beginning Aug. 22...his rehab was transferred to Double-A Arkansas on Aug. 26, where he made 2 appearances...reinstated from the IL on September 1...missed 45 games.
- Return Had scoreless outings in each of his first 2 outings (1.2 IP) after being reinstated from the IL (9/1 at TEX and 9/5 at HOU)...allowed at least 1 run in each of his next 3 appearances (3.2 IP)...bounced back to work 2.1 scoreless innings over his next 3 games.
- For Openers Made 2 starts including his first career start on June 6 vs. Houston as an "opener"...on June 6 against the Astros, allowed 3 runs on 3 hits (1 home run) and 2 walks in 0.2 innings pitched...on June 9 at Los Angeles-AL, tossed a 1-2-3 bottom of the 1st, striking out Mike Trout and Shohei Ohtani.
- The Other Washington Began the season in the Nationals organization...made 1 relief appearance for Washington (4/20 at MIA)...designated for assignment on April 30.
- Welcome to Seattle Acquired by the Mariners from the Nationals in exchange for minor leaguer Nick Wells (lhp) and cash considerations on May 4...optioned to Triple-A Tacoma, where he made 2 relief appearances (2.1 IP) before being recalled by Seattle on May 13.
- Winner Earned his first career win on July 2 vs. St. Louis...struck out all 4 batters faced (José Martínez, Paul DeJong, Paul Goldschmidt and Tyler O'Neill) in 1.1 scoreless innings.
- **Do the Splits** Limited opposing left-handed batters to a .149 (7x47) average against while striking out 24 and walking only 5…limited opposing right-handed batters to a .200 (13x65) average against while striking out 29 and walking 11.
- On the Road Again Posted a 1.62 ERA (3 ER, 16.2 IP) in 16 outings (1 start) on the road.
- Minor Details Made 8 relief appearances for Triple-A Fresno (WAS), posting a record of 0-1 with 1 save and a 2.70 ERA (3 ER, 10.0 IP) with 20 strikeouts and 3 walks.

# ADAMS (continued)

PERSONAL: Austin Lance Adams...resides in Tampa, FL...attended the University of South Florida from 2010-12...helped the Bulls to their first Big East Championship final in 2012.

**CAREER:** Selected by the Angels in the 8th round of the 2012 MLB Draft out of the University of South Florida...made his Major League debut with the Nationals on July 15, 2017 at Cincinnati...has appeared in parts of 3 Major League seasons with the Nationals (2017-19) and Mariners (2019).

**2012:** Made his pro debut with Short-A Orem, where he recorded 4 saves in 24 relief outings. **2013:** Was 2-1 with 1 save in 27 relief outings with Single-A Burlington...fanned 36 in 31.2 innings.

**2014:** Named to the Cal League Midseason All-Star Team...in 42 relief outings with Single-A Inland Empire, was 3-2 with 1 save and a 3.79 ERA (25 ER, 59.1 IP) while striking out 80.

2015: Appeared at three levels of the Angels minor league system and did not allow a home run in 55.0 innings pitched...began the year with Single-A Inland Empire before being promoted to AA Arkansas, where he spent most of the season...posted a 2.95 ERA (12 ER, 36.2 IP) while striking out 49 in 27 appearances for the Travelers.

**2016:** Spent most of the season with AA Arkansas for the second year in a row...lowered his BB/9.0 IP ratio and WHIP from 2015...had a 3.05 ERA in 32 games with the Travelers.

2017: Began the season with AAA Syracuse but broke into the Majors with Washington... made his big league debut on July 15 at Cincinnati...recalled on Sept. 1 and allowed just 1 earned run in 5.0 innings over 5 games in the month...in 44 games with Syracuse, posted a 2.14 ERA (14 ER, 59.0 IP) while striking out 91.

**2018:** Appeared in 2 games with the Nationals from April 25-29; tossed 1.0 scoreless inning...spent most of the season with Triple-A Syracuse, going 1-4 with 9 saves and a 3.50 ERA (18 ER, 46.1 IP) with 78 strikeuts and 20 walks in 41 games...gave up just 1 home run.


**POSTSEASON EXPERIENCE: None.** 

AWARDS: None.

				Α	DA	MS	' Pl	_A)	/ING	RE	CO	RD						
YEAR	CLUB	W-L	ERA	G	GS	CG	SH0	SV	IP	Н	R	ER	HR	НВ	ВВ	S0	WP	BK
2012	Orem	0-1	5.96	24	0	0	0	4	25.2	22	20	17	4	4	15	30	6	0
2013	Burlington	2-1	3.98	27	0	0	0	1	31.2	25	17	14	0	1	17	36	14	0
2014	Inland Empire	3-2	3.79	42	0	0	0	1	59.1	27	28	25	3	10	53	80	14	2
2015	Inland Empire	2-1	2.45	9	0	0	0	0	14.2	10	5	4	0	2	7	21	3	0
	Arkansas	1-1	2.95	27	0	0	0	1	36.2	22	13	12	0	2	31	49	8	1
	Salt Lake	0-0	9.82	2	0	0	0	0	3.2	1	4	4	0	0	9	1	1	0
2016	Arkansas	0-1	3.05	32	0	0	0	4	41.1	29	14	14	2	3	24	61	4	0
	AZL Angels	0-0	3.00	2	0	0	0	0	3.0	1	1	1	0	0	0	2	0	0
2017	Syracuse	6-2	2.14	44	0	0	0	5	59.0	44	22	14	2	4	37	91	9	0
	WASHINGTON	0-0	3.60	6	0	0	0	0	5.0	4	4	2	0	1	8	10	1	0
2018	Syracuse	1-4	3.50	41	0	0	0	9	46.1	47	24	18	1	6	20	78	3	3
	WASHINGTON	0-0	0.00	2	0	0	0	0	1.0	1	0	0	0	0	3	0	0	0
2019	Fresno	0-1	2.70	8	0	0	0	1	10.0	7	4	3	0	0	3	20	4	0
	WASHINGTON	0-0	9.00	1	0	0	0	0	1.0	0	1	1	0	1	2	2	2	0
	Tacoma #	0-0	0.00	4	0	0	0	0	4.1	1	0	0	0	0	0	7	0	0
	SEATTLE	2-2	3.77	29	2	0	0	0	31.0	20	13	13	4	0	14	51	2	0
	Arkansas #	1-0	0.00	2	0	0	0	0	2.0	0	0	0	0	0	2	5	0	0
Minor	Lg Totals	16-14	3.34	265	0	0	0	26	340.0	236	152	126	12	32	218	482	66	6
ML To	tals	2-2	3.79	38	2	0	0	0	38.0	25	18	16	4	2	27	63	5	0

# ADAMS' CAREER TRANSACTIONS

- Selected by Los Angeles-AL in the 8th round of the 2012 MLB First-Year Player Draft...
   signed by Angels scout Tom Kotchman.
- Acquired by Washington from Los Angeles-AL along with Kyle McGowin (rhp) in exchange for Danny Espinosa (inf) on Dec. 10, 2016.
- Acquired by Seattle from Washington in exchange for Nick Wells (lhp) and cash considerations on May 4, 2019.



# **GREG ALLEN**

1

Age: 27, born March 15, 1993 in San Diego, CA
Resides: Chula Vista. CA
Position: Outfielder

@GregAllen315 greg\_allen315

Bats: S Throws: R

Height: 6-0 Weight: 185

ML Service: 1 + 099

Contract Status (options remaining): Signed thru 2020 (1)

Acquired: Selected by Cleveland in the 6th round (188th overall pick) of the 2014 First-

Year Player Draft.

YEAR	CLUB	AVG	G	AB	R	Н	2B	3B	HR	RBI	SH	SF	HB	BB	SO	SB	CS	SLG	OBP	OPS	E
2014	Mahoning Valley	.244	57	225	46	55	8	2	0	19	1	2	15	27	26	*30	5	.298	.361	.658	1
2015	Lake County	.273	123	479	*83	131	27	2	7	45	10	2	20	53	57	43	16	.382	.368	.750	4
	Lynchburg	.154	3	13	2	2	1	0	0	0	0	0	1	2	3	3	0	.231	.313	.543	0
2016	Lynchburg	.298	92	346	*93	103	16	4	4	31	7	2	19	58	51	38	7	.402	*.424	.825	2
	Akron	.290	37	145	26	42	7	3	3	13	1	1	8	19	27	7	6	.441	.399	.840	0
2017	Akron	.264	71	258	37	68	16	1	2	24	4	6	13	22	55	21	2	.357	.344	.701	2
	AZL Indians	.333	5	15	3	5	0	0	0	2	0	1	1	0	1	3	0	.333	.353	.686	0
	CLEVELAND	.229	25	35	7	8	1	0	1	6	0	1	1	2	8	1	0	.343	.282	.625	0
2018	Columbus	.298	47	171	31	51	13	0	2	14	5	1	9	19	44	12	6	.409	.395	.804	2
	CLEVELAND	.257	91	265	36	68	11	3	2	20	4	1	7	14	58	21	4	.343	.310	.654	1
2019	CLEVELAND	.229	89	231	30	53	9	3	4	27	4	1	9	11	53	8	2	.346	.290	.636	2
	Columbus	.268	48	198	37	53	9	3	5	17	0	0	8	20	44	10	5	.419	.358	.778	1
Minor	Lge. Totals	.276	483	1850	358	510	97	15	23	165	28	15	94	220	308	167	47	.382	.378	.760	12
CLEV	ELAND TOTALS	.243	205	531	73	129	21	6	7	53	8	3	17	27	119	30	6	.345	.299	.644	3
Ameri	can League	.243	205	531	73	129	21	6	7	53	8	3	17	27	119	30	6	.345	.299	.644	3
Nation	nal League																				
MLB T	OTALS	.243	205	531	73	129	21	6	7	53	8	3	17	27	119	30	6	.345	.299	.644	3

# **CAREER TRANSACTIONS**

2014 Selected by the Cleveland Indians in the 6th round (188th overall) of the June draft. Signed, 6/12.

			2019			FIEI	LDING	BY P	OSITIC	ON			CAR	CCD				
PCT	•	DO.		-	TC	DD			P	οт	0	D.C			_	-		DD
PUI	G	PO	Α	<u>E</u>	TC	DP			P	<u> </u>	G	PC		Α	<u>E</u>		<u>C</u>	<u>DP</u>
.985	84	125	7	2	134	0	Out	field	.9	91	196	33	5	9	3	34	47	1
						POS	STSEAS	SON F	RECO	RD								
YEAR	CLUB	AV	G G	AB	R	Н	2B	3B	HR	RBI	SH	SF	HBP	BB	SO	SB	CS	<u>E</u>
2017	CLE (ALDS	S vNYY)	- 2	0	0	0	0	0	0	0	0	0	0	0	0	0	0	0
2018	CLE (ALDS	3 vHOU).000	0 1	1	0	0	0	0	0	0	0	0	0	0	0	0	0	0
	TOTALS	.00	0 3	1	0	0	0	0	0	0	0	0	0	0	0	0	0	0

### 2019 SEASON HIGHLIGHTS

- ◆ Split second straight season between Columbus and Cleveland, spending four overall stints with the Indians after making his first Major League Opening Day roster...Was on the OD roster until April 28 and other stints came May 25-June 3, July 6-30 and again August 6 thru the remainder of the season....Started the year 4-for-46 over his first 22 games before connecting on a 2-run, 9th inning home run on May 28 at Boston that tied the game, 5-5...From May 28-end of season he batted .263 (49-186) with 7 2B, 3 3B, 4 HR and 21 RBI over his final 66 games.
- ◆ Overall on the year he made 35 starts in left field (60 games), 15 starts in center field (18 games) and 8 starts in right field (13 games)...Enjoyed a pair of four- hit games, the first of his career, on July 7 at Cincinnati and August 15 at NYY...In the 8/15 game at Yankee Stadium he went 4-for-5 with a 2B, HR, 4 RBI and 4 runs (single-game career-highs for hits, runs, RBI).
- ◆ From Aug. 16-end of season he batted .183 (15-for-82)...With Columbus, he batted .268 (53-for-198) w/9 2B, 3 3B, 5 HR, 17 RBI and 37 runs in 48 games...Recorded an OPS of .726 vs. right-handed pitching and a .423 OPS vs. left-handed pitching, batting just .186 (13-for-70 from the right side of the plate (2 2B)...Hit .170 (17-for-100) with runners on base and .345 (19-for-55) when leading off an inning.

### **PRO CAREER**

- ◆ 2018 Split the season between AAA Columbus and Cleveland, spending five stints at the Major League level...His fifth and final stint was his most productive of the campaign, compiling a careerhigh 14-game hitting streak that spanned from 7/15-8/21...His 21 steals were the most by an Indians rookie since Kenny Lofton's 66 in 1992...Finished tied for 10th in the American League in steals (most by an A.L. rookie) and T11th in sac hits (4)...He hit his second career home run on 5/27 vs. Houston, a solo homer, walk-off shot in the 14th inning of a 10-9 win off Brad Peacock that capped a five-run comeback...The 14-game hit streak was the longest by a rookie Indians batter since Michael Brantley in August/September 2010.
- ◆ 2017 Spent most of the season at AA Akron before spending the last month of the regular season in Cleveland after a 9/1 promotion... Missed two months, 5/8-7/13, due to a broken hamate bone in his right hand (surgery) and spent five games rehabbing in the Arizona Rookie League in early July...Entered the season as the ninth-rated prospect in the Indians system according to MLB.com...Named an MiLB.com organization All-Star (OF)...Made his Major League debut on 9/1 at Detroit (night game) and collected his first hit the following day against the Tigers...Hit his first career home run on 9/7 at Chicago-AL off Jace Fry, a 2-run shot...Appeared in one game in CF and one game as PR in the ALDS.
- ◆ 2016 Hit a combined .295 (145-491) with 119 runs scored between A Lynchburg and AA Akron...Led all Minor League players in runs scored (13 more than the runner-up) and was tied for fifth with a
- combined 45 steals in 58 attempts...His .416 combined on-base pct. led all Indians farmhands and his .830 OPS was fourth-best in the system...Led the Carolina League in runs (93) and on-base pct and was second in steals despite being promoted to AA Akron on 7/25...Spent the remainder of the season in Akron, helping them to the Eastern League title... After the season played for Mesa in the Arizona Fall League...Named to the Top Prospects Team selected by Fall League managers and coaches...Rated by **Baseball America** as the best defensive outfielder in the Indians organization.
- ◆ 2015 Led the Indians Player Development System with 46 stolen bases...With Lake County, his 83 runs scored were the most by any player in the Midwest League, third-most in the Indians Player Development System, and his 43 stolen bases ranked second in the minors...Named Best Defensive Outfielder in the Indians organization by Baseball America entering the 2016 season.
- ◆ 2014 Considered the Fastest Baserunner and Best Outfield Arm in the Indians system by Baseball America.

# PERSONAL/MISCELLANEOUS

Full name **GREG LOMACK ALLEN**...Single... Won four varsity letters as a baseball player at Hilltop High School in Chula Vista, CA, graduating in 2011...Named Mesa League Player of the Year as a senior...Member of the **San Diego Union-Tribune** all-academic baseball team his final two seasons...Played three seasons at San Diego State University... As a junior hit .305 w/8 2B, 52 runs in 61 games and led the Mountain West Conference with 25 steals...Member of the Orleans Firebirds of the Cape Cod League during summer 2013...Majored in business at San Diego State...2018-20 Tribe Fest participant... Hosted patients from the Cleveland Clinic in 2019 as part of "Greg's Silver Lining", surprising each patient with a jersey and tickets during the meet and greet.

# **CTRIBE TIDBITS**

Played for Tony Gwynn at San Diego State and grew up in the San Diego area idolizing the Hall of Famer.

Named San Diego State's 2013-14 Male Student-Athlete of the Year and was a member of the 2014 Capital One Academic All-District 8 team.

Also a two-time recipient of the Arthur Ashe Jr. Sports Scholar award.

Cousin, DeWayne Patmon, played collegiate football at Michigan and for the New York Giants of the NFL.

# CAREER SNAPSHOT

MILB.COM ORGANIZATION ALL-STAR

2016: Cleveland (AL)

2017: Cleveland (AL)

MILB GOLD GLOVE 2016: Akron (EAS)

POST-SEASON ALL-STAR

2016: Lynchburg (CAR)

MID-SEASON ALL-STAR 2014: Mahoning Valley (NYP)

2016: Lynchburg (CAR)

# **ALLEN'S FAVORITES**


Favorite Movie: Remember the Titans
Favorite Group/Artist: John Legend
Favorite Athlete Growing Up: Tony Gwynn
Favorite Team Growing Up: Philadelphia Eagles
Person Who Has Most Influenced You: My
parents, Kim & Charles Allen

Favorite Thing Away From Baseball: Family Favorite School Subject: Math/Chemistry

Favorite TV Show: Bones

### **ALLEN'S CAREER GAME HIGHS**

HITS: 4, two times, last August 15, 2019 at NY Yankees; RUNS: 4, last August 15, 2019 at NY Yankees; DOUBLES: 1, 11 times; HR: 1, three times; RBI: 4, last August 15, 2019 at NY Yankees; BB: 2, May 22, 2018 at Chicago-NL; SB: 2, three times, last July 23, 2019 at Toronto; HITTING STREAK: 14 games, July 15-August 21, 2018; GRAND SLAMS: N/A; WALK-OFF HR: 1, May 27, 2018 vs. Houston (Peacock).



# **DAN ALTAVILLA**

# **#53 RIGHT-HANDED PITCHER**

AGE: 27, turns 28 on Sept. 8

BORN: 9-8-92 in McKeesport, PA

BATS: Right THROWS: Right HEIGHT: 5-11 WEIGHT: 226

ML SERVICE: 2 years, 63 days OPTIONS REMAINING: 0

**CONTRACT STATUS:** Signed through 2020

**ACQUIRED:** Mariners 5th round selection in the 2014 MLB First-Year Player Draft; signed by Mariners scout Mike Moriarty.

PRONUNCIATION: ahl-tuh-VIL-uh

#### 2019:

- The Totals Went 2-1 with a 5.52 ERA (9 ER, 14.2 IP) with 12 walks and 18 strikeouts in 17 appearances with the Mariners.
- Strong Finish Did not allow a run over his last 5 games (5.0 IP) of the season, allowing only 1 hit with no walks and 5 strikeouts during that span.

# **ATLAVILLA'S CAREER HIGHS**

**STRIKEOUTS:** 4 – 2 times, last: 9/21/17 vs. TEX **LOW-HIT GAME:** None

**LONGEST WINNING STREAK:** 

3 - 4/26/18 - 9/10/19

**LONGEST LOSING STREAK:** 

2 - 4/12/17 - 4/10/18

**INNINGS:** 3.0 — 8/27/17 at NYY

- Ouch Was placed on the 10-day Injured List with a right forearm strain on July 6...began
  a rehab assignment with Short-A Everett on August 11, where he made 1 appearance...
  transferred to Triple-A Tacoma on August 15, where he made 6 appearances...reinstated on
  September 1 after missing 45 games.
- Minors Named to the Mariners Opening Day roster but optioned to AAA Tacoma on March 23 when Seattle's Major League roster was cut to 25 players...appeared in 29 games in the Mariners minor league system, posting a 4.31 ERA (15 ER, 31.1 IP) with 14 walks and 52 strikeouts, while splitting time between AAA Tacoma (14 G), AA Arkansas (14 G) and Short-A Everett (1 G).
- PERSONAL: Daniel Altavilla...resides in Marigold, CT...graduated from Elizabeth Forward (PA) High School in 2011...attended Mercyhurst (PA) College (2011-2014)...won inaugural Brett Tomko Award given to NCAA Division II's Most Outstanding Pitcher...2014 ABCA/ Rawlings Division II National Pitcher of the Year...highest drafted non-D1 college player in 2014.
- **CAREER:** Selected by the Mariners in the 5th round of the 2014 MLB First-Year Player Draft from Mercyhurst College...has spent entire 6-year pro career with Seattle...made his Major League debut Aug. 27, 2016 at Chicago-AL, tossing a scoreless 8th inning with 1 strikeout.
- 2014: Began pro career with Short-A Everett...was 5-3, 4.36 ERA (32 ER, 66.0 IP) in 14 starts.
- 2015: Spent season with High-A Bakersfield...led Cal League in starts (28) and shutouts (1). 2016: Had a 0.73 ERA (1 ER, 12.1 IP) in 15 games with Seattle...ML debut Aug. 27 at Chicago-AL (1.0 ShO IP)...was 7-3, 1.91 (12 ER, 56.2 IP) with 16 saves in 43 games with Double-A Jackson.
- 2017: Was 1-1, 4.24 (22 ER, 46.2 IP) with 52 strikeouts in 41 games with Seattle...first ML win April 6 at Houston...2-0, 1.54 (4 ER, 23.1 IP) with 6 saves in 20 games with Triple-A Tacoma.
- 2018: Went 3-2 with 5 holds and a 2.61 ERA (6 ER, 20.2 IP) with 23 strikeouts and 15 walks in 22 outings over 3 stints with Seattle...made 2 trips to the IL: May 1-12 (right AC join inflammation), including 1 game on rehab with Double-A Arkansas...June 8 (retro to 6/7)-Aug. 29 (right elbow UCL sprain); transferred to 60-day IL on July 31...on Aug. 29, was recalled from rehab assignment with Triple-A Tacoma, reinstated from the IL and optioned to Tacoma where he spent the rest of the season.

**POSTSEASON EXPERIENCE:** None.

**AWARDS:** California League Post-Season All-Star: 2015; Southern League Mid-Season All-Star: 2016; MiLB Organizational All-Star: 2016.

# **ALTAVILLA** (continued)

				<b>ALT</b>	AVI	LL/	4's I	PL/	AYIN	IG F	REC	OR	D					
YEAR	CLUB	W-L	ERA	G	GS	CG	SHO	SV	IP	Н	R	ER	HR	НВ	BB	S0	WP	ВК
2014	Everett	5-3	4.36	14	14	0	0	0	66.0	74	36	32	7	4	32	66	4	0
2015	Bakersfield	6-12	4.07	28	28	1	1	0	148.1	138	82	67	11	7	53	134	13	2
2016	Jackson	7-3	1.91	43	0	0	0	16	56.2	40	15	12	3	3	22	65	2	0
	SEATTLE	0-0	0.73	15	0	0	0	0	12.1	11	1	1	0	1	1	10	1	0
2017	SEATTLE	1-1	4.24	41	0	0	0	0	46.2	43	27	22	9	1	20	52	9	0
	Tacoma	2-0	1.54	20	0	0	0	6	23.1	17	4	4	1	1	15	36	2	0
2018	SEATTLE	3-2	2.61	22	0	0	0	0	20.2	11	7	6	2	2	15	23	4	0
	Tacoma #	0-2	9.45	9	1	0	0	0	6.2	9	8	7	2	1	4	7	1	0
	Arkansas #	0-0	0.00	1	0	0	0	0	1.0	0	0	0	0	0	0	2	0	0
2019	SEATTLE	2-1	5.52	17	0	0	0	0	14.2	9	9	9	1	0	12	18	2	0
	Tacoma	2-1	8.36	14	0	0	0	0	14.0	11	13	13	0	4	11	25	1	0
	Arkansas	3-0	1.10	14	0	0	0	4	16.1	7	3	2	1	0	3	25	0	0
	Everett #	0-0	0.00	1	0	0	0	0	1.0	0	0	0	0	0	0	2	0	0
Minor	Lg Totals	25-21	3.70	144	43	1	1	26	333.1	296	161	137	25	20	140	362	23	2
ML To	tals	6-4	3.63	95	0	0	0	0	94.1	74	44	38	12	4	48	103	16	0

# **ALTAVILLA'S CAREER TRANSACTIONS**

- Selected by Seattle in the 5th round of the 2014 MLB First-Year Player Draft...signed by Mariners scout Mike Moriarty.
- On 10-day Injured List, May 1-12, 2018, with right AC joint inflammation...included rehab assignment with Double-A Arkansas.
- On 10-day Injured List June 8 (retro to 6/7)-Aug. 29, 2018, with a right elbow UCL sprain...transferred to 60-day IL on July 31.
- On 10-day Injured List July 6 September 1, 2019 with a right forearm strain... included rehab assignment with Short-A Everett (1 G) and Triple-A Tacoma (6 G).

		44 DINEDO	TOD 40 DD00DE0T0
	N	MARINERS	TOP-10 PROSPECTS
		(as	of Jan. 30, 2020)
		BASE	BALL AMERICA
Rk.	Player	Position	2019 Clubs
1.	Julio Rodriguez	OF	West Virginia (A)/Modesto (High-A)
2.	Jarred Kelenic	OF	West Virginia (A)/Modesto (High-A)/Arkansas (AA)
3.	Evan White	1B	Arkansas (AA)
4.	Logan Gilbert	RHP	West Virginia (A)/Modesto (High-A)/Arkansas (AA)
5.	George Kirby	RHP	Everett (Short-A)
6.	Noelvi Marte	INF	DSL Mariners (DSL)
7.	Justus Sheffield	LHP	Tacoma (AAA)/Seattle (MLB)/Arkansas (AA)
8.	Justin Dunn	RHP	Arkansas (AA)/Seattle (MLB)
9.	Brandon Williamson		Everett (Short-A)
10.	Kyle Lewis	OF	Arkansas (AA)/Seattle (MLB)
		M	LB PIPELINE
Rk.	Player	Position	2019 Clubs
1.	Jarred Kelenic	OF	West Virginia (A)/Modesto (High-A)/Arkansas (AA)
2.	Julio Rodriguez	OF	West Virginia (A)/Modesto (High-A)
3.	Logan Gilbert	RHP	West Virginia (A)/Modesto (High-A)/Arkansas (AA)
4.	Evan White	1B	Arkansas (AA)
5.	Justin Dunn	RHP	Arkansas (AA)/Seattle (MLB)
6.	George Kirby	RHP	Everett (Short-A)
7.	Cal Raleigh	C	Modesto (High-A)/Arkansas (AA)
8.	Jake Fraley	OF	Arkansas (AA)/Tacoma (AAA)/Seattle (MLB)
9.	Justus Sheffield	LHP	Tacoma (AAA)/Seattle (MLB)/Arkansas (AA)
10.	Kyle Lewis	OF	Arkansas (AA)/Seattle (MLB)



# 2020 LOS ANGELES ANGELS



# JASON **CASTRO**



**BORN:** JUNE 13, 1987 **OPENING DAY AGE: 32 BIRTHPLACE:** CASTRO VALLEY, CA **RESIDES:** HOUSTON, TX

**SIGNED THRU: 2022 MLB SERVICE:** 9 YEARS, 104 DAYS

**ACQUIRED:** SIGNED AS A MAJOR LEAGUE FREE AGENT JAN. 7, 2020

MARRIED: MARIS PERLMAN, NOV. 3, 2012

**CHILDREN:** BRADY, ROWAN

**HEIGHT: 6-3 WEIGHT: 215** BATS: L THROWS: R

# CASTRO'S LIFFTIME PLAYING RECORD

Year Club	AVG	G	AB	R	Н	2B	3B	HR	RBI	SH	SF	HP	ВВ	IBB	SO	SB	CS	GDP	OBP	SLG	E
2008—Tri-City	.275	39	138	10	38	9	0	2	12	0	0	2	22	2	32	0	2	1	.383	.384	4
2009 Lancaster	.309	56	207	27	64	20	1	7	44	0	3	3	30	2	41	1	1	5	.399	.517	5
Corpus Chri	sti.293	63	239	38	70	11	1	3	29	0	2	2	25	0	35	2	1	5	.362	.385	9
2010—Round Rock	.265	57	211	31	56	7	0	4	26	0	0	1	32	0	34	1	1	5	.365	.355	2
HOUSTON	.205	67	195	26	40	8	1	2	8	0	0	0	22	2	41	0	0	4	.286	.287	2
2011						11	NJURE	D - D	ID NO	T PLA	Υ										
2012—Corpus Chris	ti .800	3	5	1	4	2	0	0	0	0	0	0	2	0	0	0	0	0	.857	1.200	0
Oklahoma Ci	ty.462	4	13	1	6	1	0	1	2	0	0	0	2	0	1	0	0	0	.533	.769	0
HOUSTON	.257	87	257	29	66	15	2	6	29	2	4	1	31	2	61	0	0	8	.334	.401	6
2013—HOUSTON	.276	120	435	63	120	35	1	18	56	0	4	2	50	3	130	2	1	4	.350	.485	5
2014—HOUSTON	.222	126	465	43	103	21	2	14	56	1	3	9	34	1	151	1	0	11	.286	.366	4
2015—HOUSTON	.211	104	337	38	71	19	0	11	31	0	3	2	33	1	115	0	0	5	.283	.365	1
2016—HOUSTON	.210	113	329	41	69	16	3	11	32	1	0	1	45	0	123	2	1	9	.307	.377	4
2017— MINNESOTA	.242	110	356	49	86	22	0	10	47	1	1	4	45	1	108	0	0	10	.333	.388	3
2018—MINNESOTA	.143	19	63	4	9	3	0	1	3	0	1	1	9	0	26	0	0	2	.257	.238	0
2019—MINNESOTA	.232	79	237	39	55	9	0	13	30	1	1	3	33	0	88	0	0	0	.332	.435	1
MAJOR TOTALS	.231	825	2674	332	619	148	9	86	292	6	17	23	302	10	843	5	2	53	.313	.390	26
MINOR TOTALS	.289	239	913	167	264	55	8	36	158	0	13	13	120	7	209	37	18	14	.375	.485	20

Disabling Injuries: 2018 — right knee meniscus tear; disabled May 5-end of season.

**2017** — concussion; disabled Aug. 24-Sept 3.

**2015** — strained right quad; disabled Aug. 29-Sept 17.

**2013** — right knee discomfort; disabled Sept. 17-end of season.

# 2019 SEASON

- ♦ In third and final season with Minnesota, connected for 13 home runs, the third most of career and most since 2014 (14 HR)...The 13 homers were tied for ninth by an A.L. backstop while his 18.15 AB/ HR ratio ranked sixth (min. 200 AB)...Teammate Mitch Garver led the A.L. in both categories.
- ◆ Registered a .999 fielding percentage...Marked sixth consecutive season committing less than five errors...Also posted a teamleading (min. 200 innings caught) 19.4% caught stealing percentage.
- ◆ Twins Opening Day catcher for second consecutive season.
- ◆ Tallied 600th career hit July 19 vs. Oakland.

# CAREER SUMMARY

- ◆ Nine-year big league yet returns to A.L. West for first time since 2016...Named a finalist for 2015 Gold Glove Award at catcher (won by Salvador Perez)...Tabbed as an A.L. All-Star in 2013...In 2012, named Astros Darryl Kile "Good Guy" Award winner as voted on by the Houston Chapter of the BBWAA.
- Made Major League debut with Houston June 22, 2010 vs. San Francisco...Started the game that day and singled in first at-bat vs. Tim Lincecum.

# MAJOR LEAGUE SUMMARY

◆ Limited to 19 games due to injury during second season with the Twins...Was Minnesota's Opening Day catcher for second straight season.



**CATCHING DRILLS** 

**Seasons** 

143

122

114

Most doubles as a catcher since 2013

Player

Salvador Perez

**Jason Castro** 

Yan Gomes

# 2020 LOS ANGELES ANGELS



# 2017

◆ Tabbed as Minnesota's Opening Day catcher during first season with the Club...Reached double digits in home runs for fifth consecutive season...47 RBI were third most of career and most since 2014 (56 RBI).

#### 2016

- ◆ In final season with Houston, finished the season first among A.L. catchers in triples (3), second in walks (43), fifth in on-base percentage (.309) and tied for fifth in doubles (16).
- ◆ Committed just four errors in over 900 innings caught (.996)... Threw out 13 of 58 would-be base stealers (22.4%).

# **CATCH THIS**

A.L. Leaders in Games Cau	ight since 2013
<u>Player</u>	<u>Seasons</u>
Salvador Perez	761
Mike Zunino	664
Jason Castro	631

#### 2015

 Made fourth consecutive Opening Day start for Houston... Named one of three finalists for 2015 A.L. Gold Glove Award at catcher...Threw out 24-of-66 runners attempting to steal (32.3%), marking best caught stealing percentage by a Houston catcher since Brad Ausmus threw out 40% of runners attempting to steal (30-for-75) in 2001...Ranked fifth among A.L. catchers in caught stealing percentage, and second in fielding percentage (.999, 840 total chances, 1 error)... Was A.L.'s second-best pitch framer, behind only the White Sox' Tyler Flowers, according to Baseball Prospectus... Caught first no-hitter of career on Aug. 21 vs. Dodgers (Mike Fiers).

### 2014

- Played in a career-high 126 games with the Astros...Matched a career high (also, 2013) with 56 RBI.
- Finished tied for sixth in homers (14) among A.L. catchers and tied for fifth in doubles (21)...Threw out a career-high 21 runners attempting to steal (21-of-102, 20.6%).
- ◆ Named Astros nominee for the 2014 Roberto Clemente Award.

#### 2013

- Named an American League All-Star during third big league season with Houston...Set career highs in nearly every offensive category including hits, doubles, home runs and RBI.
- Set single-season Astros records by a catcher in doubles (35), homers (18), runs scored (63), extra-base hits (54), slugging (.485) and OPS (.835)...Led A.L. catchers in slugging (min. 450 PA) and finished second in OPS (.835), third in runs (63) and OBP (.350), tied for third in doubles (35), fourth in homers (18) and tied for sixth in hits (120)...Finished second among A.L. catchers in WAR (4.5) behind Joe Mauer (5.4).
- Named A.L. Player of the Week, hitting .579 with three home runs, five RBI and a .636 OBP for the week of May 20-26... Named A.L. Player of the Week again Aug. 26 after hitting .529 with six extra-base hits (2 doubles, 1 triple, 3 homers), five RBI and a 1.913 OPS.
- ◆ Tabbed as Astros Team MVP by the BBWAA.

 Made first career Opening Day start in second season with Houston...Led Houston backstops with a 4.34 catcher's ERA (646.2 IP - 312 ER) in 79 games (73 starts)...Caught 12 of 69 attempting base stealers (17%)...Named Astros 2012 Darryl Kile "Good Guy" Award as voted on by the Houston Chapter of the BBWAA.

 Missed entire season while recovering from a right knee injury...Initially suffered the injury March 2nd during the Club's Spring Training contest...Had surgery to repair a tear of the medial meniscus and reconstructed ACL.

# 2010

- After beginning the season with Triple-A Round Rock, had contract selected by Houston June 22nd...Made Major League debut that day, singling in first big league plate appearance off Tim Lincecum... Appeared in 67 games, the most by an Astros rookie catcher since 2010 (Mitch Meluskey, 103 G) and second most since 1992.
- At the time of call-up, his 53 hits ranked ninth in all of Triple-A by a catcher while his 29 walks were tied for fourth.

# POSTSEASON EXPERIENCE

◆ Has made two different postseason appearances, going 1-for-19 (.053) with two RBI...Saw second career postseason action in 2017...Went 0-for-3 in Minnesota's 8-4 loss at Yankee Stadium...In 2015, for Houston in the A.L. Wild Card Game vs. Yankees, went 0-for-2 with a walk in the Astros' 3-0 win at Yankee Stadium...Appeared in five games of ALDS vs. Kansas City...Logged first postseason hit in Game 3, an RBI single in the bottom of the 5th inning off Edinson Volquez...Houston would lose the series to the Royals three games to two.

# **WILD CARD GAME TOTALS**

Year Club, Opp	AVG	G	AB	R	Н	2B	3B	HR	RBI	SH	SF	HBP	BB	IBB	SO	SB	CS (	GDP	SLG	OBP	Е
2015—HOU, NYY	.000	1	2	0	0	0	0	0	0	0	0	0	1	0	1	0	0	1	.000	.333	0
2017— MIN, NYY	.000	1	3	0	0	0	0	0	0	0	0	0	0	0	3	0	0	0	.000	.000	0
TOTALS	.000	2	5	0	0	0	0	0	0	0	0	0	1	0	4	0	0	1	.000	.167	_0

ANGELS.COM



# 2020 LOS ANGELES ANGELS

Aug. 24, 2013 vs. TOR

# **DIVISION SERIES TOTALS**

Year Club, Opp	AVG	G	AB	R	Н	2B	3B	HR	RBI	SH	SF	HBP	BB	IBB	SO	SB	CS (	GDP	SLG	OBP	E
2015— HOU, KC	.071	5	14	1	1	0	0	0	2	0	0	0	1	0	7	0	0	1	.071	.133	

# NOTABLE MINOR LEAGUE AWARDS AND HONORS

- ◆ 2011 Arizona Fall League Rising Stars Game...Futures Game Selection
- 2009 Arizona Fall League Rising Stars Game...#1 prospect in Astros system according to Baseball America.
- ◆ 2008 Hawaiian Winter Baseball Post-Season All-Star

# CAREER TRANSACTIONS

- June 7, 2005...Selected by Red Sox in the 43rd round of the First Year Player Draft (did not sign).
- June 5, 2008...Selected by Astros in the 1st round (10th pick) of the First-Year Player Draft (signed July 12, 2008).
- ◆ Nov. 3, 2016....Signed a three-year contract with Twins.
- ◆ Jan. 7, 2020...Signed a one-year contract with Angels.

# PERSONAL/MISC

- ◆ Jason Michael Castro...On Twitter: @J Castro15.
- Grandfather, father and brother have all served as firefighters.
- Played high school baseball and basketball at Castro Valley High (Castro Valley, CA)...Played collegiate baseball at Stanford University...Met wife Maris in college, where she played lacrosse for the Cardinal...In 2008, led Stanford to the College World Series...Led the Club in average (.376) and total bases (171)...Completed degree in Sociology in 2013 after re-enrolling at Stanford.
- ◆ Played for Team USA and won a gold medal at the World Cup in 2009.
- ◆ Originally signed by Astros scouts Joe Graham and Bobby Heck.

# MISCELLANEOUS STATS TWO-HR GAMES (S)

July 2, 2019 at OAK May 25, 2013 vs. OAK

Sept. 12, 2017 vs. SD Sept. 28, 2012 at MIL

# **CAREER GRAND SLAMS HOME RUNS (3)**

Aug. 3, 2015 at TEX Aug. 28, 2014 vs. TEX July 31, 2013 at BAL

# CAREER WALK-OFF HITS / RBI [3]

July 30, 2015 vs. LAA (3-run HR; 9th) Aug. 23, 2015 vs. LAD (Solo HR; 10th) June 27, 2014 vs. DET (Solo HR; 9th)

# **ALL-STAR GAME RECORD**

Year Club, Site H 2B 3B HR RBI SH SF HBP BB IBB SO SB CS GDP SLG OBP E 2013—A.L., NYM DID NOT APPEAR

# CAREER FIELDING

POS	PCT	G	PO	Α	E	TC	DP
С	.996	777	5544	368	26	5938	47
1B	1.000	3	7	1	0	8	0

# CASTRO'S CAREER HIGHS

	SEASON		GAME
AVG	.276 — 2013	Н	4 — 2 times; last, 6/13/17 vs. SEA
Н	120 — 2013	HR	2 — 5 times; last, 7/2/19 vs. OAK
R	63 — 2013	R	3 — 8 times; last, 9/12/17 vs. SD
BB	50 — 2013	BB	4 — 4/5/17 vs. KC
2B	35 — 2013	2B	2 — 14 times; last, 4/8/18 vs. CIN
HR	18 — 2013	RBI	4 — 8 times; last, 5/2/19 vs. HOU
RBI	56 — 2013 & 2014	SB	1 — 5 times; last, 6/8/16 vs. TEX
SB	2 — 2013 & 2016	Hit Streak	12 — July 31 - Aug. 14, 2013



# MIKE CLEVINGER 52

Age: 29, born December 21, 1990 in Jacksonville, FL

Resides: Santa Rosa Beach, FL Position: Pitcher

Bats: R Throws: R Height: 6-4 Weight: 215

ML Service: 3 + 041

Contract Status (options remaining): Signed thru 2020 (1)

Acquired: August 7, 2014; Acquired from the Los Angeles Angels in exchange for RHP

@Mike\_Anthony13

mikeanthony

Vinnie Pestano.

																			OP	PONE	ENTS
YEAR	CLUB	W-L	ERA	G	GS	CG	SHO	S١	/ IP	Н	R	ER	HR	НВ	BB	SO	WP	BK	AVG	SLG	OBP
2011	Orem	0-0	2.25	3	0	0	0	0	4.0	3	1	1	0	0	2	5	0	0	.200	.200	.294
2012	Cedar Rapids	1-1	3.73	8	8	0	0	0	41.0	37	18	17	3	3	13	34	1	0	.243	.382	.310
2013	AZL Angels	0-0	3.00	2	2	0	0	0	3.0	2	1	1	0	0	2	3	2	0	.200	.300	.333
	Orem	0-1	16.88	1	1	0	0	0	2.2	6	6	5	0	1	2	2	0	0	.429	.786	.529
2014	Burlington	3-0	1.88	5	5	0	0	0	24.0	16	5	5	2	0	5	27	1	1	.186	.314	.231
	Inland Empire	1-3	5.37	13	13	0	0	0	55.1	58	41	33	8	4	27	58	6	0	.272	.427	.362
	Carolina	0-1	4.79	5	4	0	0	0	20.2	20	12	11	1	3	11	15	1	0	.270	.378	.386
2015	Akron	9-8	2.73	27	26	0	0	0	158.0	127	53	48	8	9	40	145	11	1	.219	.319	.277
2016	Columbus	#11-1	3.00	17	17	1	0	0	93.0	78	32	31	8	1	35	97	8	0	.229	.352	.300
	CLEVELAND	3-3	5.26	17	10	0	0	0	53.0	50	31	31	8	0	29	50	2	0	.246	.429	.339
2017	Columbus	3-2	2.65	7	7	0	0	0	34.0	28	10	10	3	1	14	38	2	0	.228	.366	.309
	CLEVELAND	12-6	3.11	27	21	0	0	0	121.2	92	46	42	13	3	60	137	3	0	.211	.357	.310
2018	CLEVELAND	13-8	3.02	32	32	1	#1	0	200.0	164	71	67	21	4	67	207	4	0	.223	.365	.290
2019	CLEVELAND	13-4	2.71	21	21	0	0	0	126.0	96	38	38	10	2	37	169	0	0	.209	.331	.271
	Columbus	0-0	18.00	1	1	0	0	0	2.0	3	4	4	1	0	2	4	0	0	.333	.889	.455
	Akron	0-0	0.00	1	1	0	0	0	5.1	3	0	0	0	0	0	5	0	0	.158	.158	.158
Minor	Lge. Totals	28-17	3.37	90	85	1	0	0	443.0	381	183	166	34	22	153	433	32	2	.233	.356	.304
CLEVI	ELAND TOTALS	41-21	3.20	97	84	1	1	0	500.2	402	186	178	52	9	193	563	9	0	.219	.362	.296
Ameri	can League	41-21	3.20	97	84	1	1	0	500.2	402	186	178	52	9	193	563	9	0	.219	.362	.296
Nation	al League																				
MLB T	OTALS	41-21	3.20	97	84	1	1	0	500.2	402	186	178	52	9	193	563	9	0	.219	.362	.296

# **CAREER TRANSACTIONS**

- 2011 Selected by the Los Angeles Angels in the 4th round (135th overall) of the June draft. Signed 8/13.
- 2014 Acquired from the Los Angeles Angels in exchange for RHP Vinnie Pestano, 8/7.
- 2019 IL right upper back strain (Teres major strain), 4/8-6/16. Rehab AAA Columbus, 6/6-10. Rehab AA Akron, 6/11-16.
- 2019 IL left ankle sprain, 6/18-27.

POSTSEASON	DITCHING	
PUSISEASUN	PIII.HING	

YEAR	CLUB	W-L	ERA	G	GS	CG	SHO	SV	ΙP	Н	R	ER	HR	HB	BB	SO	WP	BK
2016	CLE (ALCS vTOR)	0-0	5.40	1	0	0	0	0	1.2	1	1	1	0	0	1	1	1	0
	CLE (WS vCHI)	0-0	4.50	3	0	0	0	0	4.0	2	2	2	1	0	4	2	0	0
2017	CLE (ALDSvNYY)	0-0	13.50	2	0	0	0	0	1.1	2	3	2	1	0	4	3	0	0
2018	CLE (ALDS vHOU)	0-0	1.80	1	1	0	0	0	5.0	3	1	1	1	1	3	9	0	0
	TOTALS	N_N	4.50	7	1	Λ	Λ	Λ	12 0	Q	7	6	2	1	12	15	1	_

#### **FIELDING BY POSITION**

			2019	)						C	AREER			
PCT	G	PO	Α	Е	TC	DP		PCT	G	PO	Α	Е	TC	DP
1.000	21	12	11	0	23	0	Pitcher	.955	97	28	56	4	88	2

### PITCHERS HITTING

		2019					CAREER		
AVG	AB	Н	HR	RBI	AVG	AB	Н	HR	RBI
.000	2	0	0	0	.000	10	0	0	0

# **CAREER SNAPSHOT**

MID-SEASON ALL-STAR 2016: Columbus (INT) PITCHER OF THE MONTH Aug. 2019: Cleveland (AL)

#### 2019 SEASON HIGHLIGHTS

- ◆ Enjoyed a stellar season despite missing two and a half months and over a dozen starts due to injury, posting a career-best equaling 13 wins while recording a 2.71 ERA, the sixth-lowest ERA in MLB and sixth-lowest by a Cleveland pitcher since 1983 (min. 125IP)...Using the same metric, his 12.07 strikeouts per 9.0IP were highest in franchise history and sixth-highest in MLB in 2019...Excelled in the second half, finishing tied for first in the AL in wins (11), second in innings (101.2) and third in strikeouts (129) and ERA (2.30).
- ◆ Recorded 18.0 consecutive innings from Sept. 14-24, marking the longest run by an Indians starter in 2019...Dating back to July 3, Clevinger was 12-2 with a 2.17 ERA (26ER/107.2IP/86H) with 27 walks and 138 strikeouts over his final 17 starts...Won a career-best and 2019 club-high 10 straight decisions, July 3-Sept. 8 and did not record a loss over 13 consecutive starts over the span...Allowed 2-or-fewer runs in 16 of his 21 starts.
- ◆ The right-hander won 8 consecutive road starts from July 3-Sept. 24, the longest streak in the Majors since Rich Hill won 8 straight road starts from April 9-Sept. 10, 2016 with Oakland and Los Angeles-NL... Only 3 Cleveland pitchers have won 8-or-more straight road starts since 1908 with the last being Bob Lemon winning 8 consecutive road starts from June 11-Aug. 24, 1950... Lemon (Sept. 3, 1946-May 7, 1948) and Addie Joss (Sept. 14, 1908-July 31, 1909) hold the franchise record at 11, while Guy Morton also has a run of 8 straight road victories (Sept. 17, 1915-May 24, 1916).
- Combined over the last two seasons, Clevinger is 26-12 with a 2.90 ERA (326.0IP, 260H, 105ER, 376), the third-lowest ERA in the AL and sixth-lowest in MLB over the span among hurlers with at least 300.0 innings of work...Right-handed batters have hit just .199 (169-for-850) against Clevinger since the start of 2017, the best mark in the American League (min. 200.0IP)...Righties hit just .198 (44-222) against him, the 4th-best mark in the AL (min. 20 starts).
- Clevinger punched out 10-or-more batters in each of his first two starts of 2019, becoming the 6th Cleveland starter to strike out 10+ in consecutive starts to begin a season since 1908 and the first since Danny Salazar in 2015...Clevinger posted seven double-digit strikeout performances in 2019.
- Following two straight scoreless starts to begin the season, April 1 vs. CWS and April 7 vs. Toronto (12.0 scoreless IP, 2 hits, 22 strikeouts), Mike was placed on the 60-day Injured List with a strained muscle in his upper back (right Teres major)...Was on the IL, April 8-June 16, for the first time in his career and upon returning on June 17 at Texas, suffered a left ankle sprain covering first base and was placed on the 10-day IL, June 18-27...Rehabbed in Columbus and Akron, June 6-12.
- Clevinger was named the American League Pitcher of the Month for August after posting a 5-0 record with a 1.96 ERA (8ER/36.2IP), 11 walks and 51 strikeouts over 6 starts... The right-hander ranked 2nd in the AL in wins and strikeouts for the month, 3rd in ERA and strikeouts-per-nine innings (12.52), 4th in innings pitched, 5th in opponent batting average (.207) and T6th in WHIP (1.06)...According to Fangraphs, his 1.7 WAR was the highest among any MLB pitcher for the month.... Marked the first weekly or monthly award of Clevinger's career...Also led the AL in July ERA (1.74) and was 12th in September ERA (2.30)...Was second in the AL in the month of Sept. in innings (40) and fourth in strikeouts (46).
- ◆ Opponents hit just .212 against Clevinger with runners on(36-for-170) in 2019, the 8th-lowest batting average in the AL..His .331 season slugging pct. allowed was third-lowest in MLB behind deGrom (.323) and Sonny Gray (.325, min. 125IP) ...Had an ERA of 1.78 (12ER/60.2 IP) at home this season -- best in MLB among starting pitchers with at least 80 total IP. Using the same 80 IP metric, his season OPS of 602 was fifth-best among

80 total IP...Using the same 80 IP metric, his season OPS of .602 was fifth-best among MLB starters and 40.8% (95/233) SO pct. of right-handed batters faced was highest in MLB.

# **CTRIBE TIDBITS**

Attended the Citadel at the urging of his parents...
Military life did not quite suit Clevinger, who accumulated "over 1,000 hours" of dorm confinemen (which he never served) due to various dress-code violations before transferring to Seminole State after the fall semester of his sophomore year at Citadel...His mom was the daughter of a Navy veteran and was born in Hawaii while her dad was stationed there.

First wore custom designed cleats during his All-Star appearance in 2016 (Triple-A All-Star Game)...His cleats from 2018 featuring Lilo & Stitch and Moana and Maui (his daughters' favorite cartoons) ended up in the National Baseball Hall of Fame after he became the fourth member of the 200-strikeout quartet of Clevinger, Bauer, Kluber and Carrasco.

Has not come up for the concept of his 2019 cleats, but did pick the winning design of the custom cleat competition at Tribe Fest 2019. Clevinger picked a "sunshine" inspired design that will be Hrusovsky Custom Kicks

Met his wife in Jacksonville Beach, where she worked for a swimwear design company.

Active on social media with Prayers from Maria and visited the Avon suvflowe fiel in August of 2019.

### 2019 fWAR LEADERS American League Pitchers

- 1. Gerrit Cole (HOU) 7.
- 2. Lance Lynn (TEX) 6.8
- 3. Jusitn Verlander (HOU) 6.4
- 4. Charlie Morton (TB) 6.1
- 5. Shane Bieber (CLE) 5.6
- 6. Lucas Giolito (CWS) 5.1
- 7. Mike Clevinger(CLE) 4.5

## LOWEST ERA, 1983-2019 Cleveland Indians Pitchers

- 1. Trevor Bauer (2018) 2.21
- 2. Corey Kluber (2017) 2.25
- 3. Corey Kluber (2014) 2.44
- 4. Cliff Lee (2008) 2.54
- 5. Carlos Carrasco(2014) 2.55
- 6. Mike Clevinger(2019) 2.71
- 7. Kevin Millwood (2005) 2.86
- +min. 125 IP

### LOWEST ERA, 2019 Major League Pitchers

- 1. Hyun-Jim Ryu (LA) 2.32
- 2. Jacob deGrom (NY) 2.43
- 3. Gerrit Cole (HOU) 2.50
- 4. Justin Verlander(HOU) 2.58
- 5. Mike Soroka(ATL) 2.68
- C. Miles Classica and (2040) 2.74
- 6. Mike Clevinger(2019) 2.71
- 7. Jack Flaherty(STL) 2.75 +min. 125 IP

TIIIIII. 123 IF

#### **PRO CAREER**

- ◆ 2018 Surpassed the 200-strikeout mark and 200.0 innings bench mark as well...With Corey Kluber, became just the fourth duo in the 118-year history of the club to record 200 strikeouts and top the 200.0 inning mark...Recorded his 200th strikeout on 9/22 vs. Boston, becoming the fourth member of the club's rotation to do so, establishing a Major League record...2.31 ERA in 13 starts after the break (78.0IP, 53H, 20ER, 27BB, 89SO)...Recorded the lowest average against (.189) after the break and was second in ERA...Recorded six pickoffs, T2nd-most in the AL...First career shutout on 4/21 at Baltimore (9.0IP, 2H, 0R, 2BB, 3SO)...27 assists were the second-most of any pitcher in the A.L.
- ◆ 2017 Baseball Reference WAR of 3.2 ...His 3.11 ERA was eighth-lowest ERA of any A.L. pitcher with at least 100.0 IP on the season, while his .211 average against was fifth-lowest...In four starts during Cleveland's historic win streak (8/24-9/14), Clevinger went 4-0 with a 0.38 ERA (1ER/23.2 IP)...Over his last five starts, 8/26-9/19, he went 5-0 with a 0.61 ERA (29.2IP, 19H, 2ER, 10BB, 34S0, .184 avg) to lower his ERA from 3.97 to 3.13...Posted three straight, 6.0 IP scoreless starts, 8/26-9/8, becoming the first Indians pitcher since John Denny (3 SHO), August 28-Sept. 6, 1981, to post three straight scoreless starts of at least 6.0 IP...At the time of his first recall (5/7), he ranked fifth in the International League in ERA.
- ◆ 2016 Split the season between AAA Columbus and Cleveland, going 11-1 with a 3.00 ERA in 17 starts for Columbus and appeared in his first 17 Major League games throughout the season...At the time of his final 8/4 recall from Columbus, he ranked tied for first among Int'l League pitchers in wins (11), seventh in ERA (3.00) and eighth in strikeouts (97)...Spent three stints with the Indians at the Major League level (5/18-6/1; 7/4-6; 8/4-remainder) and made his Major League debut on 5/18 at Cincinnati (ND, 5.1IP, 5H, 4R/ER, 1BB, 5SO, HR)...Recalled on 8/4 for the remainder of the season and notched his first Major League win on 8/13 vs. the team that drafted him, the Los Angeles Angels (5.2IP, 1H, 1R/ER, 4BB, 3SO).
- ◆ 2015 Named Tribe's organizational Pitcher of the Year...Had a breakout season, going 9-8 with a 2.73 ERA in 27 games/26 starts with Akron, tallying the third-most strikeouts, the second-lowest WHIP and the fourth-lowest average against in all of Double-A ball, also the most SO and 2nd-lowest ERA in the Indians system while finishing up in the top-five of the EL in ERA (5th), strikeouts (2nd) and WHIP (2nd)...Promoted to Columbus for Postseason play and proceeded to go 2-0 with 15.1 scoreless innings over two starts... Over his last six regular season outings in Akron, after Aug. 5, he posted an ERA of 1.40 (38.2IP, 23H, 6ER, 40SO)...On the year allowed just eight homers in 158.0IP (0.45/9.0IP)... Entered season with a Minor League career ERA of 4.36.
- ◆ 2013 Debuted in August after rehabbing from reconstructive right elbow surgery the previous year (made last start of 2012 on 5/21)...Was LA Angels #4 organizational prospect according to Baseball America.

### PERSONAL/MISCELLANEOUS

Full name **MICHAEL ANTHONY CLEVINGER**...Two daughters, Penelope Grace and Piper Lotus...Attended Wolfson High School in Jacksonville, FL... Attended The Citadel (Southern Conference All-Freshman team in 2010) and Seminole Community College (2011 in Sanford, FL)...Signed by Angels scout Tom Kotchman...Favorite player growing up was Mickey Morandini... Big fan of former pitcher Dock Ellis...2017-20 Tribe Fest participant...Enjoys mountain bike racing, skateboarding, surfing and fishing.

2019 MA	JOR LE	AGUE
2ND HA	LF RAN	KINGS
Category	Rank	#
Wins	T1st	11
IP	2nd	101.2
SO	3rd	129
ERA	6th	2.30
Opp SLG	6th	.340
SO/9	8th	11.4

# 2018 AMERICAN LEAGUE AL QUALITY START LEADERS

Justin Verlander (HOU)
 Corey Kluber (CLE)
 25

3. Mike Clevinger (CLE) 21

#### EARNED RUN AVG LEADERS, AL

1.	Blake Snell (TB)	1.89
	Trevor Bauer (CLE)	2.21
	Justin Verlander (HOU)	2.52
4.	Gerrit Cole (HOU)	2.88
5.	Corey Kluber (CLE)	2.89
6.	Mike Clevinger (CLE)	3.02

### 2018 AMERICAN LEAGUE RANKINGS

IV.	HINKING	3
Category	Rank	#
SHO	T1st	1
ERA	6th	3.02
IP	6th	200.0
Opp SLG	6th	.365
Opp AVG	7th	.223

#### LOWEST ERA, 2018-2019 Major League Pitchers

- 1. Jacob deGrom (NY) 2.05
- Justin Verlander (HOU) 2.55
   Gerrit Cole (HOU) 2.68
- 4. Max Scherzer(WSH) 2.70
- 4. Max Scherzer(WSH) 2.70 5. Clayton Kershaw (LA) 2.89
- 6. Mike Clevinger(CLE) 2.90 +min. 300 IP

# **CLEVINGER'S FAVORITES**

Favorite Movie: Dazed and Confused Favorite Group/Artist: Hansen

Favorite Athlete Growing Up: Steve Nash Person Who Has Most Influenced: Dad

Favorite Road City: Chicago

Favorite Road Stadium: Yankee Stadium

Favorite TV Show: The Office

### **CLEVINGER'S CAREER GAME HIGHS**

K's (starter): 12, two times, last July 17, 2019 vs. Detroit; K's (relief): 5, August 17, 2017 @MIN (Game 2); BB's (starter): 6, August 13, 2018 @CIN; BB's (relief): 3, August 17, 2017 @MIN (Game 2); LONGEST START: 9.0IP, April 21, 2018 @BAL (SHO); LONGEST RELIEF: 4.0IP, August 18, 2016 vs. CWS; WINNING STREAK: 10 games, July 3-Sept. 8, 2019; LOSING STREAK: 4 games, July 9-28, 2018; HR: 2, 11 times, last July 22, 2019 at Toronto; SHORTEST START: 1.2IP, 2x, last June 28, 2019 at Baltimore; CG: 1, April 21, 2018 @BAL; CG SHO: 1, April 21, 2018 @BAL; CAREER 10+STRIKEOUT GAMES: 12, last September 24, 2019 at Chicago-AL (10); LAST WIN: September 24, 2019 at Chicago-AL.



# TIM HILL

#54 LEFT-HANDED PITCHER

RIGHT

LEFT

неібнт **6-4**  SOO MEIGHT

BORN: FEB. 10, 1990 | MISSION HILLS, CALIF. | OD AGE: 30

SELECTED: 32ND ROUND, 2014 | MLB SERVICE: 1 YEAR, 112 DAYS

# **2019 SEASON**

- Made the Opening Day roster for the second straight season, but was optioned to Omaha (AAA) on April 9, after five appearances, four of which were scoreless...had two other stints in the big leagues, April 22-24 and June 23-end of the season.
- Went 2-0 with a save and a 3.28 ERA (13 ER in 35.2 IP) over his final 40 appearances of the year (June 23-on).
- His .217 opponents' average (31-for-143) overall, ranked sixth among American League left handers (min. 40 appearances), trailing only Colin Poche (.181), Zack Britton (.182), Aaron Bummer (.184) Aroldis Chapman (.184) and Jake Diekman (.215).
- Held left-handed batters to a .186 average (11-for-59) with the Royals, including .111 (3-for-27) from Aug. 9 through season's end.
- His 1.59 ERA (4 ER in 22.2 IP) in 25 appearances vs. American League Central teams ranked fourth in the Majors (min. 20 appearances).
- Inherited 50 base runners in 46 appearances, fourth most in the Majors, and stranded 34 of them (68.0%), including 13

- straight over eight appearances from Sept. 5-18.
- His groundball rate of 57.3% ranked eighth among American League pitchers (min. 40 appearances).
- His wins with the Royals came on July 23 at Atlanta (0.1 IP) and Aug. 28 vs. Oakland (2.0 IP).
- ── Recorded his only big league save of the season on Sept. 7 at Miami in a 7-2 triumph, in which he inherited a two-on, one-out jam in the eighth inning of a 6-2 game, but recorded the final five outs to secure the win.
- Had a season-long streak of nine consecutive scoreless outings (7.0 IP) from Sept. 5-21, in which he had 10 strikeouts and allowed just one hit and one walk...retired 16 consecutive batters over eight appearances from Sept. 7-21, including eight strikeouts.
- Struck out five consecutive batters (all swinging) over four appearances from Sept. 10-14.
- Made 22 appearances with Omaha from April 26-June 23, in which he posted a 1.82 ERA (5 ER in 24.2 IP) with a .239 opponents' average (22-for-92)...also collected two saves in five appearances with the Storm Chasers between April 9-21.

### **HONORS AND AWARDS**

First MLB save: June 22, 2018 at Houston

First MLB win: June 2, 2018 vs. Oakland

# **CAREER HIGHLIGHTS**

- 2018: Made his first Opening Day roster after being added to the 40-man roster during the previous offseason.
- Led American League rookies with 70 appearances, which were second-most by a Royals rookie, behind only Kelvin Herrera's 76 appearances in 2012.
- Did not allow a hit over his first seven appearances (6.2 IP), which was one appearance shy of matching the Major League record held by Jonathan Sanchez (2006) and Garry Roggenburk (1963), according to the *Elias Sports Bureau*.
- Inherited an American League high 51 baserunners, allowing just 15 to score (29.4%), for the sixth-best rate in the AL (min. 40 inherited runners).
- His 62.5% groundball rate ranked third among American League relievers, trailing only Zach Britton (72.1%) and teammate Kevin McCarthy (65.2%)...his 4.47 groundball-to-flyball ratio ranked second to Britton (6.67).
- Held left-handed batters to a .230 average (17-for-74) with just two extra-base hits...lefties hit just .204 against him (11-for-54) through Aug. 20...among MLB hurlers that faced at least 80 left-handed batters, only Taylor Rogers (0) and Shohei Ohtani (1) allowed fewer extra-base hits.
- 2017: Made 40 appearances combined between Wilmington (A) and Northwest Arkansas (AA), going 1-2 with a 4.26

- ERA (35 ER in 74.0 IP)...set career highs in innings and strikeouts (84).
- Ranked second among Texas League relievers with a 9.78 K/9 ratio (75 K in 69.0 IP) and had the fifth-lowest BB/9 (2.22).
- Allowed just two home runs in 74.0 innings (0.24 HR/9), including a homerless streak of 50.2 innings from May 26-Aug. 30.
- Held left-handed batters to a .175 average (18-for-103) and just four extra-base hits (.214 SLG).
- ≥ 2016: Opened the year with Wilmington (A), before making his Double-A debut with Northwest Arkansas on May 19... combined to go 2-4 with a 3.43 ERA (24 ER in 63.0 IP) and 62 strikeouts (8.9 K/9) in 44 appearances.
- 2015: Diagnosed with colon cancer prior to the season and did not pitch professionally.
- 2014: Made his professional debut, going 3-1 with a 1.64 ERA (4 ER in 22.0 IP) and 30 strikeouts (12.3 K/9) in 20 appearances between Idaho Falls (Rookie) and Lexington (A).
- Held opponents scoreless in 17 of his 20 outings...after suffering the loss, allowing two runs, in his first appearance, surrendered just two earned runs over his final 19 outings (0.84 ERA).





# MISC NOTES

- ighthapped Timothy Hill resides in Sylmar, Calif. during the offseason.
- △ Attended Bacone College (Okla.), where he was named NAIA Honorable Mention All-America in 2014, going 10-1 with a 1.89 ERA and 100 strikeouts...led the Sooner Athletic Conference in wins, ERA and strikeouts.
- Participated in Royals FanFest in 2019 and 2020.

C	AREE	₹ F	PIT	C	Η	N	G							<u>&gt;</u>	<u>}</u>	<u>}</u>	<u>}</u>	<u>&gt;</u>	<u>}</u>
YEAR	CLUB	W-L	ERA	G	GS	CG	SHO	SV	IP	Н	R	ER	HR	HB	BB	so	WP	BK	AVG
2014	Idaho Falls	1-1	2.35	5	0	0	0	0	7.2	3	2	2	1	0	2	12	0	0	.115
	Lexington	2-0	1.26	15	0	0	0	8	14.1	4	2	2	1	2	7	18	0	0	.087
2015							D	id No	t Pitch -	Injured	l								
2016	Wilmington	0-2	4.42	13	0	0	0	0	18.1	19	9	9	3	4	7	14	1	0	.279
	Northwest Arkansas	2-2	3.02	31	0	0	0	1	44.2	41	17	15	6	0	17	48	0	1	.246
2017	Northwest Arkansas	1-2	4.17	36	0	0	0	4	69.0	76	36	32	2	1	19	75	2	0	.286
	Wilmington	0-0	5.40	4	0	0	0	0	5.0	6	3	3	0	0	5	9	0	0	.279
2018	KANSAS CITY	1-4	4.53	70	0	0	0	2	45.2	46	28	23	4	2	14	42	0	0	.257
2019	KANSAS CITY	2-0	3.63	46	0	0	0	1	39.2	31	17	16	4	4	13	39	0	0	.217
	Omaha	1-1	2.12	27	0	0	0	3	29.2	26	7	7	2	2	6	30	0	0	.236
Minor I	_eague Totals	7-8	3.34	131	0	0	0	16	188.2	175	76	70	15	9	63	206	3	1	.246
Major I	eague Totals	3-4	4.11	116	0	0	0	3	85.1	77	45	39	8	6	27	81	0	0	.239

# **CAREER TRANSACTIONS**

Selected by the Kansas City Royals in the 32nd round of the First-Year Player Draft...signed by Chad Lee

CAREER FI	ELDING							V
Position	Pct.	G	TC	PO	A	E	DP	
Pitcher	.960	116	25	3	21	1	1	

# SINGLE GAME BESTS

STRIKEOUTS

3 (5x) Last: Aug. 28, 2019 vs. OAK

INNINGS

2.0 (6x) Last: Aug. 28, 2019 vs. OAK

ROYALS LA	ARGEST COME-FROM	-BEHIND WINS	5		
Deficit	Date	Opponent	Situation	Inning	Final
9 runs	June 15, 1979	at Milwaukee	Down 11-2	4th	14-11
7 runs	September 6, 1978	at Oakland	Down 7-0	4th	11-8 (12 inn)
7 runs	June 7, 1984	Seattle	Down 7-0	3rd	9-8
7 runs	July 17, 1991	Baltimore	Down 7-0	4th	9-8 (15 inn)
7 runs	July 16, 1999	at Milwaukee	Down 7-0	2nd	12-10
7 runs	June 26, 1999	Cleveland	Down 7-0	3rd	11-7
7 runs	June 8, 2006	Texas	Down 11-4	3rd	16-12
7 runs	June 22, 2008	San Francisco .	Down 10-3	5th	11-10

ROYALS LARGEST BLOWN LEADS												
Deficit	Date	Opponent	Situation	Inning	Final							
9 runs	August 23, 2006	Cleveland	Led 10-1	1st	lost 15-13							
8 runs:	June 18, 1993	at Oakland	Led 8-0	2nd	lost 10-9							
8 runs:	July 3, 1999	at Cleveland	Led 8-0	2nd	lost 9-8							
7 runs:	May 14, 1983	Detroit	Led 7-0	2nd	lost 11-10							
7 runs:	May 20, 1985	at Texas	Led 7-0	5th	lost 8-7							
	June 8, 1995											
	April 27, 2003				` ` ` ` ` ` ` ` ` ` ` ` ` ` ` ` ` ` `							

# **JORGE MATEO**

*13* 



Height/Weight: 6-0 / 182 Bats/Throws: Right / Right
Birthdate: June 23, 1995 Opening Day Age: 24

Birthplace/Resides: Santo Domingo Oeste, Dominican Republic / Santo

Domingo Oeste, Dominican Republic

Major League Service: None

**Obtained:** Acquired from the New York Yankees with Dustin Fowler and minor leaguer James Kaprielian for Sonny Gray and \$1.5 million international

bonus slot cash, July 31, 2017

Contract Status: First year of a one-year contract through 2020

#### **CAREER HIGHLIGHTS**

Was signed by the New York Yankees organization as a non-drafted free agent out of the Dominican Republic in 2012 and was traded to the Oakland A's organization in the Sonny Gray deal at the 2017 trading deadline...is a .267 (751-for-2818) career hitter with 131 doubles, 76 triples, 52 home runs and 302 RBI in 702 games in eight professional seasons...also has 283 career stolen bases...has played 552 games at shortstop, 66 at second base and 29 in center field...led minor league baseball in stolen bases in 2015 (82)...also led the minors in triples in 2018 (16) and 2019 (14) and tied for the lead in 2017 (18)...has led his league in stolen bases three times (2016, 2015, 2013)...was a *Baseball America* Double-A All-Star in 2017...named to the World Team in the 2016 Futures Game and the American League Team in 2019...was tabbed by *Baseball America* as the A's No. 3 prospect following the 2017 season, No. 9 following the 2018 season and No. 8 following 2019...was the Yankees No. 4 prospect after 2016, No. 1 following 2015 and No. 3 following 2014.

### **2019 HIGHLIGHTS**

Spent the entire season at Triple-A for the season consecutive year and batted .289 with 29 doubles, 14 triples, 19 home runs and 78 RBI in 119 games with Las Vegas...had career highs in batting, slugging (.504), OPS (.834), runs (95), hits (154), home runs, RBI, extra base hits (62) and strikeouts (145) and matched his high in at bats (532)...stole just 24 bases, which was his fewest since 2014 (had 11 in 15 games)...however, it was his fifth consecutive season with 20 or more steals...led the minors in triples for the second consecutive season and now has 48 triples over the last three years...set a Las Vegas franchise record for triples in a season...tied for second in the Pacific Coast League in hits, ranked fifth in total bases (268), eighth in stolen bases and tied for ninth in runs and extra base hits...was also second in caught stealing (11)...led the A's farm system in triples, tied for second in hits, ranked third in stolen bases, extra base hits and total bases, fourth in runs, fifth in RBI, tied for fifth in doubles and home runs, sixth in batting and slugging and seventh in OPS (.834)...was named to the PCL Midseason All-Star team and also played for the American League squad in the Futures Game...was honored with the Mayors Trophy at Las Vegas in voting by fans...batted .338 with 11 triples and a .951 OPS over his first 60 games through June 10...then hit .237 with three triples and a .710 OPS over his final 59 contests...his batting average broke down to .303 (40-for-132) against left-handed pitchers compared to .285 (114-for-400) against right-handers...hit .310 with runners in scoring position, but that dropped to .220 with RISP and two outs...was 9-for-18 (.500) with the bases loaded...11 of his 19 home runs came with runners on base...started 99 games at shortstop and 14 at second base...committed 20 errors at short (.957 fielding percentage) and one at second (.984)...batted .302 as a shortstop, .222 as a second baseman and .231 in six games as the designated hitter... hit .273 with a .316 on-base percentage and 18 stolen bases in 80 games batting leadoff...had a .347 batting average with eight home runs and 27 RBI in 27 games batting third...hit .197 with 10 RBI and 18 walks in 37 games for Toro Del Este in the Dominican Winter League following the season...was rated as the A's number eighth prospect by Baseball America.

LAS VEGAS: Reached base safely in each of his first 23 games, or the entire month of April...hit .352 with a .397 on-base percentage six doubles, six triples, a home run and 16 RBI...collected his first of three four-hit games April 11 against Sacramento to start a season-high 15-game hitting streak that ran through April 27 (26-for-69, .377)...had his first of two two-steal games on April 13 against Fresno...his second also came against the Grizzlies on May 6...drove in a season-high

four runs May 2 at Reno to start a 10-game hitting streak from May 2 to 11...went 16-for-48 (.333) with 11 runs scored and 14 RBI during the streak...scored a run in nine consecutive games from May 3 to 11 (11 runs total)...matched his season-high with a 15-game hitting streak from May 24 to June 8 (27-for-72, .375)...batted .315 with six home runs and 25 RBI in 28 games in May...had an extra base hit in seven consecutive games from June 1 to 8 (three doubles, two triples, three home runs)...had his second four-hit game of the season June 10 against San Antonio...hit safely in 10 consecutive games from June 13 to 24 but batted just .269 during the streak...went 1-for-6 with a career-high five strikeouts June 21 against Sacramento...matched his high for strikeouts July 20 at Salt Lake...batted .160 over a 17-game stretch from June 25 to July 20...went 1-for-2 as a defensive replacement for the AL team in the Futures Game on July 7 at Washington...then started at shortstop for the PCL in the Triple-A All-Star Game on July 10 and went 2-for-3 with a triple and two RBI...scored a career-high tying four runs in back-to-back games on July 26 and 27 at El Paso...went 4-for-6 with his lone two-homer game of the season on the 26th and 2-for-2 with a career-high tying four walks on the 27th...the two-homer game was the fourth of his career...was placed on the injured list Aug. 5 with a sprained left ankle...was reinstated Aug. 15 and hit .256 over his final 19 games...went 2-for-14 (.143) with a run, double, walk and stolen base in four postseason games for the Aviators.

### **CAREER**

2018—Spent the entire season at Nashville in his Triple-A debut and batted .230 with three home runs and 45 RBI in a career-high 131 games...the batting average was a career-low as was his .353 slugging percentage and .280 on-base percentage...had 16 triples, which were the most in the A's farm system and three more than any other player in all of the minor leagues...they matched the most by an A's minor league over the last 19 years (Jermaine Mitchell, 2011)...ranked fifth in the Pacific Coast League and tied for second in the A's farm system with 25 stolen bases...however, was caught stealing 10 times, which tied for the most in the PCL...led the A's farm system in triples and tied for the lead in stolen bases...batted .246 against left-handed pitchers compared to .224 with all three of his home runs against right-handers...hit .259 with all three of his home runs at home, .196 on the road...was 6-for-14 (.429) with a double, triple and 15 RBI with the bases loaded...appeared in 123 games at shortstop and four at second base...led PCL shortstops in games, total chances (509), assists (340) and errors (23), ranked second in double plays (72) and third in putouts (146)...did not commit an error in 18 total chances at second...also went 1-for-15 (.067) in five games at designated hitter...hit in every spot in the order except third and fourth... saw his most action with 71 games batting ninth...was the Sounds Opening Day starter at shortstop on April 5 at New Orleans and went 2-for-5 with a season-high three RBI...also committed a season-high three errors...had his first of three two-steal games April 14 against Omaha (also June 24 against Round Rock and July 17 against Omaha)...had his first of two four-hit games May 3 at Colorado Springs...two of the hits were home runs and he drove in a season-high tying three runs...had his first of four six-game hitting streaks from May 21 to 27 (7-for-20, .350)...matched his season-high by hitting safely in six consecutive games from June 11 to 17...went 10-for-22 (.455) with eight RBI during the streak...hit the game-winning two-run home run in the 10th inning of an 8-6 win on June 15 at El Paso...it was his third and final home run of the season... finished the year with a 71-game, 252-at bat homerless streak...went 9-for-22 (.364) with three triples during a six-game hitting streak from June 22-27...hit .271 in June, which was his best single-month average of 2018...was successful in each of his final 12 stolen base attempts beginning July 2...had a season-best 23-game errorless streak from July 5 to Aug. 1...had a season-high tying six-game hitting streak from July 20 to 26...hit .478 (11-for-23) with two doubles and three triples during the streak...went 4-for-5 with two triples and a season-high tying three RBI July 24 at Las Vegas...was rated as the A's ninth-best prospect by Baseball America following the season... played for Toros del Este in the Dominican Winter League and hit .169 with six RBI and 10 walks (.300 on-base percentage) in 25 games.

2017—Played for three different teams in two different organizations and combined to hit .267 with 30 doubles, 18 triples, 12 home runs and 57 RBI in 129 games...also stole 52 bases...tied for the lead in all of the minor leagues in triples (Franchy Cordero, El Paso) and was one of 11 minor leaguers to reach double figures in doubles, triples, home runs and stolen bases...also tied for second in the minors in stolen bases behind Wes Rogers (70 with Lancaster) and tied for seventh in at bats (532)...grounded into just one double play in 532 at bats...ranked third in the

Florida State League in triples (8) and fourth in stolen bases (28) despite spending less than three months with Single-A Tampa...was named to the FSL Midseason All-Star team...tied for the Texas League lead in triples (7) despite spending just one month with Double-A Midland...combined to hit .296 with 14 doubles, 10 triples, eight home runs, 46 RBI and 24 stolen bases in 60 games with his two Double-A teams (Trenton and Midland) and was named a Baseball America Double-A All-Star...had career highs in doubles, triples and at bats...batted .338 against left-handed pitching compared to .242 against right-handers...hit .329 in 16 day games and was successful in all 13 of his stolen bases attempts...appeared in 89 games at shortstop, including all 30 of his games with Midland...committed 19 errors for a .952 fielding percentage...also appeared in 29 games in center field (one error) and eight games at second base (two errors)...batted leadoff 124 times and hit third three times (all with Tampa)...grounded into his only double play of the season in the second game of an April 13 doubleheader against Bradenton...finished the season with a 121-game streak without a GIDP...stole 13 bases in April, which tied for the most in all of the minor leagues...collected his first of two two-homer games May 12 at Clearwater (also Sept. 4 at Frisco)...laced two triples in the second game of a May 25 doubleheader at Jupiter...started at shortstop and batted leadoff for the North All-Stars in the Florida State League All-Star Game on June 17 at Lakeland and went 0-for-2...stole a season-high four bases in his final game with Tampa on June 25 against Dunedin...was leading the FSL in triples (8) and stolen bases (28) and was batting .240 in 69 games when he was promoted to Double-A Trenton June 27...batted .300 in 30 games with the Thunder from June 27 through June 30...tied for first in the Eastern League in triples over that span (3), ranked second in stolen bases (11) and runs (26) and tied for third in extra base hits (16)...was named EL Batter of the Week in his first week at Double-A (June 26-July after going 12-for-23 (.522) with nine runs, three triples, a home run, 10 RBI, five walks and two stolen bases in six games...reached base safely in each of his first 23 games with the Thunder through July 23, hitting .344 with a .425 on-base percentage...reached base safely in each of his final eight games with Tampa for a 31-game reaching base streak overall...walked a season-high four times in five plate appearances June 28 against Richmond...drove in four runs July 1 at New Hampshire and then had a grand slam and a season-high five RBI the next day against the Fisher Cats...tripled in three straight games, July 1-2...stole the 200th base of his minor league career July 14 at Hartford...hit his second grand slam July 26 against Hartford...was traded to the A's with Dustin Fowler and James Kaprielian for Sonny Gray and international bonus money July 31 and was assigned to Midland...went on to bat .292 in 30 games with the RockHounds...joined the club on Aug. 1 and from that point until the end of the season, led the Texas League in runs (25), triples (7), stolen bases (13), extra base hits (16) and total bases (71)...logged his second two-triple game of the season Aug. 29 against San Antonio...went 4-for-5 and scored a seasonhigh four runs Sept. 1 against San Antonio...went 8-for-43 (.186) with seven runs scored, four RBI, three walks and three stolen bases in 10 postseason games for the Texas League Champion RockHounds...played for Toros del Este in the Dominican Winter League following the season and hit .217 with three doubles, two triples, three home runs and eight RBI in 30 games...was a perfect 10-for-10 in stolen bases...was named the A's number three prospect by Baseball America following the season.

**2016**—Spent the entire season with Single-A Tampa, hitting .254 with 16 doubles, nine triples, eight home runs, 47 RBI and 36 stolen bases in 113 games as the team's primary leadoff hitter... led all Yankees minor leaguers in stolen bases...led the Florida State League in stolen bases and tied for second in triples...was selected to the FSL Mid-Season All-Star team and the 2016 MLB All-Star Futures Game (did not participate)...hit .351 with runners in scoring position...batted .337 with 18 runs, three doubles, three triples, two home runs and 17 RBI in 21 games in April... after the season, played for the Toros del Este of the Dominican Winter League, batting .167 with eight runs, one double, one triple, two RBI and five stolen bases in 20 games...following the season, was tabbed by *Baseball America* as the Yankees No. 4 prospect, as well as the organization's "Fastest Baserunner" and "Best Athlete"...was also named by the publication as the Florida State League's "Fastest Baserunner" and "Best Infield Arm"...was named an Organization All-Star by MiLB.com

**2015**—Combined with Single-A Charleston and Single-A Tampa to hit .278 in 117 games...ranked second in the organization in triples (11)...led all minor leaguers in stolen bases (82)...was 82-for-99 (82.8%) in stolen base attempts, finishing 11 stolen bases ahead of minor league runner-up

Yefri Pérez (71)...had 18 multi-steal games, including four games with four stolen bases...began the season with Charleston, batting .268 with a league-high 71 stolen bases in 96 games...was promoted to Tampa on Aug. 5 and went 4-for-6 with two steals in his debut that day at Brevard County...was named Florida State League Player of the Week for the period from Aug. 10-16 after hitting .435 with four runs, three doubles, one triple, four RBI and three stolen bases in five games...following the season, was ranked by *Baseball America* as the Yankees No. 1 prospect, as well as the organization's "Fastest Baserunner," "Best Athlete" and "Best Defensive Infielder" and possessing the "Best Infield Arm."

**2014**—In 15 games with the Gulf Coast League Yankees 1, batted .276 with 14 runs, five doubles, a triple and RBI...had a .354 on-base percentage and .397 slugging percentage...was 11-for-12 (91.7%) in stolen base attempts...made 12 starts at shortstop and committed one error in 59 total chances (.983 fielding percentage)...following the season, was ranked by *Baseball America* as the Yankees No. 3 prospect.

**2013**—Spent the season with the Dominican Summer League Yankees 1, hitting .287 with seven home runs and 26 RBI in 64 games...had a .378 on-base percentage and .450 slugging percentage...stole a DSL-high 49 bases in 59 attempts (83.1%)...batted .430 during an 18-game hitting streak from July 8-30...hit for the cycle July 12 at the DSL Nationals.

**2012**—Made his professional debut with the Dominican Summer League Yankees 2, batting .255 with a home run and eight RBI in 14 games...had a .382 on-base percentage and .382 slugging percentage.

# PERSONAL/MISCELLANEOUS

Jorge Mateo.

	LIFETIME PLAYING RECORD																			
Year	Club	AVG.	G	AB	R	Н	2B	3B	HR	RBI	SH	SF	НР	ВВ	SO	SB	CS	SLG	OBP	Ε
2012	DSL Yankees2	.255	14	55	15	14	2	1	1	8	1	1	0	12	11	4	1	.382	.382	2
2013	DSL Yankees1	.287	64	258	50	74	9	6	7	26	0	2	5	34	52	49	10	.450	.378	19
2014	GCL Yankees1	.276	15	58	14	16	5	1	0	1	0	0	0	7	17	11	1	.397	.354	1
2015	Charleston	.268	96	365	51	98	18	8	2	33	4	1	3	36	80	71	15	.378	.338	24
	Tampa	.321	21	84	15	27	5	3	0	7	0	0	0	7	18	11	2	.452	.374	6
2016	Tampa	.254	113	464	65	118	16	9	8	47	3	4	3	33	108	36	15	.379	.306	18
2017	Tampa	.240	69	275	39	66	16	8	4	11	2	1	3	16	79	28	3	.400	.288	10
	Trenton	.300	30	120	26	36	9	3	4	26	1	2	2	15	32	11	7	.525	.381	5
	Midland	.292	30	137	25	40	5	7	4	20	0	1	0	9	33	13	3	.518	.333	7
2018	Nashville	.230	131	470	50	108	17	16	3	45	2	4	5	29	139	25	10	.353	.280	23
2019	Las Vegas	.289	119	532	95	154	29	14	19	78	0	1	4	29	145	24	11	.504	.330	21
Minor	League Totals	.267	702	2818	445	751	131	76	52	302	13	17	25	227	714	283	78	.422	.3251	36

## **CAREER TRANSACTIONS**

**2012** — Signed by the New York Yankees organization as a non-drafted free agent, January 28. **2017** — Traded to the Oakland Athletics with outfielder Dustin Fowler and minor league pitcher James Kaprielian for pitcher Sonny Gray and \$1.5 million international bonus slot cash, July 31.

# 18 MITCH MORELAND

Bats: Left • Throws: Left • Height: 6-3 • Weight: 245 Opening Day Age: 34 • MLB Service: 9 years, 67 days

**Born:** 9/6/1985 in Amory, MS

Resides: Pelham, AL

Acquired: Signed as a free agent on 1/28/2020

Contract Status: Signed through 2020 (club option for 2021)



#### The Rundown

- Let entering his 14th professional season, his 4th in the Red Sox organization.
- With the Red Sox, signed a 1-year contract on 12/8/16, a 2-year contract on 12/18/17, and a 1-year contract with a club option for 2021 on 1/28/20.
- Selected by TEX in the 17th round of the 2007 June Draft and spent his first 10 pro seasons with the Rangers.
- Last 10 years, winning the AL pennant with TEX in 2010 and 2011 and winning the World Series with BOS in 2018...Has slugged .581 (8-for-31, 2B, 3 HR) in 12 World Series games.
- Earned his 1st career All-Star Game selection in 2018.
- Won the 2016 AL Rawlings Gold Glove Award at 1B and was a finalist in 2017 and 2018.
- Las made 2 ML pitching appearances, both scoreless: 5/6/14 for TEX at COL, and 8/25/17 for BOS vs. BAL... Was a standout pitcher at Amory (MS) High School and a 2-way player at Mississippi State University.
- Larned the BoSox Club's 2019 Man of the Year Award for contributions to the success of the Red Sox and for cooperation in community endeavors.
- Let He and his wife, the former Susannah Higgins, were married on 11/13/11...They have 2 sons, Crue Howell (born 7/25/12) and Ledger Bryce (born 1/29/18), and a daughter, Swayze Ann (born 10/17/14).

### **WORLD SERIES HERO**

In Game 4 of the 2018 World Series at Dodger Stadium, the Red Sox had 1 hit and trailed, 4-0, when Moreland stepped to the plate with 2 outs in the 7th inning. On his 1st pitch against Ryan Madson, Moreland delivered a pinch-hit, 3-run HR to right field, leading to the Sox' largest comeback victory in Fall Classic history.

# MOST SEASONS APPEARING IN AT LEAST 1 PLAYOFF GAME, 2010-19 (POSITION PLAYERS)

Player	Seasons
Josh Donaldson	7 (2012-16, '18-19)
Brett Gardner	7 (2010-12, '15, '17-19)
Curtis Granderson	7 (2010-12, '15-18)
Jason Heyward	7 (2010, '12-13, '15-18)
Matt Holliday	7 (2011-15, '17-18)
Russell Martin	7 (2011-16, '19)
Brian McCann	7 (2010, '12-13, '15, '17-19)
Mitch Moreland	7 (2010-12, '15-18)
Josh Reddick	7 (2012-14, '16-19)
Ben Zobrist	7 (2010-11, '13, '15-18)



In each of the last 2 years, Mitch and his wife, Susannah, have dropped off new toys and craft items for children being treated at Boston Children's Hospital as part of their annual "Christmas in July" event.

# **Mitch Moreland, Continued**

# **Additional Career Highlights**

- Has hit 15+ HR in 8 of his last 9 seasons, including each of his last 5...Has hit 20+ HR in a season 4 times.
- Among players with at least 50 pinch-hit at-bats since the start of 2014, ranks 1st in OBP (.473), 2nd in AVG (.371), and 4th in OPS (1.005).
- In his ML career, has hit .255 with a .464 SLG vs. RHP (738-for-2,892, 145 HR).
- In his career with the bases loaded, has hit .363 with an .895 OPS (37-for-102, 3 HR, 96 RBI)...Since the start of his 1st ML season (2010), that is the majors' 4th-highest AVG with the bases loaded (min. 100 AB).
- Owns the Rangers' record for consecutive games without committing an error at 1B (90, 5/26-9/25/15)... Also owns the TEX single-season fielding % record at 1B (min. 100 G with TEX), having made only 2 errors in 1,103 chances in 2016 (.998).
- Owns the 10th-highest SLG in Oakland Coliseum history (.578, 47-for-166, 15 HR, min. 100 PA)... Homered in 4 straight games at OAK from 2017-18.
- Local Did not homer in 3 straight games in any of his first 7 ML seasons with TEX (2010-16), but has done so 4 times with the Red Sox.
- Hit 4 triples in 2018, all in a span of 26 games from 5/26-6/23, after he hit 3 in his first 957 career games.
- Named an All-Star for the 1st time in his career in 2018 (elected via the player ballot)...Went 2-for-3 and played 5 innings at 1B in the 89th All-Star Game on 7/17 at Nationals Park, helping the AL earn an 8-6 win in 10 innings...Entered in the 6th inning as a defensive replacement for José Abreu...Singled off Josh Hader in the 8th inning and off Ross Stripling in the 10th.
- ♣ In his 1st season with BOS (2017), set career highs in games (149), at-bats (508), runs (73), doubles (34), and walks (57)...Did not miss time on the disabled list despite suffering a fractured left big toe on 6/13 vs. PHI.
- Set a BOS franchise record—and tied the AL record—for consecutive games with a double (7) from 4/7-13/17 (since surpassed)...Led the majors with 12 2B in April... The only other Red Sox player in the last 100 years with as many as 12 2B before 5/1 is Mike Napoli (13 in 2013).
- In the Sox' 16-3 loss to BAL on 8/25/17, started at 1B before pitching a scoreless 9th inning (2 H, 1 SO)... Became the 1st Red Sox position player to record a strikeout since Jonathan Van Every (5/8/10 vs. NYY).
- Named AL Player of the Week for 7/25-31/16.
- Named Rangers Player of the Month for June 2015... Each of his 5 hits from 6/27-30 was a HR...Hit 2 HR on 6/29 at BAL and 6/30 at BAL, becoming the 8th player in TEX history to record multiple HR in consecutive games.
- On 5/6/14 at COL, became the 6th position player in TEX history to pitch in a game, working a perfect 8th inning... Also had a pinch-hit single, becoming the 1st position player to record a pinch hit and then pitch in the same game since SF's Greg Litton on 7/4/91 vs. HOU (source: Elias).
- Lied an AL record for 1B by participating in 6 double plays on 4/15/11 at NYY.
- Made his ML debut on 7/29/10 vs. OAK and went 2-for-4, singling off Vin Mazzaro in his 1st PA...From the time of his recall through the end of the season, led TEX in HR (tied, 9) and BB (25)...Hit safely in his first 5 games.
- Hit his 1st HR on 8/13/10 vs. BOS off Josh Beckett.

# **Additional Postseason Highlights**

- Last played in 48 postseason games...13 of his 31 postseason hits have been XBH (9 2B, 4 HR).
- Last appeared in 40 postseason games at 1st base since the start of 2010, 2nd-most in the majors in that time (Yuli Gurriel, 43).
- ♣ Has played in 3 World Series, 2 with TEX (2010, '11) and 1 with BOS (2018)...Has slugged .581 (8-for-31, 2B, 3 HR) in 12 World Series games.
- ♣ Has hit more World Series HR (3) from the No. 9 spot in the batting order than any other player in MLB history (2010-G3, 2011-G5, 2018-G4).
- Lelped the Red Sox win the 2018 World Series... Appeared in 11 postseason games and started 3 of them, posting a .294/.368/.529/.898 batting line (5-for-17, 2B, HR, 3 R, 5 RBI)...Reached base in 4 of his 7 PA as a pinch hitter (2-for-5, 1 BB, 1 HBP, 1 HR, 5 RBI).
- Appeared in 9 postseason games in 2011, with TEX going 7-1 in his 8 starts.
- Large Started 13 of the Rangers' 16 postseason games in 2010 and appeared in 15...Led TEX regulars in AVG (.348) and OBP (.400)...Hit safely in 13 of his final 14 games and was the only Ranger with a hit in all 5 World Series games vs. SF.
- Hit a 3-run HR off Jonathan Sanchez in Game 3 of the 2010 World Series, becoming the 1st left-handed batter in ML history to homer off a LHP in the WS after never previously homering off a lefty in a regular season or postseason game...Was joined by Michael Conforto in 2015.

# **Minor League Career Highlights**

- ♣ In his 1st full pro season (2008), was named a Midwest League mid- and post-season All-Star...Led the league in AVG (.324), RBI (99), SLG (.536), and XBH (59)...Finished 2nd in league MVP voting to Ben Revere.
- Was the starting RF for the West Division in the 2008 Midwest League All-Star Game...Named the league's Player of the Week for 8/11-17.
- Named the Rangers' 2009 Tom Grieve Minor League Player of the Year after leading TEX minor leaguers in AVG (.331) with 16 HR and 85 RBI in 116 games between High-A Bakersfield and Double-A Frisco.
- Named the Rangers' Minor League Player of the Month for May 2009.
- Played for Surprise in the 2009 Arizona Fall League.

#### Surgery History

- Underwent arthroscopic surgery to remove the pisiform bone from his right wrist on 12/1/11...Procedure was performed by Dr. Tom Graham in Cleveland, OH.
- ♣ Placed on the 15-day DL on 6/8/14 with Os Trigonum Syndrome in his left ankle...Underwent season-ending reconstructive surgery on 6/23/14, performed by Dr. Robert Anderson in Charlotte, NC.
- Lad surgery on 4/29/15 to remove bone chips from his left elbow...Procedure was performed by Rangers Team Physycian Dr. Keith Meister.

# **Mitch Moreland, Continued**

# 2019 Highlights

- Hit .252 (75-for-298) with 19 HR, 58 RBI, and an .835 OPS in 91 games...Missed 49 team games due to a pair of stints on the injured list.
- Larned the BoSox Club's Man of the Year Award for contributions to the success of the Red Sox and for cooperation and efforts in community endeavors.
- Led the Red Sox with 15.68 AB/HR and 5.14 AB/RBI, both the best marks of his career.
- His .507 SLG and .835 OPS were the highest of his career, and his .252 AVG was his highest since 2015.
- ♦ 6 of his 19 HR either tied the game or gave the Sox a lead in the 7th inning or later (3 in the 9th inning or later).

# **2019 Season Timeline**

- Litta pinch-hit, 3-run HR with 1 out in the 9th inning on 3/29 at SEA, the Red Sox' 1st win of the season... Turned a 6-4 deficit into a 7-6 lead.
- Prior to Moreland, the last Red Sox to hit a pinch-hit, go-ahead HR in the 9th inning or later was Mike Carp on 9/11/13 at TB (10th).
- Longest by a Red Sox player in 2019.
- Hit 12 HR in the Sox' first 40 games (through 5/11)... At that time, was 1 of only 11 players with 12+ HR.
- Placed on the 10-day IL on 5/29 (retro to 5/26) with a low back strain...At the time he was placed on the IL, was leading the Red Sox in HR (13) and RBI (34).
- Reinstated from the IL on 6/7.
- Placed on the 10-day IL on 6/8 with a right quad strain...Appeared in 4 rehab games with Triple-A Pawtucket and was reinstated from the IL on 7/23.
- Lin his final 35 games (beginning 8/9), hit .297 with an .892 OPS (35-for-118, 7 2B, 1 3B, 6 HR).
- Litt 4 HR in a 5-game span from 9/20-25...On 9/20 at TB, gave the Sox a 2-0 lead with a 2-run HR in the 7th inning, then tied the game at 4-4 in the 9th with another 2-run HR.
- On 9/21 at TB, broke a 3-3 tie with a solo HR in the 11th inning of an eventual 5-4 loss.

#### **Personal**

- 🥾 Full name is Mitchell Austin Moreland.
- Signed by Art Gardner (Rangers).
- ♣ Played 3 seasons (2005-07) at Mississippi State, where he hit .332 (144-for-434) with 91 RBI in 129 games....Also went 5-0 with 2 saves, a 3.31 ERA (12 ER/32.2 IP), and 45 SO in 25 pitching appearances.
- Graduated in 2004 from Amory (MS) High School, where he went 25-2 in 3 varsity seasons...Posted a 0.53 ERA and averaged 18.3 SO/9.0 IP as a senior (55.0 IP, 112 SO).

# In the Community

- Earned the BoSox Club's 2019 Man of the Year Award for contributions to the success of the Red Sox and for cooperation and efforts in community endeavors.
- Last made several trips to Boston Children's Hospital, including with his wife, Susannah, for their "Christmas in July" event in 2018 and 2019.
- Befriended a young cancer patient, PJ, during his time with the Rangers, and has kept in touch while in Boston... Met PJ for the first time in May 2018 at Globe Life Park.
- Signed autographs and posed for pictures with fans at Red Sox Winter Weekend in January 2017 and '19, also taking part in a kids press conference.
- ♦ Visited patients at Walter Reed Medical Center in Washington, DC, in May 2019.
- Volunteered at the Greater Boston Food Bank on 9/5/19.
- Participated in the Red Sox' annual Day of Service during spring training in 2019.
- Has participated in Red Sox Destinations events and Red Sox Kids Camps.
- Participated in the 2015-16 Rangers winter caravan and fan fest.
- Lipid the annual Rangers Baseball Tomorrow Fund Equipment Drive, which partners with the Texas Rangers Baseball Foundation to request much needed equipment for the Jr. RBI and RBI programs in Arlington and Dallas.
- In 2013, personally asked teammates to make a donation to the drive, with the funds being used to build a playground in West, TX, as the city continued its recovery from the April 2013 industrial plant explosion.

### **Mitch Moreland's Career Record**

	o. c.a		u			-														
YEAR	CLUB	AVG	G	AB	R	Н	2B	3B	HR	RBI	SH	SF	HB	BB	SO	SB	CS	OBP	SLG	OPS
2007	Spokane	.259	27	108	10	28	7	1	2	15	1	1	0	8	25	1	0	.308	.398	.706
2008	Clinton	.324	122	466	64	151	37	4	18	99	0	5	2	60	67	2	4	.400	.536	.936
2009	Bakersfield	.341	43	170	34	58	19	0	8	26	0	2	4	21	26	1	0	.421	.594	1.015
	Frisco	.326	73	301	51	98	19	3	8	59	0	2	1	23	42	1	1	.373	.488	.861
2010	Oklahoma City	.289	95	353	52	102	29	2	12	65	2	7	3	47	63	2	1	.371	.484	.855
	TEXAS	.255	47	145	20	37	4	0	9	25	0	2	1	25	36	3	1	.364	.469	.833
2011	TEXAS	.259	134	464	60	120	22	1	16	51	2	3	4	39	92	2	2	.320	.414	.734
2012	TEXAS	.275	114	327	41	90	18	0	15	50	2	4	1	23	71	1	1	.321	.468	.789
	Round Rock	.167	2	6	0	1	0	0	0	0	0	0	0	0	2	0	0	.167	.167	.334
	Frisco	.308	3	13	4	4	2	0	0	1	0	0	1	0	2	0	0	.357	.462	.819
2013	TEXAS	.232	147	462	60	107	24	1	23	60	0	8	3	45	117	0	0	.299	.437	.736
	Frisco	.500	3	12	3	6	3	0	1	3	0	0	0	0	1	0	0	.500	1.000	1.500
2014	TEXAS	.246	52	167	18	41	9	1	2	23	2	2	1	12	43	0	0	.297	.347	.644
2015	TEXAS	.278	132	471	51	131	27	0	23	85	0	5	7	32	112	1	0	.330	.482	.812
	Round Rock	.000	4	11	2	0	0	0	0	0	0	0	0	6	1	0	0	.353	.000	.353
2016	TEXAS	.233	147	460	49	107	21	0	22	60	0	0	8	35	118	1	0	.298	.422	.720
2017	BOSTON	.246	149	508	73	125	34	0	22	79	0	5	6	57	120	0	1	.326	.443	.769
2018	BOSTON	.245	124	404	57	99	23	4	15	68	0	5	0	50	102	2	0	.325	.433	.758
2019	BOSTON	.252	91	298	48	75	17	1	19	58	0	2	1	34	74	1	0	.328	.507	.835
	Pawtucket	.000	4	13	0	0	0	0	0	0	0	0	0	1	4	0	0	.071	.000	.071
Major	League Totals	.251	1137	3706	477	932	199	8	166	559	6	36	32	352	885	11	5	.319	.444	.763
	League Totals	.308	376	1453	220	448	116	10	49	268	3	17	11	166	233	7	6	.379	.503	.883
Red So	ox Totals	.247	364	1210	178	299	74	5	56	205	0	12	7	141	296	3	1	.326	.455	.782

# **Mitch Moreland, Continued**

- 2007 Signed by the Texas Rangers as a 17th-round selection in the June Draft
- 2012 On disabled list with a left hamstring strain, 6/20-7/29
- 2013 On disabled list with a right hamstring strain, 6/6-20
- 2014 On disabled list with Os Trigonum Syndrome in his left ankle, 6/8 through remainder of season
- 2015 On disabled list recovering from left elbow surgery, 4/28-5/12
- 2016 Signed by the Boston Red Sox as a free agent, 12/8
- 2017 Signed by the Boston Red Sox as a free agent, 12/18
- 2019 On injured list with a low back strain, 5/26-6/6
- On injured list with a right quad strain, 6/8-7/22 2020 Signed by the Boston Red Sox as a free agent, 1/28

### **Postseason Record**

		<b>AVG</b> .244	<b>G</b> 48	<b>AB</b> 127	<b>R</b> 15	<b>H</b> 31	<b>2B</b>	<b>3B</b>	HR 4	<b>RBI</b> 18	SH 1	<b>SF</b> 0	<b>HB</b> 2	<b>BB</b> 12	<b>SO</b>	<b>SB</b> 0	<b>CS</b> 0	<b>OBP</b> .319	<b>SLG</b> .409	<b>OPS</b> .729
187°1 -	l Garril Danas	_	10	127	13	٥,	,	Ū	•	10	•	Ů	-		30	·	Ů	.515	. 103	., 23
	Card Reco																			
YEAR	CLUB	AVG	<b>G</b> 1	AB	R	H	2B	3B	HR	RBI	SH	SF	HB	BB	<b>SO</b>	SB	CS	OBP	SLG	OPS
2012	TEX vs. BAL	.000	ı	1	0	0	0	0	0	0	0	0	0	0	- 1	0	0	.000	.000	.000
<b>Divis</b>	sion Series	Reco	ord																	
YEAR	CLUB	AVG	G	AB	R	Н	2B	3B	HR	RBI	SH	SF	HB	BB	SO	SB	CS	OBP	SLG	OPS
2010	TEX vs. TB	.200	4	14	1	3	3	0	0	1	0	0	0	0	3	0	0	.200	.400	.600
2011	TEX vs. TB	.100	3	10	1	1	0	0	1	2	0	0	1	1	1	0	0	.250	.400	.650
2015	TEX vs. TOR	.000	5	13	0	0	0	0	0	1	0	0	0	2	3	0	0	.133	.000	.133
2016	TEX vs. TOR	.250	3	8	1	2	2	0	0	2	0	0	0	1	1	0	0	.333	.500	.833
2017	BOS vs. HOU	.385	4	13	4	5	2	0	0	0	0	0	0	2	2	0	0	.467	.538	1.005
2018	BOS vs. NYY	.333	2	3	1	1	0	0	0	0	0	0	0	0	1	0	0	.333	.333	.667
Divisio	on Series Totals	.194	21	62	8	12	7	0	1	6	0	0	1	6	11	0	0	.275	.355	.630
Leag	gue Champ	ionsł	nip S	eries	Re	cord	ı													
YEAR	CLUB	AVG	Ğ	AB	R	Н	2B	3B	HR	RBI	SH	SF	НВ	BB	SO	SB	CS	OBP	SLG	OPS
2010	TEX vs. NYY	.389	6	18	3	7	0	0	0	3	1	0	0	2	2	0	0	.450	.389	.839
2011	TEX vs. DET	.111	3	9	0	1	0	0	0	0	0	0	0	1	5	0	0	.200	.111	.311
2018	BOS vs. HOU	.500	5	6	1	3	1	0	0	2	0	0	1	1	1	0	0	.625	.667	1.292
LCS To	otals	.333	14	33	4	11	1	0	0	5	1	0	1	4	8	0	0	.421	.364	.785
Wor	ld Series R	ecord	k																	
YEAR	CLUB	AVG	G	AB	R	Н	2B	3B	HR	RBI	SH	SF	HB	BB	SO	SB	CS	OBP	SLG	OPS
2010	TEX vs. SF	.462	5	13	1	6	1	0	1	3	0	0	0	2	4	0	0	.533	.769	1.303
2011	TEX vs. STL	.100	3	10	1	1	0	0	1	1	0	0	0	0	2	0	0	.100	.400	.500
2018	BOS vs. LAD	.125	4	8	1	1	0	0	1	3	0	0	0	0	4	0	0	.125	.500	.625
World	Series Totals	.258	12	31	3	8	1	0	3	7	0	0	0	2	10	0	0	.303	.581	.884
All-S	Star Game	Reco	rd																	
YEAR	CLUB	AVG	G	AB	R	Н	2B	3B	HR	RBI	SH	SF	НВ	BB	SO	SB	CS	OBP	SLG	OPS
2018	AL at WSH	.667	1	3	0	2	0	0	0	0	0	0	0	0	1	0	0	.667	.667	1.333
Care	er Fielding	Rec	ord																	
POS	PCT. G	GS	PO			E	TC	DP												
1B	.996 1000	890	7158	549	3	32 7	739	743												

#### **Home Run Notes**

.960

OF

MULTI-HOME RUN GAMES (12); 2-HOME RUN GAMES (12): 9/26/10 at OAK; 10/1/10 vs. LAA; 8/19/11 at CWS; 5/17/12 vs. OAK; 5/14/13 at OAK; 6/29/15 at BAL; 6/30/15 at BAL; 7/11/15 vs. SD; 6/10/16 at SEA; 7/28/16 vs. KC; 8/24/17 at CLE; 9/20/19 at TB; LEADOFF HOME RUNS (0); GRAND SLAMS (3): 8/22/12 vs. BAL off Tommy Hunter; 8/27/16 vs. CLE off Carlos Carrasco; 4/20/18 at OAK off Emilio Pagan; PINCH-HIT HOME RUNS (4): 6/9/12 at SF off Ryan Vogelsong; 8/23/13 at CWS off Dylan Axelrod; 8/30/17 at TOR off Tom Koehler; 3/29/19 at SEA off Hunter Strickland; EXTRA-INNING HOME RUNS (5): 6/21/11 vs. HOU off Enerio Del Rosario (11th); 5/14/13 at OAK off Chris Resop (10th); 8/4/17 vs. CWS off Aaron Bummer (11th); 8/7/18 at TOR off Ken Giles (10th); 9/21/19 at TB off Diego Castillo (11th); GAME-ENDING HOME RUNS (3): 6/21/11 vs. HOU off Enerio Del Rosario; 7/30/16 vs. KC off Brooks Pounders; 8/4/17 vs. CWS off Aaron Bummer; INSIDE-THE-PARK HOME RUNS (0)

0

3 75

# **Career Single-Game Highs**

47

34


72

0

HITS: 4, 2x, last 9/25/19 at TEX; **DOUBLES**: 2, 12x, last 5/20/19 at TOR; **HOME RUNS**: 2, 12x, last 9/20/19 at TB; **RBI**: 5, 3x, last 8/22/12 vs. BAL; **RUNS**: 3, 9x, last 5/20/19 at TOR; **WALKS**: 3, 5x, last 9/3/18 at ATL; **STRIKEOUTS**: 4, 2x, last 6/18/17 at HOU; **STOLEN BASES**: 1, 11x, last 5/5/19 at CWS; **HITTING STREAK**: 11, 2x, last 6/4-16/15; **EJECTIONS (1)**: 9/19/16 vs. LAA (HP, Kerwin Danley)

### **Major League Firsts**

GAME: 7/29/10 vs. OAK (started at 1B); HIT: 7/29/10 vs. OAK off Vin Mazzaro (single, 2nd inning); HOME RUN: 8/13/10 vs. BOS off Josh Beckett (2-run, 4th inning); GAME-ENDING RBI: 6/21/11 vs. HOU off Enerio Del Rosario (HR, 11th inning)



# **AUSTIN NOLA**

#23 CATCHER

AGE: 30 BORN: 12-28-89 in Baton Rouge, LA

**BATS:** Right **THROWS:** Right **HEIGHT:** 6-0 **WEIGHT:** 197 **ML SERVICE:** 0 years, 106 days **OPTIONS REMAINING:** 2

**CONTRACT STATUS:** Signed through 2020

ACQUIRED: Signed as a free agent on Nov. 8, 2018.

#### 2019:

• The Totals – Hit .269 (64x238) with 37 runs, 12 doubles, 1 triple, 10 home runs, 31 RBI, 4 HBP, 23 walks, a .342 on-base percentage and a .454 slugging percentage (.796 OPS) in 79 games with the Mariners.

# **NOLA'S CAREER HIGHS**

MOST HITS: 4-9/15/19 vs. CWS MOST HOME RUNS: 2-9/5/19 at HOU MOST RBI: 5-9/5/19 at HOU MOST STOLEN BASES: 1-9/10/19 vs. CIN LONGEST HITTING STREAK: 7-8/13-20/19 CAREER GRAND SLAMS: None

- Glove Story Posted a .998 fielding percentage (500 TC, 1 E) over 87 appearances at six different positions...appeared defensively at first base (59 G, 44 GS), second base (15 G, 13 GS), catcher (7 G, 4 GS), third base (4 G, 1 GS), left field (1 G) and right field (1 GS).
- Making the Most of It 1 of 3 Mariners rookies to record at least 10 doubles and 10 home runs in fewer than 250 at-bats...joins Jay Buhner (1988, 192 AB, 13 2B, 10 HR) and José Cruz Jr. (1997, 183 AB, 12 2B, 12 HR).
- Run Producer Had 5 multi-RBI games, including a career-high 5 RBI on September 5 at Houston, and a trio of 3-RBI games.
- Old-Timer Made his Major League debut at the age of 29 years, 170 days, becoming the 10th-oldest position player to make his big league debut with the Mariners...Dae-Ho Lee is the oldest (33 years, 288 days, 4/4/16 at TEX).
- Debut Made his Major League debut on June 16 at Oakland...recorded his first Major League hit – a single – off Tanner Anderson in the top of the 3rd.
- Road Warrior Hit 9 of his 10 home runs on the road...posted a .284/.339/.578 slash line (.916 OPS) on the road...marked the best road OPS by a Mariners rookie in club history (min. 100 PA on the road).
- En Fuego Hit safely in 7 straight games, August 13-20, batting .414 (12x29).
- Back-to-Back Homered and had 2 hits in 3 straight games, August 17-19.
- Playing the Hits Had a career-high 4 hits on Sept. 15 vs. Chicago-AL...his 4th hit ignited a game-winning rally in the bottom of the 9th...was 4-for-5 with 1 run, 2 RBI and 1 walk.
- Homer Happy Hit his first Major League home run off Wade Miley on June 28 at Houston.
- It's a Brother Thing Hit 10 home runs...his brother, Aaron, was 12-7 in 34 starts with Philadelphia...Austin and Aaron became the first set of brothers to record 10 home runs and 10 wins in a season since George Brett-KC (22 HR) and Ken Brett-CWS/CAL (13 W) in 1977.
- Rainiers Report Selected from Triple-A Tacoma on June 16...in 55 games with Tacoma, hit .327 (64x196) with 36 runs, 15 doubles, 1 triple, 7 home runs, 37 RBI, 29 walks and a .935 OPS (.415 OBP / .520 SLG)...hit safely in 39 games, including 19 multi-hit games.
- PERSONAL: Austin Kyle Nola...resides in Scottsdale, AZ...graduated from LSU, where he played 4 seasons (2009-12)...2nd-Team All-SEC and SEC Tournament Most Valuable Player in 2010... two-time SEC Community Service honoree and two-time SEC Academic Honor Roll...received Wally Pontiff Award as LSU's top scholar-athlete in 2012...was teammates at LSU with his younger brother, Aaron, as a senior in 2012...Aaron is currently a pitcher with the Philadelphia Phillies...attended Catholic (LA) High School...2008 Gatorade State Player of the Year.
- CAREER: Made his Major League debut with the Mariners on June 16, 2019 at Oakland... debuted at the age of 29 years, 170 days, becoming the 10th-oldest position player to make his big league debut with the Mariners...drafted by the Rockies in the 48th round of the 2008 MLB Draft out of Catholic (LA) High School, but did not sign...selected by the Blue Jays in the 31st round of the 2011 Draft after his junior season at LSU, but did not sign...drafted and signed by the Marlins in the 5th round of the 2012 Draft...spent his first 7 pro seasons in the Marlins organization before signing with Seattle.

# **NOLA** (continued)

- **2012:** Made pro debut with Short-Season-A Jamestown...hit safely in 4 of his last 5 games with Jamestown before being promoted to Single-A Greensboro on July 4...in his first 12 games with Greensboro, hit .348 (16x46) with 5 doubles, 1 home run and 7 RBI, including his first professional home run and a pair of 3-hit games.
- **2013:** Spent the year with Single-A Jupiter, appearing in 124 games...hit .440 (11x25) over a season-high 6-game hitting streak, June 4-10.
- **2014:** Tied for Southern League lead in walks (77), while ranking 2nd in games (134) and 3rd in at-bats (499)...helped Double-A Jacksonville to the Southern League championship by going 3-for-9 with 5 runs, 2 RBI and 6 walks in the 3-game championship series...hit .413 (31x75) over a career-long 17-game hitting streak, June 15-July 5; his 17-game hitting streak was tied for 3rd-longest in the Southern League in 2014.
- **2015:** Split the year between Double-A Jacksonville (69 G) and Triple-A New Orleans (61 G)...promoted to New Orleans on June 27...hit .330 (33x100) in 27 games in July.
- 2016: Hit a then-career-best 6 homers in 113 games with Triple-A New Orleans...ended the season on a 7-game hitting streak (.435/10x23)...appeared defensively at second base (56 G), shortstop (32 G) and third base (22 G)...following the season, played 8 games for Mesa in the Arizona Fall League, where he began converting from an infielder to a catcher...received the Arizona Fall League Dernell Stenson Sportsmanship Award, honoring the player who best exemplified unselfishness, hard work and leadership.
- 2017: In first season as a catcher, split time between Double-A Jacksonville (54 G) and Triple-A New Orleans (29 G)...was Jacksonville's primary catcher to start the season...hit .315 (17x54) in 17 games with Jacksonville in June...promoted to New Orleans on June 30 and spent the rest of the season in Triple-A.
- 2018: In 69 games with Triple-A New Orleans, hit .279 (63x226) with 26 runs, 16 doubles, 2 home runs and 32 RBI...hit .367 (18x49) vs. left-handed pitchers.

**POSTSEASON EXPERIENCE:** None.

AWARDS: Arizona Fall League Dernell Stenson Sportsmanship Award: 2016.

					NC	LA	's P	LA	ΥI	NG	RE	EC	OR	D						
YEAR	CLUB	AVG	G	AB	R	Н	TB	2B	3B	HR	RBI	SH	SF	НВ	ВВ	S0	SB	CS	SLG	OBP
2012	Jamestown	.189	15	53	2	10	10	0	0	0	2	1	1	0	7	3	0	1	.189	.279
	Greensboro	.217	50	175	20	38	51	10	0	1	16	4	1	1	24	26	5	2	.291	.313
2013	Jupiter	.232	124	413	39	96	127	22	3	1	40	12	2	8	54	92	6	3	.308	.331
2014	Jacksonville	.259	134	499	68	129	163	21	5	1	53	2	5	12	77	94	8	5	.327	.368
2015	Jacksonville	.211	69	256	26	54	72	13	1	1	26	2	8	3	27	50	0	0	.281	.286
	New Orleans	.280	61	207	18	58	71	11	1	0	18	4	2	3	22	40	0	1	.343	.355
2016	New Orleans	.261	113	372	34	97	140	23	1	6	44	8	1	2	24	56	4	1	.376	.308
2017	Jacksonville	.250	54	168	21	42	55	7	0	2	25	1	1	2	25	26	3	2	.327	.352
	New Orleans	.202	29	89	7	18	25	4	0	1	6	4	1	1	10	16	0	0	.281	.287
2018	New Orleans	.279	69	226	26	63	85	16	0	2	32	0	2	7	27	43	2	0	.376	.370
2019	Tacoma	.327	55	196	36	64	102	15	1	7	37	0	2	2	29	40	4	1	.520	.415
	SEATTLE	.269	79	238	37	64	108	12	1	10	31	1	1	4	23	63	1	0	.454	.342
Minor	Lg Totals	.252	773	2654	297	669	901	142	12	22	299	38	26	41	326	486	32	16	.339	.340
ML To	tals	.269	79	238	37	64	108	12	1	10	31	1	1	4	23	63	1	0	.454	.342

# **NOLA'S CAREER TRANSACTIONS**

- Selected by Colorado in the 48th round of the 2008 MLB First-Year Player Draft...did not sign.
- Selected by Toronto in the 31st round of the 2011 MLB First-Year Player Draft...did not sign.
- Selected by Miami in the 5th round of the 2012 MLB First-Year Player Draft...signed by Marlins scout Mark Willoughby.
- Signed by Seattle as a free agent on Nov. 8, 2018.

# **MARINERS FIRSTS...**

**GAME:** 4/6/77 vs. California, 7-0 loss **BATTER:** Dave Collins, 4/6/77

HIT: Jose Baez, 4/6/77 RUN: Dave Collins, 4/8/77

WIN: 7-6 vs. California, 4/8/77, Kingdome WINNING PITCHER: Bill Laxton, 4/8/77

**SAVE:** John Montague, 4/8/77

RBI: Dan Meyer, 4/8/77

**GAME-WINNING HIT:** Larry Milbourne, 4/8/77 **HOME RUN:** Juan Bernhardt, 4/10/77, off

Frank Tanana (Cal.), Kingdome .500 MONTH: August, 1978, 13-13 WINNING SEASON: 1991, 83-79 DIVISION CHAMPIONSHIP: 1995, 79-66





# TREVOR ROSENTHAL

#40 W RIGHT-HANDED PITCHER

RIGHT RIGHT WEIGHT WEIGHT 220

BORN: MAY 29, 1990 | LEE'S SUMMIT, MO. | OD AGE: 29

<u>SIGNED: MINOR LEAGUE FREE AGENT, DEC. 10, 2019 | MLB SERVICE: 6 YEARS, 1 DAY</u>

# **2019 SEASON**

- Spent time with three different organizations, opening the year with Washington, before signing minor league contracts with Detroit (June 29) and the New York Yankees (Aug. 18).
- Made a combined 22 Major League appearances between Washington and Detroit.
- Placed on the 10-day Injured List (viral infection) on April 26...reinstated on June 8 after a 10-game rehab assignment

with Harrisburg (AAA)...released on June 23.

- Signed by the Tigers on June 29 and made six appearances with Toledo (AAA), before being recalled on July 15... designated for assignment on Aug. 8.
- Signed by the Yankees on Aug. 18, but made just one appearance with Scranton/Wilkes-Barre, allowing four runs in 0.1-inning to Buffalo.

### **HONORS AND AWARDS**

- 🐸 2015 MLB All-Star
- 🐸 2013 Baseball America MLB All-Rookie Team
- First MLB save: Sept. 23, 2013 vs. Washington
- First MLB win: June 9, 2013 at Cincinnati
- 🐸 2012 Texas League midseason/postseason All-Star
- 🐸 2011 Midwest League midseason All-Star

# CAREER HIGHLIGHTS

- Signed by the Royals as a minor league free agent, Dec. 10, 2019.
- **2018:** Missed the entire season while recovering from right
- 2017: In his final year with St. Louis, went 3-4 with a 3.40 ERA (18 ER in 47.2 IP), converting 11-of-13 (84.6%) of save opportunities.
- Among Major League relievers, his 14.35 K/9 (76 K) ranked fifth (min. 45.0 IP), trailing Craig Kimbrel (16.43), Dellin Betances (15.08), Corey Knebel (14.92) and Kenley Jansen (14.36).
- Had two stints on the Injured List, March 30-April 10 (strained right lat) and Aug. 17-Nov. 6 (right posterior elbow irritation)...underwent Tommy John ligament-replacement surgery on Aug. 30.
- 2016: Converted 14-of-18 save opportunities with St. Louis, going 2-4 with a 4.46 ERA (20 ER in 40.1 IP)...his 14 saves ranked second on the team to Seung Hwan Oh (19).
- Missed 46 games, spending July 26-Sept. 15 on the Injured List (right rotator cuff inflammation).
- Recorded his 100th save on April 20 vs. the Cubs, striking out the side in the ninth...at 25 years, 326 days, became the youngest Cardinals pitcher and eighth-youngest Major League hurler to reach 100 career saves.
- Ranked third among National League relievers with a 12.5 K/9 ratio (56 K in 40.1 IP), min. 40 IP.
- Recorded his ninth career save of four outs or more on April 10 vs. Atlanta, recording all four outs via strikeout.
- 2015: Set the Cardinals' single-season saves record with 48... ranked second in both the Majors and the National League.
- Became the first St. Louis pitcher to post consecutive 45-save seasons and just the seventh pitcher in MLB history to do so, joining: Eric Gagne (2002-04), John Smoltz (2002-03), Francisco Rodriguez (2005-06), Jim Johnson (2012-13), Greg Holland (2013-14) and Craig Kimbrel (2013-14).
- " Selected to his first All-Star Game, but did not pitch in the

- AL's 6-3 triumph in Cincinnati.
- Ranked fourth in the NL with a 94.1 save percentage (48-for-51) and eighth among NL relievers in strikeouts (83) and ERA (2.10).
- Posted a streak of 23.2 scoreless innings (May 5-July 2), the longest by a Cardinals' pitcher and seventh-longest in the Majors in 2015.
- Retired all three batters he faced via strikeout in 1.0-inning appearances on four occasions, tops in MLB in 2015.
- 2014: Ranked second in the National League and fourth in the Majors with 45 saves...became just the fourth pitcher in franchise history to record 45+ saves, joining: Jason Isringhausin (2004), Lee Smith (1991) and Bruce Sutter (1984).
- Fanned 87 batters, which ranked sixth among NL relievers, while his 11.13 K/9 ratio (70.1 IP) ranked second in the Senior Circuit, behind only Jake Diekman (12.68), min. 70.0 innings.
- Held opposing batters to a .127 average (14-for-110) when ahead in the count (.271 behind).
- Worked more than 1.0 inning in four of his saves, including 1.2 innings in his May 15 save vs. the Cubs.
- Struck out all three batters he faced in 1.0-inning appearances on four occasions, including on April 25 vs. Pittsburgh to save a 1-0 win.
- 2013: Ranked third among National League relievers with 108 strikeouts, trailing only Aroldis Chapman (112) and Kenley Jansen (111) in his first full season in the big leagues...his 12.9 K/9 ratio (108 K in 75.1 IP) ranked second in the Majors (min. 70.0 IP).
- Warned to the Baseball America All-Rookie Team.
- Also tied for ninth in the NL in innings, tied for 10th in appearances (74).
- Earned his first big league victory on June 9 at Cincinnati, tossing 2.0 perfect innings and recording four strikeouts.
- Did not allow an earned run in 12 May appearances (11.1 IP), surrendering one unearned run and recording 20 strikeouts.



#### TREVOR ROSENTHAL (CONT.)

- 2012: Had three stints in the Majors, including a final recall on Aug. 29, where he remained with St. Louis the rest of the season
- Made his big league debut at Milwaukee on July 18, tossing a scoreless eighth inning with a pair of strikeouts...fanned Corey Hart and Carlos Gomez.
- Did not allow a run in 15 of his 19 appearances and held opposing batters to a .175 average (14-for-80) with three extra-base hits (.263 SLG).
- Average fastball speed was 97.4 MPH, which ranked fifth among all MLB pitchers.
- Pitched a career-high 3.0 scoreless innings of relief at Pittsburgh on Aug. 29, allowing one hit and registering three strikeouts...has matched it once in his career, also against the Pirates, on Oct. 1, 2016.
- Went a combined 8-6 with a 2.97 ERA in 20 starts between

- Springfield (AA) and Memphis (AAA)...named Cardinals' Minor League Pitcher of the Month for May, going 3-1 with a 1.65 ERA and 21 strikeouts in 27.1 innings.
- 2011: Made 22 starts with Quad Cities (A), going 7-7 with a 4.11 ERA (55 ER in 120.1 IP).
- Named a Midwest League midseason All-Star, and earned the starting nod on the mound for the West All-Stars...tossed a perfect first inning.
- Earned the win in the Midwest League Championship Game, working 6.0 innings and allowing three runs with seven strikeouts vs. Lansing on Sept. 17.
- 2010: Appeared in 10 games (6 starts) for Johnson City (Rookie)...completed a seven-game winning streak (July 16), which dated back to July 2009.
- 2009: Began his professional career with the Gulf Coast Cardinals (Rookie)...led the club with four victories.

# POSTSEASON NOTES

- 2015: Pitched 1.0 scoreless inning in both Games 1 and 4 of the NLDS vs. Chicago...entered Game 1 in the ninth in a non-save situation and allowed a hit, a walk and fanned three.
- 2014: Made four appearances in the postseason, saving all three Cardinals' wins in the NLDS vs. Los Angeles...he's one of 10 pitchers in big league history to save all three victories of a Division Series, most recently done by former Royal Wade Davis in the 2017 NLDS with the Chicago Cubs.
- His three saves ranked third in the 2014 postseason, trailing Greg Holland (7) and Santiago Casilla (4).
- 2013: Made 10 scoreless appearances during the postseason, covering 11.2 innings, and converted 4-of-5 save opportunities...fanned 18 of the 40 batters he faced (45%), setting a franchise record by a reliever, passing his 15 K's in 2012.
- Struck out the side in the ninth in both Game 2 of the NLCS vs. Los Angeles (Oct. 12) and Game 2 of the World Series at Boston (Oct. 24)...fanned nine batters over 4.2 innings in the World Series.
- Tossed 2.0 scoreless innings in Game 1 of the NLCS vs. Los Angeles, en route to a 3-2 St. Louis win in 13 innings.
- Earned the win in Game 3 of the World Series vs. Boston (Oct. 26), tossing 1.2 scoreless innings, after allowing an inherited runner to score the tying run.
- 2012: Led MLB relievers with 15 strikeouts during the postseason, which also tied for third most all-time by a rookie reliever, trailing Francisco Rodríguez (28 in 2002) and José Contreras (18 in 2008).
- Did not allow a run over his seven appearances (8.2 IP), while holding the opposition to a .071 average (2-for-28).

# MISC NOTES

- Full name is Trevor Jordan Rosenthal...resides in Des Peres, Mo., with his wife, Lindsey, and children: Chloe, Adalyn and Landry.
- Graduated from Lee's Summit West High School (MO) in 2008.
- Attended Cowley County Community College in Arkansas City, Kan.

	AREEF	<b>?</b> F	<u> 21 T</u>	C	П	N	G							<u> </u>	<u> </u>	<u> </u>	<u> </u>	<u>&gt;</u>	
YEAR	CLUB	W-L	ERA	G	GS	CG :	SHO	SV	IP	Н	R	ER	HR	нв	BB	so	WP	BK	AVG
2009	Gulf Coast Cardinals	4-1	4.88	14	0	0	0	0	24.0	25	17	13	0	4	10	26	3	1	.269
2010	Johnson City	3-0	2.25	10	6	0	0	1	32.0	23	10	8	1	2	7	30	0	1	.200
2011	Quad Cities	7-7	4.11	22	22	1	0	0	120.1	111	62	55	7	13	39	133	7	0	.247
2012	Springfield	8-6	2.78	17	17	0	0	0	94.0	67	33	29	6	2	37	83	5	1	.202
	ST. LOUIS	0-2	2.78	19	0	0	0	0	22.2	14	7	7	2	1	7	25	1	0	.175
	Memphis	0-0	4.20	3	3	0	0	0	15.0	- 11	7	7	1	2	5	21	1	0	.208
2013	ST. LOUIS	2-4	2.63	74	0	0	0	3	75.1	63	25	22	4	6	20	108	3	0	.223
2014	ST. LOUIS	2-6	3.20	72	0	0	0	45	70.1	57	25	25	2	4	42	87	1	1	.223
2015	ST. LOUIS	2-4	2.10	68	0	0	0	48	68.2	62	16	16	3	1	25	83	7	0	.238
2016	ST. LOUIS	2-4	4.46	45	0	0	0	14	40.1	48	22	20	3	3	29	56	0	0	.293
2017	ST. LOUIS	3-4	3.40	50	0	0	0	11	47.2	37	20	18	3	2	20	76	2	0	.210
2018								Γ	oid Not I	Pitch -	njured								
2019	WASHINGTON	0-1	22.74	12	0	0	0	0	6.1	8	16	16	0	3	15	5	5	0	.333
	Harrisburg@	0-1	5.79	10	0	0	0	0	9.1	9	6	6	2	3	7	11	1	0	.243
	Toledo	0-0	10.13	6	0	0	0	0	5.1	8	6	6	2	1	6	9	1	0	.333
	DETROIT	0-0	7.00	10	0	0	0	0	9.0	3	8	7	0	1	11	12	4	0	.103
	Scranton/Wilkes-Barre	0-0	108.00	1	0	0	0	0	0.1	0	4	4	0	1	3	0	1	0	.000
Minor I	League Totals	22-15	3.84	83	48	1	0	1	300.1	254	145	128	19	28	114	313	19	3	.230
	_eague Totals	11-25	3.46	350	0	0	0	121	340.1	292	139	131	17	21	169	452	23	1	.230

@ - Minor League injury rehab

CAREER BATTIN	G/FIELDI	NG											V
	Avg.	AB	H	HR	RBI	Position	Pct.	G	TC	PO	A	Е	DP
MLB Totals	.000	4	0	0	0	Pitcher	.925	350	40	14	23	3	1

#### TREVOR ROSENTHAL (CONT.)



# **CAREER TRANSACTIONS**

2009 Selected by the St. Louis Cardinals in the 21st round of the First-Year Player Draft...signed by Aaron Looper

2016 Placed on the 15-day Injured List (right rotator cuff inflammation), July 25...reinstated Sept. 15

2017 Placed on the 10-day Injured List (strained right lat), March 30...reinstated April 10

Placed on the 60-day Injured List (right posterior elbow irritation), Aug. 17...reinstated Nov. 6

Released, Nov. 6

Signed by the Washington Nationals as a Major League free agent, Nov. 9

2019 Placed on the 10-day Injured List (viral infection), April 26...reinstated June 8

Released by the Washington Nationals, June 23

Signed by the Detroit Tigers as a minor league free agent, June 29

Signed by the New York Yankees as a minor league free agent, Aug. 19

Signed by the Kansas City Royals as a minor league free agent, Dec. 10

# **ALL-STAR PITCHING**

 YEAR
 Club
 Site
 W-L
 ERA
 G
 GS
 CG
 SHO
 SV
 IP
 H
 R
 ER
 HR
 HB
 BB
 SO

 2015
 NL
 CIN
 Did Not Pitch

# **POSTSEASON PITCHING**

YEAR	SERIES	Opponent	W-L	ERA	G	GS	CG	SHO	SV	IP	Н	R	ER	HR	HB	BB	so
2012	WC	ATL					D	id Not Pit	ch								
	NLDS	WSH	0-0	0.00	3	0	0	0	0	3.1	1	0	0	0	0	0	6
	NLCS	SF	0-0	0.00	4	0	0	0	0	5.1	1	0	0	0	0	2	9
2013	NLDS	PIT	0-0	0.00	2	0	0	0	1	2.0	1	0	0	0	0	1	2
	NLCS	LAD	0-0	0.00	4	0	0	0	2	5.0	2	0	0	0	0	1	7
	WS	BOS	1-0	0.00	4	0	0	0	1	4.2	1	0	0	0	0	1	9
2014	NLDS	LAD	0-0	3.00	3	0	0	0	3	3.0	5	1	1	0	0	1	4
	NLCS	SF	0-0	13.50	1	0	0	0	0	0.2	2	1	1	0	0	2	1
2015	NLDS	CHC	0-0	0.00	2	0	0	0	0	2.0	2	0	0	0	0	3	4
Division	Series Total	s	0-0	0.87	10	0	0	0	4	10.1	9	1	1	0	0	5	16
Champio	onship Serie	s Totals	0-0	0.82	9	0	0	0	2	11.0	5	1	1	0	0	5	17
Postseas	on Totals		1-0	0.69	23	0	0	0	7	26.0	15	2	2	0	0	11	42

### SINGLE GAME BESTS

STRIKEOUTS

4 (6x) Last: July 28, 2017 vs. ARI

INNINGS PITCHED

3.0 Aug. 29, 2012 @ PIT Oct. 1, 2016 vs. PIT

2.0 (16x) Last: July 28, 2017 vs. ARI

Rk.	Name	Final Game w/ KC	Age Y/D	Opp.	W/L	Score	Notes
1.	Gaylord Perry	9/21/83	45/6	vs. CAL	L	0-3	L, 5.0 IP, 10 H, 3 R,4 K
2.	Bob Boone	9/27/90	42/312	at CAL	L	6-7	2-3, RBI
3.	Raul Ibanez	9/28/14	42/118	at CWS	W	6-4	0-1, R, 2 BB
4.	Hal McRae	7/17/87	42/7	vs. BAL	L	1-3	0-1 (PH)
5.	Gene Garber	7/1/88	40/231	vs. BOS	W	8-7	ND, 1.0 IP, 2 H, 0 R, 1 B
6.	George Brett	10/3/93	40/141	at TEX	W	4-1	1-4, 1 R
7.	Frank White	9/30/90	40/26	at CAL	W	2-1	0-2, SO
8.	Bill Buckner	10/1/89	39/291	at OAK	L	3-4	1-5, 2B, 3 RBI
9.	Lindy McDaniel	9/27/75	39/288	at TEX	L	4-5	ND, 2.1 IP, 1 H, 1 K
10.	Grant Jackson	6/28/82	39/272	vs. OAK	L	4-8	ND, 3.0 IP, 3 H, 2 R, 2 K
11.	Reggie Sanders	7/29/07	39/240	vs. TEX	W	10-0	1-3, 2 R, 1 RBI, 2 BB
12.	Hideo Nomo	4/18/08	39/231	at OAK	L	2-13	ND, 0.1 IP, 3 H, 3 R, 1 K
13.	Jamey Carroll	9/27/13	39/221	at CHW	W	6-1	1-3, 2B, R, BB
14.	Ted Abernathy	9/30/72	39/208	vs. OAK	L	5-10	ND, 0.2 IP, 0 H, 0 R
15.	Lee May	9/24/82	39/185	at OAK	W	7-4	0-2

# TAYLOR WILLIAMS

#### **RIGHT-HANDED PITCHER**

🄰 @twillyflash



FULL NAME: Taylor Grant Williams

OPENING DAY 2020 AGE: 28

BATS/THROWS: Both/Right HEIGHT/WEIGHT: 5'11"/185

BORN: 7/21/91 in Vancouver, WA

RESIDES: Phoenix, AZ

MAJOR LEAGUE SERVICE: 1 year, 78 days

HOW ACQUIRED: Selected in the fourth round of the 2013

First-Year Player Draft

CONTRACT STATUS: Signed through the 2020 season

#### PERSONAL/MISCELLANEOUS

- · Is married.....wife's name is Ariana
- Graduated from Camas (WA) High School, where he also played tennis
- · Began his collegiate career at Washington State University in 2011
- Attended Mount Hood Community College in Gresham, Oregon, where he was named 2012 Northwest Athletic Association of Community Colleges South Division Player of the Year
- Transferred to Kent State University, where he was a First Team All-Mid-American Conference selection as a junior (2013)
- · Enjoys golfing, camping and biking

#### 2019

- · Went 1-1 with a 9.82 ERA in 10 relief appearances with Milwaukee
- · Made his first career Opening Day roster
- Had five stints with the team (Opening Day-4/6, 5/2-5/4, 6/2-6/4, 7/24-7/31 and 9/2-end)
- · Retired 5 of 10 first batters faced (50.0%)
- · Allowed 3 inherited runners to score (all on 4/6 vs. Chicago-NL)
- Tossed a career-high 4.0 innings on 5/4 vs. New York-NL, allowing 1 run on 3 hits (Obb, 3k) to earn his only win of the season in the 4-3, 18-inning victory
- Went 3-3 with a 2.83 ERA and 6 saves in 46 relief appearances at Triple-A San Antonio

#### 2018

- Went 1-3 with a 4.25 ERA in 56 relief appearances with Milwaukee
- Had three stints with the team [4/8-8/3, 8/14-8/29 and 9/9-end]
- · Opponents batted .260.....had 57 strikeouts in 53.0 innings
- · Retired 38 of 56 first batters faced (67.9%)
- Stranded 9 of 12 inherited runners (75.0%)
- $\cdot$  Was on the 10-day disabled list from 8/4-8/13, retroactive to 8/3, with right elbow soreness
- $\bullet$  Earned his first Major League win on 9/25 at St. Louis
- · Appeared in 2 games at Triple-A Colorado Springs (0-0, 4.50era, 1sv)
- $\boldsymbol{\cdot}$  Was not on the NLDS or NLCS rosters

#### 2017

- Went O-2 with a 3.09 ERA in 22 games (14 starts) at Double-A Biloxi
- Held opponents to a .243 batting average with 57 strikeouts in 46.2 innings
- Was 0-2 with a 3.48 ERA as a starter (33.2ip, 13er) and 0-0 with a 2.08 ERA in relief (13ip, 3er)
- · His last 7 outings came in relief after making 14 of his first 15 appearances as a starter
- · Was recalled by Milwaukee on 9/1 and went 0-0 with a 1.93 ERA in 5 relief appearances
- Made his Major League debut on 9/6 at Cincinnati (0.2ip)

#### 2016

 $\bullet \ \text{Missed the season after undergoing "Tommy John" surgery.....} was added to the 40-man roster on 11/18$ 

#### **CAREER HIGHS**

#### LOW-HIT CG

None

#### INNINGS (START)

None

#### INNINGS (RELIEF)

4.0, 5/4/19 vs. NYM

#### WALKS

3, 4/15/18 at NYM

#### STRIKEOUTS

3, 6x, last: 5/4/19 vs. NYM

WINNING STREAK

None

#### LOSING STREAK

3 games, 5/15-7/20, 2018

#### 2015

- Entered 2015 as the eighth-best prospect in the organization according to Baseball America
- · Did not pitch.....underwent "Tommy John" surgery on his right elbow on 8/11, performed by Dr. William Raasch

#### 2014

- · Went 9-3 with a 2.72 ERA in 27 games (17 starts) between Class-A Wisconsin and Class-A Brevard County
- Held opponents to a .219 batting average with 137 strikeouts in 132.1 innings
- · Was a Midwest League All-Star
- · Was named Brewers Minor League Co-Pitcher of the Month for June after going 4-0 with a 1.57 ERA and 1 save in 5 games/3 starts (23ip, 4er)

#### 2013

· Went 3-1 with a 4.25 ERA in 12 games (6 starts) during his first professional season at Rookie Helena

**CAREER TRANSACTIONS** (1 OPTION REMAINING)

2013 • Selected by Milwaukee in the fourth round of the First-Year Player Draft.....signed by Mike Farrell

2018 • On the 10-day disabled list from 8/4-8/13 with right elbow soreness

PLAY	ING CAREER																	
Year	Club	W-L	ERA	G	GS	CG	SHO	SV	IP	Н	R	ER	HR	НВ	BB	SO	WP	BK
2013	Helena-R	3-1	4.25	12	6	0	0	0	42.1	42	22	20	5	2	17	42	9	0
2014	Wisconsin-A	8-1	2.36	22	12	1	0	4	107.0	78	34	28	4	6	23	112	8	1
	Brevard County-A	1-2	4.26	5	5	1	0	0	25.1	29	14	12	4	1	5	25	2	0
2015						[]	njured	l - Did	Not Pitch	1)								
2016						[]	njured	l - Did	Not Pitch	1]								
2017	Biloxi-AA	0-2	3.09	22	14	0	0	0	46.2	42	22	16	2	1	21	57	7	0
	MILWAUKEE	0-0	1.93	5	0	0	0	0	4.2	4	1	1	0	0	2	4	0	0
2018	Col. Springs-AAA	0-0	4.50	2	0	0	0	1	2.0	2	1	1	0	0	1	2	0	0
	MILWAUKEE	1-3	4.25	56	0	0	0	0	53.0	53	28	25	6	1	25	57	4	0
2019	MILWAUKEE	1-1	9.82	10	0	0	0	0	14.2	22	17	16	1	2	7	15	1	0
	San Antonio-AAA	3-3	2.83	46	0	0	0	6	54.0	40	24	17	8	4	21	57	2	0
Major	League Totals	2-4	5.23	71	0	0	0	0	72.1	79	46	42	7	3	34	76	5	0
Minor	League Totals	15-9	3.05	109	37	2	0	11	277.1	233	117	94	23	14	88	295	28	1

CAREER BATTING																		
Year Club	AVG	AB	R	Н	2B	3B	HR	RBI	SH	SF	HP	ВВ	SO	SB	CS	OBP	SLG	Е
2019 MILWAUKEE	.000	1	0	0	0	0	0	0	0	0	0	0	1	0	0	.000	.000	0
Totals	.200	5	0	1	0	0	0	0	0	0	0	0	4	0	0	.200	.200	0

CAREER FIE	LDING							
Position	PCT	G	GS	PO	Α	E	TC	DP
Ditchor	1.000	71	Π	В	8	Π	16	1

