RED SOX



NOTES

9-TIME WORLD SERIES CHAMPIONS: 1903, 1912, 1915, 1916, 1918, 2004, 2007, 2013, 2018

HTTP://PRESSROOM.REDSOX.COM

@BOSTONREDSOXPR / @SOXNOTES

BOSTON RED SOX (51-31) at OAKLAND A'S (48-35)

Friday, July 2, 2021 • 9:40 p.m. ET/6:40 p.m. PT • Oakland Coliseum • Oakland, CA LHP Eduardo Rodriguez (6-4, 5.83) vs. RHP Frankie Montas (7-7, 4.72)

Game #83 • Road Game #39 • TV: NESN • Radio: WEEI 93.7 FM (English), WAMG 890 AM/94.9 FM & WCCM 1490 AM/103.7 FM (Spanish)

WHERE WE LEFT OFF: The Red Sox are coming off a 7-0 homestand, during which they out-scored the Yankees (3-0) and Royals (4-0) by a combined 52-21 (+31)...In yesterday's series finale, they had 17 hits in a 15-1 win over KC.

STATE OF THE SOX: The Red Sox lead MLB in wins and own sole possession of the AL's best record (51-31, .622).

- The Sox are a season-high 20 games above .500.
- The Sox have won their last 7 games, the AL's longest active win streak and the club's 2nd-longest of the season (9 G, 4/5-14).

| | ML | .B'S BEST RE | CORDS | |
|-----|---------|--------------|-------|-------|
| Rk. | Team | Record | Win % | Diff. |
| 1. | Giants | 50-30 | .625 | +95 |
| 2. | Red Sox | 51-31 | .622 | +62 |
| 3. | Dodgers | 50-31 | .617 | +110 |

HALFWAY HOME: This is the 14th time the Sox have won at least 51 of their first 82 games, having most recently done so in 2007 and 2018 (won World Series in both years).

Under the 10-team playoff format from 2012-2019, 15 of 16 teams who won 51+ of their first 82 games made the Postseason (all except the 2018 Mariners).

GIVE ME A BREAK: The Red Sox are closing out the first half by playing 19 games in 20 days (6/22-7/11)...<u>They are in a stretch of 16 consecutive days with a game (8-2 so far).</u>

The Sox will open the season's 2nd half by playing a game on 18 consecutive days (7/15-8/1), all against AL East opponents (NYY-8, TOR-7, TB-3).

MONTH BY MONTH: The Red Sox went 17-10 (.630) in April, 15-11 (.577) in May, and 18-10 (.643) in June... The only other teams to win 15+ games in each of those months were the A's, Dodgers, Giants, and Padres.

LONG DIVISION: The Red Sox lead the AL East by 3.5 games, matching their largest lead of the season.

- The Sox are 8-13 (.381) vs. AL West teams and 43-18 (.705) against all others.
- The Sox are 24-17 (.585) vs. teams that entered today with a winning record, MLB's 3rd-best mark.

HERE AND THERE: The Red Sox are an MLB-best 24-14 (.632) on the road...They have lost their last 3 series at Oakland Coliseum, going 3-8 in games from 2017-19.

The Red Sox are 27-17 at home, including 27-14 (.659) since getting swept by BAL to begin the season...Their .614 win % at home ranks 3rd in the AL.

SLUMP BUSTERS: The Red Sox' longest losing streak of the season is 3 games (3 times)...<u>They are 1 of only 2 teams without a losing streak of 4+ games (also NYM).</u>

The last 2 seasons in which BOS never lost more than 3 straight games were 2013 and 2018 (won WS both years).

LEADING OFF: Kiké Hernández has hit a leadoff HR in 3 of the Red Sox' last 5 games (Sunday, Monday, Thursday)... According to Elias, he is the only Red Sox player ever with 3 or more leadoff homers in a 5-game span.

In his last 12 games (beginning 6/19), Hernández has posted a .300/.412/.700/1.112 batting line (12-for-40, 4 HR, 4 2B, 7 BB, 2 HBP, 8 SO).

DOWN, NOT OUT: The Red Sox lead the majors with 28 come-from-behind wins this season...They are an MLB-leading 24-12 (.667) in games decided by 1 or 2 runs.

- The Sox lead the majors in runs scored with 2 outs (178)...With RISP & 2 outs, the Sox lead MLB in AVG (.285) and OPS (.881).
- The Sox lead MLB in 2-strike RBI (169), 20 more than any other team...Rafael Devers (34) and Xander Bogaerts (27) rank 1st and 2nd in MLB in 2-strike RBI.

ALL-STAR SOX: Xander Bogaerts and Rafael Devers have been named starters for the 2021 MLB All-Star Game... They would become the first Red Sox teammates ever to start the Midsummer Classic together at SS and 3B.

 All-Star Game pitchers and reserves will be announced Sunday at 5:30 p.m. ET.

LEFT SIDE...STRONG SIDE: This is Xander Bogaerts' 3rd All-Star selection (also 2016 & '19), his 2nd fan-elected start (2016)...He would become only the 3rd Red Sox player to start multiple All-Star Games at SS, joining Rico Petrocelli (1967, '69) and Joe Cronin (1935, '37-39, '41).

Devers will be making his All-Star Game debut, becoming the first Red Sox 3B to win the fan election since 2002 (Shea Hillenbrand)...He leads the majors with 69 RBI and ranks 2nd with 45 XBH.

MONSTER MASH: During their 7-game win streak, the Red Sox are batting .335 with a .981 OPS, 14 HR, and 14 doubles...They have scored 52 runs and struck out 45 times.

- The Red Sox have hit 4+ HR an MLB-best 8 times this season, including in 3 of their last 5 games.
- The Sox lead MLB with 19 three-run homers.
- The Sox are an MLB-best 46-4 (.920) when scoring 4+ runs...They are 40-3 when scoring 5+ runs, 34-1 when scoring 6+ runs, and 25-0 when scoring 7+ runs.

PITCHING IN: Since giving up 18 runs to TOR on 6/13, the Sox have posted a 3.22 ERA in 16 games (51 ER/142.2 IP)... In their last 8 games, they have a 2.13 ERA (17 ER/71.2 IP).

- Sox pitchers have issued only 3 BB in their last 4 games.
- ♣ The Sox lead the AL with 1.03 HR allowed per 9.0 IP.
- Sox starters have thrown 5.0+ innings 63 times, 3rd-most in the majors (42-21 in those games).

WHAT A RELIEF: Red Sox relievers rank 3rd in the AL and 6th in the majors in ERA (3.42)...Their 9 *active* relievers have a combined 2.84 ERA for the Sox (77 ER/244.0 IP).

- Sox relievers have allowed 0 ER in their last 16.2 IP...In their last 8 games, they own a 0.36 ERA (1 ER/25.1 IP) with only 2 XBH allowed (2 doubles).
- In their last 16 games (beginning 6/14), Sox relievers have posted a 1.95 ERA (13 ER/60.0 IP)...They have stranded their last 16 inherited runners.

'PEN PALS: The Red Sox have an MLB-high 6 pitchers with 20+ relief appearances and a <u>sub-3.00 ERA</u>...No other AL team even has 6 pitchers with 20+ games and a <u>sub-4.00 ERA</u>.

Among AL closers, Matt Barnes ranks 1st in strikeout % (45.4) and FanGraphs' WAR (1.8)...He also ranks 2nd in WHIP (0.83), opponent OPS (.479), FIP (1.67), opponent AVG (.165), and saves (18).

| ERA LEADERS, RED | SOX REL | IEVERS (MII | N. 20 GAI | MES) |
|---------------------|---------|-------------|-----------|------|
| Player | G | IP | ER | ERA |
| Garrett Whitlock | 22 | 38.0 | 6 | 1.42 |
| Hirokazu Sawamura | 30 | 31.2 | 9 | 2.56 |
| Matt Barnes | 35 | 35.0 | 10 | 2.57 |
| Adam Ottavino | 36 | 33.0 | 9 | 2.73 |
| Darwinzon Hernandez | 32 | 26.1 | 8 | 2.73 |
| Josh Taylor | 33 | 27.2 | 9 | 2.93 |

STREAKY SOX: <u>Josh Taylor has made 24 consecutive scoreless appearances (19.1 IP), MLB's longest streak of 2021...</u> Taylor's streak is the longest by a LHP in Red Sox history.

Xander Bogaerts (26 G) and J.D. Martinez (20 G) have the 2 longest active on-base streaks in MLB...Bogaerts has a .357 AVG and .982 OPS during his streak.

MOST CONSECUTIVE SCORELESS APPEARANCES, RED SOX Rk. Player G IP Dates 1. Koji Uehara 27 30.1 7/9-9/13/13 2. Daniel Bard 25 26.1 5/27-7/31/11

4/30/21-pres.

VS. THE A'S IN 2021 Overall (Home/Road).......1-2 (1-2/0-0)

| 2021 SEASON BREAKDOWN |
|---|
| AL East Standing1st (+3.5) |
| Home/Road27-17/24-14 |
| Day/Night17-13/34-18 |
| April/May/June17-10/15-11/18-10 |
| July1-0 |
| vs. AL East21-10 |
| vs. AL Central12-6 |
| vs. AL West 8-13 |
| vs. National League10-2 |
| vs. RH/LH starter34-20/17-11 |
| Leading after 6/7/8 innings 41-2/38-3/43-1 |
| Tied after 6/7/8 innings 4-3/7-2/2-4 |
| Trailing after 6/7/8 innings 5-26/3-24/3-24 |
| Red Sox score first 30-12 |
| Opponents score first 21-19 |
| Shutouts2-3 |
| Scoring less than 4 runs 5-27 |
| Scoring 4 or more runs46-4 |
| Red Sox hit HR/hit 0 HR 41-15/10-16 |
| 1-run/2-run games14-7/10-5 |
| Walk-offs3-2 |
| Extra innings (home/road)1-2/3-0 |
| Series openers/finales18-9/18-9 |
| Series W-L-T (home) 7-3-5 |
| Series W-L-T (road)8-4-0 |
| Series W-L-T (total)15-7-5 |
| Series sweeps (home/road) 5-1/4-0 |
| Come-from-behind wins28 |

| Come | -from-behind wir | ıs28 |
|--------|-----------------------------|--|
| IV | OST GAMES P | AYED WITH |
| | THE RED SOX, | ALL TIME |
| Rk. | Player | Games |
| 24. | Iris Speaker | 1,065 |
| 25. | Xander Bogae | rts1,047 |
| M | OST GAMES AT RED SOX H | |
| Rk. | Player | Games |
| 2. | | 1,004 |
| 3. | Xander Bogae | rts980 |
| M | OST STARTS AT RED SOX HI | |
| Rk. | Player | Starts |
| 2. | Rick Burleson | 987 |
| 3. | Xander Bogae | rts968 |
| N | NOST GAMES A RED SOX H | |
| Rk. | Player | Games |
| 8. | Rick Ferrell | 514 |
| 9. | Christian Vázq | uez510 |
| MO | ST PITCHING A RED SOX HI | |
| Rk. | | Games |
| 7. | | 365 |
| 8. | Matt Barnes | 360 |
| | UPCOMING MI | LESTONES |
| | | 500 SO (497) |
| | | 250 wins (243) |
| Rafae | l Devers | 100 HR (94) |
| | | 250 XBH (232) |
| | | 100 HR (98) |
| | | 500 H (488) |
| | | 500 games (499) |
| | 3 | 100 RBI (96) |
| M | IAJOR LEAGUE S | ERVICE TIME |
| Playe | er | Service |
| J.D. M | lartinez | 9 years, 129 days 9 years, 106 days |
| | | |

| | UPCOMING SCHEDULE AND PROBABLE PITCHING MATCHUPS | | | | | | | | | | | | |
|-----------|--|-----------------|----------------------------------|----------------------------------|-----------|--|--|--|--|--|--|--|--|
| DATE | OPP. | BOS TIME | RED SOX STARTER | OPPOSING STARTER | TV | | | | | | | | |
| Sat., 7/3 | at OAK | 7:15 p.m. | RHP Garrett Richards (4-5, 4.96) | LHP Cole Irvin (6-7, 3.64) | FOX | | | | | | | | |
| Sun., 7/4 | at OAK | 4:07 p.m. | RHP Nick Pivetta (6-3, 4.43) | RHP James Kaprielian (4-2, 3.06) | NESN/MLBN | | | | | | | | |
| Mon., 7/5 | at LAA | 9:38 p.m. | | | NESN/ESPN | | | | | | | | |
| Tue., 7/6 | at LAA | 9:38 p.m. | | | NESN | | | | | | | | |
| Wed., 7/7 | at LAA | 4:07 p.m. | | | NESN/MLBN | | | | | | | | |

Josh Taylor

Red Sox Game Notes

| | W-L | ERA | G | GS | IP | ER | HR | BB | SO | AVG | WHIP |
|--------|-------|------|-----|-----|-------|-----|-----|-----|-----|------|------|
| 2021 | 6-4 | 5.83 | 15 | 15 | 78.2 | 51 | 12 | 19 | 93 | .291 | 1.41 |
| CAREER | 57-35 | 4.21 | 142 | 137 | 777.2 | 364 | 100 | 266 | 800 | .251 | 1.31 |

<u>Last Start:</u> Held the Yankees scoreless through 5.0 IP on 6/27 before a 2-run HR to Aaron Judge with 0 outs in the 6th (6.0 IP, 5 H, 2 R, 8 SO)...Picked up his first win since 5/7 at BAL.

Recent Trends: Has thrown 6.0 innings in each of his last 2 starts, allowing 5 ER over 12.0 IP (3.75 ERA) with 15 SO and 1 BB...Is Rodriguez's 2nd time throwing at least 6.0 innings in consecutive starts this season, also doing so on 4/20 vs. TOR and 4/25 vs. SEA.

Rankings: Ranks 10th in the AL and 5th among MLB LHP in SO/9.0 IP (10.64; min. 70.0 IP).

Leads Red Sox starters in SO/BB (4.89) and ranks 2nd in BB/9.0 IP (2.17).

vs. OAK: Is 2-3 with a 4.57 ERA (21 ER/41.1 IP) in 7 career starts against the A's.

- Allowed 4 R over 6.0 innings with a season-high 9 SO vs. OAK on 5/12 (7 H, BB).
- Making his 4th career start at Oakland Coliseum...Has tossed 8.0+ innings in 2 of his 3 starts at the venue...Last start at OAK came on 4/4/19 (3.2 IP, 8 H, 6 R).
- Lost a no-hitter with 2 outs in the 8th inning on 9/4/16 at OAK (Marcus Semien single)...Finished with 1 hit allowed over 8.0 scoreless innings.

Expected Statistics: Among qualified AL pitchers, has the largest difference in OBA and xOBA (.059), as well as SLG and xSLG (.098) (source: Baseball Savant).

Has an xERA of 3.38...The 2.45 difference between his season ERA (5.83) and xERA is the 4th-largest in the majors.

Season & Career Highlights: Has recorded 5.0+ IP with 1 or 0 BB in 10 of his 15 starts.

- The Red Sox have won his last 5 starts and are 55-17 (.764) since the start of 2018.
- The Sox are 44-3 (.936) since the beginning of 2017 when giving him 4+ runs of support, including 9-1 when doing so this season.
- Prior to 5/23 at PHI (4.0 IP), had pitched 5.0+ innings in 36 consecutive starts dating back to 5/14/19, which was the longest active streak in MLB.

RODRIGUEZ'S 2021 GAME LOG

WHEN

| | | | WHEN | | | | | | | | |
|----------------|--------|------|------|-----|----|---|----|----|----|----|----------------|
| GAME | RESULT | DEC. | LEFT | IP | Н | R | ER | BB | SO | HR | P/S |
| 4/8 vs. BAL | W7-3 | W | 4-3 | 5.0 | 4 | 3 | 3 | 0 | 7 | 2 | 79/56 |
| 4/14 at MIN-G2 | W7-1 | W | 7-1 | 5.0 | 5 | 1 | 1 | 1 | 5 | 0 | 76/51 |
| 4/20 vs. TOR | W4-2 | W | 4-2 | 6.0 | 3 | 2 | 2 | 1 | 6 | 2 | 90/62 |
| 4/25 vs. SEA | W5-3 | W | 5-3 | 7.0 | 6 | 3 | 3 | 0 | 8 | 0 | 98/ 71 |
| 5/1 at TEX | L6-8 | ND | 5-4 | 5.0 | 8 | 4 | 4 | 1 | 5 | 1 | 67/46 |
| 5/7 at BAL | W6-2 | W | 4-1 | 5.0 | 7 | 1 | 1 | 3 | 2 | 0 | 91/61 |
| 5/12 vs. OAK | L1-4 | L | 1-4 | 6.0 | 7 | 4 | 4 | 1 | 9 | 1 | 99/63 |
| 5/18 at TOR | L0-8 | L | 0-5 | 5.0 | 11 | 5 | 5 | 1 | 6 | 0 | 87/57 |
| 5/23 at PHI | L2-6 | L | 0-4 | 4.0 | 5 | 4 | 4 | 3 | 6 | 1 | 103/61 |
| 5/31 at HOU | L2-11 | L | 0-4 | 4.2 | 7 | 6 | 6 | 2 | 4 | 1 | 97/62 |
| 6/5 at NYY | W7-3 | ND | 3-2 | 5.1 | 5 | 3 | 3 | 1 | 7 | 1 | 88/55 |
| 6/10 vs. HOU | W12-8 | ND | 4-3 | 4.2 | 6 | 6 | 6 | 3 | 5 | 1 | 106 /64 |
| 6/15 at ATL | W10-8 | ND | 5-4 | 4.0 | 6 | 4 | 4 | 1 | 8 | 0 | 80/53 |
| 6/22 at TB | W9-5 | ND | 5-5 | 6.0 | 7 | 4 | 3 | 1 | 7 | 1 | 90/57 |
| 6/27 vs. NYY | W9-2 | W | 6-2 | 6.0 | 5 | 2 | 2 | 0 | 8 | 1 | 96/62 |
| | | | | | | | | | | | |

CAREER HIGHS

IP: 8.0, 3x, last 5/21/17 at OAK
H: 11, 3x, last 5/18 at TOR
R: 9, 2x, last 6/27/16 at TB
ER: 9, 2x, last 6/27/16 at TB
BB: 7, 9/20/18 at NYY
SO: 13, 9/25/16 at TB
HR: 4, 2x, last 6/1/17 at BAL
P: 117, 3x, last 9/9/19 vs. NYY

2021 SPLITS

HOME: 3-1, 5.16 ERA, 5 G/5 GS **ROAD**: 3-3, 6.24 ERA, 10 G/10 GS **vs. LHB**: .254 AVG/.725 OPS, 2 HR **vs. RHB**: .300 AVG/.835 OPS, 10 HR

TIMES THROUGH LINEUP

1st: .296 AVG/.752 OPS 2nd: .278 AVG/.786 OPS 3rd: .308 AVG/.988 OPS

| 2021 PITCH USAGE (Source: Baseball Savant) | | | | | | | | | | | | |
|--|-------|------|------|----|----|-------|--|--|--|--|--|--|
| Pitch | Usage | AVG | SLG | HR | SO | Velo. | | | | | | |
| 4-seam fastball | 36.8% | .298 | .548 | 5 | 28 | 92.5 | | | | | | |
| Changeup | 24.4% | .283 | .402 | 2 | 15 | 86.3 | | | | | | |
| Cutter | 18.6% | .333 | .508 | 2 | 26 | 88.3 | | | | | | |
| Sinker | 11.7% | .250 | .396 | 1 | 19 | 92.7 | | | | | | |
| Slider | 8.5% | .276 | .621 | 2 | 5 | 82.3 | | | | | | |

| ATHLETICS CAREER VS. RODRIGUEZ | | | | | | | | | | | | |
|--------------------------------|------|----|----|---|----|----|----|-----|------|--|--|--|
| PLAYER | AVG. | PA | AB | Н | HR | so | ВВ | НВР | OBP | | | |
| Andrus | .444 | 11 | 9 | 4 | 0 | 1 | 1 | 0 | .455 | | | |
| Bolt | - | - | - | - | - | - | - | - | - | | | |
| Brown | - | - | - | - | - | - | - | - | - | | | |
| Chapman | .400 | 10 | 10 | 4 | 0 | 4 | 0 | 0 | .400 | | | |
| García | .000 | 2 | 2 | 0 | 0 | 2 | 0 | 0 | .000 | | | |
| Kemp | .500 | 2 | 2 | 1 | 0 | 0 | 0 | 0 | .500 | | | |
| Laureano | .000 | 6 | 5 | 0 | 0 | 2 | 1 | 0 | .167 | | | |
| Lowrie | .250 | 13 | 12 | 3 | 0 | 3 | 1 | 0 | .308 | | | |
| Moreland | .200 | 5 | 5 | 1 | 0 | 3 | 0 | 0 | .200 | | | |
| Murphy | .333 | 3 | 3 | 1 | 0 | 2 | 0 | 0 | .333 | | | |
| Olson | .200 | 7 | 5 | 1 | 1 | 2 | 0 | 2 | .429 | | | |
| Pinder | .308 | 16 | 13 | 4 | 1 | 2 | 3 | 0 | .438 | | | |
| Schwindel | - | - | - | - | - | - | - | - | - | | | |

| | 2021 STARTING PITCHERS' BREAKDOWN | | | | | | | | | | | |
|---|--|------|------|----|----|---|--|--|--|--|--|--|
| SOX *RUN 5+ IP 6+ IP STARTER GS REC. *RS/9.0 IP SUPP. STARTS STARTS | | | | | | | | | | | | |
| Eovaldi | 17 | 11-6 | 6.72 | 73 | 15 | 8 | | | | | | |
| Houck | 2 | 0-2 | 2.67 | 3 | 1 | 0 | | | | | | |
| Richards | 16 | 9-7 | 5.40 | 49 | 12 | 5 | | | | | | |
| Pivetta | 16 | 11-5 | 6.43 | 61 | 13 | 7 | | | | | | |
| Pérez | 16 | 10-6 | 5.59 | 47 | 11 | 3 | | | | | | |
| Rodriguez | 15 | 10-5 | 6.18 | 54 | 11 | 5 | | | | | | |
| | *Runs scored only while pitcher is still in the game | | | | | | | | | | | |

RED SOX STARTING PITCHERS

17 NATHAN EOVALDI RHP

2021 SEASON: 17 G/17 GS, 9-4, 3.41 ERA, 1.20 WHIP, 8.29 SO/9.0 IP **vs. ALL:** .256 (98-383) / **vs. RHB:** .282 (60-213) / **vs. LHB:** .224 (38-170)

- Leads Red Sox starters in wins (9), ERA (3.41), IP (97.2), and WHIP (1.20)
- Ranks among AL leaders in wins (T-2nd, 9), HR/9.0 IP (1st, 0.40), & FIP (2nd, 2.56).
- Tossed 7.0 innings in yesterday's 15-1 win vs. KC (5 H, 6 SO)...It's the second straight start of going 7.0+ innings (7.2 IP on 6/26 vs. NYY)...Was his 3rd scoreless start (5/29 vs. MIA, 6/14 vs. TOR).
- Has reached 5.0+ IP in 15 of his 17 starts this season, with 6.0+ IP in 8.
- Is 5-2 with a 2.27 ERA in his last 8 starts, beginning 5/22 at PHI (47.2 IP, 12 ER, 8 BB, 43 SO).
- ♦ Had a homerless streak of 55.0 IP to start 2021, the longest in MLB this year.

54 MARTÍN PÉREZ LH

2021 SEASON: 16 G/16 GS, 6-4, 4.04 ERA, 1.43 WHIP, 7.38 SO/9.0 IP **vs. ALL:** .276 (82-297) / **vs. RHB:** .278 (68-245) / **vs. LHB:** .269 (14-52)

- Allowed 2 runs over 5.1 IP in Wednesday's win vs. KC (7 H, 2 SO)...Did not issue a walk for the 4th time this season.
- Has a 1.93 ERA (3 ER/14.0 IP) over his last 3 starts after allowing 11 ER in 3.1 IP in his previous 2 starts.
- Leads the AL in called third strikes this season (39).
- Has allowed 2 ER or fewer in 10 of his last 13 starts.
- Has won 6 of his last 9 starts, tossing 5.0+ innings with 3 ER or fewer in each of the 6 wins.
- Since the start of 2016, his 772.0 IP are 9th-most in the majors among LHP.

NICK PIVETTA

2021 SEASON: 16 G/16 GS, 6-3, 4.43 ERA, 1.32 WHIP, 10.44 SO/9.0 IP **vs. ALL:** .230 (73-318) / **vs. RHB:** .233 (45-193) / **vs. LHB:** .224 (28-125)

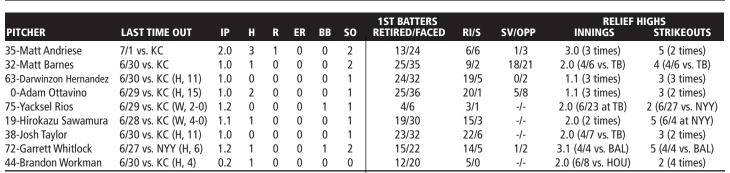
- Did not factor into Tuesday's decision vs. KC (4.1 IP, season-high 9 H, 6 R, 2 BB, 5 SO)...Allowed KC to take the lead in the 1st, 4th, and 5th innings...It's the 2nd time this month he's failed to pitch 5.0 innings (also 6/7 vs. MIA).
- Has allowed 8 HR in his last 4 starts (21.0 IP) after allowing 5 HR through his first 12 starts this season (64.1 IP).
- List winless in his last 6 starts...Allowed 3 ER or fewer in 4 of those 6.
- Leads Sox starters in opponent AVG (.230) and strikeouts, and ranks 2nd in SO/9.0 IP (10.44) and WHIP (1.26).
- Has thrown 6.0+ innings in 7 of his 16 starts this season, and 5.0+ IP in 13.
- Ranks 8th in the AL in SO/9.0 IP (10.44) and 10th in SO (99).

43 GARRETT RICHARDS RHI 2021 SEASON: 16 G/16 GS, 4-5, 4.96 ERA, 1.69 WHIP, 7.38 SO/9.0 IP

2021 SEASON: 16 G/16 GS, 4-5, 4.96 ERA, 1.69 WHIP, 7.38 S0/9.0 IP **vs. ALL:** .301 (99-329) / **vs. RHB:** .310 (58-187) / **vs. LHB:** .289 (41-142)

- Went 5.2 innings in Monday's 6-5 win vs. KC (11 H, 5 R, 3 SO)...Held the Royals scoreless over his final 3.2 IP after allowing 5 runs on 3 HR through his first 2.0 IP.
- Has allowed 4+ ER in each of his last 4 starts (9.18 ERA, 17 ER/16.2 IP) after doing so once over his previous 8 starts (2.98 ERA, 16 ER/48.1 IP).
- Prior to Monday, had pitched 5.2 combined innings over his last 2 starts after throwing 5.0+ innings in each of his previous 9 starts.
- Since the beginning of 2014, is 2nd in the AL in HR/9.0 IP (0.75) (min. 500.0 IP).





BULLPEN 2021 TOTALS: 3.42 ERA

294.2 266 133 112 140 344 | 189/275 (68%)

189/275 (68%) 125/36 26/37

35 MATT ANDRIESE RH

2021 SEASON: 24 G/O GS, 2-2, 1 SV, 3 Holds, 5.25 ERA, 1.67 WHIP, 9.25 SO/9.0 IP vs. ALL: .329 (50-152) / vs. RHB: .344 (32-96) / vs. LHB: .321 (18-56)

- Finished yesterday's win vs. KC, throwing the final 2 innings...Allowed 1 run (0 ER) on 3 hits with 0 BB & 2 SO (34 p)...Was his 1st outing since 6/23.
- Has allowed 19 ER in 23.1 IP over his last 15 appearances (7.33 ERA) after allowing just 2 ER in 12.2 IP over his first 9 games of the year (1.42 ERA).
- A Ranks 2nd in Sox pen w/ 36.0 IP...Has worked 1.0+ IP in 11 of his 24 games.

32 MATT BARNES RHP

2021 SEASON: 35 G, 3-2, 18 SV, 2.57 ERA, 0.83 WHIP, 15.17 SO/9.0 IP **vs. ALL:** .165 (20-121) / **vs. RHB:** .183 (15-82) / **vs. LHB:** .128 (7-39)

- Finished Wednesday's win vs. KC with a scoreless 9th inning (H, 2 SO, 12 p).
- 0 ER allowed in his last 6 G (5.2 IP)...Has converted each of his last 3 SVO.
- Only 29 of his 130 BF (22%) in 2021 have reached safely (20 H, 9 BB, 0 HBP).
- ♣ T-1st among ML relievers in SO (59)...Is 2nd in the AL in SV (18).
- Has struck out 45.3% of his batters faced this year (59 SO, 130 BF, 35.0 IP).
- Has 59 SO compared to 9 BB (2 IBB) this year...His SO/BB ratio of 6.56 would be the highest of his career (previous: 3.10 in 2018).
- Posting a career-best 2.31 BB/9.0 IP (9 BB/35.0 IP) this year...Entered the season with a 4.24 mark for his career.
- Has 33 SV in ML career...In 21 SV opportunities this year: 2-1, 18 SV, 2.53 ERA (6 ER/21.1 IP), 5 BB, 39 SO (.164 AVG, 12-for-73).
- 8th on the Red Sox all time appearances list (360) behind Ellis Kinder (365).

63 DARWINZON HERNANDEZ LHI

2021 SEASON: 32 G, 2-2, 0 SV, 11 Holds, 2.73 ERA, 1.59 WHIP, 11.96 SO/9.0 IP vs. ALL: .213 (20-94) / vs. RHP: .213 (13-61) / vs. LHP: .212 (7-33)

- Working on his 2nd straight night, threw a perfect 7th inning with 1 SO & got his 11th hold Wednesday vs. KC...His 5th straight scoreless app (4.0 IP).
- Since taking the loss on 5/11 vs. OAK (2 ER in 0.1 IP), is 2-0, 1.23 ERA (2 ER/14.2 IP) & .167 AVG (8-48) over his last 18 G (11 BB, 19 SO, 2 HB, 62 PA).
- Averaging 11.96 SO/9.0 IP (35 SO/26.1 IP) in 2021 (14.54 for his career).
- For his ML career, has struck out 44.9% of LHH faced (49 of 109), holding them to a .141 AVG (12-for-85) with a .188 SLG%.
- In 2021 has held LHH to a .212 AVG (7-for-33) with just 2 XBH (2 doubles).

ADAM OTTAVINO RHP

2021 SEASON: 36 G, 2-2, 5 SV, 15 Holds, 2.73 ERA, 1.30 WHIP, 10.64 SO/9.0 IP vs. ALL: .198 (24-121) / vs. RHP: .154 (12-78) / vs. LHP: .279 (12-43)

- Worked around a pair of infield singles to throw a scoreless 8th inning and protect a 1-run lead in Tuesday's win vs. KC (15th hold, 1 IP, 2 H, SO, 20 p).
- Is approaching 500 career ML appearances (has 499)...Entering play today, only 22 active pitchers have reached 500 career ML appearances.
- ♣ Has posted a 1.84 ERA (6 ER/29.1 IP) in his last 31 games (since 4/17) which has lowered his season ERA from 9.82 on 4/15 to 2.73.
- Opponents are 0-for-6 with 5 SO in 6 PA against him with the bases loaded in 2021...With RISP this season, holding opponents to .192 AVG (10-for-52).
- ♣ Has stranded 19 of his 20 inherited runners (93%).
- 4 2 BB issued over his last 9 games (9.1 IP) & only 3 BB to 46 total BF in June.
- After starting the year 6-for-11 (.545) vs. LHH, has held lefties to a .188 AVG (6-for-32) since 4/17.
- Leads AL relievers in holds (15)...T-10th among AL relievers in games (36).
- 2 of his 5 SV in 2021are 1.0-plus IP (1.1 each 6/7 vs. MIA & 6/26 vs. NYY).

75 YACKSEL RIOS RHP

2021 SEASON (SEA & BOS): 9 G/0 GS, 2-0, 4.66 ERA, 1.76 WHIP, 8.38 SO/9.0 IP **vs. ALL:** .250 (9-36) / **vs. RHB:** .320 (8-25) / **vs. LHB:** .091 (1-11)

- Picked up his 2nd win as a Red Sox Tuesday night vs. KC...Worked 1.2 scoreless IP with 1 BB and 1 SO (25 p)...Was his 3rd straight scoreless appearance (4.2 IP total, 0 hits, 14 AB, 3 BB, 5 SO).
- ♦ In 6 games with the Red Sox: 2-0, 2.70 ERA (2 ER/6.2 IP), 4 H, 6 BB, 7 SO.
- Got the win in his BOS debut 6/16 at ATL (0.1 IP, 7 p), the same day he was added to active roster...Was acquired from SEA in exchange for cash on 6/14.
- Appeared in 7 games ML spring training games with TB this year...Began 2021 at Triple-A Durham: 2-0, 2 SV, 0.66 ERA (1 ER/13.2 IP), 2 BB, 17 SO in 12 G...Traded from TB to SEA on 6/4...Worked in 3 ML games for SEA.
- For his ML career: 7-2, 6.15 ERA (54 ER/79.0 IP), 42 BB, 77 SO in 75 games between PHI (2017-18; 2019), PIT (2019-20), SEA (2021) & BOS (2021).

19 HIROKAZU SAWAMURA

RHP

2021 SEASON: 30 G, 4-0, 0 SV, 4 Holds, 2.56 ERA, 1.33 WHIP, 11.37 SO/9.0 IP vs. ALL: .212 (25-118) / vs. RHP: .214 (18-84) / vs. LHP .206 (7-34)

- Went 1.1 scoreless IP on 14 pitches with 1 hit & 1 SO and earned the win Monday night vs. KC...Has made 5 straight scoreless appearances (4.1 IP), limiting opponents to a .071 AVG (1-for-14) with 5 BB, 4 SO.
- Posting a 1.56 ERA (3 ER/17.1 IP) since 5/1, with scoreless outings in 14 of those 17 games.
- Averaging 12.95 SO/9.0 IP (35 SO/24.1 IP) w/ 12 BB over his last 23 games.
- Ranks among all ML rookie relievers this season: T-2nd in wins (4), T-4th in SO (40), 9th in games (30), and T-10th in IP (31.2).
- Posting an 1.13 ERA (2 ER/16.0 IP) in 14 games at Fenway this year.
- Of the 9 ER charged to him this year, 6 have come via HR (4 solo, 2 2-run).

38 JOSH TAYLOR LHP

2021 SEASON: 33 G, 0-0, 0 SV, 11 Holds, 2.93 ERA, 1.37 WHIP, 11.39 SO/9.0 IP vs. ALL: .245 (26-106) / vs. RHP: .271 (16-59) / vs. LHP: .213 (10-47)

- Extended his career best scoreless streak to 24 games (19.1 IP) with a perfect 8th inning Wednesday night vs. KC (1.0 IP, SO, 13 p)...24 consecutive scoreless outings is the longest streak in the majors in 2021.
- His 24 consecutive scoreless appaearances are the most in Red Sox history for a left-handed pitcher...Lefties Hideki Okajima (2007) and Tony Fossas (1992) had shared the record with 19-game streaks.
- Taylor's streak of scoreless apps is currently the 3rd longest in Red Sox history trailing Daniel Bard's 25-game streak in 2011 and Koji Uehara's club record 27 games in 2013.
- During his current scoreless streak which began on 4/30: 24 G, 19.1 IP, 7 BB, 25 SO, .138 AVG, 9-for-65, 0.83 WHIP...Stretch has lowered his season ERA from 9.72 on 4/24 to 2.93...Has also stranded 12 of his 14 inherited runners in that span.
- LHH this year are slashing .213/.229/.234 against him with 1 BB & 18 SO.
- Is 3rd in appearances (33) out of the Sox bullpen this year...Overall, no runs allowed in 28 of his 33 games this year (85%).
- Has 32 SO over his last 28 apps (23.0 IP; 12.52 SO/9.0 IP) after totaling 3 SO over his first 5 games of 2021 (4.2 IP).
- All 15 of his apps on road in 2021 are scoreless: 11.2 IP, 5 hits, 7 BB, 14 SO.

72 GARRETT WHITLOCK RHP

2021 SEASON: 22 G, 3-1, 1 SV, 6 Holds, 1.42 ERA, 1.16 WHIP, 9.47 SO/9.0 IP vs. ALL: .234 (33-141) / vs. RHP: .205 (18-88) / vs. LHP: .283 (15-53)

- Notched his 6th hold of the year with 1.2 scoreless innings in Sunday's win vs. NYY (H, BB, 2 SO, 24 p)...In his 3 games against NYY this year: 2-0, 1 hold, 0.00 ERA (5.1 IP), 1 BB, 6 SO.
- Went 3-0 with an 0.66 ERA (1 ER/13.2 IP) in 9 games in June and has allowed just 1 ER over his last 11 games overall (0.59 ERA, 15.1 IP).
- Leads Sox relievers and is 3rd among ML rookie relievers in IP this year (38.0)...Has pitched 2.0+ innings in 12 of his 22 games (3.0+ IP twice).
- Has made a ML-leading 10 scoreless appearances of at least 2.0 IP in 2021.
- 40 SO is T-4th among ML rookie relievers...Has a 3.64 SO/BB ratio (11 BB).
- Former NYY farmhand earned his 1st career ML win in his 1st career appearance against NYY on 6/5 at Yankee Stadium (1.2 IP, 2 SO, 20 p).
- Got his 1st ML SV on 5/13 vs. OAK (3.0 IP, 3 hits, 1 R, 1 BB, 2 SO, 52 p).
- Began his ML career with a 13.1-inning scoreless streak that spanned 6 appearances from 4/4-28...Was the longest scoreless IP streak by a Red Sox to begin a career since Austin Maddox in 2017 (16.1 IP).

44 BRANDON WORKMAN

2021 (CHC/BOS): 20 G, 0-2, 0 SV, 4 Holds, 4.08 ERA, 1.92 WHIP, 9.68 SO/9.0 IP vs. ALL: .292 (21-72) / vs. RHB: .326 (14-43) / vs. LHB: .241 (7-29)

- Finished the 6th inning Wednesday vs. KC (hold, 0.2 IP, H, 6 p)...Stranded 1 inherited runner left by Perez...Was his 1st appearance since 6/23 at TB.
- 8 of his 10 apps with BOS this year are scoreless...As a Red Sox has allowed 2 ER in 9.2 IP (1.86 ERA), 9 hits, 6 BB, 8 SO, .250 AVG (9-for-36).
- Made his 2021 Red Sox debut in the Sox' win on 6/3 at HOU (1 IP, solo HR, 2 SO, 18 p); was his 1st ML app since 4/27 at ATL for CHC.
- Selected to the active ML roster from Triple-A Worcester on 6/3...Marks his 2nd ML stint of 2021, but 1st with BOS.
- Began 2021 with CHC and appeared in 10 games before being DFA on 4/29...Signed MiLB contract with BOS and assigned to Worcester on 5/6.
- In 7 games for Worcester, posted a 1.29 ERA (1 ER/7.0 IP) with 1 SV, 4 BB, 10 SO, .130 opp. AVG (3-for-23), and a 1.00 WHIP...In his last app for the WooSox, earned the SV on 5/29 at Lehigh Valley (1 IP, 3 SO, 14 p).



28

10



XANDER BOGAERTS

Red Sox Game Notes

SEASON: .329 AVG / .391 OBP / .550 SLG / 13 HR / 48 RBI **YESTERDAY:** 1-4, R, 2B, HBP / **HOMESTAND:** 11-27, 7 R, 5 2B, 5 RBI, BB, SF vs. RHP: 64-201 (.318), 9 HR / vs. LHP: 31-88 (.352), 4 HR

- Was voted the AL's starting SS for the 2021 MLB All-Star Game...Is his 3rd All-Star selection, starting at SS in 2016 and serving as a reserve in 2019.
- Hitting streak: 7 G (.407 AVG, 11-for-27, 7 R, 5 2B, 5 RBI, BB, HBP, SF).
- Owns MLB's longest active on-base streak (26 G)...During the streak, has a .357/.421/.561/.982 batting line (35-for-98, 14 XBH, 12 BB).
- Is the 2nd-longest on-base streak of his career (28 G, 5/6-6/4/16)...Is the longest by a Red Sox this season (previous: 24 G, Verdugo, 4/5-5/6).
- Ranks T-4th among MLB position players in FanGraphs' WAR (3.7).
- Leads the AL and ranks 2nd in MLB in doubles (25)...Also ranks among the top 10 in MLB in AVG (4th, .329) and hits (6th, 95).
- <u>Leads MLB shortstops in AVG and doubles...Also leads AL shortstops in hits, XBH, SLG, OPS, total bases, and fWAR.</u>

23 **MICHAEL CHAVIS** INF/OF

SEASON: .231 AVG / .241 OBP / .365 SLG / 1 HR / 4 RBI YESTERDAY: 0-0, RBI, SF / HOMESTAND: 3-16, 3 R, 2 RBI, SB, SF vs. RHP: 8-32 (.250), 0 HR / vs. LHP: 4-20 (.200), 1 HR

- Hitting streak: 0-for-5 (SF)...Is in his 4th ML stint of 2021.
- Pinch-hit in the 7th inning yesterday and hit a sac fly, his 1st pinch-hit RBI.
- Has played in 17 games for the Sox this year, making 8 starts at 2B and 4 at 1B...Has batted leadoff in 7 of his starts and 9th in 5 of them.
- In 154 ML games (2019-21), has hit 24 HR with 81 RBI...Has made 67 starts at 1B, 55 at 2B, 11 in LF, and 2 at 3B.

BOBBY DALBEC 1B/3B

SEASON: .218 AVG / .267 OBP / .426 SLG / 10 HR / 34 RBI YESTERDAY: DNP / HOMESTAND: 4-10, 3 R. HR. 2 RBI, SE vs. RHP: 26-139 (.187), 5 HR / vs. LHP: 21-77 (.273), 5 HR

- Hitting streak: 2 G (4-for-7, 3 R, HR, RBI)...Has 2 hits in each of his last 2 G.
- Is batting .315 with a .986 OPS in his last 15 games, beginning 6/10 (17-for-54, 9 R, 1 2B, 2 3B, 4 HR, 10 RBI, 2 BB).
- Has 28 RBI in his last 38 games (beginning 5/7).
- SLG/OPS by month: .343/.619 in April, .429/.672 in May, .500/.780 in June.
- 25 of his 131 batted balls have been barreled (19.1%), the 3rd-highest % in the AL and 6th-highest in MLB (min. 100 batted balls).

RAFAEL DEVERS

SEASON: .288 AVG / .359 OBP / .582 SLG / 20 HR / 69 RBI YESTERDAY: 3-5, 3 R, HR, 5 RBI / HOMESTAND: 9-24, 5 R, 2B, 2 HR, 9 RBI, 4 BB, HBP vs. RHP: 60-197 (.305), 17 HR / vs. LHP: 24-95 (.253), 3 HR

- Was voted the AL's starting 3B for the 2021 MLB All-Star Game, his 1st All-Star selection...Leads AL 3B in AVG, H, XBH, HR, RBI, SLG, OPS, and fWAR.
- Hitting streak: 3 G (5-for-10, 2B, HR)...Last 17 G: .361 AVG, 11 XBH, 21 RBI.
- Leads MLB in RBI (69) and ranks 2nd in XBH (44)...Ranks 2nd in the AL in 2B (24).
- Also ranks among the top 10 in MLB in HR (T-6th, 20), doubles (T-3rd, 24), SLG (8th, .582), and barrels (4th, 37).
- Matched a season high with 5 RBI yesterday, his 4th career game with 5+ RBI...The only other Red Sox with at least 4 games with 5+ RBI before turning 25 are Jim Tabor (7), Mookie Betts (6), Ted Williams (5), and Bobby Doerr (4). With RISP, leads the majors in hits (35), XBH (17), and RBI (57) and is
- batting .365 with a 1.168 OPS (35-for-96)...Leads MLB in game-tying or go-ahead RBI in 2021 (24) and from 2019-21 (77).
- Since the start of 2019, leads MLB in XBH (163), ranks 2nd in doubles (94) and RBI (227), and is T-3rd in hits (346)...Leads the AL in runs (216).

MARWIN GONZALEZ INF/OF 12

SEASON: .211 AVG / .288 OBP / .306 SLG / 2 HR / 17 RBI YESTERDAY: 3-4, 2 R, RBI, BB / HOMESTAND: 7-18, 4 R, 2B, RBI, BB, HBP vs. RHP: 27-150 (.180), 1 HR / vs. LHP: 17-59 (.288), 1 HR

- Hitting streak: 3 G (6-for-11, 3 R, 2B, RBI)...Is 2 HR shy of 100 for his career.
- Has a .333 AVG (11-for-33) over his last 11 games.
- Leads the Sox with 5 defensive outs above average.
- Has made 26 starts at 2B, 10 at 1B, 8 at SS, 6 in LF, 5 at 3B, and 2 in RF...Also appeared in 1 game as a pitcher (6/13 vs. TOR).
- The only other Red Sox to play each of those 7 positions in a season (P, 1B, 2B, 3B, SS, LF, RF) are Steve Lyons (1991) and Jack Rothrock (1928).

SEASON: .237 AVG / .304 OBP / .424 SLG / 9 HR / 25 RBI YESTERDAY: 1-3, R, HR, RBI, BB / HOMESTAND: 7-24, 4 R, 2B, 3 HR, 6 RBI, 4 BB, HBP, SF vs. RHP: 34-154 (.221), 5 HR / vs. LHP: 24-92 (.261), 4 HR

- Hitting streak: 1 G (1-for-3, HR)...Last 5 G: 7-for-18, 2B, 3 HR, 5 RBI, 3 BB, HBP.
- In his last 12 games (beginning 6/19), has a .300 AVG and 1.112 OPS (12-for-40, 7 R, 4 2B, 4 HR, 9 RBI, 7 BB, 2 HBP, 2 SF).
- Hit a leadoff HR on Sunday, Monday, and Thursday...Is the 1st Red Sox player ever to hit 3 leadoff HR in a 5-game span (source: Elias).
- ls 1 of only 9 players with as many as 4 leadoff homers this season...The only players with more than 4 are Kyle Schwarber (7) and Jose Altuve (6).
- Has batted leadoff in 49 of 62 starts (47 in CF, 15 at 2B)...Has an .916 OPS when leading off an inning (24-for-87, 42B, 13B, 7 HR, 6 BB, 1 HBP).

J.D. MARTINEZ

SEASON: .305 AVG / .372 OBP / .563 SLG / 17 HR / 55 RBI YESTERDAY: 2-4, 3 R, 2B, HR, RBI, BB / HOMESTAND: 7-23, 9 R, 3 2B, 3 HR, 9 RBI, 7 BB, SF vs. RHP: 59-194 (.304), 13 HR / vs. LHP: 31-101 (.307), 4 HR

- Hitting streak: 3 G (5-for-9, 6 R, 2 2B, 2 HR, 8 RBI, 4 BB)...Has 9 XBH and 13 RBI in his last 12 G (.289 AVG/1.078 OPS, 13-for-45, 4 2B, 1 3B, 4 HR, 8 BB).
- Has reached base safely in each of his last 20 games, MLB's 2nd-longest active streak behind teammate Xander Bogaerts (26).
- <u>Has homered in each of his last 2 games</u>...Is his 3rd time this year with a HR in back-to-back games.
- Had 6 runs scored and 8 RBI over his last 3 games...Is his 3rd career 3-game span with 6+ runs and 8+ RBI (twice in 2017).
- Ranks among the top 10 in the AL in AVG (7th, .305), SLG (7th, .563), OPS (8th, .934), runs (T-5th, 58), hits (T-7th, 90), doubles (T-5th, 21), XBH (6th, 40), and total bases (6th, 166).
- Has hit .361 with a 1.110 OPS w/RISP (.414 AVG/1.459 OPS w/RISP & 2 outs).
- Since joining BOS (2018-pres.), leads the AL in RBI (317) and XBH (216).

HUNTER RENFROE

SEASON: .272 AVG / .329 OBP / .476 SLG / 12 HR / 43 RBI YESTERDAY: 1-4, 3 R, BB / HOMESTAND: 9-23, 7 R, 2B, 3 HR, 9 RBI, 4 BB, 2 SF vs. RHP: 43-174 (.247), 7 HR / vs. LHP: 25-76 (.329), 5 HR

- Hitting streak: 4 G (5-for-15, 3 HR)...Has hit safely in 10 of his last 11 games.
- Had 20 RBI in 27 games in June, including 12 RBI in his last 9 June games.
- His 12 HR this season have averaged 420 feet (5,035 total feet).
- Has reached base 29 times in his last 17 games (19 H, 9 BB, 1 HBP)...In <u>that time (beginning 6/12), is batting .322 with a 1.036 OPS</u>
- In 52 games beginning 5/1, has hit .305 with a .906 OPS (58-for-190, 37 R, 13 ŽB, 11 HR, 35 RBI, 16 BB, SF)...Hit .167 with a .485 OPS in April.
- Is 1 of 6 AL players with a .300+ AVG and .900+ OPS since 5/1, among 50 with 200+ PA (also Bogaerts, Guerrero Jr., Mullins, Semien, Schoop).
- Leads MLB with 11 outfield assists...18 teams have fewer than 11
- Has made 68 starts in RF and 1 in CF...Leads AL right fielders with a 3.2 ultimate zone rating and is tied for the lead in defensive runs saved (6).

DANNY SANTANA

SEASON: .179 AVG / .247 OBP / .333 SLG / 3 HR / 9 RBI YESTERDAY: 3-5, R. 2B, HR. 5 RBI / HOMESTAND: 6-13, 2 R. 2B, HR. 5 RBI, SB vs. RHP: 12-65 (.185), 2 HR / vs. LHP: 2-13 (.154), 1 HR

- Hitting streak: 3 G (6-for-13, 2B, HR, 5 RBI)...Has hit safely in 6 of his last 7 G.
- Set a season high with 5 RBI yesterday vs. KC, including a 3-run HR...Was his 3rd career game with 5+ RBI (6 on 7/25/19 with TEX, 5 on 6/7/14 with MIN).
- Also set a season high with 3 hits yesterday, his 1st game with 3+ hits since 8/20/19 with TEX.
- Has appeared in 26 games, making 10 starts in CF, 8 at 1B, and 2 at DH.
- Has made 143 starts in CF, 104 at SS, 59 at 1B, 47 in LF, 20 in RF, 16 at 2B, & 12 at 3B.

CHRISTIAN VÁZQUEZ

SEASON: .261 AVG / .306 OBP / .359 SLG / 4 HR / 32 RBI **YESTERDAY:** DNP / **HOMESTAND:** 5-17, R, HR, 3 RBI, 2 BB, SB, SF vs. RHP: 51-171 (.298), 3 HR / vs. LHP: 13-74 (.176), 1 HR

- Hitting streak: 0-for-7...Last 25 G (starting 5/31): .284 AVG (25-for-88).
- Leads the Sox in stolen bases (8-for-9)...Ranks in the top 3 among AL catchers in hits (2nd, 64), doubles (3rd, 12), and AVG (2nd, .261).
- Leads AL catchers (2nd in MLB) with 6 defensive runs saved (source: Fan-Graphs)...Also leads AL catchers (2nd in MLB) in innings caught (553.1).
- Ranks 9th in Sox history with 510 games caught (8th-Rick Ferrell, 514)...In his career, has thrown out 96 of 264 runners attempting to steal (36.4%).
- Has caught 1,827.1 innings since the start of 2019, 2nd-most in MLB behind only J.T. Realmuto (1,873.2)...In that time, has hit .273 with a .762 OPS while leading AL catchers in runs (116), hits (246), and doubles (47).

ALEX VERDUGO 99

SEASON: .280 AVG / .348 OBP / .434 SLG / 9 HR / 32 RBI YESTERDAY: 2-4, R, HBP / HOMESTAND: 6-24, 7 R, 2B, 2 BB, HBP vs. RHP: 60-189 (.317), 8 HR / vs. LHP: 20-98 (.204), 1 HR

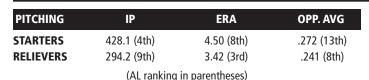
- Hitting streak: 3 G (5-for-16, 5 R, 2B, 2 BB)...ln 28 games from 5/15-6/19, hit .314 with an .892 OPS...ln 10 games since, is 8-for-38 (.211) with 7 BB.
- Ranks among AL outfielders in hits (T-4th), runs (T-2nd), and AVG (7th; min. 200 PA)...Also owns the 4th-lowest K% among that group (13.8).
- 24 of his 80 hits (30.0%) have been to the opposite field, 8th-most by an MLB left-handed hitter this season.
- Ranks T-3rd in the AL with 43 multi-hit games since the start of 2020.
- Has made 36 starts in LF, 24 in CF, and 11 in RF.

CONNOR WONG

SEASON: .250 AVG / .250 OBP / .250 SLG / 0 HR / 0 RBI YESTERDAY: 1-5 / HOMESTAND: 2-8 vs. RHP: 1-3 (.333), 0 HR / vs. LHP: 1-5 (.200), 0 HR

- Hitting streak: 2 G (2-for-8)...Made his 2nd career start yesterday vs. KC... Singled in his 1st career plate appearance on Saturday vs. NYY.
- BOS prospect rankings: No. 16 by MLB.com, No. 17 by Baseball America.
- Made his Triple-A debut this season with Worcester...Has hit .267 with an .826 OPS in 257 career minor league games (111 XBH, 167 RBI).





| CATCHING | CS | SB | CS% | PB | PKO | INN. | ER | ERA |
|----------|----|----|------|----|-----|-------|-----|------|
| VÁZQUEZ | 8 | 31 | 20.5 | 6 | 1 | 553.1 | 241 | 3.92 |
| PLAWECKI | 2 | 18 | 10.0 | 2 | 0 | 151.2 | 83 | 4.93 |
| WONG | 0 | 0 | - | 0 | 0 | 18.0 | 2 | 1.00 |

| OUTFIELD ASSISTS (24) | | | | | | |
|-----------------------------|------------------------------|--------------|--|--|--|--|
| Renfroe - 11 Verdugo - 5 | Cordero - 3 Hernández - 3 | Martinez - 2 | | | | |

| MANAGER CHALLENGES | | | | | | | |
|--------------------|------------|-----------|-------|--|--|--|--|
| TOTAL | OVERTURNED | CONFIRMED | STOOD | | | | |
| 16 | 10 | 1 | 5 | | | | |

WALK-OFF WINS (3)

4/6 vs. TB (J.D. Martinez 2-run double in 12th inning) 6/11 vs. TOR (Alex Verdugo RBI single in 9th inning) 6/14 vs. TOR (Rafael Devers RBI single in 9th inning)

EJECTIONS (3)

Alex Cora - 4/15 at MIN (8th inning by HP umpire Jordan Baker) Alex Cora - 6/3 at HOU (6th inning by HP umpire Lance Barrett) Christian Arroyo - 6/18 at KC (9th inning by HP umpire Jim Wolf)

INJURED LIST

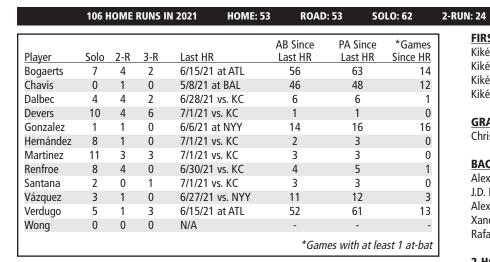
| PLAYER | INJURY | PLACED ON IL (RETRO) | REINSTATED | GAMES MISSED |
|-------------------|------------------------------------|-----------------------|------------|------------------|
| Kevin Plawecki | COVID-19 Related Injured List | 2/17 | 3/7 | 0 |
| Chris Sale | Recovering from Tommy John surgery | 2/18, 60-day IL | - | 82 (51-31) |
| Franchy Cordero | COVID-19 Related Injured List | 2/22 | 3/30 | 0 |
| Ryan Brasier | Left calf strain | 4/1 (3/29), 60-day IL | - | 82 (51-31) |
| Eduardo Rodriguez | Left elbow inflammation | 4/1 (3/29) | 4/8 | 6 (3-3) |
| J.D. Martinez | COVID-19 Related Injured List | 4/10 | 4/11 | 1 (1-0) |
| Kiké Hernández | Right hamstring strain | 5/7 | 5/18 | 10 (6-4) |
| Christian Arroyo | Left hand contusion | 5/9 (5/7) | 5/25 | 16 (10-6) |
| Nick Pivetta | COVID-19 Related Injured List | 5/12 | 5/13 | 1 (0-1) |
| Garrett Whitlock | COVID-19 Related Injured List | 5/15 | 5/16 | 1 (1-0) |
| Kevin Plawecki | Left hamstring strain | 6/22 (6/21) | - | 10 (8-2) |
| Christian Arroyo | Right knee contusion | 6/24 (6/21) | - | 10 (8-2) |
| 2021 Totals | 10 Players | 12 IL stints | | 219 Games Missed |

MOST RECENT TRANSACTIONS

- 3/30 Reinstated OF Franchy Cordero from the COVID-19 Related Injured List.. Designated RHP John Schreiber for assignment...Optioned INF Michael Chavis and RHP Colten Brewer to the Alternate Training Site.
- Placed LHP Eduardo Rodriguez on the 10-day injured list (retro to 3/29) with left elbow inflammation...Placed RHP Ryan Brasier on the 10-day injured list (retro to 3/29) with a left calf strain...Recalled RHP Tanner Houck from the Alternate Training Site.
- 4/2 Outrighted RHP John Schreiber to the Alternate Training Site.
- 4/6 Optioned RHP Tanner Houck to the Alternate Training Site (post-game).
- Reinstated LHP Eduardo Rodriguez from the 10-day injured list. 4/8
- 4/10 Placed OF/DH J.D. Martinez on the COVID-19 Related Injured List...Recalled INF Michael Chavis from the Alternate Training Site.
- Reinstated OF/DH J.D. Martinez from the COVID-19 Related Injured List... Optioned INF Michael Chavis to the Alternate Training Site.
- Appointed RHP **Eduard Bazardo** as the club's 27th man for the doubleheader against the Twins...Returned Bazardo to the Alternate Training Site roster following the doubleheader.
- 4/18 Appointed RHP **Tanner Houck** as the club's 27th man for the doubleheader against the White Sox...Returned Houck to the Alternate Training Site roster following the doubleheader.
- Claimed RHP Brandon Brennan off waivers from the Seattle Mariners... Placed RHP Ryan Brasier on the 60-day injured list.
- Placed INF/OF Kiké Hernández on the 10-day injured list with a right hamstring strain...Recalled INF/OF Michael Chavis from Triple-A Worcester.
- Placed INF Christian Arroyo on the 10-day injured list (retro to 5/7) with a left hand contusion...Recalled INF Jonathan Araúz from Triple-A Worcester
- Placed RHP Nick Pivetta on the COVID-19 Related Injured List (side effects from vaccination)...Recalled RHP **Eduard Bazardo** from Triple-A Worcester.
- Reinstated RHP Nick Pivetta from the COVID-19 Related Injured List... Optioned RHP Eduard Bazardo to Triple-A Worcester.
- Placed RHP Garrett Whitlock on the COVID-19 Related Injured List (side effects from vaccination)...Recalled RHP Colten Brewer from Triple-A Worcester.

- Reinstated RHP Garrett Whitlock from the COVID-19 Related Injured List... Optioned RHP Colten Brewer to Triple-A Worcester...Optioned INF Jonathan **Araúz** to Triple-A Worcester (post-game).
- Reinstated INF/OF Kiké Hernández from the 10-day injured list.
- Selected INF/OF **Danny Santana** from Triple-A Worcester...Designated RHP Austin Brice for assignment.
- 5/23 Optioned INF/OF Michael Chavis to Triple-A Worcester (post-game).
- Outrighted RHP Austin Brice to Triple-A Worcester...Returned INF Christian Arroyo from his injury rehabilitation assignment with Triple-A Worcester and reinstated him from the 10-day injured list.
- 5/26 Optioned OF Franchy Cordero to Triple-A Worcester (post-game).
- Recalled RHP Colten Brewer from Triple-A Worcester. 5/28
- Optioned RHP Colten Brewer to Triple-A Worcester (post-game) 6/2
- Acquired minor league RHPs Luis De La Rosa and Grant Gambrell from the 6/3 Kansas City Royals, as well as minor league OF Freddy Valdez from the New York Mets, completing the 2/10/21 trade for OF Andrew Benintendi.
- 6/10 Recalled RHP Brandon Brennan from Triple-A Worcester...Optioned RHP Phillips Valdez to Triple-A Worcester.
- Selected RHP Ryan Weber from Triple-A Worcester...Designated RHP **Brandon Brennan** for assignment.
- 6/14 Acquired RHP Yacksel Rios from the Seattle Mariners, in exchange for cash considerations...Designated RHP Ryan Weber for assignment...Recalled INF Michael Chavis from Triple-A Worcester.
- Optioned INF Michael Chavis to Triple-A Worcester (post-game).
- Outrighted RHP Brandon Brennan to Triple-A Worcester...Added RHP Yacksel Rios to the active major league roster...RHP Ryan Weber claimed off waivers by the Milwaukee Brewers.
- 6/22 Placed C Kevin Plawecki on the 10-day injured list (retro to 6/21) with a left hamstring strain...Recalled C Connor Wong from Triple-A Worcester
- Placed INF Christian Arroyo on the 10-day injured list (retro to 6/21) with a right knee contusion...Recalled INF/OF Michael Chavis from Triple-A Worcester.





| R | ED SOX | CAR | EER V | VS. | FRANI | KIE N | 10N1 | ΓAS | |
|-----------|--------|-----|-------|-----|-------|-------|------|-----|------|
| PLAYER | AVG. | PA | AB | Н | HR | SO | ВВ | НВР | OBP |
| Bogaerts | .250 | 5 | 4 | 1 | 0 | 2 | 1 | 0 | .400 |
| Chavis | .667 | 3 | 3 | 2 | 0 | 0 | 0 | 0 | .667 |
| Dalbec | - | 0 | 0 | 0 | 0 | 0 | 0 | 0 | - |
| Devers | .667 | 3 | 3 | 2 | 0 | 0 | 0 | 0 | .667 |
| Gonzalez | .500 | 7 | 4 | 2 | 1 | 1 | 3 | 0 | .714 |
| Hernández | - | 0 | 0 | 0 | 0 | 0 | 0 | 0 | - |
| Martinez | .333 | 7 | 6 | 2 | 0 | 1 | 1 | 0 | .429 |
| Renfroe | .000 | 3 | 3 | 0 | 0 | 0 | 0 | 0 | .000 |
| Santana | .571 | 7 | 7 | 4 | 0 | 2 | 0 | 0 | .571 |
| Vázquez | .000 | 3 | 2 | 0 | 0 | 0 | 1 | 0 | .333 |
| Verdugo | - | 0 | 0 | 0 | 0 | 0 | 0 | 0 | - |
| Wong | - | 0 | 0 | 0 | 0 | 0 | 0 | 0 | - |

FIRST-INNING LEADOFF HOME RUNS (4)

Kiké Hernández - 4/19 vs. CWS (7th career leadoff HR) Kiké Hernández - 6/27 vs. NYY (8th career leadoff HR) Kiké Hernández - 6/28 vs. KC (9th career leadoff HR) Kiké Hernández - 7/1 vs. KC (10th career leadoff HR)

GRAND SLAMS: 1

GRAND SLAMS (1)

Christian Arroyo - 6/16 at ATL

3-RUN: 19

BACK-TO-BACK HOME RUNS (5)

Alex Verdugo & J.D. Martinez - 4/11 at BAL (3rd inn.) J.D. Martinez & Xander Bogaerts - 4/30 at TEX (1st inn.) Alex Verdugo & J.D. Martinez - 5/19 at TOR (1st inn.) Xander Bogaerts & Danny Santana - 5/22 at PHI (6th inn.) Rafael Devers & Hunter Renfroe - 6/15 at ATL (1st inn.)

2-HOME RUN GAMES (3)

Rafael Devers - 4/11 at BAL (7th career multi-HR game) J.D. Martinez - 4/30 at TEX (17th career multi-HR game) Hunter Renfroe - 6/28 vs. KC (13th career multi-HR game)

3-HOME RUN GAMES (1)

J.D. Martinez - 4/11 at BAL (3rd career game with 3+ HR)

PINCH-HIT HOME RUNS (1)

Christian Arroyo - 6/16 at ATL (grand slam)

2021 SEASON HIGHS AND LOWS

| TEAW BAT | ING | | | |
|----------------------------|------------------------------------|--|--|--|
| Most runs, game | 15, 7/1 vs. KC | | | |
| Most runs, inning | | | | |
| Most hits, game | | | | |
| Most hits, inning | 7, 2x, last 5/20 at TOR (2nd inn.) | | | |
| Consecutive hits, inning | | | | |
| Fewest hits, game | 2, 4/2 vs. BAL | | | |
| Most home runs, game | 6, 4/11 at BAL | | | |
| Most home runs, inning | | | | |
| Most extra-base hits, game | 8, 4x, Last 6/16 at ATL | | | |
| Most stolen bases, game | | | | |
| Most walks, game | 7, 3x, last 6/29 vs. KC | | | |
| Most strikeouts, game | | | | |
| Most hit by pitch, game | 3, 4/11 at BAL | | | |
| Most left on base, game | 12, 3x, last 5/6 vs. DET | | | |
| INDIVIDUAL BATTING | | | | |

| | INDIVIDUAL BATTING |
|------------------------|--|
| Most hits | 4, 4x, last Hernández & Bogaerts, 4/17 vs. CWS |
| Most runs | 4, Martinez, 4/11 at BAL |
| Most RBI | |
| Most extra-base hits | |
| Most total bases | 13, Martinez, 4/11 at BAL |
| Most stolen bases | 2, Verdugo, 4/22 vs. SEA |
| Most walks | 2, several times |
| Most strikeouts | 4, 2x, last Dalbec, 6/22 at TB |
| Longest hitting streak | 13, Martinez, 6/10-24 |

| TEAM PITCHING | |
|---|----------------------------------|
| Most strikeouts | 15, 3x, last 6/15 at ATL |
| Fewest strikeouts | 4, 3x, last 6/28 vs. KC |
| Most walks | 9, 6/23 at TB |
| Fewest walks | 0, 8x, last 7/1 vs. KC |
| Most runs allowed, game | 18, 6/13 vs. TOR |
| Most runs allowed, inning | 7, 4/4 vs. BAL (3rd inn.) |
| Most hits allowed, game | 20, 6/13 vs. TOR |
| Most hits allowed, inning | 6, 4/4 vs. BAL (3rd inn.) |
| Fewest hits allowed, game | 2, 2x, last 6/24 at TB |
| Most home runs allowed, game | 8, 6/13 vs. TOR |
| Most consecutive scoreless innings 19.0, 4/27 at NYM (3 | ord inn.)-4/29 at TEX (3rd inn.) |

INDIVIDUAL PITCHING

| Most innings pitched, starter | 7.2, 2x, last Eovaldi, 6/26 vs. NYY |
|---|--------------------------------------|
| Most innings pitched, reliever | 3.1, Whitlock, 4/4 vs. BAL |
| Most strikeouts, starter | . 10, 2x, last Richards, 4/27 at NYM |
| Most strikeouts, reliever | 7, Weber 6/13 vs. TOR |
| Most walks allowed | 6, Richards, 4/21 vs. TOR |
| Most consecutive scoreless innings, starter | 11.0, Pérez, 5/10-21 |
| Most consecutive scoreless innings, reliever. | 19.1, Taylor, 4/30-pres. |
| Most runs allowed | 11, Weber, 6/13 vs. TOR |
| Most hits allowed | 13, Weber, 6/13 vs. TOR |
| Most home runs allowed | 4, 2x, last Weber, 6/13 vs. TOR |
| Most pitches thrown | 111, Pivetta, 6/2 at HOU |
| | |

MISCELLANEOUS TEAM

| Longest winning streak | 9, 4/5-14 |
|---|----------------------------------|
| Longest losing streak | |
| Most games over .500 | |
| Most games under .500 | 3, 4/4 vs. BAL (0-3) |
| Longest game, innings | |
| Longest game, time | |
| Longest game, time (extra innings) | 4:25, 4/6 vs. TB |
| Shortest game, time | 2:38, 4/27 at NYM |
| Shortest game, time (<9 innings) | |
| Largest winning margin | 14, 7/1 vs. KC (15-1) |
| Largest losing margin | 14, 6/13 vs. TOR (4-18) |
| Largest deficit overcome to win 4, 2x, last 6/2 | 8 vs. KC (trailed 5-1, won 6-5) |
| Largest lead relinquished to lose2, 5x, las | t 6/20 at KC (led 2-0, lost 3-7) |
| Most errors committed | |

THE LAST TIME THE SOX...

| Threw a no-hitter | Jon Lester, 5/19/08 vs. KC (W, 7-0) |
|---------------------------------|---|
| Were no-hit by opponent | Sean Manaea, 4/21/18 at OAK (L, 0-3) |
| Position player pitchedMarwi | n Gonzalez & Christian Arroyo, 6/13/21 vs. TOR |
| Pitcher played another position | Javier Lopez (RF), 4/30/09 at TB |
| Pitcher collected a hit Garret | t Richards, 6/16/21 at ATL, 2B off Ian Anderson |
| Pitcher hit a home run | Josh Beckett, 6/14/09 at PHI off J.A. Happ |
| Straight steal of home | Jacoby Ellsbury, 4/26/09 vs. NYY |
| Steal of home on double steal | Travis Shaw, 4/21/16 vs. TB |
| Turned a triple play | |
| Hit into a triple play | 5/2/17 vs. BAL (8th inning, Jackie Bradley Jr.) |







| Gm | Date/Opp. | Score | Win/Loss/Save | Rec. | Pos. | GB | Λ++ | Gm. Date/Opp. | Score Win/Loss/Save Rec. Pos. GB A |
|----------|---------------------------------|-------------------|---|----------------|------------|--------------|------------------|------------------------------|--|
| Giii. | | PPD to 4/2 | | Nec. | T-3rd | -0.5 | Att. | 7/2 at OAK | 9:40 p.m. |
| 1 | | L 0-3 | Means (1-0)/Eovaldi (0-1)/Valdez (1) | 0-1 | T-4th | -1.5 | 4,452 | 7/3 at OAK | 7:15 p.m. |
| 2 | | L 2-4 | Plutko (1-0)/Houck (0-1)/Valdez (2) | 0-2 | 5th | -2.0 | 4,571 | 7/4 at OAK | 4:07 p.m. |
| 3 | 4/4 vs. BAL | L 3-11 | Zimmermann (1-0)/Richards (0-1) | 0-3 | 5th | -3.0 | 4,458 | 7/5 at LAA | 9:38 p.m. |
| 4 | 4/5 vs. TB | W 11-2 | Pivetta (1-0)/Wacha (0-1) | 1-3 | 5th | -2.0 | 4,577 | 7/6 at LAA | 9:38 p.m. |
| 5 | 4/6 vs. TB | W 6-5(12) | Valdez (1-0)/Thompson (1-1) | 2-3 | T-4th | -1.0 | 4,682 | 7/7 at LAA | 4:07 p.m. |
| 6 | 4/7 vs. TB | W 9-2 | Eovaldi (1-1)/Yarbrough (0-1) | 3-3 | T-2nd | -1.0 | 4,751 | 7/8 | Off Day |
| 7 | | W 7-3 | Rodriguez (1-0)/Harvey (0-1) | 4-3 | T-1st | - | 10,150 | 7/9 vs. PHI | 7:10 p.m. |
| | 4/9 | Off Day | | | T-1st | • | | 7/10 vs. PHI | 4:10 p.m. |
| 8 | | | Barnes (1-0)/Tate (0-1)/Andriese (1) | 5-3 | 1st | +1.0 | 9,307 | 7/11 vs. PHI | 1:10 p.m. |
| 9 | 4/11 at BAL | W 14-9 | Pivetta (2-0)/López (0-2) | 6-3 | 1st | +2.0 | 8,171 | 7/12-14 | *All-Star Break at Coors Field (Denver, CO)* |
| | | PPD to 4/1 | | | 1st | +1.5 | | 7/15 at NYY | 7:08 p.m. |
| 10 | | W 4-2 | Ottavino (1-0)/Dobnak (0-2)/Barnes (1) | | 1st | +2.5 | 6,724 | 7/16 at NYY | 7:05 p.m. |
| 11 | 4/14 at MIN-G1 | | Eovaldi (2-1)/Maeda (1-1)/Barnes (2) | 8-3 | - | - | - | 7/17 at NYY | 7:15 p.m. |
| 12 | 4/14 at MIN-G2 | | Rodriguez (2-0)/Berríos (2-1) | 9-3 | 1st | +3.0 | 7,074 | 7/18 at NYY | 7:08 p.m. |
| 13 | | L 3-4 | Colomé (1-1)/Ottavino (1-1) | 9-4 | 1st | +3.0 | 7,925 | 7/19 at TOR | 7:07 p.m. |
| | | PPD to 4/1 | | 40.4 | 1st | +3.0 | 4.660 | 7/20 at TOR | 7:07 p.m. |
| 14 | | W 7-4 | Ottavino (2-1)/Heuer (1-1) | 10-4 | 1st | +3.5 | 4,668 | 7/21 at TOR | 7:07 p.m. |
| 15 | 4/18 vs. CWS-G1 | | Keuchel (1-0)/Houck (0-2)/Hendriks (2) | 10-5 | - 1.ee | - | 4,679 | 7/22 vs. NYY | 7:10 p.m. |
| 16 17 | 4/18 vs. CWS-G2 4/19 vs. CWS | W 11-4 | Foster (1-1)/Pérez (0-1) | 10-6 11-6 | 1st | +2.0 +2.0 | 4,601 4,738 | 7/23 vs. NYY 7/24 vs. NYY | 7:10 p.m. |
| | | W 4-2 | Eovaldi (3-1)/Giolito (1-1) | | 1st | +2.0 | | 7/24 vs. NYY 7/25 vs. NYY | 4:05 p.m. |
| 18 19 | | L 3-6 | Rodriguez (3-0)/Ryu (1-2)/Barnes (3) Borucki (2-1)/Richards (0-2)/Castro (1 | 12-6 | 1st 1st | +2.0 | 4,728 | 7/25 vs. NY1 | TBD 7:10 n m |
| 20 | | L 3-7(10) | Montero (2-0)/Hernandez (0-1) | 12-8 | 1st | +1.5 | 4,661 4,617 | 7/20 vs. TOR 7/27 vs. TOR | 7:10 p.m. 7:10 p.m. |
| 21 | | W 6-5 | Sawamura (1-0)/Kikuchi (0-1) | 13-8 | 1st | +2.5 | 4,617 | 7/27 vs. TOR 7/28 vs. TOR | 7:10 p.m. |
| 22 | | L 2-8 | Flexen (2-1)/Eovaldi (3-2) | 13-9 | 1st | +1.5 | 4,621 | 7/20 vs. TOR | 7:10 p.m. |
| 23 | | W 5-3 | Rodriguez (4-0)/Margevicius (0-2)/Barnes (4) | | 1st | +2.5 | 4,510 | 7/30 at TB | 7:10 p.m. |
| | | Off Day | | . 1-7-3 | 1st | +3.0 | 4,510 | 7/30 at 1B | 6:10 p.m. |
| 24 | | W 2-1 | Richards (1-2)/Peterson (1-3)/Barnes (5) | 15-9 | 1st | +3.0 | 7,917 | 8/1 at TB | 1:10 p.m. |
| 25 | | W 1-0 | Pivetta (3-0)/deGrom (2-2)/Barnes (6) | | 1st | +3.0 | 8,051 | 8/2 | Off Day |
| 26 | | L 1-4 | Gibson (3-0)/Pérez (0-2)/Kennedy (5) | | 1st | +3.0 | 23,640 | 8/3 at DET | 7:10 p.m. |
| 27 | | W 6-1 | Eovaldi (4-2)/Arihara (2-3) | 17-10 | 1st | +3.5 | 28,267 | 8/4 at DET | 7:10 p.m. |
| 28 | | L 6-8 | Sborz (2-1)/Rodriguez (4-1)/Kennedy (6) | | 1st | +2.5 | 35,129 | 8/5 at DET | 1:10 p.m. |
| 29 | | L 3-5 | Sborz (3-1)/Ottavino (2-2)/Kennedy (7) | | 1st | +1.5 | 29,190 | 8/6 at TOR | 7:07 p.m. |
| | | Off Day | , , , , , , , , , , , , , , , , , , , | | 1st | +2.0 | ,.50 | 8/7 at TOR | 3:07 p.m. |
| 30 | | W 11-7 | Pivetta (4-0)/Fulmer (1-2)/Barnes (7) | 18-12 | 1st | +2.5 | 4,677 | 8/8 at TOR | 1:07 p.m. |
| 31 | 5/5 vs. DET | L 5-6(10) | Soto (2-1)/Whitlock (0-1)/Fulmer (1) | | 1st | +1.5 | 4,661 | 8/9 | Off Day |
| 32 | | W 12-9 | Andriese (1-1)/Lange (0-1)/Ottavino (1) | | 1st | +1.5 | 4,734 | 8/10 vs. TB | 7:10 p.m. |
| 33 | 5/7 at BAL | W 6-2 | Rodriguez (5-0)/Harvey (3-2) | 20-13 | 1st | +2.5 | 7,724 | 8/11 vs. TB | 7:10 p.m. |
| 34 | 5/8 at BAL | W 11-6 | Richards (2-2)/Lowther (0-1) | 21-13 | 1st | +3.0 | 10,598 | 8/12 vs. TB | 4:10 p.m. |
| 35 | 5/9 at BAL | W 4-3 | Pivetta (5-0)/Kremer (0-3)/Barnes (8) | 22-13 | 1st | +3.5 | 10,274 | 8/13 vs. BAL | 7:10 p.m. |
| 36 | 5/10 at BAL | L 1-4 | Scott (2-2)/Andriese (1-2)/Valdez (8) | 22-14 | 1st | +3.0 | 6,826 | 8/14 vs. BAL | 4:10 p.m. |
| 37 | 5/11 vs. OAK | L 2-3 | Bassitt (3-2)/Hernandez (0-2)/Diekman (4) | 22-15 | 1st | +2.0 | 9,264 | 8/15 vs. BAL | 1:10 p.m. |
| 38 | 5/12 vs. OAK | L 1-4 | Kaprielian (1-0)/Rodriguez (5-1)/Diekman (5) | 22-16 | 1st | +1.0 | 9,272 | 8/16 | Off Day |
| 39 | 5/13 vs. OAK | W 8-1 | Richards (3-2)/Manaea (3-2)/Whitlock (1) | 23-16 | 1st | +1.5 | 9,301 | 8/17 at NYY | 7:05 p.m. |
| 40 | 5/14 vs. LAA | W 4-3 | Andriese (2-2)/Watson(1-1)/Barnes (9) | 24-16 | 1st | +2.0 | 9,284 | 8/18 at NYY | 7:05 p.m. |
| 41 | 5/15 vs. LAA | W 9-0 | Pérez (1-2)/Bundy (0-5) | 25-16 | 1st | +2.0 | 9,374 | 8/19 | Off Day |
| 42 | 5/16 vs. LAA | L 5-6 | Iglesias (2-2)/Barnes (1-1)/Mayers (2) | 25-17 | 1st | +1.5 | 9,316 | 8/20 vs. TEX | 7:10 p.m. |
| | 5/17 | Off Day | | | 1st | +1.5 | | 8/21 vs. TEX | 7:10 p.m. |
| 43 | | L 0-8 | Ryu (4-2)/Rodriguez (5-2) | 25-18 | 1st | +0.5 | 1,566 | 8/22 vs. TEX | 1:10 p.m. |
| 44 | | W 7-3 | Richards (4-2)/Stripling (0-3) | 26-18 | 1st | +1.0 | 1,581 | 8/23 | Off Day |
| 45 | | W 8-7 | Valdez (2-0)/Dolis (1-1)/Barnes (10) | 27-18 | 1st | +1.0 | 1,562 | 8/24 vs. MIN | 7:10 p.m. |
| 46 | | W 11-3 | Pérez (2-2)/Nola (3-4) | 28-18 | 1st | +1.0 | 15,279 | 8/25 vs. MIN | 7:10 p.m. |
| 47 | | W 4-3 | Eovaldi (5-2)/Howard (0-1)/Barnes (11) | | 1st | +1.0 | 15,424 | 8/26 vs. MIN | 7:10 p.m. |
| 48 | | L 2-6 | Wheeler (4-2)/Rodriguez (5-3) | 29-19 | T-1st | | 15,360 | 8/27 at CLE | 7:10 p.m. |
| 40 | | Off Day | | 20.20 | 2nd | -0.5 | 0.057 | 8/28 at CLE | 4:05 p.m. |
| 49 | | L 1-3 | Morton (3-2)/Richards (4-3)/Smith (8) | 29-20 | 2nd | -0.5 | 9,357 | 8/29 at CLE | 1:10 p.m. |
| 50 | | W 9-5 | Pivetta (6-0)/Smyly (2-3) | 30-20 | 2nd | -0.5 | 9,197 | 8/30 at TB | 7:10 p.m. |
| F1 | | Off Day | Dáras /2 2)/Datast /2 1)/Ottovina /2) | 21 20 | 2nd | -1.0 | 0.005 | 8/31 at TB | 7:10 p.m. |
| 51 52 | | W 5-2(6) W 3-1 | Pérez (3-2)/Poteet (2-1)/Ottavino (2) Eovaldi (6-2)/Rogers (6-3)/Barnes (12) | | 2nd 2nd | -0.5 -0.5 | 9,005 25,089 | 9/1 at TB 9/2 at TB | 7:10 p.m. |
| JZ | | | - | 32-20 | | | 23,003 | | 7:10 p.m. 7:10 p.m. |
| 53 | | PPD to 6/7 | / Urquidy (4-2)/Rodriguez (5-4) | 32-21 | 2nd 2nd | -1.0 -2.0 | 28,543 | 9/3 vs. CLE 9/4 vs. CLE | 7:10 p.m. 4:10 p.m. |
| 54 | | L 1-5 | Garcia (4-3)/Richards (4-4) | 32-21 | 2nd | -2.0 | 23,449 | 9/4 vs. CLE 9/5 vs. CLE | 4.10 p.iii. |
| 55 | | L 1-3 | Valdez (1-0)/Pivetta (6-1)/Pressly (8) | 32-22 | 2nd | -2.0 | 22,664 | 9/6 vs. TB | 1:10 p.m. |
| 56 | | W 5-1 | Pérez (4-2)/Odorizzi (0-3) | 33-23 | 2nd | -2.0 | 24,853 | 9/7 vs. TB | 7:10 p.m. |
| 57 | | W 5-2 | Eovaldi (7-2)/King (0-3)/Barnes (13) | | 2nd | -1.0 | 18,040 | 9/8 vs. TB | 7:10 p.m. |
| 58 | | W 7-3 | Whitlock (1-1)/Green (0-4)/Barnes (14) | | 2nd | -1.0 | 20,019 | 9/9 | Off Day |
| 59 | | W 6-5(10) | | 36-23 | 2nd | -1.0 | 19,103 | 9/10 at CWS | 8:10 p.m. |
| 60 | | W 5-3 | Sawamura (2-0)/Thompson (0-1)/Ottavino (3 | | 2nd | -0.5 | 25,374 | 9/11 at CWS | 7:10 p.m. |
| 61 | | L 1-7 | Valdez (2-0)/Pérez (4-3) | 37-24 | 2nd | -1.5 | 23,604 | 9/12 at CWS | 2:10 p.m. |
| 62 | 6/9 vs. HOU | L 3-8 | Odorizzi (1-3)/Eovaldi (7-3)/Javier (1) | 37-25 | 2nd | -1.5 | 21,007 | 9/13 at SEA | 10:10 p.m. |
| 63 | 6/10 vs. HOU | W 12-8 | Hernandez (1-2)/Taylor (0-1) | 38-25 | 2nd | -1.0 | 23,378 | 9/14 at SEA | 10:10 p.m. |
| 64 | 6/11 vs. TOR | W 6-5 | Whitlock (2-1)/Dolis (1-2) | 39-25 | 2nd | -1.0 | 25,257 | 9/15 at SEA | 4:10 p.m. |
| 65 | 6/12 vs. TOR | L 2-7 | Matz (7-3)/Pivetta (6-2) | 39-26 | 2nd | -2.0 | 24,024 | 9/16 | Off Day |
| 66 | 6/13 vs. TOR | L 4-18 | Ray (4-2)/Pérez (4-4) | 39-27 | 2nd | -3.0 | 22,595 | 9/17 vs. BAL | 7:10 p.m. |
| 67 | | W 2-1 | Barnes (3-1)/Dolis (1-3) | 40-27 | 2nd | -3.0 | 20,070 | 9/18 vs. BAL | 1:10 p.m. |
| 68 | | W 10-8 | Sawamura (3-0)/Martin (0-3)/Barnes (15) | | 2nd | -2.0 | 36,638 | 9/19 vs. BAL | 1:10 p.m. |
| 69 | | W 10-8 | Rios (1-0)/Greene (0-1)/Ottavino (4) | 42-27 | 2nd | -1.0 | 39,847 | 9/20 | Off Day |
| | | Off Day | | | 2nd | -0.5 | | 9/21 vs. NYM | 7:10 p.m. |
| 70 | | L 3-5 | Bubic (2-2)/Pivetta (6-3)/Holland (4) | 42-28 | 2nd | -0.5 | 29,870 | 9/22 vs. NYM | 7:10 p.m. |
| 71 | | W 7-1 | Pérez (5-4)/Keller (6-7) | 43-28 | 1st | +0.5 | 24,568 | 9/23 | Off Day |
| 72 | | L 7-3 | Minor (6-4)/Eovaldi (7-4) | 43-29 | 1st | +0.5 | 20,726 | 9/24 vs. NYY | 7:10 p.m. |
| 70 | 6/21 | Off Day | Hamandar /2.2\/E ! /4.2\ | 44.30 | 1st | +0.5 | 12.001 | 9/25 vs. NYY | 4:10 p.m. |
| 73 74 | 6/22 at TB | | Hernandez (2-2)/Fairbanks (1-3) | 44-29 | 1st | +1.5 | 12,994 | 9/26 vs. NYY | TBD Off Pay |
| 74 75 | | L 2-8 | Hill (6-2)/Richards (4-5) | 44-30 | 1st | +0.5 | 9,088 | 9/27 | Off Day |
| 75 76 | | L 0-1 | Feyereisen (4-3)/Barnes (3-2) Whitlock (3-1)/Germán (4-5)/Barnes (16) | 44-31 | 2nd 2nd | -0.5 -0.5 | 10,961 36,869 | 9/28 at BAL 9/29 at BAL | 7:05 p.m. |
| 76 77 | 6/26 vs. NYY | W 5-3 W 4-2 | Eovaldi (8-4)/Montgomery (3-2)/Ottavino (5) | | 2na 2nd | -0.5 -0.5 | 36,859 | 9/29 at BAL 9/30 at BAL | 7:05 p.m. 7:05 p.m. |
| 77 78 | | W 4-2 W 9-2 | Eovaldi (8-4)/Montgomery (3-2)/Ottavino (5, Rodriguez (6-4)/Cole (8-4) | 47-31 47-31 | 2na 1st | -0.5 +0.5 | 36,857 34,504 | 9/30 at BAL 10/1 at WSH | 7:05 p.m. 7:05 p.m. |
| 78 79 | | W 9-2 W 6-5 | Sawamura (4-0)/Staumont (0-2)/Barnes (17) | | 1st 1st | +0.5 | 34,504 22,766 | 10/1 at WSH 10/2 at WSH | 7:05 p.m. 4:05 p.m. |
| 80 | | w 6-5 W 7-6 | Rios (2-0)/Brentz (2-1)/Barnes (18) | 49-31 | 1st | +1.0 | 25,180 | 10/2 at WSH 10/3 at WSH | 4:05 p.m. 3:05 p.m. |
| 81 | | W 6-2 | Pérez (6-4)/Minor (6-6) | 50-31 | 1st | +3.0 | 24,616 | TO/S at VISIT | 5.05 p.III. |
| 82 | | W 15-1 | Eovaldi (9-4)/Bubic (2-4) | 51-31 | 1st | +3.5 | 27,913 | I | (All |
| | | | ,, (= -, | | | | ,5.5 | • | (All game times listed in EST) |
| | | | | | | | | | |