2022 BOSTON RED SOX MEDIA GUIDE





DAVID ORTIZ

NATIONAL BASEBALL HALL OF FAME CLASS OF 2022





JERRY REMY

Boston Red Sox Hall of Famer Jerry Remy passed away on October 30, 2021, at the age of 68 after a long and courageous battle with lung cancer. A 1978 American League All-Star and the honorary President of Red Sox Nation, "RemDawg" logged more than 40 years of service to the organization as a player, coach, and broadcaster.

2022 BOSTON RED SOX MEDIA GUIDE

4 JERSEY STREET & BOSTON, MA 02215

Administration: 617-226-6000 Tickets and General Information: 877-REDSOX9 Send Suggestions to: fanfeedback@redsox.com & www.redsox.com

	2	History History of the Boston Red Sox	255-26
	4-5		261-26
	6-9		263-27
	10-11		wn274-27
Front Office Directory	10-11		274-27
Red Sox Ownership And	Club Executives		283-28
	12-13		-Star Game History288-29
Chairman Thomas C. Werner	14-15		story292-30
Vice Chairmen David Ginsberg and	d Phillip H. Morse16-17	renway raik information and m	story232 30.
Club Executives	18-28	Records	
2022 D. L.C.		Club Records	304-310
2022 Red Sox		Batting Records	310-330
	29-44	Pitching Records	331-34
	45-47	Fielding Records	343-34
	ent47-48	Ded Coulo The Destern	
	49-52	Red Sox In The Postseas	
	53-225		aders350-352
Ked Sox Roster and Pronunciation	Guide226-227	Yearly Postseason Recaps	353-393
2021 In Review		Player Development	
Season Recap and Highlights	229-233		g Staffs396-407
	234-240		407
	241	Minor League Affiliates	408-42
Transactions	242-244	Red Sox Minor League Players	422-451
Opponents	245-254		454-455
			1111dy 30dd1402 404
			-1111dy 30dd1
		0.11.11.11.11.11.11.11.11.11.11.11.11.11	,
Jonathan Araúz54	Austin Davis96	Ronaldo Hernández137	Chris Sale179
Individual Player Bios Jonathan Araúz54 Christian Arroyo56	Rafael Devers98	Rich Hill139	Chris Sale179 Yolmer Sánchez186
Jonathan Araúz54 Christian Arroyo56 Roldani Baldwin59	Rafael Devers98 Jake Diekman105	Rich Hill139 Derek Holland144	Chris Sale
Jonathan Araúz 54 Christian Arroyo 56 Roldani Baldwin 59 Matt Barnes 60	Rafael Devers 98 Jake Diekman 105 Jeter Downs 108	Rich Hill	Chris Sale
Jonathan Araúz 54 Christian Arroyo 56 Roldani Baldwin 59 Matt Barnes 60 Eduard Bazardo 64	Rafael Devers 98 Jake Diekman 105 Jeter Downs 108 Jarren Duran 110	Rich Hill	Chris Sale
Jonathan Araúz	Rafael Devers	Rich Hill 139 Derek Holland 144 Tanner Houck 147 Brian Keller 150 Zack Kelly 151	Chris Sale
Jonathan Araúz .54 Christian Arroyo .56 Roldani Baldwin .59 Matt Barnes .60 Eduard Bazardo .64 Brayan Bello .65 Xander Bogaerts .66	Rafael Devers .98 Jake Diekman .105 Jeter Downs .108 Jarren Duran .110 Nathan Eovaldi .112 Michael Feliz .117	Rich Hill 139 Derek Holland 144 Tanner Houck 147 Brian Keller 150 Zack Kelly 151 Christian Koss 152	Chris Sale 179 Yolmer Sánchez 186 Hirokazu Sawamura 188 John Schreiber 190 Connor Seabold 192 Travis Shaw 194 Christin Stewart 197
Jonathan Araúz .54 Christian Arroyo .56 Roldani Baldwin .59 Matt Barnes .60 Eduard Bazardo .64 Brayan Bello .65 Xander Bogaerts .66 Silvino Bracho .72	Rafael Devers 98 Jake Diekman 105 Jeter Downs 108 Jarren Duran 110 Nathan Eovaldi 112 Michael Feliz 117 Durbin Feltman 119	Rich Hill. 139 Derek Holland 144 Tanner Houck 147 Brian Keller. 150 Zack Kelly 151 Tistian Koss 152 J.D. Martinez 153	Chris Sale 179 Yolmer Sánchez 186 Hirokazu Sawamura 188 John Schreiber 190 Connor Seabold 192 Travis Shaw 194 Christin Stewart 197 Trevor Story 199
Jonathan Araúz .54 Christian Arroyo .56 Roldani Baldwin .59 Matt Barnes .60 Eduard Bazardo .64 Brayan Bello .65 Xander Bogaerts .66 Silvino Bracho .72 Jackie Bradley Jr. .74	Rafael Devers 98 Jake Diekman 105 Jeter Downs 108 Jarren Duran 110 Nathan Eovaldi 112 Michael Feliz 117 Durbin Feltman 119 Ryan Fitzgerald 120	Rich Hill. 139 Derek Holland 144 Tanner Houck 147 Brian Keller 150 Zack Kelly 151 Christian Koss 152 Martinez 153 Bryan Mata 160	Chris Sale 179 Yolmer Sánchez 186 Hirokazu Sawamura 188 John Schreiber 190 Connor Seabold 192 Travis Shaw 194 Christin Stewart 197 Trevor Story 199 Matt Strahm 203
Jonathan Araúz	Rafael Devers 98 Jake Diekman 105 Jeter Downs 108 Jarren Duran 110 Nathan Eovaldi 112 Michael Feliz 117 Durbin Feltman 119 Ryan Fitzgerald 120 Ralph Garza Jr. 121	Rich Hill. 139 Derek Holland 144 Tanner Houck 147 Brian Keller 150 Zack Kelly 151 Christian Koss 152 J.D. Martinez 153 Bryan Mata 160 Chris Murphy 161	Chris Sale
Jonathan Araúz	Rafael Devers 98 Jake Diekman 105 Jeter Downs 108 Jarren Duran 110 Nathan Eovaldi 112 Michael Feliz 117 Durbin Feltman 119 Ryan Fitzgerald 120 Ralph Garza Jr. 121 Darin Gillies 122	Rich Hill. 139 Derek Holland 144 Tanner Houck 147 Brian Keller. 150 Zack Kelly 151 Christian Koss 152 J.D. Martinez 153 Bryan Mata 160 Chris Murphy 161 Kaleb Ort 162	Chris Sale 179 Yolmer Sánchez 188 Hirokazu Sawamura 188 John Schreiber 190 Connor Seabold 192 Travis Shaw 194 Christin Stewart 197 Trevor Story 199 Matt Strahm 203 Josh Taylor 205 Phillips Valdez 208
Jonathan Araúz	Rafael Devers 98 Jake Diekman 105 Jeter Downs 108 Jarren Duran 110 Nathan Eovaldi 112 Michael Feliz 117 Durbin Feltman 119 Ryan Fitzgerald 120 Ralph Garza Jr. 121 Darin Gillies 122 Jay Groome 123	Rich Hill. 139 Derek Holland 144 Tanner Houck 147 Brian Keller. 150 Zack Kelly 151 Christian Koss 152 JD. Martinez 153 Bryan Mata 160 Chris Murphy 161 Kaleb Ort. 162 James Paxton 163	Chris Sale 179 Yolmer Sánchez 186 Hirokazu Sawamura 188 John Schreiber 190 Connor Seabold 192 Travis Shaw 194 Christin Stewart 197 Trevor Story 199 Matt Strahm 203 Josh Taylor 205 Phillips Valdez 208 Christian Vázquez 210
Jonathan Araúz	Rafael Devers 98 Jake Diekman 105 Jeter Downs 108 Jarren Duran 110 Nathan Eovaldi 112 Michael Feliz 117 Durbin Feltman 119 Ryan Fitzgerald 120 Ralph Garza Jr. 121 Darin Gillies 122 Jay Groome 123 Deivy Grullón 124	Rich Hill. 139 Derek Holland 144 Tanner Houck 147 Brian Keller. 150 Zack Kelly 151 Christian Koss 152 J.D. Martinez 153 Bryan Mata 160 Chris Murphy 161 Kaleb Ort 162 James Paxton 163 Nick Pivetta 167	Chris Sale
Jonathan Araúz	Rafael Devers 98 Jake Diekman 105 Jeter Downs 108 Jarren Duran 110 Nathan Eovaldi 112 Michael Feliz 117 Durbin Feltman 119 Ryan Fitzgerald 120 Ralph Garza Jr. 121 Darin Gillies 122 Jay Groome 123 Deivy Grullón 124 David Hamilton 126	Rich Hill. 139 Derek Holland 144 Tanner Houck 147 Brian Keller. 150 Zack Kelly 151 Christian Koss 152 J.D. Martinez 153 Bryan Mata 160 Chris Murphy 161 Kaleb Ort. 162 James Paxton 163 Nick Pivetta 167 Kevin Plawecki 170	Chris Sale
Jonathan Araúz	Rafael Devers 98 Jake Diekman 105 Jeter Downs 108 Jarren Duran 110 Nathan Eovaldi 112 Michael Feliz 117 Durbin Feltman 119 Ryan Fitzgerald 120 Ralph Garza Jr. 121 Darin Gillies 122 Jay Groome 123 Deviy Grullón 124 David Hamilton 126 Geoff Hartlieb 127	Rich Hill. 139 Derek Holland 144 Tanner Houck 147 Brian Keller. 150 Zack Kelly 151 Christian Koss 152 JD. Martinez 153 Bryan Mata 160 Chris Murphy 161 Kaleb Ort 162 James Paxton 163 Nick Pivetta 167 Kevin Plawecki 170 Roberto Ramos 173	Chris Sale 179 Yolmer Sánchez 186 Hirokazu Sawamura 188 John Schreiber 190 Connor Seabold 192 Travis Shaw 194 Christin Stewart 197 Trevor Story 199 Matt Strahm 203 Josh Taylor 205 Phillips Valdez 208 Christian Vázquez 210 Alex Verdugo 214 Michael Wacha 217 Garrett Whitlock 220
Jonathan Araúz	Rafael Devers 98 Jake Diekman 105 Jeter Downs 108 Jarren Duran 110 Nathan Eovaldi 112 Michael Feliz 117 Durbin Feltman 119 Ryan Fitzgerald 120 Ralph Garza Jr. 121 Darin Gillies 122 Jay Groome 123 Deivy Grullón 124 David Hamilton 126 Geoff Hartlieb 127 Darwinzon Hernandez 129	Rich Hill. 139 Derek Holland 144 Tanner Houck 147 Brian Keller. 150 Zack Kelly. 151 Christian Koss 152 JD. Martinez 153 Bryan Mata 160 Chris Murphy 161 Kaleb Ort. 162 James Paxton 163 Nick Pivetta 167 Kevin Plawecki 170 Roberto Ramos 173 Rob Refsnyder 174	Chris Sale
Jonathan Araúz54	Rafael Devers 98 Jake Diekman 105 Jeter Downs 108 Jarren Duran 110 Nathan Eovaldi 112 Michael Feliz 117 Durbin Feltman 119 Ryan Fitzgerald 120 Ralph Garza Jr. 121 Darin Gillies 122 Jay Groome 123 Devy Grullón 124 David Hamilton 126 Geoff Hartlieb 127	Rich Hill. 139 Derek Holland 144 Tanner Houck 147 Brian Keller. 150 Zack Kelly 151 Christian Koss 152 JD. Martinez 153 Bryan Mata 160 Chris Murphy 161 Kaleb Ort 162 James Paxton 163 Nick Pivetta 167 Kevin Plawecki 170 Roberto Ramos 173	Chris Sale
Jonathan Araúz	Rafael Devers 98 Jake Diekman 105 Jeter Downs 108 Jarren Duran 110 Nathan Eovaldi 112 Michael Feliz 117 Durbin Feltman 119 Rapa Fitzgerald 120 Ralph Garza Ir. 121 Darin Gillies 122 Jay Groome 123 Deivy Grullón 124 David Hamilton 126 Geoff Hartlieb 127 Darwinzon Hernandez 129 Kiké Hernández 131	Rich Hill. 139 Derek Holland 144 Tanner Houck 147 Brian Keller. 150 Zack Kelly. 151 Christian Koss 152 JD. Martinez 153 Bryan Mata 160 Chris Murphy 161 Kaleb Ort. 162 James Paxton 163 Nick Pivetta 167 Kevin Plawecki 170 Roberto Ramos 173 Rob Refsnyder 174	Chris Sale
Jonathan Araúz	Rafael Devers 98 Jake Diekman 105 Jeter Downs 108 Jarren Duran 110 Nathan Eovaldi 112 Michael Feliz 117 Durbin Feltman 119 Ryan Fitzgerald 120 Ralph Garza Jr. 121 Darin Gillies 122 Jay Groome 123 Deivy Grullón 124 David Hamilton 126 Geoff Hartlieb 127 Darwinzon Hernandez 129 Kiké Hernández 131	Rich Hill 139 Derek Holland 144 Tanner Houck 147 Brian Keller 150 Zack Kelly 151 Christian Koss 152 JD. Martinez 153 Bryan Mata 160 Chris Murphy 161 Kaleb Ort 162 James Paxton 163 Nick Pivetta 167 Kevin Plawecki 170 Roberto Ramos 173 Rob Refsnyder 174 Hansel Robles 176	Chris Sale 179 Yolmer Sánchez 186 Hirokazu Sawamura 188 John Schreiber 190 Connor Seabold 192 Travis Shaw 194 Christin Stewart 197 Trevor Story 199 Matt Strahm 203 Josh Taylor 205 Phillips Valdez 208 Christian Vazquez 210 Alex Verdugo 214 Michael Wacha 217 Garrett Whitlock 220 Josh Winckowski 223 Connor Wong 224
Jonathan Araúz	Rafael Devers 98 Jake Diekman 105 Jeter Downs 108 Jarren Duran 110 Nathan Eovaldi 112 Michael Feliz 117 Durbin Feltman 119 Raph Fitzgerald 120 Ralph Garza Ir 121 Darin Gillies 122 Jay Groome 123 Deivy Grullón 124 David Hamilton 126 Geoff Hartlieb 127 Darwinzon Hernandez 129 Kiké Hernández 131	Rich Hill. 139 Derek Holland 144 Tanner Houck 147 Brian Keller. 150 Zack Kelly 151 Christian Koss 152 J.D. Martinez 153 Bryan Mata 160 Chris Murphy 161 Kaleb Ort 162 James Paxton 163 Nick Pivetta 167 Kevin Plawecki 170 Roberto Ramos 173 Rob Refsnyder 174 Hansel Robles 176	Chris Sale
Jonathan Araúz	Rafael Devers 98 Jake Diekman 105 Jeter Downs 108 Jarren Duran 110 Nathan Eovaldi 112 Michael Feliz 117 Durbin Feltman 119 Ryan Fitzgerald 120 Ralph Garza Jr. 121 Darin Gillies 122 Jay Groome 123 Deivy Grullón 124 David Hamilton 126 Geoff Hartlieb 127 Darwinzon Hernandez 129 Kiké Hernández 131 *Y ** **Payor Lost in Expansis* ** ** ** ** ** ** ** ** **	Rich Hill 139 Derek Holland 144 Tanner Houck 147 Brian Keller 150 Zack Kelly 151 Christian Koss 152 JD. Martinez 153 Bryan Mata 160 Chris Murphy 161 Kaleb Ort 162 James Paxton 163 Nick Pivetta 167 Kevin Plawecki 170 Roberto Ramos 173 Rob Refsnyder 174 Hansel Robles 176 on Drafts 227 ers vs. Red Sox 249 wway Park 251	Chris Sale

2022 Boston Red Sox Media Guide

Produced by the Red Sox Baseball Communications & Media Relations Department: Abby Murphy, Justin Long, Bryan Loor-Almonte, Kyle Montemagno, and Devin Benson. Additional Contributions: Zineb Curran, Adam Grossman, and Pam Kenn. Printing: MassPrinting. Cover Design: Nick Sciarratta. Additional Design: Tim Heintzelman, Marissa McClain, and Wande Salako. Photography: Billie Weiss, Maddie Malhotra, Michael Ivins, Cindy Loo, Brita Meng-Outzen, Matthew Thomas, Reginald Thomas II, Cameron Pollack, Kathryn Riley, Sarah Stier, and Brearley Collection. Statistical Assistance: Elias Sports Bureau, Baseball-Reference.com, and Major League Baseball. Copyright Boston Red Sox, @2022. All rights reserved.

The Red Sox Remember

We were saddened to hear of the passings of the following members of the Red Sox family.



DON GILE, 85, on 3/5/21 in Stillwater, OK. The former catcher and first baseman played 58 games in parts of 4 seasons with Boston from 1959-62.



RHEAL CORMIER, 53, on 3/8/21 in Cap-Pele, New Brunswick. The former left-handed pitcher spent 3 seasons with Boston (1995, 1999-2000) as part of a 16-year big league career.



CHUCK SCHILLING, 83, on 3/30/21 in West Chester, PA. The former second baseman spent 5 seasons (1961-65) with the Red Sox. He received the Red Sox MVP Award from the Boston BBWAA as a rookie in 1961.



JOHN KANEB, 86, on 8/29/21 in Manchester-by-the-Sea, MA. A lifelong Red Sox fan and a Red Sox limited partner, he was also the chairman and CEO of HP Hood LLC for many years.



AL GREEN, 94, on 9/4/21 in his native home of Barbados. Al became a member of the Red Sox Hall of Fame in 2018 as a non-uniform inductee. He was a part of the organization for 48 years as an usher and customer service representative.



TONY TORCHIA, 78, on 9/24/21 in Florida. He spent 23 years in the Red Sox organization as a player, coach, and manager for various affiliates. Tony also served as the Red Sox bullpen coach in 1985, his only year in the majors. He is the only person who served as a player, coach, and manager of the Pawtucket Red Sox, the former Triple-A affiliate.



CHUCK HARTENSTEIN, 79, on 10/2/21 in Austin, TX. The former right-handed pitcher made 17 relief appearances for Boston in 1970 as part of his 6-season major league career (1966-70, '77).



BOB NEUMEIER, 70, on 10/23/21, in Plymouth, MA. In addition to his national TV work with NBC Sports and ESPN, the longtime sports broadcaster spent time with Boston-area media outlets such as WBZ-TV, WEEI, and Comcast SportsNet New England (Now NBC Sports Boston).



JERRY REMY, 68, on 10/30/21. A native of Somerset, MA, he logged 40 years of service to the Red Sox as a player (1978-84), minor league coach (1986), and broadcaster (1988-2021). Among numerous honors, Remy was elected to the Red Sox Hall of Fame in 2006 and as the honorary President of Red Sox Nation in 2007.



DUANE WILSON, 87, on 11/9/21 in Wichita, KS. The former left-handed pitcher spent 8 minor league seasons in the Red Sox organization from 1952-59, also appearing in 2 games for the major league club.



JULIO LUGO, 45, on 11/15/21 in Santo Domingo, DR. He played 12 seasons in the majors, including 3 with the Red Sox from 2007-09. The 2007 World Series champion hit .251 (236-for-940) with 10 HR and 103 RBI in 266 games. He batted .385 (5-for-13) in 4 games for Boston in the 2007 World Series vs. Colorado.



DON DEMETER, 86, on 11/29/21 in Oklahoma City, OK. The former outfielder spent 2 of his 11 major league seasons with the Red Sox, playing in 93 games for Boston from 1966-67. He played in 20 games for the Red Sox during their 1967 Impossible Dream season.



TOMMY MATCHICK, 78, on 1/4/22 in Sylvania, OH. The former infielder played in 10 games for the Red Sox in 1970, as part of his 6-season major league career from 1967-72.



JIM CORSI, 60, on 1/4/22 in Bellingham, MA. The former right-handed pitcher spent 3 of his 10 major league seasons with the Red Sox. In 134 appearances with Boston, the Massachusetts native was 9-7 with 2 saves and a 3.35 ERA. Jim also spent time with NESN as an analyst for Red Sox games following his playing career.



JEREMY GIAMBI, 47, on 2/9/22 in Claremont, CA. A former outfielder and designated hitter, Giambi played 50 games for the Red Sox during the 2003 season, capping off his 6-year major league career (1998-2003).



IKE DELOCK, 92, on 2/28/21 in Raleigh, NC. The former right-hander spent parts of each of his 11 major league seasons with Boston (1952-53, '55-63), posting a 4.01 ERA in 322 games for the Sox.



DONNY BOWES, 58, on 3/11/21 in Quincy, MA. He was a member of the Red Sox security department for 15 years, most recently as a supervisor. Donny was beloved by countless co-workers, media, and fans at Fenway Park.

THE OFFICIAL APP OF FENWAY PARK





Key Features:

- · Purchase, access and manage your digital tickets.
- . Check-in offers, rewards, and personalized history for ballparks visited.
- · Team schedule, directions and parking information, stadium features and more.
- Interactive concourse maps and directory, including food and drinks menus.



© 2022 MLB. Major League Baseball trademarks and copyrights are used with permission of Major League Baseball. Visit MLB.com.

Any other marks used herein are trademarks of their respective owners. Photos: Getty Images.

Fenway Sports Group

For over 20 years, Fenway Sports Group (FSG) has taken cherished and iconic clubs to historic heights. The company's stewardship philosophy focuses on preserving, protecting, and enhancing the organizations it acquires while creating new companies that solve for the unique needs of its businesses and industry. FSG's success is rooted in the talent and skill of the individuals who run its various enterprises and excel at skillfully combining modern innovation with history and tradition.

What began as a group of like-minded investors in 2001 with the acquisition of the Boston Red Sox, Fenway Park, and the New England Sports Network (NESN) has since grown into a global portfolio featuring some of the most iconic brands and venues in sports. Initially guided by a desire to break an age-old curse, renovate one of baseball's oldest operating ballparks, and reinvigorate a team renowned for its passionate fan base and unreached potential, FSG now stands as a global sports, marketing, media, entertainment, and real estate company.

Anchored by three iconic clubs in the Red Sox, Liverpool Football Club (LFC), and the Pittsburgh Penguins, the FSG portfolio also includes a 50 percent stake in NASCAR's Roush Fenway Keselowski (RFK) Racing and 80 percent of NESN. Additionally, FSG has founded and built two companies. In 2004, it established global sports marketing and consulting firm Fenway Sports Management (FSM), and a year later, created Fenway Sports Group Real Estate (FSGRE) to oversee the acquisition, development, and management of FSG properties in the Fenway neighborhood of Boston and in Southwest Florida.

Winning championships is at the core FSG's success and global expansion. An embrace of analytics along with a deep respect for the intangibles of sports that go beyond the realm of data and science has enabled the company to breathe new life into two teams and acquire a third poised for even greater success. The Red Sox have amassed four World Series Championships during FSG's tenure, one of which ended an 86-year drought. In less than a decade, FSG reinstated LFC to its rightful place atop the football world with an En-



glish Premier League title, a European Cup title, and the FIFA Club World Cup.

Equally important to FSG's championship success has been the care, art, and investment that have gone into transforming two of the world's most beloved and hallowed sports venues. Fenway Park and Anfield Stadium, dismissed as relics of a prior era, are now spectacular year-round entertainment destinations that preserve the charm and integrity with which they were built over a century ago.

The leaders of FSG believe that they are not so much owners but stewards of a public trust with a direct responsibility to the fans and supporters who represent the soul of these franchises, as well as to the communities the teams call home. With more than \$100 million in charitable contributions through the Red Sox Foundation and averaging over £1 million per season in fundraising for local communities through the LFC Foundation, FSG has helped transform a tradition of giving into exemplary models of sports philanthropy, creating two of the most socially conscience clubs in sports.

In March 2021, FSG signaled its desire for further expansion and brought on new investors RedBird Capital, LeBron James, and Maverick Carter. Six months later, FSG was one of four companies that made a significant minority investment in The SpringHill Company (TSHC), a thriving content company defined by the empowerment of creators and athletes and led by James and Carter.

Ten years after entering the global stage with the purchase of Liverpool Football Club, FSG continued to realize its plans for growth by joining a new sport and market when it gained a controlling interest in the Pittsburgh Penguins. As a premier National Hockey League franchise with a rich history, vibrant fan base, and an enduring commitment to the local community, the five-time Stanley Cup Championship team fit perfectly into FSG's investment thesis of acquiring blue chip sports properties.

While the next chapter of FSG's evolution continues to be written, the company's core aspirations remain unchanged: an insatiable desire to win championships, an ingrained commitment to be active participants in its communities, and a dedication to honor the spirit and intensity of a global fan base that has the power to change the course of any given game. With these fundamental commitments, FSG hopes to leave each of its organizations stronger for the next generation.

Fenway Sports Group, Continued



FENWAY SPORTS GROUP LEADERSHIP

John W. Henry (Principal Owner) Thomas C. Werner (Chairman) Michael Gordon (President) David Ginsberg & Phillip H. Morse (Vice Chairmen)

Ed Weiss (EVP/Corporate Strategy & General Counsel) Greg Morris (Special Advisor to the Chief Financial Officer)

FENWAY SPORTS GROUP PARTNERS

Theodore Alfond	Linda Pizzuti Henry	Bruce Rauner
William Alfond	Jimmy Iovine	RedBird Capital Partners
Arctos Sports Partners	Mitchell Jacobson	Frank Resnek
Maverick Carter	LeBron James	Laura Trust
Thomas R. DiBenedetto	Gary Kaneb	Paul Wachter
Michael Egan	Sam Kennedy	Herb Wagner
Patrick Egan	Seth Klarman	Richard W. Warke
Chris Fillo	Larry Lucchino	Teddy Werner
David Ginsberg	Henry McCance	Thomas C. Werner
Michael Gordon	Phillip H. Morse	
John W. Henry	Michael Pucker	

FENWAY SPORTS GROUP PROPERTIES

Boston Red Sox (Sam Kennedy, President & CEO) Fenway Sports Management (Mark Lev, President) FSG Real Estate (Jonathan Gilula, Managing Director) Liverpool Football Club (Billy Hogan, CEO) New England Sports Network (Sean McGrail, President & CEO)

Pittsburgh Penguins (David Morehouse, President & CEO)

RFK Racing (Steve Newmark, President)

Red Sox in the Community

20 Years of the Red Sox Foundation

For 20 years, the **Red Sox Foundation** has been uniquely positioned to leverage the iconic brand of the Boston Red Sox and harness the passion of the greatest fans in baseball to make lasting impact in our communities. Immediately after taking ownership of the Red Sox in 2002, John Henry, Tom Werner, Larry Lucchino and their partners founded and funded the Red Sox Foundation as part of their philanthropic commitment and responsibility.

Today, the Foundation is one of the largest team charities in Major League Baseball, strategically using its platform to be a leading source of hope and positivity off the field. By coupling our year-round, direct-service programming with our grant-making initiatives and core partnerships, we utilize a unique model as a 501(c)3 nonprofit organization to effectively triple our impact in New England and Lee County, Florida. With the generosity of Red Sox Nation, our work has transformed and saved lives, resulting in a total investment of over \$104 million since 2002.

Our mission remains the same two decades later—to make a difference in the lives of youth, families, Veterans, and communities in need by improving health, educational, and recreational opportunities. To create a strong pathway forward, the Foundation will prioritize two critical initiatives as part of its innovative direct-service programming and giving; growing the game of youth baseball and softball, and expanding access and opportunity to high quality educational resources.

The Red Sox Foundation has donated to over 2,000 organizations since its creation in 2002, and is focused on making a difference in the lives of children, families, veterans, and communities in need by improving their health, education, and recreational opportunities. Through partnerships with best-in-class organizations in health care, the Red Sox have helped raised over \$156 million for cancer treatment and research for The Jimmy Fund, supported more than 25,000 veterans and their families suffering from the "invisible wounds of war" with the Home Base Program, and helped the Dimock Center serve over 20,000 patients annually with health and human services. The Foundation's self-run education and youth baseball and softball programs have supported 325 Boston Public School students with college scholarships and mentorships through its Red Sox Scholars program, awarded over 1,500 scholarships to graduating high school seniors in New England and Lee County, and provided access and opportunity for more than 2,000 urban youth to play baseball and softball through its RBI program.

The Red Sox became the first 2-time winner of the **Allan H. Selig Award for Philanthropic Excellence**. The club earned the inaugural award in 2010 for the Red Sox Scholars program, then won again in 2019 for the Home Base program.



RED SOX FOUNDATION BOARD

Thomas C. Werner (Chairman)

Maverick Carter

David Friedman (Counsel & Clerk)

Chad Gifford

Linda Pizzuti Henry

Bridget Terry Long

Sean McGrail

Jill Shah

Tim Wakefield (Honorary Chairman)

Linda Whitlock

Tim Zue (Treasurer)

Red Sox in the Community, Continued

The Red Sox and the Jimmy Fund: Teammates for Life

No cause is more deeply rooted in the fiber of the Red Sox than the fight against cancer. It was that way when Ted Williams would visit the young patients of legendary doctor Sidney Farber on his way to Fenway Park in the 1940s, it is that way today, and it will remain that way until cancer has been vanquished.

The enduring partnership between the Red Sox and the Jimmy Fund, which officially started in 1953, has raised more than \$156 million for cancer treatment and research. As the partnership's primary fundraising initiative, the annual Red Sox Jimmy Fund Radio-Telethon on WEEI and NESN has raised more than \$61 million since the telethon's inception in 2002.

Over the years, the partnership between the Red Sox and the Jimmy Fund has been strengthened by countless interactions between players and patients, whether in the clinic's playroom, beside hospital beds, or in front of the Red Sox' dugout at Fenway Park. In 2003, Jimmy Fund teens visited Fenway South in Fort Myers, FL, in what became an annual trip that provided the children with a VIP weekend experience during spring training. During the COVID-19 pandemic, the Red Sox and the Jimmy Fund adapted to the unprecedented times, temporarily replacing in-person visits with virtual programming, including "Bingo Nights" with Red Sox players.

Ted Williams' final visit to the Jimmy Fund Clinic was in July 1999, just before MLB's All-Star game at Fenway Park. Red Sox players have carried that torch in the 21st century, including pitcher Nathan Eovaldi, who served as the team's Jimmy Fund captain in 2021 and will once again hold that role in 2022.









Social Justice, Equity, and Inclusion

In early June of 2020, Red Sox President & CEO Sam Kennedy wrote a call to action to our front office and our fans outlining the organization's commitment to racial justice. The note stated that we stand with those who are working to achieve racial equity, recognized that we have work to do ourselves, and spoke of our obligation to amplify the voices of those who share our values, but may not share our platform.

Since that memo, we have collected and communicated resources, celebrated holidays that were admittedly new to many of us, disclosed the number of incidents at Fenway Park involving racial slurs, and supported the efforts of our players and coaches in the important work that they are doing in this space.

With this renewed focus on social justice, equity and inclusion on and off the field, the Red Sox and Red Sox Foundation determined the most effective way for our organization to effect change was by focusing our efforts internally, within our own organization. While we continue to use Red Sox and Red Sox Foundation public platforms to promote racial and social justice causes that align with our core values, the bulk of our work is focused on ways to promote diversity, equity and inclusion within our ballpark and front office and with our field staff.

Our work will be ongoing and will encompass the vision of the Red Sox and Red Sox Foundation to build a more just, equitable community for all.

Red Sox in the Community, Continued

The Home Base Program

When the Red Sox went to Washington, D.C., in the aftermath of their World Series victories in 2004, 2007, 2013, and 2018, they did so at the invitation of the White House, Presidents Bush, Obama and Trump paying tribute to their success. The Sox appreciated the honor, but the trips to the nation's capital would take on a deeper and more lasting meaning, one inspired by their visits after each ceremony to the military personnel recovering from their wounds in the Walter Reed Army Medical Center and associated hospitals.

The Red Sox, to a man, were profoundly affected by the courageous men and women they met, and Chairman Tom Werner was moved to find a way that the ball club could make a positive impact on the lives of those who had given so much in service to their country. His vision, as Chairman of the Red Sox Foundation, inspired the club to partner with Massachusetts General Hospital to create the Home Base Program.

Along with the team's decades-long commitment to the Jimmy Fund, the Home Base Program has become a focal point of the team's community outreach, one that has provided an extraordinary support system to wounded veterans and their families.

The Home Base Program is the first partnership of its kind in the nation between an academic medical center and a Major League Baseball team. As a National Center of Excellence, Home Base operates the largest private-sector clinic in the nation devoted to healing invisible wounds such as post-traumatic stress disorder and traumatic brain injury. Since its inception, Home Base has served more than 25,000 veterans and family members with care and support, provided over 79,000 on-line and in-person training sessions to clinicians, educators, first responders and community members nationally, and remains at the forefront of discovering new treatments. In September 2018, Home Base officially opened the doors to its new, state-of-the-art facility in the Charlestown Navy Yard. The center has doubled Home Base's capacity, providing the space and resources needed to significantly enhance the mental health care and support services provided to service members, Veterans, and their families.

The Red Sox Foundation to date has raised over \$35 million for the program, with the majority raised through its annual Run to Home Base. The 12th Annual Run To Home Base presented by Raytheon Technologies returned to Fenway Park on September 25, 2021 for the first time since 2019. Over 1,600 participants came together, both in-person and virtually, to raise critical funds for our Veterans, Service Members and their families.





The Red Sox and Dimock: Simply Saving Lives

In the heart of the city, at the soul of its core, sits an institution that tackles the toughest issues. With a mission to heal and uplift individuals and families, Dimock endeavors to redefine the model of a healthy community by creating equitable access to comprehensive health care and education. The Red Sox Foundation, a supporter for 19 years, is one of the largest contributors to Dimock, which serves over 20,000 patients annually with health and human services. John W. Henry—together with more than 200 Front Office employees, including our Baseball Operations Team, Aramark and other corporate sponsors—have personally volunteered at this Roxbury institution. We are proud to champion Dimock and the impact they're making in response to the pandemic to ensure individuals and families continue to have equitable access to critical services.

Red Sox in the Community, Continued

Red Sox Scholars: Education for Life

The mission of our Red Sox Scholars program is to empower Boston's youth to pursue their goals to, through and beyond college by providing mentorship and access to academic, professional and social opportunities. The Red Sox Scholars, presented by Beth Israel Deaconess Medical Center, is a college success program that awards a \$10,000 college scholarship to 12 Boston Public School 7th graders each year. The Foundation then provides academic, professional, and social support to the students for the next nine years to ensure they graduate from college with as little debt as possible and are prepared to enter the workforce, as well as feeling part of a family of resources for years to come. Since the program's creation, the Foundation has engaged and empowered 325 students. The Foundation is proud to welcome its 20th cohort to our Red Sox Scholars family in 2022.



Youth Baseball and Softball Programs: Play Ball for Life

The Red Sox look forward to resuming several youth programs in the future, after a brief hiatus caused by the coronavirus pandemic in 2020 and 2021:

RBI (Reviving Baseball and Softball in Inner Cities): Our vision is for every young person in New England to have access and opportunity to play baseball and softball. As such, the Red Sox Foundation runs the RBI and Jr. RBI Leagues, which annually serve 2,000 boys and girls, ages 5 to 18, in Boston. RBI provides team equipment, uniforms, field access and umpires at no cost to players and their families, and supports a cohort of dedicated coaches who use baseball and softball as a platform to teach core values of teamwork, respect and leadership. In the wake of the COVID-19 pandemic, we pivoted to create the Virtual RBI (vRBI) platform to stay engaged with our youth players, coaches and families, providing access to skills, drills, and valuable resources to stay active and informed during these "remote" months.

YOUTH LEAGUES: The Red Sox Foundation has provided support to Little League and other youth programs across New England. To plan for post-COVID-19 recovery, the Foundation looks forward to expanding its support, resources and trainings for youth coaches and league administrators, particularly in underserved communities.

BOSTON AREA CHURCH LEAGUE: Since 2002, the Red Sox have helped to nurture the Boston Area Church League, which the club created with former Boston Mayor Thomas M. Menino on August 8, 2002. Children played Saturday doubleheaders with pastors as coaches, police as umpires, and assistant district attorneys as volunteers. Several hundred children then enjoyed a Red Sox game at Fenway Park, and relationships created on the ball field carried over into the neighborhoods.

RED SOX CHILDREN'S RETREATS: From 2003-19, the Red Sox helped operate Red Sox Children's Retreats at the Ron Burton Training Village in Hubbardston, MA. In a partnership announced December 13, 2002, shortly before the Boston Patriots' ailing football star passed away, his son and namesake, a longtime member of the Red Sox, brought children from neighborhoods long on asphalt and short on grass to weekends at the verdant camp created by this remarkable sports family. The children used the lure of sports to learn harmony, life skills, love, and fellowship.

LINDOS SUEÑOS: For 15 years beginning in 2004, the Red Sox operated their Lindos Sueños Program, in which Boston-area teens traveled to the Dominican Republic to play baseball and engage in community service projects with their teenage counterparts from the island. More than 100 Boston-area teens have participated. It is a remarkable experience to see how quickly socioeconomic backgrounds and different languages give way to unity through the language and heart of baseball. The Lindos Sueños Program is sponsored by jetBlue.

PLAY BALL EVENTS: In collaboration with MLB, the Foundation's Play Ball Events introduce youth in underserved communities to the game in a fun, informal setting. In 2021, over 900 youth participated in 10 events across New England, including an on-field clinic at Fenway Park for a group of Best Buddies and Special Olympics participants.





Boston Red Sox Front Office Directory

Principal Owner: John W. Henry | Chairman: Thomas C. Werner President and CEO: Sam Kennedy Chief Baseball Officer: Chaim Bloom | General Manager: Brian O'Halloran Special Assistants: Pedro Martinez, David Ortiz, Tim Wakefield

Executive Management Team	Business Affairs
Executive Vice President/Chief Strategy Officer Dave Beeston	Executive Vice President/Chief Operating Officer Jonathan Gilula
Executive Vice President/Ticketing, Concerts & Events Ron Bumgarner	Director, Business & Government AffairsClaire Durant
Executive Vice President/Assistant General Manager Raquel Ferreira	Ballpark Operations
Executive Vice President/Legal & Government Affairs and	Senior Vice President/Ballpark OperationsPete Nesbit
Chief Compliance Officer	Director, Security & Emergency Services
Executive Vice President/Chief Marketing OfficerAdam Grossman	Senior Director, Grounds
Executive Vice President/PartnershipsTroup Parkinson	Assistant Director, Grounds
Executive Vice President/Assistant General Manager Eddie Romero	Senior Manager, Event Security & OperationsMike Gunning
Executive Vice President/Social Impact &	Senior Manager, Security & Game Day OperationsRyan Kozul
Executive Director, Red Sox FoundationRebekah Salwasser	Manager, Event Operations Chris Chirichiello
Executive Vice President/Chief Human Resources Officer Amy Waryas	Specialist, Grounds CrewJedidiah Saverse
Executive Vice President/FSG Corporate Strategy & General CounselEd Weiss	Coordinator, Grounds Crew
Executive Vice President/Chief Financial Officer Tim Zue	Supervisor, Security & Emergency ServicesAngel Santiago
Senior Vice President/Baseball OperationsBen Crockett Senior Vice President/Chief Communications OfficerZineb Curran	Security Coordinator
Senior Vice President/Assistant General Manager Mike Groopman	Vice President/Facilities ManagementJonathan Lister
Senior tree trestaenor issistant General manageriiii milie Groopman	Facilities SuperintendentDonnie Gardiner
Baseball Operations & Administration	Director, Facilities Planning & ServicesAlex Spader
Director, Major League Operations Mike Regan	Manager, Facilities Planning & ServicesRobyn Pacini
Director, Team Travel	Manager, Ballpark Presentation & LogisticsJordan Mendelsohn
Manager, Major League OperationsAlex Gimenez	Coordinator, Ballpark Logistics Paul Boutiette, George Thornton
Executive Assistant/Manager, Staff SupportErin Mylett Cox Senior Director, Club RelationsJack McCormick	Facilities Services Technician
Director, Sports Medicine Services/	Senior Vice President/Fan Services & Entertainment Sarah McKenna
Head Athletic TrainerBrad Pearson	Vice President/Red Sox ProductionsJohn Carter
Home Clubhouse Manager	Chief Engineer
Visiting Clubhouse Manager Edward "Pookie" Jackson	Director, Red Sox Productions Steve Roman
Sports Medicine Administrative Manager Elana Webb	Senior Managers, Red Sox ProductionsLuke Fraser, Kellan Reck,
Baseball Research and Development	Stacey Lamboni
Director, Baseball Systems Mike Ganley	Director, Fan ServicesJovan Holland
Director, Baseball AnalyticsJoe McDonald	Manager, Fan Services
Director, Education and Process Analysis Greg Rybarczyk Principal Developer Eric Edvalson	Fenway Park Tours
Senior Developers, Baseball SystemsFred Hubert,	Vice President/Fenway Park ToursMarcita Thompson
	Senior Manager, Group Tour SalesSarah Farley
Developer, Baseball SystemsDeven Swiergiel	Fenway Park Tours CoordinatorAngel Escalante
Senior Data Architect, Baseball SystemsBill Letson	
Senior Data Architect, Baseball SystemsBill Letson Senior Data Engineer, Baseball SystemsJohn Smith	Florida Business Operations Senior Manager, Florida Business Operations
Senior Data Architect, Baseball SystemsBill Letson Senior Data Engineer, Baseball SystemsJohn Smith Data Engineer, Baseball Systems	Florida Business Operations
Senior Data Architect, Baseball Systems	Florida Business Operations Senior Manager, Florida Business Operations Brennan Whitley Senior Manager, Florida Ballpark OperationsJay Fandel
Senior Data Architect, Baseball Systems	Florida Business Operations Senior Manager, Florida Business OperationsBrennan Whitley Senior Manager, Florida Ballpark OperationsJay Fandel Corporate Communications
Senior Data Architect, Baseball Systems	Florida Business Operations Senior Manager, Florida Business Operations
Senior Data Architect, Baseball Systems	Florida Business Operations Senior Manager, Florida Business Operations
Senior Data Architect, Baseball Systems	Florida Business Operations Senior Manager, Florida Business Operations
Senior Data Architect, Baseball Systems	Florida Business Operations Senior Manager, Florida Business Operations
Senior Data Architect, Baseball Systems	Florida Business Operations Senior Manager, Florida Business Operations
Senior Data Architect, Baseball Systems	Florida Business Operations Senior Manager, Florida Business Operations
Senior Data Architect, Baseball Systems	Florida Business Operations Senior Manager, Florida Business Operations
Senior Data Architect, Baseball Systems	Florida Business Operations Senior Manager, Florida Business Operations
Senior Data Architect, Baseball Systems	Florida Business Operations Senior Manager, Florida Business Operations
Senior Data Architect, Baseball Systems	Florida Business Operations Senior Manager, Florida Business Operations
Senior Data Architect, Baseball Systems	Florida Business Operations Senior Manager, Florida Business Operations
Senior Data Architect, Baseball Systems	Florida Business Operations Senior Manager, Florida Business Operations
Senior Data Architect, Baseball Systems	Florida Business Operations Senior Manager, Florida Business Operations
Senior Data Architect, Baseball Systems	Florida Business Operations Senior Manager, Florida Business Operations
Senior Data Architect, Baseball Systems	Florida Business Operations Senior Manager, Florida Business Operations
Senior Data Architect, Baseball Systems	Florida Business Operations Senior Manager, Florida Business Operations
Senior Data Architect, Baseball Systems	Florida Business Operations Senior Manager, Florida Business Operations
Senior Data Architect, Baseball Systems	Florida Business Operations Senior Manager, Florida Business Operations
Senior Data Architect, Baseball Systems	Florida Business Operations Senior Manager, Florida Business Operations
Senior Data Architect, Baseball Systems	Florida Business Operations Senior Manager, Florida Business Operations
Senior Data Architect, Baseball Systems	Florida Business Operations Senior Manager, Florida Business Operations
Senior Data Architect, Baseball Systems	Florida Business Operations Senior Manager, Florida Business Operations
Senior Data Architect, Baseball Systems	Florida Business Operations Senior Manager, Florida Business Operations
Senior Data Architect, Baseball Systems	Florida Business Operations Senior Manager, Florida Business Operations
Senior Data Architect, Baseball Systems	Florida Business Operations Senior Manager, Florida Business Operations
Senior Data Architect, Baseball Systems	Florida Business Operations Senior Manager, Florida Business Operations
Senior Data Architect, Baseball Systems	Florida Business Operations Senior Manager, Florida Business Operations
Senior Data Architect, Baseball Systems	Florida Business Operations Senior Manager, Florida Business Operations Senior Manager, Florida Bullpark Operations Senior Wice President/Chief Communications Senior Vice President/Chief Communications Officer Senior Vice President/Chief Communications Officer Senior Vice President/Chief Communications Sonya Bhabhalia Executive Administration Special Assistant to the Principal Owner Special Assistant to the Principal Owner Secutive Administration Special Assistant to Michael Gordon, President of FSG Sam Kennedy, President/CEO of Boston Red Sox Jamie Doron Executive Assistant to the Chairman, Boston Red Sox and Boston Red Sox Foundation Secutive Assistant to The Chairman, Boston Red Sox and Boston Red Sox Foundation Secutive Assistant to Principal Owner Executive Personal Assistant to The Henry Family Senior Advisor to the President/CEO Ron Burton Finance, Analytics, and Information Technology Executive Vice President/Financial Officer Finance Senior Vice President/Financial Planning & Operations Neyan Scafidi Director, Payroll & Administration Sofia Paparella Senior Accounting Manager Emily Van Dam Senior Manager, Financial Planning & Operations Rob Winter Manager, Finance & Accounting Sofia Paparella Senior Accounting Manager Emily Van Dam Senior Manager, Financial Planning & Operations Rob Winter Manager, Finance & Accounting Sofia Paparella Senior Accountant Mense Murphy Staff Accountant Specialist, Accountant Specialist, Accounting Operations Julia Fieldsend, Brenna Peterson Business Analytics & Intelligence Vice President, Data, Intelligence & Analytics Sunt Zwald

Boston Red Sox Front Office Directory, Continued

Information Technology	Community, Alumni & Player Relations
Senior Vice President/Information Technology Brian Shield	Senior Vice President/Community, Alumni, & Player RelationsPam Kenn
Vice President, IT OperationsRandy George	Senior Director of Community & Player Relations Sarah Narracci
Vice President, Software Engineering	Manager, Community & Player RelationsOlivia Irving
Assistant Director of IT OperationsRyan Oreste	Coordinator, Alumni Relations & Curator Sarah Coffin
Senior Manager, IT Client SupportElizabeth Barnes	Community Relations CoordinatorNate Montero
Senior Manager, CRM Ben Nickerson	commandy rectations coordinates minimum trace monters
Senior Manager, Network ServicesMatt Salmeri	
Data Architect	Strategy & Business Development
Software EngineerMichael Bottomley	Executive Vice President/Chief Strategy Officer David Beeston
Senior Cyber Security AnalystAriana Giunta	Vice President, Strategy & GrowthSamantha Barkowski
Data and Reporting DeveloperAlexandra Hegge	Associate, Strategy & Growth Paul McCarthy
Help Desk Lead Kevin Tse	Research Analysts Keon Mesghali, Miles Shipp
	Special Assistant, EVP Chief Strategy Officer Lucas Malloy
Government and Neighborhood Affairs	Senior Advisor to the President, Strategic Planning Michael Porter
SVP/Legal & Government Affairs and Special Counsel, FSGDavid Friedman	
Director, Business & Government AffairsClaire Durant	Ticketing, Fenway Park Events, Concerts
Human Bassurasa Q Administration	Executive Vice President/Ticketing, Concerts & Events Ron Bumgarner
Human Resources & Administration	Ticketing
Executive Vice President/Chief Human Resources Officer Amy Waryas	Senior Vice President/TicketingRichie Beaton
Vice President/Human Resources	Senior Vice President/Ticket Services and Operations Naomi Calder
Director, Total Rewards & HR SystemsBenjamin Coakley	Senior Director, Ticket ServicesJenean Rombola
Manager, Human Resources	Director, Season Ticket Services
Talent Acquisition Manager, Baseball OperationsMolly Harris	Assistant Director, Ticket Systems & Administration Matthew VanDeusen
Senior DEI&B Programs Specialist	Senior Manager, Ticket Fulfillment & OperationsPeter Fahey
Benefits & Wellness Specialist	Senior Manager, Ticket Services
Talent Acquisition Specialist, Business Operations	Manager, Ticket Technology & OperationsMatthew Crawford Senior Account Specialist, Season Ticket Services Tarah Reardon
Coordinator, Human Resources	Senior Account Executive, Season Ticket Services Katie Cash
onice services coordinatornicole illidity	Account Executive, Season Ticket Services
Legal	Geomey Guerni,
EVP/FSG Corporate Strategy & General Counsel Ed Weiss	Ticket Settlement Administrator
SVP/Legal & Government Affairs and Special Counsel, FSGDavid Friedman	Ticket Services AssociatesKirby Paulson
Vice President/Assistant General Counsel, FSG Boston Elaine Steward	Kidane Hypolite, John Sullivan
Assistant General Counsel, FSG Boston Iciar Garcia, Mandy Petrillo	Ticket Sales
CounselCameron Hammel	Senior Vice President/Ticket SalesWilliam Droste
Senior Manager, Legal Operations &	Senior Director of Red Sox Sales Academy &
Executive Assistant to General CounselCaitlin Kilcher	Season Ticket Sales David Baggs
Senior Project Manager, IT & Legal Affairs Christina Logee	Senior Director, Group SalesCarl Grider
	Director of Premium Sales & Services Brendan Hankard
Marketing, Creative Services & Communications	Senior Account Executive, Premium Sales & Concerts Kyle Raynor
Executive Vice President/Chief Marketing OfficerAdam Grossman	Account Executive, Premium SalesBen Morse
Marketing	Manager of Premium Sales ServicesCasey Devane
Senior Vice President/Marketing & BroadcastingColin Burch	Premium Sales Services CoordinatorRyann Starnes
Director, MarketingKelsey Doherty	Director, Group Sales & PromotionsTravis Pollio
Senior Manager, Digital MarketingBeatriz Lopez	Senior Account Executive, Group SalesMatt Tieri
Senior Manager, Digital MarketingBeatriz Lopez Senior Coordinator, Digital MarketingBryana Wise	Senior Account Executive, Group Sales Matt Tieri Account Executive, Group Sales Adam Polsky, Seth Shuman
Senior Manager, Digital MarketingBeatriz Lopez Senior Coordinator, Digital MarketingBryana Wise Specialist, Social MediaMaria Schroeder	Senior Account Executive, Group Sales
Senior Manager, Digital Marketing Beatriz Lopez Senior Coordinator, Digital Marketing Bryana Wise Specialits, Social Media Marketing Maria Schroeder Experiential Marketing Coordinator Kendall Ely	Senior Account Executive, Group Sales
Senior Manager, Digital Marketing	Senior Account Executive, Group Sales
Senior Manager, Digital Marketing Beatriz Lopez Senior Coordinator, Digital Marketing Bryana Wise Specialist, Social Media Maria Schroeder Experiential Marketing Coordinator Kendall Ely Creative Services Vice President, Creative Services Tim Heintzelman	Senior Account Executive, Group Sales
Senior Manager, Digital Marketing Beatriz Lopez Senior Coordinator, Digital Marketing Bryana Wise Specialits, Social Media Maria Schroeder Experiential Marketing Coordinator Kendall Ely Creative Services Vice President, Creative Services & Content. Tim Heintzelman Director, Creative Services & Photography Billie Weiss	Senior Account Executive, Group Sales
Senior Manager, Digital Marketing Beatriz Lopez Senior Coordinator, Digital Marketing Bryana Wise Specialist, Social Media Maria Schroeder Experiential Marketing Coordinator Kendall Ely Creative Services Vice President, Creative Services & Content. Tim Heintzelman Director, Creative Services & Photography Billie Weiss Senior Manager, Art Direction Marissa McClain	Senior Account Executive, Group Sales
Senior Manager, Digital Marketing Beatriz Lopez Senior Coordinator, Digital Marketing Bryana Wise Specialist, Social Media Marketing Maria Schroeder Experiential Marketing Coordinator Kendall Ely Creative Services Vice President, Creative Services Vice President, Creative Services & Content. Tim Heintzelman Director, Creative Services & Photography Billie Weiss Senior Manager, Art Direction Marissa McClain Senior Graphic Designer Nick Sciarratta	Senior Account Executive, Group Sales
Senior Manager, Digital Marketing Beatriz Lopez Senior Coordinator, Digital Marketing Bryana Wise Specialist, Social Media Maria Schroeder Experiential Marketing Coordinator Kendall Ely Creative Services Vice President, Creative Services & Content. Tim Heintzelman Director, Creative Services & Photography Billie Weiss Senior Manager, Art Direction Marissa McClain	Senior Account Executive, Group Sales
Senior Manager, Digital Marketing Beatriz Lopez Senior Coordinator, Digital Marketing Bryana Wise Specialist, Social Media Maria Schroeder Experiential Marketing Coordinator Kendall Ely Creative Services Vice President, Creative Services Content Tim Heintzelman Director, Creative Services & Photography Billie Weiss Senior Manager, Art Direction Marissa McClain Senior Graphic Designer Nick Sciarratta Graphic Designer Yewande Salako	Senior Account Executive, Group Sales
Senior Manager, Digital Marketing Beatriz Lopez Senior Coordinator, Digital Marketing Bryana Wise Specialist, Social Media Maria Schroeder Experiential Marketing Coordinator Kendall Ely Creative Services Vice President, Creative Services Content Tim Heintzelman Director, Creative Services & Photography Billie Weiss Senior Manager, Art Direction Marissa McClain Senior Graphic Designer Nick Sciarratta Graphic Designer Yewande Salako Staff Photographer Madeline Malhotra Baseball Communications & Media Relations Director, Baseball Communications &	Senior Account Executive, Group Sales
Senior Manager, Digital Marketing Beatriz Lopez Senior Coordinator, Digital Marketing Bryana Wise Specialist, Social Media Marketing Maria Schroeder Experiential Marketing Coordinator Kendall Ely Creative Services Vice President, Creative Services & Content. Tim Heintzelman Director, Creative Services & Photography Billie Weiss Senior Manager, Art Direction Marissa McClain Senior Graphic Designer Yewande Salako Staff Photographer Madeline Malhotra Baseball Communications & Media Relations Director, Baseball Communications & Media Relations Director, Baseball Communications & Media Relations Media Relations Abby Murphy, Justin Long	Senior Account Executive, Group Sales
Senior Manager, Digital Marketing Beatriz Lopez Senior Coordinator, Digital Marketing Bryana Wise Specialist, Social Media Marketing Maria Schroeder Experiential Marketing Coordinator Kendall Ely Creative Services Vice President, Creative Services Vice President, Creative Services & Content. Tim Heintzelman Director, Creative Services & Photography Billie Weiss Senior Manager, Art Direction Marissa McClain Senior Graphic Designer Nick Sciarratta Graphic Designer Yewande Salako Staff Photographer Madeline Malhotra Baseball Communications & Media Relations Director, Baseball Communications & Media Relations Senior Manager, Baseball Communications & Senio	Senior Account Executive, Group Sales
Senior Manager, Digital Marketing Beatriz Lopez Senior Coordinator, Digital Marketing Bryana Wise Specialist, Social Media Marketing Coordinator Maria Schroeder Experiential Marketing Coordinator Kendall Ely Creative Services Vice President, Creative Services & Content. Tim Heintzelman Director, Creative Services & Photography Billie Weiss Senior Manager, Art Direction Marissa McClain Senior Graphic Designer Nick Sciarratta Graphic Designer Yewande Salako Staff Photographer Madeline Malhotra Baseball Communications & Media Relations Director, Baseball Communications & Media Relations Director, Baseball Communications & Media Relations Director Manager, Baseball Communications & Media Relations Bryan Loor-Almonte	Senior Account Executive, Group Sales
Senior Manager, Digital Marketing Beatriz Lopez Senior Coordinator, Digital Marketing Bryana Wise Specialist, Social Media Marketing Maria Schroeder Experiential Marketing Coordinator Kendall Ely Creative Services Vice President, Creative Services & Content. Tim Heintzelman Director, Creative Services & Photography Billie Weiss Senior Manager, Art Direction Marissa McClain Senior Graphic Designer Newaden Selako Staff Photographer Madeline Malhotra Baseball Communications & Media Relations Director, Baseball Communications & Media Relations Director, Baseball Communications & Media Relations Director, Baseball Communications & Media Relations Senior Manager, Baseball Communications & Media Relations Bryan Loor-Almonte Specialist, Baseball Communications & Bryan Loor-Almonte Specialist, Baseball Communications & Bryan Loor-Almonte	Senior Account Executive, Group Sales
Senior Manager, Digital Marketing Beatriz Lopez Senior Coordinator, Digital Marketing Bryana Wise Specialist, Social Media Marketing Marketing Maria Schroeder Experiential Marketing Coordinator Kendall Ely Creative Services Vice President, Creative Services Vice President, Creative Services & Content. Tim Heintzelman Director, Creative Services & Photography Billie Weiss Senior Manager, Art Direction Marissa McClain Senior Graphic Designer Nick Sciarratta Graphic Designer Yewande Salako Staff Photographer Madeline Malhotra Baseball Communications & Media Relations Director, Baseball Communications & Media Relations Director, Baseball Communications & Media Relations Senior Manager, Baseball Communications & Media Relations Specialist, Baseball Communications & Kyle Montemagno	Senior Account Executive, Group Sales
Senior Manager, Digital Marketing Beatriz Lopez Senior Coordinator, Digital Marketing Bryana Wise Specialist, Social Media Marketing Social Media Maria Schroeder Experiential Marketing Coordinator Kendall Ely Creative Services Vice President, Creative Services & Content. Tim Heintzelman Director, Creative Services & Photography Billie Weiss Senior Manager, Art Direction Marissa McClain Senior Graphic Designer Nick Sciarratta Graphic Designer Yewande Salako Staff Photographer Madeline Malhotra Baseball Communications & Media Relations Director, Baseball Communications & Media Relations Bryan Loor-Almonte Specialist, Baseball Communications & Kyle Montemagno Coordinator, Baseball Communications & Kyle Montemagno	Senior Account Executive, Group Sales
Senior Manager, Digital Marketing Beatriz Lopez Senior Coordinator, Digital Marketing Bryana Wise Specialist, Social Media Marketing Maria Schroeder Experiential Marketing Coordinator Kendall Ely Creative Services Vice President, Creative Services & Content. Tim Heintzelman Director, Creative Services & Photography Billie Weiss Senior Manager, Art Direction Marissa McClain Senior Graphic Designer New Madeline Malhotra Graphic Designer Yewande Salako Staff Photographer Madeline Malhotra Baseball Communications & Media Relations Director, Baseball Communications & Media Relations Director, Baseball Communications & Media Relations Senior Manager, Baseball Communications & Media Relations Media Relations Bryan Loor-Almonte Specialist, Baseball Communications & Media Relations Coordinator, Baseball Communications & Media Relations Director Manager, Baseball Communications & Media Relations Director Manager, Baseball Communications & Media Relations Devin Benson Devin Benson	Senior Account Executive, Group Sales
Senior Manager, Digital Marketing Beatriz Lopez Senior Coordinator, Digital Marketing Bryana Wise Specialist, Social Media Marketing Marketing Maria Schroeder Experiential Marketing Coordinator Kendall Ely Creative Services Vice President, Creative Services Vice President, Creative Services & Content. Tim Heintzelman Director, Creative Services & Photography Billie Weiss Senior Manager, Art Direction Marissa McClain Senior Graphic Designer Nick Sciarratta Graphic Designer Media Relations Staff Photographer Madeline Malhotra Baseball Communications & Media Relations Director, Baseball Communications & Media Relations Director, Baseball Communications & Media Relations Senior Manager, Baseball Communications & Media Relations Specialist, Baseball Communications & Media Relations Devin Benson Assistant/Translator, Baseball Communications & Devin Benson Assistant/Translator, Baseball Communications & Devin Benson	Senior Account Executive, Group Sales
Senior Manager, Digital Marketing Beatriz Lopez Senior Coordinator, Digital Marketing Bryana Wise Specialist, Social Media Marketing Maria Schroeder Experiential Marketing Coordinator Kendall Ely Creative Services Vice President, Creative Services & Content. Tim Heintzelman Director, Creative Services & Content. Marissa McClain Senior Manager, Art Direction Marissa McClain Senior Graphic Designer Newade Salako Staff Photographer Madeline Malhotra Baseball Communications & Media Relations Director, Baseball Communications & Media Relations Director, Baseball Communications & Media Relations Director, Baseball Communications & Media Relations Senior Manager, Baseball Communications & Media Relations Media Relations Bryan Loor-Almonte Specialist, Baseball Communications & Media Relations Coordinator, Baseball Communications & Media Relations Director Manager, Baseball Communications & Media Relations Director Manager, Baseball Communications & Media Relations Devin Benson Devin Benson	Senior Account Executive, Group Sales
Senior Manager, Digital Marketing Beatriz Lopez Senior Coordinator, Digital Marketing Bryana Wise Specialist, Social Media Marketing Maria Schroeder Experiential Marketing Coordinator Kendall Ely Creative Services Vice President, Creative Services & Content. Tim Heintzelman Director, Creative Services & Content. Marissa McClain Senior Manager, Art Direction Marissa McClain Senior Graphic Designer Vewande Salako Staff Photographer Madeline Malhotra Baseball Communications & Media Relations Director, Baseball Communications & Media Relations Director, Baseball Communications & Media Relations Senior Manager, Baseball Communications & Media Relations Senior Manager, Baseball Communications & Media Relations Specialist, Baseball Communications & Media Relations Media Relations Director, Baseball Communications & Media Relations Media Relations Devin Benson Assistant/Translator, Baseball Communications & Media Relations Devin Benson Assistant/Translator, Baseball Communications & Carlos Villoria Benítez	Senior Account Executive, Group Sales
Senior Manager, Digital Marketing Beatriz Lopez Senior Coordinator, Digital Marketing Marketing Bryana Wise Specialist, Social Media Marketing Coordinator Kendall Ely Creative Services Vice President, Creative Services Vice President, Creative Services & Content. Tim Heintzelman Director, Creative Services & Photography Billie Weiss Senior Manager, Art Direction Marissa McClain Senior Graphic Designer Nick Sciarratta Graphic Designer Madeline Malhotra Baseball Communications & Media Relations Director, Baseball Communications & Media Relations Osenior Manager, Baseball Communications & Media Relations Specialist, Baseball Communications & Media Relations Devin Benson Assistant/Translator, Baseball Communications & Media Relations Devin Benson Assistant/Translator, Baseball Communications & Media Relations Carlos Villoria Benitez Partnerships	Senior Account Executive, Group Sales
Senior Manager, Digital Marketing Beatriz Lopez Senior Coordinator, Digital Marketing Marketing Bryana Wise Specialist, Social Media Marketing Coordinator Kendall Ely Creative Services Vice President, Creative Services & Content. Tim Heintzelman Director, Creative Services & Photography Billie Weiss Senior Manager, Art Direction Marissa McClain Senior Graphic Designer New Marissa McClain Senior Graphic Designer Wewande Salako Staff Photographer Madeline Malhotra Baseball Communications & Media Relations Director, Baseball Communications & Media Relations Director, Baseball Communications & Media Relations Director, Baseball Communications & Media Relations Senior Manager, Baseball Communications & Media Relations Specialist, Baseball Communications & Media Relations Media Relations Senior Media Relations Specialist, Baseball Communications & Media Relations Senior Manager, Baseball Communications & Media Relations Specialist, Baseball Communications & Media Relations Senior Manager, Manager	Senior Account Executive, Group Sales
Senior Manager, Digital Marketing Beatriz Lopez Senior Coordinator, Digital Marketing Marketing Bryana Wise Specialist, Social Media Marketing Coordinator Kendall Ely Creative Services Vice President, Creative Services & Content. Tim Heintzelman Director, Creative Services & Content. Tim Heintzelman Director, Creative Services & Photography Billie Weiss Senior Manager, Art Direction. Marissa McClain Senior Graphic Designer Newarde Salako Staff Photographer Madeline Malhotra Baseball Communications & Media Relations Director, Baseball Communications & Media Relations Director, Baseball Communications & Media Relations Senior Manager, Baseball Communications & Media Relations Bryan Loor-Almonte Specialist, Baseball Communications & Media Relations Coordinator, Baseball Communications & Media Relations Director, Baseball Communications & Media Relations Senior Manager, Baseball Communications & Media Relations Coordinator, Baseball Communications & Media Relations Coordinator, Baseball Communications & Media Relations Devin Benson Assistant/Translator, Baseball Communications & Media Relations Carlos Villoria Benítez Partnerships Executive Vice President/Partnerships Troup Parkinson Corporate Sponsorships & Client Services	Senior Account Executive, Group Sales
Senior Manager, Digital Marketing Beatriz Lopez Senior Coordinator, Digital Marketing Marketing Bryana Wise Specialist, Social Media Marketing Coordinator Kendall Ely Creative Services Vice President, Creative Services & Content. Tim Heintzelman Director, Creative Services & Photography Billie Weiss Senior Manager, Art Direction Marissa McClain Senior Graphic Designer Nick Sciarratta Graphic Designer Madeline Malhotra Baseball Communications & Media Relations Director, Baseball Communications & Media Relations Devin Baseball Communications & Media Relations Devin Baseball Communications & Media Relations Coordinator, Baseball Communications & Media Relations Devin Benson Assistant/Translator, Baseball Communications & Media Relations Devin Benson Assistant/Translator, Baseball Communications & Media Relations Carlos Villoria Benitez Partnerships Executive Vice President/Partnerships Figure Troup Parkinson Corporate Sponsorships & Client Services Senior Vice President/Partnerships Figure Sponsorships & Client Services Senior Vice President/Partnerships Figure Sponsorships & Client Services Senior Vice President/Partnerships Figure Sponsors Services Figure	Senior Account Executive, Group Sales
Senior Manager, Digital Marketing Beatriz Lopez Senior Coordinator, Digital Marketing Marketing Bryana Wise Specialist, Social Media Marketing Cordinator Kendall Ely Creative Services Vice President, Creative Services Content. Tim Heintzelman Director, Creative Services & Content. Tim Heintzelman Director, Creative Services & Photography Billie Weiss Senior Manager, Art Direction Marissa McClain Senior Graphic Designer New Marissa McClain Senior Graphic Designer Yewande Salako Staff Photographer Madeline Malhotra Baseball Communications & Media Relations Director, Baseball Communications & Media Relations Media Relations Sepecialist, Baseball Communications & Media Relations Media Relations Sepecialist, Baseball Communications & Media Relations Coordinator, Baseball Communications & Media Relations Assistant/Translator, Baseball Communications & Media Relations Devin Benson Assistant/Translator, Baseball Communications & Media Relations Corporate Sponsorships & Client Services Senior Vice President/Client and Sponsor Services Marcell Bhangoo Senior Director, Client Services Sean Walsh	Senior Account Executive, Group Sales
Senior Manager, Digital Marketing Beatriz Lopez Senior Coordinator, Digital Marketing Marketing Bryana Wise Specialist, Social Media Marketing Coordinator Kendall Ely Creative Services Vice President, Creative Services & Content. Tim Heintzelman Director, Creative Services & Content. Tim Heintzelman Director, Creative Services & Photography Billie Weiss Senior Manager, Art Direction. Marissa McClain Senior Graphic Designer Newarde Salako Staff Photographer Madeline Malhotra Baseball Communications & Media Relations Director, Baseball Communications & Media Relations Director, Baseball Communications & Media Relations Director, Baseball Communications & Media Relations Senior Manager, Baseball Communications & Media Relations Specialist, Baseball Communications & Media Relations Coordinator, Baseball Communications & Media Relations Coordinator, Baseball Communications & Media Relations Coordinator, Baseball Communications & Media Relations Cordinator, Baseball Communications & Media Relations Cardos Villoria Benitez Partnerships Executive Vice President/Par	Senior Account Executive, Group Sales
Senior Manager, Digital Marketing Beatriz Lopez Senior Coordinator, Digital Marketing Marketing Bryana Wise Specialist, Social Media Marketing Coordinator Kendall Ely Creative Services Vice President, Creative Services & Content. Tim Heintzelman Director, Creative Services & Photography Billie Weiss Senior Manager, Art Direction Marissa McClain Senior Graphic Designer Nick Sciarratta Graphic Designer Madeline Malhotra Baseball Communications & Media Relations Director, Baseball Communications & Media Relations Devin Benson Assistant/Translator, Baseball Communications & Media Relations Devin Benson Assistant/Translator, Baseball Communications & Media Relations Devin Benson Cordinator, Baseball Communications & Media Relations Devin Benson Assistant/Translator, Baseball Communications & Media Relations Devin Benson Corporate Sponsorships & Client Services Senior Vice President/Partnerships Troup Parkinson Corporate Sponsorships & Client Services Senior Vice President/Partnerships Marrier Bhangoo Senior Director, Client Services Baily Douglass	Senior Account Executive, Group Sales
Senior Manager, Digital Marketing Beatriz Lopez Senior Coordinator, Digital Marketing Marketing Bryana Wise Specialist, Social Media Marketing Coordinator Kendall Ely Creative Services Vice President, Creative Services & Content. Tim Heintzelman Director, Creative Services & Content. Tim Heintzelman Director, Creative Services & Photography Billie Weiss Senior Manager, Art Direction Marissa McClain Senior Graphic Designer Yewande Salako Staff Photographer Madeline Malhotra Baseball Communications & Media Relations Director, Baseball Communications & Media Relations Condinator, Baseball Communications & Media Relations Media Relations Selection Media Relations Director, Baseball Communications & Media Relations Coordinator, Baseball Communications & Media Relations Devin Benson Assistant/Translator, Baseball Communications & M	Senior Account Executive, Group Sales
Senior Manager, Digital Marketing Beatriz Lopez Senior Coordinator, Digital Marketing Marketing Bryana Wise Specialist, Social Media. Maria Schroeder Experiential Marketing Coordinator Kendall Ely Creative Services Vice President, Creative Services & Content. Tim Heintzelman Director, Creative Services & Content. Tim Heintzelman Director, Creative Services & Photography Billie Weiss Senior Manager, Art Direction. Marissa McClain Senior Graphic Designer Newade Salako Staff Photographer Madeline Malhotra Baseball Communications & Media Relations Director, Baseball Communications & Media Relations Director, Baseball Communications & Media Relations Senior Manager, Baseball Communications & Media Relations Specialist, Baseball Communications & Media Relations Media Relations Bryan Loor-Almonte Specialist, Baseball Communications & Media Relations Coordinator, Baseball Communications & Media Relations Media Relations Devin Benson Assistant/Translator, Baseball Communications & Media Relations Cordinator, Baseball Communications & Media Relations Devin Benson Assistant/Translator, Baseball Communications & Media Relations Corporate Sponsorships & Client Services Senior Vice President/Client and Sponsor Services Marcell Bhangoo Senior Director, Cleint Services Senior Vice President/Client and Sponsor Services Marcell Bhangoo Senior Director, Cleint Services Senior Vice President/Partnership & Client Services Senior Vice President/Services Se	Senior Account Executive, Group Sales
Senior Manager, Digital Marketing Beatriz Lopez Senior Coordinator, Digital Marketing Marketing Bryana Wise Specialist, Social Media Marketing Cordinator Kendall Ely Creative Services Vice President, Creative Services & Content. Tim Heintzelman Director, Creative Services & Content. Marissa McClain Senior Manager, Art Direction Marissa McClain Senior Graphic Designer New Madeline Malhotra Graphic Designer Yewande Salako Staff Photographer Madeline Malhotra Baseball Communications & Media Relations Director, Baseball Communications & Media Relations Coordinator, Baseball Communications & Media Relations Devin Benson Assistant/Translator, Baseball Communications & Media Relations Corporate Sponsorships & Client Services Senior Vice President/Partnerships Troup Parkinson Corporate Sponsorships & Client Services Senior Director, Client Services Senior Director, Client Services Senior Director, Client Services Baily Douglass Director, Partnership Services Baily Douglass	Senior Account Executive, Group Sales
Senior Manager, Digital Marketing Beatriz Lopez Senior Coordinator, Digital Marketing Marketing Bryana Wise Specialist, Social Media Marketing Coordinator Kendall Ely Creative Services Vice President, Creative Services & Content. Tim Heintzelman Director, Creative Services & Photography Billie Weiss Senior Manager, Art Direction Marissa McClain Senior Graphic Designer Nick Sciarratta Graphic Designer Madeline Malhotra Baseball Communications & Media Relations Director, Baseball Communications & Media Relations Devin Benson Assistant/Translator, Baseball Communications & Media Relations Coordinator, Baseball Communications & Media Relations Devin Benson Assistant/Translator, Baseball Communications & Media Relations Devin Benson Corparate Sponsorships & Client Services Senior Vice President/Partnerships Troup Parkinson Corparate Sponsorships & Client Services Senior Vice President/Partnerships Manager Senior Vice President/Client Services Director, Dell Technologies Level Director, Partnership Activation Amanda Heglin Senior Manager, Business Development Allison Bucci Lient Services Manager Alexandria Kraus	Senior Account Executive, Group Sales

Red Sox Ownership



John W. Henry, Principal Owner

John W. Henry is in his 21st season as Principal Owner of the Boston Red Sox. Since becoming a steward of the franchise in 2002, the club has won a Major League-best four World Series Championships, claimed five American League East titles, and made 11 postseason appearances. In the 20 years from 2002-21, the Red Sox recorded the fourth-highest winning percentage in baseball (.555), notably setting a franchise record with 108 regular-season wins in 2018.

In addition to the club's on-field success, Mr. Henry and his partners have overseen the preservation and protection of Fenway Park, the oldest operating ballpark in Major League Baseball. Since 2002, the ownership group has invested over \$400 million in improvements, ensuring the ballpark's viability for future generations.

Fulfilling a pledge to be active and engaged members of the Boston and New England community, Mr. Henry and his partners founded and funded the Red Sox Foundation. Since its creation in 2002, the Foundation has grown to become the largest team charity in Major League Baseball and one of the fastest growing in professional sports, earning the "Best Sports Charity" award in 2009 and the "Commissioner's Award for Philanthropic Excellence" in 2010 and 2019.

Mr. Henry takes an active role in league matters and currently serves as Chairman of Major League Baseball's Business Board and is a member of its Executive Council, Labor Policy Committee, and Investment Committee.

Prior to the purchase of the Red Sox, Mr. Henry was chairman and sole owner of the Florida Marlins from 1999 through 2001 and a limited partner of the New York Yankees from 1991 through 2003.

Mr. Henry's 33 years of experience in baseball ownership began in 1989 as chairman and majority owner of the Tucson Toros of the Triple-A Pacific Coast League. He was also one of the founders of the Senior Professional Baseball Association, a Florida winter league composed of retired major league players. He co-owned one of its teams, the West Palm Beach Tropics, for its sole season from 1989 to 1990. The team was managed by former Red Sox "Impossible Dream" manager, Dick Williams.

Mr. Henry is a founder and the principal owner of Fenway Sports Group (FSG), a global sports, marketing, media, entertainment, and real estate company anchored by three iconic clubs, the Boston Red Sox, Liverpool Football Club, and the Pittsburgh Penguins. In addition to his role as control person for all three teams, he also serves as Director of NASCAR's RFK Racing, of which FSG owns a 50 percent stake.

Independent of Fenway Sports Group, Mr. Henry and partner Dave Kaemmer founded iRacing.com in 2004, a company that has grown to become the world's premier motorsport racing simulation portal, offering more racing disciplines than any other online platform.



DED COX OWNEDCHID HICTORY

Outside of his career in sports, Mr. Henry has extensive experience as a founder, manager, and investor. A pioneering trader of commodities futures, for more than 30 years Mr. Henry served as chairman of the John W. Henry & Company, Inc., a global investment management firm he founded in 1981.

In October of 2013, Mr. Henry purchased the Boston Globe becoming the third owner of the largest newspaper in New England. A year later, he assumed the role of publisher, the newspaper's ninth in its history.

Mr. Henry has served on the Board of Directors of the Futures Industry Association (FIA), the National Association of Futures Trading Advisors, and the Managed Futures Trade Association. He was elected to the FIA's Futures Hall of Fame as a recognized leader in alternative asset financial product innovation.

Mr. Henry has served as a board member of the Benson-Henry Institute for Mind Body Medicine at Massachusetts General Hospital and is a former Trustee of Massachusetts General Hospital, Boca Raton Community Hospital, and a former board member of the Library of Congress Trust Fund.

Mr. Henry has received honorary doctorate degrees from

Northeastern University and Boston University. He has also received the Charles Hamilton Houston Justice Award, the Master Entrepreneur of the Year Award in New England, and a lifetime achievement award from Alternative Investment News.

Born in Quincy, Illinois, Mr. Henry spent most of his childhood on the family farm in Forrest City, Arkansas, where his father raised soybeans, corn, and wheat. A Cardinals fan who grew up listening to Harry Caray, Jack Buck, and Joe Garagiola on the radio, Mr. Henry was nine when he saw his first Major League game at Sportsman's Park in St. Louis - the very city where he would see his own Boston Red Sox win the World Series in 2004.

HISTORT
1901-02
1903-04
1904-11
1912-13
1913-16
1917-23
1923-33
1933-76
1976-77
1978-80
1981-86
1987-93
1994-2002
2002-present





Thomas C. Werner, Chairman

Tom Werner, who has been involved in Major League Baseball for more than 30 years and whose love for the Red Sox spans more than five decades, has played a vital role in the team's success on the field, the saving and restoration of Fenway Park, and its difference-making impact in the community.

Werner began his baseball career as leader of the ownership group that purchased the San Diego Padres in 1990, and served as the club's majority owner until December 22, 1994. He subsequently joined forces with John W. Henry and Larry Lucchino to acquire the Red Sox, the only bidders to make saving Fenway Park a cornerstone of their proposal. Together, they and their partners won the right to buy the team on December 20, 2001

and completed the purchase on February 27, 2002. Three years later, after substantial improvements to the ballpark, Werner, Henry, and Lucchino on March 23, 2005 pledged their long-term commitment to Fenway Park, inspiring major investment in the surrounding neighborhood and sparking a remarkable transformation. Because of their vision, Fenway Park in 2012 became the first ballpark to celebrate its 100th anniversary, and with over \$400 million in renovations, its viability as "America's Most Beloved Ballpark" has been assured for years to come.

On the field, the Red Sox have enjoyed considerable success under Henry and Werner. Over their 20 years of ownership, the club the club has won a Major League-best four World Series Championships, claimed five American League East titles, and made 11 postseason appearances. During that span, from 2002-21, the Red Sox recorded the fourth-highest winning percentage in baseball (.555), notably setting a franchise record with 108 regular-season wins in 2018. The team's on-field success has been accompanied by its determination to play a meaningful role in the community. Werner was instrumental in establishing and overseeing the Red Sox Foundation, which has become the largest and one of the fastest-growing team charities in Major League Baseball. Since its creation in 2002, the Red Sox Foundation has donated to more than 5,000 organizations, helped 325 Boston Public School students with college scholarships through the Red Sox Scholars program, and supported thousands of youth baseball programs in Boston and throughout New England with its RBI and Little League programming. Additionally, the Foundation has helped support the critical services provided to over 20,000 individuals each year at The Dimock Center in Roxbury, and through a longstanding and unique partnership that dates back to 1953, the Red Sox have helped the Jimmy Fund raise more than \$156 million for cancer treatment and research at Dana-Farber Cancer Institute. In 2010, the Red Sox were the first organization ever to be awarded Major League Baseball's Allan H. Selig Award for Philanthropic Excellence for the impact of the Red Sox Scholars program on underserved youth in Boston.

Werner spearheaded the creation of the Home Base Program, a partnership between the Red Sox Foundation and Massachusetts General Hospital, following the teams' visits to Walter Reed Medical Center as an adjunct to their World Series ceremonies in the White House. To date, this significant partnership has provided treatment and care to over 25,000 veterans and their families suffering from the "invisible wounds of war," and garnered Werner and the Red Sox a pair of prestigious awards. In recognition of his leadership, Werner was honored with the United States Army's Outstanding Civilian Service Award on October 30, 2014. In November 2019, the Red Sox were once again named recipient of the Allan H. Selig Award for Philanthropic Excellence for the achievements of the Home Base program, making the Red Sox the only organization to win the award twice since its inception in 2010. Most recently, in May of 2021, Werner was presented with the Secretary of Defense Medal for Outstanding Public Service—the second highest award from the head of the Department of Defense—for his efforts in founding the Home Base program.

Like so many Red Sox fans of his generation, Werner's infatuation with the club began in 1967, when as a freshman at Harvard, the New York native was caught up in the team's "Impossible Dream" journey to the World Series. He fell hard, both for the Red Sox and Fenway Park. For his Visual Studies class at Harvard, he created a documentary about Fenway, a project that presaged a phenomenally successful career that has included his enshrinement in the Television Academy Hall of Fame.

Embodying the values of integrity and quality, Werner and his partner, Marcy Carsey, have helped create over 1,600 half-hours of quality primetime comedies. These include: "That 70's Show", "ROSEANNE", "3rd Rock from the Sun", "The Cosby Show", "A Different World", "Cybill" and "Grace Under Fire." The Carsey-Werner partnership is widely regarded as one of the most successful independent television production companies in the history of the medium. Before starting Carsey-Werner, the duo worked for ABC television when they discovered Robin Williams in a comedy club and launched his career in "Mork and Mindy." They also provided opportunities to such talents as Tom Hanks ("Bosom Buddies"), Billy Crystal ("Soap"), Danny DeVito, and Tony Danza (both in "Taxi").

Werner continues to bring new ideas to entertainment. He is currently executive producing the third season of "THE CONNERS," the spinoff of the hit family sitcom, "ROSEANNE," which returned in 2018. "THE CONNERS" is TV's #1 comedy for the 2021 season in total viewers. "SURVIVOR'S REMORSE," a venture in which he partnered with NBA superstar LeBron James, aired for four seasons on the Starz network. In addition, Werner recently produced "ON THE COUNT OF THREE," a film directed by Jerrod Carmichael, which premiered at the 2021 Sundance Film Festival. The film garnered the Waldo Salt Screenwriting Award for best dramatic screenplay.

Born April 12, 1950, Werner in 2001 received the Lifetime Achievement Award from the Producers Guild of America. His company has earned 24 Emmy Awards, 11 People's Choice Awards, and numerous Golden Globes, Humanitas Prizes, and Peabody Awards. In 2000, Werner, Carsey, and their partner Caryn Mandabach joined forces with Geraldine Laybourne and Oprah Winfrey to start Oxygen, a 24-hour cable channel serving the modern woman. Since 2001, when Werner and his partners purchased the Red Sox, Fenway Park, and 80% of the New England Sports Network, NESN has become a highly acclaimed model for regional sports networks throughout the country, the first to broadcast Major League Baseball games in high definition.

Werner has long immersed himself in the work of Major League Baseball and was a leader in the adoption of the wild-card playoff format, of which the 2004 club was an historic beneficiary. He presently serves on Major League Baseball's Business and Media Board and the Competition Committee Board. In January of 2013, for his leadership and dedication to the game, Werner received the Dave Winfield Humanitarian Award from the Professional Baseball Scouts Foundation at the organization's annual "In the Spirit of the Game" Sports and Entertainment Spectacular.

Werner became Chairman of the Liverpool Football Club in 2010. In 2019, Liverpool defeated Premier League rival Tottenham, 2-0, in the UEFA Champions league final in Madrid. Liverpool further solidified its place atop the global elite by winning the FIFA Club World Cup in December 2019 and followed that up by capturing the 2019-20 Premier League title, the club's 19th top flight league championship.

In December 2021, Werner became Chairman of the Pittsburgh Penguins when the hockey team was acquired by Fenway Sports Group, a global sports, marketing, media, entertainment, and real estate company of which Werner is Chairman.

Werner spends much of the year in Boston, where he has a residence. He has served on many boards, including the White House Fellows Commission and the Ron Brown Scholar Program. He currently serves on the National Board for After School All Stars, a program helping more than 90,000 at-risk youth engage in after school activities.





David Ginsberg, Vice Chairman

Mr. Ginsberg became Vice Chairman of the Red Sox upon the club's acquisition on February 27, 2002. Since 2002, he has also been Vice Chairman of Fenway Sports Group (FSG), the holding company that owns the Red Sox, New England Sports Network (NESN), Fenway Sports Management (FSM), and the Liverpool Football Club (LFC), is a partner in Roush Fenway Keselowski Racing (RFK), and owns a controlling interest in the Pittsburgh Penguins. In addition, Mr. Ginsberg is Vice Chairman of LFC and is a partner in FSG. Since the inception of FSG, he has provided advice and assistance to the holding company and its principals on business, financial and commercial and investment banking issues, including actively working on capital events and mergers and acquisitions. Mr. Ginsberg is primarily responsible for arranging, structuring and negotiating FSG's and its subsidiaries' credit facilities. He played

an integral role in the analysis, financing, negotiation, and execution of the acquisitions of the Red Sox, NESN, LFC, RFR and the Penguins. Additionally, he played an integral role in negotiating and executing John Henry's sale of the Florida Marlins in 2002 and the Redbird Capital Partners' investment into FSG in 2021. He had previously been Vice Chairman of the Marlins starting in 1999.

Mr. Ginsberg is also a member of the Overseers Board of the Red Sox Foundation/Massachusetts General Hospital Home Base Program, which is dedicated to improving the lives of veterans who suffer from deployment related stress (PTSD) and traumatic brain injury.

Following FSG's acquisition of LFC at the end of 2010, Mr. Ginsberg became Vice Chairman of LFC and joined FSG on a full time basis through 2014. He was primarily responsible for the close oversight of LFC's business and financial activities. Ginsberg was also primarily responsible for arranging FSG's and its subsidiaries' credit facilities and overseeing interest rate strategy, interactions with lenders, and merger and acquisition activities, and was the point-person primarily responsible for coordinating FSG's real estate strategy and transactions. Ginsberg was also a member of the Board of Directors of Roush Fenway Racing.

In October 2015 Mr. Ginsberg had rejoined Raptor Group, heading up the proposed project to build a new football stadium in Rome for AS Roma until December 2018. He was a Managing Director and a Founding Partner of Raptor Group from 2009-10, an investment management company. From 2006-08 he was the Managing Director of the Special Opportunities Group at Tudor Investment Corp. Ginsberg served as the Special Advisor to the Chairman and as a Director at John W. Henry & Company (JWH) beginning in 1999 until June 2002. Prior to the Marlins and JWH, Mr. Ginsberg was a private investor and consultant. At Global Asset Management (GAM) in London, he started and served as the Managing Director of the Multi-Manager Group, from its inception in 1989 until 1995. This Group was one of the largest fund of hedge funds groups globally during that period. Prior to joining GAM, he was Vice President in charge of the Mergers and Acquisitions Advisory Group at the National Westminster Bank USA, where he began his career as a corporate lender in 1981.

A native of Winthrop, MA, Ginsberg graduated from the Northfield Mount Hermon School and received a BA from Kenyon College. He received an MBA, with a concentration in finance, from the Boston University Graduate School of Management.



Phillip H. Morse, Vice Chairman

Phillip Morse was named Vice Chairman in 2004 and has been a partner in the Boston Red Sox since 2002. Morse grew up in Danvers, MA and has two brothers living in the Boston area. He attended the University of Maine and played baseball for the Black Bears. Upon graduation in 1964, Morse was hired by Liberty Mutual Insurance Company in Boston. In late 1966, he worked in sales for a Glens Falls, NY-based small medical device company. In 1969, Morse founded North American Instrument Corporation, a company focused on the development, manufacturing, and sales of the first transparent fluid delivery system for coronary angiography, the Morse Manifold. By 1994, the firm had grown into NAMIC U.S.A. Corporation, an 800-employee designer and manufacturer of a wide array of medical devices for interventional cardiology and radiology. NAMIC made an initial public

offering in 1991, and established operations in the Commonwealth of Puerto Rico in 1992 and in the Republic of Ireland in 1993. Morse served as NAMIC's Chairman until its sale to Pfizer, Inc. in 1995. Today, NAMIC U.S.A. is a member of the Medline family and after more than 40 years, the Morse Manifold continues to be used in more than 50 percent of all cardiac catheterization procedures.

After retiring from NAMIC in 1995, Morse founded Heritage Creations, Inc., a group of companies dedicated to providing premium quality products and services to premier private, public, and resort golf courses, clubs and golf pro shops worldwide.

After 22 years, Morse retired from the board of directors of Evergreen Bank, a division of Banknorth, N.A., and was a former director of The Business Council of New York State, Inc. He is a generous contributor to numerous medical, athletic, and educational charities, having made a gift of an artificial turf stadium field to the University of Maine. In a combined effort with his friend, the late Harold Alfond, a former Red Sox partner, his alma mater now has an outstanding athletic facility in which to play football, soccer, and lacrosse. In 2005, Morse turned 43 acres of woodlands in Glens Falls, NY into an athletic complex with a field house, nine tennis courts, two baseball fields, three softball fields, four fields for soccer and lacrosse and donated it to Glens Falls High School. In the fall of 2016, Morse donated \$2 million dollars to support youth sports activities and Danvers High School for the creation of the Morse Athletic Complex in honor of his father – James Ellison Morse Jr. During his 26-year tenure as Selectman. "Ellie" led a group of friends that saved The Danvers Twilight Baseball League, which at the time was the oldest after dinner baseball league in America. Morse also commissioned a bronze falcon, the school mascot, which is currently displayed at the entrance to the new stadium.

The Morses, who live in Jupiter, FL, have three daughters all of whom live or work in Boston and the surrounding communities. With a growing number of grandchildren, now a total of seven, the Morses remain busy dividing their time between Boston, Wells (ME), Lake George (NY), and Florida.

Club Executives



Sam Kennedy, President and CEO

Sam Kennedy is in his 21st season with the Red Sox and his seventh as President and Chief Executive Officer. Since joining the club, Kennedy has played a key role in the renaissance of the Red Sox that has included four World Series Championships, the preservation and protection of Fenway Park and the expansion of its operation beyond baseball.

With over 25 years of experience working in Major League Baseball, Kennedy joined the Red Sox in 2002 after six years with the San Diego Padres from 1996-2001. He began his career as an intern for the New York Yankees in 1993.

Kennedy serves as Chairman of the President's Working Group (PWG), a sub-committee of Major League Baseball's Business and Media Committee that serves at the direction of the

Commissioner to identify and address critical business issues facing the game, facilitate communication amongst Clubs, and identify best practices and strategic goals throughout the industry. He also serves on MLB's International Committee, charged with growing the game across the globe.

In addition to leading the Red Sox front office and his expanded involvement with Major League Baseball, Kennedy oversees Fenway Sports Management (FSM) and serves as Chief Executive for the global sports marketing firm specializing in partnership sales, consulting, and the pursuit of new lines of business for parent company Fenway Sports Group (FSG).

Kennedy also serves as Chief Executive of Fenway Sports Group Real Estate (FSGRE), which oversees the real estate acquisitions, development, and management of properties owned by FSG in the Fenway neighborhood of Boston and in Southwest Florida.

In March 2021, Kennedy became a partner in FSG, formally joining the ownership group alongside new investors RedBird Capital, LeBron James, and Maverick Carter. Since that time, he has established and led a strategy and business development team made up of FSG executives and partners charged with researching and exploring opportunities for the company's future growth.

During his tenure, Kennedy has received many recognitions including Boston Business Journal's 40 under 40 Award. He was later inducted into the Sports Business Journal's 40 under 40 Hall of Fame, comprised of multi-year recipients of the honor who are among the most influential and creative young professionals in the industry.

Kennedy serves on the Board of Trustees for the Winsor School. Dana-Farber Cancer Institute and Camp Harbor View.

RED SOX PRESIDENT HISTORY

MED SOM I MES	DEITH IIIDIOITI
Charles Somers	1901-03
Henry Killilea	1903-04
John I. Taylor	1904-11
James McAleer	1911-13
Joseph Lannin	1913-16
Harry Frazee	1916-23
Bob Quinn	1923-33
Tom Yawkey	1933-76
Jean R. Yawkey	1976-87
John Harrington	1987-2001
Larry Lucchino	2002-15
Sam Kennedy	2015-present

A native of Boston, MA, who grew up within walking distance of Fenway Park, Kennedy is a former captain of the baseball team at Brookline High with friend and classmate Theo Epstein. Kennedy graduated from Trinity College (CT) in 1995. He and his wife of 23 years, Amanda, reside in the Boston area with their 18 year-old son, Jimmy, and 17-year-old daughter, Ally.





Chaim Bloom, Chief Baseball Officer

Chaim Bloom was named Chief Baseball Officer for the Boston Red Sox on October 28, 2019. In this role, he is responsible for all baseball operations matters.

Since the start of his tenure in Boston, Bloom has worked to position the Red Sox to be able to compete every year for a World Series title by broadening the organization's talent base through all available means of player acquisition and development. While adding skilled Major League players to strengthen the current core, Bloom and the Red Sox baseball operations department have prioritized a constant flow of championship-caliber talent throughout all levels of the organization, with the goal of bringing October baseball to Red Sox Nation on an annual basis.

In 2021, Bloom's efforts yielded 92 regular-season wins en route to an appearance in the ALCS, as the Red Sox fell only two wins shy of the World Series after defeating the New York Yankees in the Wild Card Game and the Tampa Bay Rays in the ALDS. Boston tied a franchise record by using 56 players in 2021, ranging from a Major League-high five All-Star selections, to 10 players who made big league debuts. Of the 26 players on the Red Sox' ALCS roster, 14 were acquired under Bloom's leadership, including six via free agency, five via trade, two as waiver claims, and one in the Rule 5 Draft.

In addition to success at the Major League level in 2021, Bloom and his team oversaw a minor league system that produced a winning record at every level. The organization's five U.S.-based affiliates combined for a 316-223 (.586) record—the third-highest winning percentage among the 30 MLB systems—as each finished at least 14 games above .500. The Red Sox' farm system was ranked No. 22 in Baseball America's Organization Talent Rankings in August 2019, prior to Bloom's arrival; two years later, in August 2021, Boston had climbed to No. 9 in those rankings.

Prior to joining the Red Sox, Bloom spent 15 years (2005-19) in the Tampa Bay Rays baseball operations department, including the final three as Senior Vice President, Baseball Operations. Over his tenure with the club, Bloom worked in nearly every area of the team's baseball operation and was an integral part of both the Rays' player development efforts and the team's on-field performance at the major league level.

Originally hired by the Rays as a baseball operations intern in 2005, Bloom joined the club on a full-time basis shortly after and was appointed Assistant Director, Minor League Operations in 2008. In that role, he gained a wealth of experience in all aspects of player development, including player evaluation, skill development, the integration of new technology and information sources, staffing, and overall philosophy. Bloom later became Director, Baseball Operations in November of 2011, and following the 2014 season he was promoted to Vice President, Baseball Operations. In that role, his responsibilities included oversight of personnel, domestic and international player development, international scouting, contract negotiations, salary arbitration, budgets, and strategic planning.

Bloom began his baseball career as a baseball operations intern with the San Diego Padres and as a legal/corporate partnerships intern with Major League Baseball.

Born in Philadelphia, PA, Bloom attended Yale University, where he graduated in 2004 with a degree in Classics (Latin). He and his wife, Aliza, have three children.

RED SOX BASEBALL OPERATIONS LEADERSHIP HISTORY

1933-47: Eddie Collins* 1978-83: Haywood Sullivan* 2006-11: Theo Epstein* 1948-58: Joe Cronin* 1984-93: Lou Gorman* 2011-15: Ben Cherington* 1959-60: Bucky Harris* 1994-02: Dan Duguette* **2015-19:** Dave Dombrowski (6) 2002: Mike Port* (4) **1961-62:** Dick O'Connell (1) 2019-present: Chaim Bloom (7) **1963-65:** Mike Higgins (2) 2002-05: Theo Epstein*

1965-77: Dick O'Connell* (3) 2005-06: Ben Cherington/Jed Hoyer* (5)

*General Manager (1) GM position was eliminated in 1961-62. Executive VP of Business and Baseball Operations Dick O'Connell assumed the role. (2) Higgins was Executive Vice President in charge of baseball while O'Connell maintained oversight of the business side. (3) O'Connell was named General Manager on 9/16/65 when Higgins resigned. (4) Port was named interim General Manager on 2/28/02. (5) Epstein left the Red Sox from 10/21/05-1/19/06. Cherington and Hoyer were named co-General Managers on 12/12/05 and served in that capacity until Epstein's return. (6) Dave Dombrowski was hired as President of Baseball Operations on 8/18/15. (7) Chaim Bloom was hired as Chief Baseball Officer on 10/28/19.



Larry Lucchino, President/CEO Emeritus

Red Sox Hall of Famer Larry Lucchino served as President/CEO during an historic 14-year period, 2002 through 2015, in which the club won three World Series, saved and enhanced Fenway Park, established the Major League Baseball record for consecutive sellouts, and created the Red Sox Foundation, a philanthropic powerhouse.

Now also Chairman/Principal Owner of the Worcester Red Sox, Lucchino and the late Jim Skeffington assembled a group that in 2015 purchased the Pawtucket Red Sox, Boston's longtime Triple-A affiliate. After exhausting all options to keep the club in Rhode Island, Lucchino secured the franchise's future with a commitment on August 17, 2018, that keeps the team in the Blackstone Valley for more than 35 years. The agreement, made with the

City of Worcester and the Commonwealth of Massachusetts, led to his leading the creation of an innovative downtown ballpark in the city's resurgent Canal District. Opening to rave reviews on May 11, 2021, Polar Park is Lucchino's fifth ballpark project, following Oriole Park at Camden Yards in Baltimore, Petco Park in San Diego, Fenway Park in Boston, and JetBlue Park in Lee County, Florida. The Inaugural Season in Worcester was an unqualified success, with the WooSox leading all 120 teams in Minor League Baseball in many business categories and winning the highest awards for both community outreach and Latino outreach.

Lucchino is also Chairman of the Jimmy Fund, the philanthropic arm of the Dana-Farber Cancer Institute, which has helped to save his life three times: first from non-Hodgkin's lymphoma in 1985, second from prostate cancer in 2000, and third from cancer in the kidney area starting in 2019.

After serving as the President of the Baltimore Orioles (1988-93) and the President and CEO of the San Diego Padres (1995-2001), Lucchino was instrumental in bringing together Principal Owner John W. Henry, Chairman Tom Werner, and their partners, who purchased the Red Sox, Fenway Park, and 80 percent of NESN in December 2001.

Committing to "field a team worthy of the fans' support," the Red Sox in Lucchino's tenure played October Baseball seven times in 14 years. Vanquishing the proverbial "Curse of the Bambino," the 2004 club did what had never been done before—overcoming a 3-0 deficit, against no less than the archrival New York Yankees, whom Lucchino famously dubbed "the Evil Empire"—to win the pennant. The Red Sox then swept the St. Louis Cardinals to win the club's first World Series since 1918, ending an agonizing 86-year wait. The World Champions of 2007 and 2013 also etched in stone this historic era, with the latter club helping to heal a wounded city after the Boston Marathon bombings to embody the strength and resilience that supported the new phrase, "Boston Strong." The World Champions of 2018 continued this legacy of championships won in the last 18 years.

After revolutionizing ballpark ambiance and architecture by creating Oriole Park at Camden Yards, which fulfilled his pioneering vision of a traditional, intimate, old-fashioned downtown ballpark with modern amenities, Lucchino then spearheaded the political and design efforts that created Petco Park in San Diego. More than a ballpark, Petco fulfilled its promise as a catalyst for massive redevelopment in downtown San Diego. With the experience of Camden Yards and Petco Park, he was instrumental in conceiving and executing 10 years of major improvements to Fenway Park that preserved, protected, and enhanced "America's Most Beloved Ballpark." Once again, a ballpark revitalized a now-vibrant neighborhood.

With aggressive marketing throughout New England and the global fan base called "Red Sox Nation," the club connected with its fans, who sold out every game (820 straight) from May 15, 2003 through April 8, 2013. The club set franchise attendance records in eight of Lucchino's 14 seasons. He served on several MLB committees, including the Commissioner's historic Blue Ribbon Task Force on Baseball Economics, which successfully re-engineered the sport's economic structure, and the International Committee, of which he was its chairman.

Saying his franchises "had a foreign policy," Lucchino arranged for his Padres to play baseball's first regular season games in Mexico (1996) and Hawaii (1997) and pioneered a ground-breaking relationship in Japan with the Chiba Lotte Marines (1997). Returning to Mexico in 1999, he helped establish baseball's first "International Opener" in Monterrey. In 2008, he led the Red Sox' first trip to Japan, where they opened the season. Lucchino was also an early and active supporter of the World Baseball Classic.

Born in Pittsburgh, Lucchino was an All-City League basketball player and second baseman on the Pittsburgh city championship baseball team. He graduated with honors from Princeton University and then graduated from Yale Law School. At Princeton, he was a member of two Ivy League championship basketball teams. Lucchino holds honorary degrees from Suffolk University, Boston University, Bryant University, New England School of Law, Anna Maria College, Palomar College, the University of Massachusetts (Boston), and Bentley University.

In 1974, Lucchino joined Williams and Connolly, the law firm founded by his mentor, friend, legendary sportsman, and trial attorney Edward Bennett Williams. He became a partner in 1978 and specialized in sports law and litigation. He was general counsel to the Washington Redskins, of which Williams was president and part owner, and was a member of their Board of Directors from 1979 to 1985. When EBW bought the Orioles on August 2, 1979, Lucchino entered baseball and became the club's vice president/general counsel. EBW named him president in May 1988, to rebuild the club's baseball and business operations. Lucchino was President (and co-owner) of the Orioles from 1989 until the club was sold at the end of the 1993 season. In December 1994, he partnered with John Moores to purchase the San Diego Padres, for whom he served as President/CEO through 2001.

The avid sportsman has the unique distinction of earning five World Series rings (Orioles, 1983; Red Sox, 2004, '07, '13, '18), a Super Bowl ring (Redskins, '83), and a Final Four watch (Princeton, '65). Lucchino has been active in numerous civic and charitable efforts, particularly in the research and treatment of cancer. He is a board member and served as the co-chair of the Dana-Farber Cancer Institute's \$1 billion "Mission Possible" Capital Campaign, which reached its goal in 2009, and he also served as chairman of the Trustee Philanthropy Committee at DFCI for seven years.

With each of his major league clubs, Lucchino was instrumental in creating a charitable foundation (the Orioles Foundation, the Padres Foundation, and the Red Sox Foundation). He also expanded the depth and reach of the PawSox Foundation, and on January 28, 2020, he established the WooSox Foundation in Worcester.

In recognition for "long and meritorious service to baseball" over three decades in the game, Lucchino received the Judge Emil Fuchs Award from the Boston chapter of the Baseball Writers' Association of America at their 72nd annual awards dinner in January 2011, Lucchino was inducted into the Pennsylvania Sports Hall of Fame in May 2012, the National Italian-American Sports Hall of Fame and the Taylor Allderdice High School Hall of Fame in November 2013, and was inducted into the Boston Red Sox Hall of Fame in May 2016.



Dave Beeston, Executive Vice President/Chief Strategy Officer

Dave Beeston joined the Red Sox in March 2013 and was named Executive Vice President and Chief Strategy Officer in February 2018.

In his role, Beeston acts as a senior advisor on all matters facing the Club, with a particular focus on major initiatives and overseeing the management and execution of many of the Club's key relationships. Additionally, in his role guiding the Strategy and Business Development department, he is charged with creating and executing new business initiatives and new lines of revenue for the Club and Fenway Sports Group (FSG) with a focus on long-term organizational goals.

In 2021, Beeston played an integral role in the significant growth of FSG, including the investment into FSG by Gerry Cardinale and RedBird Capital; the minority investment made by FSG into The Springhill Company, an original content and media production platform founded by LeBron James and Maverick Carter; and, late in 2021, the acquisition of a controlling interest in the Pittsburgh Penguins.

Beeston spent the seven years prior to joining the Red Sox as an associate at Skadden, Arps, Slate, Meagher & Flom LLP, with a focus on securities transactions.

A Toronto, Ontario native, Beeston completed his undergraduate and law degrees at the University of Western Ontario, graduating from the latter "with distinction." He formerly served on the Board of "Youth Without Shelter"—a Toronto-based teen homeless shelter—and currently serves on the Boston Medical Center's Exceptional Care Without Exception Trust Board and as Co-Chair of the Winter Walk, a campaign raising awareness and funds to help end homelessness in Boston.

The son of former long-time Toronto Blue Jays and Major League Baseball executive Paul Beeston, he currently resides in Brookline with his wife, Katie, and sons, Bobby and Jack.



Ron Bumgarner, Executive Vice President/ Ticketing, Fenway Events & Concerts

Ron Bumgarner oversees all ticketing, sales and service for Red Sox games and special events at Fenway Park. In addition, he is responsible for overseeing the Fenway Park Events department and all facets of the burgeoning concert business at the ballpark. The Pasadena, MD native was elevated to his current role of Executive Vice President/Ticketing, Fenway Events & Concerts in January 2019.

A veteran of 31 years in Major League Baseball, Bumgarner started his career with the Baltimore Orioles in 1991 and was part of the team responsible for the opening of Camden Yards. He was instrumental in executing the relocation of season ticket holders from old

Memorial Stadium, designed many of the suite and premium package offerings that still exist today, and was a leader in sales performance in each of his four seasons with the Club.

Bumgarner started with the San Diego Padres in 1995 as Assistant Director of Sales. From 1995 to 1998, his sales teams had incredible success, recognized across the league for their aggressive and innovative approach that led to double-digit growth of both season tickets and group sales each year under his direction. In 1999, Ron was promoted to Director of New Ballpark Sales. He was a key member of the ballpark design team and the architect of the new ballpark's sales plan and state-of-the-art Preview Center, critical to securing financing for what is now Petco Park.

In 2003, Bumgarner came to Boston to lead the sales and services departments for the Red Sox. He has been instrumental in the club's record-breaking success from a business perspective, including a professional sports record of 820 consecutive sellouts and increased revenues in each of his first 16 seasons with the club. He has played a vital role in the club's approach to create new business initiatives and has been a key force in the integration of technology, analytics and innovative marketing campaigns for baseball, concerts and special events at Fenway Park. Bumgarner and his wife, Jenny, have two daughters, Shelby and Stella.



Zineb Curran, Senior Vice President/Chief Communications Officer, Fenway Sports Group and Boston Red Sox

Zineb Curran is a Senior Vice President and Chief Communications Officer for the Boston Red Sox, Fenway Sports Management (FSM), and Fenway Sports Group Real Estate (FSGRE). In her role, she also assists with major announcements for parent company Fenway Sports Group.

With nearly 20 years of public relations and corporate communications experience, Curran oversees the day-to-day communications efforts for Fenway Sports Group Boston, comprised of the Red Sox, FSM, and FSGRE, and is responsible for all major announcements, the promotion of high-profile events, and crisis communications management. Curran also

serves as a spokesperson on important press matters.

As a member of the Executive Management Committee, Curran acts as a strategic partner and thought leader to members of senior leadership. She is also a member of the Social Justice, Equity, and Inclusion Committee, which aims to use the organization's platforms to promote and amplify racial and social justice causes and develop sustainable initiatives that promote equity, inclusion, and belonging.

Curran joined the Red Sox in May 2011 and throughout most of her tenure has overseen corporate communications for the club. During her time, the organization has experienced several franchise milestones including two World Series Championships, a franchise-record-setting 108-win regular season in 2018, the celebration of Fenway Park's 100th anniversary, and the opening of a state-of-the-art Spring Training complex, JetBlue Park.

Prior to joining the Red Sox, Curran managed proactive public relations strategy for Fidelity Investments from 2009-2011. She served as Senior Media Relations Specialist at Beth Israel Deaconess Medical Center in Boston from 2006-2009 and began her career as a writer and producer for WCVB-TV's Emmy Award-winning newscasts in 2003.

Originally from Casablanca, Morocco, Curran graduated from Northeastern University with a BA in Journalism. She currently lives in the Greater Boston area with her husband and two children.



David Friedman, Executive Vice President, Legal and Government Affairs/Chief Compliance Officer

David Friedman joined the Red Sox in 2010. He handles a variety of legal matters, including regulatory compliance issues and oversight of litigation, and assists with the club's interactions with Major League Baseball and other teams on legal-related issues. He is responsible for government and neighborhood relations and serves as Red Sox Foundation counsel, handling a wide range of Foundation legal and governance matters.

Friedman previously served as First Assistant Attorney General for Massachusetts, where he advised A.G. Martha Coakley and managed an office of 490 staff. Before that, he served as Counsel and Chief Policy Advisor to Massachusetts Senate President Robert

Travaglini, where he worked on the state's landmark health care law, economic development, and a broad range of other issues. Friedman worked for several years at the law firm of Hill & Barlow, and served as a law clerk to Supreme Court Justice John Paul Stevens and federal appeals court Judge Michael Boudin.

Friedman is a 1993 graduate of Harvard College, where he won the World Universities Debating Championship, as well as a 1996 graduate of Harvard Law School, where he was President of the Harvard Law Review. He has taught courses at Harvard Law on government, management and leadership issues.



Jonathan Gilula, Executive Vice President/Chief Operating Officer

In 2022, Jonathan Gilula enters his 25th season in Major League Baseball and 20th as a member of the Boston Red Sox organization. In his role as Executive Vice President/Chief Operating Officer, Gilula oversees Business Operations for the club, including ballpark operations, event operations, facilities management, fan services, game entertainment, Red Sox Productions, Fenway Park Tours, ballpark planning and development, and Florida business operations.

Over the course of his tenure in Boston, Gilula has played an instrumental role in a wide range of the club's business ventures. Most notably, Gilula has led the club's effort to preserve, protect and enhance Fenway Park, which celebrated its 100th Anniversary in 2012

and is the oldest ballpark in Major League Baseball. Other areas of focus have included enhancing the game day operations and customer service at Fenway Park, improving the quality and expanding the menu of food and beverage offerings, and planning and implementing non-traditional, ancillary uses of Fenway Park that have resulted in a series of popular and historic events.

Gilula oversaw the design, construction and business planning of JetBlue Park at Fenway South, the Red Sox Spring Training and player development complex in Lee County, FL, which opened for the 2012 spring training season. The state-of-the-art, single-site facility, designed to meet the long-term needs of the organization and to create the premier spring training and player development complex in Florida, was nominated by Sports Business Journal as Sports Facility of the Year in 2013.

In addition to his Red Sox responsibilities, Gilula also assumes a key leadership role in coordinating all of Fenway Sports Group's real estate activities, serving as Managing Director of FSG Real Estate. In this capacity, he is responsible for the planning and implementation of FSG's real estate strategy around both Fenway Park and JetBlue Park. FSG Real Estate's first major development project beyond the walls of Fenway Park is the "MGM Music Hall at Fenway," a 5,000-person capacity performing arts venue, which is scheduled to open in the fall of 2022. Gilula and the FSG Real Estate team also continue to advance work with the joint venture that includes WS Development and the D'Angelo Family ('47 Brand) to pursue the redevelopment of approximately eight acres of land surrounding Fenway Park.

The start of Gilula's baseball career dates back to June 1998 when Larry Lucchino, then President/CEO of the San Diego Padres, hired Gilula to work on the planning and development of the team's forthcoming ballpark and its surrounding neighborhood. As Director of Ballpark Development, Gilula was a member of the leadership team that coordinated the design and construction of Petco Park, the current home of the Padres, which opened in downtown San Diego in 2004.

Gilula serves as the President of the Board of the Fenway Park Living Museum Fund, a non-profit organization created in 2012 to promote public awareness and education about the history of Fenway Park. He also is a member of the Board of Trustees of the Pan-Mass Challenge, the nation's largest athletic fundraiser, which through the 2021 event has raised \$831 million for cancer research and treatment through the Jimmy Fund since its inception in 1980. In January 2011, Gilula was selected as one of Sports Business Journal's "40 Under 40" Award recipients, an honor that recognized him as one of the best young talents in the business of sports.

Born in New York City, Gilula grew up in La Jolla, CA. He graduated with a degree in politics from Princeton University in 1998, where he was captain of the varsity tennis team and named First Team All-Ivy League in 1997 and 1998. Gilula resides in Chestnut Hill, MA with his wife, Robin, their daughter, Brin, and son, Cameron.



Adam Grossman, Executive Vice President/Chief Marketing Officer

As Chief Marketing Officer of the Boston Red Sox, Adam Grossman oversees the organization's Marketing, Broadcasting, Baseball Communications & Media Relations, Social Media, Advertising, Digital Content, and Creative Services departments. Additionally, he and his team partner closely with the Ticketing, Sales, Corporate Sponsorship, and Business Analytics departments to help drive the club's principal revenue streams.

During his tenure with the Red Sox, Grossman has driven the modernization of the marketing department into a digital-first, data-driven team. The team is particularly focused on leveraging customer data, fan segmentations, marketing automation, and engaging content to expand the fan base, better engage with existing fans, drive ticket sales, and connect with younger and more diverse audiences. Among the direct results of these ef-

forts is the doubling of the number of single-game tickets sold to fans under the age of 30 over the past three years, as well as achieving record ticketing revenues each season prior to the COVID-19 pandemic. He also led the club's efforts with Nike to launch the first City Connect uniforms, which ushered in a new era for on-field uniform design across the league. Grossman also works closely with Major League Baseball on domestic and international marketing initiatives and has taken a leadership role in strengthening the relationship between the league and the clubs.

Throughout his career, Grossman has been committed to social justice work and expanding the DEI efforts of his organizations. He is a member of the Social Justice Advisory Committee and chairs the Marketing to Communities of Color sub-committee. In 2017, Grossman spearheaded the creation of "Take the Lead," a first-of-its-kind partnership between Boston's five major professional sports teams and the NAACP Boston Branch designed to combat racism and hate speech in sports venues and in the Boston community.

In addition to these responsibilities, Grossman heads up marketing for Fenway Sports Management, a sister company of the Red Sox. FSM is a leading sports and entertainment agency that provides sales, marketing, and consulting services for parent company Fenway Sports Group's elite portfolio of properties, which includes Liverpool FC, the Pittsburgh Penguins, LRMR/LeBron James, NESN, and NASCAR team RFK Racing.

After beginning his career with the Red Sox in 2002 as an intern, Grossman was named Special Assistant to President/CEO Larry Lucchino in 2004 before being promoted to Vice President of Marketing in 2008. Prior to assuming his current role, he served as Senior Vice President of Public Affairs for the Miami Dolphins from 2009 to 2011.

Grossman was selected as one of Sports Business Journal's "40 Under 40" Award recipients in 2020 and was one of eight members selected to the 2014 Eisenhower Fellowships program chaired by General Colin L. Powell. A Cum Laude graduate of Duke University, Grossman co-founded a student-led organization to improve the Durham Bulls Youth League and also spearheaded a \$450,000 renovation project to refurbish two baseball fields in Durham's inner city.

Grossman lives in Brookline, MA with his wife, Candy Hannemann, and their two daughters, Stella and Luiza.



Troup Parkinson, Executive Vice President/Partnerships

Troup Parkinson was promoted to Executive Vice President/Partnerships for the Boston Red Sox in November of 2015. In this role, he is responsible for the club's Corporate Sponsorships, Premium Services, and Community, Player, and Alumni Relations. More specifically, with regard to corporate partnerships, Parkinson heads up the partnerships operation, securing new business, formulating local marketing strategies, and renewing corporate relationships. He also continues to oversee the client services department, which includes managing relationships with all Red Sox limited partners, corporate sponsors, season suite holders, EMC Club members, Dugout Seat holders, and State Street Pavilion Club members.

Since joining the organization in 2002, Parkinson has held several titles while working in the areas of sponsorships and client services for the club. Prior to his current position, the Michigan native served as Senior Vice President, Corporate Partnerships from February 2011 through October 2015, after spending three years as Vice President, Client Services. From 2004 until 2008, Parkinson was the team's Director, Client Services. Prior to joining the Red Sox, he spent four years with Octagon Marketing, working in various areas including event management, client relations, corporate consulting, sponsorship sales, and public relations.

In 2005, Parkinson worked on the creation/branding of both the EMC Club and State Street Pavilion Club while also designing the hospitality plan, benefit structure, and overall client experience. He was instrumental in the seat relocation and sales process for the EMC Club and SSP Club from the former .406 Club during the 2005 offseason.

In the winter of 2006, the Red Sox began a two-year project focused on the renovation of all 45 season suites. Parkinson and his staff spearheaded the sales effort and also developed the hospitality plan.

Parkinson attended St. Lawrence University in Canton, NY, where he earned a bachelor's degree in sociology in 1998. He and his wife, Alexandra, reside in Wellesley, MA with their three children, Oscar, Fletcher, and Hilary.



Amy Waryas, Executive Vice President/ Chief Human Resources Officer, Boston Red Sox & FSM

Amy Waryas was named Executive Vice President & Chief Human Resources Officer in 2019. Entering her 11th season with the Red Sox, she is responsible for leading overall human resources strategy for the Red Sox and Fenway Sports Management. Major areas of focus include organizational and cultural development, talent acquisition and development, compensation and benefits, employee relations, and training. Waryas is also a key member of the organization's Social Justice, Equity, and Inclusion Advisory Committee, helping to lead this strategic priority alongside other cross-functional leaders.

Waryas began her career with General Electric as a recruiter and trainer, and has since worked in a variety of industries, including manufacturing, consumer packaged goods, publishing, and software. She has worked with companies of varying sizes, from Fortune 10 to a software start-up, where she built the HR department from the ground up.

Prior to joining the Red Sox, Waryas served as Director of Human Resources for The Boston Beer Company, Inc., maker of Samuel Adams beers, where she led the human resources department and was a key member of the executive management team. In that role, she focused heavily on creating strong organizational development programs and enhancing the company's culture.

Waryas, who serves on the Board of Directors for Make-A-Wish® Massachusetts and Rhode Island, holds a bachelor's degree from Vanderbilt University and a master's degree in Industrial/Organizational Psychology from UNC-Charlotte. A native of the Boston area, she grew up in Sudbury, MA. She and her husband, Keith, reside in Holliston with their two children.



Ed Weiss, Executive Vice President, Corporate Strategy, and General Counsel, Fenway Sports Group

Ed Weiss was named General Counsel of Fenway Sports Group (FSG) in September 2009. In that capacity, he has oversight of all legal matters for the companies in FSG's portfolio, including the Boston Red Sox, New England Sports Network (NESN), Fenway Sports Management (FSM), and the Liverpool Football Club.

At the close of 2012, Weiss also was named Executive Vice President, Corporate Strategy, to reflect broader business-related responsibilities for FSG. Since 2015, he has served as a Director of the NASCAR team owned in part by FSG, which today is known as RFK Racing. Before employment with FSG, Weiss had been Senior Vice President and Deputy General

Counsel of Time Warner Inc., where he had been employed for over a decade, and was responsible for all litigation, regulatory, and intellectual property issues across the company worldwide. He also handled Time Warner's significant antitrust issues, including any transaction and merger clearances; served as a key advisor on business and intellectual property issues related to digital content distribution; and maintained oversight of all FCC legal issues. Weiss began his tenure at Time Warner with Time Warner Cable, overseeing all its litigation and antitrust matters.

Before joining Time Warner, Weiss served as a litigator at the law firm of Cravath, Swaine and Moore in New York City, where he worked on many litigation and antitrust counseling matters. Immediately following law school, he served as a law clerk to the Honorable Jay C. Waldman, a Federal judge in Philadelphia, PA, assisting with a wide variety of criminal and civil matters, including a number of jury trials.

A native of Norwood, MA, Weiss graduated magna cum laude from Harvard College in 1988, concentrating in History and Economics, and received his J.D., cum laude, from the University of Pennsylvania Law School in 1991. At Penn Law, he was a member of the Law Review and served as the Managing Editor. During his summers and entire third year of law school, he also was employed as a law clerk with Morgan Lewis in Philadelphia.

Weiss currently is a Trustee of the Newton Country Day School and a Board member of Greater Boston Legal

Weiss resides in Weston, MA, with his wife, Susan, and three children. He recently served as President of the Weekapauq Golf Club in the family's summer community of Weekapaug, RI.



Tim Zue, Executive Vice President/Chief Financial Officer

Tim Zue is responsible for the financial management of the Boston Red Sox, overseeing the organization's operating budget, accounting, financial planning, forecasting, business analytics, and technology services. Prior to his current role, he served as Senior Vice President of Finance, Strategy and Analytics for both the Red Sox and Fenway Sports Management (FSM).

Entering his 20th year with the club, Zue has played a key role in all financial aspects of the business, including the evaluation and execution of all non-baseball events, ticket pricing decisions, the financial impact of Fenway Park improvements, and the creation of the Red Sox Rewards loyalty program. He also helped conduct the financial due diligence related

to Fenway Sports Group's acquisitions of Roush Fenway Racing, Liverpool Football Club, the marketing rights for LeBron James, and the Pittsburgh Penguins.

With FSM, Zue managed the business operations department responsible for the sports marketing firm's consulting, events, and experiences divisions. Under his leadership, FSM created the onsite photography service Fanfoto, the fan travel program MLB Destinations, Red Sox Fantasy Camps, and Youth Baseball Summer Camps. During Zue's tenure, Fanfoto expanded from three teams to more than 30, and the MLB Destinations program grew to include seven Major League Baseball clubs.

In early 2017, Zue was promoted to Executive Vice President/Chief Financial Officer. In addition, he was selected as one of Sports Business Journal's "40 Under 40" Award recipients, an honor that recognized him as one of the best young talents in the business of sports.

Prior to joining the Red Sox and FSM, Zue worked for Bain & Company in Boston as an associate consultant. He also taught middle school math and technology in the Boston Public School system for four years.

Zue received a bachelor's degree in mechanical engineering from MIT in 1999, where he won a robotics design contest and competed in an international robotics design competition in Tokyo. A native of Winchester, MA, Zue lives in Lexington with his wife, Nicole, their three children, Adelyn, Harrison, and Vivienne, and their French Bulldog, Gryffindor.



Bekah Salwasser, Executive Director, Red Sox Foundation/ Executive Vice President, Social Impact

Rebekah Splaine Salwasser joined the club in January 2018 as Executive Director of the Red Sox Foundation. In her role, she will help realize the ambitious vision of the Foundation, which is to make a difference in the lives of children, families, veterans, and communities in need by providing them with health, educational, and recreational opportunities. Paramount to the Red Sox Foundation's success are the strong relationships the Foundation and team have forged with Dana-Farber, Home Base, and The Dimock Center. In addition to managing its key partnerships, Salwasser is responsible for the overall success

of the Foundation's giving strategy, programming, fundraising and sponsorships, capacity building, and various other events and projects that will help build the brand and strengthen the impact of the Foundation within the New England community.

In addition to her Executive Director role, Salwasser became the Chair of the Red Sox's Social Justice, Equity & Inclusion Advisory Committee in June 2020. In this role, she aims to use the Red Sox platform to promote and amplify racial and social justice causes that align with the organization's core values, and to develop sustainable initiatives that promote social justice, equity and inclusion. Given this role and her work in the community, she was promoted to Executive Vice President of Social Impact for the Red Sox in January 2021.

Before joining the Red Sox, Salwasser was the Executive Director for Scholar Athletes, a nonprofit organization whose mission is to support academic achievement through athletics. Prior to running Scholar Athletes, she was the Community Relations Director for the Boston Celtics for five years, overseeing charitable giving, community and fundraising events, and player engagement for the Boston Celtics Shamrock Foundation. Before the Celtics, she was the Executive Director of the Charlestown Lacrosse & Learning Center, a small nonprofit in Boston that provided academic & athletic assistance to local youth. In 2003, Salwasser was also a player for the Boston Breakers women's professional soccer team, fulfilling a lifelong dream.

Salwasser is currently on the Board of Directors for The New Commonwealth Fund, the Women's Foundation of Boston, Teach for America Greater Boston, Home Base, and the YMCA of Greater Boston. Although Salwasser ended her term as a member of the Board of Trustees for Buckingham Browne & Nichols in 2011, she continues to serve on their Alumni Council. She is also a Founding Co-Chair of the Boys & Girls Clubs of Boston's Friend's Council, where she now sits as a Leadership Committee Member, and she is on the National Advisory Board for Dream Big! In 2020, Salwasser was WISE (Women in Sports & Events) Boston's "Woman of Inspiration", and in 2018 she was selected to Boston Business Journal's "40 Under 40" class, and her and her husband were recognized by Boston Magazine as a Top 5 "Power Couple." Salwasser was an Emerging Leader for the Massachusetts Business Alliance for Education in 2013, and was recognized in 2013 as one of Boston's Future Leaders by the Greater Boston Chamber of Commerce.

Though born and raised in Cambridge, MA, Salwasser currently resides in Dorchester with her husband, Zac, and three children, Calvin, Niko, and Evie.

Baseball Operations



Brian O'Halloran, General Manager

Brian O'Halloran enters his 21st season with the Red Sox, his third since being named General Manager on October 28, 2019. He is the 13th person to hold that title in team history.

As General Manager, O'Halloran partners with Chief Baseball Officer Chaim Bloom to oversee all facets of the Red Sox baseball operations department, including Major League operations, player acquisitions, scouting, player development, and contract negotiations.

Prior to his most recent promotion, O'Halloran spent eight years as Assistant General Manager (Vice President/Assistant GM in 2012-14, Senior Vice President/Assistant GM in 2015-18, and Executive Vice President/Assistant GM in 2019) under Ben Cherington

(2012-15) and Dave Dombrowski (2015-19).

Before being named Assistant General Manager in November 2011, O'Halloran served as the club's Vice President of Baseball Operations for one season (2011), and Director of Baseball Operations for five seasons (2006-10), both under Theo Epstein. He joined the Red Sox as Baseball Operations Assistant in 2002, O'Halloran began his baseball career as an intern in baseball operations with the San Diego Padres.

A native of Weymouth, MA, O'Halloran has a BA from Colby College and an MBA from UCLA. Before working in baseball, he spent two years studying ethnic conflict in Tbilisi, Georgia, and three years supervising business operations for an international logistics company in Moscow, Russia. O'Halloran was the recipient of the 2020 Carl E. Nelson Sports Achievement Award. He is active in supporting several local nonprofit organizations. He and his wife, Jean, have three children.



Raquel Ferreira, Executive Vice President/Assistant General Manager

Raquel Ferreira was promoted to Executive Vice President/Assistant General Manager in December 2019. Entering her 24th year with the Red Sox in 2022, she became only the fourth female to hold the title of Assistant General Manager in a baseball operations department in Major League Baseball, joining Kim Ng of the Los Angeles Dodgers, Jean Afterman of the New York Yankees, and Elaine Weddington Steward of the Red Sox.

In her current role, Ferreira reports directly to Chief Baseball Officer Chaim Bloom and assists in all areas of baseball operations. Over her career with the Red Sox, her work has been focused on overseeing the baseball operations budgets and the club's major and minor league operations, as well as the daily operations for the team's major league

clubhouse and travel. In addition, she was instrumental in establishing the Boston Red Sox Rookie Development program, which began in 2004.

Ferreira is also a member of the Red Sox' Social Justice, Equity, and Inclusion Advisory Committee. The SJAC aims to promote and amplify racial and social justice causes that align with the organization's core values, as well as develop sustainable initiatives that promote social justice, equity and inclusion.

Prior to her most recent promotion, Ferreira served as Senior Vice President, Major and Minor League Operations during the 2019 season and as Vice President, Major and Minor League Operations over a two-year span from 2017-18. She also served as the Red Sox' Vice President, Baseball Administration from 2015-16; Senior Director, Minor League Operations from 2011-14; Director, Minor League Operations from 2008-11; and Director, Minor League Administration from 2002-07. In her prior roles, Ferreira oversaw the daily operations for the organization's six minor league affiliates, handling issues for all minor league players and staff such as contract tenders, player transactions, payroll, and insurance.

In 2019, Ferreira was honored with the Special Achievement Award from the Boston Baseball Writers. She was also one of only seven nominees for the WISE 2020 Women of the Year award, which selects individuals not only for the positions they hold, but also for their ongoing commitment to the professional development and advancement of women at their respective organizations. In 2002, Ferreira received the Red Sox' Edward F. Kenney Award, which is given annually to a member of the club's Player Development department who demonstrates dedication, success, and work ethic befitting the man for which the award is named.

During the 2019 season, Ferreira joined the Saberseminar Scholarship Board of Directors, which offers scholarships for minority and/or female students who want to work in baseball analytics. Scholarship winners get the chance to present at the annual Saberseminar conference in front of MLB teams.

A Cumberland, RI native, Ferreira is a 1992 graduate of the University of Rhode Island with a BA in Communications. She and her husband, Erik Stamps, reside in Stoneham, MA with their 14-year-old daughter, Gabriella.

Baseball Operations, Continued



Eddie Romero, Executive Vice President/Assistant General Manager

Eddie Romero was promoted to Executive Vice President/Assistant General Manager on November 7, 2018. In this role, he reports directly to Chief Baseball Officer Chaim Bloom and assists in all areas of baseball operations, while continuing to oversee the club's international scouting and player development efforts.

A native of San Juan, Puerto Rico, the 2022 season will be Romero's 17th in the Red Sox organization. From 2016 through the 2018 season, he served as Senior Vice President/Assistant General Manager. Prior to that, he served as Vice President, International Scouting. In that capacity, Romero oversaw the club's amateur scouting coverage in Latin America, in addition to the Pacific Rim and Europe, while also assisting with the team's domestic

amateur scouting operation. Since joining the Red Sox, Romero has played a significant role in the signings of Red Sox international prospects such as Rafael Devers, Manuel Margot, Yoan Moncada, Darwinzon Hernandez, Eduard Bazardo, Bravan Bello, and Brvan Mata.

Romero started his tenure with the club in February 2006 as an assistant in International and Professional Scouting. He spent four seasons working as the club's Director of International Scouting from 2012-15. He has also worked for the Red Sox as Coordinator and Assistant Director of Latin American operations, and Assistant Director of Latin American Operations/International Scouting.

Before beginning a career in baseball, Romero worked as a prosecutor for the State Attorney's office for the Fourth Judicial District in Jacksonville, FL. He holds a bachelor's degree in sports management and a juris doctor degree from the University of Florida. His father, Ed Romero Sr., was an infielder with the Red Sox from 1986-89. Romero resides in Boston.



Ben Crockett, Senior Vice President, Baseball Operations

Ben Crockett begins his 16th season in the Red Sox organization, his second as Senior Vice President, Baseball Operations. In this role, he assists in all areas of baseball operations, with a focus on Player Development, Performance, and Baseball Systems.

After joining the Red Sox in 2007 as an intern in baseball operations, Crockett served as Advance Scouting Coordinator from 2008-09. For the next 11 years he held the titles of Assistant Director, Player Development (2010-11), Director, Player Development (2012-16), and Vice President, Player Development (2017-20).

A native of Topsfield, MA, Crockett was selected by the Red Sox in the 10th round of the 2001 June Draft out of Harvard University, but he did not sign. He was drafted the following year in the third round by the Colorado Rockies and spent parts of five professional seasons (2002-06) as a pitcher. In 2017, Crockett was elected into the Harvard Varsity Club Hall of Fame.

Crockett and his wife, Kristine, live in Lexington, MA with their four children.



Mike Groopman, Senior Vice President/Assistant General Manager

Mike Groopman enters his first season with the Red Sox, having joined the organization in November 2021. While assisting Chief Baseball Officer Chaim Bloom and General Manager Brian O'Halloran in all areas of baseball operations, Groopman will focus on analytics and its integration throughout baseball operations, Major League advance scouting, and the organization's professional player scouting, evaluation, acquisition, and strategic efforts.

In the previous four seasons (2018-21), Groopman worked with the Milwaukee Brewers, most recently as Vice President, International Scouting and Player Personnel. In that role, he oversaw the team's international scouting efforts, focusing on player evaluation and

acquisition, as well as the management of the international scouting staff, infrastructure and process. Additionally, he provided international player personnel leadership and worked closely with staffs involved in Dominican Republic Academy player development.

Prior to his time with the Brewers, Groopman spent 10 years with the Kansas City Royals, holding roles as Baseball Operations Intern (2008), Baseball Operations Administrative Assistant (2009), Assistant to Baseball Operations (2010), Director of Baseball Analytics (2011-15), and Director of Baseball Operations/Analytics (2015-17).

In addition, Groopman has interned in baseball operations departments with the Cincinnati Reds (2006) and New York Mets (2007), as well as in Major League Baseball's labor relations department prior to the 2008 season. He earned his bachelor's degree from Columbia University in 2007.

Groopman and his wife, Erin, have three children, Eliza, Evan, and Marin.



COACHING STAFF

Alex Cora has led the Red Sox to a winning record in each of his three seasons with the club, including Postseason appearances in 2018 and 2021.

ALEX CORA MANAGER

Opening Day Age: 46

Born: 10/18/1975 in Caguas, Puerto Rico

Resides: Caguas, Puerto Rico

MLB Coaching Career: Bench Coach, Houston Astros (2017);

Manager, Boston Red Sox (2018-19, 2021-present)

Contract Status: Signed through 2024

The Rundown

- Has won 3 World Series as a manager (2018 Red Sox), bench coach (2017 Astros), and player (2007 Red Sox).
- Is 1 of 48 individuals to manage the Red Sox...Named the 47th manager in franchise history on 10/22/17...He and the club mutually parted ways on 1/14/20...Served a one year-long suspension levied by MLB on 4/22/20.
- Named the Red Sox' manager for a 2nd time on 11/6/20...On 11/22/21, the Red Sox announced that they exercised his club option for the 2023 and 2024 seasons.
- Became the 5th manager in modern MLB history (since 1900) to manage a full year with a team and then return to that team after a 1-year absence (source: Elias).
- Led the Red Sox to a winning record in each of his first 3 seasons as an MLB manager, including a World Series title in 2018 and an appearance in the ALCS in 2021.
- Finished in the top 5 in BBWAA AL Manager of the Year voting in 2018 (2nd) and 2021 (5th).
- Let 1 of only 6 managers to lead the Red Sox to multiple Postseasons, joining Bill Carrigan (1915-16), Joe Morgan (1988, '90), Jimy Williams (1998-99), Terry Francona (2004-05, '07-09), and John Farrell (2013, '16-17).
- Led the club to a franchise-record 108 wins in 2018, his MLB managerial debut.
- Is the only individual to win a World Series with the Red Sox as a player, then win another as a manager (aside from those in dual roles as player/manager).
- ls 17-8 (.680) as a manager in the Postseason (all with BOS)...He began his career 17-5, becoming the first manager ever to win at least 17 of his first 22 Postseason games (source: Elias).
- Led the Sox to the franchise's best Postseason records in a span of any 14 games (12-2) and 17 games (14-3).
- Is 1 of 3 managers in MLB history born in Puerto Rico, joining Edwin Rodriguez (MIA, 2010-11) and Charlie Montoyo (TOR, 2019-present).
- Became only the 2nd Latino manager to win a World Series, joining Ózzie Guillén (Venezuela, 2005 White Sox).

HIGHEST WINNING % AS RED SOX MANAGER (MIN. 400 GAMES)

		•		
Rk.	Manager	Years	Win %	
1.	Alex Cora	2018-19, '21	.584 (284-202)	
2.	Don Zimmer	1976-80	.575 (411-304)	
3.	Terry Francona	2004-11	.574 (744-552)	
(19 people have managed 400+ games for the Red Sox)				

MOST WINS IN FIRST 3 SEASONS AS MLB MANAGER

Rk.	Manager	Clubs	Wins
1.	Ralph Houk	NYY (1961-63)	309
2.	Davey Johnson	NYM (1984-86)	296
3.	Alex Cora	BOS (2018-19, '21)	284
	Source: Fl	iac Snorte Rurgau	

LARGEST INCREASE IN WINNING % FROM 2020 TO 2021

Rk.	Team	2020	2021	Diff.
1.	Giants	.483	.660	+.177
2.	Red Sox	.400	.568	+.168
3.	Mariners	.450	.556	+.106

MOST WINS AS RED SOX MANAGER

Rk.	Manager	Years	Wins
8.	Don Zimmer	1976-80	411
9.	Eddie Kasko	1970-73	345
10.	Ralph Houk	1981-84	312
11.	Joe Morgan	1988-91	301
12.	John McNamara	1985-88	297
13.	Alex Cora	2018-19, '21	284

Additional MLB Managerial Highlights

- Managed the AL to a 4-3 win over the NL in MLB's. 90th All-Star Game on 7/9/19 at CLE's Progressive Field.
- The game between the Red Sox (managed by Cora) and Blue Jays (managed by Charlie Montoyo) on 4/9/19 at Fenway Park marked the 1st time in MLB history both managers in a game were born in Puerto Rico.
- Managed against the Yankees in the 2019 London Series on 6/29 & 6/30, MLB's first games ever played in Europe.
- In his MLB managerial debut in 2018, led the Red Sox to World Series and AL East titles, MLB's best record, and a franchise-record 108 wins (108-54, .667).
- His 108 wins in 2018 are the 2nd-most ever for an individual in his 1st season as an MLB manager, trailing only Ralph Houk (1961 Yankees, 109-53)...The only other Red Sox manager to win 100+ games in his 1st season with the club is Jake Stahl (105 in 1912).
- The Sox won the 2018 AL East title and finished 8.0 games ahead of the 2nd-place Yankees, Boston's largest margin of victory since the division was formed in 1969.
- Became the 5th individual to win a World Series in a 1st season as an MLB manager, joining Bob Brenly (2001, ARI), Ralph Houk (1961, NYY), Eddie Dyer (1946, STL), and Bucky Harris (1924, WSH) (source: Elias).
- Became the 5th person to lead the Red Sox to a World Series title in his managerial debut with the team, joining John Farrell (2013), Terry Francona (2004), Ed Barrow (1918), and Jake Stahl (1912).
- Led the Red Sox to an 11-3 Postseason record in 2018, defeating NYY (3-1), HOU (4-1), and LAD (4-1).
- At 42 years old in 2018, was the youngest Red Sox manager at the start of a season since Kevin Kennedy (40 in 1995).
- Earned his 1st managerial win on 3/30/18 at TB.
- In 2018, helped lead the Sox to the best 10-game (9-1) and 19-game (17-2) starts in franchise history.
- According to Elias, became only the 4th individual since 1900 to win at least 9 of his first 10 games as a ML manager, joining Pat Moran (PHI, 1915), Joe Morgan (BOS, 1988), and Mickey Callaway (NYM, 2018).
- According to Elias, the 2018 Red Sox are the only MLB team since 1900 to win at least 17 of their first 19 games with a manager in his 1st season with the club.
- The only other Red Sox manager to win 17+ of his first 19 games with the club was Joe Morgan, who took over at the 1988 All-Star break and went 19-1 in his first 20 games in his managerial debut.
- When the Sox moved to 85-35 on 8/12/18, joined Ralph Houk of the 1961 Yankees as the only 1st-year managers to lead their clubs to 50 games over .500 (source: Elias).
- When the Sox improved to 90-39 in 2018, became only the 2nd manager in MLB history to win 90 games before his 130th game managed, joining Cap Anson of the 1879-80 White Stockings (source: STATS).
- Larned his 100th win as manager on 9/12/18 vs. TOR and his 200th on 4/14/21 at MIN-G1.
- In 2019, the Sox led the majors in pinch-hitting AVG (.330, 33-for-100), OBP (.430), SLG (.590), and OPS (1.020)...According to Elias, that is the Sox' highest pinch-hitting AVG in team history (min. 20 AB).

MOST POSTSEASON WINS AS A **MANAGER, RED SOX HISTORY**

Rk.	Manager	Years	Wins
1.	Terry Francona	2004-05, '07-09	28
2.	Alex Cora	2018, '21	17
3.	John Farrell	2013, '16-17	12

ON THE BIG STAGE

Cora is 5-0 in potential Postseason series-clinching games. According to Elias, the only other managers to begin their careers with a streak that long are Terry Francona (6), Tony La Russa (5), and Casey Stengel (5).

Cora began his Postseason managerial career by going 5-0 in games immediately following a loss. That streak was snapped when the Sox lost Games 4 and 5 of the 2021 ALCS.

WORLD SERIES WINNERS WITH THE RED SOX AS PLAYER AND MANAGER

Individual	Player	Manager
*Jimmy Collins	1903	1903
*Jake Stahl	1912	1912
*Bill Carrigan	1915-16	1915-16
Alex Cora	2007	2018

*Served as player/manager

INDIVIDUALS WITH MULTIPLE STINTS AS RED SOX MANAGER

Individual	First (Games)	Second
Bill Carrigan	*1913-16 (540)	1927-29 (463)
Mike Higgins	1955-59 (691)	1960-62 (428)
Johnny Pesky	1963-64 (321)	1980 (5)
Eddie Popowski	1969 (9)	1973 (1)
Alex Cora	2018-19 (324)	Current

*Served as player/manager

INDIVIDUALS TO MANAGE A FULL SEASON WITH A TEAM, THEN RETURN TO THAT TEAM AFTER A 1-YEAR ABSENCE

Individual (Club)	Full Season	Rejoined
Leo Durocher (BRO)	1946	1948
Danny Murtaugh (PIT)	1971	1973
Jim Fanning (MTL)	1982	1984
Billy Martin (NYY)	1983	1985
Alex Cora (BOS)	2019	2021

Since 1900 (Source: Elias Sports Bureau)

Alex Cora, Continued

MOST WINS IN FIRST SEASON AS MLB MANAGER

Rk.	Manager	Club	Record
1.	Ralph Houk	1961 NYY	109-53
2.	Alex Cora	2018 BOS	108-54
3.	Dusty Baker	1993 SF	103-59
4.	Sparky Anderson	1970 CIN	102-60

2021 Highlights

- Led the Red Sox to the Al's largest increase in win from 2020 to 2021 (.168)...lt was the 4th-largest increase in win % in franchise history, trailing 1945-46 (.214), 1911-12 (.181), and 2012-13 (.173).
- Became the 6th manager to lead the Red Sox to multiple Postseasons, joining Bill Carrigan (1915-16), Joe Morgan (1988, '90), Jimy Williams (1998-99), Terry Francona (2004-05, '07-09), and John Farrell (2013, '16-17).
- Became the 1st manager in modern MLB history (since 1900) to manage a full year with a team, then return to that team after a 1-year absence and lead them to the Postseason in his 1st year back (source: Elias).
- The Red Sox led MLB with 47 comeback wins.
- The Sox went 11-5 (.688) in extra-inning games, MLB's 3rd-best record...They tied the franchise record for most wins in extra-inning road games, going 8-1 (8-3 in 1956, 8-2 in 2017).
- The Sox used 56 players, tied for their most in franchise history (also 2012)...They used 33 pitchers, their most in franchise history...10 players made their MLB debut.
- Earned his 200th win as a ML manager on 4/14 at MIN-G1, becoming the 19th individual to reach that mark with the Red Sox.
- List 200th win came in his 335th game...Only 4 managers earned their 200th win with the Sox in fewer games: Joe McCarthy (323), Don Zimmer (326), Bill Carrigan (327), and Terry Francona (334).

- Earned his 250th win on 7/21 at TOR...Became the 6th manager to win 250 games with the Sox at the age of 45 or younger (also Bill Carrigan, Jimmy Collins, Joe Cronin, Eddie Kasko, and Dick Williams).
- Finished the regular season with 284 wins as Red Sox manager, 13th most in Red Sox history.

Additional Coaching Highlights

- In 2017, made his MLB coaching debut as the Astros' bench coach...Helped lead HOU to a 101-61 record, the AL West title, and the 1st World Series championship in franchise history.
- Was the general manager for the Puerto Rico team that finished 2nd in the 2017 World Baseball Classic.
- Served as general manager for Caguas in the Puerto Rican Winter League in 5 consecutive winters, beginning with the 2012-13 offseason...Doubled as Caguas manager during the 2014-15 and 2015-16 seasons.
- Laribbean Series title since 2000.

Playing Career

- Selected by LAD in the 3rd round of the 1996 June Draft.
- His 16-year playing career included parts of 14 seasons in the majors with LAD (1998-2004), CLE (2005), BOS (2005-08), NYM (2009-10), TEX (2010), and WSH (2011).
- Made his ML debut with the Dodgers on 6/7/98 at SEA...In that game, his brother, Joey, batted leadoff and played 2B for the Mariners.
- ♦ On 5/12/04 with LAD vs. CHC, homered off Matt Clement to conclude an 18-pitch at-bat.
- Traded to BOS on 7/7/05 in exchange for current Red Sox first base coach Ramón Vázquez.
- Let Helped the Red Sox reach the postseason 3 times (2005, '07, '08)...Was on the World Series championship roster in 2007.
- Played for Puerto Rico in the World Baseball Classic in 2006 and 2009.



Personal

- Full name is Jose Alexander Cora.
- Has 4 children: Camila, Jeriel, Xander, and Isander... Xander and Isander are twins.
- His older brother, Joey, played parts of 11 ML seasons (1987, '89-98) and is currently the 3B coach for NYM.
- Spent 4 years (2013-16) as a baseball analyst for ESPN and ESPN Deportes, appearing on Baseball Tonight, Beisbol Esta Noche, and SportsCenter...Also contributed to ESPN Radio and ESPN Deportes Radio.
- Attended the University of Miami, helping lead the Hurricanes to the College World Series in each of his 3 years at the school (1994-96).
- Following the 1996 season, ranked by Baseball America as the best defensive player in the college game.
- Inducted into the U. of Miami Hall of Fame in 2006.

In the Community

- Made a monetary donation to the Jimmy Fund for each Red Sox win in 2021.
- On 1/30/18, helped deliver nearly 10 tons of supplies to aid Hurricane Maria recovery efforts in Puerto Rico... The JetBlue plane cargo included medical supplies and vaccines, water filtration systems, first aid kits, flashlights, and diapers...In his hometown of Caguas, helped distribute food, water, and supplies to nearly 300 families, as well as baseball equipment to roughly 100 children.
- At Red Sox Winter Weekend in January 2018 and '19, signed autographs and posed for pictures with fans.
- In December 2017, visited Shriners Hospital and The BASE as part of the annual Red Sox Holiday Caravan.
- Interacted with fans at Christmas at Fenway in 2017.

OLD FRIENDS

Alex Cora was major league teammates with 7 of the 30 current MLB managers.

Manager (Club)	Teammates with Cora
Aaron Boone (NYY)	CLE (2005)
Kevin Cash (TB)	BOS (2007-08)
Craig Counsell (MIL)	LAD (1999)
Gabe Kapler (SF)	BOS (2005-06)
Mark Kotsay (OAK)	BOS (2008)
Dave Roberts (LAD)	LAD (2002-04)
David Ross (CHC)	LAD (2002-04), BOS (2008)

ALUMNI RELATIONS

Of the 30 current MLB managers, 9 played for the Red Sox, 5 of whom won a World Series with the club. According to research by Bill Ballou of the Worcester Telegram & Gazette, 2020 marked the first time as many as 8 former Red Sox players served as MLB managers in a single season.

2022 Manager (Club)	Played with BOS
*Alex Cora (BOS)	2005-08
*Kevin Cash (TB)	2007-08, '10
Rocco Baldelli (MIN)	2009
Mark Kotsay (OAK)	2008-09
*Gabe Kapler (SF)	2003-06
*David Ross (CHC)	2008, '13-14
Bob Melvin (SD)	1993
*Dave Roberts (LAD)	2004
Chris Woodward (TEX)	2009

^{*}Won World Series as a player with the Red Sox

Alex Cora's Career Managerial Record

Year	Club	League	W-L	Win %	Finish	Postseason W-L	Win %	Finish
2018	BOSTON	American	108-54	.667	1st, East	11-3	.786	Won WS
2019	BOSTON	American	84-78	.519	3rd, East	-	-	-
2021	BOSTON	American	92-70	.568	T-2nd, East	6-5	.545	Lost in ALCS
Major	League Totals	(3 seasons)	284-202	.584	284-202	17-8	.680	

Ejections as Manager (5): 8/3/18 vs. NYY (1st inn., HP umpire Adam Hamari), 6/11/19 vs. TEX (5th inn., 1B umpire Vic Carapazza), 8/3/19 at NYY-G1 (4th inn., HP umpire Mike Estabrook), 4/15/21 at MIN (8th inn., HP umpire Jordan Baker), 6/3/21 at HOU (6th inn., HP umpire Lance Barrett)

Alex Cora's Major League Playing Record

YEAR	CLUB	AVG	G	AB	R	Н	2B	3B	HR	RBI	SH	SF	HB	BB	SO	SB	cs	OBP	SLG	OPS
1998	LOS ANGELES-N	L .121	29	33	1	4	0	1	0	0	2	0	1	2	8	0	0	.194	.182	.376
1999	LOS ANGELES-N	L .167	11	30	2	5	1	0	0	3	0	0	1	0	4	0	0	.194	.200	.394
2000	LOS ANGELES-N	L .238	109	353	39	84	18	6	4	32	6	2	7	26	53	4	1	.302	.357	.658
2001	LOS ANGELES-N	L .217	134	405	38	88	18	3	4	29	3	2	8	31	58	0	2	.285	.306	.591
2002	LOS ANGELES-N	L .291	115	258	37	75	14	4	5	28	2	0	7	26	38	7	2	.371	.434	.805
2003	LOS ANGELES-N	L .249	148	477	39	119	24	3	4	34	9	2	10	16	59	4	2	.287	.338	.625
2004	LOS ANGELES-N	L .264	138	405	47	107	9	4	10	47	12	2	18	47	41	3	4	.364	.380	.745
2005	CLEVELAND	.205	49	146	11	30	5	2	1	8	1	1	4	5	18	6	0	.250	.288	.538
	BOSTON	.269	47	104	14	28	3	2	2	16	3	2	1	6	12	1	2	.310	.394	.704
2006	BOSTON	.238	96	235	31	56	7	2	1	18	4	0	6	19	29	6	2	.312	.298	.609
2007	BOSTON	.246	83	207	30	51	10	5	3	18	7	2	9	7	23	1	1	.298	.386	.684
2008	BOSTON	.270	75	152	14	41	8	2	0	9	1	1	9	16	13	1	1	.371	.349	.720
2009	NEW YORK-NL	.251	82	271	31	68	11	1	1	18	8	1	3	25	28	8	3	.320	.310	.630
2010	NEW YORK-NL	.207	62	169	14	35	6	3	0	20	2	2	4	10	16	4	1	.265	.278	.543
	TEXAS	.286	4	7	0	2	0	0	0	0	0	0	0	0	0	0	0	.286	.286	.571
2011	WASHINGTON	.224	91	156	12	35	6	1	0	6	1	1	2	12	23	2	0	.287	.276	.562
Major	League Totals	.243	1273	3408	360	828	140	39	35	286	61	18	90	248	423	47	21	.310	.338	.648
Red Sox Totals		.252	301	698	89	176	28	11	6	61	15	5	25	48	77	9	6	.321	.350	.670



Opening Day Age: 42 Born: 11/9/1979 in Pittsburgh, PA Resides: Cumberland, ME

MLB Coaching Career: Pitching Coach,

Boston Red Sox (2020-present)



- Lenters his 3rd season on the Red Sox ML staff...Was named Pitching Coach on 10/31/19.
- The 2022 season will be his 7th in the Red Sox organization...Previously served as the club's Pitching Development Analyst from 2016-18 and as Pitching Coordinator, Performance in 2019.
- In 2021, the Sox used 33 pitchers, their most in franchise history...The club lowered its ERA from 5.58 (2020) to 4.26 (2021), the largest improvement in the AL...The Sox also allowed the fewest HR/9.0 IP in the AL (1.12).
- Red Sox starters allowed 3 ER or fewer in 20 of their final 21 games of 2021 (beginning 9/8)...In that time, they led AL starting rotations in FIP (2.80) and posted a 3.65 ERA (40 ER/98.2 IP).
- In 2020, the Red Sox used an MLB-high 16 starting pitchers, their 6th time using that many in a season (18 in 1909 and 1952; 16 in 1911, 1932, and 1940).
- Prior to joining the Red Sox, spent 2 years coaching at Bridgton Academy in Bridgton, ME.
- Served as the pitching coach for South Africa at the 2016 World Baseball Classic Qualifier...Was also the pitching coach for the Chinese national team from 2016-17, including at the 2017 World Baseball Classic.
- Held other coaching roles through MLB International from 2015-17, including stints at the Development Centers in China, Elite Camps in Europe and Africa, and as an assistant with the Chinese Junior National Team in 2016.

Playing Career

- Pitched professionally for 12 seasons (2002-13).
- Selected in the 2nd round of the 2002 June Draft by the Blue Jays...Was also selected in the 4th round of the 2001 June Draft by the Devil Rays, but did not sign.
- Appeared in 211 ML games (187 GS) for TOR (2004-05, '13), MIL (2006-10), and TEX (2011).

- Finished 8th in AL Rookie of the Year voting in 2004 after going 5-4 with a 3.69 ERA (40 ER/97.2 IP).
- Made at least 30 starts 3 times, all for the Brewers: 32 in 2006, 31 in 2007, and 31 in 2010.
- Took a no-hitter into the 8th inning 3 times during his career: 7.1 IP on 7/20/04 at OAK, 7.0 IP on 6/19/08 vs. TOR, and 7.1 IP on 4/23/09 at PHI.
- ♣ Made 1 Postseason appearance during his career... Started Game 3 of the 2008 NLDS vs. PHI and allowed 1 run in 5.1 innings to earn the win (5 H, 3 SO).
- Appeared in 17 games (15 starts) for SK Wyverns of the Korea Baseball Organization in 2012.

Personal

- Full name is David Thomas Bush.
- He and his wife, Carrie, have a daughter, Avery, and 2 sons, Jarrett and Trevor.
- Graduated from Conestoga High School in Berwyn, PA, and Wake Forest University in Winston-Salem, NC.
- Went 15-8 in 4 seasons at Wake Forest...Holds program records for saves (38) and pitching appearances (142).
- Inducted into the Wake Forest Sports Hall of Fame in 2014.
- Was a 2001 First-Team All-Atlantic Coast Conference selection and ACC Tournament Most Valuable Player as the Demon Deacons won the conference tournament.
- Inducted into the Cape Cod Baseball League Hall of Fame in 2011...Pitched for the Chatham A's in 2000 and 2001, posting a combined 0.56 ERA (3 ER/48.0 IP) with 63 SO and 12 BB in 38 games...Also threw 5.0 scoreless innings (3 G) in the 2001 playoffs.

In the Community

Attended Red Sox Winter Weekend in January 2020, taking part in a FanFest and a fireside chat.

Dave Bush's Major League Playing Record

YEAR	CLUB	W-L	ERA	G	GS	CG	SHO	SV	IP	Н	R	ER	HR	HB	BB	SO	WP	BK
2004	TORONTO	5-4	3.69	16	16	1	1	0	97.2	95	47	40	11	6	25	64	3	0
2005	TORONTO	5-11	4.49	25	24	2	0	0	136.1	142	73	68	20	13	29	75	2	0
2006	MILWAUKEE	12-11	4.41	34	32	3	2	0	210.0	201	111	103	26	18	38	166	6	0
2007	MILWAUKEE	12-10	5.12	33	31	0	0	0	186.1	217	110	106	27	11	44	134	3	0
2008	MILWAUKEE	9-10	4.18	31	29	0	0	0	185.0	163	92	86	29	10	48	109	2	1
2009	MILWAUKEE	5-9	6.38	22	21	0	0	0	114.1	131	84	81	19	15	37	89	2	0
2010	MILWAUKEE	8-13	4.54	32	31	0	0	0	174.1	198	108	88	28	4	65	107	1	1
2011	TEXAS	0-1	5.79	17	3	0	0	0	37.1	47	27	24	6	3	9	23	2	0
2013	TORONTO	0-0	15.00	1	0	0	0	0	3.0	5	5	5	4	0	1	1	0	0
Major	League Totals	56-69	4.73	211	187	6	3	0	1144.1	1199	657	601	170	80	296	768	21	2



Opening Day Age: 34

Born: 8/3/1987 in Holyoke, MA

Resides: Wilbraham, MA

MLB Coaching Career: Assistant Hitting Coach,

Boston Red Sox (2020-21); Hitting Coach,

Boston Red Sox (1st season)



- Enters his 3rd season on a major league coaching staff, all with the Red Sox.
- Was named Assistant Hitting Coach on 10/31/19 and promoted to Hitting Coach on 12/20/21.
- In his first 2 seasons with BOS (2020-21), the Red Sox led the majors in XBH (778) and ranked among the top 5 in the AL in runs (4th, 1,121), HR (5th, 300), AVG (2nd, .262), OBP (4th, .329), SLG (2nd, .448), and OPS (2nd, .777).
- Prior to joining BOS, served as MIN's Minor League Hitting Coordinator during the 2019 season.
- In 2013, opened Advanced Performance Academy in Palmer, MA...From 2013-19, served as the academy's director of player development, training hitters from the youth level to major league ranks.

2021 Highlights

- Along with Hitting Coach Tim Hyers, helped the Red Sox lead MLB in doubles (330) and XBH (572)...They ranked among the top 5 in runs (5th, 829), AVG (3rd, .261), SLG (2nd, .449), and OPS (3rd, .778).
- The Sox led the majors with 37 three-run homers, their most in franchise history (source: Elias).
- Beginning 8/8, the Sox led the majors in AVG and OPS with RISP (.300/.896).
- With 2 strikes, the Sox led MLB in XBH (205) and RBI (329)...They led MLB in HR in counts of 0-2 (18) & 1-2 (29).
- The Sox led MLB in runs scored with 2 outs (334)... With RISP & 2 outs, they led the AL in AVG (.262) and OPS (.824)...No other AL team had an OPS above .800 with RISP & 2 outs.
- ln the Postseason, the Red Sox set several MLB and franchise records...Among them, they set the MLB record for consecutive Postseason games with 10+ hits (6), and set franchise records for most HR in a single Postseason (21) and highest AVG in a Postseason series (.341, ALDS).

Playing Career

- Selected by the Brewers in the 24th round of the 2009 June Draft and played 2 seasons in the club's minor league system.
- In 160 games in MIL's system, hit .232 (125-for-539) while making 49 starts in LF, 42 in RF, 3 in CF, 28 at 3B,
- Also played in the independent leagues for the Pittsfield Colonials of the Canadian-American Association (2011) and the Florence Freedom of the Frontier League (2012).



KANKINGS, 2020-21											
AL	MLB										
4th	6th										
5th	9th										
2nd	2nd										
2nd	2nd										
	AL 4th 5th 2nd										

CROSSROADS

From The Boston Globe's Alex Speier on 2/5/22:

Pete Fatse's mind stewed in the Phoenix Airport in the spring of 2011. As he waited for an unwanted flight home, the Western Massachusetts native, fresh off his release by the Brewers, ticked through a list of peers in minor league camp whom he considered less deserving of a roster spot.

But the 23-year-old's exercise in frustration quickly vielded to realism.

"I remember just sitting there in the airport thinking to myself, 'I'm the only guy here. This is all on me," said Fatse. "At that moment, I decided basically, you either go home and you get prepped for law school, or you try and figure out what makes you you [as a baseball player]. It's one or the other.'

Personal

- Full name is Peter Charles Fatse (FATS-ee).
- 🥾 He and his wife, Melissa, have a daughter, Brooke, and a son, Bryce.
- Graduated in 2006 from Minnechaug Regional High School in Wilbraham, MA, where he was a standout on the baseball and hockey teams...Named the 2006 WMASS Springfield Republican Player of the Year in baseball, as well as a Massachusetts State All-Star.
- Played 3 seasons for the University of Connecticut (2007-09)...Was teammates with Matt Barnes, George Springer, Nick Ahmed, Scott Oberg, and John Andreoli.
- In 2008, was selected to the NEIBA New England College Baseball All-Star Game, played at Fenway Park.

In the Community

At Red Sox Winter Weekend in January 2020, played schoolyard games with fans and attended a FanFest.



Opening Day Age: 45 Born: 5/24/1976 in El Seibo, DR Resides: La Romana, DR MLB Coaching Career: Third Base Coach, Boston Red Sox (2018-present)



Coaching Career

- Let entering his 16th season coaching in the Red Sox organization, his 5th on the ML coaching staff.
- Named Red Sox Third Base Coach and Infield Instructor on 11/2/17.
- Won a World Series title with the Red Sox in 2018.
- Helped Alex Cora lead the AL to a 4-3 win over the NL in MLB's 90th All-Star Game on 7/9/19 at CLE.
- Las managed 904 minor league games, all in the Red Sox organization...Led the 2014 High-A Salem Red Sox to the postseason.
- Also served as the hitting coach at Salem from 2009-10 and High-A Lancaster in 2008...In 2008, led the JetHawks to California League-best marks in AVG (.285) and HR (154).
- Following the 2017 season, served as a coach for Toros del Este in the Dominican Winter League.

Playing Career

- Played 10 professional seasons as a 2nd baseman in the KC (1995-2003) and BOS (2004) organizations.
- Appeared in 506 ML games for KC from 1998-2003... Ranks 4th in Royals history with 454 starts at 2nd base.
- Little 9 triples as a rookie in 1999, tying teammate Johnny Damon for 2nd-most in the AL.
- His last season as a player came in 2004 with the Triple-A Pawtucket Red Sox.

FEBLES'S COACHING CAREER

Year	Club (Role)
2007	Short-A Lowell (Coach)
2008 I	High-A Lancaster (Hitting Coach)
2009-10	High-A Salem (Hitting Coach)
2011	Short-A Lowell (Manager)
2012-13	Single-A Greenville (Manager)
2014-15	High-A Salem (Manager)
2016-17	Double-A Portland (Manager)
2018-preser	nt Boston (Third Base Coach)

Personal

- Full name is Carlos Manuel Febles ("FEB-less").
- Married to Nedelin...The couple has 2 children, Karla and Carlos, Jr.

In the Community

- Attended Red Sox Winter Weekend in January 2019 and 2020, helping to host kids clinics, attending a Fan-Fest, and taking part in a game show.
- Visited Walter Reed Medical Center in Washington, DC, in May 2019...Also took part in Red Sox Destinations and Sox Talk events in 2019.

Carlos Febles's Major League Playing Record

YEAR	CLUB	AVG	G	AB	R	Н	2B	3B	HR	RBI	SH	SF	HB	BB	SO	SB	CS	OBP	SLG	OPS
1998	KANSAS CITY	.400	11	25	5	10	1	2	0	2	0	0	0	4	7	2	1	.483	.600	1.083
1999	KANSAS CITY	.256	123	453	71	116	22	9	10	53	12	3	10	47	91	20	4	.337	.411	.748
2000	KANSAS CITY	.257	100	339	59	87	12	1	2	29	13	1	10	36	48	17	6	.345	.316	.660
2001	KANSAS CITY	.236	79	292	45	69	9	2	8	25	1	1	1	22	58	5	2	.291	.363	.654
2002	KANSAS CITY	.245	119	351	44	86	16	4	4	26	5	0	7	41	63	16	5	.336	.348	.683
2003	KANSAS CITY	.235	74	196	31	46	5	0	0	11	5	0	5	13	30	8	2	.299	.260	.559
Maior	League Totals	.250	506	1656	255	414	65	18	24	146	36	5	33	163	297	68	20	.328	.354	.683

ANDY FOX FIELD COORDINATOR

Opening Day Age: 51

Born: 1/12/1971 in Sacramento, CA

Resides: Fair Oaks, CA

MLB Coaching Career: First Base Coach, Florida Marlins (2007-09); Field Coordinator, Boston Red Sox (1st season)



Coaching Career

- Entering his 12th season in the Red Sox organization, his 1st on the ML coaching staff.
- Previously served as the Red Sox' minor league infield coordinator (2011-21) and assistant field coordinator (2019-21)...Also joined the ML club for part of the 2021 season, including during the Postseason run to the ALCS.
- Prior to joining the Red Sox organization, served as the Marlins' first base coach and infield coach (2007-09), his first ML coaching experience.
- Began his coaching career as manager of the Rangers' Single-A Clinton affiliate in 2006...Was the hitting coach for the Mariners' Double-A West Tennessee affiliate in 2010.

Playing Career

- List a 2-time World Series champion as a player with the Yankees (1996) and Marlins (2003).
- Played in 776 games across 9 seasons with the Yankees (1996-97), Diamondbacks (1998-2000), Marlins (2000-03), Expos (2004), and Rangers (2004).
- His final season as a player was 2005, when he appeared in 15 games for Triple-A Salt Lake (LAA).
- Was 74-for-99 (74.7%) in stolen base attempts during his ML career...Ranked T-7th in the NL and T-10th in MLB in stolen bases in 2002 (31-for-38, 81.6%).
- Selected by the New York Yankees in the 2nd round of the 1989 June Draft out of Christian Brothers High School in Sacramento, CA.

Personal

Full name is Andrew Junipero Fox.

ANDY FOX'S MLB CAREER

D			AITCLS
Pos.	G	GS	lnn.
1B	16	15	129.0
2B	169	117	1,065.1
3B	135	75	763.0
SS	264	219	2,018.1
LF	24	7	83.0
CF	10	6	60.2
RF	47	26	254.2

CHAMPIONSHIP CALIBER

Fox has been a part of 4 World Series champion organizations, including 2 as a player (1996) Yankees and 2003 Marlins) and 2 as a minor league coordinator (2013 and 2018 Red Sox). As a rookie with the Yankees in 1996, he played in 113 games during the regular season and 8 in the Postseason. With the Marlins in 2003, he played in 70 games during the regular season but did not appear in the Postseason.

Andy Fox's Major League Playing Record

LUB NEW YORK (AL)	AVG .196	G	AB	R															YEAR CLUB AVG G AB R H 2B 3B HR RBI SH SF HB BB SO SB CS OBP SLG OPS													
. ,	106			- N	н	2B	3B	HR	RBI	SH	SF	HB	BB	SO	SB	cs	OBP	SLG	OPS													
	.130	113	189	26	37	4	0	3	13	9	0	1	20	28	11	3	.276	.265	.541													
NEW YORK (AL)	.226	22	31	13	7	1	0	0	1	2	0	0	7	9	2	1	.368	.258	.626													
ARIZONA	.277	139	502	67	139	21	6	9	44	0	1	18	43	97	14	7	.355	.396	.751													
ARIZONA	.255	99	274	34	70	12	2	6	33	1	3	9	33	61	4	1	.351	.380	.731													
ARIZONA	.209	31	86	10	18	4	0	1	10	0	0	0	4	16	2	1	.244	.291	.535													
LORIDA	.244	69	164	19	40	4	2	3	10	0	0	3	18	37	8	3	.330	.348	.677													
LORIDA	.185	54	81	8	15	0	1	3	7	0	0	2	15	17	1	0	.327	.321	.648													
LORIDA	.251	133	435	55	109	14	5	4	41	5	3	10	49	94	31	7	.338	.333	.671													
LORIDA	.194	70	108	12	21	5	1	0	8	1	0	4	7	29	1	2	.269	.259	.528													
MONTREAL	.093	34	43	2	4	0	0	1	1	0	0	0	0	16	0	0	.093	.163	.256													
EXAS	.083	12	12	2	1	0	0	0	0	0	0	0	1	3	0	0	.154	.083	.237													
ague Totals	.239	776	1925	248	461	65	17	30	168	18	7	47	197	407	74	25	.324	.338	.662													
1	RIZONA RIZONA RIZONA LORIDA	RIZONA .277 RIZONA .255 RIZONA .255 RIZONA .209 .ORIDA .244 .ORIDA .185 .ORIDA .251 .ORIDA .0RIDA .194 IONTREAL .093 EXAS .083	RIZONA .277 139 RIZONA .255 99 RIZONA .255 99 RIZONA .209 31 .ORIDA .244 69 .ORIDA .185 54 .ORIDA .251 133 .ORIDA .94 70 .ORIDA .093 34 EXAS .083 12	RIZONA .277 139 502 RIZONA .255 99 274 RIZONA .209 31 86 .ORIDA .244 69 164 .ORIDA .185 54 81 .ORIDA .251 133 435 .ORIDA .194 70 108 IONTREAL .093 34 43 EXAS .083 12 12	RIZONA .277 139 502 67 RIZONA .255 99 274 34 RIZONA .209 31 86 10 .ORIDA .244 69 164 19 .ORIDA .185 54 81 8 .ORIDA .251 133 435 55 .ORIDA .194 70 108 12 .ORIDA .093 34 43 2 .EXAS .083 12 12 2	RIZONA .277 139 502 67 139 RIZONA .255 99 274 34 70 RIZONA .255 99 274 34 70 RIZONA .209 31 86 10 18 .ORIDA .244 69 164 19 40 .ORIDA .185 54 81 8 15 .ORIDA .251 133 435 55 109 .ORIDA .194 70 108 12 21 .ONTREAL .093 34 43 2 4 EXAS .083 12 12 2 1	RIZONA .277 139 502 67 139 21 RIZONA .255 99 274 34 70 12 RIZONA .209 31 86 10 18 4 .0RIDA .244 69 164 19 40 4 .0RIDA .255 54 81 8 15 0 .0RIDA .251 133 435 55 109 14 .0RIDA .194 70 108 12 21 5 .0NTREAL .093 34 43 2 4 0 .	RIZONA .277 139 502 67 139 21 6 RIZONA .255 99 274 34 70 12 2 RIZONA .209 31 86 10 18 4 0 .ORIDA .244 69 164 19 40 4 2 .ORIDA .185 54 81 8 15 0 1 .ORIDA .251 133 435 55 109 14 5 .ORIDA .194 70 108 12 21 5 1 .ORIDA .093 34 43 2 4 0 0 .EXAS .083 12 12 2 1 0 0	RIZONA .277 139 502 67 139 21 6 9 RIZONA .255 99 274 34 70 12 2 6 RIZONA .209 31 86 10 18 4 0 1 .0RIDA .244 69 164 19 40 4 2 3 .0RIDA .185 54 81 8 15 0 1 3 .0RIDA .251 133 435 55 109 14 5 4 .0RIDA .194 70 108 12 21 5 1 0 .0NTREAL .093 34 43 2 4 0 0 1 .EXAS .083 12 12 2 1 0 0 0	RIZONA .277 139 502 67 139 21 6 9 44 RIZONA .255 99 274 34 70 12 2 6 33 RIZONA .209 31 86 10 18 4 0 1 10 0.0RIDA .244 69 164 19 40 4 2 3 10 0.0RIDA .185 54 81 8 15 0 1 3 7 0.0RIDA .251 133 435 55 109 14 5 4 41 0.0RIDA .194 70 108 12 21 5 1 0 8 0.0RITREAL .093 34 43 2 4 0 0 1 1 1 EXAS .083 12 12 2 1 0 0 0 0	RIZONA .277 139 502 67 139 21 6 9 44 0 RIZONA .255 99 274 34 70 12 2 6 6 33 1 RIZONA .209 31 86 10 18 4 0 1 10 0 .ORIDA .244 69 164 19 40 4 2 3 10 0 .ORIDA .185 54 81 8 15 0 1 3 7 0 .ORIDA .251 133 435 55 109 14 5 4 41 5 .ORIDA .194 70 108 12 21 5 1 0 8 1 .ORIDA .0RIDA .0RIDA .194 70 108 12 21 5 1 0 8 1 .ORIDA .0RIDA .0RIDA .083 12 12 2 1 0 0 0 0 0	RIZONA	RIZONA	RIZONA .277 139 502 67 139 21 6 9 44 0 1 18 43 RIZONA .255 99 274 34 70 12 2 6 33 1 3 9 33 RIZONA .255 99 274 34 70 12 2 6 33 1 3 9 33 RIZONA .209 31 86 10 18 4 0 1 10 0 0 0 4 .0RIDA .244 69 164 19 40 4 2 3 10 0 0 0 3 18 .0RIDA .185 54 81 8 15 0 1 3 7 0 0 2 15 .0RIDA .251 133 435 55 109 14 5 4 41 5 3 10 49 .0RIDA .194 70 108 12 21 5 1 0 8 1 0 4 7 .0RIDA .194 70 108 12 21 5 1 0 8 1 0 4 7 .0RIDA .093 34 43 2 4 0 0 1 1 1 0 0 0 0 0 1 1 .2XAS .083 12 12 2 1 0 0 0 0 0 0 0 0 0 0 1	RIZONA .277 139 502 67 139 21 6 9 44 0 1 18 43 97 RIZONA .255 99 274 34 70 12 2 6 6 33 1 3 9 33 61 RIZONA .255 99 274 34 70 12 2 6 6 33 1 3 9 33 61 RIZONA .209 31 86 10 18 4 0 1 10 0 0 0 4 16 0.0RIDA .244 69 164 19 40 4 2 3 10 0 0 0 3 18 37 .0RIDA .185 54 81 8 15 0 1 3 7 0 0 2 15 17 .0RIDA .251 133 435 55 109 14 5 4 41 5 3 10 49 94 .0RIDA .194 70 108 12 21 5 1 0 8 1 0 4 7 29 .0RIDA .194 70 108 12 21 5 1 0 8 1 0 4 7 29 .0RIDA .093 34 43 2 4 0 0 1 1 1 0 0 0 0 1 3 3 .0RIDA .254 .093 34 43 2 4 0 0 1 1 1 0 0 0 0 1 3 3 .0RIDA .256 .093 34 43 2 4 0 0 1 1 1 0 0 0 0 1 3 3 .0RIDA .258 .093 12 12 2 1 0 0 0 0 0 0 0 0 0 0 0 1 3 3	RIZONA .277 139 502 67 139 21 6 9 44 0 1 18 43 97 14 RIZONA .255 99 274 34 70 12 2 6 333 1 3 9 33 61 4 RIZONA .255 99 274 34 70 12 2 6 333 1 3 9 33 61 4 RIZONA .209 31 86 10 18 4 0 1 10 0 0 0 4 16 2 .0. RIZONA .244 69 164 19 40 4 2 3 10 0 0 3 18 37 8 .0. RIDA .185 54 81 8 15 0 1 3 7 0 0 2 15 17 1 .0. RIDA .251 133 435 55 109 14 5 4 41 5 3 10 49 94 31 .0. RIDA .194 70 108 12 21 5 1 0 8 1 0 4 7 29 1 .0. RIDA .194 70 108 12 21 5 1 0 8 1 0 4 7 29 1 .0. RIDA .093 34 43 2 4 0 0 1 1 1 0 0 0 0 1 1 3 0 .0. RIZONA .093 12 12 12 1 0 0 0 0 0 0 0 0 0 1 1 3 0	RIZONA .277 139 502 67 139 21 6 9 44 0 1 18 43 97 14 7 RIZONA .255 99 274 34 70 12 2 6 333 1 3 9 33 61 4 1 1 RIZONA .205 99 274 34 70 12 2 6 333 1 3 9 33 61 4 1 2 1 .0RIDA .244 69 164 19 40 4 2 3 10 0 0 3 18 87 8 3 .0RIDA .185 54 81 8 15 0 1 3 7 0 0 2 15 17 1 0 .0RIDA .251 133 435 55 109 14 5 4 41 5 3 10 49 94 31 7 .0RIDA .194 70 108 12 21 5 1 0 8 1 0 4 7 29 1 2 .0RIDA .194 70 108 12 21 5 1 0 8 1 0 4 7 29 1 2 .0RIDA .0RIDA .0RIDA .194 70 108 12 21 5 1 0 8 1 0 4 7 29 1 2 .0RIDA .0RIDA .0RIDA .194 70 108 12 21 5 1 0 8 1 0 4 7 29 1 2 .0RIDA .194 70 108 12 21 5 1 0 8 1 0 4 7 29 1 2 .0RIDA .0RID	RIZONA .277 139 502 67 139 21 6 9 44 0 1 18 43 97 14 7 .355 RIZONA .255 99 274 34 70 12 2 6 33 1 3 9 93 61 4 1 .351 RIZONA .209 31 86 10 18 4 0 1 10 0 0 0 4 16 2 1 .244 .0RIDA .244 69 164 19 40 4 2 3 10 0 0 3 18 37 8 3 .330 .0RIDA .185 54 81 8 15 0 1 3 7 0 0 2 15 17 1 0 .327 .0RIDA .251 133 435 55 109 14 5 4 41 5 3 10 49 94 31 7 .338 .0RIDA .194 70 108 12 21 5 1 0 8 1 0 4 7 29 1 2 .269 .0RIDA .0RIDA .0RIDA .194 70 108 12 21 5 1 0 8 1 0 4 7 29 1 2 .269 .0RIDA .093 34 43 2 4 0 0 1 1 1 0 0 0 0 1 1 3 0 0 .154 .248 .093 12 12 2 1 0 0 0 0 0 0 0 0 0 1 3 0 0 .154	RIZONA .277 139 502 67 139 21 6 9 44 0 1 18 43 97 14 7 .355 .396 RIZONA .255 99 274 34 70 12 2 6 33 1 3 9 33 61 4 1 .351 .380 RIZONA .209 31 86 10 18 4 0 1 10 0 0 0 4 16 2 1 .244 .291 .0RIDA .244 69 164 19 40 4 2 3 10 0 0 0 3 183 78 8 3 .330 .348 .0RIDA .185 54 81 8 15 0 1 3 7 0 0 2 15 17 1 0 .327 .321 .0RIDA .251 133 435 55 109 14 5 4 41 5 3 10 49 94 31 7 .338 .333 .0RIDA .194 70 108 12 21 5 1 0 8 1 0 4 7 29 1 2 .269 .259 .0NTREAL .093 34 43 2 4 0 0 1 1 0 0 0 0 0 1 1 3 0 0 16 0 0 093 .163 .													

54 LUIS ORTIZ

ASSISTANT HITTING COACH/INTERPRETER

Opening Day Age: 51

Born: 5/25/1970 in Santo Domingo, DR

Resides: North Richland Hills, TX

MLB Coaching Career: Field and Hitting Coordinator,

San Diego Padres (2015-17); Assistant Hitting Coach,

Los Angeles Dodgers (2018); Hitting Coach, Texas Rangers (2019-21); Assistant Hitting Coach/Interpreter, Boston Red Sox (1st season)

Coaching Career

- Lettering his 1st season in the Red Sox organization as a coach...Named Assistant Hitting Coach/Interpreter on 12/20/21.
- ♣ This is his 8th season on a ML coaching staff...Served as Hitting Coach for the Rangers (2019-21), Assistant Hitting Coach for the Dodgers (2018), and Field and Hitting Coordinator for the Padres (2015-17).
- In 2018 with the Dodgers, helped lead an offense that led the National League in runs, HR, walks, total bases, and SLG en route to the NL pennant.
- Also served as assistant field coordinator and cultural development coordinator in CLE's player development system from 2013-14.
- Served as the Rangers' Roving Hitting Instructor (2009-11) and Assistant Hitting Coordinator (2012).
- Began his coaching career as hitting instructor with the Rangers' Short-A Spokane affiliate in 2008.
- Prior to coaching, owned Swing City at the Athletic Village, a baseball instructional facility in Keller, TX... Produced books and videos on hitting instruction.

Playing Career

- Selected by BOS in the 8th round of the 1991 June Draft.
- His 14-year professional career included 60 ML games between BOS (16, 1993-94) and TEX (44, 1995-96).
- Made his ML debut on 8/31/93 at Fenway Park against the Rangers...Started at 3B and went 2-for-3.
- Posted a .296 AVG (1,060-for-3,576) and .791 OPS in 1,023 career minor league games...Played 384 games at 3B, 362 at 1B, 30 in LF, and 3 at 2B.
- Spent most of the 1997 season with the Yakult Swallows in Japan's Nippon Professional Baseball.
- Played in the following minor league systems from 1997-2004: TEX (1997), KC (1998), MIL (1999), ARI (2000), MON (2001-04), and STL (2004).
- In 2001, also played 28 games between Monterrey and Tabasco of the Mexican League, as well as 45 games for the independent Winnipeg Goldeyes.

REUNITED

Ortiz was selected by the Red Sox in the 8th round of the 1991 June Draft out of Union University (Jackson, TN). He played 16 games for Boston from 1993-94, making his major league debut on 8/31/93 at Fenway Park against the Texas Rangers. He also spent parts of 4 seasons in the Sox' minor league system with Triple-A Pawtucket, High-A Lynchburg, and the Rookie-level GCL Red Sox.

Personal

- Full name is Luis Alberto Ortiz.
- Married to Susan...The couple has 4 children: Gabriela, Naomi, Samantha, and Moriah.
- Attended Union University (Jackson, TN), where he set an NAIA record with a .911 career SLG from 1988-91.
- Returned to Union in 2003 and became the 1st Dominican-born major leaguer to earn his college degree...Majored in physical education and minored in marketing.
- Inducted into Union's Sports Hall of Fame in 2007.

In the Community

Participated in hospital visits in Dallas and Fort Worth during his time with the Rangers, as well as the team's Toy Drive and Winter Caravan.

Luis Ortiz's Major League Playing Record

YEAR	CLUB	AVG	G	AB	R	Н	2B	3B	HR	RBI	SH	SF	HB	BB	SO	SB	cs	OBP	SLG	OPS
1993	BOSTON	.250	9	12	0	3	0	0	0	1	0	0	0	0	2	0	0	.250	.250	.500
1994	BOSTON	.167	7	18	3	3	2	0	0	6	1	3	0	1	5	0	0	.182	.278	.460
1995	TEXAS	.231	41	108	10	25	5	2	1	18	0	1	0	6	18	0	1	.270	.343	.612
1996	TEXAS	.286	3	7	1	2	0	1	1	1	0	0	0	0	1	0	0	.286	1.000	1.286
Major	League Totals	.228	60	145	14	33	7	3	2	26	1	4	0	7	26	0	1	.256	.359	.615



Coaching Career

- Enters his 1st season with the Red Sox, and his 1st on a ML coaching staff.
- Named Assistant Hitting Coach on 12/20/21.
- Spent the last 5 seasons as a minor league hitting coach in the Astros organization: Single-A Quad Cities (2017), High-A Buies Creek (2018), Triple-A Round Rock (2019-20), and Triple-A Sugar Land (2021).
- In 2021, helped lead Sugar Land to a Triple-A West East Division title...Coached 4 position players prior to their MLB debuts (Ronnie Dawson, Alex De Goti, Jake Meyers, and Jose Siri)...2 players led Triple-A West in offensive categories: C.J. Hinojosa (35 doubles) and Michael Papierski (64 BB).
- In 2019 with Triple-A Round Rock, coached 9 position players who would make their MLB debut from 2019-21, including 2019 AL Rookie of the Year Yordan Álvarez.
- Helped to guide High-A Buies Creek to the Carolina League title in 2018.
- Served as head coach of Mira Mesa High School (CA) in 2013 and third base coach and hitting coach for Point Loma Nazarene University (CA) from 2014-16.
- Began his coaching career as first assistant at Bishop Gorman High School (NV) from 2011-12...Coached Joey Gallo, who was selected by TEX in the 1st round (39th overall) in the 2012 June Draft.

Playing Career

- Played 2 seasons in the STL system (2004-05) as a left-handed hitting catcher and outfielder...Appeared in 63 games between Single-A Peoria and High-A Palm Beach.
- Played in 198 games across 3 seasons of independent baseball for the Niagara Stars (2003), Allentown Ambassadors (2003), Les Capitales de Quebec (2005), and El Paso Diablos (2005-06).

Personal

- Full name is Benjamin Lloyd Rosenthal.
- 🦶 He and his wife, Katie, have 2 daughters, Avery and Kennedy.
- Played at Riverside City College (1998-99) and San Diego State University (2000-01).
- Larned his degree in kinesiology with a supplement in introductory sciences from San Diego State in 2002 and a master's degree from Asuza Pacific University in 2008.
- Holds certification from Titleist Performance Institute and The Ready State.



GAIVIE PLANNING COORDINAL

Opening Day Age: 49

Born: 4/11/1972 in Rochester, MI

Resides: Hingham, MA

MLB Coaching Career: Catching Coach, Boston Red Sox (September 2012-20); Game Planning Coordinator,

Boston Red Sox (2021-present)

Coaching Career

- Let Enters his 26th season in the Red Sox organization as a player, executive, and coach (1997-2022).
- Las won 4 World Series titles with the Red Sox, 2 as a player (2004, '07) and 2 as an executive/coach (2013, '18).
- The 2021 season marked his 1st stint as a full-time member of the Red Sox' ML coaching staff...Will once again serve as the club's catching coach in 2022.
- ♣ Named Game Planning Coordinator on 11/20/20, after spending the entire 2020 season with the ML coaching staff.
- Named Special Assistant/Catching Coach in September 2012...Assisted the head of Baseball Operations in major league personnel decisions, evaluations, and the mentorship and on-field instruction of young players at the major and minor league levels.

Playing Career

- Spent his entire 15-year ML playing career with the Red Sox (1997-2011)...On 7/31/97, traded from SEA to BOS with RHP Derek Lowe in exchange for RHP Heathcliff Slocumb.
- List the most recent Red Sox player to hold the title of captain...Selected as the 18th full-time captain in team history on 12/24/04.
- Was the 1st major league catcher to catch 4 no-hitters (matched in 2015 by Carlos Ruiz).
- Holds the Red Sox record for games caught (1,488).
- Was a 3-time AL All-Star (2003, '05, '08).
- Finished in the top 30 in AL MVP voting in 2003 (24th), 2004 (30th), and 2005 (21st).
- Won Gold Glove and Silver Slugger Awards in 2005... Was the 1st Red Sox catcher to win a Silver Slugger.
- Ranks 2nd all-time in Red Sox history in postseason games (63), at-bats (228), runs (37), and hits (54)...Also ranks T-2nd in HR (11) and 3rd in RBI (33).
- Was a 2-time 1st-round selection in the June Draft by MIN (1993, 21st overall) and SEA (1994, 14th)... Also selected by HOU in the 23rd round of the 1990 June Draft.

VARITEK'S HALL OF FAME MEMBERSHIP

Organization	Inducted
Cape Cod Baseball League	2002
Georgia Institute of Technology	2004
Boston Red Sox	2016
National College Baseball	2020

MOST SEASONS PLAYED WITH THE RED SOX (1901-2021)

Rk.	Player	Seasons
1.	Carl Yastrzemsk	i 23 (1961-83)
T2.	Dwight Evans	19 (1972-90)
T2.	Ted Williams	19 (1939-42, '46-60)
4.	Tim Wakefield	17 (1995-2011)
5.	Jim Rice	16 (1974-89)
6	Jacon Varitok	15 (1007-2011)

MOST GAMES PLAYED WITH THE RED SOX (1901-2021)

Rk.	Player	Games
1.	Carl Yastrzemski	3,308
2.	Dwight Evans	2,505
3.	Ted Williams	2,292
4.	Jim Rice	2,089
5.	David Ortiz	1,953
6.	Bobby Doerr	1,865
7.	Harry Hooper	1,646
8.	Wade Boggs	1,625
9.	Rico Petrocelli	1,553
10.	Jason Varitek	1,546

VARITEK'S 4 NO-HITTERS CAUGHT														
Game	Pitcher	Stats	Batters	Pitches/Strikes	Score									
4/4/01 at BAL	Hideo Nomo	9.0 IP, 0 H, 0 R, 3 BB, 11 SO	30	110/69	W, 3-0									
4/27/02 vs. TB	Derek Lowe	9.0 IP, 0 H, 0 R, 1 BB, 6 SO	28	97/66	W, 10-0									
9/1/07 vs. BAL	Clay Buchholz	9.0 IP, 0 H, 0 R, 3 BB, 9 SO	30	115/73	W, 10-0									
5/19/08 vs. KC	Jon Lester	9.0 IP, 0 H, 0 R, 2 BB, 9 SO	29	130/86	W, 7-0									

Jason Varitek, Continued

Personal

- Full name is Jason Andrew Varitek...Nicknamed "Tek."
- He and his wife, Catherine, have 4 daughters, Alexandra. Kendall, Caroline, and Liv.
- Is 1 of 3 individuals to play in the Little League World Series, College World Series, and MLB World Series (also Ed Vosberg and Michael Conforto).
- Played in the 1984 Little League World Series, leading the Altamonte Springs, FL team to victory in the U.S. Championship bracket.
- Graduated from Lake Brantley High School (Altamonte) Springs, FL).
- Played 4 seasons at Georgia Institute of Technology (1991-94)...His 253 games are still a program record...Hit .400+ with 10+ HR in each of his final 3 seasons...Helped lead the team to the 1994 College World Series title game.
- At Georgia Tech, was a 3-time All-ACC First Team and All-America First Team honoree (1992-94)...Earned the Dick Howser Trophy and Golden Spikes Award in 1994 as the best collegiate player in the country.
- ls the only former Georgia Tech baseball player to have his number retired by the university.
- In 1992, played for the U.S. Olympic team.
- According to Will Leitch of MLB.com, Varitek is the only person to appear in the Little League World Series, College World Series, MLB World Series, World Baseball Classic, and Summer Olympics.

- Played 2 seasons in the Cape Cod Baseball League for the Hyannis Mets.
- In 2012, was honored by Little League International with the William A. "Bill" Shea Distinguished Little League Graduate Award during the 66th Little League Baseball World Series.

In the Community

- Has been active in the Boston community for the past 25 years, participating in events that benefit the Red Sox Foundation and visiting local children's hospitals.
- Earned the BoSox Club's 2004 "Man of the Year" award, recognizing not only contributions to the success of the team on the field, but also cooperation and efforts in community endeavors.
- Received the Boston Children's Hospital Champion Award in 2004.
- Was a spokesman for the Massachusetts Teacher's Association "Read Your Way to Fenway" program.
- Created the Tek's 33's ticket program, inviting Boston Children's Hospital patients and their families to Fenway Park to meet him and watch a game.
- Has met with numerous Make-A-Wish kids.
- Hosted the Jason Varitek Celebrity Putt-Putt tournament to benefit Journey Forward...Also co-hosted the Pitching in for Kids Golf Classic with Tim Wakefield.

Jason Varitek's Major League Playing Record

YEAR	CLUB	AVG	G	AB	R	Н	2B	3B	HR	RBI	SH	SF	HB	BB	SO	SB	cs	OBP	SLG	OPS
1997	BOSTON	1.000	1	1	0	1	0	0	0	0	0	0	0	0	0	0	0	1.000	1.000	2.000
1998	BOSTON	.253	86	221	31	56	13	0	7	33	4	3	2	17	45	2	2	.309	.407	.716
1999	BOSTON	.269	144	483	70	130	39	2	20	76	5	8	2	46	85	1	2	.330	.482	.813
2000	BOSTON	.248	139	448	55	111	31	1	10	65	- 1	4	6	60	84	- 1	1	.342	.388	.730
2001	BOSTON	.293	51	174	19	51	11	1	7	25	1	1	1	21	35	0	0	.371	.489	.859
2002	BOSTON	.266	132	467	58	124	27	1	10	61	1	3	7	41	95	4	3	.332	.392	.724
2003	BOSTON	.273	142	451	63	123	31	1	25	85	5	7	7	51	106	3	2	.351	.512	.863
2004	BOSTON	.296	137	463	67	137	30	1	18	73	0	1	10	62	126	10	3	.390	.482	.872
2005	BOSTON	.281	133	470	70	132	30	1	22	70	1	3	3	62	117	2	0	.366	.489	.856
2006	BOSTON	.238	103	365	46	87	19	2	12	55	- 1	2	2	46	87	- 1	2	.325	.400	.725
2007	BOSTON	.255	131	435	57	111	15	3	17	68	0	4	8	71	122	- 1	2	.367	.421	.788
2008	BOSTON	.220	131	423	37	93	20	0	13	43	0	2	6	52	122	0	1	.313	.359	.672
2009	BOSTON	.209	109	364	41	76	24	0	14	51	0	4	3	54	90	0	0	.313	.390	.703
2010	BOSTON	.232	39	112	18	26	6	0	7	16	0	1	0	10	35	0	0	.293	.473	.766
2011	BOSTON	.221	68	222	32	49	10	1	11	36	3	0	4	21	67	0	0	.300	.423	.723
Maior	League Totals	.256	1546	5099	664	1307	306	14	193	757	22	43	61	614	1216	25	18	.341	.435	.776



Jason Varitek helped lead the Red Sox to the 2004 World Series title, their first championship since 1918.




Tek caught the final out of the 2007 World Series, a Seth Smith swinging strikeout.



Opening Day Age: 45 Born: 8/21/1976 in Aibonito, Puerto Rico Resides: Cayey, Puerto Rico

MLB Coaching Career: Coach, San Diego Padres (2017); Coach/Interpreter, Boston Red Sox (2018-20); Quality Control Coach/Interpreter, Boston Red Sox (2021); First Base Coach, Boston Red Sox (1st season)



Coaching Career

- Enters his 5th season on the Red Sox' ML coaching staff...Was hired on 11/8/17 and named First Base Coach on 12/20/21.
- ♣ The 2022 season will mark his 1st coordinating the club's base running instruction.
- From 2018-21, served as a liaison between the ML club's advance scouting and statistical analysis efforts for the purpose of presenting information to players and coaches...Also worked with the club's infielders.
- Won a World Series title with BOS in 2018.
- Left Helped lead the AL to a 4-3 win over the NL in MLB's 90th All-Star Game on 7/9/19 at CLE.
- Made his ML coaching debut with the Padres in 2017, working primarily with infielders.
- Spent 3 seasons (2014-16) in the HOU organization... Served as the club's developmental specialist in 2014-15, focusing on infielders.
- Managed High-A Lancaster in 2016...The JetHawks led the California League in runs per game (6.11), steals (209), and OBP (.359).

Playing Career

- Played professionally for 18 seasons (1995-2012) as an infielder...In the majors, appeared at SS (275 games), 3B (212 G), 2B (165 G), and 1B (11 G).
- Selected by SEA in the 27th round of the 1995 June Draft...Spent the first 7 years of his career with the Mariners.
- Made his ML debut for the 116-win 2001 Mariners... Made his lone postseason appearance in the ALDS that year.
- Named a Baseball America Triple-A All-Star in 2001 and an Eastern League All-Star in 2000.
- Played for Caguas (2004, '08, '10) and Manati (2012) in the Puerto Rican Winter League...Was teammates with Red Sox catcher Christian Vázquez with Manati.

EL CAMPEÓN DE PUERTO RICO

Ramón has won 4 league titles as a manager in Liga de Béisbol Profesional Roberto Clemente, 3rd most all time behind Mako Oliveras (7) and George "Tubby" Scales (6). Ramón won his first 2 titles with Santurce (2015-16 and 2018-19), while his Caguas club has won the league's last 2 titles (2020-21 and 2021-22). He also worked with Santurce as a 1st base coach during the team's title-winning 2014-15 season.

Ramón and Alex Cora were teammates with Caguas in 2004 and 2010, and for Puerto Rico in the 2009 World Baseball Classic. Ramón was acquired by the Red Sox on 12/20/04 as part of a 4-player deal in exchange for Dave Roberts. He would appear in 27 games with Boston in 2005 before being traded to Cleveland on 7/7/05 in exchange for Cora.

Personal

- Full name is Ramón Luis Vázguez.
- Married to Griselda...The couple has a son, Nomar, and a daughter, Sofia.
- Attended Indian Hills Community College in Centerville, IA, and Juano Colon High School in Comerio, Puerto Rico.

In the Community

- Attended Red Sox Winter Weekend in January 2019 and 2020, taking part in kids clinics and a FanFest.
- On 1/30/18, helped deliver nearly 10 tons of supplies to aid Hurricane Maria recovery efforts in Puerto Rico... The jetBlue plane cargo included medical supplies and vaccines, water filtration systems, first aid kits, flashlights, and diapers...In Caguas, helped distribute food, water, and supplies to nearly 300 families, as well as baseball equipment and athletic gear to roughly 100 children.

Ramón Vázquez's Major League Playing Record

YEAR	CLUB	AVG	G	AB	R	н	2B	3B	HR	RBI	SH	SF	HB	BB	so	SB	cs	OBP	SLG	OPS
2001	SEATTLE	.229	17	35	5	8	0	0	0	4	1	1	0	0	3	0	0	.222	.229	.451
2002	SAN DIEGO	.274	128	423	50	116	21	5	2	32	3	2	1	45	79	7	2	.344	.362	.706
2003	SAN DIEGO	.261	116	422	56	110	17	4	3	30	5	3	2	52	88	10	3	.342	.341	.684
2004	SAN DIEGO	.235	52	115	12	27	3	2	1	13	4	2	0	11	24	1	1	.297	.322	.619
2005	BOSTON	.197	27	61	6	12	2	0	0	4	2	0	0	3	14	0	0	.234	.230	.464
	CLEVELAND	.250	12	24	1	6	3	0	0	1	0	0	0	2	3	0	0	.308	.375	.683
2006	CLEVELAND	.209	34	67	11	14	2	0	1	8	2	2	0	6	18	0	0	.267	.284	.550
2007	TEXAS	.230	104	300	42	69	13	3	8	28	12	2	2	29	72	1	0	.300	.373	.674
2008	TEXAS	.290	105	300	44	87	18	3	6	40	5	4	0	38	66	0	1	.365	.430	.796
2009	PITTSBURGH	.230	101	204	17	47	7	0	1	16	0	2	2	31	47	1	0	.335	.279	.614
Major	League Totals	.254	696	1951	244	496	86	17	22	176	34	18	7	217	414	20	7	.328	.350	.678



Opening Day Age: 39

Born: 10/29/1982 in Greenbrae, CA

Resides: Austin, TX

MLB Coaching Career: First Base Coach, Chicago Cubs (2018-19);

Third Base Coach, Chicago Cubs (2020);

Bench Coach, Boston Red Sox (2021-present)

Coaching Career

- Enters his 2nd season on the Red Sox coaching staff... Named Bench Coach on 11/20/20...Is also in charge of coordinating Major League Spring Training camp.
- The 2022 season will be his 1st coordinating the Red Sox' outfield instruction.
- Along with Alex Cora, helped lead the Sox to the AL's largest increase in win % from 2020 to 2021 (.168), as well as a 92-70 record and an appearance in the ALCS.
- This is his 15th season in the majors as a player (2008-16), executive (2017), and coach (2018-present).
- Joined the Cubs' front office in September 2017 as a special assistant to the President/General Manager...Then served as CHC's 1B Coach (2018-19) and 3B Coach (2020).

Playing Career

- Selected by the Padres in the 7th round of the 2005 June Draft.
- Played 9 seasons as an outfielder with the Padres (2008-15), Rangers (2015), and Dodgers (2016)...Hit .249 with 81 HR and 307 RBI in 967 games.
- Stole at least 20 bases and hit at least 5 triples in 4 consecutive seasons from 2010-13.
- Earned Padres team MVP honors in 2013 after stealing 22 bases and setting career highs in AVG (.268), HR (22), RBI (53), and runs scored (64).
- Let 1 of only 10 players in Padres history to record at least 20 HR and 20 steals in a season (see box on right).

Personal

- Full name is William Dion Venable.
- He and his wife, Kathryn, have 3 daughters.
- Graduated from San Rafael High School in CA... Lettered 4 times in basketball, 3 times in baseball, and once in track and field.

PADRES WITH 20+ HR AND 20+ STEALS IN A SEASON

Dave Winfield (1978, '80), Joe Carter (1990), Derek Bell (1993), Steve Finley (1996), Reggie Sanders (1999), Ryan Klesko (2000-01), Mike Cameron (2006), Will Venable (2013), Wil Myers (2016-17), Fernando Tatis Jr. (2021)

PRINCETON MAN

While majoring in anthropology at Princeton University, Will was a standout on the basketball and baseball teams.

- He became the 2nd student-athlete in Ivv League history to earn All-League First Team honors in basketball and baseball (also Chris Young), finishing his basketball career with 1,010 points.
- He received the B.F. Bunn Trophy in 2004-05, "awarded to that member of the Princeton varsity basketball team who through sportsmanship, play and influence has contributed most to the sport."
- He returned to baseball as a sophomore, after 2 years away from the sport. After batting .344 as a junior, he hit .385 as a senior, when he earned All-League First Team honors.
- His father, Max. played parts of 12 ML seasons as an outfielder from 1979-91, then served as a minor league manager (1994-95) and coach (2004-10, '14-16).
- His brother, Winston, played linebacker in the NFL with the Chicago Bears (2011), in the Canadian Football League with the Montreal Alouettes (2012-16), and at Boise State University.

Will Venable's Major League Playing Record

YEAR	CLUB	AVG	G	AB	R	н	2B	3B	HR	RBI	SH	SF	HB	BB	SO	SB	cs	OBP	SLG	OPS	
2008	SAN DIEGO	.264	28	110	16	29	4	2	2	10	0	1	0	13	21	- 1	1	.339	.391	.730	
2009	SAN DIEGO	.256	95	293	38	75	14	2	12	38	2	0	4	25	89	6	1	.323	.440	.763	
2010	SAN DIEGO	.245	131	392	60	96	11	7	13	51	0	5	3	45	128	29	7	.324	.408	.732	
2011	SAN DIEGO	.246	121	370	49	91	14	7	9	44	1	4	5	31	92	26	3	.310	.395	.704	
2012	SAN DIEGO	.264	148	417	62	110	26	8	9	45	5	2	5	41	94	24	6	.335	.429	.765	
2013	SAN DIEGO	.268	151	481	64	129	22	8	22	53	2	1	2	29	118	22	6	.312	.484	.796	
2014	SAN DIEGO	.224	146	406	47	91	13	2	8	33	3	2	4	33	107	11	6	.288	.325	.613	
2015	SAN DIEGO	.258	98	283	34	73	10	3	6	30	0	0	0	25	73	11	1	.318	.378	.696	
	TEXAS	.182	37	66	6	12	3	0	0	3	2	0	2	12	21	5	0	.325	.227	.552	
2016	LOS ANGELES-NI	L .056	12	18	2	1	1	0	0	0	0	0	1	0	5	0	0	.105	.111	.216	
Major	League Totals	.249	967	2836	378	707	118	39	81	307	15	15	26	254	748	135	31	.315	.404	.719	



Opening Day Age: 45 Born: 9/20/1976 in Irving, TX Resides: Holtville, CA

MLB Coaching Career: Assistant Pitching Coach,

Boston Red Sox (2020); Bullpen Coach,

Boston Red Sox (2021-present)

Coaching Career

- Let Enters his 14th season in the Red Sox organization, his 3rd on the ML coaching staff...Named Assistant Pitching Coach on 10/31/19 and Bullpen Coach on 11/20/20.
- In his 1st season as bullpen coach (2021), Sox relievers ranked 6th in the AL with a 3.99 ERA (5.79 ERA in 2020)...In the club's final 21 games (beginning 9/8), the Sox led the AL in bullpen ERA (3.07. 30 ER/88.0 IP).
- Prior to joining the ML club, served as pitching coach for Triple-A Pawtucket in 2018 and 2019.
- Also served as pitching coach for Double-A Portland (2015-17), High-A Salem (2011-14), Single-A Greenville (2010), and Short-A Lowell (2009).

Playing Career

- Had a 14-year playing career from 1995-2008.
- Selected in the 6th round of the 1995 June Draft by the Padres.
- Played 6 ML seasons as a relief pitcher for the Padres (2000-03), Giants (2004), and White Sox (2005).
- Also pitched in the minor league systems of the Rangers (2006) and Rockies (2007).
- In 122 ML appearances, went 7-3 with a 4.76 ERA (54 ER/102.0 IP) and 95 SO.
- Made 70 appearances for SD during his debut season in 2000, tied with Trevor Hoffman for the team lead... Went 7-1 with a 4.19 ERA (31 ER/66.2 IP).
- Left Is 1 of only 5 Padres rookies ever to make at least 70 pitching appearances in a season.
- Prior to the 2000 season, was ranked by Baseball America as the No. 14 prospect in the SD organization.

WALKER AS A PITCHING COACH IN THE RED SOX ORGANIZATION

Club
Short-A Lowell
Single-A Greenville
High-A Salem
Double-A Portland
Triple-A Pawtucket
Boston (Assistant Pitching Coach)
Boston (Bullpen Coach)

- Over 307 career minor league outings from 1995-2008, was 45-47 with a 4.34 ERA (435 ER/767.0 IP).
- Let Pitched for Algodoneros de Guasave of the Mexican Pacific Winter League in 2007-08.
- Played 2 seasons with the Camden Riversharks of the independent Atlantic League (2007-08).

Personal

- Full name is Kevin Michael Walker.
- He and his wife, Aimee, have a daugher, Kamryn, and son, Brady.
- Graduated from Grand Prairie (TX) High School.
- Was a high school teammate of former ML pitcher Kerry Wood.

In the Community

Attended Red Sox Winter Weekend in January 2020, taking part in a game show and a FanFest.

Kevin Walker's Major League Playing Record

YEAR	CLUB	W-L	ERA	G	GS	CG	SHO	SV	IP	Н	R	ER	HR	HB	BB	SO	WP	BK
2000	SAN DIEGO	7-1	4.19	70	0	0	0	0	66.2	49	35	31	5	5	38	56	2	1
2001	SAN DIEGO	0-0	3.00	16	0	0	0	0	12.0	5	4	4	0	0	8	17	0	1
2002	SAN DIEGO	0-1	5.63	11	0	0	0	0	8.0	12	6	5	2	0	5	11	1	0
2003	SAN DIEGO	0-0	5.40	11	0	0	0	0	6.2	5	4	4	1	0	5	5	0	0
2004	SAN FRANCISCO	0-0	16.20	5	0	0	0	0	1.2	3	3	3	1	1	2	1	0	0
2005	CHICAGO-AL	0-1	9.00	9	0	0	0	0	7.0	10	7	7	1	0	5	5	0	0
Major	League Totals	7-3	4.76	122	0	0	0	0	102.0	84	59	54	10	6	63	95	3	2

Major League Personnel

Ben Crockett, Senior Vice President, Baseball Operations - See Page 28



Jack McCormick, Senior Director, Club Relations

Jack is in his 34th season with the Red Sox, his 3rd as Senior Director, Club Relations. Previously, he spent 24 seasons as Senior Director, Team Travel, where he was responsible for all of the Major League club's travel plans.

McCormick received the 2017 Tommy McCarthy Memorial Good Guy Award from the Boston chapter of the BBWAA and the 2004 Donald Davidson Memorial Award as MLB's top traveling secretary. A Boston native, McCormick attended Boston State College as an undergraduate and holds a master's degree from Anna Maria College in Paxton, MA.

A veteran of the United States Army, Jack resides on the North Shore with his family.



Mike Regan, Director, Major League Operations

Mike begins his 3rd season as Director, Major League Operations after serving as Director, Baseball Administration and Special Projects in 2019, and as Assistant Director, Baseball Administration from November 2016-18. A native of West Roxbury, MA, Regan began his career with the Red Sox in 2010 as an intern in the Baseball Operations department. He has also served as Coordinator, Baseball Operations (2014-16) and Assistant, Baseball Operations (2012-13). A graduate of Trinity College, he captained the school's Division III National Championship baseball team in 2008. Mike resides in West Roxbury with his wife, Erin.



Mark Cacciatore, Director, Team Travel

Mark is in his 20th season with the Red Sox and his 3rd as Director, Team Travel after serving as Assistant Director, Team Travel in 2019. He began working in the Red Sox security department while attending Bentley College, where he graduated with a degree in marketing in 1990, and spent 3 seasons as a member of the security staff from 1989-91. He returned to the Red Sox in 2006 after 8 years with Fidelity Investments and upon his return he served as Assistant Director, Security through December 2018. A native of Waltham, MA, Mark is responsible for all Major League travel and accommodations during spring training, the regular season, and in the postseason.



Tom McLaughlin, Home Clubhouse Manager

Tom is in his 11th season as the Red Sox Home Clubhouse Manager after being in charge of the visiting clubhouse at Fenway Park from 1992-2011. He was named the 2013 and 2018 Pete Sheehy Clubhouse Award recipient as voted on by the Major League Baseball Clubhouse Managers Association. As the Visiting Clubhouse Manager, McLaughlin had assisted in the home clubhouse and also ran the visiting clubhouse during spring training in Fort Myers, FL. He began his tenure with the Red Sox as a batboy in the visiting clubhouse in 1986 and served as a clubhouse assistant from 1988-91.

Born and raised in Boston, McLaughlin attended St. John Don Bosco High School.



Edward "Pookie" Jackson, Visiting Clubhouse Manager

Edward "Pookie" Jackson enters his 2nd season as Visiting Clubhouse Manager after 9 seasons as Equipment Manager for the home clubhouse. He had previously served as the Assistant Equipment Manager since 2005. Jackson has spent 27 years in the Red Sox organization, beginning in 1994 as a clubhouse attendant for the minor leagues at spring training in Fort Myers, FL. At the conclusion of that spring, he was named the clubhouse manager for the Utica Blue Sox and was promoted to clubhouse attendant for the Major League club in spring training of 1995.

Jackson lives in West Roxbury, MA with his daughters, Ashlyn and Sydney, and son, Blair.

Major League Personnel, Continued



Joe Cochran, Senior Club Advisor, Visiting Clubhouse

Joe enters his 2nd season as Senior Club Advisor, Visiting Clubhouse after serving as Visiting Clubhouse Manager from 2012-20 and 1990-91. From 1992-2011, he served as the Equipment and Home Clubhouse Manager for the Red Sox. He joined the organization in 1984 and worked for team Supervisor of Grounds and Maintenance Joe Mooney through 1989. Cochran was the recipient of the 2004 Tommy McCarthy Good Guy Award from the Boston BBWAA chapter.

Cochran attended the Pomfret School, Worcester Academy, and the University of Maine at Orono. A native of South Yarmouth, MA, he lives in Chelsea, MA.



Billy Broadbent Visiting Clubhouse Coordinator



Mike Brenly Major League Staff Assistant



John Coyne Clubhouse Assistant



Alex Gimenez Manager, Major League Operations



Josh Liebenow Assistant Home Clubhouse Manager



Charlie Madden **Bullpen Catcher**



Maní Martinez **Bullpen Catcher**



Erin Mylett Cox Executive Assistant/ Manager, Staff Support



Yutaro Yamaguchi Interpreter



Pedro Martinez, Special Assistant to the Chief Baseball Officer

Pedro Martinez was named Special Assistant in January 2013. On July 26, 2015, the 3-time Cy Young Award winner and 8-time All-Star was inducted into the National Baseball Hall of Fame in his 1st year of eligibility. The following week he was honored with a 2-day, 2-language tribute at Fenway Park to celebrate the retirement of his uniform number (45).

In his role with the Red Sox, Martinez assists Chief Baseball Officer Chaim Bloom in a variety of areas of Major League operations, including the evaluation, mentorship, and instruction of young players throughout both spring training and the regular season.

A veteran of 18 Major League seasons, Martinez spent 7 years with the Red Sox from 1998-2004 in which he went 117-37 with a 2.52 ERA in 203 games. In addition to owning the franchise's highest career win percentage at .760, he ranks 3rd in Red Sox history in strikeouts (1,683), 6th in wins, and 7th in ERA. Inducted into the Red Sox Hall of Fame in August of 2014, Martinez was an integral part of the 2004 Red Sox club that brought a World Series title to Boston for the first time since 1918.

Over his entire Major League career, Martinez posted a record of 219-100 with a 2.93 ERA in 476 games for the Dodgers (1992-93), Expos (1994-97), Red Sox, Mets (2005-08) and Phillies (2009). He led all Major League pitchers in ERA on 5 occasions, which included 4 of his first 5 seasons in Boston, in addition to 1997 with Montreal. He topped all American League pitchers in strikeouts in 3 years, all with the Red Sox: 1999 (313), 2000 (284) and 2002 (239). Born in Manoquayabo in the Dominican Republic, Martinez is the country's all-time leader in winning percentage (.687) and strikeouts (3,154), and ranks 2nd only to Hall of Famer Juan Marichal, the only other Dominican-born Hall of Fame pitcher, in ERA.

Major League Personnel, Continued



David Ortiz, Special Assistant to Fenway Sports Group

David Ortiz was named a Special Assistant to Fenway Sports Group in September 2017. In his role, Ortiz acts as a mentor for current players, participates in recruitment efforts, makes a variety of special appearances for the club, and works in a business development capacity for Fenway Sports Management and its partners. The Red Sox Hall of Famer was elected to the National Baseball Hall of Fame Class of 2022 in his first year of eligibility, and is scheduled to be inducted on July 24.

Known as the greatest clutch hitter in Red Sox history, Ortiz spent 14 of his 20 Major League seasons (1997-2016) with the Red Sox, retiring as the franchise's all-time leader in walk-off

home runs (10) and walk-off RBI (17). A 3-time World Series Champion (2004, 2007, 2013) and 10-time All-Star, Ortiz belted 541 home runs and recorded 1,768 RBI over his big league career. He is 1 of only 4 players in the history of the game to hit at least 500 homers and win 3 World Series Championships along with Hall of Famers Babe Ruth, Mickey Mantle, and Reggie Jackson.

After beginning his Major League career with the Minnesota Twins in 1997, Ortiz was signed as a free agent by Boston for the 2003 season. Over his 14 years (2003-16) in a Red Sox uniform, the Dominican-born Ortiz hit .290 with 524 doubles, 483 home runs, 1,530 RBI, and 1,204 runs scored in 1,953 games. He would help lead Boston to the postseason 8 times, including 3 trips to the Fall Classic. "Big Papi" took home Most Valuable Player honors in the 2004 American League Championship Series—in which the Red Sox came back from a 3-0 deficit to the New York Yankees—and the 2013 World Series, the club's 1st championship won at Fenway Park since 1918.

Ortiz was a 7-time winner of the American League's Silver Slugger Award at his position, and won the Edgar Martinez Outstanding Designated Hitter Award 8 times. In 2011, he was named recipient of the prestigious Roberto Clemente Award from Major League Baseball, the highest honor given to those who best represent the game of baseball through positive contributions on and off the field.

The legendary slugger retired following the 2016 season, and on June 23, 2017, the Red Sox retired his No. 34, just the 11th number to be retired by the club on the right field façade at Fenway Park.

Baseball Research and Development

Mike Groopman, Senior Vice President/Assistant General Manager - See Page 28



Mike Ganley, Director, Baseball Systems

Mike enters his 7th season in the Red Sox organization since joining the club as a senior baseball systems development lead in 2016. He was promoted to Director, Baseball Systems in February 2018. The Hilton, NY native earned a bachelor's degree in Electrical Engineering from WPI and worked as a developer and principal engineer in the energy industry from 2002-16. Mike resides in Norwood, MA with his wife, Mary, their son, Michael Jr., and their daughters, Colleen and Meghan.



Joe McDonald, Director, Baseball Analytics

Joe begins his 4th season as Director, Baseball Analytics after 4 years as a Baseball Operations Analyst. The Malden, MA native enters his 10th season in the organization, having been hired as a Baseball Analytics intern in 2013. Prior to joining the organization, the 2011 Boston College graduate was an intern in both the New York Yankees (2011) and Detroit Tigers (2012) baseball operations departments.



Greg Rybarczyk, Director, Education and Process Analysis

Greg enters his 3rd season as Director, Education and Process Analysis after serving as Senior Analyst, Baseball Analytics in 2019 and Senior Analyst, Baseball Research and Development in 2018. He joined the Red Sox as a Baseball Operations Analyst in 2014. A graduate of Union College and veteran of the United States Navy, Rybarczyk got his start in baseball in 2005 when he created "Hit Tracker," a methodology for tracking home run distances since licensed by ESPN.

Baseball Research and Development, Continued

BASEBALL RESEARCH & DEVELOPMENT



Brad Alberts Manager, **Baseball Analytics**



Lily Amadeo Analyst, **Baseball Analytics**



Tyler Burch Analyst, Baseball Analytics



Spencer Bingol Manager, Baseball Analytics



Joey Casey Associate, Major League Strategic Information



Jeb Clarke Analyst, Major League Strategic Information



Eric Edvalson Principal Engineer, **Baseball Systems**



Kim Eskew Senior Developer, **Baseball Systems**



Tyler Forgione Major League Assistant, Baseball Systems



Mark Heil Coordinator, Major League Strategic Information



Fred Hubert Senior Developer, Baseball Systems



Sam Larson Analyst, Baseball Analytics



Bill Letson Senior Data Architect, Baseball Systems



Connor McCann Senior Developer, Baseball Systems



Kayla Mei Assistant, **Baseball Analytics**



Dan Meyer Manager, Baseball Analytics



Katy McKeough Analyst, Baseball Analytics



Dave Miller Manager, Major League Strategic Information



Jimmy O'Donnell Ånalyst, Baseball Analytics



Coby Schneider Assistant, **Baseball Analytics**



Scott Steinberg Assistant, Baseball Analytics



John Smith Senior Data Engineer, Baseball Systems



Deven Swiergiel Developer, Baseball Systems



Jonathan Waring Analyst, Baseball Ánalytics



Kameron Wells Data Engineer, Baseball Systems

Sports Medicine and Performance



Brad Pearson, MS, ATC, CSCS, **Director, Sports Medicine Services and Head Athletic Trainer**

Brad begins his 6th season as Director of Sports Medicine Services and his 7th season as Head Athletic Trainer. He previously served as the club's Assistant Athletic Trainer from 2012-15 and Minor League Athletic Training Coordinator for 2009-11. Pearson joined Boston's system as an intern with the Rookie-level Fort Myers team in 2001 and spent 5 years as a trainer for Red Sox affiliates from 2004-08. He also worked as Head Baseball Trainer at the University of Massachusetts (2002-03) and at the College of the Holy Cross (2000-02). The Ludlow, VT native earned a bachelor of science degree in athletic training from Springfield College and a master's degree in exercise science from the University of Massachusetts.

Pearson lives in Lincoln. MA with his wife, Candace, and their two children, Felicity and Cameron.



Dr. Laurence J. Ronan, Medical Director

Dr. Laurence J. Ronan, a staff physician at Massachusetts General Hospital, enters his 10th season as Medical Director for the Red Sox Sports Medicine Services department and continues as Head Team Internist, a position he has held since 2005. A graduate of Harvard College (1978) and Harvard Medical School (1987), he is board certified in Internal Medicine. Dr. Ronan is a member of the American College of Physicians and the Association of Major League Baseball Team Physicians. He serves as the Director of the Thomas S. Durant Fellowship in Refugee Medicine and is Senior Adviser to the Red Sox/MassGeneral Hospital Home Base Program for Veterans, as well as the Center for the Integration of Medicine and Innovative Technology.



Dr. Peter Asnis, Head Team Orthopedist

Dr. Peter Asnis begins his 11th season as the Red Sox Head Team Orthopedist after serving as a Team Physician from 2005-11. He is also the Head Team Physician for the NHL's Boston Bruins and a Team Physician for the NFL's New England Patriots.

Dr. Asnis serves as the Chief of the MGH Sports Medicine Service. An Instructor of Orthopedic Surgery at Harvard Medical School, he is a Fellow of the American Academy of Orthopedic Surgeons and a Member of the American Orthopedic Society for Sports Medicine. Additionally, he is a member of the Team Physician Societies for MLB, the NFL, and the NHL. He earned his undergraduate degree at Harvard College and his MD from Cornell University Medical School. He and his wife, Brooke, have a son, Owen (21), and twin daughters, Caitlin and Sydney (19).



Brandon Henry, Associate Head Athletic Trainer

Brandon enters his 2nd season as Associate Head Athletic Trainer. He previously spent 2 seasons as Major League Assistant Athletic Trainer after 3 seasons as Minor League Athletic Training Coordinator (2016-18). He begins his 16th season with the organization, having also served as athletic trainer for the Portland Sea Dogs (2012-15), Salem Red Sox (2010-11), Greenville Drive (2009), and Lowell Spinners (2007-08). Brandon holds a bachelor's degree from Xavier (OH) University and a master's degree from West Virginia University.



Kiyoshi Momose, MA, CSCS, **Head Strength and Conditioning Coach**

Kiyoshi begins his 7th season as Head Strength and Conditioning Coach for the Red Sox after 15 years (2001-15) in the Pittsburgh Pirates organization in a variety of roles, most recently as Strength and Conditioning Specialist at the Major League level. Momose also oversaw the Pirates' strength and conditioning program at their academy in the Dominican Republic. A native of Nagano, Japan, Momose earned his bachelor's degree in physical education from Nippon College of Physical Education and his master's degree in exercise physiology from the University of Central Florida. Momose, who is fluent in Japanese, English, and Spanish, served as strength and conditioning coach for the team of MLB stars that played in the Japan All-Star Series in November 2014. He began his baseball career as an intern in the Tampa Bay Rays minor league system.

Sports Medicine Service, Continued



James Creps, PT, DScPT, OCS, CMPT, Senior Major League Physical Therapist/Clinical Specialist

Jamie enters his 6th season with the Red Sox in their Sports Medicine Service department. Prior to joining the organization, he owned a private physical therapy practice and served as an Associate Professor in the Physical Therapy Program for the University of Michigan. In addition to that role, he developed and administered the Orthopedic Physical Therapy Residency Program at MedSport, the University of Michigan's premier sports medicine facility. Jamie is a board certified Orthopedic Clinical Specialist through the American Physical Therapy Association, and a certified Manual Physical Therapist through the North American Institute of Orthopedic Manual Therapy.

Jamie and his wife, Sandy, reside in Quincy, MA.



Jon Jochim, Athletic Trainer/Major League Rehab Coordinator

The 2022 season will mark Jon's 20th in the Red Sox system. He will serve as Athletic Trainer/Major League Rehab Coordinator after serving as Major League Rehab Coordinator/Assistant Athletic Trainer in 2021 and Assistant Athletic Trainer for the club from 2017-20. He spent 7 consecutive years serving as Athletic Trainer for Pawtucket, where he was named International League Athletic Trainer of the Year in 2016. He held the same position for the Portland Sea Dogs (2009) and the Lancaster JetHawks (2007-08), where in 2007 he was named California League Athletic Trainer of the Year. He also served as the Gulf Coast League Red Sox athletic trainer in 2006 and spent 2 seasons as the athletic trainer for the Lowell Spinners (2004-05) while serving as the assistant minor league training coordinator.

Jon was an intern for the GCL Red Sox in 2003. Prior to joining the Red Sox organization, he was an athletic trainer for the Harlem Globetrotters basketball team.



Masai Takahashi, MS, ATC, CSCS, Assistant Athletic Trainer

Masai enters his 16th year as Assistant Athletic Trainer for the Red Sox after formerly serving as Head Athletic Trainer for the Portland Sea Dogs, the Double-A affiliate of the Red Sox in Portland, ME.

Masai and his wife, Ayumi, live in Southborough, MA with their sons, Kaisei, Shoei, and Kensei.



Anthony Cerundolo, Assistant Athletic Trainer

Anthony begins his 3rd season as Assistant Athletic Trainer for the Red Sox. He previously served as the Director of Sports Medicine/Assistant Athletic Director at the College of the Holy Cross, where he spent 22 years coordinating medical coverage for all 27 varsity sports for the school.

A graduate of Northeastern University, he resides in Worcester with his wife, Laura, and their daughter, Sophia, and son, Anthony.



Chris Messina, Assistant Strength and Conditioning Coach

Chris begins his 2nd season as Assistant Strength and Conditioning Coach. He previously spent 2 seasons as Strength and Conditioning Coach for Triple-A Pawtucket and 3 seasons in that same role for Double-A Portland. In the fall of 2016, he worked as the Strength and Conditioning Coach for the Surprise Saguaros of the Arizona Fall League. He spent 2015 in the same role with Pittsburgh's Rookie-level Bristol Pirates, and in the summer of 2014 he interned at Texas Christian University. Chris studied exercise science at State University of New York at Fredonia and received his M.S. in applied health physiology at Salisbury University in Maryland.

Sports Medicine Service, Continued



Russell Nua, LMT, Massage Therapist

Russell begins his 19th season with the Red Sox as a massage therapist, a position he has held across Major League Baseball for over 20 years. Before joining the Red Sox he worked with the Arizona Diamondbacks. A member of Árizona's 2001 World Championship club, he also was a part of the Red Sox' 2004, 2007, 2013 and 2018 championship teams. Russell lives in Palm Springs, CA with his wife, Georgia, and his son, Jed, and maintains a private practice working with polo players and their horses in the offseason.



Shinichiro Uchikubo, Massage Therapist

Shinichiro enters his 10th season as massage therapist for the Red Sox after beginning with the organization in 2013. He previously worked in the same capacity for the Texas Rangers (2011-12) and Baltimore Orioles (2010-11). Shinichiro studied acupuncture and moxibustion at Kansai University of Health Sciences and worked as Japan's team trainer for the InterContinental Cup (2010) and the IBAF World Cup (2007), both held in Taiwan.

RED SOX PHYSICIANS



Dr. Eric Berkson



Dr. Brian Busconi



Dr. Jim Januzzi



Dr. Matt Liebman



Dr. Kelly McInnis



Dr. Luke Oh



Dr. Mark Price



Dr. Arun Ramappa



Dr. Edwin Riley



Dr. Rodrigo Rodrigues



Dr. George Theodore



Dr. Frank Wang

Sports Medicine Service, Continued



Dr. Richard Ginsburg, PhD. Director, Behavioral Health Program

Dr. Richard Ginsburg begins his 8th season as Director, Behavioral Health Service. In addition to his role with the Red Sox, Dr. Ginsburg serves as Co-Director of the Massachusetts General Hospital PACES Institute of Sport Psychology and Director of Psychological Services at the MGH for children Sports Concussion Clinic. Dr. Ginsburg is an assistant clinical professor of psychology at Harvard Medical School and MGH where he serves as a clinical psychologist and sport psychology consultant. He is also a consultant for the New England Patriots. A native of Baltimore, MD, Dr. Ginsburg originally joined the Red Sox as a consultant in 2013.



Rey Fuentes, Mental Skills Coordinator

Rey begins his 3rd season as Mental Skills Coordinator after 7 years in the Chicago Cubs organization, including 5 seasons as the Latin Coordinator of the mental skills program. He began his career with the Cubs as a Cultural Programs Coordinator.

A native of Miami, Fuentes is a 2002 graduate of Barry (FL) University, where he played baseball and earned a degree in Exceptional Student Education. He also spent 6 years as an assistant coach at Barry University and 1 year as a coach at the University of Miami. Rey and his wife, Amanda, have 2 sons, Calvin (7) and Tyler (5).

ADDITIONAL SPORTS MEDICINE SERVICE STAFF



Michael Cianciosi Sports Science Coordinator



T.J. Hagan, DC Chiropractor Consultant



Sean Hazzard, PA Physician Assistant



Sean Owen Sports Science Assistant



Ben Piotrowski Major League Performance Sous Chef



Donna Scarborough Biomechanist



Corby Sidebottom Sports Science Assistant



Allen Tran Executive Chef/ Sports Dietician



Elana Webb Sports Medicine Administrative Manager

BEHAVIORAL HEALTH CONSULTANT DOCTORS



Dr. Mark Blais



Dr. Stephen Durant



Xander Bogaerts is the only AL player to qualify for the batting title and record an OPS of at least .850 in each of the last four seasons (2018-21).

3 JONATHAN ARAÚZ

Bats: Switch • Throws: Right • Height: 6-0 • Weight: 188 Opening Day Age: 23 • MLB Service: 1 year, 70 days

Born: 8/3/1998 in Alanje, Chiriquí, Panama

Resides: Arraiján, Panama

Acquired: Selected in the major league phase

of the 2019 Rule 5 Draft

Contract Status: Signed through 2022



- Let Enters his 8th pro season, 3rd in the Sox organization and 3rd in a Major League Spring Training camp.
- List Selection by BOS in the 2019 Rule 5 Draft marked his first time on a club's 40-man roster.
- Made his MLB debut in 2020 at 21 years old and spent the entire season on the active roster...Prior to that season, had never played at the Triple-A level and had appeared in only 28 Double-A games.
- Was the youngest player to appear for the Red Sox in both the 2020 and 2021 seasons...Played in 53 games, making 22 starts at 2B, 11 at SS, and 3 at 3B.
- Has appeared in 474 minor league games in the PHI (2015), HOU (2016-19), and BOS (2021) systems...Has made 293 minor league starts at SS, 126 at 2B, and 44 at 3B.
- Signed by PHI in August 2014 and acquired by HOU as part of a 7-player trade on 12/12/15.

Additional Career Highlights

- 4. 14 of his 16 RBI in the majors have come in the 7th inning or later...Is 13-for-43 (.302) with RISP.
- Recorded the 1st hits and RBI of his career on 8/10/20 vs. TB...Started at 3B and went 3-for-4 with 2 RBI.
- Lithis 1st career HR on 9/27/20 at ATL, a solo shot off Josh Tomlin in his final PA of the season.
- League (4/30-5/6/18) and Appalachian League (8/1-7/16).
- Made his professional debut in 2015 at only 16 years old...Was the youngest player in the Gulf Coast League that season
- Has been ranked by Baseball America as one of his organization's top 30 prospects 5 times: 2016 (No. 21, PHI), 2017 (No. 17, HOU), 2018 (No. 23, HOU), 2019 (No. 18, HOU), and 2021 (No. 23, BOS).
- Was named a Caribbean Series All-Star in 2020 after playing in 6 games for Panama, all starts at SS...Went 7-for-26 (.269) with 4 RBI, 4 runs scored, and a double.

2021 Highlights

- Appeared in 28 games over 4 stints with the Red Sox...Made 9 starts at 2B, 9 at SS, and 1 at 3B.
- Was the only AL position player born in Panama.
- Recorded 2 game-winning hits in the 8th inning for BOS (8/7 at TOR-G2 and 8/27 at CLE).
- Also appeared in 68 games with Triple-A Worcester, batting .245 with a .326 OBP (57-for-233, 30 BB).



Player	Pos.	Years	G
Jonathan Araúz	INF	2020-21	53
Ramiro Mendoza	RHP	2003-04	64
Bruce Chen	LHP	2003	5
Ben Oglivie	OF	1971-73	166

2021 PLAYERS BORN IN PANAMA

Player	Pos.	Club	G
Jonathan Araúz	INF	BOS	28
Alberto Baldonado	LHP	WSH	13
Jaime Barria	RHP	LAA	1
Johan Camargo	INF	ATL	15
Paolo Espino	RHP	WSH	32
Javy Guerra	RHP	SD	5
Justin Lawrence	RHP	COL	16
Humberto Mejia	RHP	ARI	5
Edmundo Sosa	INF	STL	113

- In spring training, batted .308 with a .947 OPS over 21 games (12-for-39, 11 R, 5 2B, 2 HR, 9 RBI, 3 BB).
- Began the season at the Red Sox' Alternate Training Site.
 On Triple-A Worcester's Opening Day (5/4 at Buffalo),
- drove in the 1st run in franchise history with an RBI single.

 Recalled by BOS for the first time on 5/9 and made his
- ML season debut as a pinch hitter on 5/12 vs. OAK (0-for-1).
- Made his 1st career pitching appearance on 8/6 at TOR (1.0 IP, 2 H, R)...The next day at TOR-G2, provided the winning hit in a 2-1, 8-inning victory (RBI single).
- Hit 3 HR in 10 games from 8/27-9/6, after hitting 1 HR in his first 41 ML games...On 8/27 at CLE, hit a game-winning 3-run HR in the 8th inning, turning a 3-1 deficit into a 4-3 lead.

Personal

Full name is Jonathan Aldair Araúz ("ah-rah-00Z").

In the Community

As part of the Red Sox Rookie Development Program, visited patients at Boston Children's Hospital on 1/15/20.

Jonathan Araúz, Continued

Jonathan Araúz's Career Record

YEAR	CLUB	AVG	G	AB	R	Н	2B	3B	HR	RBI	SH	SF	HB	BB	SO	SB	cs	OBP	SLG	OPS
2015	GCL Phillies	.254	44	173	21	44	10	2	2	18	0	1	1	13	29	2	0	.309	.370	.678
2016	Greeneville	.249	53	201	26	50	10	1	2	18	3	2	4	19	45	- 1	3	.323	.338	.661
2017	Tri-City	.264	33	121	16	32	7	1	1	11	0	0	2	12	29	1	0	.341	.364	.704
	Quad Cities	.220	36	127	23	28	3	2	0	4	1	0	1	20	18	0	1	.331	.276	.607
2018	Quad Cities	.299	54	204	31	61	11	6	4	29	0	1	2	30	38	7	6	.392	.471	.863
	Buies Creek	.167	71	233	25	39	10	3	4	18	2	1	1	16	36	1	2	.223	.288	.511
2019	Fayetteville	.252	87	317	41	80	19	0	8	42	0	3	4	30	69	5	4	.322	.388	.710
	Corpus Christi	.241	28	108	12	26	3	2	3	13	0	0	1	10	19	1	1	.311	.389	.700
2020	BOSTON	.250	25	72	8	18	2	0	1	9	0	0	0	8	21	0	0	.325	.319	.644
2021	Worcester	.245	68	233	32	57	8	1	6	30	0	4	0	30	45	2	0	.326	.365	.691
	BOSTON	.185	28	65	9	12	3	0	3	8	2	0	0	8	15	0	0	.274	.369	.643
Major	League Totals	.219	53	137	17	30	5	0	4	17	2	0	0	16	36	0	0	.301	.343	.644
Minor	League Totals	.243	474	1717	227	417	81	18	30	183	6	12	16	180	328	20	17	.318	.363	.682

2014: Signed by the Philadelphia Phillies as an international free agent, 8/7 (signed by Norman Anciani); 2015: Acquired by the Houston Astros with RHP Ken Giles in exchange for RHP Mark Appel, RHP Harold Arauz, RHP Thomas Eshelman, LHP Brett Oberholtzer, and RHP Vince Velasquez, 12/12; 2019: Selected by the Boston Red Sox in the major league phase of the Rule 5 Draft, 12/12; 2021: On COVID-19 Related injured list, 9/10-22

Career Fielding Record

POS	PCT.	G	GS	PO	Α	E	TC	DP
2B	.955	28	22	36	48	4	88	13
3B	1.000	8	3	5	7	0	12	1
SS	.979	17	11	15	31	1	47	9
P		1	0	0	0	0	0	0

Career Single-Game Highs

HITS: 3, 2x, last 9/27/20 at ATL; DOUBLES: 1, 5x, last 9/7/21 vs. TB; HOME RUNS: 1, 4x, last 9/6/21 vs. TB; RBI: 3, 2x, last 8/27/21 at CLE; RUNS SCORED: 2, 3x, last 9/6/21 vs. TB; WALKS: 3, 9/6/20 vs. TOR; STRIKEOUTS: 3, 9/8/20 at PHI-G2; STOLEN BASES: N/A; HITTING STREAK: 5, 8/10-14/20; EJECTIONS: None

Home Run Notes

MULTI-HOME RUN GAMES (0); LEADOFF (0); GRAND SLAMS (0); PINCH-HIT (0); EXTRA-INNING (0); GAME-ENDING (0); INSIDE-THE-PARK (0)

Major League Firsts

GAME: 7/24/20 vs. BAL (entered at 3B in 8th inning); HIT: 8/10/20 vs. TB off Ryan Yarbrough (single, 5th inning); HOME RUN: 9/27/20 at ATL off Josh Tomlin (solo, 9th inning); GAME-ENDING RBI: N/A

CHRISTIAN ARROYO

Bats: Right • Throws: Right • Height: 6-1 • Weight: 215 Opening Day Age: 26 • MLB Service: 3 years, 36 days

Born: 5/30/1995 in Tampa, FL

Resides: Tampa, FL

Acquired: Claimed off waivers from Cleveland on 8/13/2020

Contract Status: Signed through 2022



- Enters his 10th professional season, his 2nd full season with the Red Sox after being acquired in August 2020.
- Has played in 142 ML games with SF (2017), TB (2018-19), CLE (2020), and BOS (2020-21), making 43 starts at 2B, 41 at 3B, 10 at SS, and 1 at 1B.
- Selected by the Giants in the 1st round of the 2013 June Draft (25th overall)...Was the 1st player selected out of high school in the 2013 Draft to make his ML debut, one day before the Dodgers' Cody Bellinger.
- Made his ML debut on 4/24/17 vs. LAD at 21 years, 239 days old...Was the 1st Giant to start in his debut before his 22nd birthday since Madison Bumgarner (2009), the 1st position player to do so since Royce Clayton (1991), and the youngest Giant to start at 3B since Matt Williams (1987).
- Ranked by MLB.com as the Giants' No. 1 prospect in 2017 prior to being acquired by the Rays in a 5-player deal that involved Evan Longoria.

Minor League Career Highlights

- In his pro debut in 2013, led the Arizona League in runs (47), doubles (18), RBI (39), and SLG (.511)... Named the league's Most Valuable Player and was named a post-season All-Star.
- Named a Northwest League mid-season All-Star in 2014...Finished the season batting .333 for Augusta, the 2nd-highest AVG in the league.
- Selected in 2015 as a California League post-season All-Star after batting .304 with 28 2B, 9 HR, and 42 RBI in 90 games for San Jose.
- Played for Scottsdale in the 2015 Arizona Fall League... Named to the Top Prospects Team and a Rising Star... Caught the final out of the championship game, making a sliding catch on the warning track in LF foul territory.
- Named an Eastern League mid-season All-Star in 2016.

IN SURE HANDS

Christian enters the 2022 season having not committed an error while playing 2B during his major league career. That stretch spans 86 games (78 starts), 678.2 innings, and 321 total chances, including the Postseason.

MOST DEFENSIVE RUNS SAVED, A.L. SECOND BASEMEN, 2020-21

Rk.	Player (Team)	DRS							
1.	David Fletcher (LAA)	13							
2.	Whit Merrifield (KC)	12							
T3.	Marcus Semien (TOR)	11							
T3.	Nicky Lopez (KC)	11							
5.	Christian Arroyo (BOS)	7							
Si	Source: FanGraphs (min. 300.0 innings)								

ARROYO'S MINOR LEAGUE AWARDS & HONORS

n Award/Honor
Arizona League Most Valuable Player
Topps AZL Player of the Year
AZL post-season All-Star
Northwest League mid-season All-Star
NWL Player of the Week, August 4-10
Giants' No. 2 prospect, Baseball America
California League post-season All-Star
Arizona Fall League Rising Star
AFL All-Prospect Team
Eastern League mid-season All-Star
Giants' No. 1 prospect, MLB.com

Christian Arroyo, Continued

WINNING RECIPE

In 2021, the Red Sox were 7-0 when Christian Arroyo homered, including the Postseason.

Game	HR	Situation
6/3 at HOU	3-run	Broke 0-0 tie
6/10 vs. HOU	3-run	Tied game, 7-7
6/11 vs. TOR	solo	Tied game, 5-5
6/16 at ATL	GS	Gave BOS 10-7 lead
7/5 at LAA	solo	Broke 0-0 tie
7/16 at NYY	2-run	Gave BOS 3-0 lead
ALCS-G3	2-run	Gave BOS 9-0 lead

2021 Highlights

- Set career highs in games (57), SLG (.445), OPS (.769), runs (22), hits (43), 2B (12), HR (6), and RBI (25).
- Made his 2nd Opening Day roster (also 2020 with CLE).
- Made 43 starts at 2B and 1 at 1B...Appeared in 2 games at SS and made his 1st career pitching appearance on 6/13 vs. TOR (1.0 IP, 1 H, 2 R, 1 BB).
- Ranked 4th among AL second basemen in defensive runs saved (5) (source: FanGraphs, min. 300.0 inn.)...Did not commit an error in 171 TC at 2B (387.0 inn.).
- Missed 82 games due to 4 IL stints: left hand contusion (5/7-24), right knee contusion (6/24-7/4), left hamstring strain (7/19-8/22), and COVID-19 Related (8/27-9/20).
- In 26 road games, hit .343 with a .978 OPS (24-for-70, 6 2B. 4 HR).
- Against LHP, hit .329 (23-for-70) with an .885 OPS...Hit 3 HR against RHP and 3 against LHP.
- Was 9-for-25 (.360) in the 8th and 9th innings.
- Hit 3 HR with RISP and 2 outs (7-for-23, .304 AVG).
- His 6 HR came in a span of 21 games from 6/3-7/16.
- Homered in consecutive games on 6/10 vs. HOU and 6/11 vs. TOR...On 6/10, hit a game-tying 3-run HR in the 5th inning and worked a bases-loaded walk in the 6th.
- Hit a pinch-hit grand slam in the 7th inning on 6/16 at ATL, his 1st career grand slam...Prior to Arroyo, the most recent pinch-hit slams by Sox were hit by Mike Carp (2013), Kevin Millar (2003), and Shea Hillenbrand (2002).
- In the Sox' first game out of the All-Star break (7/16 at NYY), went 2-for-4 with a double and a 2-run HR in a 4-0 win...Played in only 9 more ML games the rest of the season.

POSTSEASON: Made his Postseason debut, starting all 11 of the Sox' games at 2B.

- Christian and Kiké Hernández became the 15th and 16th Red Sox ever to record at least 1 single, 1 double, 1 triple, and 1 HR in a single Postseason.
- Recorded 2 sacrifice bunts...In the 9th inning of the Sox' clinching win over the Rays in Game 4 of the ALDS, he bunted Christian Vázquez to 2nd base; Vázquez would come around to score the winning run.
- Hit his lone HR in the Sox' 12-3 win over HOU in Game 3 of the ALCS, a 2-run shot in the 3rd inning...All 3 of his Postseason RBI came in that game.

WILLING TO SACRIFICE

In Game 4 of the 2021 ALDS, Christian's sacrifice bunt in the 9th inning advanced the eventual winning run to 2nd base, as the Red Sox walked off the Rays at Fenway Park. Arroyo added a sacrifice bunt in Game 1 of the ALCS at HOU, becoming the first Red Sox player with more than 1 sac bunt in a single Postseason since Julio Lugo had 2 in 2007.

REMEMBERING REMDAWG

In Game 4 of the 2021 ALCS at Fenway Park on October 11, Christian Arroyo paid tribute to former Red Sox second baseman and broadcaster Jerry Remy—who was undergoing treatment for cancer—by wearing a custom pair of cleats. The cleats, created by footwear artist and designer Mache, were green and red with "Jerry" on the left heel and "Remy" on the right heel.

"He always knew what to say," Arroyo said on WEEI's Live BP podcast on 1/21/22. "He really knew how to bridge the gap between the casual fan and the diehard fan and bridge the gap between the older crowd and younger generation. He would kind of bring everyone together. He's going to be sorely missed. ... I'm very happy I got the chance to play in front of Jerry Remy.

SUPERWOMAN

Christian's mother, Kim, raised him alone from age 2-12 and could be considered his first hit-ting coach, reading Ted Williams' *The Science of* Hitting and attending local hitting clinics, as well as throwing him batting practice while pregnant in preparation for his U.S. National Team tryouts. Kim played several sports when she was younger, including softball, basketball, field hockey, and track & field. "I always thought of her as Superwoman," Christian told NESN on My Story. His mom wasn't able to attend his MLB debut, but she made it to his second game on 4/25/17, when Christian recorded his first hit, a single off Clayton Kershaw.

Personal

- Full name is Christian Israel Arroyo.
- Named Florida's Class 5A Player of the Year in 2013 while playing for Hernando High School in Brooksville.
- At the International Baseball Federation's 18U World Championships in Seoul, South Korea in 2012, earned Most Valuable Player honors after batting .387 with 11 RBI in 13 games to help Team USA win a Gold Medal.

In the Community

- A Participated in a Zoom session with 10 children as part of an auction experience in 2021.
- As a Ray, he partnered with New Balance to donate shoes and apparel to the St. Petersburg chapter of the Salvation Army in January 2019...Also spoke to the kids and participated in character-building activities.

Christian Arroyo, Continued

Christian Arroyo's Career Record

YEAR	CLUB	AVG	G	AB	R	Н	2B	3B	HR	RBI	SH	SF	НВ	BB	SO	SB	CS	OBP	SLG	OPS
2013	AZL Giants	.326	45	184	47	60	18	5	2	39	0	4	2	19	32	3	2	.388	.511	.898
2014	Augusta	.203	31	118	10	24	3	1	1	14	1	2	0	4	22	1	2	.226	.271	.497
	Salem-Keizer	.333	58	243	39	81	14	2	5	48	0	4	2	18	31	6	1	.378	.469	.847
2015	San Jose	.304	90	381	48	116	28	2	9	42	2	2	5	19	73	5	3	.344	.459	.803
2016	Richmond	.274	119	474	57	130	36	1	3	49	4	7	3	29	72	- 1	1	.316	.373	.689
2017	Sacramento	.396	25	91	18	36	7	0	4	16	0	0	5	6	12	2	0	.461	.604	1.065
	SAN FRANCISCO	.192	34	125	9	24	5	0	3	14	0	1	1	8	32	- 1	2	.244	.304	.548
2018	Durham	.235	46	170	19	40	12	0	2	20	0	0	4	8	32	2	3	.286	.341	.627
	TAMPA BAY	.264	20	53	5	14	2	1	1	6	0	0	0	6	16	0	0	.339	.396	.735
	Charlotte	.000	2	7	0	0	0	0	0	0	0	0	0	0	2	0	0	.000	.000	.000
2019	TAMPA BAY	.220	16	50	8	11	2	0	2	7	1	0	1	5	18	0	0	.304	.380	.684
	Durham	.314	33	121	21	38	9	1	8	29	0	0	1	12	26	1	0	.381	.603	.984
2020	CLEVELAND		1	0	0	0	0	0	0	0	0	0	0	0	0	0	0			
	BOSTON	.240	14	50	7	12	1	0	3	8	0	0	0	4	11	0	0	.296	.440	.736
2021	BOSTON	.262	57	164	22	43	12	0	6	25	1	0	7	8	44	1	0	.324	.445	.769
	Worcester	.091	11	33	4	3	1	0	0	2	0	1	2	2	12	1	0	.184	.121	.305
Major	League Totals	.235	142	442	51	104	22	1	15	60	2	1	9	31	121	2	2	.298	.391	.690
Minor	League Totals	.290	460	1822	263	528	128	12	34	259	7	20	24	117	314	22	12	.337	.429	.767
Red So	x Totals	.257	71	214	29	55	13	0	9	33	1	0	7	12	55	1	0	.318	.444	.762

2013: Signed by the San Francisco Giants as a 1st-round selection (25th overall) in the June Draft, 6/18 (signed by Mike Metcalf); 2017: Acquired by the Tampa Bay Rays with LHP Matt Krook, RHP Stephen Woods, and OF Denard Span in exchange for INF Evan Longoria and cash, 12/20; 2018: On disabled list with a left oblique strain, 6/16-7/14; 2019: On injured list with a right forearm strain, 6/13 through remainder of season; Acquired by Cleveland with RHP Hunter Wood in exchange for OF Ruben Cardenas and international bonus slot money, 7/28; 2020: Claimed off waivers by the Boston Red Sox, 8/13; 2021: On injured list with a left hand contusion, 5/7-24; On injured list with a right knee contusion, 6/21-7/4; On injured list with a left hamstring strain, 7/19-8/22; On COVID-19 Related injured list, 8/27-9/20

P	ost	tse	aso	n	Re	cord	l

		AVG	G	AB	R	н	2B	3B	HR	RBI	SH	SF	HB	BB	SO	SB	cs	OBP	SLG	OPS
		.237	11	38	4	9	1	1	1	3	2	0	0	0	7	0	0	.237	.395	.632
WIId Card Record YEAR CLUB AVG G AB R H 28 38 HR RBI SH SF HB BB SO SB CS OBP SLG OPS																				
YEAR	CLUB	AVG	G	AB	R	Н	2B	3B	HR	RBI	SH	SF	HB	BB	SO	SB	CS	OBP	SLG	OPS
2021	BOS vs. NYY	.000	1	3	0	0	0	0	0	0	0	0	0	0	1	0	0	.000	.000	.000

Division Series Record

YEAR	CLUB	AVG	G	AB	R	н	2B	3B	HR	RBI	SH	SF	НВ	BB	so	SB	cs	OBP	SLG	OPS
2021	BOS vs. TB	.313	4	16	1	5	1	0	0	0	1	0	0	0	2	0	0	.313	.375	.688

League Championship Series Record

YEAR	CLUB	AVG	G	AB	R	Н	2B	3B	HR	RBI	SH	SF	HB	BB	SO	SB	cs	OBP	SLG	OPS
2021	BOS vs. HOU	.211	6	19	3	4	0	1	1	3	1	0	0	0	4	0	0	.211	.474	.685

Career Fielding Record

POS	PCT.	G	GS	PO	Α	E	TC	DP
P	1.000	1	0	0	0	0	0	0
1B	1.000	1	1	2	0	0	1	0
2B	1.000	75	67	113	162	0	275	44
3B	.952	43	41	23	76	5	104	8
SS	.972	14	10	14	21	1	36	3

Career Single-Game Highs

HITS: 3, 3x, last 7/11/20 vs. PHI; DOUBLES: 2, 2x, last 7/11/21 vs. PHI; HOME RUNS: 1, 15x, last 7/16/21 at NYY; RBI: 4, 3x, last 6/16/21 at ATL; RUNS SCORED: 2, 4x, last 6/7/21 vs. MIA; WALKS: 2, 5x, last 9/23/20 vs. BAL; STRIKEOUTS: 4, 5/8/17 at NYM; STOLEN BASES: 1, 2x, last 4/15/21 at MIN; HITTING STREAK: 5, 2x, last 5/29-6/4/21; EJECTIONS (1): 6/18/21 at KC by HP umpire Jim Wolf

Home Run Notes

MULTI-HOME RUN GAMES (0); LEADOFF (0); GRAND SLAMS (1): 6/16/21 at ATL off A.J. Minter; PINCH-HIT (1): 6/16/21 at ATL off A.J. Minter; EXTRA-INNING (0); GAME-ENDING (0); INSIDE-THE-PARK (0)

Major League Firsts

GAME: 4/24/17 vs. LAD (started at 3B); HIT: 4/25/17 vs. LAD off Clayton Kershaw (single, 1st inning); HOME RUN: 4/26/17 vs. LAD off Sergio Romo (2-run, 7th inning); GAME-ENDING RBI: N/A

ROLDANI BALDWIN

Bats: Right • Throws: Right • Height: 5-11 • Weight: 205

Opening Day Age: 26 • MLB Service: None

Born: 3/16/1996 in Puerto Plata, Puerto Plata, DR

Resides: Puerto Plata, Puerto Plata, DR

Acquired: Signed as a minor league free agent on 1/29/2022

Contract Status: Signed through 2022



Non-Roster Invitee

Career Highlights

- Entering his 9th professional season, all with the Red Sox organization...Originally signed as an international free agent on 11/25/13.
- Attending his 3rd consecutive Major League Spring Training as a non-roster invitee.
- Began his career splitting time between catcher and 3B. starting 106 games at 3B from 2014-16...Transitioned to a full-time catcher prior to the 2017 season...Has thrown out 95 of 279 (34.1%) attempted base stealers.
- Won a bronze medal with the Dominican Republic at the 2020 Tokyo Olympics, which took place in 2021.
- Named a 2018 Carolina League mid-season All-Star with High-A Salem, as well as a 2017 South Atlantic League mid- and post-season All-Star with Single-A Greenville.
- Has endured 10 stints on the disabled/injured list, including 3 in 2016, 4 in 2018, 1 in 2019, and 2 in 2021...Suffered a broken right ankle in 2019 spring training and spent the entire season on the injured list.
- In 2017, hit 14 HR with an .800 OPS and led Single-A Greenville in doubles (35), XBH (50), total bases (180), and SLG (.489).

2021 Highlights

- Attended ML Spring Training camp as a non-roster invitee and played in 6 Grapefruit League games.
- Spent the entire season with Double-A Portland, his highest level reached.
 - Played in 45 games...Made 12 starts at 3B, 12 at DH, 11 at catcher, 6 at 2B, and 1 in LF...Threw out 6 of 10 (60.0%) runners attempting to steal.
 - On the injured list from 5/28-6/9 (right hamstring) strain) and 9/16-26 (left shoulder subluxation).
- Named Red Sox Minor League Defensive Player of the Month for August.
- Played for the Dominican Republic in the WBSC Americas Olympic Baseball Qualifier and the 2020 Tokyo Olympics, winning a Bronze Medal.
- Following the season, appeared in 7 games for Licey in the Dominican Winter League... Hit .412 (7-for-17) and played all 7 games at catcher, making 5 starts.

Personal

Full name is Roldani ("roll-DAH-nee") Baldwin Reyes.

Roldani Baldwin's Career Record

YEAR	CLUB	AVG	G	AB	R	Н	2B	3B	HR	RBI	SH	SF	НВ	BB	SO	SB	CS	OBP	SLG	OPS
2014	DSL Red Sox	.269	65	242	36	65	10	3	4	42	0	1	7	27	41	3	1	.357	.384	.741
2015	GCL Red Sox	.288	47	156	18	45	8	0	3	25	0	7	8	14	19	1	1	.362	.397	.759
	Lowell	.286	3	7	0	2	1	0	0	0	0	0	0	0	1	0	0	.286	.429	.715
2016	Lowell	.305	25	95	10	29	8	1	1	14	0	2	3	6	21	0	0	.358	.442	.800
	Greenville	.249	61	225	26	56	12	0	3	23	3	2	2	9	57	1	1	.282	.342	.624
2017	Greenville	.274	95	368	45	101	35	1	14	66	- 1	4	2	19	73	1	0	.310	.489	.799
2018	Salem	.233	53	202	21	47	7	0	7	27	0	3	5	10	44	2	0	.282	.371	.653
2019	GCL Red Sox	.429	5	14	2	6	0	0	1	3	0	0	0	2	4	0	0	.500	.643	1.143
	Lowell	.222	3	9	1	2	0	0	0	1	0	1	0	2	2	0	0	.333	.222	.556
2020 Did Not Play																				
2021	Portland	.242	45	149	18	36	8	1	4	18	0	1	5	13	61	1	0	.321	.389	.710
Minor	League Totals	.265	402	1467	177	389	89	6	37	219	4	21	32	102	323	9	3	.322	.410	.732

2013: Signed by the Boston Red Sox as an international free agent, 11/25 (signed by Eddie Romero & Manny Nanita); 2020: Signed by the Boston Red Sox as a minor league free agent, 10/6; 2022: Signed by the Boston Red Sox as a minor league free agent, 1/29

32 MATT BARNES

Bats: Right • Throws: Right • Height: 6-4 • Weight: 203 Opening Day Age: 31 • MLB Service: 6 years, 110 days

Born: 6/17/1990 in Danbury, CT **Resides:** Fort Myers, FL

Acquired: Selected in the 1st round (19th overall)

of the 2011 June Draft

Contract Status: Signed through 2023 (club option for 2024)

The Rundown

- Was the Red Sox' top selection in the 2011 June Draft (No. 19 overall) out of the University of Connecticut.
- ♣ Made his ML debut in 2014...Has made each of the Red Sox' last 6 Opening Day rosters (2016-21).
- On 7/11/21, agreed with the Red Sox on a 2-year contract extension that spans the 2022-23 seasons, with a club option for 2024.
- Earned his 1st All-Star Game selection in 2021.
- Let 1 of only 5 pitchers with at least 30 wins and 30 saves for the Red Sox (see table below).
- List the only Red Sox pitcher to make 60+ pitching appearances in as many as 5 seasons (70 in 2017 & '19).
- Was 1 of 6 pitchers to appear in 60+ games in each of the last 5 full seasons (2016-19, '21), joining José Álvarez, Brad Hand, Kenley Jansen, Bryan Shaw, and Tony Watson.
- Last 4 seasons...Led AL relievers with a career-high 15.39 SO/9.0 IP in 2019.
- In 12 career Postseason outings, is 2-0 with a 0.79 ERA (1 ER/11.1 IP) and a .175 opponent AVG (7-for-40)... Earned the win in Game 2 of the 2018 ALCS vs. HOU and in Game 1 of the 2018 World Series vs. LAD.
- In 2016, '18, '20, and '21, was the only player born in New England to appear in a game for the Red Sox.

RED SOX PITCHERS WITH 500+ STRIKEOUTS IN RELIEF

Rk.	Pitcher	so
1.	Dick Radatz	629
2.	Bob Stanley	516
3.	Matt Barnes	513

RED SOX PITCHERS WITH AT LEAST 30 WINS AND 30 SAVES

Pitcher	W	SV	Years
Dick Drago	30	41	1974-80
Bob Stanley	115	132	1977-89
Mark Clear	35	38	1981-85
Derek Lowe	70	85	1997-2004
Matt Barnes	32	39	2014-21

(Since saves became an official stat in 1969)

MATT'S RANKINGS AMONG A.L. RELIEVERS, 2016-2021

348 appearances
475 strikeouts 1st
29 wins 2nd
340.0 innings 3rd

MOST PITCHING APPEARANCES, RED SOX HISTORY

Rk.	Pitcher	Арр.
1.	Bob Stanley	637
2.	Tim Wakefield	590
3.	Jonathan Papelbon	396
4.	Mike Timlin	394
5.	Matt Barnes	385

MOST RELIEF APPEARANCES, RED SOX HISTORY

Rk.	Pitcher	App.
1.	Bob Stanley	552
2.	Mike Timlin	394
3.	Jonathan Papelbon	393
4.	Matt Barnes	383

MOST SO/9.0 IP, 2018-2021 (MIN. 150.0 IP)

Rk.	Pitcher	Club	SO/9.0
1.	Josh Hader	MIL	15.88
2.	Aroldis Chapman	NYY	15.16
3.	Edwin Díaz	SEA/NYM	14.83
4.	Craig Kimbrel	3 teams	14.47
5.	Matt Barnes	BOS	14.18
6.	Chris Sale	BOS	13.11

HIGHEST STRIKEOUT %, 2018-2021 (MIN. 150.0 IP)

ı		•		-
	Rk.	Pitcher	Club	SO %
	1.	Josh Hader	MIL	46.2
	2.	Aroldis Chapman	NYY	40.4
	3.	Edwin Díaz	SEA/NYM	40.2
	4.	Craig Kimbrel	3 teams	39.3
	5.	Liam Hendriks	OAK/CWS	37.2
	6.	Matt Barnes	BOS	36.7
	7.	Chris Sale	BOS	35.9

MATT	BARNES'	2021 BY	DATE
Stat	4/1-7/31	8/1-24	8/25-End
Games	43	9	8
IP	43.0	5.1	6.1
ERA	2.30	16.88	2.84
Saves	23-for-27	1-for-3	0-for-0
WHIP	0.81	3.00	1.58
Opp. AVG	.164	.407	.231

Additional Career Highlights

- Made a team-high 10 Postseason appearances during the Sox' 2018 World Series run...Held opponents to a .103 AVG (3-for-29), including 0-for-10 with RISP...9 of his 10 outings were scoreless.
- Was the only AL pitcher with at least 60.0 IP and 60 appearances in each season from 2016-19 (LAD's Kenley Jansen was the only NL pitcher to do that).
- Attended his 1st ML Spring Training camp as a nonroster invitee in 2014...Made his ML debut that season on 9/9 vs. BAL and threw 3.0 scoreless innings in relief.
- Made his 1st Opening Day roster in 2016 and led BOS with 62 appearances and 66.2 relief innings that season.
- Earned the 1st save of his ML career on 8/9/16 vs. NYY (0.1 IP)...Came on with the bases loaded and 2 outs in the 9th with the Sox ahead, 5-3, and struck out Mark Teixeira.
- Struck out a career-high 110 batters in 2019, 1 of only 12 100-strikeout seasons by a Red Sox reliever.
- Recorded 2+ SO in each of his first 10 appearances of 2019, 3/29-4/24 (22 SO in 10.1 IP)...Was the 2nd pitcher ever to start a season with 2+ SO in 10 relief outings, joining ATL's Roric Harrison (10 games, 1973).
- Tabbed Red Sox Minor League Pitcher of the Month for April 2012.
- Named Pitcher of the Week for 6/4-10/12 (Carolina League) and 4/5-15/12 (South Atlantic League).
- Threw 0.2 innings for the U.S. Team in the 2012 All-Star Futures Game on 7/8 at KC.

2021 Highlights

- Made his 6th consecutive Opening Day roster.
- Earned his 1st All-Star Game selection (player ballot).
- Made 60+ appearances for the 5th time, the most such seasons in Red Sox history.
- Posted a 2.78 ERA in 27 road games (7 ER/22.2 IP), and a 4.50 ERA in 33 home games (16 ER/32.0 IP).
- Posted a sub-3.00 ERA in April (2.57), May (2.70), June (2.45), and July (1.13), then a 13.50 ERA in August and a 3.60 ERA in September/October.
- Named AL Reliever of the Month for April, his 1st career monthly honor.
- Held LHH to a .156 AVG/.576 OPS (2 HR) and RHH to a .230 AVG/.670 OPS (6 HR).
- Missed 17 games due to 2 stints on the COVID-19 Related Injured List (8/3 and 8/30-9/16).

MATT BARNES' 2021 RELIEVER RANKINGS THROUGH JULY

Stat	AL	MLB
1.9 fWAR	1st	2nd
23 saves	2nd	T-4th
.163 opp. AVG	4th	14th
0.81 WHIP	3rd	6th
13.81 SO/9.0 IP	4th	8th
41.5 SO %	2nd	4th
2.14 FIP	6th	10th
Min	n. 30.0 IP	

25+ STRIKEOUTS, 3 OR FEWER WALKS, AND 5 OR FEWER HITS IN A CALENDAR MONTH

Pitcher (Team)	Month	SO	BB	Н
Robb Nen (SF)	July 2000	27	3	4
Armando Benitez (NYM)	Aug. 2000	26	3	4
Michael Feliz (HOU)	May 2016	26	1	4
Craig Kimbrel (BOS)	May 2017	25	1	1
Corey Knebel (MIL)	Sept. 2018	32	3	5
Chad Green (NYY)	Sept. 2019	26	3	5
Matt Barnes (BOS)	Apr. 2021	25	3	5

2021 Timeline

- In spring training, each of his 5 Grapefruit League outings was scoreless (5.1 IP, 2 H, 3 BB, 8 SO).
- Began the season with 6 scoreless outings (7.0 IP).
- Allowed 0 hits to his first 23 batters faced (0-for-21).
- Named AL Reliever of the Month for April...In 13 games, was 6-for-6 in save chances with a 2.57 ERA (4 ER/14.0 IP), 3 BB, 25 SO, and a .106 opponent AVG (5-for-47).
- Recorded his 1st career 5-out save on 5/4 vs. DET... Entered in the 8th inning with the bases loaded and induced a GIDP, then retired the side in order in the 9th.
- In his first 18 appearances through 5/14, was 9-for-9 in save opportunities with a 1.89 ERA, 0.47 WHIP, and .097 opponent AVG (19.0 IP, 4 ER, 6 H, 33 SO, 3 BB).
- Light Did not issue a BB to his first 49 RHH faced...Issued his 1st BB to a righty on 5/22 at PHI (Segura).
- Opened the season with 12 straight scoreless outings on the road (10.2 IP), allowing his 1st run on 6/6 at NYY.
- Recorded a save on 7/4 at OAK, fanning Seth Brown to end the game for his 500th career strikeout.
- Earned a hold at the All-Star Game on 7/13 at Coors Field, throwing a scoreless 8th inning (2 H, 1 BB).
- On 8/7 at TOR, became the 1st Red Sox pitcher to earn a decision in both games of a doubleheader since 1983 when Bob Stanley did so on 7/26 at OAK (L, W)...Barnes took the loss in Game 1 and got the win in Game 2.
- Was on the COVID-19 Related IL from 8/30-9/16.
- Reinstated from the COVID-19 Related IL on 9/17 and pitched in 6 more games for BOS.

Matt Barnes, Continued

MATT BARNES, 2016-2021									
Season	IP	ERA	AVG	SO/9.0					
2016	66.2	4.05	.248	9.59					
2017	69.2	3.88	.224	10.72					
2018	61.2	3.65	.204	14.01					
2019	64.1	3.78	.210	15.39					
2020	23.0	4.30	.214	12.13					
2021	54.2	3.79	.206	13.83					
Totals	340.0	3.86	.219	12.57					

LOWEST OPPONENT OPS WITH RISP, RELIEVERS FROM 2016-2021

Rk.	Pitcher	Club	OPS					
1.	Aroldis Chapman	NYY/CHC	.463					
2.	Kenley Jansen	LAD	.500					
3.	Raisel Iglesias	CIN	.515					
4.	Blake Parker	6 teams	.578					
5.	Matt Barnes	BOS	.581					
	*Min. 300 batters faced with RISP							

Personal

- Full name is Matthew David Barnes.
- Married his wife, Chelsea, in January 2019...They have a yellow labrador named Cali.
- Went 11-5 with a 1.93 ERA (26 ER/121.0 IP) in 17 starts as a junior at the University of Connecticut in 2011...Unanimously chosen as Big East Pitcher of the Year and selected to the Big East All-Academic Team.
- Won the Big East pitching Triple Crown in 2011 by leading the conference in wins (11), strikeouts (97), and ERA (1.20) in the regular season.
- Pitched for USA Baseball's Collegiate National Team (2010) and for Wareham of the Cape Cod League (2009-10).
- Graduated from Bethel (CT) High School in 2008.

In the Community

- Participated in a Zoom session as part of the Jimmy Fund Rally Against Cancer program in 2021.
- Lonated \$50,000 to the University of Connecticut for its new ballpark (opened in 2020)...The home bullpen was named in Barnes' honor.
- Posed for pictures and signed autographs for fans at Winter Weekend in January 2015, '16, '17, '19, and '20...Also took part in a kids press conference and a game show event.
- Visited patients at Walter Reed Medical Center in Washington, DC, in May 2019.
- Las been involved in several events that benefit the Red Sox Foundation and BoSox Club, including Picnic in the Park, Casino Night, and Red Sox Destinations.
- Along with Heath Hembree, reached out to a young cancer patient, Axel, with a video of support...As part of the Make-a-Wish Foundation, met Axel in July 2018.
- Has met with Jimmy Fund patients and provided on-field instruction to children as part of Sox Talk.

MATT BARNES AGAINST LEFT-HANDED HITTERS

Season	AVG	OPS	H-AB-HR
2014	.333	1.000	5-15, 1 HR
2015	.284	.800	23-81, 2 HR
2016	.234	.741	22-94, 4 HR
2017	.261	.792	24-92, 4 HR
2018	.225	.643	20-89, 0 HR
2019	.174	.638	16-92, 3 HR
2020	.167	.493	6-36, 0 HR
2021	.156	.576	10-64, 2 HR

LOWEST OPPONENT SLUGGING %, RHP VS. LHH FROM 2018-2021

Rk.	Pitcher	Club	SLG					
1.	Ryan Pressly	HOU	.273					
2.	Matt Barnes	BOS	.278					
3.	Edwin Díaz	SEA/NYM	.283					
4.	Blake Treinen	OAK/LAD	.297					
5.	Mark Melancon	3 teams	.299					
	*Min. 300 left-handed hitters faced							

- ♣ Took part in the Red Sox Holiday Caravan in December 2017, visiting patients at Boston Children's Hospital and the Dana-Farber Cancer Institute.
- Livisited students at Suffolk and Northeastern Universities and St. Patrick's School in Roxbury as part of the Gift of Sox event in December 2017.
- In January 2016, joined fellow New England natives and major leaguers Chris Iannetta and Ryan O'Rourke in helping the South East New Hampshire Habitat for Humanity build a house for a local veteran and his young family in Rochester, NH.
- In December 2015, hosted the 3rd annual "Matt Barnes and Friends Baseball Clinic for the Children and Community of Newtown," a free youth clinic featuring major league and collegiate players.
- Participated in the 2014 Red Sox Rookie Development Program, visiting Boston Children's Hospital and painting murals at McKinley Middle School with members of the Red Sox Scholars program.



OLD FRIENDS

Matt was teammates and friends with George Springer at the University of Connecticut and while playing for the Wareham Gateman in the Cape Cod Baseball League. Both players lived in Bethel, CT, when they were younger, but they didn't know each other then. On June 6, 2011, when UConn was playing Clemson in an NCAA Regional elimination game, neither player was paying attention to the MLB Draft, which began that day. Springer found out he was selected 11th overall by the Astros when Barnes told him so during the game; Barnes found out he was drafted 19th overall by the Red Sox when Springer told him. UConn went on to win the game, 14-1, but they would lose to Jackie Bradley Jr. and South Carolina in the Super Regional.

Barnes and Springer have faced each other 9 times in the majors (2-for-7, 2 BB, 2 SO, 2 HR, 5 RBI, 1 GDP).

Matt Barnes's Career Record

YEAR	CLUB	W-L	ERA	G-GS	CG-SHO	SV	IP	Н	R	ER	HR	HB	BB	SO	SO/9	WHIP	AVG
2012	Greenville	2-0	0.34	5-5	0-0	0	26.2	12	1	1	0	1	4	42	14.18	0.60	.130
	Salem	5-5	3.58	20-20	1-1	0	93.0	85	42	37	6	8	25	91	8.81	1.18	.250
2013	Portland	5-10	4.33	24-24	0-0	0	108.0	112	62	52	11	4	46	135	11.25	1.46	.265
	Pawtucket	1-0	0.00	1-1	0-0	0	5.1	3	0	0	0	0	2	7	11.81	0.94	.167
2014	Pawtucket	8-9	3.95	23-22	0-0	0	127.2	119	60	56	8	3	46	103	7.26	1.29	.247
	BOSTON	0-0	4.00	5-0	0-0	0	9.0	11	4	4	1	0	2	8	8.00	1.44	.306
2015	Pawtucket	1-1	4.06	17-5	0-0	0	37.2	36	17	17	3	1	22	41	9.80	1.54	.252
	BOSTON	3-4	5.44	32-2	0-0	0	43.0	56	28	26	9	2	15	39	8.16	1.65	.311
2016	BOSTON	4-3	4.05	62-0	0-0	1	66.2	62	32	30	6	3	31	71	9.59	1.40	.248
2017	BOSTON	7-3	3.88	70-0	0-0	1	69.2	57	31	30	7	1	28	83	10.72	1.22	.224
	Portland	0-0	0.00	1-1	0-0	0	1.0	1	0	0	0	0	1	1	9.00	2.00	.250
2018	BOSTON	6-4	3.65	62-0	0-0	0	61.2	47	25	25	5	2	31	96	14.01	1.26	.204
2019	BOSTON	5-4	3.78	70-0	0-0	4	64.1	51	29	27	8	2	38	110	15.39	1.38	.210
2020	BOSTON	1-3	4.30	24-0	0-0	9	23.0	18	13	11	4	2	14	31	12.13	1.39	.214
2021	BOSTON	6-5	3.79	60-0	0-0	24	54.2	41	25	23	8	2	20	84	13.83	1.12	.206
	Worcester	0-0	0.00	0-0	0-0	0	1.0	0	0	0	0	1	0	1	9.00	0.00	.000
	Portland	0-1	18.00	1-1	0-0	0	1.0	3	2	2	0	0	0	2	18.00	3.00	.500
Major	League Totals	32-26	4.04	385-2	0-0	39	392.0	343	187	176	48	14	179	522	11.98	1.33	.232
Minor	League Totals	22-26	3.70	93-79	1-1	0	401.1	371	184	165	28	18	146	423	9.49	1.29	.246

2011: Signed by the Boston Red Sox as a 1st-round selection (19th overall) in the June Draft (signed by Ray Fagnant); 2017: On disabled list with a low back strain, 8/22-31; 2021: On the COVID-19 Related Injured List, 8/3 and 8/30-9/16

Postseason Record

	season nee																
		W-L	ERA	G-GS	CG-SHO	SV	IP	Н	R	ER	HR	НВ	BB	SO	SO/9	WHIP	AVG
		2-0	0.79	12-0	0-0	0	11.1	7	2	1	1	0	8	11	8.74	1.32	.175
Wild	Card Reco	rd															
YEAR	CLUB	W-L	ERA	G-GS	CG-SHO	SV	IP	Н	R	ER	HR	НВ	BB	SO	SO/9	WHIP	AVG
2021	BOS vs. NYY	0-0	-	0-0	0-0	0	0.0	0	0	0	0	0	0	0	-	-	-
Divis	sion Series	Reco	rd														
YEAR	CLUB	W-L	ERA	G-GS	CG-SHO	SV	IP	Н	R	ER	HR	HB	BB	SO	SO/9	WHIP	AVG
2016	BOS vs. CLE	0-0	0.00	1-0	0-0	0	1.2	3	1	0	0	0	0	1	5.40	1.80	.429
2018	BOS vs. NYY	0-0	0.00	2-0	0-0	0	2.0	0	0	0	0	0	1	1	4.50	0.50	.000
2021	BOS vs. TB	0-0	0.00	1-0	0-0	0	1.0	1	0	0	0	0	2	1	9.00	3.00	.250
Divisio	on Series Totals	0-0	0.00	4-0	0-0	0	4.2	4	1	0	0	0	3	3	5.79	1.50	.235
Leag	jue Champi	onsh	ip Se	ries F	Record	ı											
YEAR	CLUB	W-L	ERA	G-GS	CG-SHO	SV	IP	Н	R	ER	HR	НВ	BB	SO	SO/9	WHIP	AVG
2018	BOS vs. HOU	1-0	2.08	5-0	0-0	0	4.1	1	1	1	1	0	4	4	8.31	1.15	.071
Wor	ld Series Re	cord															
YEAR	CLUB	W-L	ERA	G-GS	CG-SHO	SV	IP	Н	R	ER	HR	НВ	ВВ	SO	SO/9	WHIP	AVG
2018	ROS vs. LAD	1-0	0.00	3-0	0-0	0	2.1	2	0	0	0	0	1	4	15.43	1 29	222

Career Single-Game Relief Highs

INNINGS: 3.1, 5/25/15 at MIN; STRIKEOUTS: 5, 4x, last 5/14/19 vs. COL; HITS: 5, 5/25/15 at MIN; RUNS: 5, 8/28/16 vs. KC; WALKS: 3, 3x, last 9/12/19 at TOR; HOME RUNS: 2, 3x, last 8/28/18 vs. MIA; EJECTIONS (1): 4/23/17 at BAL (HP, Andy Fletcher); SCORELESS INNINGS STREAK: 13.0, 5/10-6/9/18

Major League Firsts

APPEARANCE: 9/9/14 vs. BAL (3.0 IP, entered to start 7th inning); STRIKEOUT: 9/9/14 vs. BAL (Chris Davis, swinging); WIN: 5/11/15 at OAK (2.0 IP); SAVE: 8/9/16 vs. NYY (0.1 IP)



Bats: Right • Throws: Right • Height: 6-0 • Weight: 187

Opening Day Age: 26 • MLB Service: 94 days

Born: 9/1/1995 in Maracay, Aragua, VZ

Resides: Maracay, Aragua, VZ

Acquired: Signed as an international free agent on 7/2/2014

Contract Status: Signed through 2022



- Entering his 8th professional season, his 2nd in Major League Spring Training camp.
- Added to the Red Sox' 40-man roster on 11/20/20.
- Made his ML debut in 2021 (2 G, 3.0 IP, 0 R).
- Leach of his 54 appearances from 2019-21 was as a reliever...Began his pro career as a starter.
- Ranked by Baseball America as the Red Sox' No. 28 prospect entering 2021.
- Posted a sub-2.75 ERA in each season from 2016-19.
- Has issued only 2.41 BB/9.0 IP and allowed 0.44 HR/9.0 IP during his minor league career (325.1 IP, 87 BB, 16 HR)... Allowed 0 HR in 2016 and 2017 combined (101.1 IP).
- Named a 2019 Carolina League mid-season All-Star.
- Tabbed New York-Penn League Pitcher of the Week for 7/16-22/18.
- Among the 200 DSL pitchers who threw at least 45.0 innings in 2016, ranked 4th in ERA (0.79).

2021 Highlights

- Made his ML debut and appeared in 2 games with BOS (3.0 IP, 0 R, 1 H)...Pitched in only 11 games for Triple-A Worcester due to a stint on the injured list.
- League qames (5.0 IP, 2 H, 1 R, 2 BB, 4 SO, 1 SV).

THE LAST 100

Eduard recorded a 4.37 ERA in his debut season (2015). In his 100 minor league appearances from 2016-21, he recorded a 2.36 ERA with a 0.99 WHIP, .205 opponent AVG, and 10.34 SO/9.0 IP (270.2 IP, 71 ER, 202-for-987, 67 BB, 311 SO).

- Made his ML debut when he was appointed the Sox' 27th man for their doubleheader vs. MIN on 4/14... Pitched a scoreless 7th inning in Game 2 (2 BB, 1 SO).
- Recalled by BOS on 5/12 and pitched 2.0 scoreless innings that day vs. OAK (1 H, 2 SO).
- Placed on the minor league IL on 5/22 with a right lat strain...On 7/5, was reinstated from the IL, recalled by BOS, and placed on the 60-Day IL.
- Made 3 rehab appearances with the FCL Red Sox (8/13-21) and 4 with Worcester (8/29-9/8).
- Reinstated from the IL and optioned to Worcester on 9/13.
- Recalled by BOS on 9/26 and remained with the club until being optioned to Worcester on 10/3.

Personal

- Full name is Eduard Felix Bazardo.
- His brother, Yorman, pitched in 25 ML games for FLA (2005). DET (2007-08). and HOU (2009).

Eduard Bazardo's Career Record

YEAR	CLUB	W-L	ERA	G-GS	CG-SHO	SV	IP	Н	R	ER	HR	HB	BB	SO	SO/9	WHIP	AVG
2015	DSL Red Sox	3-6	4.37	14-14	0-0	0	57.2	60	32	28	2	5	16	55	8.58	1.32	.276
2016	DSL Red Sox	6-2	0.79	17-1	0-0	4	45.1	23	7	4	0	4	18	48	9.53	0.90	.159
2017	DSL Red Sox	1-0	1.00	4-0	0-0	0	18.0	9	2	2	0	1	1	24	12.00	0.56	.145
	GCL Red Sox	2-4	3.08	13-2	0-0	2	38.0	31	17	13	0	5	16	43	10.18	1.24	.223
2018	Lowell	5-3	2.36	9-9	1-0	0	49.2	36	16	13	6	3	6	56	10.15	0.85	.195
	Greenville	1-2	3.21	5-5	0-0	0	28.0	28	10	10	2	1	2	28	9.00	1.07	.255
2019	Salem	1-1	1.76	17-0	0-0	4	41.0	29	10	8	1	2	9	53	11.63	0.93	.191
	Portland	4-1	2.78	21-0	0-0	0	32.1	27	12	10	2	0	13	35	9.74	1.24	.225
2020							0	id Not	Pitch								
2021	BOSTON	0-0	0.00	2-0	0-0	0	3.0	1	0	0	0	0	2	3	9.00	1.00	.100
	Worcester	1-1	8.74	11-0	0-0	3	11.1	16	11	11	3	2	5	12	9.53	1.85	.327
	FCL Red Sox	1-0	0.00	3-0	0-0	0	4.0	2	0	0	0	0	1	9	20.25	0.75	.133
Major	League Totals	0-0	0.00	2-0	0-0	0	3.0	1	0	0	0	0	2	3	9.00	1.00	.100
Minor	League Totals	25-20	2.74	114-31	1-0	13	325.1	261	117	99	16	23	87	363	10.04	1.07	.219

2014: Signed by the Boston Red Sox as an international free agent, 7/2 (signed by Eddie Romero and Alex Requena); 2021: On injured list with a right lat strain, 7/5-9/12

Career Single-Game Highs

INNINGS: 2.0, 5/12/21 vs. OAK; STRIKEOUTS: 2, 5/12/21 vs. OAK; HITS: 1, 5/12/21 vs. OAK; RUNS: N/A; WALKS: 2, 4/14/21 at MIN; HOME RUNS: N/A; EJECTIONS: N/A; SCORELESS INNINGS STREAK: 3.0, 4/14/21-present

Major League Firsts

APPEARANCE: 4/14/21 at MIN (1.0 IP, entered to start 7th inning); STRIKEOUT: 4/14/21 at MIN (Max Kepler, swinging); WIN: N/A; SAVE: N/A

D BRAYAN BELLO

Bats: Right • Throws: Right • Height: 6-1 • Weight: 185

Opening Day Age: 22 • MLB Service: None

Born: 5/17/1999 in Samana, DR Resides: Las Galeras, Samana, DR

Acquired: Signed as an international free agent on 7/2/2017

Contract Status: Signed through 2022



- Language Fig. 2 the Enters his 5th professional season, all with the Red Sox...Added to the 40-man roster on 11/19/21.
- Is attending his 1st ML Spring Training camp.
- As of 4/1/22, was the youngest player on the Sox' 40man roster (22 years old).
- Begins 2022 ranked by both Baseball America and MLB.com as the Sox' top pitching prospect...Ranked by Keith Law of The Athletic as the No. 86 prospect in baseball.
- Rated by Baseball America as having the best changeup. in the Red Sox system entering 2020 and 2022...Also entered 2020 (No. 16) and 2021 (No. 20) ranked by Baseball America as one of the Sox' top 20 prospects.
- Pitched in the 2021 SiriusXM All-Star Futures Game.
- 59 of his 60 minor league appearances have been starts.
- Has recorded 10+ strikeouts in a game 7 times.
- In 2018 with the DSL Red Sox2, held the lowest baserunners/9.0 IP ratio (6.85) and 2nd-lowest opponent AVG (.162) among qualified starters in the DSL.

2021 Highlights

- Named the Red Sox' 2021 Minor League Starting Pitcher of the Year.
- Split the season between High-A Greenville (6 starts) and Double-A Portland (15 starts)...Went 7-3 with a 3.87 ERA, 1.28 WHIP, and 12.46 SO/9.0 IP (95.1 IP, 91 H, 41 ER, 31 BB. 132 SO).
- Ranked T-2nd in the organization with 132 SO... Recorded 10+ SO 5 times, including 3 with Portland.
- Greenville went 6-0 in his starts...Threw 5.0+ innings and allowed 2 ER or fewer in each of those 6 outings.
- Earned the Sox' Starting Pitcher of the Month award for May...Was 4-0 with a 2.11 ERA (5 ER/21.1 IP) in 4 starts for Greenville, striking out 30 batters with 4 BB.

BASEBALL AMERICA'S TOP RED SOX PROSPECTS

Rk.	Player	Pos.
1.	Marcelo Mayer	SS
2.	Triston Casas	1B
3.	Nick Yorke	2B
4.	Jarren Duran	OF
5.	Brayan Bello	RHP

BASEBALL AMERICA'S TOP RED SOX PITCHING **PROSPECTS**

Rk.	Player	Pos.
5.	Brayan Bello	RHP
8.	Bryan Mata	RHP
9.	Josh Winckowski	RHP
10.	Jay Groome	LHP
11.	Brandon Walter	LHP

- Promoted to Portland on 6/12...Spent the remainder of the season with the Sea Dogs.
- Appeared in the 2021 SiriusXM All-Star Futures Game for the AL on 7/11 at Coors Field (0.2 IP. 1 H. 1 R).
- In July, recorded 28 SO and only 4 BB...Followed with 30 SO and 7 BB in August.
- Made his final start on 9/16 at Hartford and earned the win (5.0 IP, 3 H, 1 R).

Personal

🥾 Full name is Brayan ("Brian") Bello ("BAY-oh").

Bravan Bello's Career Record

,																	
YEAR	CLUB	W-L	ERA	G-GS	CG-SHO	SV	IP	Н	R	ER	HR	HB	BB	SO	SO/9	WHIP	AVG
2018	DSL Red Sox1	1-0	0.00	1-0	0-0	0	3.0	2	0	0	0	0	0	6	18.00	0.67	.182
	DSL Red Sox2	6-2	1.68	13-13	1-0	0	64.1	37	16	12	0	2	10	68	9.51	0.73	.162
2019	Greenville	5-10	5.43	25-25	0-0	0	117.2	135	77	71	9	9	38	119	9.10	1.47	.286
2020								Did N	Not Pla	y							
2021	Greenville	5-0	2.27	6-6	0-0	0	31.2	25	10	8	3	0	7	45	12.79	1.01	.217
	Portland	2-3	4.66	15-15	0-0	0	63.2	66	34	33	5	4	24	87	12.30	1.41	.248
Minor	League Totals	19-15	3.98	60-59	1-0	0	280.1	265	137	124	17	15	79	325	10.43	1.23	.247

2017: Signed by the Boston Red Sox as an international free agent, 7/2 (signed by Manny Nanita, Todd Claus, and Rolando Pino)

2 XANDER BOGAERTS

Bats: Right • Throws: Right • Height: 6-2 • Weight: 226
Opening Day Age: 29 • MLB Service: 8 years, 42 days

Born: 10/1/1992 in Oranjestad, Aruba

Resides: San Nicolaas, Aruba

Acquired: Signed as an international free agent on 8/23/2009

Contract Status: Signed through 2025



- Signed with the Red Sox as an international free agent at 16 years old on 8/23/09...Made his ML debut in 2013 at only 20 years old.
- On 4/1/19, agreed to a 6-year contract extension that spans the 2020-25 seasons (vesting option for 2026).
- Won World Series titles with the Red Sox in 2013 and 2018...Is the only player that was on the club's active World Series roster in both of those years.
- Last started each of the Red Sox' last 40 Postseason games, beginning with Game 5 of the 2013 ALCS.
- Let a 3-time AL All-Star, starting at shortstop in 2016 and 2021 and serving as a reserve in 2019.
- Finished in the top 20 in AL MVP voting in 2018 (13th), 2019 (5th), 2020 (T-17th), and 2021 (12th).
- List a 4-time Louisville Slugger Silver Slugger Award winner (2015, '16, '19, '21).
- From 2015-21, led the majors in games played at SS (940), starts at SS (930), and innings at SS (8,207.2).
- List 1 of 6 Aruban-born players in MLB history...Speaks English, Spanish, Dutch, and Papiamento...Played for Netherlands in the 2013 and '17 World Baseball Classics... Was knighted in 2011 by the governor of Aruba.

Additional Awards & Honors

- Recognized by the Boston Baseball Writers as Red Sox MVP in 2015 and 2019 and as the Jackie Jensen Hustle Award winner for spirit & determination in 2016 and 2017.
- Earned a First Team selection on the inaugural All-MLB Team as the game's top shortstop in 2019, in a vote by fans, media members, broadcasters, former players, and other officials throughout the game.
- Named a finalist for the AL Rawlings Gold Glove Award at SS in 2015.
- Named AL Player of the Week for 7/2-8 in 2018.
- Selected to start the 2016 and 2021 All-Star Games at SS via the fan ballot...Replaced Hunter Pence (injury) on the 2019 AL All-Star Game roster as a reserve.



XANDER'S RANKINGS AMONG MLB SHORTSTOPS, 2015-2021

32.8 offensive WAR^	1st
1,099 hits	1st
240 doubles	1st
559 RBI	1st
601 runs	1st

^ Source: Baseball-Reference

MOST STARTS AT SHORTSTOP

Rk.	Player	Starts
1.	Everett Scott	1,081
2.	Xander Bogaerts	1,033
3.	Rick Burleson	987
	(source: Elias Sports Bui	reau)

OFFENSIVE WAR LEADERS FROM 2015-2021

Rk.	Player	oWAR
1.	Mike Trout	48.1
2.	Mookie Betts	34.6
3.	Jose Altuve	33.5
4.	Xander Bogaerts	32.8
5.	Bryce Harper	31.5
	(source: Baseball-Reference	e)

MOST SILVER SLUGGER AWARDS AS A SHORTSTOP

Rk.	Player A	wards
1.	Barry Larkin (CIN)	9
2.	Cal Ripken Jr. (BAL)	8
3.	Alex Rodriguez (SEA/TEX)	7
4.	Derek Jeter (NYY)	5
5.	Xander Bogaerts (BOS) 4

ARUBA NAMES ELEMENTARY SCHOOL AFTER XANDER BOGAERTS

On Feb. 10, 2021 in Aruba, the Commandeur Pieter Boer School officially changed its name to Scol Basico Xander Bogaerts. The Red Sox shortstop, who was a student at the elementary school as a child, attended the ceremony in the presence of students, dignitaries, guests, teachers, and his family.

PLAYERS TO RECORD AN OPS OF .850+ **IN EACH OF THE LAST 4 SEASONS**

Player	2018	2019	2020	2021
Mookie Betts	1.079	.915	.928	.854
Xander Bogaerts	.883	.939	.867	.863
Freddie Freeman	.893	.938	1.102	.896
Bryce Harper	.889	.882	.962	1.044
/A 4		£ l		

(Must have qualified for batting title)

Additional Career Highlights

- Was 1 of 6 players with 100+ RBI in both 2018 (103) and 2019 (117)...Is 1 of 10 SS ever with 100+ RBI in consecutive seasons (last: Miguel Tejada, 2000-04).
- Joined Nicholas Castellanos as the only players with 45+ doubles in both 2018 (45) and 2019 (52).
- Became only the 33rd player to debut since 1900 and have 100+ HR and 1,000+ hits prior to turning 27 (source: Elias)...Reached those totals during the 2019 season.
- Loins Alex Rodriguez as the only shortstops ever with 30+ HR and 50+ doubles in a season (2019)...Is 1 of 25 players ever to reach those totals in a season.
- In his career with the bases loaded, has hit .308 (33for-107) with 5 HR...Led MLB with 3 grand slams in 2018.
- In his career in extra innings, has hit .355 (33-for-93) with a .460 OBP, .452 SLG, and .911 OPS.
- Doubled in a career-best 7 consecutive games from 6/15-22/19, tying the longest such streak in AL history (source: Elias)...That record was broken later in 2019 by TOR's Bo Bichette (9 straight games).

Red Sox Records & Highlights

- In 2019, reached career milestones of 100 HR, 500 RBI, 500 runs scored, and 1,000 hits...Is 1 of only 22 players to reach all of those totals for the Red Sox.
- Is the only player in Red Sox history to earn multiple Silver Slugger Awards at SS...Is the youngest Red Sox player ever to win a Silver Slugger Award (23 years old in 2015).
- Hit safely in 26 straight games from 5/6-6/2 in 2016, 1 of only 13 hitting streaks of 26+ games in Sox history.
- Is 1 of only 9 players in Red Sox history to record 50+ doubles in a season, and 1 of only 3 with 30+ HR and 50+ doubles in a season (33 HR, 52 2B in 2019).
- Invited to 1st ML Spring Training camp in 2013 and was the youngest Red Sox in big league camp (20 years old)...That year, was also the youngest player in the International League all season.
- Made his ML debut in August 2013...Started 12 of 16 Postseason games for the World Series Champion Red Sox that season at only 21 years old.
- At 21 years old in 2013, was the youngest position player in Red Sox history to appear in (or start) a Postseason game (broken by Rafael Devers in 2017).
- At only 21 years old, led the Red Sox with 144 games played during his first full ML season in 2014...On 3/31/14 at BAL, became Boston's youngest Opening Day SS in a century (21-year-old Everett Scott in 1914).
- His 196 hits in 2015 were the most ever by a Red Sox in an age-22 season or younger (surpassed by Rafael Devers in 2019).

TOUGH WITH TWO

52 of Xander's 141 career HR have been hit with 2 strikes. His 503 two-strike hits from 2015-21 were the most in MLB. In that time, his 11 HR on an 0-2 count were also the most in the AL.

MOST OPENING DAY STARTS AT SHORTSTOP, RED SOX HISTORY

Player	Starts (Years)
Everett Scott	8 (1914-21)
Xander Bogaerts	8 (2014-21)
Joe Cronin	7 (1935-41)
Heinie Wagner	7 (1907-13)

MOST CONSECUTIVE OPENING DAY STARTS AT A SINGLE POSITION (RED SOX HISTORY)

	•	•
Rk.	Player	Seasons (Pos.)
1.	Carl Yastrzemski	12 (LF)
2.	Dustin Pedroia	11 (2B)
3.	Wade Boggs	10 (3B)
	Dwight Evans	10 (RF)
	Harry Hooper	10 (RF)
	Jason Varitek	10 (C)
7.	David Ortiz	9 (DH)
	Jim Rice	9 (LF)
9.	Xander Bogaer	ts 8 (SS)
	Mike Greenwell	8 (LF)
	Everett Scott	8 (SS)

- Went 4-for-8 in a 19-inning win on 4/10/15 at NYY, with all 4 hits coming in extra innings...Was the 1st Red Sox with 4+ extra-inning hits in a game in at least 50 years.
- Joined Bobby Doerr as the only Red Sox with 4+ walkoff hits before turning 24 (both had 4; source: Elias).
- Was the 1st Red Sox ever with 4+ hits and a HR in consecutive games (later joined by Mookie Betts), accomplishing the feat in 2016 from 6/10-11 at MIN (source: Elias).
- Listhe only Red Sox player ever to record multiple XBH in each of his first 3 games of a season, doing so in 2018 (source: Elias)...The only other major leaguer to do that since 1900 is Adrián González (2015).
- Hit a walk-off grand slam in the 10th inning on 7/14/18 vs. TOR...It was the Sox' 1st walk-off grand slam in extra innings since Jim Rice on 7/4/84 vs. OAK.
- From 7/4-16/19, joined Ted Williams as the only Red Sox ever with at least 1 hit, 1 RBI, and 1 run scored in 8 straight games...Williams had an 8-game streak in 1942 and an 11-gamer in 1950...Bogaerts' 8-game streak was the longest by any player since Nolan Arenado in 2015.
- His 11 total bases on 8/2/20 are the 2nd-most ever by a Red Sox at Yankee Stadium, trailing only Jason Varitek's 12 on 7/3/2003...Matched the most ever by a SS vs. NYY, joining Vern Stephens (2x, 1943 with STL & 1949 with BOS) and Eddie Broussard (1963 with BOS).

LONGEST HITTING STREAKS, **RED SOX SHORTSTOPS** Player (Year) G Nomar Garciaparra (1997) 30 26 Xander Bogaerts (2016) Nomar Garciaparra (2003) 26 Johnny Pesky (1947) 26

MOST HOME RUNS, RED SOX SHORTSTOPS						
Rk.	Player	HR				
1.	Rico Petrocelli	210				
2.	Nomar Garciaparra	178				
3.	Xander Bogaerts	141				
(Played at least 50% of games at SS)						

MOST 20-HR SEASONS, RED SOX SHORTSTOPS

Rk.	Player	Seasons
1.	Nomar Garciaparra	6 (1997-2000, '02-03)
2.	Xander Bogaerts	4 (2016, '18-19, '21)
3.	Vern Stephens	3 (1948-50)
4.	Rico Petrocelli	2 (1969-70)
	Min. 50% games	played at SS

HAPPY BIRTHDAY, MOM

Xander's first career HR (9/7/13) and 1,000th hit (9/7/19) came on his mom's birthday vs. the Yankees.

Minor League Career Highlights

- Ranked by Baseball America as the No. 2 prospect in baseball entering the 2014 season...Ranked as the Sox' No. 1 prospect and best power hitter after 2012 and 2013.
- Named Baseball America's Red Sox Minor League Player of the Year in both 2012 and 2013.
- Following the 2013 season, received the Greg Montalbano Award as Red Sox Minor League Player of the Year from the Boston Baseball Writers.
- Named USA Today Sports' Minor League Player of the Year in 2013.
- Tabbed by the Red Sox as the organization's Minor League Offensive Player of the Year in 2012.
- Played for the World Team in the All-Star Futures Game in 2012 and 2013.
- Named to Baseball America's Minor League All-Star First Team in 2013 and Second Team in 2012.
- Named a Carolina League mid- and post-season All-Star in 2012.
- ln 2010, named Red Sox Latin Program Player of the record an .850+ OPS in each of the last 4 seasons (.883, Year and a Dominican Summer League All-Star.
- 🦶 He and his twin brother, Jair, each hit a grand slam for 🛭 Bryce Harper, Freddie Freeman, and Mookie Betts. the DSL Red Sox on 8/20/10 at the DSL Indians.
- minors: 7/25-8/1/11 (South Atlantic League) and 7/30-8/5/12 (Carolina League).

MOST GAMES PLAYED **FOR THE RED SOX**

Rk.	Player	G
13.	Frank Malzone	1,359
14.	Mike Greenwell	1,269
15.	George Scott	1,192
16.	Duffy Lewis	1,184
17.	Billy Goodman	1,177
18.	Joe Cronin	1,134
19.	Larry Gardner	1,123
20.	Xander Bogaerts	1,114

BOGAERTS' RANKINGS, A.L. SHORTSTOPS IN 2021

Stat	Rank	Stat	Rank		
58 XBH	3rd	156 hits	5th		
.295 AVG	4th	34 2B	T-2nd		
.370 OBP	1st	23 HR	3rd		
.493 SLG	1st	79 RBI	3rd		
.863 OPS	1st	90 runs	4th		
*Min. 50% games played at SS					

MOST CONSECUTIVE SEASONS WITH AN .850+ OPS, MLB SHORTSTOPS

Rk.	Player	Seasons
T1.	Honus Wagner	7 (1903-09)
T1.	Ernie Banks	7 (1955-61)
T3.	Arky Vaughan	6 (1933-38)
T3.	Alex Rodriguez	6 (1998-2003)
5.	Joe Cronin	5 (1937-41)
T6.	Xander Bogaerts	4 (2018-21)
T6.	Nomar Garciaparra	4 (1997-2000)
T6.	Derek Jeter	4 (1998-2001)
T6.	Hanley Ramirez	4 (2007-10)

2021 Highlights

- Led Red Sox position players in fWAR (5.2) and was tied for the team lead in bWAR (4.9).
- Was voted the AL's starting shortstop for the All-Star Game, his 2nd career start and 3rd selection.
- Moved into 2nd on the Red Sox' all-time list of games played at SS (1,046), trailing only Everett Scott (1,093)... Also moved into 20th place on the Red Sox' all-time list of games played (1,114).
- Led AL shortstops in OBP (.370), SLG (.493), and OPS (.863) (see table above).
- Hit at least 20 HR for the 4th time (23).
- Ranked among the AL's top 15 in AVG (8th, .295), OBP (7th, .370), OPS (15th, .863), doubles (T-13th, 34), and FanGraphs' WAR (T-10th, 5.2).
- List the only AL player to qualify for the batting title and .939, .867, .863)...The only other players to do that are
- At Fenway Park, hit .316 with 15 HR and a .937 OPS... Living Twice earned Player of the Week honors in the Ranked 6th in the AL and 12th in MLB in home OPS.

MOST POSTSEASON GAMES. **RED SOX** Rk. Player Games

1.	David Ortiz	76
2.	Jason Varitek	63
3.	Dustin Pedroia	51
4.	Xander Bogaerts	44
5.	Manny Ramirez	43

MOST POSTSEASON STARTS AT SHORTSTOP, RED SOX

Rk.	Player	Starts
1.	Xander Bogaerts	33
2.	Nomar Garciaparra	25

2021 Timeline

- On 4/2 vs. BAL, tied the Red Sox record for most Opening Day starts at SS (8; 2014-21)...Everett Scott also started 8 Opening Day games at SS for the Sox, 100 years before Bogaerts did (1914-21).
- Became the 11th player to make 8+ consecutive Opening Day starts for the Sox at a single position.
- 4 Hit 6 HR in 17 games from 4/20-5/4, his most in any 17-game span during his career.
- Played in his 1,000th career game on 5/6 vs. DET... Became the 30th player to reach that mark with the Sox.
- Recorded a career-best 29-game on-base streak from 6/2-7/5, during which he had a .333/.403/.514/.917 line.
- His 29-game on-base streak was tied for the 5th-longest in MLB in 2021, and tied with teammate J.D. Martinez for the longest by a Red Sox player.
- On 6/10 at NYY, gave the Red Sox a 4-3 lead with a sacrifice fly in the 8th inning and a 6-4 lead with a 2-run single in the 10th inning during the club's 6-5 win.
- Started at SS and batted 3rd in the All-Star Game at Coors Field on 7/13...Went 2-for-3 with an RBI, giving the AL a 4-0 lead with a single in the 5th inning.
- Gave the Sox their decisive 5-4 lead on 7/25 vs. NYY with a sacrifice fly in the 8th inning.
- 4 Had 4 HR and 13 RBI in 9 games from 8/11-20...Homered in back-to-back games on 8/18 at NYY and 8/20 vs. TEX.
- On 8/31 at TB, recorded an RBI single in the 1st inning but was removed from the game after the top of the 2nd...Placed on the COVID-19 Related IL the following day and missed 8 games...Reinstated on 9/10.

POSTSEASON: Started each of the Sox' 11 games at shortstop, batting .261 (12-for-46) with an .833 OPS, 3 HR and 6 RBI.

- Became the 2nd Red Sox shortstop to hit 3+ HR in a single Postseason, joining Nomar Garciaparra (4 in 1999).
- Reached base safely in each of the Sox' first 9 games (.395 OBP), spanning the Wild Card Game through Game 4 of the ALCS vs. HOU.
- Hit a 2-run HR in the 1st inning of the Wild Card Game vs. NYY, giving the Sox a 2-0 lead.
- Went 3-for-5 with 1 HR, 2 RBI, and 2 runs scored in Game 2 of the ALDS at TB, a 14-6 Sox win.
- Gave the Sox a 2-1 lead in Game 4 of the ALCS with a 2-run HR in the 1st inning.

MOST SILVER SLUGGER AWARDS IN RED SOX HISTORY

Rk.	Player	Awards
1.	David Ortiz	7 (2004-07, '11, '13, '16)
T2.	Wade Boggs	6 (1983, '86-89, '91)
T2.	Manny Ramirez	6 (2001-06)
4.	Xander Bogaerts	4 (2015-16, '19, '21)

PLAYERS TO START EVERY GAME OF A WORLD SERIES AT 21 YEARS OLD OR YOUNGER FOR THE TEAM THAT WON IT ALL

Player	Team	Age
Miguel Cabrera	2003 FLA	20
Xander Bogaerts	2013 BOS	21
Juan Soto	2019 WSH	20/21

RED SOX RANKINGS BEFORE **TURNING 29 YEARS OLD**

RK.	Player	Doubles
1.	Carl Yastrzemski	284
2.	Xander Bogaerts	270
Rk.	Player	ХВН
1.	Carl Yastrzemski	471
2.	Ted Williams	462
3.	Jim Rice	458
4.	Bobby Doerr	428
5.	Xander Bogaerts	426
Rk.	Player	Games
1.	Carl Yastrzemski	1,186
2.	Bobby Doerr	1,185
3.	Xander Bogaerts	1,111

RED SOX WITH 30+ HR AND SOL DOUBLES IN A SEASON

301 DOODLES IN A SEASON											
Player	Season	HR	2B								
David Ortiz	2007	35	52								
Xander Bogaerts	2019	33	52								
Rafael Devers	2019	32	54								

FOUR!

Xander has recorded 4+ hits and 2+ HR in a game 3 times (7/25/19 vs. NYY, 8/1/19 vs. TB, 8/2/20 at NYY)...No other player in Red Sox history has recorded more than 1 such game as a SS.

- The only other Red Sox with multiple games of 4+ hits and 2+ HR vs. NYY is Jason Varitek (also 2).
- Since the start of 2019, the only other players with as many as 3 games with 4+ hits and 2+ HR are Nelson Cruz (5), Rafael Devers (3), and Mookie Betts (3).

Personal

- Full name is Xander Jan Bogaerts.
- Wears number 2 because of Hall of Famer Derek Jeter.
- Is an avid soccer fan.
- Participated in the Senior Little League World Series in Bangor, ME in 2009.
- Graduated from Colegio Arubano High School in Aruba in 2009.
- List of only 6 Aruban-born players in MLB history, the only one to play for BOS...Was knighted in 2011 by the governor of Aruba after helping Netherlands win a gold medal in the IBAF Baseball World Cup.
- His twin brother, Jair, was a player to be named later sent to the Cubs on 3/29/12 to complete the compensation for Theo Epstein joining CHC.
- He and Jair learned baseball from their uncle, Glenroy Brown...Xander would use a broomstick to hit almonds that grew in the family's backyard.

In the Community

- Interacted with fans at Red Sox Winter Weekend in 2015, '16, '17, '19, and '20, signing autographs, posing for pictures, and taking part in panel discussions.
- Has participated in several Red Sox Destinations events, interacting with fans as part of a VIP experience.

WALK OF FAME

On November 8, 2013, after Xander helped the Red Sox win the World Series, he became the inaugural honoree on Paseo Herencia's Aruba Walk of Stars (similar to Hollywood's Walk of Fame). During the dedication, then-Prime Minister Mike Eman called Xander an "exemplary role model for island youth."

- Has been a part of meet-and-greet events for several groups, including the Jimmy Fund and Sunshine Kids.
- Las attended numerous events benefiting the Red Sox Foundation, including Casino Night and Picnic in the Park.
- Met with children from The BASE in April 2017.
- Took part in the PALS for Patriots program in 2016 and 2017.
- Las supported the Red Sox Novatos program, which donates tickets to children and allows them to interact with Spanish-speaking players before games.
- Has spoken with children at clinics and at Red Sox Kids Camps.
- In 2014, met with a child as part of the Make-A-Wish program and visited patients at Walter Reed Medical Center.
- Listed the Jimmy Fund and Boston Children's Hospital during the 2013 Red Sox Rookie Development Program.

FROM CHICKEN POX TO RED SOX

When former Red Sox scout Mike Lord visited Aruba for a tryout in the summer of 2009, a 16-year-old Xander Bogaerts was in bed with the chicken pox and a fever. Xander's mother gave her son strict orders to stay in bed, but she agreed to lift the order for one day, thanks to some persuading from Xander's uncle. After an impressive showing at the tryout, Xander and his twin brother, Jair, signed with the Red Sox and paid off the mortgages on their mother's and uncle's houses.

Xander Bogaerts' Career Record

	YEAR	CLUB	AVG	G	AB	R	н	2B	3B	HR	RBI	SH	SF	нв	BB	SO	SB	cs	OBP	SLG	OPS
	2010	DSL Red Sox	.314	63	239	39	75	7	5	3	42	0	5	6	30	37	4	5	.396	.423	.819
	2011	Greenville	.260	72	265	38	69	14	2	16	45	0	4	2	25	71	1	3	.324	.509	.833
	2012	Salem	.302	104	384	59	116	27	3	15	64	1	2	5	43	85	4	4	.378	.505	.883
		Portland	.326	23	92	12	30	10	0	5	17	0	1	3	1	21	1	1	.351	.598	.949
	2013	Portland	.311	56	219	40	68	12	6	6	35	1	2	2	35	51	5	1	.407	.502	.909
		Pawtucket	.284	60	225	32	64	11	0	9	32	1	0	2	28	44	2	2	.369	.453	.822
		BOSTON	.250	18	44	7	11	2	0	1	5	0	1	0	5	13	1	0	.320	.364	.684
	2014	BOSTON	.240	144	538	60	129	28	1	12	46	2	7	8	39	138	2	3	.297	.362	.659
	2015	BOSTON	.320	156	613	84	196	35	3	7	81	3	3	3	32	101	10	2	.355	.421	.776
	2016	BOSTON	.294	157	652	115	192	34	1	21	89	0	3	6	58	123	13	4	.356	.446	.802
	2017	BOSTON	.273	148	571	94	156	32	6	10	62	0	2	6	56	116	15	1	.343	.403	.746
	2018	BOSTON	.288	136	513	72	148	45	3	23	103	0	6	6	55	102	8	2	.360	.522	.883
		Pawtucket	.667	1	3	1	2	1	0	1	1	0	0	0	0	0	0	0	.667	2.000	2.667
	2019	BOSTON	.309	155	614	110	190	52	0	33	117	0	6	2	76	122	4	2	.384	.555	.939
	2020	BOSTON	.300	56	203	36	61	8	0	11	28	0	1	0	21	41	8	0	.364	.502	.867
	2021	BOSTON	.295	144	4277	90	156	34	1	23	79	0	7	5	62	113	5	1	.370	.493	.863
	Major League Totals		.290	1114	4277	668	1239	270	15	141	610	5	36	36	404	869	66	15	.353	.459	.812
Minor League Totals		League Totals	.297	379	1427	221	424	82	16	55	236	3	14	20	162	309	17	16	.373	.493	.866

2009: Signed by the Boston Red Sox as an international free agent, 8/23 (signed by Mike Lord); 2014: On disabled list with a concussion, 8/23-29; 2018: On disabled list with a left ankle injury, 4/9-26; 2021: On the COVID-19 Related Injured List, 9/1-9

Postseason Record

AVG	G	AB	R	н	2B	3B	HR	RBI	SH	SF	HB	BB	SO	SB	cs	OBP	SLG	OPS
.231	44	160	24	37	7	1	5	16	0	2	0	19	39	0	0	.309	.381	.690

Xander Bogaerts, Continued

MILESTONE MAN

Xander Bogaerts is 1 of only 32 players to record 1,000+ hits with the Red Sox; 1 of 33 to hit 100+ HR with the Red Sox; 1 of 34 to record 500+ RBI with the Red Sox; and 1 of 37 to score 500+ runs with the Red Sox.

Bogaerts is 1 of 22 players to reach each of those totals as a member of the Red Sox. The others are Jimmie Foxx, Joe Cronin, Bobby Doerr, Ted Williams, Jackie Jensen, Frank Malzone, Reggie Smith, Rico Petrocelli, George Scott, Carlton Fisk, Carl Yastrzemski, Jim Rice, Dwight Evans, Mike Greenwell, Mo Vaughn, John Valentin, Nomar Garciaparra, Manny Ramirez, Jason Varitek, David Ortiz, and Dustin Pedroia.

Wild	Card Reco	rd																		
YEAR	CLUB	AVG	G	AB	R	Н	2B	3B	HR	RBI	SH	SF	НВ	BB	SO	SB	CS	OBP	SLG	OPS
2021	BOS vs. NYY	.500	1	2	2	1	0	0	1	2	0	0	0	2	1	0	0	.750	2.000	2.750
Divi	sion Series	Reco	ord																	
YEAR	CLUB	AVG	G	AB	R	Н	2B	3B	HR	RBI	SH	SF	HB	BB	SO	SB	cs	OBP	SLG	OPS
2013	BOS vs. TB	-	2	0	3	0	0	0	0	0	0	0	0	2	0	0		1.000	-	1.000
2016	BOS vs. CLE	.250	3	12	1	3	0	0	0	0	0	0	0	0	4	0	0	.250	.250	.500
2017	BOS vs. HOU	.059	4	17	2	1	0	0	1	1	0	0	0	1	4	0	0	.111	.235	.346
2018	BOS vs. NYY	.294	4	17	2	5	0	0	1	2	0	1	0	1	1	0	0	.316	.471	.786
2021	BOS vs. TB	.333	4	18	3	6	0	0	1	2	0	0	0	1	3	0	0	.368	.500	.868
Divisio	on Series Totals	.234	17	64	11	15	0	0	3	5	0	1	0	5	12	0	0	.286	.375	.661
	jue Champi																			
YEAR	CLUB	AVG	G	AB	R	Н	2B	3B	HR	RBI	SH	SF	HB	BB	SO	SB	cs	OBP	SLG	OPS
2013	BOS vs. DET	.500	4	6	4	3	3	0	0	0	0	0	0	3	1	0	0	.667	1.000	1.667
2018	BOS vs. HOU	.263	5	19	1	5	1	0	0	3	0	0	0	3	1	0	0	.364	.316	.679
2021	BOS vs. HOU	.192	6	26	2	5	2	0	1	2	0	0	0	2	10	0	0	.250	.385	.635
LCS To	otals	.255	15	51	7	13	6	0	1	5	0	0	0	8	12	0	0	.356	.431	.787
	ld Series Re																			
YEAR	CLUB	AVG	G	AB	R	Н	2B	3B	HR	RBI	SH	SF	HB	BB	SO	SB	cs	OBP	SLG	OPS
2013	BOS vs. STL	.238	6	21	2	5	0	1	0	2	0	1	0	1	8	0	0	.261	.333	.594
2018	BOS vs. LAD	.136	5	22	2	3	1	0	0	2	0	0	0	3	6	0	0	.240	.182	.422
World	Series Totals	.186	11	43	4	8	1	1	0	4	0	1	0	4	14	0	0	.250	.256	.506
AII-S	itar Game I	Reco	rd																	
YEAR	CLUB	AVG	G	AB	R	Н	2B	3B	HR	RBI	SH	SF	HB	BB	SO	SB	cs	OBP	SLG	OPS
2016	AL at SD	.500	1	2	0	1	1	0	0	0	0	0	0	0	0	0	0	.500		1.500
2019	AL at CLE	.000	1	1	0	0	0	0	0	0	0	0	0	0	0	0	0	.000	.000	.000
2021	AL at COL	.667	1	3	0	2	0	0	0	1	0	0	0	0	1	0	0	.667		1.333
All-Sta	ar Game Totals	.500	3	6	0	3	1	0	0	1	0	0	0	0	1	0	0	.500	.667	1.167
Wor	ld Baseball				ď															
		4116	G	AB	R	Н	2B	3B	HR	RBI	SH	SF	HB	BB	SO	SB	cs	OBP	SLG	OPS
YEAR	CLUB	AVG								- 1	2	0	0	3	3	0	0			
YEAR 2013	NED	.263	7	19	1	5	2	0	0	1			-			-	-	.364	.368	.732
YEAR 2013 2017	NED NED	.263 .227	7	22	5	5	0	1	0	2	0	1	1	7	1	0	0	.419	.318	.738
YEAR 2013	NED NED	.263	7										-			-	-			
YEAR 2013 2017 WBC T	NED NED	.263 .227 .244	7 7 14	22	5	5	0	1	0	2	0	1	1	7	1	0	0	.419	.318	.738
YEAR 2013 2017 WBC T	NED NED otals	.263 .227 .244	7 7 14	22	5 6	5 10 E	0 2 TC	1	0	2	0	1	1	7	1	0	0	.419	.318	.738
YEAR 2013 2017 WBC T	NED NED otals eer Fielding	.263 .227 .244 Rec	7 7 14 ord	22 41	5 6	5 10 E 0	0 2	1 1	0 0	2	0	1	1	7	1	0	0	.419	.318	.738

Career Single-Game Highs

HITS: 4, 18x, last 4/17/21 vs. CWS; DOUBLES: 3, 2x, last 6/16/21 at ATL; HOME RUNS: 2, 8x, last 8/2/20 at NYY; RBI: 6, 4/7/18 vs. TB; RUNS SCORED: 4, 3x, last 7/25/19 vs. NYY; WALKS: 4, 5/12/19 vs. SEA; STRIKEOUTS: 4, 7/3/19 at TOR; STOLEN BASES: 2, 9x, last 5/20/21 at TOR; HITTING STREAK: 26, 5/6-6/2/16; EJECTIONS (1): 8/31/18 at CWS (HP, Will Little)

Home Run Notes

MULTI-HOME RUN GAMES (8); 2-HOME RUN GAMES (8): 6/18/17 at HOU; 8/22/18 vs. CLE; 4/23/19 vs. DET-G1; 7/25/19 vs. NYY; 8/1/19 vs. TB; 8/14/19 at CLE; 8/28/19 at COL; 8/2/20 at NYY; LEADOFF (0); GRAND SLAMS (5): 9/21/15 vs. TB off Brandon Gomes; 4/7/18 vs. TB off Jake Faria; 4/30/18 vs. KC off Jason Hammel; 7/14/18 vs. TOR off Chris Rowley; 5/5/19 at CWS off Juan Minaya; PINCH-HIT (0); EXTRA-INNING (2): 4/25/15 at BAL off Brad Brach (10th); 7/14/18 vs. TOR off Chris Rowley (10th); GAME-ENDING (1): 7/14/18 vs. TOR off Chris Rowley; INSIDE-THE-PARK (0)

Major League Firsts

GAME: 8/20/13 at SF (started at SS); HIT: 8/24/13 at LAD off Brandon League (single, 9th inning); HOME RUN: 9/7/13 at NYY off Jim Miller (2-run, 5th inning); GAME-ENDING RBI: 4/17/15 vs. BAL off Tommy Hunter (single, 9th inning)



Bats: Right • Throws: Right • Height: 5-10 • Weight: 190

Opening Day Age: 29 • MLB Service: 3 years, 82 days

Born: 7/17/1992 in Maracaibo, VZ

Resides: Maracaibo, VZ

Acquired: Signed as a minor league free agent on 3/6/2022

Contract Status: Signed through 2022



Non-Roster Invitee

The Rundown

- Lenters his 11th professional season, his 1st with BOS.
- Has made 92 ML relief appearances, all with ARI from 2015-20...Signed by the Diamondbacks as a non-drafted free agent in 2011 and spent his first 9 seasons in the ARI organization (2012-20).
- List 103-for-115 (89.6%) in save opportunities during his minor league career.
- Missed the entire 2019 season and most of the 2020 season recovering from Tommy John surgery performed on 3/13/19 by Dr. David Altchek in New York.
- In 145 Triple-A relief appearances, owns a 4.34 ERA with 12.21 SO/9.0 IP (153.1 IP, 74 ER, 208 SO).
- Has played 6 seasons in the Venezuelan Winter League with Zulia (2013-16, '20-21)...Also pitched in each of the last 2 Caribbean Series and for Venezuela in the 2017 World Baseball Classic.
- Named the Venezuelan Winter League 2020-21 Comeback Player of the Year and Reliever of the Year... Posted a 0.69 ERA (1 ER/13.0 IP) and converted all 8 save opportunities in 13 appearances for Zulia.

Additional Career Highlights

- Made his ML debut on 8/30/15 vs. OAK (1.0 IP, 1 H, 1 BB, 1 SO) after being recalled from Triple-A Reno on 8/25...Spent the remainder of the season in the majors and posted a 1.46 ERA (2 ER/12.1 IP) in 13 outings.
- Made a career-high 31 appearances for ARI in 2018, posting a 3.19 ERA (11 ER/31.0 IP).
- Named a Midwest League Post-Season All-Star in 2014 with Single-A South Bend.
- Led the Single-A Pioneer League with 11 saves in 2013.
- Ranked by Baseball America as the Diamondbacks' No. 29 prospect in 2016...Also began 2016 rated as having the best control in the club's system.
- Voted by Baseball America as the best reliever in the Midwest League (2014) and Southern League (2015).

THAT'S A RELIEF

Silvino has converted 103 of his 115 (89.6%) save opportunities during his minor league career, in addition to 23 of his 29 (79.3%) between the Venezuelan Winter League and Caribbean Series.

COMEBACK KID

Silvino underwent Tommy John surgery on 3/3/19, then missed most of the 2019 and 2020 minor league seasons. He returned to pitch for Lara in the Venezuelan Winter League during the 2020-21 season and earned the league's Comeback Player of the Year and Reliever of the Year awards.

2021 Highlights

- Attended ML Spring Training with the Giants as a non-roster invitee.
- Began the season at the Alternate Training Site before making 49 relief appearances for Triple-A Sacramento... Led the River Cats in appearances and saves (8-for-10).
- Ranked among Triple-A West leaders in appearances (T-3rd) and saves (T-7th).
- In 28 appearances from 7/10 through the remainder of the season, posted a 2.73 ERA (9 ER/29.2 IP).
- Following the season, made 19 appearances for Zulia in the Venezuelan Winter League and 3 for Lara during the Caribbean Series...Combined to go 2-0 with a 1.67 ERA and 0.81 WHIP (27.0 IP, 15 H, 5 ER, 7 BB, 31 SO).
- Also pitched in 13 postseason games for Caracas (8 G) and Anzoategui (5 G).

Silvino Bracho, Continued

Personal

- Pronounced "sil-VEE-no BRAH-cho."
- Married to his wife, Evenlly...The couple has one daughter, Silvana...Silvino and Evenlly are guardians to his nephew after his sister, Yuneids, was killed in a car accident at the age of 30 in Venezuela.
- In 2011, Evenly skipped her college class to watch Silvino's tryout with the Diamondbacks.
- Was coached in Venezuela by Ricardo Linares, who has also coached current and former big leaguers Sandy León, Jhoulys Chacín, Rougned Odor, Ender Inciarte, and Gerardo Parra.

In the Community

Donated baseball equipment to his hometown of Maracaibo's La Limpia Little League in 2019.

Silvino Bracho's Career Record

IIO BI aciio	s Car	eei n	ecoru													
CLUB	W-L	ERA	G-GS	CG-SHO	SV	IP	Н	R	ER	HR	HB	BB	SO	SO/9	WHIP	AVG
DSL Diamondba	cks 3-0	0.32	22-0	0-0	8	28.0	20	2	1	0	1	5	30	9.64	0.89	.202
Missoula	0-2	1.71	24-0	0-0	11	26.1	23	6	5	2	0	3	38	12.99	0.99	.228
South Bend	3-2	2.08	45-0	0-0	26	43.1	25	10	10	3	2	8	70	14.54	0.76	.167
Visalia	0-0	0.00	6-0	0-0	3	6.0	1	0	0	0	0	1	14	21.00	0.33	.053
Mobile	2-1	1.81	37-0	0-0	16	44.2	34	10	9	3	1	9	59	11.89	0.96	.207
ARIZONA	0-0	1.46	13-0	0-0	1	12.1	9	2	2	2	1	4	17	12.41	1.05	.200
ARIZONA	0-2	7.30	26-0	0-0	0	24.2	31	22	20	7	3	10	17	6.21	1.66	.295
Reno	0-2	4.81	36-0	0-0	15	33.2	34	19	18	2	0	8	43	11.50	1.25	.256
Reno	3-2	4.08	33-0	0-0	8	35.1	25	17	16	8	1	17	48	12.23	1.19	.197
ARIZONA	0-0	5.66	21-0	0-0	0	20.2	18	14	13	5	0	7	25	10.89	1.21	.225
Reno	2-2	4.46	27-0	0-0	8	34.1	39	19	17	3	3	8	52	13.63	1.37	.291
ARIZONA	2-0	3.19	31-0	0-0	0	31.0	25	12	11	2	3	12	34	9.87	1.19	.223
					D	id Not P	itch - Iı	njured								
ARIZONA	0-0	18.00	1-0	0-0	0	1.0	2	2	2	1	0	0	1	9.00	2.00	.400
Sacramento	1-3	4.14	49-0	0-0	8	50.0	59	25	23	10	2	19	65	11.70	1.56	.292
Major League Totals		4.82	92-0	0-0	1	89.2	85	52	48	17	7	33	94	9.43	1.32	.245
League Totals	14-14	2.95	279-0	0-0	103	301.2	260	108	99	31	10	78	419	12.50	1.12	.230
	CLUB DSL Diamondba Missoula South Bend Visalia Mobile ARIZONA ARIZONA Reno ARIZONA Reno ARIZONA RAIZONA RAIZONA ARIZONA ARIZONA ARIZONA ARIZONA ARIZONA ARIZONA ARIZONA LEague Totals	CLUB W-L DSL Diamondbacks 3-0 Missoula 0-2 South Bend 3-2 Visalia 0-0 Mobile 2-1 ARIZONA 0-0 ARIZONA 0-2 Reno 0-2 ARIZONA 0-0 Reno 2-2 ARIZONA 2-0 ARIZONA 0-0 Sacramento 1-3 League Totals 2-2	CLUB W-L ERA DSL Diamondbacks 3-0 0.32 Missoula 0-2 1.71 South Bend 3-2 2.08 Visalia 0-0 0.00 Mobile 2-1 1.81 ARIZONA 0-0 1.46 ARIZONA 0-2 7.30 Reno 0-2 4.81 Reno 3-2 4.08 ARIZONA 0-0 5.66 Reno 2-2 4.46 ARIZONA 2-0 3.19 ARIZONA 0-0 18.00 Sacramento 1-3 4.14 League Totals 2-2 4.82	CLUB W-L ERA G-GS DSL Diamondbacks 3-0 0.32 22-0 Missoula 0-2 1,71 24-0 South Bend 3-2 2.08 45-0 Visalia 0-0 0.00 6-0 Mobile 2-1 1.81 37-0 ARIZONA 0-0 1.46 13-0 ARIZONA 0-2 7.30 26-0 Reno 0-2 4.81 36-0 Reno 3-2 4.08 33-0 ARIZONA 0-0 5.66 21-0 Reno 2-2 4.46 27-0 ARIZONA 2-0 3.19 31-0 ARIZONA 0-0 18.00 1-0 ARIZONA 0-0 18.00 1-0 AGIZONA 0-0 18.00 1-0 AGIZONA 2-2 4.44 29-0 AGIZONA 2-2 4.44 29-0	DSL Diamondbacks 3-0 0.32 22-0 0-0 Missoula 0-2 1.71 24-0 0-0 South Bend 3-2 2.08 45-0 0-0 Visalia 0-0 0.00 6-0 0-0 Mobile 2-1 1.81 37-0 0-0 ARIZONA 0-0 1.46 13-0 0-0 ARIZONA 0-2 4.81 36-0 0-0 Reno 0-2 4.81 36-0 0-0 Reno 0-2 4.08 33-0 0-0 ARIZONA 0-0 5.66 21-0 0-0 ARIZONA 2-0 3.19 31-0 0-0 ARIZONA 2-0 3.19 31-0 0-0 ARIZONA 0-0 18.00 1-0 0-0 ARIZONA 2-0 3.19 31-0 0-0 ARIZONA 2-1 3.19 31-0 0-0 ARIZONA 2-1 3.19 31-0 0-0 ARIZONA 2-1 3.19 31-0 0-0 CARIZONA 2-2 4.82 92-0 0-0 0-0 CARIZONA 2-2 4.82 92-0 0-0 0-0 CARIZONA 2-2 4.82 92-0 0-0 0-0 CARIZONA 3-1 3.14 4.14 49-0 0-0 CARIZONA 2-2 4.82 92-0 0-0 0-0 CARIZONA 3-1 3.42 4.82 92-0 0-0 0-0 CARIZONA 3-1 3.42 4.42 49-0 0-0 0-0 CARIZONA 2-2 4.82 92-0 0-0 0-0 CARIZONA 3-1 3.42 4.42 49-0 0-0 0-0 CARIZONA 3-1 3.42 4.42 4.42 4.42 4.42 4.42 4.42 4.42	CLUB W-L ERA G-GS CG-SHO SV DSL Diamondbacks 3-0 0.32 22-0 0-0 8 Missoula 0-2 1.71 24-0 0-0 11 South Bend 3-2 2.08 45-0 0-0 26 Visalia 0-0 0.00 6-0 0-0 13 Mobile 2-1 1.81 37-0 0-0 16 ARIZONA 0-0 1.46 13-0 0-0 1 ARIZONA 0-2 7.30 26-0 0-0 0 Reno 0-2 4.81 36-0 0-0 1 Reno 0-2 4.81 33-0 0-0 8 ARIZONA 0-0 5.66 21-0 0-0 0 Reno 2-2 4.46 27-0 0-0 8 ARIZONA 2-0 3.19 31-0 0-0 0 ARIZONA 2-0 3.19 31-0	CLUB W-L ERA G-GS CG-SHO SV IP DSL Diamondbacks 3-0 0.32 22-0 0-0 8 28.0 Missoula 0-2 1.71 24-0 0-0 11 26.1 South Bend 3-2 2.08 45-0 0-0 26 43.1 Visalia 0-0 0.00 6-0 0-0 3 6.0 Mobile 2-1 1.81 37-0 0-0 16 44.2 ARIZONA 0-0 1.46 13-0 0-0 1 12.1 ARIZONA 0-2 7.30 26-0 0-0 0 24.2 Reno 0-2 4.81 36-0 0-0 15 33.2 Reno 3-2 4.08 33-0 0-0 8 35.1 ARIZONA 0-0 5.66 21-0 0-0 0 20.2 Reno 2-2 4.46 27-0 0-0 8 34.1	New York Series CF-Sh0 SV IP H	CLUB W-L ERA G-GS CG-SHO SV IP H R DSL Diamondbacks 3-0 0.32 22-0 0-0 8 28.0 20 2 Missoula 0-2 1.71 24-0 0-0 11 26.1 23 6 South Bend 3-2 2.08 45-0 0-0 26 43.1 25 10 Visalia 0-0 0.00 6-0 0-0 3 6.0 1 0 Mobile 2-1 1.81 37-0 0-0 16 44.2 34 10 ARIZONA 0-0 1.46 13-0 0-0 1 12.1 9 2 ARIZONA 0-2 7.30 26-0 0-0 0 2.42 31 22 Reno 0-2 4.81 36-0 0-0 15 33.2 34 19 Reno 3-2 4.08 33-0 0-0 8 35.1	CLUB	CLUB W-L ERA G-GS CG-SHO SV IP H R ER HR DSL Diamondbacks 3-0 0.32 22-0 0-0 8 28.0 20 2 1 0 Missoula 3-2 1.71 24-0 0-0 11 26.1 23 6 5 2 South Bend 3-2 2.08 45-0 0-0 26 43.1 25 10 10 3 Visalia 0-0 0.0 6-0 0-0 3 6.0 1 0 0 0 Mobile 2-1 1.81 37-0 0-0 16 44.2 34 10 9 3 ARIZONA 0-0 1.46 13-0 0-0 1 12.1 9 2 2 2 2 ARIZONA 0-2 7.30 26-0 0-0 0 24-2 31 22 20 7 Reno </td <td>CLUB W-L ERA G-GS CG-SHO SV IP H R ER HR HB DSL Diamondbacks 3-0 0.32 22-0 0-0 8 28.0 20 2 1 0 1 Missoula 0-2 1.71 24-0 0-0 11 26.1 23 6 5 2 0 0 1 26.1 23 6 5 2 0 0 2 43.1 25 10 10 3 2 Visalia 0-0 0.00 6-0 0-0 3 6.0 1 0 0 0 0 0 Mobile 2-1 1.81 37-0 0-0 16 44.2 34 10 9 3 1 ARIZONA 0-0 1.46 13-0 0-0 1 42.2 34 10 9 2 2 2 2 1 4 ARIZONA 0-2 7.30 26-0</td> <td> CLUB</td> <td>CLUB W-L ERA G-GS CG-SHO SV IP H R ER HR HB BB SO DSL Diamondbacks 3-0 0.32 22-0 0-0 8 28.0 20 2 1 0 1 5 30 Missoula 0-2 1.71 24-0 0-0 11 26.1 23 6 5 2 0 2 8 70 Visalia 0-0 0.00 6-0 0-0 3 6.0 1 0 0 0 1 14 Mobile 2-1 1.81 37-0 0-0 16 44.2 34 10 9 3 1 9 59 9 3 1 9 59 9 3 1 9 59 9 3 1 9 59 9 3 1 9 59 9 3 1 9 59 2 2<!--</td--><td>CLUB W-L ERA G-GS CG-SHO SV IP H R ER HR HB BB SO SO/9 DSL Diamondbacks 3-0 0.32 22-0 0-0 8 28.0 20 2 1 0 1 5 30 9.64 Missoula 0-2 1.71 24-0 0-0 11 26.1 23 6 5 2 0 3 38 12.99 South Bend 3-2 2.08 45-0 0-0 26 43.1 25 10 10 3 2 8 70 14.54 Visalia 0-0 0.00 6-0 0-0 3 6.0 1 0 0 0 1 14.54 Visalia 0-0 1.46 13-0 0-0 1 44.2 34 10 9 3 1 9 59 11.89 ARIZONA 0-2 7.30 26-0<!--</td--><td> Description California Ca</td></td></td>	CLUB W-L ERA G-GS CG-SHO SV IP H R ER HR HB DSL Diamondbacks 3-0 0.32 22-0 0-0 8 28.0 20 2 1 0 1 Missoula 0-2 1.71 24-0 0-0 11 26.1 23 6 5 2 0 0 1 26.1 23 6 5 2 0 0 2 43.1 25 10 10 3 2 Visalia 0-0 0.00 6-0 0-0 3 6.0 1 0 0 0 0 0 Mobile 2-1 1.81 37-0 0-0 16 44.2 34 10 9 3 1 ARIZONA 0-0 1.46 13-0 0-0 1 42.2 34 10 9 2 2 2 2 1 4 ARIZONA 0-2 7.30 26-0	CLUB	CLUB W-L ERA G-GS CG-SHO SV IP H R ER HR HB BB SO DSL Diamondbacks 3-0 0.32 22-0 0-0 8 28.0 20 2 1 0 1 5 30 Missoula 0-2 1.71 24-0 0-0 11 26.1 23 6 5 2 0 2 8 70 Visalia 0-0 0.00 6-0 0-0 3 6.0 1 0 0 0 1 14 Mobile 2-1 1.81 37-0 0-0 16 44.2 34 10 9 3 1 9 59 9 3 1 9 59 9 3 1 9 59 9 3 1 9 59 9 3 1 9 59 9 3 1 9 59 2 2 </td <td>CLUB W-L ERA G-GS CG-SHO SV IP H R ER HR HB BB SO SO/9 DSL Diamondbacks 3-0 0.32 22-0 0-0 8 28.0 20 2 1 0 1 5 30 9.64 Missoula 0-2 1.71 24-0 0-0 11 26.1 23 6 5 2 0 3 38 12.99 South Bend 3-2 2.08 45-0 0-0 26 43.1 25 10 10 3 2 8 70 14.54 Visalia 0-0 0.00 6-0 0-0 3 6.0 1 0 0 0 1 14.54 Visalia 0-0 1.46 13-0 0-0 1 44.2 34 10 9 3 1 9 59 11.89 ARIZONA 0-2 7.30 26-0<!--</td--><td> Description California Ca</td></td>	CLUB W-L ERA G-GS CG-SHO SV IP H R ER HR HB BB SO SO/9 DSL Diamondbacks 3-0 0.32 22-0 0-0 8 28.0 20 2 1 0 1 5 30 9.64 Missoula 0-2 1.71 24-0 0-0 11 26.1 23 6 5 2 0 3 38 12.99 South Bend 3-2 2.08 45-0 0-0 26 43.1 25 10 10 3 2 8 70 14.54 Visalia 0-0 0.00 6-0 0-0 3 6.0 1 0 0 0 1 14.54 Visalia 0-0 1.46 13-0 0-0 1 44.2 34 10 9 3 1 9 59 11.89 ARIZONA 0-2 7.30 26-0 </td <td> Description California Ca</td>	Description California Ca

2011: Signed by the Arizona Diamondbacks as a non-drafted free agent, 8/9 (signed by Marlon Urdaneta); 2019: On injured list recovering from Tommy John surgery, 3/11 through remainder of season; 2020: On injured list recovering from Tommy John surgery, 6/29-9/25; Signed by the San Francisco Giants as a minor league free agent, 12/9; 2022: Signed by the Boston Red Sox as a minor league free agent, 3/6

World Baseball Classic Record

YEAR	CLUB	W-L	ERA	G-GS (CG-SHO	SV	IP	Н	R	ER	HR	НВ	BB	SO	SO/9	WHIP	AVG
2017	Venezuela	0-0	0.00	1-0	0-0	0	0.2	1	0	0	0	0	0	1	13.50	1.50	.333

Career Single-Game Highs

INNINGS: 3.0, 4/15/18 at LAD; STRIKEOUTS: 7, 4/15/18 at LAD; HITS: 4, 3x, last 9/15/18 at HOU; RUNS: 4, 2x, last 4/24/17 vs. SD; EARNED RUNS: 4, 9/10/16 vs. SF: WALKS: 2, 4x, last 9/15/18 at HOU: HOME RUNS: 2, 2x, last 8/18/17 at MIN: EJECTIONS (0): SCORELESS INNINGS STREAK: 9.2, 4/15-6/10/18

Major League Firsts

APPEARANCE: 8/30/15 vs. OAK (1.0 IP, entered to start 9th inning); STRIKEOUT: 8/30/15 vs. OAK (Billy Burns, foul bunt); WIN: 5/1/18 vs. LAD (1.0 IP); SAVE: 10/1/15 vs. COL

19 Jackie Bradley Jr.

Bats: Left • Throws: Right • Height: 5-10 • Weight: 198
Opening Day Age: 31 • MLB Service: 7 years, 150 days

Born: 4/19/1990 in Richmond, VA

Resides: Naples, FL

Acquired: From Milwaukee in a 4-player trade on 12/1/2021

Contract Status: Signed through 2022



- Let Enters his 12th professional season, his 11th in the Red Sox organization...Spent 2021 with the Brewers.
- Was selected by BOS in the 2011 June Draft as the compensation pick for losing free agent Adrián Beltré... Made his ML debut as the Opening Day LF in 2013.
- Named a finalist for the Rawlings Gold Glove Award in CF 5 times (2014, '16, '18, '19, '21), winning in 2018.
- Was a member of the Sox' 2013 and 2018 World Series teams (was not on active World Series roster in 2013).
- According to Baseball-Reference, was worth at least 2.0 wins above replacement in each of the 6 seasons from 2015-20, including a career-best 5.8 in 2016.
- Named MVP of the 2018 ALCS.
- Was the starting LF for the AL in the 2016 All-Star Game.
- Recorded a 29-game hitting streak in 2016.
- Last consistently been one of the Red Sox' most active members in the community, notably serving as captain of the Red Sox Scholars program from 2016-20.
- Is a distant relative of NBA legend Michael Jordan.

Additional Awards and Records

- Earned MLB Network's 2019 Play of the Year for robbing Trey Mancini of a HR in the 11th inning on 5/8/19 at Camden Yards...The HR would have ended the game, but the Sox went on to win in 12 innings, 2-1.
- Has been recognized by the Boston Baseball Writers as the Red Sox' Defensive Player of the Year (2017, '18, '19), Comeback Player of the Year (2015), and Minor League Player of the Year (2012)...Also received their Special Achievement Award for his 29-game hit streak in 2016.
- In 2018, was rated the AL's best defensive outfielder in the annual *Baseball America* Best Tools survey, which polls managers, scouts, and executives.
- Named AL Player of the Month for May 2016 and AL Player of the Week for 5/9-15/16.
- Holds the Red Sox record for most XBH in a game (5).
- Last hit the Red Sox' longest HR of the Statcast Era (2015-present), a 478-foot shot on 8/27/19 at COL.

MOST STARTS IN CENTER FIELD, RED SOX HISTORY

	ILLD, KLD JOX IIIJ	IONI
Rk.	Player	Starts
1.	Dom DiMaggio	1,331
2.	Tris Speaker	1,038
3.	Fred Lynn	789
4.	Chick Stahl	775
5.	Reggie Smith	774
6.	Jackie Bradley Jr.	752
	(source: Elias Sports Bur	reau)

PLAYERS WITH AT LEAST 2.0 WINS ABOVE REPLACEMENT IN EACH SEASON FROM 2015-2020

Player	Teams					
Mookie Betts	BOS, LAD					
Jackie Bradley Jr.	BOS					
Freddie Freeman	ATL					
Paul Goldschmidt	ARI, STL					
Manny Machado	BAL, LAD, SD					
George Springer	HOU					
Source: Baseball-Reference						

MAKE NO MISTAKE

Since his last error on 7/28/19 vs. NYY (7th inn., throwing), Jackie has played 1,798.0 consecutive innings and 226 consecutive games without committing an error (458 consecutive errorless chances).

MOST CONSECUTIVE ERRORLESS CHANCES IN THE OUTFIELD, ACTIVE STREAKS ENTERING 2022

Rk.	Player	Started	Chances				
1.	Robbie Grossman	6/13/18	682				
2.	Billy Hamilton	7/15/18	463				
3.	Jackie Bradley Jr.	7/28/19	458				
	(source: Elias Sports Bureau)						

FOR MARTHA AND MATT

Before each at-bat, Jackie writes the initials "MM" in the dirt behind the batter's box, in honor of his best friend, Matt, and his grandmother, Martha, who passed away in 2011 and 2014, respectively. "I make sure they help keep me in check, keep me in line, and keep things in perspective, that life is short."

Jackie Bradley Jr., Continued

LONGEST HITTING STREAKS, **RED SOX HISTORY**

Player (Year)	G	Stats
Dom DiMaggio (1949)	34	51-for-145, 3 HR
Nomar Garciaparra (1997)	30	54-for-141, 9 HR
Tris Speaker (1912)	30	53-for-125, 2 HR
Jackie Bradley Jr. (2016)	29	44-for-106, 8 HR
Johnny Damon (2005)	29	46-for-132, 3 HR

Additional Career Highlights

- Has recorded 10+ OF assists in a season 3 times: 13 as a rookie in 2014, 13 in 2016, and 10 in 2019...His 13 assists in 2016 led major league CF.
- Since the start of 2014, his 55 assists as a CF rank 2nd in the majors behind only Billy Hamilton (57).
- Is 67-for-82 (81.7%) in stolen base attempts (started) his career 20-for-20)...His success rate of 94.4% (17-for-18) in 2018 led MLB (min. 15 SBA).
- Enters 2022 with 11 career games with 3+ RBI from the No. 9 spot in the lineup (BOS is 11-0 in those games)...According to Elias, the only other Red Sox with 10+ such games while batting 9th is Butch Hobson (11).
- In 107 seasons from 1908-2014, a Red Sox No. 9 hitter scored 4+ runs in a game only 3 times...Bradley has done that twice since the start of 2015 (4 runs on 8/10/18 at BAL, and 5 runs on 8/15/15 vs. SEA).
- According to Baseball-Reference, his 2.0 WAR in 2020 ranked 2nd on the Red Sox (Verdugo-2.1).
- According to Statcast, led MLB OF in 2020 with 7 outs above average...Recorded six 4-star outs; no other OF recorded as many as six 4- and 5-star outs combined.
- In 2019, led AL CF in assists (10) and double plays (3).
- Was involved in 8 double plays in 2014, 5 more than any other OF in MLB and the most by a rookie OF since WSH's Del Unser had 10 in 1968.
- Is the only Red Sox player ever to record 6+ RBI in a game multiple times in a single 3-game series...Had 6 RBI on 5/9/16 vs. OAK and another 6 on 5/11/16 vs. OAK.
- According to Elias, is 1 of 3 Red Sox ever to record multiple games with 6+ RBI from either the 8th or 9th spot in a batting order (also Bill Mueller & Brian Daubach).
- lad 7 XBH (5 2B, 2 HR) in a 3-game series vs. SEA from 8/14-16/15, the most by a Red Sox in a single series since Dwight Evans had 7 from 8/12-14/88 vs. DET.
- Recorded a 29-game hitting streak in 2016, tied for the 4th-longest in Red Sox history (see table above)... According to Elias, became the 1st player with a hit streak of 29+ games while batting 6th or lower in each game since NYY's Joe Gordon in 1942 (29 G).

BRADLEY NAMED ALCS MOST VALUABLE PLAYER

In the 2018 ALCS, Jackie became the 1st player in MLB history to have 3 straight multi-RBI games in the postseason from the No. 8 or 9 spots in the batting order:

Gm.	Situation	lnn.	Hit	After
2	Trailed 2-4	3rd	3-RBI double	Led 5-4
3	Led 4-2	8th	Grand slam	Led 8-2
4	Trailed 4-5	6th	2-run HR	Led 6-5

- Lach of Bradley's 3 hits in the ALCS went for extra bases, came with 2 outs, and drove in multiple runs.
- His 9 RBI in the 2018 ALCS were the most in a Postseason series of 5 games or fewer since Robinson Canó in the 2011 ALDS (9), and the most in an ALCS or World Series of 5 games or fewer since Matt Williams in the 1989 NLCS (9).
- In Game 3 of the 2018 World Series at LAD, Bradley tied the score at 1-1 with a 2-out solo HR off Kenley Jansen in the 8th inning.

Minor League Career Highlights

- Named an International League mid-season All-Star in 2015 with Triple-A Pawtucket...Tabbed a 2012 Carolina League mid- and post-season All-Star with High-A Salem.
- Started in LF for the International League in the 2015 Triple-A All-Star Game...Was the leading vote-getter in fan balloting.
- Ranked by Baseball America as the Red Sox' No. 10 prospect after his pro debut in 2011, their No. 2 prospect following the 2012 season, and their No. 3 prospect after the 2013 season.
- Lance of the Entered 2013 and 2014 as the best defensive OF in the BOS system and as having the best outfield arm among Sox farmhands, according to Baseball America...Also ranked as the system's best defensive OF entering 2012.
- Named Red Sox Minor League Defensive Player of the Year in 2012...That year, led Red Sox farmhands with 90 R, 87 BB, and a .430 OBP (min. 250 AB).
- In 2012, at the time of his promotion to Double-A Portland on 6/21, was leading all full-season minor leaguers with a .480 OBP...Following the season, ranked by Baseball America as having the best strike zone discipline in the Red Sox' system.
- In 2012, rated in *Baseball America*'s Best Tools Survey as the Carolina League's most exciting player, best defensive OF, best batting prospect, and best base runner, as well as having the league's best OF arm and best strike zone judgment.

BRADLEY BECOMES YOUNGEST MAJOR LEAGUER EVER WITH 5 XBH IN A GAME

Bradley set a Red Sox franchise record and tied the MLB record (11th time) with 5 XBH on 8/15/15 vs. SEA (5-for-6, 5 R, 3 2B, 2 HR, 7 RBI)...At 25 years and 118 days old, he was the youngest major leaguer ever with 5 XBH in a game (since surpassed)...The only other player 25 or younger with 5 XBH in a game was Larry Twitchell (25 years, 178 days), who accomplished the feat exactly 126 years prior on 8/15/1889 (source: Élias)...Bradley was just the 3rd player in 100 years with at least 5 XBH, 5 R, and 7 RBI in a game, along with Shawn Green for the Dodgers (5/23/02 at MIL) and Joe Adcock for the Braves (7/31/54 at BRO).

Jackie Bradley Jr., Continued

MOST OUTFIELD ASSISTS FROM 2014-21

Rk.	Player	Assists
1.	Starling Marte	75
2.	Jackie Bradley Jr.	60
3.	Billy Hamilton	58

MOST DOUBLE PLAYS AS AN OUTFIELDER, 2014-21

Rk.	Player	DP
1.	Jackie Bradley Jr.	22
T2.	Gregory Polanco	16
T2.	Jason Heyward	16

N.L. DEFENSIVE RUNS SAVED LEADERS, 2021

Rk.	Player	DRS
1.	Adam Duvall	19
2.	Jackie Bradley Jr.	12
3.	Tyler O'Neill	11

N.L. ULTIMATE ZONE RATING LEADERS, 2021

Rk.	Player	UZR
1.	Jackie Bradley Jr.	10.7
2.	Adam Duvall	9.9
3.	Avisaíl García	8.2
	Source: FanGraphs	

2021 Highlights

- Spent the entire season with the Brewers, his first professional season outside the Red Sox organization.
- Played in 134 games, making 79 starts in CF, 11 in LF, and 9 in RF.
- Led NL outfielders and ranked 3rd among major league outfielders in ultimate zone rating (10.7).
- Among outfielders, ranked 2nd in the NL and 7th in MLB in defensive runs saved (12).
- Hit his 100th career HR on 4/30 vs. LAD.
- Recorded his 1st career walk-off RBI on 5/27 vs. SD, a single in the 10th inning.

POSTSEASON: Made his lone Postseason appearance in Game 1 of the NLDS vs. ATL, pinch-running in the 6th inning.

Personal

- Let He and his wife, Erin, have a daughter, Emerson (born June 2016) and a son, Jax (born December 2020).
- Is a distant relative of NBA legend Michael Jordan...Jordan's grandfather and Jackie's greatgreat-grandmother were siblings.
- Led the University of South Carolina to the 2010 National Championship with a .368 AVG...Named Most Outstanding Player at the College World Series.
- Played for Hyannis of the Cape Cod League in 2009 and for USA Baseball's Collegiate National Team in 2010.
- Graduated from Prince George (VA) High School.

NEW KID IN TOWN

- Lackie broke spring training with the big league club in 2013, becoming just the 2nd Sox farmhand since 1981 to make an Opening Day roster without Triple-A experience (Hillenbrand, 2001).
- Bradley made his ML debut with a start in LF on Opening Day 2013 (4/1 at NYY)...At 22 years old, he was the youngest Sox OF to start on Opening Day since a 21-year-old Dwight Evans in 1973 (RF) and the club's youngest Opening Day LF since Carl Yastrzemski in 1962 (22 years old).
- Bradley was the 1st Red Sox player to make his ML debut with an Opening Day start since Shea Hillenbrand in 2001.

In the Community

- Las consistently been one of the Red Sox' most active members in the community.
- Earned the Red Sox' 2019 Tim Wakefield Community Relations Award, given annually to a Red Sox player who has given the most to the community.
- Served as captain of the Red Sox Scholars program each season from 2016-20...Took part in a Red Sox Scholars shopping spree at Target each August, and participated in countless meet-and-greets with Red Sox Scholars students.
- Named the BoSox Club's 2017 Man of the Year...The award recognizes not only success on the field, but also cooperation and efforts in community endeavors.
- Has taken part in meet-and-greet events for several programs and organizations, including the Jimmy Fund, Sunshine Kids, Boys & Girls Clubs, and various families.
- Has visited with patients at several local hospitals.
- Las been a regular participant in the Fort Myers "Day of Service" during spring training, including in 2019 when he visited students at Treeline Elementary School.
- Las spoken to children at Red Sox Kids Camps and at The BASE program at Fenway Park and in Roxbury, MA.
- Let us a regular attendee at Red Sox Foundation events and in the Red Sox Destinations program, interacting with fans as part of a VIP experience.
- On 4/12/19, visited students at Charlestown High School as part of One Boston Day.
- On 1/31/18, spoke to middle school students at Thayer Academy in Braintree, MA, as part of a tribute to Jackie Robinson's life on what would have been his 99th birthday.
- On 10/1/18, visited Boston Green Academy in Brighton, MA, and surprised a 7th-grade student with ALDS tickets, in partnership with MLB.
- Interacted with fans at Red Sox Winter Weekend in January 2016, '17, '18, and '20, signing autographs, posing for pictures, and taking part in panel discussions.
- Attended a Jimmy Fund Rally Against Cancer event at Fisher School in Walpole, MA, in 2017.
- In April 2016, spent time with 2 children—Liam and Tyler—as part of the Kids Wish Network.
- In 2014, visited with patients at Walter Reed Medical Center and attended the Jackie Robinson RBI clinic in NY.
- Spent time with Jimmy Fund and Boston Children's Hospital patients during the 2013 Red Sox Rookie Development Program.

Jackie Bradley Jr., Continued

SLG OPS .190

.600 .933 1.006

.526 .437 .810

Jack	Jackie Bradley Jr.'s Career Record																	
YEAR	CLUB	AVG	G	AB	R	Н	2B	3B	HR	RBI	SH	SF	HB	BB	SO	SB	CS	OBP
2011	Lowell	.190	6	21	5	4	0	0	0	0	0	0	0	4	5	0	2	.320
	Greenville	.333	4	15	2	5	1	0	1	3	0	0	0	0	3	0	0	.333
2012	Salem	.359	67	234	53	84	26	2	3	34	0	8	10	52	40	16	6	.480
	Portland	.271	61	229	37	62	16	2	6	29	0	3	4	35	49	8	3	.373
2013	BOSTON	.189	37	95	18	18	5	0	3	10	0	0	2	10	31	2	0	.280
	Pawtucket	.275	80	320	57	88	26	3	10	35	2	1	10	41	75	7	7	.374
2014	BOSTON	.198	127	384	45	76	19	2	1	30	- 1	2	5	31	121	8	0	.265
	Pawtucket	212	14	66	6	14	1	0	1	5	0	0	0	3	18	0	1	246

.337 .617 .469 .843 .266 .531 .273 Pawtucket .305 .382 .472 .854 BOSTON .335 **BOSTON** .267 n .349 .835 BOSTON .245 .323 .402 .725 Pawtucket .200 n n n n .429 .800 1.229 **BOSTON** .234 .314 .403 .717 **BOSTON** .225 .317 .421 .738 **BOSTON** .283 n n .364 .450 .814 .236 MILWAUKEE **Major League Totals** .230 1007 .311 .394 .705 .294 **Minor League Totals** .853 Red Sox Totals .239 873 2899 .321 .412 .732

2011: Signed by the Boston Red Sox as a supplemental-round selection (40th overall) in the June Draft (signed by Quincy Boyd); 2017: On disabled list with a right knee sprain, 4/9-20; On disabled list with a sprained left thumb, 8/23-9/1; 2021: Signed by the Milwaukee Brewers as a free agent, 3/8; Acquired by the Boston Red Sox with INF David Hamilton and INF Alex Binelas in exchange for OF Hunter Renfroe, 12/1

Post	season Rec	ord																		
		AVG	G	AB	R	Н	2B	3B	HR	RBI	SH	SF	НВ	BB	SO	SB	CS	OBP	SLG	OPS
		.185	22	65	7	12	2	0	4	15	0	0	2	9	22	1	2	.303	.400	.703
Divis	sion Series	Reco	rd																	
YEAR	CLUB	AVG	G	AB	R	Н	2B	3B	HR	RBI	SH	SF	HB	BB	SO	SB	CS	OBP	SLG	OPS
2016	BOS vs. CLE	.100	3	10	0	1	0	0	0	0	0	0	1	0	7	0	0	.182	.100	.282
2017	BOS vs. HOU	.200	4	15	1	3	0	0	1	5	0	0	0	0	6	0	0	.200	.400	.600
2018	BOS vs. NYY	.167	4	12	2	2	1	0	0	0	0	0	0	3	3	1	0	.333	.250	.583
2021	MIL vs. ATL	.000	1	0	0	0	0	0	0	0	0	0	0	0	0	0	0	.000	.000	.000
Divisio	on Series Totals	.162	12	37	3	6	1	0	1	5	0	0	1	3	16	1	0	.244	.270	.514
Leag	jue Champi	onsh	ip S	eries	Re	cord	ı													
YEAR	CLUB	AVG	G	AB	R	Н	2B	3B	HR	RBI	SH	SF	HB	BB	SO	SB	cs	OBP	SLG	OPS
2018	BOS vs. HOU	.200	5	15	3	3	1	0	2	9	0	0	1	4	3	0	1	.400	.667	1.067
Wor	ld Series Re	cord	I																	
YEAR	CLUB	AVG	G	AB	R	Н	2B	3B	HR	RBI	SH	SF	НВ	BB	SO	SB	CS	OBP	SLG	OPS
2018	BOS vs. LAD	.231	5	13	1	3	0	0	1	1	0	0	0	2	3	0	1	.333	.462	.795
AII-S	tar Game I	Reco	rd																	
YEAR	CLUB	AVG	G	AB	R	Н	2B	3B	HR	RBI	SH	SF	НВ	BB	SO	SB	CS	OBP	SLG	OPS
2016	AL at SD	1.000	1	2	0	2	0	0	0	0	0	0	0	0	0	0	0	1.000	1.000	2.000
Care	er Fielding	Rec	ord																	
POS	PCT. G	GS	PO	Α		E	TC	DP												

Career Single-Game Highs

917 2151

HITS: 5, 8/15/15 vs. SEA; DOUBLES: 3, 8/15/15 vs. SEA; HOME RUNS: 2, 4x, last 7/20/19 at BAL; RBI: 7, 8/15/15 vs. SEA; RUNS SCORED: 5, 8/15/15 vs. SEA; WALKS: 3, 6x, last 9/26/20 at ATL; STRIKEOUTS: 4, 5x, last 4/14/21 vs. CHC; STOLEN BASES: 2, 9/12/20 at TB; HITTING STREAK: 29, 4/24-5/25/16; EJECTIONS: None

Home Run Notes

OF

MULTI-HOME RUN GAMES (4); 2-HOME RUN GAMES (4): 8/15/15 vs. SEA; 5/11/16 vs. OAK; 8/11/18 at BAL; 7/20/19 at BAL; LEADOFF (0); GRAND SLAMS (1): 5/9/16 vs. OAK off John Axford; PINCH-HIT (0); EXTRA-INNING (2): 8/7/18 at TOR off Ken Giles (10th); 8/13/19 at CLE off Nick Wittgren (10th); GAME-ENDING (0); INSIDE-THE-PARK (0)

Major League Firsts

GAME: 4/1/13 at NYY (started in LF); HIT: 4/3/13 at NYY off Cody Eppley (single, 3rd inning); HOME RUN: 6/4/13 vs. TEX off Justin Grimm (2-run, 2nd inning); GAME-ENDING RBI: 5/27/21 vs. SD (single, 10th inning)

70 RYAN BRASIER RHP

Bats: Right • Throws: Right • Height: 6-0 • Weight: 222

Opening Day Age: 34 • MLB Service: 4 years, 109 days

Born: 8/26/1987 in Wichita Falls, TX

Resides: Wichita Falls, TX

Acquired: Signed as a minor league free agent on 3/2/2018

Contract Status: Signed through 2022



A = · · · · · · · · · ·

- Enters his 15th professional season, his 5th with BOS.
- Signed by the Angels as a 6th-round selection in the 2007 June Draft and spent his first 8 years in the LAA organization (2007-14)...Also pitched in the A's system (2015-16) and for Hiroshima in NPB (2017).
- Has made 2 Opening Day rosters (2019-20 with BOS).
- Made his ML debut in 2013 with the Angels.
- Had Tommy John surgery on 6/10/14 and went nearly 5 years between ML pitching appearances, from 9/27/13 with LAA to 7/9/18 with BOS.
- In 2018, won a World Series and earned the Red Sox' Lou Gorman Award, given to a minor league player who has demonstrated dedication and perseverance in overcoming obstacles while working his way to the ML team.
- Among the 16 pitchers to record at least 100.0 IP for the Red Sox from 2018-21, his .290 opponent OBP ranked 2nd behind only Chris Sale (.272).

Additional Career Highlights

- Helped the Hiroshima Carp win the Japan Central League pennant in 2017, making 26 relief appearances.
- Among pitchers who faced at least 120 batters in 2018, ranked 2nd in WHIP (0.77), 4th in ERA (1.60), 5th in opponent OPS (.482), and 9th in opponent AVG (.171).
- ♣ Helped the Sox win the 2018 World Series...From the date he was first selected to the ML roster (7/8/18) through the end of the 2018 Postseason, appeared in 43 of the club's 86 games and had a 1.49 ERA (7 ER/42.1 IP).
- Appeared in 9 of the Red Sox' 14 Postseason games in 2018, allowing only 1 run (1.04 ERA) while holding opponents to a .219 AVG (7-for-32)...Gave up 0 runs in 3 ALDS games vs. NYY and in 4 ALCS games vs. HOU.
- Made his 1st career Opening Day roster in 2019 at 31 years old...That season, set career highs in innings (55.2), appearances (62), and strikeouts (61).
- Recorded all 3 saves for the Sox in their 3-game series sweep from 4/19-21/19 at TB, to become the 1st BOS pitcher with 3 saves in a 3-game sweep since Jonathan Papelbon in 2006 (7/17-19 vs. KC).
- Led Red Sox pitchers in appearances (25) in 2020... Also led the Red Sox with 10 holds, tied for 3rd-most in MLB...Had a career-high 10.80 SO/9.0 IP (25.0 IP, 30 SO).
- Struck out at least 1 batter in each of his final 21 outings of 2020 (including 1 start), the longest streak for any pitcher in 2020 and longest streak of his career.

MOST POSTSEASON APPEARANCES IN THE A.L. SINCE THE START OF 2018

Rk.	Pitcher	G
1.	Ryan Pressly (HOU)	31
2.	Ryan Brasier (BOS)	16
3.	Zack Britton (NYY)	15

RYAN BRASIER'S MLB CAREER BREAKDOWN

Stat	Start- 4/30/19	5/1/19- 9/9/19	9/10/19- End 2021
Games	55	40	46
lnn.	56.1	35.0	44.0
ERA	1.60	7.20	2.66
WHIP	0.85	1.57	1.30
Opp. AVG	.185	.275	.234
HR/9.0 IP	0.80	1.80	0.82

RYAN'S RESILIENCY

- Land Tommy John surgery on 6/10/14 and went nearly 5 years between ML pitching appearances, from 9/27/13 to 7/9/18.
- According to FanGraphs, Ryan's return from Tommy John surgery after 49 months was the 5th-longest in baseball history.
- Pitched for Hiroshima (NPB) in 2017.
- Signed by the Red Sox as a minor league free agent on 3/2/18 but worked his way to the ML club, playing a pivotal role in helping BOS win the 2018 World Series.
- In 2021, missed the start of spring training due to a broken hand suffered in the off-season.
- Began the 2021 season on the injured list due to a calf strain, then was struck in the head by a line drive in a simulated game.
- Missed the Red Sox' first 134 games of 2021 and did not begin a rehab assignment until August...Returned to the majors and helped the Sox reach the Postseason by allowing 0 runs in his final 8 games.

PAYING HIS DUES

After pitching in Japan in 2017, Ryan was signed by the Red Sox as a minor league free agent on 3/2/18. He took on the role of closer for the Red Sox in spring training and for Triple-A Pawtucket in the regular season. After allowing 0 ER in 22.0 consecutive innings for the PawSox, he was promoted to the big league club on 7/8 and remained with BOS for the remainder of the season, helping the Red Sox win the 2018 World Series.

Minor League Career Highlights

- Threw a 9.0-inning no-hitter for Double-A Arkansas on 4/29/10 vs. Tulsa (2 BB, 3 SO)...Named Texas League Pitcher of the Week on 5/3.
- 🥾 Named a mid-season All-Star in 2008 (Midwest League), 2011 (Texas League), and 2018 (International League).
- Pitched for Hermosillo in the Mexican Pacific Winter League following the 2012 season, and for Mesa in the Arizona Fall League after the 2010 season.
- Larned mid-season All-Star selections 3 times: 2008 with Single-A Cedar Rapids (Midwest League), 2011 with Double-A Arkansas (Texas League), and 2018 with Triple-A Pawtucket (International League).
- Named a Milb.com Organization All-Star in 2018.
- Won Texas League Pitcher of the Week honors with Double-A Arkansas in 2010 (4/26-5/2).
- Ranked by Baseball America as one of the Angels' top. prospects in 2012 (No. 29), '13 (No. 25), and '14 (No. 11).

2021 Highlights

- Completed his 4th season in the Red Sox organization.
- Missed the Red Sox' first 134 games on the injured list, due to a left calf strain and a head injury.
- Did not pitch in any Grapefruit League games during spring training while he was rehabbing from an off-season hand injury.
- Opened the season on the 10-Day IL (retro to 3/29) with a left calf strain suffered during spring training.
- Transferred to the 60-Day IL on 5/3.
- While recovering from his calf injury, suffered a concussion from a line drive in June during a simulated game at the team's complex in Fort Myers, FL.
- Began a rehab assignment on 8/10, making 5 relief appearances with Triple-A Worcester (8/10-19) and 3 with Double-A Portland (8/24-29).
- Reinstated from the IL on 9/1 and made his season debut on 9/3 vs. CLE, marking his 1st appearance in a ML game in nearly a year (last: 9/25/20).
- Pitched in 5 ML games before being optioned to Worcester on 9/18.
- Recalled by BOS on 9/21 and spent the remainder of the season in the majors, allowing 0 runs in 7.2 IP.
- Pitched on 4 consecutive days for the 1st time in his career from 9/29-10/2, helping the Sox earn home-field advantage in the AL Wild Card Game.

CONSECUTIVE RELIEF APPEARANCES WITH A STRIKEOUT (RED SOX)

	•	•
Rk.	Pitcher	Games
1.	Lee Smith (1988)	30
2.	Koji Uehara (2013-14)	29
3.	Dick Radatz (1963)	27
4.	Mark Clear (1981)	25
T5.	Matt Barnes (2018)	20
T5.	Ryan Brasier (2020)	20

BRASIER'S FINAL 8 RELIEF APPEARANCES IN 2021

Game	Stats
9/21 vs. NYM	1.0 IP, 0 R, 0 H, 0 BB, 1 SO
9/22 vs. NYM	0.2 IP, 0 R, 0 H, 0 BB, 0 SO
9/25 vs. NYY	1.0 IP, 0 R, 0 H, 0 BB, 1 SO
9/26 vs. NYY	1.2 IP, 0 R, 1 H, 0 BB, 0 SO
9/29 at BAL	1.0 IP, 0 R, 0 H, 1 BB, 2 SO
9/30 at BAL	0.1 IP, 0 R, 0 H, 0 BB, 0 SO
10/1 at WSH	1.0 IP, 0 R, 0 H, 0 BB, 2 SO
10/2 at WSH	1.0 IP, 0 R, 2 H, 1 BB, 2 SO
Totals: 0.00 ERA,	7.2 IP, 0 R, 3 H, 2 BB, 8 SO

In the Sox' 4-2 win at WSH on 10/1, entered the game with runners at 1st and 2nd and 0 outs...Stranded both runners (1.0 IP, 2 SO).

POSTSEASON: Made 7 Postseason appearances, 5 of which were scoreless...Earned 4 holds, including 1 in each of the Sox' first 3 wins of the Postseason.

- Blew a save in Game 4 of the ALDS vs. TB, after he had allowed 0 runs in his previous 11 outings, including the regular season.
- Recorded the final out of the Sox' 9-5 win at HOU in Game 2 of the ALCS.

Personal

- Full name is Ryan David Brasier.
- 🦶 He and his wife, Shaina, have 2 children, Kolten and Avery.
- Attended Weatherford Community College (TX) during the 2006-07 academic year.
- Graduated from Wichita Falls (TX) Rider High School.

In the Community

- Attended Red Sox Winter Weekend in January 2019 and 2020, signing autographs, posing for pictures with fans, and taking part in other events and clinics.
- Interacted with fans as part of Picnic in the Park in August 2018, an event that benefits the Red Sox Foundation...Also attended a luncheon to benefit the BoSox Club.
- Visited patients at Walter Reed Medical Center in Washington, DC, in May 2019.

Ryan Brasier, Continued

YEAR	CLUB	W-L	ERA	G-GS	CG-SHO	SV	IP	Н	R	ER	HR	НВ	BB	SO	SO/9	WHIP	AVG
2007	Orem	1-2	2.08	26-0	0-0	9	30.1	22	9	7	2	5	7	26	7.71	0.96	.212
2008	Cedar Rapids	1-3	1.59	23-0	0-0	9	28.1	22	8	5	0	1	14	24	7.62	1.27	.210
	AZL Angels	1-0	3.86	4-0	0-0	1	4.2	3	2	2	0	0	1	2	3.86	0.86	.188
	Rancho Cucamon	ga 0-0	2.70	3-0	0-0	1	3.1	3	1	1	0	0	2	0	0.00	1.50	.300
2009	Arkansas	2-1	5.56	8-0	0-0	2	11.1	13	8	7	1	0	7	6	4.76	1.76	.283
	Rancho Cucamon	ga 5-4	5.23	27-14	0-0	0	98.0	103	63	57	17	1	32	93	8.54	1.38	.270
2010	Arkansas	7-12	5.07	28-23	1-1	0	142.0	127	89	80	28	4	68	94	5.96	1.37	.242
2011	Arkansas	0-1	0.71	25-0	0-0	16	25.1	18	3	2	1	0	14	26	9.24	1.26	.198
	Salt Lake	2-1	5.00	25-0	0-0	3	27.0	26	16	15	2	0	9	26	8.67	1.30	.257
2012	Salt Lake	7-3	4.37	55-0	0-0	13	59.2	66	30	29	1	1	24	54	8.15	1.51	.286
2013	LOS ANGELES-AL	. 0-0	2.00	7-0	0-0	0	9.0	7	2	2	1	0	4	7	7.00	1.22	.233
	Salt Lake	5-2	4.13	38-0	0-0	10	56.2	69	31	26	6	0	16	57	9.05	1.50	.295
2014							0	id Not	Play								
2015	AZL Athletics	1-1	3.60	4-1	0-0	0	5.0	5	2	2	0	0	1	4	7.20	1.20	.250
	Nashville	0-0	0.00	2-0	0-0	0	2.0	0	0	0	0	0	0	3	13.50	0.00	.000
2016	Nashville	5-3	3.56	46-0	0-0	1	60.2	50	25	24	6	1	19	70	10.38	1.14	.226
2017	Hiroshima (Japar	1) 2-1	3.00	26-0	0-0	1	30.0	32	13	10	3	0	8	19	5.70	1.33	.258
2018	Pawtucket	2-5	1.34	34-0	0-0	13	40.1	29	10	6	1	1	8	40	8.93	0.92	.215
	BOSTON	2-0	1.60	34-0	0-0	0	33.2	19	6	6	2	0	7	29	7.75	0.77	.171
2019	BOSTON	2-4	4.85	62-0	0-0	7	55.2	51	33	30	9	3	21	61	9.86	1.29	.238
	Pawtucket	2-0	0.96	10-0	0-0	0	9.1	6	1	1	1	2	1	13	12.54	0.75	.182
2020	BOSTON	1-0	3.96	25-1	0-0	0	25.0	24	12	11	2	0	11	30	10.80	1.40	.245
2021	Worcester	1-0	19.29	5-0	0-0	0	4.2	9	10	10	1	0	3	3	5.79	2.57	.409
	Portland	0-0	0.00	3-0	0-0	0	3.0	1	0	0	0	0	0	2	6.00	0.33	.100
	BOSTON	1-1	1.50	13-0	0-0	0	12.0	12	5	2	2	0	4	9	6.75	1.33	.267
Major	League Totals	6-5	3.39	141-1	0-0	7	135.1	113	58	51	16	3	47	136	9.04	1.18	.227
		42-38	4.03	366-38	1-1	78	611.2	572	308	274	67	16	226	543	7.99	1.30	.250
Red So	x Totals	6-5	3.49	134-1	0-0	7	126.1	106	56	49	15	3	43	129	9.19	1.18	.226
Japan '	Totals	2-1	3.00	26-0	0-0	1	30.0	32	13	10	3	0	8	19	5.70	1.33	.258

2007: Signed by the Los Angeles Angels as a 6th-round selection in the June Draft (signed by Arnold Brathwaite); 2014: On disabled list with a strained right forearm, 3/21 through remainder of season; 2015: Signed by the Oakland Athletics as a minor league free agent, 7/7; 2016: Signed by the Hiroshima Toyo Carp of the Nippon Professional Baseball League, 12/18; 2018: Signed by the Boston Red Sox as a minor league free agent, 3/2; 2021: On injured list with a left calf strain, 3/29-8/31

	on R	

		W-L	ERA	G-GS	CG-SHO	SV	IP	Н	R	ER	HR	HB	BB	SO	SO/9	WHIP	AVG
		0-0	3.55	16-0	0-0	0	12.2	15	5	5	0	1	5	12	8.53	1.58	.294
Wild	Card Reco	rd															
YEAR	CLUB	W-L	ERA	G-GS	CG-SHO	SV	IP	Н	R	ER	HR	HB	BB	SO	SO/9	WHIP	AVG
2021	BOS vs. NYY	0-0	0.00	1-0	0-0	0	0.2	1	0	0	0	0	0	0	0.00	1.50	.500
Divis	ion Series	Reco	rd														
YEAR	CLUB	W-L	ERA	G-GS	CG-SHO	SV	IP	Н	R	ER	HR	HB	BB	SO	SO/9	WHIP	AVG
2018	BOS vs. NYY	0-0	0.00	3-0	0-0	0	2.1	1	0	0	0	0	2	4	15.43	1.29	.111
2021	BOS vs. TB	0-0	9.00	3-0	0-0	0	2.0	3	2	2	0	0	0	4	18.00	1.50	.333
Divisio	n Series Totals	0-0	4.15	6-0	0-0	0	4.1	4	2	2	0	0	2	8	16.62	1.38	.222
Leag	ue Champi	onsh	ip Se	ries R	Record	ı											
YEAR	CLUB	W-L	ERA	G-GS	CG-SHO	SV	IP	Н	R	ER	HR	HB	BB	SO	SO/9	WHIP	AVG
2018	BOS vs. HOU	0-0	0.00	4-0	0-0	0	4.2	3	0	0	0	1	2	2	3.86	1.07	.188
2021	BOS vs. HOU	0-0	13.50	3-0	0-0	0	1.1	4	2	2	0	0	0	1	6.75	3.00	.500
LCS To	tals	0-0	3.00	7-0	0-0	0	6.0	7	2	2	0	1	2	3	4.50	1.50	.292
Worl	d Series Re	cord															
YEAR	CLUB	W-L	ERA	G-GS	CG-SHO	SV	IP	Н	R	ER	HR	HB	BB	SO	SO/9	WHIP	AVG
2018	BOS vs. LAD	0-0	5.40	2-0	0-0	0	1.2	3	1	1	0	0	1	1	5.40	2.40	.429

Career Single-Game Highs

INNINGS: 2.0, 4x, last 7/13/18 vs. TOR; STRIKEOUTS: 3, 4x, last 9/13/20 at TB; HITS: 5, 8/31/19 at LAA; RUNS: 6, 8/31/19 at LAA; WALKS: 2, 7x, last 8/16/20 at NYY; HOME RUNS: 2, 5/28/19 vs. CLE; SCORELESS INNINGS STREAK: 9.0, 8/5-25/18

Major League Firsts

APPEARANCE: 5/2/13 vs. BAL (1.0 IP, entered to start 9th inning); STRIKEOUT: 5/2/13 vs. BAL (Ryan Flaherty, swinging); WIN: 8/30/18 at CWS (1.0 IP); SAVE: 4/3/19 at OAK (1.0 IP)

TRISTON CASAS

Bats: Left • Throws: Right • Height: 6-5 • Weight: 250

Opening Day Age: 22 • MLB Service: None

Born: 1/15/2000 in Miami, FL Resides: Pembroke Pines, FL

Acquired: Selected in the 1st round of the 2018 June Draft

Contract Status: Signed through 2022



Non-Roster Invitee

Career Highlights

- Enters his 5th professional season, his 2nd in ML Spring Training camp.
- Has made 176 starts at 1B and 9 at 3B.
- Ranked as a top-100 prospect in baseball by Baseball America (No. 19) and MLB.com (No. 16).
- Ranked by Baseball America as a top-5 Red Sox prospect entering 2019 (No. 5), 2020 (No. 1), 2021 (No. 1), and 2022 (No. 2)...Has been rated by BA as the Red Sox' best defensive infielder (2020), best hitter for average (2021), and as having the best strike-zone discipline (2020-21).
- In 2019, named Red Sox Minor League Offensive Player of the Year...Also tabbed Minor League Player of the Year by the Boston Baseball Writers.
- Named a 2019 South Atlantic League mid-season and year-end All-Star in his 1st full season... Became the 1st Red Sox minor leaguer with 20+ HR in a season—all before turning 20 years old—since Xander Bogaerts in 2012.
- Underwent successful ulnar collateral ligament repair surgery on his right thumb on 6/28/18.
- Was added to the Red Sox' 60-man Club Player Pool on 8/20/20 and spent the remainder of the season at the Alternate Training Site.

2021 Highlights

- Spent most of the season with Double-A Portland (77 G) and played 9 games for Triple-A Worcester, his first experience at each level...Started 80 games at 1B and 6 at DH.
- Also played for Team USA in the WBSC Americas Olympic Baseball Qualifier and 2020 Tokyo Olympic Games, earning a spot on the All-Olympic Team after helping USA win a Silver Medal (see box on right).
- Led Double-A Northeast in OBP (.395) and ranked among leaders in AVG (8th, .284), OPS (7th, .879), and BB (8th, 49)...Ranked among Red Sox minor leaguers in RBI (9th, 59), OBP (7th), OPS (5th), BB (3rd), and runs (10th, 63).
- Named Double-A Northeast Player of the Week for 8/30-9/5 and to the MLB Pipeline Prospect Team of the Week for 5/10-16 and 8/30-9/5.
- Posted the Sea Dogs' 2 longest on-base streaks of 2021...Reached safely in 27 consecutive games from 5/9-6/24 (.400 OBP, 30 H, 17 BB) and in 16 consecutive games from 8/27-9/19 (.507 OBP, 19 H, 18 BB).
- Homered twice in 3 games, all with Portland (5/12 at Hartford, 9/3 at New Hampshire, 9/4 at New Hampshire).

BASEBALL AMERICA **TOP 100 PROSPECTS, RED SOX**

Rank	Player	Pos.
15.	Marcelo Mayer	SS
19.	Triston Casas	1B
31.	Nick Yorke	2B
91.	Jarren Duran	OF

BASEBALL AMERICA **TOP FIRST BASE PROSPECTS**

Rank	Player	Org.
5.	Spencer Torkelson	DET
19.	Triston Casas	BOS
43.	Nick Pratto	KC

HIGH PRAISE

Triston won a Silver Medal with Team USA at the 2020 Tokyo Olympic Games. He was named to the All-Olympic Team at first base after leading the field in HR (3) and RBI (8) during his 6 games played. Team USA manager Mike Scioscia told Baseball America the following about Casas in August 2021:

"Triston Casas at first base was the biggest bat on our team and has the most upside, I think, of any player we had. He's going to get his opportunity in the big leagues for sure. He's advanced beyond his age as far as a hitter. He understands what pitchers are trying to do to him. He's made some adjustments to his swing just from the qualifiers to now that were tremendous. And I think his ability to hit right and left-handed pitching is a skill set that you don't see in a lot of young hitters. Especially left-handed hitters. I think he's a student of the game. He's got tremendous power to all fields and he's going to play in the big leagues for a long time."

Triston Casas, Continued

2021 Timeline

- Began the season with Portland and hit .328 with a .952 OPS in 17 games before joining Team USA for the WBSC Americas Olympic Baseball Qualifier.
- Went 4-for-6 with 2 HR, a double, and a career-high 6 RBI on 5/12 at Hartford.
- Placed on the inactive list on 5/24 and joined Team USA in Florida...Helped the team qualify for the Tokyo Olympics, starting each game at 1B and going 6-for-15 (.400) with 2 2B, 2 BB, and 3 RBI.
- Reinstated on 6/7 and played in 30 games with Portland from 6/8-7/15...Homered in back-to-back games at Reading on 7/13 and 7/14...Placed on the inactive list on 7/16 to join Team USA in Tokyo.
- Played in all 6 games for Team USA and was named to the All-Olympic Team after leading all players in HR (3) and RBI (8)...Went 5-for-23 (.217) with 3 BB.
- Helped USA earn a Silver Medal with a 4-2 record.
- Reinstated from the inactive list on 8/10...In 30 games after returning from Team USA, spanning 8/11 through the end of the season, hit .304 with a 1.032 OPS (31-for-102, 23 R, 7 2B, 7 HR, 22 RBI, 26 BB, 22 SO).
- Homered in 3 consecutive games from 9/3-4, totaling 5 HR and 11 RBI in 13 plate appearances.
- Promoted to Worcester on 9/22 and spent the rest of the season with the WooSox...In 9 games, hit .242 with an .866 OPS (8-for-33, 6 R, 3 2B, 1 3B, 1 HR, 7 RBI, 8 BB, 8 SO).
- Hit a 2-run HR in his 2nd plate appearance during his Triple-A debut on 9/22 vs. Rochester (3rd inning).
- Following the season, was named an Arizona Fall League Rising Star with Scottsdale...In 21 games, hit .372 (29-for-78) with a .982 OPS, 6 2B, 1 HR, and 11 RBI.
- In a poll of scouts conducted by *The Athletic*, ranked as the No. 2 prospect in the Arizona Fall League.

Personal

- Full name is Triston Casas (pronounced KOSS-iss).
- Graduated from American Heritage High School (Plantation, FL)...Played 29 games as a senior in 2018, batting .385 (30-for-78) with a .545 OBP, .884 SLG, 7 HR. and 35 RBI.

TRISTON'S MINOR LEAGUE AWARDS & HONORS

2019

- No. 5 Red Sox prospect (Baseball America)
- Mid-Season All-Star (South Atlantic)
- Post-Season All-Star (South Atlantic)
- Milb.com Organization All-Star
- Minor League Offensive Player of the Year (BOS)
- Minor League Player of the Year (Boston BBWAA)

2020

- No. 1 Red Sox prospect (Baseball America)
- No. 70 prospect in baseball (Baseball America)

2021

- No. 1 Red Sox prospect (Baseball America)
- No. 47 prospect in baseball (Baseball America)
- All-Olympic Team
- Arizona Fall League Rising Star
- Player of the Week, 8/30-9/5 (Double-A NE)
- MLB Pipeline Prospect Team of the Week, 5/10-16 & 8/30-9/5

2022

- No. 2 Red Sox prospect (Baseball America)
- No. 19 prospect in baseball (Baseball America)
- No. 16 prospect in baseball (MLB.com)
- Ranked by *Baseball America* as the No. 25 prospect in the 2018 MLB Draft.
- ♦ Was a 3-time gold medalist with USA Baseball prior to his pro career...Honored as the 2017 Richard W. "Dick" Case Award recipient by USA Baseball in 2017, presented annually to the program's top player.
- Led the U-18 national team to its 4th consecutive world championship title in 2017, earning tournament MVP honors with 3 HR and 13 RBI, both leading the tournament field.

Triston Casas's Career Record

YEAR	CLUB	AVG	G	AB	R	Н	2B	3B	HR	RBI	SH	SF	HB	BB	SO	SB	cs	OBP	SLG	OPS
2018	GCL Red Sox	.000	2	4	0	0	0	0	0	0	0	0	0	1	2	0	0	.200	.000	.200
2019	Greenville	.254	118	422	64	107	25	5	19	78	0	6	7	58	116	3	2	.349	.472	.820
	Salem	.429	2	7	2	3	1	0	1	3	0	0	0	0	2	0	0	.429	1.000	1.429
2020									D	id Not	Play									
2021	Portland	.284	77	275	57	78	12	2	13	52	0	2	3	49	63	6	3	.395	.484	.879
	Worcester	.242	9	33	6	8	3	1	1	7	0	1	0	8	8	1	0	.381	.485	.866
Minor	League Totals	.242	208	741	129	196	41	8	34	140	0	9	10	116	191	10	5	.368	.479	.847

2018: Signed by the Boston Red Sox as a 1st-round selection (26th overall) in the June Draft (signed by Willie Romay)



Bats: Right • Throws: Right • Height: 6-1 • Weight: 200

Opening Day Age: 32 • MLB Service: 1 year, 32 days

Born: 8/20/1989 in Simi Valley, CA

Resides: Las Vegas, NV

Acquired: Signed as a minor league free agent on 1/7/2022

Contract Status: Signed through 2022



Non-Roster Invitee

Career Highlights

- Lance in the season with the Red Sox organization.
- Originally signed by TOR as a 29th-round selection in the 2011 June Draft.
- Has made 57 ML appearances (8 starts) for TOR (2017) and LAA (2018-19)...Has posted a 3.87 ERA (34 ER/79.0 IP) and 1.24 WHIP in 49 career relief outings.
- Underwent shoulder surgery in August 2020 and missed the entire 2021 season...Returned to make 7 relief appearances for Licey in the Dominican Winter League in 2021 (2.08 ERA, 8.2 IP, 6 H, 2 R, 6 BB, 8 SO).
- Made his MLB debut on 8/9/17 vs. NYY, recording his first strikeout against Aaron Judge.
- Tossed 3.0 scoreless innings in his Angels debut on 7/1/18 at BAL...Was the first reliever with 3.0+ scoreless innings in an Angels debut since David Pauley in 2012.
- Set career highs in 2019 in appearances (38), innings pitched (51.2), and strikeouts (50)...Stranded 13 of 17 inherited runners (76%).
- Pitched 2.0 perfect innings on 7/12/19 vs. SEA as an opener, combining with Félix Peña (7.0 IP) for the 11th no-hitter (2nd combined) in Angels history.

Minor League Highlights

- Ranked by Baseball America as the Blue Jays' No. 31 prospect in 2015.
- Led Minor League Baseball with 181 SO in 2014 between High-A Dunedin and Double-A New Hampshire.
- In 2014, selected as a Florida State League Mid- and Post-Season All-Star.
- Named the 2012 TOPPS Northwest League Player of the Year and a TOPPS Northwest League Short-Season/ Rookie All-Star...Was 6-0 with a 0.81 ERA (6 ER/66.1 IP) in 12 appearances (11 starts) for Short-A Vancouver.

OPENING ACT

On 7/12/19 vs. SEA, the Angels' first game out of the All-Star break, Taylor served as an opener and threw 2.0 perfect innings before Félix Peña held the Mariners hitless the rest of the way in a 13-0 win. It was the 11th no-hitter in Angels history, their 2nd combined no-hitter.

In The Community

Received the Blue Jays Community Service Award in 2014...Participated in the organization's annual Bookin' it to the Ballpark reading program and summer Kickball Tour...Also led teammates in a Toys for Tots shopping spree in support of a non-profit organization.

Personal

- Full name is Taylor James Cole.
- Married to Madilyn.
- Was selected by LAD in the 26th round of the 2007 June Draft and by ARI in the 31st round of the 2008 June Draft but did not sign.
- Played baseball at Brigham Young University (2011) and the College of Southern Nevada (2007-08).
- Location Did not play baseball for 2 years from 2009-10 while on a mission for The Church of Jesus Christ of Latter-day Saints to Toronto, Ontario.
- Attended Bishop Gorman High School (NV), where he played baseball and basketball.
- Named 2007 Nevada State Gatorade Player of the Year and a USA Today All-American.

Taylor Cole, Continued

Taylor Cole's Career Record

																	
YEAR	CLUB	W-L	ERA	G-GS	CG-SHO	SV	IP	н	R	ER	HR	HB	BB	SO	SO/9	WHIP	AVG
2011	Vancouver	1-3	5.88	11-8	0-0	0	33.2	35	23	22	3	4	17	25	6.68	1.54	.276
2012	Vancouver	6-0	0.81	12-11	0-0	0	66.1	36	6	6	0	6	17	57	7.73	0.80	.161
2013	Lancaster	7-11	4.02	26-26	0-0	0	132.0	141	75	59	5	12	59	101	6.89	1.52	.273
	Dunedin	0-1	1.80	1-1	0-0	0	5.0	6	2	1	0	0	2	2	3.60	1.60	.300
2014	Dunedin	8-9	3.07	24-23	0-0	0	132.0	114	55	45	4	6	39	171	11.66	1.16	.232
	New Hampshire	0-2	7.30	2-2	0-0	0	12.1	12	11	10	1	1	7	10	7.30	1.54	.250
2015	New Hampshire	7-10	4.06	28-28	1-1	0	164.0	174	80	74	18	7	55	128	7.02	1.40	.281
2016	Dunedin .	1-0	4.70	3-3	0-0	0	15.1	20	8	8	0	0	3	8	4.70	1.50	.323
	New Hampshire	3-4	3.79	12-11	0-0	0	61.2	70	32	26	6	0	17	54	7.88	1.41	.294
2017	GCL Blue Jays	0-0	0.00	3-3	0-0	0	4.0	2	0	0	0	0	1	6	13.50	0.75	.133
	Dunedin	0-0	0.00	2-1	0-0	0	3.0	4	0	0	0	0	0	3	9.00	1.33	.308
	Buffalo	0-0	0.00	4-0	0-0	0	5.2	0	0	0	0	0	1	7	11.12	0.18	.000
	TORONTO	0-0	36.00	1-0	0-0	0	1.0	6	4	4	0	1	1	1	9.00	7.00	.750
2018	Salt Lake	3-0	5.37	34-0	0-0	6	55.1	55	34	33	6	1	27	65	10.57	1.48	.261
	LOS ANGELES-AL	4-2	2.75	18-2	0-0	0	36.0	20	11	11	3	3	12	39	9.75	0.89	.169
2019	Inland Empire	0-1	10.13	2-1	0-0	0	2.2	5	3	3	0	0	2	2	6.75	2.63	.417
	Salt Lake	3-0	5.23	16-0	0-0	3	20.2	29	12	12	5	0	6	24	9.58	1.69	.333
	LOS ANGELES-AL	. 3-4	5.92	38-6	0-0	0	51.2	58	35	34	2	2	24	50	8.71	1.59	.286
2020							0	id Not	Play								
2021							0	id Not	Play								
Major	League Totals	7-6	4.97	57-8	0-0	0	88.2	84	50	49	5	6	37	90	9.14	1.36	.255
Minor	League Totals	39-41	3.77	180-118	1-1	9	713.2	703	341	299	48	37	253	663	8.36	1.34	.260

2007: Selected by the Los Angeles Dodgers in the 26th round of the June Draft (did not sign); 2008: Selected by the Arizona Diamondbacks in the 31st round of the June Draft (did not sign); 2011: Signed by the Toronto Blue Jays as a 29th-round selection in the June Draft (signed by Blake Crosby); 2017: On disabled list with a right fifth toe fracture, 8/10-9/29; 2018: Signed by the Los Angeles Angels as a minor league free agent, 3/5; 2019: On injured list with a right shoulder strain, 3/25-4/8; 2022: Signed by the Boston Red Sox as a minor league free agent, 1/7

Career Single-Game Highs

INNINGS: 4.0, 9/10/18 vs. TEX; STRIKEOUTS: 5, 9/28/18 vs. OAK; HITS: 6, 2x, last 8/25/19 at HOU; RUNS: 7, 8/25/19 at HOU; WALKS: 3, 8/16/18 at TEX; HOME RUNS: 2, 8/16/18 at TEX; EJECTIONS (0); SCORELESS INNINGS STREAK: 12.0, 7/12-28/19

Major League Firsts

APPÉARANCE: 8/9/17 vs. NYY (1.0 IP, entered with 1 out in the 8th inning); STRIKEOUT: 8/9/17 vs. NYY (Aaron Judge, swinging); WIN: 9/3/18 at TEX (1.1 IP); SAVE: N/A

FRANCHY CORDERO

Bats: Left • Throws: Right • Height: 6-3 • Weight: 232 Opening Day Age: 27 • MLB Service: 3 years, 122 days

Born: 9/2/1994 in Azua, DR

Resides: Azua, DR

Acquired: From Kansas City in a 3-team trade that also involved the New York Mets on 2/10/2021

Contract Status: Signed through 2022



Non-Roster Invitee

The Rundown

- Enters his 11th professional season, his 2nd with BOS.
- Has made 3 consecutive Opening Day rosters, each with a different organization (2019-SD, 2020-KC, 2021-BOS).
- Originally signed by the Padres as an international free agent on 11/1/11.
- Has played in 143 ML games with SD (2017-19), KC (2020), and BOS (2021)... Has made 51 starts in LF, 38 in CF, 10 in RF, and 8 at 1B.
- Hit the longest HR by a Padres player in the Statcast era (489 feet)...His homers have averaged a distance of 432 feet with an exit velocity of 109.7 mph.
- Has hit 60 triples in his professional career...His 21 triples in 2017 between Triple-A El Paso and the Padres led all of professional baseball.
- Has stolen 125 bases in his professional career...Stole 10+ bases in each of his 6 minor league seasons from 2012-17, including 22 in 2015 and 23 in 2016.

Additional Career Highlights

- Played for Escogido in the Dominican Winter League in 5 consecutive off-seasons (2017-21)...Earned the league's MVP and Rookie of the Year honors in 2017 after hitting .323 (60-for-186) with 17 XBH in 50 games.
- Hit his first ML HR on 6/12/17 vs. CIN, then hit 2 more the following day vs. CIN.
- Hit a 489-foot HR on 4/20/18 at ARI, the 2nd-longest HR in the majors that season...His 459-foot HR on 4/28 vs. NYM was the hardest hit ball by a Padres player in 2018 (116.9 mph).
- Lin 2018, underwent season-ending surgery in July to remove a bone spur in his right elbow.
- Named a 2017 Baseball America Triple-A All-Star.
- Tabbed a 2013 post-season All-Star (Arizona League) and 2014 mid-season All-Star (Northwest League).
- Named Texas League Player of the Week for 8/1-7/16.
- Grounded into only 1 double play with Triple-A El Paso in 2017 (390 AB), becoming just the 3rd qualifying batter in Pacific Coast League history with only 1 GIDP in a season.
- Hit 18 triples for El Paso in 2017, setting a club singleseason record...Tied for the minor league lead in triples (also Jorge Mateo).

AVG. HOME RUN DISTANCE, 2017-2021 (MIN. 10 HR)

Rk.	Player	Ft.
1.	Franchy Cordero	432
2.	Kennys Vargas	423

AVG. HOME RUN EXIT VELOCITY. 2017-2021 (MIN. 10 HR)

Rk.	Player	MPH
1.	Franchy Cordero	109.7
2.	Giancarlo Stanton	109.4
	Source: Statcast	

LONGEST RED SOX HOME RUNS, 2021

Rk.	Player	Game	Ft.
1.	Franchy Cordero	5/23 at PHI	474
2.	Christian Arroyo	6/16 at ATL	467
3.	Rafael Devers	8/14 vs. BAL	457

2021 Highlights

- Made his 3rd consecutive Opening Day roster and made his Red Sox debut on 4/3 vs. BAL.
- Hit .189 (24-for-127) with 1 HR and 9 RBI in 48 games over 3 stints with the Red Sox.
- Recorded a career-best 7-game hitting streak from 4/5-14 (8-for-18, 2 2B, 3 RBI).
- Hit his only Red Sox HR on 5/23 at PHI, a 474-foot solo shot in a 6-2 loss...Was the longest Red Sox HR in 2021, 12th-longest in the majors, and longest at Citizens Bank Park in the StatCast era (since 2015).
- Played 1st base in 11 games (8 starts) for the Red Sox... Had never played the position at any level prior to 2021.
- Recorded a career-high 3 outfield assists.
- Spent most of the season with Triple-A Worcester, slashing .300/.398/.533/.931 over 78 games (86-for-287, 24 2B, 2 3B, 13 HR, 56 RBI, 42 BB, 5 HBP, 12 SB).
- Led Worcester in doubles (24), XBH (39), runs scored (53), and RBI (56)...Ranked 2nd in hits (86).

Personal

His cousin, Sócrates Brito, has played in 99 ML games for the Diamondbacks (2015-16, '18) and Blue Jays (2019).

Franchy Cordero, Continued

Franchy Cordero's Career Record

YEAR	CLUB	AVG	G	AB	R	Н	2B	3B	HR	RBI	SH	SF	HB	BB	SO	SB	cs	OBP	SLG	OPS
2012	DSL Padres	.270	61	230	39	62	9	6	1	38	- 1	1	1	37	73	14	4	.372	.374	.746
2013	AZL Padres	.333	35	141	23	47	4	6	3	17	2	2	2	10	33	11	0	.381	.511	.891
2014	Eugene	.279	61	240	40	67	8	4	9	35	1	0	4	14	75	13	5	.329	.458	.788
	Fort Wayne	.188	22	85	5	16	2	1	0	9	1	2	2	4	36	3	3	.237	.235	.472
2015	Fort Wayne	.243	126	481	59	117	13	1	5	34	5	3	4	31	121	22	11	.293	.306	.598
2016	Lake Elsinore	.286	74	297	47	85	16	8	5	35	0	1	5	19	83	11	8	.339	.444	.783
	San Antonio	.306	59	245	31	75	8	8	6	19	0	0	2	17	67	12	6	.356	.478	.834
	El Paso	.077	4	13	1	1	0	0	0	0	0	0	0	3	4	0	0	.250	.077	.327
2017	El Paso	.326	93	390	68	127	21	18	17	64	2	0	4	23	118	15	4	.369	.603	.972
	SAN DIEGO	.228	30	92	15	21	3	3	3	9	1	0	0	6	44	1	1	.276	.424	.699
2018	El Paso	.259	7	27	3	7	1	0	1	1	0	0	0	4	10	3	0	.355	.407	.762
	SAN DIEGO	.237	40	139	19	33	5	1	7	19	1	0	0	14	55	5	2	.307	.439	.746
2019	SAN DIEGO	.333	9	15	2	5	1	0	0	1	0	1	0	4	7	1	0	.450	.400	.850
	El Paso	.217	11	46	7	10	2	1	3	8	0	0	1	4	19	0	0	.294	.500	.794
	AZL Padres 1	.200	2	5	1	1	0	0	0	1	0	0	0	1	2	0	0	.333	.200	.533
	Lake Elsinore	.125	2	8	0	1	0	1	0	2	0	0	0	0	4	0	0	.125	.375	.500
2020	KANSAS CITY	.211	16	38	7	8	3	0	2	7	0	0	0	4	4	1	0	.286	.447	.733
2021	BOSTON	.189	48	127	12	24	6	0	1	9	1	0	0	8	51	1	1	.237	.260	.497
	Worcester	.300	78	287	53	86	24	2	13	56	0	0	5	42	94	12	1	.398	.533	.931
Major	League Totals	.221	143	411	55	91	18	4	13	45	3	1	0	36	161	9	4	.283	.380	.663
Minor	League Totals	.281	635	2495	377	702	108	56	63	319	12	9	30	209	739	116	42	.343	.445	.788
Red So	ox Totals	.189	48	127	12	24	6	0	1	9	1	0	0	8	51	1	1	.237	.260	.497

2011: Signed by the San Diego Padres as an international free agent, 11/1; 2018: On injured list with a left abductor strain, 3/26-4/10; On injured list with a right forearm strain, 5/28 through end of season; 2019: On injured list with a right elbow sprain, 4/7 through end of season; 2020: Acquired by the Kansas City Royals with RHP Ronald Bolaños in exchange for LHP Tim Hill; On injured list with a right wrist sprain, 8/9-9/22; 2021: Acquired with 2 players to be named later by the Boston Red Sox in exchange for OF Andrew Benintendi and cash considerations, in addition to the Red Sox acquiring RHP Josh Winckowski and a player to be named later from the New York Mets, 2/10; On COVID-19 Related Injured List, 2/22-3/29

Career Fielding Record

POS	PCT.	G	GS	PO	Α	Е	TC	DP
OF	.952	117	99	171	7	9	187	2
1B	1.000	11	8	47	2	0	49	3

Career Single-Game Highs

HITS: 3, 5x, last 5/6/21 vs. DET; DOUBLES: 2, 5/15/21 vs. LAA; HOME RUNS: 2, 2x, last 9/23/20 vs. STL; RBI: 5, 9/23/20 vs. STL; RUNS SCORED: 3, 2x, last 5/6/21 vs. DET; WALKS: 2, 8x, last 7/24/21 vs. NYY; STRIKEOUTS: 4, 4x, last 4/24/18 at COL; STOLEN BASES: 1, 9x, last 4/19/21 vs. CWS; HITTING STREAK: 7, 4/5-14/21; EJECTIONS: None

Home Run Notes

MULTI-HOME RUN GAMES (2); 2-HOME RUN GAMES (2): 6/13/17 vs. CIN; 9/23/20 vs. STL; LEADOFF (0); GRAND SLAMS (0); PINCH-HIT (0); EXTRA-INNING (0); GAME-ENDING (0); INSIDE-THE-PARK (0)

Major League Firsts

GAME: 5/27/17 at WSH (entered in 7th inning as pinch-hitter); HIT: 5/28/17 at WSH off Joe Ross (single, 3rd inning); HOME RUN: 6/12/17 vs. CIN off Bronson Arroyo (2-run, 2nd inning); GAME-ENDING RBI: N/A

KOLE COTTAM **CATCHER**

Bats: Right • Throws: Right • Height: 6-3 • Weight: 226

Opening Day Age: 24 • MLB Service: None

Born: 5/30/1997 in Memphis, TN

Resides: Knoxville, TN

Acquired: Selected in the 4th round of the 2018 June Draft

Contract Status: Signed through 2022



Non-Roster Invitee

Career Highlights

- Enters his 5th professional season, all with Boston.
- Attending ML Spring Training camp as a non-roster invitee for the 2nd consecutive season.
- Rated by Baseball America as the Red Sox' best defensive catcher entering 2019 and 2021.
- Selected as an Arizona Fall League Rising Star in 2021.
- Named an Milb.com Organization All-Star in 2019.
- ♦ Has made 151 starts at catcher and 7 at 1B...Has thrown out 30 of 165 (18.2%) runners attempting to steal.
- Against RHP, has batted .268 with an .820 OPS (139for-518, 44 2B, 3 3B, 15 HR).

2021 Highlights

- Split the season between High-A Greenville (46 G) and Double-A Portland (25 G), his Double-A debut.
- Hit .278 (65-for-234) with an .871 OPS, 18 2B, 2 3B, 10 HR, and 33 RBI in 71 games.
- Hit .315 (12-for-38) with a .948 OPS vs. LHP and .270 (53-for-196) with an .863 OPS vs. RHP.
- Made 51 starts at catcher and 2 at 1B...Also made 16 starts at DH.
- In his final 39 games of 2021 (beginning 7/2), hit .310 (39-for-126) with a .919 OPS, 11 2B, 2 3B, 5 HR, and 16 RBI between High-A and Double-A.
- Hit a walk-off RBI double in the 10th inning of Greenville's 3-2 win over Greensboro on 7/23.
- Played 15 games for Scottsdale in the Arizona Fall League...Named a Rising Star after batting .275 (14-for-51) with an .866 OPS, 3 2B, 3 HR, and 10 RBI.
- Hit a walk-off 2-run HR in the 9th inning on 11/9 vs. Surprise, giving Scottsdale a 2-1 win.

Personal

- Full name is Kole Warren Cottam.
- As a junior for the University of Kentucky in 2018, led the team with a .352 AVG and 19 HR.
- Earned SEC First-Year Academic Honor Roll in 2016,
- as well as SEC Academic Honor Roll in 2017 and 2018.
- Played for Yarmouth-Dennis of the Cape Cod League in 2017.
- Graduated from Knoxville Catholic High School.

BATTLE OF THE BOURBON TRAIL

With the 2020 minor league season canceled due to the COVID-19 pandemic, Kole played in the Battle of the Bourbon Trail in his home state of Kentucky. The league was formed for 2020 by the Lexington Legends of the South Atlantic League and the independent league Florence Y'alls due to the cancellations of their schedules. Kole, appearing for the Lexington Leyendas, played with and against former major leaguers Brandon Phillips, Ben Revere, Robbie Ross Jr., and Iván De Jesús.

In a May 2021 interview, Kole told MassLive.com's Christopher Smith: "It was some of the most fun baseball I've ever played. ... It was in Lexington where I went to college. So we had a lot of friends, even families get to come watch. A couple of my best friends from college were on the same team as me. We had a lot of former big leaguers. We had a lot of minor league guys. And it was just an incredible experience in a time when we couldn't play (professional) baseball."

Vala Cattam's Caroor Basard

NOIC	Cottains	carc	C: IV	CCOI																
YEAR	CLUB	AVG	G	AB	R	Н	2B	3B	HR	RBI	SH	SF	HB	BB	SO	SB	CS	OBP	SLG	OPS
2018	Lowell	.242	31	120	9	29	8	1	3	24	0	2	2	5	27	2	1	.279	.400	.679
	Greenville	.000	1	3	0	0	0	0	0	0	0	0	1	0	1	0	0	.250	.000	.250
2019	Greenville	.255	76	263	42	67	21	1	6	34	0	1	8	44	78	0	0	.377	.411	.787
	Salem	.256	11	39	5	10	4	0	2	10	0	2	0	1	11	0	1	.262	.513	.775
2020									[id Not	Play									
2021	Greenville	.276	46	156	22	43	13	1	6	24	1	3	5	25	64	0	0	.386	.487	.873
	Portland	.282	25	78	11	22	5	1	4	9	0	1	4	3	33	0	0	.337	.526	.863
Minor	l eanue Totals	259	313	659	89	171	51	4	21	101	1	9	20	78	214	2	2	351	445	796

2018: Signed by the Boston Red Sox as a 4th-round selection in the June Draft (signed by John Pyle)

50 KUTTER CRAWFORD

Bats: Right • Throws: Right • Height: 6-1 • Weight: 195

Opening Day Age: 26 • MLB Service: 2 days

Born: 4/1/1996 in Stuart, FL **Resides:** Okeechobee, FL

Acquired: Selected in the 16th round of the 2017 June Draft

Contract Status: Signed through 2022



- Lenters his 6th professional season, all in the Red Sox organization...Made his ML debut in 2021.
- List attending his 1st ML Spring Training Camp...Was added to the 40-man roster on 11/19/21.
- A Ranked by *Baseball America* as the Red Sox' No. 15 prospect entering 2022.
- Underwent Tommy John surgery after the 2019 season.
- 67 of his 68 professional outings have been starts.
- Was named a mid-season All-Star in 2018 with Single-A Greenville (South Atlantic League) and 2019 with High-A Salem (Carolina League).
- In 2018, led Red Sox minor leaguers in strikeouts (157) and ranked 3rd in ERA (3.26).
- Has recorded 10+ strikeouts in a game twice during his career: 5/8/19 with High-A Salem vs. Wilmington (11) and 7/10/21 with Double-A Portland vs. Hartford (10).

2021 Highlights

- Made his ML debut (1 start), but spent most of the season with Double-A Portland and Triple-A Worcester.
- Earned the Red Sox' Lou Gorman Award, given annually to a Red Sox minor league player who has demonstrated dedication and perseverance in overcoming obstacles while working his way to the major league team.
- Ranked among Red Sox minor leaguers in strikeouts (4th, 131) and innings pitched (9th, 94.2).
- Began the season with Portland (10 GS) before being promoted to Worcester on 7/27 (10 G, 9 GS)...Between the 2 teams, was 6-6 with a 4.28 ERA, 1.08 WHIP, and .232 opponent AVG (94.2 IP, 45 ER, 82 H, 131 SO, 20 BB).
- Least 6.0 innings in 12 of his starts and at least 6.0 innings in 5.
- Recorded a season-high 10 SO with 0 BB on 7/10 vs. Hartford (6.0 IP, 3 H, 2 ER).
- Added to the ML roster on 9/5 and started that day vs. CLE (L, 2.0 IP, 5 R, 5 H, 1 HR, 2 BB, 2 SO)...Returned to Worcester the following day.
- Pitched for Estrellas of the Dominican Winter League following the season...Was 1-0 with a 0.42 ERA, 1.08 WHIP, and .195 opponent AVG in 5 starts (21.1 IP, 15 H, 1 ER, 8 BB, 23 SO).

CRAWFORD WINS LOU GORMAN AWARD FOR PERSEVERANCE

After undergoing Tommy John surgery in 2019, Kutter worked his way back to the mound and made his MLB debut in 2021. He earned the Red Sox' Lou Gorman Award, given annually to a Red Sox minor league player who has demonstrated dedication and perseverance in overcoming obstacles while working his way to the major league team.

MINOR LEAGUE PITCHERS WITH 125+ STRIKEOUTS AND 20 OR FEWER WALKS IN 2021

Pitcher	Org.	SO	ВВ
Brandon Walter	BOS	132	20
Kutter Crawford	BOS	131	20
Peyton Battenfield	TB/CLE	131	19
Cooper Criswell	LAA	128	20

BASEBALL AMERICA TOP RED SOX PITCHING PROSPECTS

Overall	Pitcher	Throws
5.	Brayan Bello	RHP
8.	Bryan Mata	RHP
9.	Josh Winckowski	RHP
10.	Jay Groome	LHP
11.	Brandon Walter	LHP
12.	Chris Murphy	LHP
13.	Wilkelman Gonzalez	RHP
15.	Kutter Crawford	RHP

Personal

- Full name is Kutter Martin Crawford.
- Played baseball at Indian River State College (2015-16) and Florida Gulf Coast University (2017).
- Selected to the All-Atlantic Sun Conference First Team in 2017...Ranked 8th in the NCAA with a 1.71 ERA, the 2nd-lowest in FGCU single-season history.
- His 99 SO in 2017 were the most by any FGCU pitcher since Chris Sale (104 in 2009, 146 in 2010).
- Held opponents to a team-best .194 AVG in 2017, the 3rd-best mark in FGCU single-season history.
- Graduated from Okeechobee (FL) High School.
- His older brother, Jonathon, was selected by DET in the 1st round of the 2013 June Draft (No. 20 overall).

FLORIDA GULF COAST UNIVERSITY **ALUMNI IN THE MAJORS**

Player	Pos.	Seasons
Casey Coleman	RHP	2010-14
Chris Sale	LHP	2010-21
Jacob Barnes	RHP	2016-21
Richard Bleier	LHP	2016-21
Jake Noll	INF	2019-21
Devin Smeltzer	LHP	2019-21
Kutter Crawford	RHP	2021

Kutter Crawford's Career Record

YEAR	CLUB	W-L	ERA	G-GS	CG-SHO	SV	IP	Н	R	ER	HR	HB	BB	SO	SO/9	WHIP	AVG
2017	Lowell	0-0	0.00	1-1	0-0	0	1.0	1	0	0	0	0	1	2	18.00	2.00	.250
2018	Greenville	5-4	2.96	21-21	0-0	0	112.1	104	45	37	6	7	34	120	9.61	1.23	.243
	Salem	2-3	4.31	6-6	0-0	0	31.1	28	15	15	0	2	14	37	10.63	1.34	.239
2019	Salem	4-5	3.39	14-14	1-0	0	69.0	68	29	26	5	5	30	77	10.04	1.42	.262
	Portland	1-3	4.19	5-5	0-0	0	19.1	19	10	9	2	0	15	23	10.71	1.76	.271
2020								oid Not	t Play								
2021	Portland	3-2	3.30	10-10	1-0	0	46.1	33	17	17	7	0	5	64	12.43	0.82	.200
	Worcester	3-4	5.21	10-9	0-0	0	48.1	49	29	28	5	3	15	67	12.48	1.32	.259
	BOSTON	0-1	22.50	1-1	0-0	0	2.0	5	5	5	1	0	2	2	9.00	3.50	.556
Major	League Totals	0-1	22.50	1-1	0-0	0	2.0	5	5	5	1	0	2	2	9.00	3.50	.556
Minor	League Totals	18-21	3.63	67-66	2-0	0	327.2	302	145	132	25	17	114	390	10.71	1.27	.245
						- 7		-	_	-	•	•	_	•	_	5.55	_ 5.00 5.50

2017: Signed as a 16th-round selection in the June Draft (signed by Willie Romay)

Career Single-Game Highs

INNINGS: 2.0, 9/5/21 vs. CLE; STRIKEOUTS: 2, 9/5/21 vs. CLE; HITS: 5, 9/5/21 vs. CLE; RUNS: 5, 9/5/21 vs. CLE; WALKS: 2, 9/5/21 vs. CLE; HOME RUNS: 1, 9/5/21 vs. CLE; SCORELESS INNINGS STREAK: N/A

Major League Firsts

APPEARANCE: 9/5/21 vs. CLE (2.0 IP, start); STRIKEOUT: 9/5/21 vs. CLE (Bradley Zimmer, swinging); WIN: N/A; SAVE: N/A

29 BOBBY DALBEC 1B/3B

Bats: Right • Throws: Right • Height: 6-4 • Weight: 222

Opening Day Age: 26 • MLB Service: 1 year, 81 days Born: 6/29/1995 in Seattle, WA

Resides: Scottsdale, AZ

Acquired: Selected in the 4th round of the 2016 June Draft

Contract Status: Signed through 2022



Career Highlights

- Enters his 7th professional season...Made his ML debut in 2020 and was the Sox' primary 1st baseman in 2021.
- In 156 career major league games, has hit 33 HR with 94 RBI, a .511 SLG, and an .819 OPS...51.2% of his hits have gone for extra bases (62 of 121).
- Reached 30 career HR in fewer plate appearances than any player in Red Sox history (503).
- Holds the Red Sox record for most HR in a player's first 10 ML games (6)...The only other player to homer in as many as 6 of their first 10 games is SEA's Kyle Lewis (2019).
- Homered in 5 consecutive games in September 2020, setting a Red Sox rookie record, tying the ML rookie record (10th time), and matching the Sox club record (6th time).
- Played no position other than 3B in his first 2 pro seasons (2016-17), but played primarily 1B from 2020-21...Also was a standout pitcher at the University of Arizona.
- Made his ML debut wearing number 42 on 8/30/20 vs. WSH...Started at 1B and went 2-for-4 with a 2-run HR down the RF line...Became the 9th Red Sox player to homer in a ML debut. the 1st since Daniel Nava in 2010.
- Homered in both games of a doubleheader on 9/8/20 at PHI...Prior to Dalbec, the last Sox rookie to homer in both games of a doubleheader was Reggie Smith (8/20/67 vs. CAL), and the last Sox rookie to do so on the road was Ted Williams (9/10/39 at PHI) (source: Elias).
- Played for Team USA in the 2019 Premier12 Tournament in Mexico and Japan...Named to the All-Tournament team as the 1B after hitting 2 HR, including a grand slam in the opening game against Netherlands.

Minor League Career Highlights

- Ranked by Baseball America as one of baseball's top 100 prospects entering 2020 (No. 75) and 2021 (No. 90)... Also ranked as one of the Sox' top 3 prospects entering 2019 (No. 1), 2020 (No. 2), and 2021 (No. 3).
- Began 2021 ranked by Baseball America as the best power hitter in the Red Sox' system, as well as having the best infield arm among Sox prospects.
- Led Red Sox minor leaguers in HR in both 2018 (32) and 2019 (27)...In those 2 years, ranked 8th among minor leaguers in HR (59) and 4th in XBH (118).
- Named a 2019 Eastern League mid- and post-season All-Star, a 2018 Carolina League post-season All-Star, and a 2018 Arizona Fall League Rising Star...Tabbed a Baseball America All-Star in 2018 (High A) and 2016 (Short-Season).

RED SOX WITH 30+ HR AND 90+ RBI THROUGH 150 CAREER GAMES

Player	HR	RBI
Walt Dropo	34	145
Ted Williams	31	144
Bobby Dalbec	31	92

FEWEST PLATE APPEARANCES TO REACH 30 CAREER HOME RUNS, RED SOX HISTORY

Rk.	Player	PA
1.	Bobby Dalbec (2020-21)	503
2.	Tony Conigliaro (1964-65)	532
	Source: Elias Sports Bureau	

FEWEST GAMES TO REACH 30 CAREER HOME RUNS, RED SOX HISTORY

Rk.	Player	G
1.	Walt Dropo (1949-50)	121
2.	Tony Conigliaro (1964-65)	131
3.	Bobby Dalbec (2020-21)	143
4.	Ted Williams (1939)	144

- Lis the only player to earn both Red Sox Minor League Offensive Player of the Year and Defensive Player of the Year awards in the same season (2018).
- Named 2018 Carolina League MVP, the only player in Salem's Red Sox era (2009-present) to earn the honor...Led the league with 26 HR, 85 RBI, 55 XBH, and a .945 OPS... His XBH and OPS figures are Red Sox-era club records.
- Has earned 5 Player of the Week honors, including 2 in the New York-Penn League in 2016 (8/15-21 & 8/22-28), 2 in the Carolina League in 2018 (7/2-8 & 7/9-15), and 1 in the Eastern League in 2019 (5/6-12).
- Hit 3 HR on 5/11/19 at Trenton, the only 3-HR game in Portland team history as a Red Sox affiliate (since 2003).
- In 2018, named Red Sox Minor League Defensive Player of the Month for May and Hitter of the Month for July.
- Won the 2017 South Atlantic League championship with Single-A Greenville...In Game 1 of the Championship Series, gave the Drive a lead with an 8th-inning single and then again with a game-winning RBI double in the 13th.

Bobby Dalbec, Continued

MOST HOME RUNS IN FIRST 10 MLB GAMES

Rk.	Player	HR
T1.	Trevor Story (COL)	7
T1.	Aristides Aquino (CIN)	7
T3.	Bobby Dalbec (BOS)	6
T3.	Kyle Lewis (SEA)	6
T3.	Dino Restelli (PIT)	6

% OF BATTED BALLS THAT **WERE BARRELLED IN 2021**

Rk.	Player	%
1.	Shohei Ohtani (LAA)	22.3
2.	Fernando Tatis Jr. (SD)	21.3
3.	Bobby Dalbec (BOS)	20.2
Source: Statcast (min. 250 batted balls)		

BRONX BOMB

Bobby's HR on 6/5/21 at NYY was measured at 115.6 MPH with a 453-foot projected distance. It is the hardest-hit HR by a Red Sox player at Yankee Stadium in the Statcast era (2015-present).

HARDEST-HIT HOME RUNS BY VISITING **PLAYERS AT YANKEE STADIUM** (STATCAST ERA, 2015-PRESENT)

Rk.	Player (Club)	Date	MPH
1.	Shohei Ohtani (LAA)	6/28/21	117.2
2.	Mark Trumbo (BAL)	4/28/17	115.7
3.	Bobby Dalbec (BOS)	6/5/21	115.6
4.	Giancarlo Stanton (MIA)	6/18/15	115.3

2021 Highlights

- Made his 1st career Opening Day roster and spent the entire season in the majors, playing in 133 games...Made 111 starts at 1B and 4 at 3B; appeared in 2 games at SS.
- Named Red Sox Rookie of the Year by the Boston Baseball Writers.
- Was the first Sox rookie to play at least 100 games at 1B in a season since 1990 (Carlos Quintana).
- Led AL rookies in SLG (.494)...Also ranked among the top 5 in HR (3rd, 25), RBI (3rd, 78), OPS (4th, .792), hits (5th, 100), doubles (5th, 21), triples (T-2nd, 5), XBH (4th, 51), and total bases (4th, 206).
- Hit .274 with an .818 OPS with RISP, and .294 with a .931 OPS with RISP and 2 outs.
- From 7/31 through the end of the season, tied for the team lead in RBI (40) and ranked 2nd in HR (15) and XBH (26).
- Named AL Rookie of the Month for August.
- 51 of his 100 hits went for extra bases (51%), MLB's 9th-highest percentage (min. 100 hits).

MOST HR IN A SEASON, **RED SOX ROOKIES**

Player	HR (Season)
Walt Dropo	34 (1950)
Ted Williams	31 (1939)
Nomar Garciaparra	30 (1997)
George Scott	27 (1966)
Norm Zauchin	27 (1955)
Bobby Dalbec	25 (2021)

MOST RECENT RED SOX ROOKIES WITH AN OPS+ OF AT LEAST 100 IN A SEASON

Player	OPS+ (Season)
Bobby Dalbec	105 (2021)
Andrew Benintendi	103 (2017)
Dustin Pedroia	112 (2007)
Trot Nixon	107 (1999)
Brian Daubach	127 (1999)
Nomar Garciaparra	123 (1997)
*Min. 40	00 PA

BOBBY'S 2021 RANKINGS, AUG. 8 THROUGH END OF SEASON (MIN. 100 PA)

Stat	AL	MLB
.732 SLG	1st	1st
1.110 OPS	2nd	4th
188 wRC+	2nd	T-4th

DALBEC'S 2021 PRE AND POST ALL-STAR SPLITS

Split	G	HR	RBI	AVG	OBP	SLG	OPS
Pre	72	10	36	.219	.264	.409	.673
Post	61	15	42	.269	.344	.611	.955

ROOKIE OF THE MONTH

Dalbec was named AL Rookie of the Month for August 2021 after batting .339 with a 1.205 OPS, 12 runs, 4 2B, 1 3B, 7 HR, and 21 RBI over 24 games. Among AL players with at least 50 PA during the month, Dalbec ranked 1st in OPS and 2nd in AVG, OBP (.431), and SLG (.774).

RED SOX ROOKIES WITH 20+ 2B. 5+ 3B. 20+ HR, AND 75+ RBI IN A SEASON

Player (Season)	2B	3B	HR	RBI
Bobby Dalbec (2021)	21	5	25	78
N. Garciaparra (1997)	44	11	30	98
Fred Lynn (1975)	47	7	21	105
Walt Dropo (1950)	28	8	34	144
Ted Williams (1939)	44	11	31	145

Bobby Dalbec, Continued

2021 Timeline

- Was the Sox' Opening Day starter at 1B.
- Went 2-for-3 with 2 doubles and 2 RBI on 4/13 at MIN...Tied the score, 2-2, in the 5th inning with an RBI double and gave the Sox a 3-2 lead in the 8th inning with another RBI double.
- Recorded 26 RBI in 31 games from 5/7-6/19, 2nd-most on the Sox during that time (Devers-32).
- Homered on 5/7 at BAL, his 10th HR in his 50th career game...Became the 12th Red Sox player ever to hit 10+ HR through their first 50 games.
- His HR on 6/5 at NYY was measured at 115.6 MPH and with a 453-foot projected distance...It is both the hardest-hit ball and longest HR by a Red Sox player at Yankee Stadium in the Statcast era (2015-present).
- On 6/11 vs. TOR, hit his 15th career HR in his 74th game, becoming the 11th Red Sox player ever to hit 15+ HR in their first 75 games.
- After hitting 1 HR in 31 games from 6/29-8/11, hit 14 HR in his remaining 39 games.
- In his final 42 games (beginning 8/8), hit .299 with a 1.110 OPS (38-for-127, 14 HR, 38 RBI).
- ♣ Had 11 RBI in 3 games from 8/11-14 (3+ in each)... Hit 2 HR on 8/14 vs. BAL, his 1st career multi-HR game.
- Became the 3rd Red Sox in the last 10 seasons with 11+ RBI in any 3-game span, joining Mookie Betts and Jackie Bradley Jr. (both in 2016).
- Since 2000, the only other Red Sox to record 3+ RBI in 3 consecutive games are Manny Ramirez (2006) and David Ortiz (2009).
- Recorded a season-best 7-game hitting streak from 8/25-9/2 (10-for-22, 5 XBH, 11 RBI).
- Recorded a career-high 7 RBI on 8/26 vs. MIN with a 3-run HR in the 2nd, 2-run single in the 6th, and 2-run HR in the 7th...Was his 2nd career multi-HR game.
- Became the 6th major leaguer ever with 2+ HR and 7+ RBI in a game as the No. 9 hitter, the first since Jackie Bradley Jr. for BOS on 8/15/15 vs. SEA.
- Let His 7 RBI on 8/26 tied Jackie Bradley Jr. for the most by a Sox player as the No. 9 hitter.
- Hit 5 HR in 8 games from 9/7-17 (8 RBI).
- On 9/7 vs. TB, hit a pair of 2-run HR after entering the game at third base in the 8th inning, his 3rd careermulti-HR game...Became the 3rd Red Sox player to hit 2 HR in a game they did not start, joining Mike Lowell (8/11/08 vs. DET) and Joe Foy (6/9/67 vs. WSH).
- Hit a solo HR on 10/1 at WSH, part of back-to-back homers (with Hunter Renfroe) that extended the Sox' lead to 4-0 in their 4-2 win.
- 25 of his final 35 hits during the regular season were XBH (9 2B, 2 3B, 14 HR).

POSTSEASON: Appeared in 8 Postseason games, making 2 starts at 1B (Wild Card Game vs. NYY and ALDS Game 1 at TB).

RED SOX TO HOMER IN A CLUB-RECORD 5 CONSECUTIVE GAMES

Player	Year (Dates)
Bobby Dalbec	2020 (9/5-10)
Jose Canseco	1995 (8/21-25)
George Scott	1977 (6/14-19)
Dick Stuart	1963 (6/11-16)
Ted Williams	1957 (7/12-16)
Jimmie Foxx	1940 (8/13-17)

ROOKIES TO HOMER IN 5 CONSECUTIVE GAMES

Player (Team)	Year
Bobby Dalbec (BOS)	2020
Ronald Acuña Jr. (ATL)	2018
Matt Olson (OAK)	2017
Rhys Hoskins (PHI)	2017
Joc Pederson (LAD)	2015
Caleb Joseph (BAL)	2014
Marty Cordova (MIN)	1995
Ron Kittle (CWS)	1983
George Alusik (KC)	1962
Rudy York (DET)	1937
*All streaks of exactly 5 g	ames

Personal

- Full name is Robert Vernon Dalbec.
- Hit .282 with 24 HR and 123 RBI in 174 games during his 3 seasons at the University of Arizona...Also posted a 2.65 ERA (59 ER/200.1 IP) in 72 appearances (15 GS).
- Left Helped Arizona reach the final game of the 2016 NCAA Tournament, allowing 2 ER in 20.2 IP in 3 games (2 GS).
- Was selected to Team USA in 2015.
- With Orleans in the Cape Cod League in 2015, hit a league-leading 12 HR in 27 games.
- Graduated from Legend (CO) High School.

In the Community

- Recorded voicemails for Sox auction winners in 2021.
- As part of the Red Sox Rookie Development Program, visited patients at Boston Children's Hospital on 1/15/20.
- In January 2019, as part of the More Than a Game outreach program, worked in Hawaii helping restore a baseball field for a local Boys and Girls Club...Helped build new bleachers, put roofs on dugouts, and hold a clinic for kids...Also participated in a home run derby.
- On 1/26/19, won the "Dingers in the Desert" home run derby in Phoenix to benefit Project 34...The organization aims to ease stress that accompanies the financial burden placed on spinal cord injury patients and their families.

Bobby Dalbec, Continued

RED SOX FROM THE START

When Bobby lived in Bellevue, WA, as a child, his yard featured a large, green hedge that the family nicknamed the "Green Monster." When he moved to California, the first team he played for was called the Red Sox.

On June 10, 2016, Bobby was the University of Arizona's starting pitcher against Mississippi State University in a Super Regional game. He was selected by the Red Sox in the 4th round of the June Draft that day; when he returned to the mound for the 7th inning, "I'm Shipping up to Boston" by Dropkick Murphys was playing over the PA system. Bobby threw 8.2 scoreless innings in a 1-0 victory.

MUSIC MAN

Bobby plays guitar in his spare time and is an avid music fan. He has met famous musicians such as Bruno Mars and Rob Thomas, thanks to his dad. Tim. a music executive for Atlantic Records who has been credited on several popular albums.

When Bobby was playing baseball at Legend High School in Colorado, his dad helped orchestrate players' walk-up songs. "It was really a selfish move," Tim said on an episode of NESN's My Story, "because Colorado spring baseball is freezing, and there was a space heater in that room, and you're out of the wind, so it was kind of a win-win for me."

Bobby Dalbec's Career Record

YEAR	CLUB	AVG	G	AB	R	Н	2B	3B	HR	RBI	SH	SF	HB	BB	SO	SB	CS	OBP	SLG	OPS
2016	Lowell	.386	34	132	25	51	13	2	7	33	0	1	1	9	33	2	2	.427	.674	1.101
2017	Greenville	.246	78	284	48	70	15	0	13	39	1	1	7	36	123	4	5	.345	.437	.781
	GCL Red Sox	.259	7	27	3	7	1	0	0	2	0	0	0	5	9	1	0	.375	.296	.671
2018	Salem	.256	100	344	59	88	27	2	26	85	0	7	8	60	130	3	1	.372	.573	.945
	Portland	.261	29	111	14	29	8	1	6	24	0	2	5	6	46	0	0	.323	.514	.836
2019	Portland	.234	105	359	57	84	15	2	20	57	0	1	11	68	110	6	4	.371	.454	.825
	Pawtucket	.257	30	113	12	29	4	0	7	16	0	2	3	5	29	0	2	.301	.478	.779
2020	BOSTON	.263	23	80	13	21	3	0	8	16	0	0	2	10	39	0	0	.359	.600	.959
2021	BOSTON	.240	133	417	50	100	21	5	25	78	0	1	7	28	156	2	0	.298	.494	.792
Major	League Totals	.243	156	497	63	121	24	5	33	94	0	1	9	38	195	2	0	.308	.511	.819
Minor	League Totals	.261	383	1370	218	358	83	7	79	256	1	14	35	189	480	16	14	.362	.505	.867

2016: Signed by the Boston Red Sox as a 4th-round selection in the June Draft

Postseason Record

	AVG	u	AD	n		20	30	nn	NDI	311	31	пр	DD	30	30	C	OBF	JLG	OF3
	.000	8	12	0	0	0	0	0	0	0	0	0	0	5	0	0	.000	.000	.000
Wild Card Reco	ord																		

CU CE UD

VEAR CLUB

TEAK	CLUB	AVG	G	AB	ĸ	п	ZB	3B	пĸ	KBI	ЭH	21	пв	BB	30	SB	C	UBP	SLG	UPS
2021	BOS vs. NYY	.000	1	4	0	0	0	0	0	0	0	0	0	0	2	0	0	.000	.000	.000
		_																		

Division Series Record

YEAK	CLUB	AVG	G	AB	ĸ	н	ZB	3B	HK	KBI	SH	SF	HB	RR	SU	SR	C	ORL	SLG	UPS
2021	BOS vs. TB	.000	4	6	0	0	0	0	0	0	0	0	0	0	2	0	0	.000	.000	.000

League Championship Series Record

YEAR	CLUB	AVG	G	AB	R	Н	2B	3B	HR	RBI	SH	SF	HB	BB	SO	SB	cs	OBP	SLG	OPS
2021	BOS vs. HOU	.000	3	2	0	0	0	0	0	0	0	0	0	0	1	0	0	.000	.000	.000

Career Fielding Record

POS	PCI.	G	GS	PO	Α	E	IC	DP
1B	.987	144	131	971	61	14	1046	95
3B	1.000	16	6	3	16	1	20	3
SS	1.000	2	0	2	0	0	2	0

Career Single-Game Highs

HITS: 3, 3x, last 8/26/21 vs. MIN; DOUBLES: 2, 3x, last 8/13/21 vs. BAL; HOME RUNS: 2, 3x, last 9/7/21 vs. TB; RBI: 7, 8/26/21 vs. MIN; RUNS SCORED: 3, 8/26/21 vs. MIN; WALKS: 2, 3x, last 9/15/21 at SEA; STRIKEOUTS: 4, 5x, last 9/26/21 vs. NYY; STOLEN BASES: 1, 2x, last 9/15/21 at SEA; HITTING STREAK: 8, 9/5-15/20; EJECTIONS: None

Home Run Notes

MULTI-HOME RUN GAMES (3); 2-HR GAMES (3): 8/14/21 vs. BAL, 8/26/21 vs. MIN, 9/7/21 vs. TB; LEADOFF (0); GRAND SLAMS (0); PINCH-HIT (0); EXTRA-INNING (0); GAME-ENDING (0); INSIDE-THE-PARK (0)

Major League Firsts

GAME: 8/30/20 vs. WSH (started at 1B); HIT: 8/30/20 vs. WSH off Javy Guerra (HR, 3rd inning); HOME RUN: 8/30/20 vs. WSH off Javy Guerra (2-run, 3rd inning); GAME-ENDING RBI: N/A



Bats: Right • Throws: Right • Height: 6-0 • Weight: 200

Opening Day Age: 27 • MLB Service: 51 days

Born: 9/12/1994 in Brandon, FL

Resides: Riverview, FL

Acquired: Signed as a minor league free agent on 2/22/2022

Contract Status: Signed through 2022



Non-Roster Invitee

Career Highlights

- Let Enters his 10th professional season, his 1st in the Red Sox organization...Has also spent time in the CWS (2013-18), SEA (2019), and LAA (2021) systems.
- Las made 11 ML appearances (1 start), all coming with the White Sox from 2016-18...Selected by CWS in the 2nd round of the 2013 June Draft.
- List attending his 6th ML Spring Training camp...Also attended camp in each season from 2015-19.
- Also pitched in independent leagues in 2019 and 2020.
- Ranked by *Baseball America* as one of the White Sox' top prospects in 2014 (No. 10), '15 (No. 7), '16 (No. 9), and '17 (No. 18)...In 2016 and '17, rated by *Baseball America* as having the best changeup in the CWS system.
- ♣ In 2014, led White Sox minor leaguers in ERA (2.08)... In 2017, led Triple-A Charlotte in innings (138.1).
- Has been named Minor League Pitcher of the Week 4 times: Tirple-A West (9/6-12/21), Double-A Southern League (4/25-5/1/16), High-A Carolina League (8/4-10/14), and Single-A South Atlantic League (4/28-5/5/14).

2021 Highlights

- Signed with LAA as a minor league free agent on 5/14.
- Went 5-3 with a 3.84 ERA (30 ER/70.1 IP) between Double-A Rocket City (3 G) and Triple-A Salt Lake (29 G, 3 GS)...Recorded 79 SO and only 15 BB.
- Held RHH to a .196 AVG (29-for-148).
- Posted a 6.55 ERA in 3 starts (8 ER/11.0 IP) but a 3.34 ERA in 29 relief appearances (22 ER/59.1 IP).
- ♣ Threw 2.0+ innings in 23 of his 32 appearances, including 3.0+ innings 11 times...Threw 4.0 scoreless innings on 9/6 at Sacramento (1 H, 0 BB, 5 SO).
- In his final 8 outings (beginning 8/30), posted a 3.04 ERA with 12.55 SO/9.0 IP (23.2 IP, 22 H, 8 R, 6 BB, 33 SO)...Allowed 1 run over 7.0 IP in his final 3 outings.

Personal

- Full name is Tyler Michael Danish.
- Graduated from Durant High School (FL)...As a senior in 2013, was named 2013 Louisville Slugger National High School Player of the Year, Florida's Mr. Baseball, and the Class 8A Player of the Year.
- In 2014, donated \$1 to cancer research for each new follower to his Instagram account in honor of his father, Michael, who passed away from the disease in 2010.

MONSTER PERFORMANCE

Tyler joined the Red Sox organization in February 2022, but he was introduced to jetBlue Park back in May 2013, when he helped lead Durant High School to a win in Florida's 8A state tournament. In the semifinals against American High School, Tyler threw a complete-game shutout and broke a scoreless tie with a 2-run homer over the Green Monster in the 3rd inning. Durant would eventually lose the title game, but Tyler finished his senior season with a 0.00 ERA in 94.0 IP.

PERSPECTIVE

From MiLB.com in May 2017:

Within nine months between the winter of 2010 and the fall of 2011, [Tyler] lost his father to cancer as well as three grandparents. Although he was just a high school student at the time, Danish had to mature and learn how to put things in perspective. It would be easy to fall off the right path after such hardship, but Tyler's mom was there to ensure his baseball journey would continue for years to come.

The 55th selection in the 2013 MLB Draft, Danish reneged on his commitment to the University of Florida and signed with the Chicago White Sox just weeks after earning his diploma and completing a prolific senior season at Durant High School in Plant City, Florida. With his signing bonus, Danish bought his mother, Charlotte, a house. It was more than just a gift. It was more than just a way of saying thanks. It marked the closing of one chapter, and the beginning of another.

"I think when you lose a parent at such a young age, I think you have to grow up a lot faster than you expected," Danish said earlier this season. "I think growing up quickly has made me who I am. I'm very mature for my age, I think. You put things into a different perspective."

Tyler Danish, Continued

Tyler Danish's Career Record

,																	
YEAR	CLUB	W-L	ERA	G-GS	CG-SHO	SV	IP	Н	R	ER	HR	HB	BB	SO	SO/9	WHIP	AVG
2013	Bristol	1-0	1.38	13-1	0-0	0	26.0	15	6	4	1	0	5	22	7.62	0.77	.165
	Kannapolis	0-0	0.00	2-0	0-0	0	4.0	2	0	0	0	0	0	6	13.50	0.50	.143
2014	Kannapolis	3-0	0.71	7-7	0-0	0	38.0	28	8	3	0	0	10	25	5.92	1.00	.206
	Winston-Salem	5-3	2.65	18-18	0-0	0	91.2	87	35	27	7	4	23	78	7.66	1.20	.249
2015	Birmingham	8-12	4.50	26-26	2-0	0	142.0	175	82	71	13	5	60	90	5.70	1.65	.311
2016	Birmingham	3-7	4.42	12-12	1-1	0	75.1	71	39	37	3	0	16	47	5.62	1.15	.246
	CHICAGO-AL	0-0	10.80	3-0	0-0	0	1.2	6	2	2	0	0	3	0	0.00	5.40	.667
	Charlotte	1-3	5.83	7-5	0-0	0	29.1	39	21	19	0	1	10	21	6.44	1.67	.320
2017	Charlotte	4-14	5.47	26-25	1-0	0	138.1	175	107	84	18	5	47	71	4.62	1.60	.305
	CHICAGO-AL	1-0	0.00	1-1	0-0	0	5.0	3	0	0	0	0	6	6	10.80	1.80	.176
2018	Charlotte	2-3	3.01	33-2	0-0	0	71.2	63	27	24	6	1	28	53	6.66	1.27	.235
	CHICAGO-AL	1-0	7.11	7-0	0-0	0	6.1	8	5	5	2	1	4	5	7.11	1.89	.320
2019	Tacoma	0-4	21.26	6-4	0-0	0	15.2	44	41	37	9	1	9	10	5.74	3.38	.506
	New Britain (Ind.)	4-2	6.08	19-0	0-0	0	23.2	27	16	16	1	2	12	19	7.23	1.65	.290
2020	Sioux Falls (Ind.)	4-0	2.13	7-6	0-0	0	38.0	36	13	9	2	0	12	26	6.16	1.26	
2021	Rocket City	1-0	0.90	3-0	0-0	1	10.0	4	1	1	1	1	0	12	10.80	0.40	.118
	Salt Lake	4-3	4.33	29-3	0-0	0	60.1	68	34	29	9	1	15	67	9.99	1.38	.281
Major	League Totals	2-0	4.85	11-1	0-0	0	13.0	17	7	7	2	1	13	11	7.62	2.31	.333
Minor	League Totals 3	32-49	4.31	182-103	4-1	1	702.1	771	400	336	67	19	223	502	6.43	1.42	.278
Indepe	endent Lg. Totals	8-2	3.65	26-6	0-0	0	61.2	63	29	25	3	2	24	45	6.57	1.41	

2013: Signed by the Chicago White Sox as a 2nd-round selection in the 2013 June Draft (signed by Joe Siers); 2019: Signed by the Seattle Mariners as a minor league free agent, 1/24; 2021: Signed by the Los Angeles Angels as a minor league free agent, 5/14; 2022: Signed by the Boston Red Sox as a minor league free agent, 2/22

Career Single-Game Highs

INNINGS: 5.0, 5/27/17 vs. DET-G1; STRIKEOUTS: 6, 5/27/17 vs. DET-G1; HITS: 3, 3x, last 8/12/18 vs. CLE; RUNS: 2, 8/12/18 vs. CLE; WALKS: 6, 5/27/17 vs. DET-G1; HOME RUNS: 1, 2x, last 8/7/18 vs. NYY; EJECTIONS (0); SCORELESS INNINGS STREAK: 7.2, 5/27/17-7/28/18

Major League Firsts

APPEARANCE: 6/11/16 vs. KC (0.2 IP, entered with 1 out in 9th inning); STRIKEOUT: 5/27/17 vs. DET-G1 (Tyler Collins, looking); WIN: 5/27/17 vs. DET-G1 (5.0 IP); SAVE: N/A

56 AUSTIN DAVIS

Bats: Left • Throws: Left • Height: 6-4 • Weight: 231 Opening Day Age: 29 • MLB Service: 2 years, 98 days

Born: 2/3/1993 in Scottsdale, AZ

Resides: Scottsdale, AZ

Acquired: From the Pittsburgh Pirates

in exchange for INF/OF Michael Chavis on 7/30/2021

Contract Status: Signed through 2022



Career Highlights

- Enters his 9th professional season, his 1st full season with BOS after being acquired from PIT in July 2021.
- Was selected by the Phillies in the 12th round of the 2014 June Draft...Has made 84 ML appearances, all in relief, with PHI (2018-20), PIT (2020-21), and BOS (2021).
- Of his 84 ML outings, 27 (32.1%) have been shorter than 1.0 IP, 34 (40.5%) have been exactly 1.0 IP, and 23 (27.4%) have been longer than 1.0 IP.
- With the bases loaded, has held opponents to 1-for-14 (.071 AVG) over his ML career.
- Over his first 14 career ML outings from 6/20-7/24/18, posted a 2.60 ERA (5 ER/17.1 IP)...Earned his first ML win with 1.2 scoreless innings of relief on 7/20/18 vs. SD.
- Owns a 2.67 ERA (29 ER/97.2 IP) over 72 career Triple-A outings...Was named a 2019 International League mid-season All-Star.

2021 Highlights

- Pitched for the Pirates (10 G) and Red Sox (19 G), going 1-2 with a 5.13 ERA (15 ER/26.1 IP)...Missed the first 2 months of the season on the injured list.
- His 29 ML outings were his most since appearing 32 times in his 2018 rookie campaign...21 of his 29 outings were scoreless, including 12 of his final 14.
- Allowed a season-high 4 ER in 0.1 IP with PIT on 7/20 at ARI, but posted a 3.81 ERA (11 ER/26.0 IP) in his other 28 ML outings.
- Recorded a career-best .235 opponent AVG (24-for-102)...Held LHH to a .149 AVG/.604 OPS (1 HR) and RHH to a .309 AVG/.876 OPS (3 HR).
- Struck out 17 batters in 16.2 IP with the Red Sox.
- Also made 13 appearances between Low-A Bradenton and Triple-A Indianapolis, posting a 2.65 ERA (5 ER/17.0 IP), 0.82 WHIP, and .148 opponent AVG.

2021 Timeline

- Placed on the 60-Day IL on 2/24 (left elbow sprain)... Appeared in 7 rehab games between Low-A Bradenton & Triple-A Indianapolis from 5/9-6/3.
- Reinstated from the IL on 6/6 and pitched that day vs. MIA, throwing a perfect 7th inning.
- Acquired by the Red Sox on 7/30 and made his BOS debut on 7/31 at TB.
- Beginning 8/14, posted a 3.75 ERA in 14 outings with a 1.17 WHIP and .209 opponent AVG (5 ER/12.0 IP, 9-for-43), including a .136 AVG vs. LHH (3-for-22).

LEFT ON LEFT IMPROVEMENT

Year	LHH AVG vs. Davis
2017	.253 (19-for-75)
2018	.280 (30-for-107)
2019	.322 (28-for-87)
2020	.636 (7-for-11)
2021	.139 (10-for-72)

(Majors and minors combined)

BIG FUDGE

- "My friends back home call me [Big Fudge]," Davis told MassLive.com in 2021.
 "It comes back to one, specific story. We were playing pool basketball at my friend's house. Just messing around in the pool, trying to dunk on each other and stuff. We were done and we went to sit on this outdoor furniture that had been sitting in the Arizona sun for who knows how long. I sat down and I broke right through the chair. I still have not lived it down."
- Posted 6 straight scoreless appearances from 8/14-28 (7.0 IP, 2 H, 1 BB, 7 SO).
- On 8/25 vs. MIN, retired all 8 batters faced with 3 SO over 2.2 IP.
- Was on the Paternity Leave List from 9/10-12.

POSTSEASON: Made the Red Sox rosters for the AL Wild Card Game and ALDS.

♣ Made his Postseason debut with a scoreless appearance in ALDS Game 3 vs. TB...Recorded the last out of the 7th inning to hold a 4-2 lead (0.1 IP, BB).

Personal

- Full name is Austin Richard Davis.
- He and his wife had their first child in September 2021.
- Graduated in 2011 from Desert Mountain High School in Scottsdale, AZ.
- Pitched 2 seasons (2012, 2014) at California State University, Bakersfield...Became the 1st player from the Roadrunners' baseball program to reach the majors.
- While in the Phillies farm sytem, he worked with the late Hall of Famer Roy Halladay, who he credits as having a big impact on his career.

Austin Davis's Career Record

YEAR	CLUB	W-L	ERA	G-GS	CG-SHO	sv	IP	Н	R	ER	HR	НВ	BB	SO	SO/9	WHIP	AVG
2014	GCL Phillies	1-1	2.59	14-1	0-0	3	31.1	33	14	9	0	1	7	27	7.75	1.28	.280
2015	Lakewood	5-6	3.76	33-11	1-0	0	95.2	79	43	40	7	4	44	81	7.62	1.29	.224
2016	Lakewood	1-0	0.00	7-0	0-0	1	13.0	6	2	0	0	0	2	17	11.77	0.62	.130
	GCL Phillies	0-0	0.00	2-0	0-0	0	4.0	4	0	0	0	1	2	4	9.00	1.50	.286
	Clearwater	0-1	5.28	11-1	0-0	1	15.1	16	10	9	0	0	4	18	10.57	1.30	.267
2017	Clearwater	2-0	2.01	10-0	0-0	1	22.1	19	5	5	1	0	3	29	11.69	0.99	.226
	Reading	4-2	2.87	32-0	0-0	1	47.0	45	17	15	3	1	20	46	8.81	1.38	.257
2018	Lehigh Valley	0-1	2.59	24-0	0-0	0	31.1	23	9	9	2	1	8	40	11.49	0.99	.202
	Reading	1-1	3.86	4-0	0-0	0	7.0	7	7	3	1	0	2	10	12.86	1.29	.241
	PHILADELPHIA	1-2	4.15	32-0	0-0	0	34.2	35	20	16	4	2	12	38	9.87	1.36	.265
2019	Lehigh Valley	4-1	2.75	37-0	0-0	3	52.1	43	17	16	2	1	24	64	11.01	1.28	.224
	PHILADELPHIA	0-0	6.53	14-0	0-0	0	20.2	22	15	15	6	3	14	24	10.45	1.74	.272
2020	PHILADELPHIA	0-0	21.00	4-0	0-0	0	3.0	10	7	7	1	0	1	2	6.00	3.67	.526
	PITTSBURGH	0-0	2.45	5-0	0-0	0	3.2	1	1	1	0	0	1	3	7.36	0.55	.091
2021	Bradenton	0-0	3.00	2-0	0-0	0	3.0	2	1	1	0	0	1	6	18.00	1.00	.200
	Indianapolis	0-1	2.57	11-0	0-0	0	14.0	6	5	4	0	0	5	18	11.57	0.79	.136
	PITTSBURGH	0-1	5.59	10-0	0-0	0	9.2	6	7	6	2	1	5	11	10.24	1.14	.167
	BOSTON	1-1	4.86	19-0	0-0	0	16.2	18	10	9	2	0	7	17	9.18	1.50	.273
	League Totals	2-4	5.50	84-0	0-0	0	88.1	92	60	54	15	6	40	95	9.68	1.49	.267
	League Totals	18-14	2.97	187-13	1-0	10	336.1	283	130	111	16	9	122	360	9.63	1.20	.228
Red So	x Totals	1-1	4.86	19-0	0-0	0	16.2	18	10	9	2	0	7	17	9.18	1.50	.273

2014: Signed by the Philadelphia Phillies as a 12th-round selection in the June Draft; 2020: Acquired by the Pittsburgh Pirates in exchange for a player to be named later (RHP Joel Cesar) and cash considerations, 8/26; 2021: On injured list with a left elbow sprain, 2/24-6/5; Acquired by the Boston Red Sox in exchange for INF/OF Michael Chavis, 7/30

Postseason	Record
-------------------	--------

		W-L	ERA		CG-SHO		IP 0.1	Н	R	ER	HR	HB	BB	so	SO/9	WHIP	AVG
		0-0	0.00	1-0	0-0	0	0.1	0	0	0	U	0	1	0	0.00	3.00	.000
Wild	Card Reco	ord															
YEAR	CLUB	W-L	ERA	G-GS	CG-SHO	SV	IP	Н	R	ER	HR	HB	BB	SO	SO/9	WHIP	AVG
2021	BOS vs. NYY	0-0	-,	0-0	0-0	0	0.0	0	0	0	0	0	0	0	-	-	-
Divis	ion Series	Reco	rd														
YEAR	CLUB	W-L	ERA	G-GS	CG-SHO	SV	IP	Н	R	ER	HR	HB	BB	SO	SO/9	WHIP	AVG
2021	BOS vs. TB	0-0	0.00	1-0	0-0	0	0.1	0	0	0	0	0	1	0	0.00	3.00	.000

Career Single-Game Highs

INNINGS: 3.0, 5/14/19 vs. MIL; STRIKEOUTS: 4, 3x, last 7/9/21 at NYM; HITS: 5, 8/5/21 at DET; RUNS: 4, 2x, last 7/20/21 at ARI; EARNED RUNS: 4, 2x, last 7/20/21 at ARI; WALKS: 3, 9/23/19 at WSH; HOME RUNS: 1, 15x, last 10/2/21 at WSH; EJECTIONS: None; SCORELESS INNINGS STREAK: 7.0, 8/14-28/21

Major League Firsts

APPEARANCE: 6/20/18 vs. STL (entered to start 7th inning); STRIKEOUT: 6/20/18 vs. STL (Kolten Wong, swinging); WIN: 7/20/18 vs. SD (1.2 IP); SAVE: N/A

RAFAEL DEVERS

Bats: Left • Throws: Right • Height: 6-0 • Weight: 235

Opening Day Age: 25 • MLB Service: 4 years, 70 days

Born: 10/24/1996 in Sanchez, Samana, DR Resides: San Isidro, Santo Domingo, DR

Acquired: Signed as an international free agent on 8/9/2013

Contract Status: Signed through 2022



- Nicknamed "Carita" (baby face).
- Signed by the Red Sox at 16 years old on 8/9/13.
- Made his ML debut in July 2017 at only 20 years old... Was the Red Sox' Opening Day starter at 3B in each of his first 4 full seasons (2018-21).
- Finished 12th in MVP voting in 2019 and 11th in 2021.
- Was the AL's starting 3B in the 2021 All-Star Game, his 1st appearance in the Midsummer Classic.
- Earned a 2021 Silver Slugger Award at 3B.
- Let us the only player to score 100+ runs and record 100+ RBI in each of the last two 162-game seasons (2019, '21)...The only other players with 30+ HR and 100+ RBI in both 2019 and '21 were José Abreu and Nolan Arenado.
- The only other Red Sox with multiple 30 HR/100 RBI seasons before turning 25 years old is Ted Williams.
- Holds BOS single-season records for a 3rd baseman in HR (38), doubles (54), XBH (90), and total bases (359).
- Let Is the youngest player in Red Sox history with 200+ hits in a season (201 in 2019, 22 years old) and with 50+ doubles in a season (54 in 2019).
- Loins Alex Rodriguez (1996) as the only players ever with 30+ HR and 50+ doubles in a season before turning 23.
- Let us the only player since 1900 with 6+ hits—including 4+ doubles—in a game (8/13/19 at CLE; source: Elias).
- Let use the only player ever to record an RBI in each of his first 8 career postseason starts...Holds the MLB record for most postseason RBI before the age of 25 (26 RBI).
- He and Babe Ruth are the only Red Sox ever to bat in the postseason prior to turning 21 years old.

RAFAEL DEVERS' MLB RANKINGS 2019-2021

10 1111111100, 2015 2021				
Stat	AL	MLB		
789 total bases	1st	1st		
194 XBH	1st	1st		
107 doubles	1st	T-1st		
271 RBI	2nd	2nd		
262 runs	2nd	4th		
427 hits	3rd	5th		
558 hard-hit balls	1st	1st		
357 starts at 3B	1st	1st		

FEWEST GAMES TO REACH 100 HR. **RED SOX HISTORY**

Rk.	Player (Years)	Games
1.	Ted Williams (1939-41)	467
2.	Tony Conigliaro (1964-67)	469
3.	Rafael Devers (2017-21)	486

DEVERS HOMERS ON 102.8-MPH PITCH

In the Red Sox' 3-2 win on 8/13/17 at NYY, Devers tied the game at 2-2 in the 9th inning by hitting a solo home run off Aroldis Chapman. The pitch was measured at 102.8 miles per hour, still the fastest ever hit for a HR in the Statcast era (2008-present).

PLAYERS WITH 100+ HOME RIINS AND 125+ DOLIRI ES REFORE TURNING 25

						LO DEI ONE TOMM		
Player	HR	2B	Player	HR	2B	Player	HR	2B
*Hank Aaron	140	159	*Ken Griffey Jr.	172	194	*Frank Robinson	160	140
Adrián Beltré	100	144	Bryce Harper	150	149	Alex Rodriguez	172	181
*Johnny Bench	154	142	Andruw Jones	157	156	*Ron Santo	104	138
Miguel Cabrera	141	187	*Al Kaline	125	156	Ruben Sierra	114	152
Cesar Cedeno	103	195	Manny Machado	121	159	Giancarlo Stanton	154	138
*Orlando Cepeda	154	163	*Mickey Mantle	173	136	Hal Trosky	136	160
Rafael Devers	112	145	*Eddie Murray	111	127	Mike Trout	160	168
*Joe DiMaggio	137	143	*Mel Ott	176	194	Justin Upton	101	141
*Jimmie Foxx	174	159	Albert Pujols	160	189	*Ted Williams	127	154
*Lou Gehrig	100	139	*Cal Ripken Jr.	100	141	*Hall of F	amer	

Additional Career Highlights

- Appeared in 548 games from 2017-21, 2nd-most in the majors at the age of 24 or younger (Ozzie Albies-560).
- In 2019, led the majors in XBH (90) and total bases (359) at only 22 years old.
- Is the only player ever to hit 8+ HR in his first 20 ML games, all before turning 21 (source: Elias).
- Is the youngest Red Sox to go 5-for-5 or better in a game (source: Elias), doing so on 6/30/18 at NYY (21y, 249d).
- Since RBI became an official stat in 1920, is 1 of 2 players with 4+ hits and 6+ RBI in multiple games before turning 23, doing so on 9/26/18 vs. BAL-G1 and 7/2/19 at TOR (also Mel Ott, 2 in 1929-30).
- Joins Ted Williams (6/9/39 vs. STL) as the only Red Sox ever to record 6+ RBI in a game at 21 or younger.
- Named AL Player of the Month for May 2019 and AL Player of the Week for 8/12-18/19...At only 22 years old, is the youngest Red Sox ever to earn the monthly honor (introduced in 1974).
- Earned the 2018 Greg Montalbano Minor League Player of the Year Award and 2019 Tommy Harper Heart and Hustle Award from the Boston Baseball Writers.
- Named the 3B on the 2018 Topps All-Star Rookie Team.
- Made his ML debut on 7/25/17 at SEA, starting at 3B (0-for-4, 2 BB, R)...At 20 years and 275 days old, was the youngest BOS position player to appear in a game since Luis Alvarado (20y, 259d) in 1969.
- 🥾 In his 2nd ML game, on 7/26/17 at SEA, hit a solo HR off Andrew Moore in the 3rd inning for his 1st ML hit... At 20 years and 276 days old, was the youngest Red Sox to homer since Tony Conigliaro in September 1965.
- Homered on 8/13/17 at NYY and hit 2 HR on 8/14/17 vs. CLE...According to Elias, joined Ted Williams and Tony Conigliaro as the only Red Sox to homer in consecutive games before turning 21...Those are also the only 3 Red Sox ever to record a multi-HR game before turning 21.
- Made his 1st career Opening Day roster in 2018 and hit 21 HR in 121 games...Became the 3rd Red Sox to hit 20+ HR in a season, all before turning 22, joining Ted Williams (1939) and Tony Conigliaro (1964-66).
- Was 21 years and 156 days old on Opening Day in 2018 (3/29 at TB)...Was the Sox' 2nd-youngest Opening Day starter at 3B...Luis Alvarado was 21 years and 82 days old when the Sox opened the 1970 season at NYY.
- In 2019, recorded the 25th 30-HR/50-double season in MLB history, but only the 2nd ever by a third baseman (also Alex Bregman in 2018).

PLAYERS TO GO 6-FOR-6 IN A GAME BEFORE TURNING 23 YEARS OLD

Rk.	Player	Game	Age
1.	Joe Morgan	7/8/65 at MIL	21.292
2.	Jesus Alou	7/10/64 at CHC	22.108
3.	Rafael Devers	8/13/19 at CLE	22.293

PLAYERS TO HIT .300+ WITH 30+ HR, 100+ RBI, AND 100+ RUNS SCORED IN A SEASON BEFORE TURNING 23

Player	Year	AVG	HR	RBI	R
Vladimir Guerrero Jr.	2021	.311	48	111	123
Rafael Devers	2019	.311	32	115	129
Miguel Cabrera	2005	.323	33	116	106
Albert Pujols	2002	.314	34	127	118
Albert Pujols	2001	.329	37	130	112
Alex Rodriguez	1996	.358	36	123	141
Eddie Mathews	1953	.302	47	135	110
Ted Williams	1939	.327	31	145	131
Joe DiMaggio	1937	.346	46	167	151
Hal Trosky	1934	.330	35	142	117
Jimmie Foxx	1930	.335	37	156	127
Jimmie Foxx	1929	.354	33	118	123
Mel Ott	1929	.328	42	151	138

- The only other players with 50+ doubles in a season, all before turning 23, are Alex Rodriguez (54 in 1996) and Manny Machado (51 in 2013).
- Recorded an XBH and scored a run in 8 consecutive games from 5/20-28/19, matching Dwight Evans (1982) for the longest such streak in Red Sox history.
- On 8/13/19 & 8/14/19 at CLE, recorded a hit in 8 straight PA (2B, 1B, 2B, 2B, 1B, 2B, 1B, HR)...According to Elias, he was the first Red Sox in 81 years with a hit in 8 straight PA (last: Pinky Higgins on 6/21/38 at DET).
- On 9/8/19 vs. NYY, tied the AL record for total chances at 3B in a 9-inning game (14)...According to Elias, the only other players with 14+ chances at 3B in a 9-inning game since 1900 are WSH's Wid Conroy (14 on 9/25/1911) and NYG's Art Devlin (15 on 5/23/1908).
- Owns Red Sox records in Interleague play with 22 RBI (2020) and 59 total bases (2021)...Is also tied for the club record with 16 XBH (2020).

PLAYERS WITH 200+ HITS IN A SEASON BEFORE TURNING 23 (SINCE 1900) Player Year Hits Age Team Player Year Hits Age Team **Rafael Devers** 2019 201 22 **BOS** Stan Musial 1943 220 STI Starlin Castro 2011 207 21 CHC **Buddy Lewis** 1937 210 20 WSH Alex Rodriguez 1996 215 20 **SEA** Joe DiMaggio 1937 215 22 NYY **Garry Templeton** 1977 200 21 STL Joe DiMaggio 1936 206 21 NYY 22 PHI Dick Allen 1964 201 Hal Trosky 1934 206 21 CLE Vada Pinson 1959 205 20 CIN Freddie Lindstrom 1928 231 22 NYG Hank Aaron 1956 200 22 MII Llovd Waner 1928 221 22 PIT Al Kaline 1955 200 20 DET Lloyd Waner 1927 223 21 PIT 1953 209 22 DET Ty Cobb 1909 216 22 DET Harvey Kuenn Dick Wakefield 1943 200 22 20 DET Ty Cobb 1907 212 DET

MOST POSTSEASON RBI **BEFORE TURNING 25 YEARS OLD** Rk. Player **RBI Years** Rafael Devers 2017-18, '21 26 1. 2. 2015, '17-18 24 Carlos Correa T3. Albert Pujols 2001-02, '04 21 T3. **Kyle Tucker** 2020-21 21

MOST POSTSEASON HR BEFORE TURNING 25 YEARS OLD

	· · · · · · · · · · · · · · · · · · ·		
Rk.	Player	Years	HR
T1.	Rafael Devers	2017-18, '21	8
T1.	Mickey Mantle	1952-54, '56	8
T1.	Albert Pujols	2001-02, '04	8
T1.	Carlos Correa	2015, '17-18	8

Postseason Career Highlights

- In 26 career Postseason games, has hit .303 with a .955 OPS (27-for-89, 8 HR, 26 RBI).
- Hit 8 HR with 26 RBI through his first 25 career Postseason games (2017-18, '21), both the most by a Red Sox player through their first 25 Postseason games...In MLB history, only Lou Gehrig (32) had more RBI through 25 career Postseason games.
- Between 2017 and 2018, became the 1st player in MLB history to record at least 1 RBI in each of his first 8 career postseason starts (previous record: 6).
- Tied the MLB record for consecutive postseason starts with an RBI at any point in a player's career (8), joining Lou Gehrig (1928-32), Alex Rodriguez (2007-09), and Ryan Howard (2009).
- Late Came 1 of the 2017 ALDS at 20 years and 346 days old, becoming the youngest Red Sox position player ever to appear in a postseason game.
- Loins Babe Ruth (1915) and Ken Brett (1967) as the only Red Sox players ever to appear in a postseason game before turning 21 years old.
- Lit 2 HR in the 2017 ALDS vs. HOU, including an insidethe-parker in the 9th inning of Game 4 at Fenway Park... The only other rookie to hit an inside-the-park HR in the postseason is PIT's Jimmy Sebring (1903 WS-G1 at BOS off Cy Young)...Was the 17th inside-the-park HR in postseason history, the 3rd hit by a Red Sox.
- Hit a game-winning, 2-run HR in Game 3 of the 2017 ALDS at Fenway Park, turning a 3-2 deficit into a 4-3 lead in the 3rd inning.
- Became only the 6th player—and 1st Red Sox ever to hit a postseason HR before turning 21, joining Mickey Mantle, Andruw Jones, Miguel Cabrera, Manny Machado, and Bryce Harper (later joined by Ronald Acuña Jr., Juan Soto, and Wander Franco).
- Joined Mickey Mantle, Andruw Jones, and Miguel Cabrera as the only players with multiple postseason HR before turning 21 (joined by Juan Soto and Wander Franco).
- Appeared in 11 Postseason games in 2018, with the Sox going 7-1 in his starts...In the pennant-clinching win at HOU in Game 5 of the ALCS, gave BOS a 4-0 lead with a 3-run HR off Justin Verlander in the 6th inning.
- Recorded the game-winning RBI in Game 4 of the 2018 World Series at LAD, breaking a 4-4 tie with a pinch-hit single that scored Brock Holt in the 9th inning.

MOST RBI IN A PLAYER'S FIRST 25 CAREER POSTSEASON GAMES, MLB HISTORY

Rk.	Player	Years	RBI
1.	Lou Gehrig	1926-28, '32, '36	32
2.	Rafael Devers	2017-18, '21	26
T3.	David Freese	2011-12	25
T3.	Scott Spiezio	2002, '06	25

MOST HR IN A PLAYER'S FIRST 25 CAREER POSTSEASON GAMES, RED SOX HISTORY

Rk.	Player	Years	HR
1.	Rafael Devers	2017-18, '21	8
T2.	Nomar Garciaparra	1998-99, '03	7
T2.	Jason Varitek	1998-99, '03-04	7

POSTSEASON RBI LEADERS, RED SOX HISTORY

Rk.	Player	RBI
1.	David Ortiz	57
2.	Manny Ramirez	38
3.	Jason Varitek	33
4.	Rafael Devers	26

POSTSEASON HR LEADERS, RED SOX HISTORY

Rk.	Player	HR
1.	David Ortiz	17
T2.	Manny Ramirez	11
T2.	Jason Varitek	11
4.	Rafael Devers	8

Rafael Devers is the only player in MLB history with both a Postseason grand slam and a Postseason inside-the-park home run.

INSIDE-THE-PARK HOME RUNS BY RED SOX IN THE POSTSEASON

Player	Series-Game	Inn.
Patsy Dougherty	1903 WS-2 vs. PIT	1
Larry Gardner	1916 WS-4 at BRO	2
Rafael Devers	2017 ALDS-4 vs. HOU	9

GRAND SLAMS BY RED SOX IN THE POSTSEASON

Player	Series-Game	Inn.
Troy O'Leary	1999 ALDS Game 5	3
Johnny Damon	2004 ALCS Game 7	2
J.D. Drew	2007 ALCS Game 6	1
David Ortiz	2013 ALCS Game 2	8
Shane Victorino	2013 ALCS Game 6	7
Jackie Bradley Jr.	2018 ALCS Game 3	8
J.D. Martinez	2021 ALDS Game 2	1
Rafael Devers	2021 ALDS Game 2	2
Kyle Schwarber	2021 ALDS Game 3	2

Minor League Career Highlights

- Tabbed a league All-Star in each of his first 4 pro seasons, earning year-end selections in 2014 (Gulf Coast) and 2016 (Carolina) and mid-season selections in 2015 (South Atlantic) and 2017 (Eastern).
- Began his pro career in 2014 in the Rookie-level Gulf Coast League but spent most of the year in the Dominican Summer League...Named Red Sox Minor League Offensive Player of the Month for July...After the season, ranked by Baseball America as the No. 99 overall prospect in baseball.
- Played for the World Team in the 2015 and 2017 SiriusXM All-Star Futures Games...At 19, became the youngest Red Sox ever to participate in the game.
- Named Red Sox Minor League Hitter of the Month for May 2015.
- In 2016, Named Red Sox Minor League Defensive Player of the Year and tabbed a *Baseball America* High Class A All-Star... Tabbed Red Sox Minor League Defensive Player of the Month in April.
- Language Properties 4 Technology & Entered the 2017 season ranked by Baseball America as the No. 18 prospect in baseball...Made his Triple-A debut on 7/15/17 and went 4-for-4 with a HR...Played in only 9 games with the PawSox before his ML selection.
- Played for Escogido of the Dominican Winter League following the 2015 and 2016 seasons.
- Participated in the Red Sox Rookie Development Program in January 2017.

2021 Highlights

- Completed his 5th ML season at only 24 years old and led the Red Sox in games played (156), HR (38), RBI (113), runs (101), hits (165), total bases (318), SLG (.538), and OPS (.890).
- Selected to the All-MLB 2nd Team and finished 11th in AL MVP voting.
- Won the AL Silver Slugger Award at third base.
- Named Red Sox Team MVP by the Boston BBWAA.
- Was voted the AL's starting 3rd baseman for the 2021 All-Star Game, his 1st All-Star selection...Along with Xander Bogaerts, was part of the first SS/3B combo in Sox history to start the All-Star Game.
- Set the Red Sox record for HR by a third baseman (38), breaking his own record (32 in 2019).
- Set career highs in HR (38) and walks (62).
- Recorded 30+ HR and 100+ RBI for the 2nd time (32) HR & 115 RBI in 2019).
- Became the 16th player to record multiple 30-HR seasons with the Red Sox (2019, '21), but just the 2nd to do so before turning 25 (Ted Williams in 1939, '41, '42).
- Became the 33rd player to hit 100 HR with the Red Sox, but only the 3rd to do so before turning 25...Ted Willams (127) and Tony Conigliaro (124) are the others.
- Became the 41st MLB player since 1900 with 250+ XBH before turning 25, and just the 3rd Red Sox, joining Ted Williams (314) and Bobby Doerr (260).
- Recorded 3+ RBI 17 times, 4+ RBI 7 times, and 5+ RBI 3 times...Recorded at least 1 RBI in 5 consecutive games twice, doing so from 5/2-26 and 6/12-18.
- lit .282 with a .913 OPS before the All-Star break and .276 with an .862 OPS after the break.
- Led the majors in 3-run HR (10)...With RISP, hit .300 with a .992 OPS and led the AL in hits (tied, 54) and HR (15).

DEVERS' 2021 RANKINGS									
Stat	AL	MLB							
38 HR	T-9th	T-10th							
113 RBI	4th	T-4th							
101 runs	T-9th	T-14th							
37 doubles	T-5th	T-9th							
76 XBH	4th	T-6th							
318 total bases	T-4th	T-5th							
.538 SLG	8th	13th							
.890 OPS	7th	20th							

HOT CORNER

In 2021, Devers led MLB 3rd basemen in HR (38), RBI (113), XBH (76), and SLG (.538), and ranked 2nd in runs (101), hits (165), and doubles (37).

MOST HR IN A SEASON PRIOR TO TURNING 25, RED SOX

Rk.	Player	Season	Age	HR
1.	Jim Rice	1977	24	39
2.	Rafael Devers	2021	24	38
3.	Ted Williams	1941	22/23	37

2021 Timeline

- Made his 4th consecutive Opening Day start at 3B... Became the 9th player to make as many as 4 Opening Day starts for the Red Sox at age 24 or younger...The 2 most recent players to do so were Xander Bogaerts (2014-17) and Tony Conigliaro (1964-69).
- Homered in 4 consecutive games from 4/8-13 (5 HR)... Joined Babe Ruth (1918) and Ted Williams (1941) as the only Red Sox to homer in 4 consecutive games before turning 25, and the 19th to do so at any age (30th instance).
- Recorded his 200th career XBH on 4/30 at TEX. his 417th career game...The only other Red Sox to reach the milestone in fewer games are Ted Williams (363) and Nomar Garciaparra (369).
- Joined J.D. Martinez as the only Red Sox teammates to each record 7+ HR and 20+ RBI in a season before May (Martinez: 9 HR, 25 RBI; Devers: 7 HR, 21 RBI).
- 4. Hit a walk-off single in the 9th inning on 6/14 vs. TOR. his 3rd career walk-off hit.
- Hit 2 HR on 7/23 vs. NYY, his 99th and 100th career HR in his 486th game...The only other Red Sox to reach 100 HR in fewer games are Ted Williams (467) and Tony Conigliaro (469).
- Played his 500th career game on 8/10 vs. TB.
- Hit his 33rd HR of the season on 9/4 vs. CLE, setting a new career high (previous: 32 HR in 2019).
- Batted .350 with a .971 OPS in 14 games from 9/17 through the end of the season (3 2B, 4 HR, 10 RBI).
- Homered in each of the Sox' last 2 games of the season at WSH (10/2-3).
- In the club's final game, needing a win to host the AL Wild Card Game, went 4-for-5 with 3 runs, 2 HR, and 4 RBI, including a 2-run HR in the top of the 9th inning which gave the Sox their decisive 7-5 lead.

POSTSEASON: Started at 3B in each of the Sox' 11 games, batting .295 (13-for-44) with a 1.028 OPS, 11 runs scored, 5 HR, 12 RBI, and 7 BB.

- Tied for the MLB lead with 5 HR...Also ranked among leaders in RBI (T-2nd, 12), SLG (9th, .636), BB (T-6th, 7), total bases (9th, 28), and runs scored (T-5th, 11).
- Led the Sox in RBI, runs scored, and HR (tied).
- List 5 HR are tied for the most by a Red Sox player in a single Postseason (also David Ortiz-2004, '13; Todd Walker-2003; Kiké Hernández-2021).
- Hit 3 HR in the ALCS, tied for the most by a Red Sox in a single ALCS (also Trot Nixon-2003, David Ortiz-2004, Kevin Youkilis-2007, Dustin Pedroia-2008, Kiké Hernández-2021).
- Lit safely in 9 straight games from ALDS Game 1 through ALCS Game 5, the 2nd-longest hitting streak in the Postseason by a player prior to turning 25 years old (Ozzie Albies-11).
- Scored a run in 6 consecutive games from ALDS Game 4 through ALCS Game 5...1s 1 of 3 players in Postseason history to record at least 1 hit and 1 run in 6 consecutive games at the age of 24 or younger...The only others are Miguel Cabrera (8) and Orlando Arcia (6).
- ♣ Went 3-for-4 with a 3-run HR in ALDS Game 4, helping the Sox advance to the ALCS...Was the 4th Red Sox with 3+ hits and 3+ RBI in a potential clinching game (also Dustin Pedroia-2007 ALCS Game 7, Johnny Damon-2004 ALCS Game 7, David Ortiz-2004 ALDS Game 3).
- Hit a grand slam in the 2nd inning of ALCS Game 2, extending the Sox' lead to 8-0.

INTERNATIONAL AFFAIR

Devers has 112 career HR, trailing only Albert Pujols' 160 for the most by a Dominican-born player prior to turning 25 years old.

MOST DOUBLES IN A SEASON, RED SOX HISTORY

Rk.	Player	Doubles (Year)
1.	Earl Webb	67 (1931)
2.	Nomar Garciaparr	ra 56 (2002)
T3.	Rafael Devers	54 (2019)
T3.	Dustin Pedroia	54 (2008)

MOST EXTRA-BASE HITS IN A SEASON, RED SOX HISTORY

Rk.	Player	XBH (Year)
1.	Jimmie Foxx	92 (1938)
2.	David Ortiz	91 (2004)
3.	Rafael Devers	90 (2019)

YOUNGEST RED SOX TO REACH 100 CAREER DOUBLES

Rk.	Player (Years)	Age
1.	Ted Williams (1939-41)	22 years, 289 days
2.	Bobby Doerr (1937-41)	23 years, 19 days
3.	Rafael Devers (2017-20)	23 years, 309 days
4.	Carl Yastrzemski (1961-63)	23 years, 327 days

RED SOX SINGLE-SEASON LEADERS (3RD BASEMEN)

-	LADENS (SND	DAJEIVILIY)
Rk.	Player	HR (Year)
1.	Rafael Devers	38 (2021)
2.	Rafael Devers	32 (2019)
3.	Butch Hobson	30 (1977)
Rk.	Player [Doubles (Year)
1.	Rafael Devers	54 (2019)
2.	Wade Boggs	51 (1989)
	Player	XBH (Year)
1.	Rafael Devers	90 (2019)
2.	Adrián Beltré	79 (2010)
3.	Rafael Devers	76 (2021)
Rk.	Player	RBI (Year)
1.	Mike Lowell	120 (2007)
2.	Rafael Devers	
3.	Rafael Devers	113 (2021)
Rk.	Player	Runs (Year)
T1.	Rafael Devers	129 (2019)
T1.	Billy Werber	129 (1934)
Rk.	Player Tota	al Bases (Year)
1.	Rafael Devers	359 (2019)
2.	Adrián Beltré	
Rk.	Player	SLG (Year)
1.	Wade Boggs	.588 (1987)
2.	Rafael Devers	

MOST EXTRA-BASE HITS IN A SEASON BEFORE TURNING 23 YEARS OLD. MLB HISTORY

Rk.	Player	XBH (Year)
1.	Joe DiMaggio	96 (1937)
2.	Alex Rodriguez	91 (1996)
3.	Rafael Devers	90 (2019)

*The previous Red Sox record was 86 XBH (Ted Williams in 1939)

MOST HOME RUNS IN A SEASON BEFORE TURNING 23 YEARS OLD, RED SOX HISTORY

Rk.	Player	HR (Year)
T1.	Tony Conigliaro	32 (1965)
T1.	Rafael Devers	32 (2019)
3.	Ted Williams	31 (1939)

MOST HITS IN A SEASON BEFORE TURNING 23 YEARS OLD, RED SOX HISTORY

Rk.	Player	Hits (Year)
1.	Rafael Devers	201 (2019)
2.	Xander Bogaerts	194 (2015)
3.	Ted Williams	193 (1940)

WHY CARITA?

"It was during a night where we were giving out nicknames, and I was always smiling," Devers said on NESN's *My Story*. "Back in the Dominican Republic, the guys in my hometown where I was raised, and we were giving each other nicknames one night, and I remember there was a friend of mine and we called him Mimi, and Mimi called me Carita. And the next day I get up and my friends were calling me, 'Carita, Carita, are you gonna play?' And I was like, 'How come Carita?' And since then. I've been called Carita."

Personal

- Was 1 of 10 children in his family (3 boys, 7 girls).
- When he was young in the Dominican Republic, would sometimes ride a horse to the baseball field.
- His dad played baseball and would sometimes take Rafael to local games on his scooter.
- His cousin, José, has played in the Yankees (2017) and Marlins (2018-19, '21) organizations...The two cousins took the same field during the Marlins' series at Fenway Park in 2021 (5/28-29, 6/7).

In the Community

- Attended Red Sox Winter Weekend in January 2018, '19, and '20, signing autographs, posing for pictures with fans, and taking part in a kids press conference.
- Has met with Jimmy Fund patients at Fenway Park.
- As part of the Red Sox Rookie Development Program. in January 2017, helped paint murals at Higginson-Lewis K-8 School and visited with patients at Boston Children's Hospital.
- Took part in a Red Sox Kids Camp at Fenway Park in June 2018.
- Has participated in events that benefit the Red Sox Foundation, including Casino Night and Picnic in the Park.

I HEART NEW YORK

- Devers has hit 6 HR at Yankee Stadium. The only other Red Sox to hit as many as 6 HR on the road against the Yankees before turning 25 are Babe Ruth (10), Ted Williams (9), and Andrew Benintendi (6).
- Joins Babe Ruth as the only players to homer in 3 straight games vs. NYY before turning 21 (source: Elias).
- On 6/30/18 at NYY, became the youngest player ever to hit a grand slam in a Red Sox-Yankees game (21 years, 249 days), as well as the youngest player ever with 5+ hits vs. NYY on the road (since 1923).

FIRST IMPRESSION

In his first 20 ML games from 7/25-8/19/17, Devers went 28-for-77 (.364) with 8 HR and 16 RBI.

- Let Devers became the 1st player ever to hit 8 HR in his first 20 ML games before turning 21 (source: Elias).
- His 28 hits were the most by a Red Sox in their first 20 games since Johnny Pesky (28 in 1942).
- The only other players since 1913 to hit safely in at least 17 of their first 20 games before turning 21 are Roberto Clemente and Iván Rodríguez.

RED SOX WITH 30+ HR AND 50+ DOUBLES IN A SEASON

Player	Season	HR	2B
David Ortiz	2007	35	52
Xander Bogaerts	2019	33	52
Rafael Devers	2019	32	54

MOST MULTI-HR GAMES BY **RED SOX BEFORE TURNING 25**

Rk.	Player	Games
1.	Jim Rice	12
T2.	Rafael Devers	10
T2.	Mookie Betts	10



Rafael Devers' Career Record

YEAR	CLUB	AVG	G	AB	R	Н	2B	3B	HR	RBI	SH	SF	HB	BB	SO	SB	cs	OBP	SLG	OPS
2014	DSL Red Sox	.337	28	104	26	35	6	3	3	21	0	2	1	21	20	4	1	.445	.538	.983
	GCL Red Sox	.312	42	157	21	49	11	2	4	36	0	1	2	14	30	- 1	0	.374	.484	.858
2015	Greenville	.288	115	469	71	135	38	1	11	70	1	6	8	24	84	3	2	.329	.443	.772
2016	Salem	.282	128	503	64	142	32	8	11	71	0	2	1	40	94	18	6	.335	.443	.778
2017	Portland	.300	77	287	48	86	19	3	18	56	0	1	1	31	55	0	3	.369	.575	.944
	Pawtucket	.400	9	35	6	14	1	0	2	4	0	0	0	3	8	0	0	.447	.600	1.047
	BOSTON	.284	58	222	34	63	14	0	10	30	0	0	0	18	57	3	1	.338	.482	.820
2018	BOSTON	.240	121	450	59	108	24	0	21	66	0	2	0	38	121	5	2	.298	.433	.731
	Lowell	.250	1	4	1	1	0	0	1	2	0	0	0	0	0	0	0	.250	1.000	1.250
	Pawtucket	.333	6	21	3	7	2	0	1	2	0	0	0	1	6	0	0	.364	.571	.935
2019	BOSTON	.311	156	647	129	201	54	4	32	115	1	2	4	48	119	8	8	.361	.555	.916
2020	BOSTON	.263	57	232	32	61	16	1	11	43	0	0	3	13	67	0	0	.310	.483	.793
2021	BOSTON	.279	156	591	101	165	37	1	38	113	0	4	7	62	143	5	5	.352	.538	.890
Major	League Totals	.279	548	2142	355	598	145	6	112	367	1	8	14	179	507	21	16	.338	.509	.847
Minor	League Totals	.297	406	1580	240	469	109	17	51	262	1	12	13	134	297	26	12	.354	.484	.838

2013: Signed by the Boston Red Sox as an international free agent, 8/9; 2018: On disabled list with left shoulder inflammation, 7/11-20; On disabled list with a left hamstring strain, 7/29-8/7; On disabled list with a left hamstring strain, 8/16-9/3

		AVG	G	AB	R	Н	2B	3B								SB	cs			
		.303	26	89	21	21	0	0	8	26	0	1	0	12	25	- 1	0	.382	.573	.955
Wild	Card Reco	ord																		
YEAR	CLUB	AVG	G	AB	R									BB	50				SLG	
2021	BOS vs. NYY	.000	1	2	1	0	0	0	0	0	0	0	0	2	1	0	0	.500	.000	.500

Division Series Record

YEAK	CLUB	AVG	G	AB	K	н	2B	3B	HK	KBI	SH	SF	HB	RR	50	SB	CS	ORP	SLG	OPS
2017	BOS vs. HOU	.364	4	11	3	4	0	0	2	5	0	1	0	2	4	0	0	.429	.909	1.338
2018	BOS vs. NYY	.286	2	7	2	2	0	0	0	1	0	0	0	0	1	1	0	.286	.286	.571
2021	BOS vs. TB	.333	4	18	3	6	0	0	2	6	0	0	0	2	5	0	0	.400	.667	1.067
Divisio	n Series Totals	.333	10	36	8	12	0	0	4	12	0	1	0	4	10	1	0	.390	.667	1.057

League Championship Series Record

YEAR	CLUB	AVG	G	AB	R	н	2B	3B	HR	RBI	SH	SF	HB	BB	SO	SB	cs	OBP	SLG	OPS
2018	BOS vs. HOU	.385	4	13	4	5	0	0	1	6	0	0	0	2	5	0	0	.467	.615	1.082
2021	BOS vs. HOU	.292	6	24	7	7	0	0	3	6	0	0	0	3	2	0	0	.370	.667	1.037
LCS To	tals	.324	10	37	11	12	0	0	4	12	5	0	0	5	7	0	0	.405	.649	1.054

World Series Record

YEAR	CLUB	AVG	G	AB	R	Н	2B	3B	HR	RBI	SH	SF	HB	BB	SO	SB	cs	OBP	SLG	OPS
2018	BOS vs. LAD	.214	5	14	1	3	0	0	0	2	0	0	0	1	7	0	0	.267	.214	.481

Career Fielding Record

POS	PCT.	G	GS	PO	Α	E	TC	DP
2B	1.000	2	0	0	1	0	1	0
3B	.935	532	526	379	997	96	1472	95
SS	-	1	0	0	0	0	0	0

Career Single-Game Highs

HITS: 6, 8/13/19 at CLE; DOUBLES: 4, 8/13/19 at CLE; HOME RUNS: 2, 10x, last 10/3/21 at WSH; RBI: 6, 2x, last 7/2/19 at TOR; RUNS SCORED: 3, 10x, last 10/3/21 at WSH; WALKS: 3, 2x, last 8/6/21 at TOR; STRIKEOUTS: 4, 2x, last 9/22/20 vs. BAL; STOLEN BASES: 1, 21x, last 9/26/21 vs. NYY; HITTING STREAK: 11, 2x, last 7/20-31/19; EJECTIONS: None

Home Run Notes

MULTI-HOME RUN GAMES (10); 2-HOME RUN GAMES (10): 8/14/17 vs. CLE; 5/4/18 at TEX; 9/26/18 vs. BAL-G1; 7/2/19 at TOR; 8/30/20 vs. WSH; 9/8/20 at PHI-G1; 4/11/21 at BAL; 7/23/21 vs. NYY; 8/29/2/1 at CLE; 10/3/21 at WSH; LEADOFF (0); GRAND SLAMS (2): 4/18/18 at LAA off Tyler Skags; 6/30/18 at NYY off Sonny Gray; PINCH-HIT (0); EXTRA-INNING (1); 6/16/19 at BAL off Mychal Givens (10th); GAME-ENDING (0); INSIDE-THE-PARK (0)

Major League Firsts

GAME: 7/25/17 at SEA (started at 3B); HIT: 7/26/17 at SEA off Andrew Moore (HR, 3rd inning); HOME RUN: 7/26/17 at SEA off Andrew Moore (solo, 3rd inning); GAME-ENDING RBI: 4/11/19 vs. TOR off Ken Giles (single, 9th inning)

31 JAKE DIEKMAN

Bats: Right • Throws: Left • Height: 6-4 • Weight: 208 Opening Day Age: 35 • MLB Service: 9 years, 50 days

Born: 1/21/1987 in Wymore, NE

Resides: Lincoln, NE

Acquired: Signed as a free agent on 3/16/2022

Contract Status: Signed through 2023 (club option for 2024)

The Rundown

- Enters his 16th professional season, his 1st with BOS.
- Selected by the Phillies in the 30th round of the 2007. June Draft out of Cloud County CC in Concordia, KS.
- Owns a 3.73 ERA (189 ER/456.0 IP) in 529 career relief appearances for PHI (2012-15), TEX (2015-18), ARI (2018), KC (2019), and OAK (2019-21).
- Has made at least 60 appearances in a season 6 times and at least 70 in a season 3 times...From 2018-21, ranked 6th in MLB in appearances (235), 2nd-most among LHP in that time.
- Has averaged 11.47 SO/9.0 IP in his ML career (2012-21)...Recorded more strikeouts than innings pitched in all 10 seasons...Ranked 8th in the majors in SO/9.0 IP from 2012-21 (min. 400.0 IP).
- Tied for the ML lead in holds (58) from 2019-21.
- Posted a 2.96 ERA (27 ER/82.0 IP) from 2020-21, including a 0.42 ERA (1 ER/21.1 IP) in 21 appearances during the 2020 season.
- Received the Richard Durrett Hardest Working Man Award from the Rangers' local BBWAA chapter in 2017 after overcoming 3 surgeries...It is awarded to a player who demonstrates the ability to overcome obstacles.

Additional Career Highlights

- Has held RHH to a .212 AVG/.666 OPS and LHH to a .232 AVG/.652 OPS during his career.
- Set career bests in 2020 in ERA (0.42), opponent AVG (.114), opponent SLG (.157), opponent OBP (.253), and opponent OPS (.410)...Among A's pitchers with at least 20.0 IP in a season, his 2020 ERA is the lowest ever... Among A's pitcher with at least 75 batters faced in a season, his opponent AVG and SLG are also the lowest.
- Allowed 0.44 HR/9.0 IP in 2019, the 3rd-lowest mark among AL relievers...Allowed 0 HR in 20.1 IP with OAK.
- Recorded at least 1 SO in a career-high 21 consecutive games from 5/1-6/20/19 (36 SO, 20.0 IP).
- Local Did not allow an ER in 20 consecutive appearances (15.2 IP) from 9/12/15-4/27/16.
- Acquired by TEX with LHP Cole Hamels at the trade deadline in 2015.
- Tossed a perfect 7th inning as part of the Phillies' combined no-hitter on 9/1/14 at ATL, joining Cole Hamels, Ken Giles, and Jonathan Papelbon in the effort.
- Made his ML debut on 5/15/12 vs. HOU...Earned the win with 1.1 scoreless IP in relief.
- Pitched in the Arizona Fall League for Mesa (2010) and Scottsdale (2011)...Named an AFL Rising Star and to the All-Prospect Team in 2011.

NO-NO-NO-NO!

Four Phillies pitchers, including Jake, combined to no-hit the Braves on 9/1/14 at Turner Field. Jake tossed a perfect 7th inning in the Phillies' only combined no-hitter, the 12th of 13 no-hitters in franchise history.

MOST HOLDS, 2019-21

Rk.	Pitcher	Holds
T1.	Jake Diekman	58
T1.	Yusmeiro Petit	58
3.	Tony Watson	54
4.	Adam Ottavino	52
5.	Aaron Bummer	51

MOST PITCHING APPEARANCES, 2018-21

Rk.	Pitcher	G
1.	RHP Yusmeiro Petit	258
2.	RHP Steve Cishek	246
3.	RHP Adam Ottavino	241
T4.	LHP Andrew Chafin	240
T4.	RHP Craig Stammen	240
6.	LHP Jake Diekman	235

MAKING A DIFFERENCE

Jake was diagnosed with ulcerative colitis at 10 years old. In addition to being involved in activities for the Cohn's and Colitis Foundation of America. Jake and his wife. Amanda, founded the "Gut it Out Foundation." The foundation's mission is to connect patients and caregivers through education and inspiration in order to strengthen relationships and resources within the community.

Jake was awarded the 53rd Hutch Award by the Fred Hutchinson Cancer Research Center in Seattle in January 2018 after missing most of 2017 due to 3 surgeries to replace his colon with an internal reservoir to relieve his ulcerative colitis condition. The annual honor is given to an MLB player who best exemplifies the honor, courage and dedication of the legendary player and manager, Fred Hutchinson.

Jake Diekman, Continued

LOWEST OPPONENT AVG VS. RHH AMONG LHP FROM 2016-21

Rk.	Pitcher	Opp. AVG
1.	Josh Hader (MIL)	.147
2.	Tyler Matzek (ATL)	.169
3.	Aroldis Chapman (CHC, NYY	.180
4.	Jake Diekman (4 teams)	.183
5.	Genesis Cabrera (STL)	.183
	*Min_200 RHH faced	

Postseason Highlights

- Owns a 4.50 ERA (6 ER/12.0 IP) in 13 Postseason appearances for TEX (2015-16) and OAK (2019-20).
- Allowed 3 ER in 1.0 IP in Game 1 of the 2016 ALDS vs. TOR...In his other 12 Postseason appearances, has a 2.45 ERA (3 ER/11.0 IP).
- Made 6 consecutive scoreless appearances spanning the 2019 and '20 Postseasons, tied for the 2nd-longest streak by an OAK reliever, trailing only Chad Bradford's 7-game stretch from 2001-03.
- ♠ Made 5 consecutive scoreless appearances to begin the 2020 Postseason before allowing 2 runs in 1.0 IP in Game 4 of the ALDS at HOU.
- Made his Postseason debut in 2015 with TEX... Allowed 1 run in 6.0 IP (1.50 ERA) in 4 appearances.

2021 Highlights

- Went 3-3 with 7 saves, a 3.86 ERA and 12.31 SO/9.0 IP in 67 relief appearances for OAK (60.2 IP, 26 ER, 83 SO)... Entered the season with 7 career saves.
- Ranked 10th among AL relievers in strikeouts.
- Limited RHH to a .200 AVG/.711 OPS and LHH to a .229 AVG/.716 OPS.
- Large Threw at least 60.0 innings for the 3rd time in his career (71.0 in 2014, 62.0 in 2019).
- Made at least 60 appearances for the 6th time, all coming in the last 7 seasons with 162 games.
- Finished 17 games for OAK, the 2nd-highest total of his career (19 in 2014 with PHI).
- Recorded at least 1 SO in a season-high 14 straight appearances from 8/27-9/28 and in 13 straight from 4/12-5/12.

MOST SO/9.0 IP FROM 2012-21							
Rk.	Pitcher	SO/9					
1.	Aroldis Chapman	15.19					
2.	Craig Kimbrel	14.57					
3.	Andrew Miller	13.24					
4.	Kenley Jansen	12.76					
5.	David Robertson	11.89					
6.	Cody Allen	11.51					
7.	Hector Neris	11.48					
8.	Jake Diekman	11.47					
9.	Max Scherzer	11.36					
10.	Shane Bieber	11.33					
	*Min. 400.0 IP						

2021 Timeline

- Made his 7th Opening Day roster, his 4th consecutive.
- ♣ Allowed 4 ER in 2.2 IP over his first 3 appearances... Did not allow an ER in his next 11 outings (11.1 IP), holding his opponent scoreless in a season-best 8 consecutive appearances from 4/10-29.
- ♣ In 20 appearances from 4/10-5/31, posted a 1.83 ERA (2 ER/19.2 IP) and 27 SO...Converted 6 of his 8 save opportunities during that time.
- Recorded a 2.82 ERA (7 ER/22.1 IP) in 26 outings from 7/2-9/14.
- Made his 500th career appearance on 7/10 at TEX.

Personal

- Full name is Jacob Tanner Diekman.
- Jake his wife, Amanda, have a daughter, Palmer.
- Pitched 2 seasons at Cloud Community College in Concordia, KS...Graduated with an associate's degree in business administration.
- Let Enters 2022 as the only major league player ever to have pitched at Cloud County CC.

In the Community

- Actively involved in activities for the Cohn's and Colitis Foundation of America...Along with his wife, Amanda, founded the "Gut it Out Foundation" (see table on previous page)...Diagnosed with ulcerative colitis at 10 years old.
- Award the Hutch Award by the Fred Hutchinson Cancer Research Center in Seattle in January 2018.

Jake Diekman's Career Record

YEAR	CLUB	W-L	ERA	G-GS	CG-SHO	SV	IP	Н	R	ER	HR	НВ	BB	SO	SO/9	WHIP	AVG
2007	GCL Phillies	1-3	2.92	10-7	0-0	0	37.0	29	12	12	2	3	13	35	8.51	1.14	.209
	Williamsport	2-1	2.25	3-3	0-0	0	16.0	10	4	4	0	1	8	11	6.19	1.13	.189
2008	Lakewood	3-5	5.42	19-19	0-0	0	96.1	120	72	58	4	5	47	53	4.95	1.73	.310
	Williamsport	1-4	4.40	8-8	1-0	0	45.0	41	24	22	4	1	25	43	8.60	1.47	.246
2009	Lakewood	2-0	4.04	32-2	0-0	2	55.2	59	32	25	3	0	28	52	8.41	1.56	.266
2010	Lakewood	2-0	1.90	21-0	0-0	0	23.2	16	11	5	0	5	15	30	11.41	1.31	.178
	Clearwater	0-2	3.66	24-0	0-0	0	32.0	22	20	13	2	6	23	26	7.31	1.41	.195
2011	Reading	0-1	3.05	53-0	0-0	3	65.0	47	29	22	3	5	44	83	11.49	1.40	.199
2012	Lehigh Valley	1-1	1.69	25-0	0-0	7	26.2	19	5	5	0	2	13	37	12.49	1.20	.196
	PHILADELPHIA	1-1	3.95	32-0	0-0	0	27.1	25	17	12	1	3	20	35	11.52	1.65	.234
2013	Lehigh Valley	1-0	5.70	30-0	0-0	11	30.0	31	22	19	1	1	24	37	11.10	1.83	.270
	PHILADELPHIA	1-4	2.58	45-0	0-0	0	38.1	34	15	11	1	0	16	41	9.63	1.30	.234
2014	PHILADELPHIA	5-5	3.80	73-0	0-0	0	71.0	66	36	30	4	3	35	100	12.68	1.42	.248
2015	PHILADELPHIA	2-1	5.15	41-0	0-0	0	36.2	40	23	21	3	2	24	49	12.03	1.75	.268
	Lehigh Valley	0-0	0.00	6-0	0-0	3	7.0	5	0	0	0	0	1	7	9.00	0.86	.208
	TEXAS	0-0	2.08	26-0	0-0	0	21.2	13	5	5	2	1	7	20	8.31	0.92	.169
2016	TEXAS	4-2	3.40	66-0	0-0	4	53.0	36	22	20	4	3	26	59	10.02	1.17	.189
2017	Frisco	1-0	1.80	5-1	0-0	0	5.0	3	1	1	0	0	0	6	10.80	0.60	.176
	Round Rock	0-0	0.00	1-0	0-0	0	1.1	0	0	0	0	0	0	2	13.50	0.00	.000
	TEXAS	0-0	2.53	11-0	0-0	- 1	10.2	4	3	3	1	0	10	13	10.97	1.31	.121
2018	TEXAS	1-1	3.69	47-0	0-0	2	39.0	31	18	16	2	3	23	48	11.08	1.38	.215
	ARIZONA	0-1	7.53	24-0	0-0	0	14.1	18	15	12	2	3	8	18	11.30	1.81	.300
2019	KANSAS CITY	0-6	4.75	48-0	0-0	0	41.2	33	23	22	3	8	23	63	13.61	1.34	.212
	OAKLAND	1-1	4.43	28-0	0-0	0	20.1	16	11	10	0	3	16	21	9.30	1.57	.222
2020	OAKLAND	2-0	0.42	21-0	0-0	0	21.1	8	2	1	1	1	12	31	13.08	0.94	.114
2021	OAKLAND	3-3	3.86	67-0	0-0	7	60.2	47	29	26	10	4	34	83	12.31	1.34	.211
Major	League Totals	20-25	3.73	529-0	0-0	14	456.0	371	219	189	34	34	254	581	11.47	1.37	.219
Minor	League Totals	14-17	3.80	237-40	1-0	26	440.2	402	232	186	19	29	241	422	8.62	1.46	.242

2007: Signed by the Philadelphia Phillies as a 30th-round selection in the June Draft (signed by Jeff Lafferty); 2015: Acquired by the Texas Rangers with LHP Cole Hamels and cash considerations in exchange for RHP Jared Eickhoff, LHP Matt Harrison, C Jorge Alfaro, minor league RHPs Alec Asher and Jake Thompson, and minor league OF Nick Williams, 7/31; 2016: On disabled list due to a lacerated left index finger, 7/6-21; 2017: On disabled list, 2/14-8/31; 2018: Acquired by the Arizona Diamondbacks in exchange for minor league RHP Wei-Chieh Huang and a player to be named later (minor league LHP Joshua Javier), 7/31; 2019: Signed by the Kansas City Royals as a free agent, 2/13; Acquired by the Oakland A's in exchange for minor league RHP Ismael Aquino and minor league OF Dairon Blanco, 7/27; Signed by the Oakland A's as a free agent, 12/3; 2022: Signed by the Boston Red Sox as a free agent, 3/16

Postseason	Record
------------	--------

FUSE	season nec	JI U															
		W-L	ERA	G-GS	CG-SHO	SV	IP	Н	R	ER	HR	HB	BB	SO	SO/9	WHIP	AVG
		0-0	4.50	13-0	0-0	1	12.0	10	6	6	2	1	4	11	8.25	1.17	.222
Wild	Card Recor	ď															
YEAR	CLUB	W-L	ERA	G-GS	CG-SHO	SV	IP	Н	R	ER	HR	HB	BB	SO	SO/9	WHIP	AVG
2019	OAK vs. TB	0-0	0.00	1-0	0-0	0	0.1	0	0	0	0	0	0	0	0.00	0.00	.000
2020	OAK vs. CWS	0-0	0.00	3-0	0-0	1	1.2	0	0	0	0	0	2	1	5.40	1.20	.000
Wild C	ard Totals	0-0	0.00	4-0	0-0	1	2.0	0	0	0	0	0	2	1	4.50	1.00	.000
Divis	ion Series I	Reco	rd														
YEAR	CLUB	W-L	ERA	G-GS	CG-SHO	SV	IP	Н	R	ER	HR	HB	BB	SO	SO/9	WHIP	AVG
2015	TEX vs. TOR	0-0	1.50	4-0	0-0	0	6.0	2	1	1	0	0	0	5	7.50	0.33	.105
2016	TEX vs. TOR	0-0	27.00	2-0	0-0	0	1.0	5	3	3	1	0	2	1	9.00	7.00	.625
2021	OAK vs. HOU	0-0	6.00	3-0	0-0	0	3.0	3	2	2	1	1	0	4	12.00	1.00	.250
Divisio	n Series Totals	0-0	5.40	9-0	0-0	0	10.0	10	6	6	2	1	2	10	9.00	1.20	.256

Career Single-Game Highs

INNINGS: 2.0, 15x, last 8/23/20 vs. LAA; STRIKEOUTS: 5, 7/3/13 at PIT; HITS: 5, 9/25/14 at MIA; RUNS: 4, 8x, last 8/7/18 at ARI; WALKS: 4, 9/22/12 vs. ATL; HOME RUNS: 2, 9/23/21 vs. SEA; SCORELESS INNINGS STREAK: 22.0, 9/16/19-9/19/20

Major League Firsts

APPEARANCE: 5/15/12 vs. HOU (1.0 IP, entered with 2 outs in the 9th inning); STRIKEOUT: 5/15/12 vs. HOU (Marwin Gonzalez, swinging); WIN: 5/15/12 vs. HOU (1.1 IP); SAVE: 6/9/16 vs. HOU (1.0 IP)



Bats: Right • Throws: Right • Height: 5-11 • Weight: 195

Opening Day Age: 23 • MLB Service: None

Born: 7/27/1998 in San Andres, Colombia

Resides: Miami, FL

Acquired: From the Los Angeles Dodgers

in a 5-player trade on 2/10/2<u>020</u>

Contract Status: Signed through 2022



The Rundown

- Let entering his 6th professional season, his 3rd in the Red Sox organization.
- Added to the 40-man roster on 11/19/21.
- Spent his first 2 seasons in the Reds organization (2017-18) after signing as the 32nd overall selection in the 2017 June Draft...Acquired by LAD in a 7-player trade on 12/21/18 and by BOS in a 5-player trade on 2/10/20.
- Has made 267 starts at SS and 103 at 2B.
- ♣ Begins 2022 ranked by *Baseball America* as the Sox' No. 6 prospect...Also ranked as one of his organization's top prospects entering 2018 (No. 11, CIN), 2019 (No. 13, LAD), 2020 (No. 3, BOS), and 2021 (No. 2, BOS).
- ♣ MLB.com ranked Jeter as the No. 49 prospect in baseball entering the 2021 season...Was also ranked by *Baseball America* as baseball's No. 86 prospect in 2020 and the No. 71 prospect in 2021.
- Is 87-for-113 (77%) in stolen base attempts...Stole 18+ bases in each of the last 4 minor league seasons, including a career-high 37 in 2018 with Single-A Daytona.

Additional Career Highlights

- Spent the 2020 season at the Red Sox' Alternate Training Site.
- ♦ Was 1 of only 4 minor leaguers to hit 30+ HR and steal 60+ bases in 2018 and 2019 combined...Was the only player with 35+ HR and 60+ steals in that time.
- Named a 2019 Baseball America High Class A All-Star, as well as a California League mid- and post-season All-Star with Rancho Cucamonga.
- Split the 2019 season between High-A Rancho Cucamonga (107 G) and Double-A Tulsa (12 G) and hit .276 (127-for-460) with an .888 OPS, 35 2B, 24 HR, 24 SB, 86 RBI, and 92 runs scored.
- Was 1 of only 10 minor league players with at least 20 HR and 20 SB in 2019...Led that group in doubles (35).
- Promoted to Double-A Tulsa on 8/20/19, where he spent the remainder of the season and hit .333 (16-for-48) with 5 HR and 11 RBI in only 12 games.
- In 2019, led the California League in doubles (33)...Also led LAD minor leaguers with 63 XBH and ranked among the top 5 in doubles (2nd, 35), total bases (2nd, 242), RBI (3rd, 86), runs (3rd, 92), HR (T-4th, 24), and steals (T-4th, 24).

BASEBALL AMERICA'S TOP RED SOX PROSPECTS

Rk.	Player	Pos.
1.	Marcelo Mayer	SS
2.	Triston Casas	1B
3.	Nick Yorke	2B
4.	Jarren Duran	OF
5.	Brayan Bello	RHP
6.	Jeter Downs	INF

AMERICAN IDOL

Downs's mother chose the name "Jeter" in honor of former shortstop Derek Jeter, though his father was a Red Sox fan. Jeter's first encounter with the former New York Yankee came in early February 2020 on a road in South Florida. "I was driving, me and my brother were driving to go to train," Downs says. "We're in traffic. My brother sees this Range Rover pulling up. He was like, 'Oh my God, is that Jeter?' He honks and I wave at him. I'm doing training with Raul Ibañez, [Jeter's former teammate]. I called Raul and said, 'Tell [Derek] Jeter that the kid he was waving at was Jeter [Downs].' So then he told him that and it was pretty cool that I met him that way. A couple days later, the Marlins had an event at Topgolf. One of my friends was there. He FaceTimed me with Jeter on the phone. We talked for like two minutes. It was [surreal]. I've idolized him my whole life. It was finally good to meet him and talk to him a little bit. It was definitely special."

2021 Highlights

- 🦶 Attended Major League Spring Training camp as a non-roster invitee...Hit .278 (5-for-18) with 2 HR and 5 RBI in 19 Grapefruit League games.
- Spent the entire season with Worcester, his first experience at the Triple-A level...Prior to 2021, had played in just 12 games at the Double-A level, with Tulsa in the LAD system in 2019.
- Made 78 starts at SS and 21 at 2B.
- Ranked 2nd on the club in games played (99), at-bats (357), and plate appearances (405).
- Was 18-for-21 (85.7%) in stolen base attempts... Ranked T-2nd among Red Sox minor leaguers in steals.
- Played for Colombia in the WBSC Americas Olympic Baseball Qualifier, starting at SS in the club's loss to Venezuela on 6/1.
- Selected to the 2021 SiriusXM All-Star Futures Game at Coors Field on 7/11...Went 1-for-2 with a 2-run double and scored once.
- Homered twice on 6/13 at Syracuse, his 3rd career multi-HR game (did so twice in 2019).
- Recorded a season-high 4 RBI on 7/30 vs. Buffalo. going 2-for-4 with a double and a HR.
- Following the season, played in 16 games for Scottsdale in the Arizona Fall League...Ranked 2nd on the team in HR (5), RBI (14), walks (14), and steals (tied, 4)...Made 8 starts at 2B, 5 at SS, and 3 at DH.
- Homered in 5 consecutive games for Scottsdale from 10/15-25...Drew at least 1 walk in each of his first 10 games...In 9 October games, recorded a .500 OBP.

NATIONAL RECOGNITION

In 2021, Jeter played for Colombia in their WBSC Americas Olympic Qualifier game against Venezuela, starting at shortstop. He was also selected to play for the AL team in the SiriusXM All-Star Futures Game at Coors Field.

HIGH FIVE

From October 15-25, 2021, Jeter homered in 5 consecutive games for Scottsdale in the Arizona Fall League, totaling 12 RBI in that span.

Game	Stats
10/15 at Glendale	1-for-3, HR, RBI, BB
10/19 at Glendale	1-for-5, HR, 3 RBI, BB
10/20 vs. Mesa	2-for-4, HR, RBI, BB
10/22 vs. Peoria	1-for-4, HR, 3 RBI, BB
10/25 vs. Glendale	1-for-3, HR, 4 RBI, BB

Personal

- Full name is Jeter Deion Downs...His mother chose the name "Jeter" in honor of former shortstop Derek Jeter.
- His brother, Jerry, was in the Red Sox system from 2015-21 after being selected by the club in the 2015 June Draft...Jerry played 91 games for High Point in the independent Atlantic League in 2021.
- Graduated from Pace High School (Miami, FL).

Jeter Downs's Career Record

YEAR	CLUB	AVG	G	AB	R	Н	2B	3B	HR	RBI	SH	SF	HB	BB	SO	SB	CS	OBP	SLG	OPS
2017	Billings	.267	50	172	31	46	3	3	6	29	- 1	5	4	27	32	8	5	.370	.424	.795
2018	Dayton	.257	120	455	63	117	23	2	13	47	2	1	14	52	103	37	10	.351	.402	.753
2019	Rancho Cucamono	a .269	107	412	78	111	33	4	19	75	2	7	4	54	97	23	8	.354	.507	.862
	Tulsa	.333	12	48	14	16	2	0	5	11	0	0	2	6	10	- 1	0	.429	.688	1.116
2020									0	id Not	Play									
2021	Worcester	.190	99	357	39	68	9	0	14	39	- 1	5	4	38	131	18	3	.272	.333	.605
Minor	League Totals	.248	388	1444	225	358	70	9	57	201	6	18	28	177	373	87	26	.338	.427	.765

2017: Signed by the Cincinnati Reds as a competitive-balance Round A selection (32nd overall) in the June Draft (signed by Hector Otero); 2018: Acquired by the Los Angeles Dodgers with RHP Homer Bailey and RHP Josiah Gray in exchange for OF Yasiel Puig, OF Matt Kemp, LHP Alex Wood, C Kyle Farmer, and cash, 12/21; 2020: Acquired by the Boston Red Sox with OF Alex Verdugo and C/INF Connor Wong in exchange for OF Mookie Betts, LHP David Price, and cash, 2/10

40 JARREN DURAN OF

Bats: Left • Throws: Right • Height: 6-2 • Weight: 202

Opening Day Age: 25 • MLB Service: 80 days

Born: 9/5/1996 in Corona, CA **Resides:** Buena Park. CA

Acquired: Selected in the 7th round of the 2018 June Draft


Contract Status: Signed through 2022



- Large Entering his 5th professional season, his 3rd in Major League Spring Training camp.
- Made his ML debut in 2021 (33 games).
- Began his professional career as a 2nd baseman, but transitioned to the outfield during his 1st season (2018)...Between the majors and minors, has made 217 starts in CF, 37 in RF, 20 at 2B, and 3 in LF.
- Let 18 88-for-115 (76.5%) in stolen base attempts during his career, including 2-for-3 in the majors.
- Begins 2022 ranked by *Baseball America* as the No. 91 prospect in baseball...Was ranked as high as No. 37 in 2021...Also ranked one of the Sox' top 5 prospects entering 2020 (No. 5), 2021 (No. 5), and 2022 (No. 4).
- Rated by *Baseball America* as the fastest baserunner in the Sox organization entering 2019, '21, and '22, as well as the best athlete in '19 and best hitter for average in '20.

Additional Career Highlights

- Named an MiLB.com Organization All-Star 3 times: 2018, '19, and '21.
- Named by Baseball America the 2019 High Class A Player of the Year...Also recognized as a High Class A All-Star in 2019 and a Short-Season All-Star in 2018.
- Tabbed a 2019 Carolina League mid-season All-Star.
- Named the Red Sox' 2019 Minor League Base Runner of the Year after leading BOS farmhands with 46 steals... Also led Sox minor leaguers that season in hits (157), runs (90), and triples (tied, 8).
- Selected as a 2019 Arizona Fall League Fall Star.
- Played in the SiriusXM All-Star Futures Game on 7/7/19 at Progressive Field (1-for-2, SB).
- Named Carolina League Player of the Week for 5/12-18/19.
- ♦ Was leading all of MiLB in AVG (.387) and OBP (.456) at the time he was promoted to Double-A Portland on 6/3/19, and was hitting .404 through 5/30.
- Named Red Sox Minor League Base Stealer of the Month for July 2018, Base Runner of the Month for August/ September 2018, and Hitter of the Month for May 2021.
- Has stolen multiple bases in a game 17 times.
- Was 1 of only 16 minor leaguers to steal at least 70 bases in 2018 and 2019 combined...Among that group, ranked 1st in AVG (.322) and triples (19).
- Following the 2020 season, helped Caguas win the Puerto Rican Winter League title...Named MVP of the championship series...Also was named a Caribbean Series All-Star after helping lead Puerto Rico to the title game.



	Player	2021 Levels
15.	SS Marcelo Mayer	FCL Red Sox
19.	1B/3B Triston Casas	Portland/Worcester
31.	2B Nick Yorke	Salem/Greenville
91.	OF Jarren Duran	Worcester/Boston

SEAL THE DEAL

During spring training in 2021, Jarren shared with MLB.com's Jon Paul Morosi that he once contemplated becoming a U.S. Navy SEAL. "I don't like to quit," Duran said. "That's a big thing when I've seen them. If you want to succeed, you can't quit. That inspired me. These guys just don't quit. They're winners. That's their thing: 'I'm going to win at everything I do.' ... The brotherhood they have is inseparable. It can't be compared to anybody, because you have to trust the person to your left and right with your life ... The hard work those guys do—and the great things they do for us—was a huge inspiration to me."

2021 Highlights

- Made his ML debut, appearing in 33 games over 2 stints with BOS after the All-Star break...Had never played above Double-A prior to 2021.
- Made 25 starts in CF and 1 in LF...Recorded 1 OF assist (7/24 vs. NYY in CF).
- Led the Red Sox in sprint speed (29.3 feet/second).
- Was part of the Sox' roster for the AL Wild Card Game but did not play.
- Also played 60 games for Triple-A Worcester, batting .258 (63-for-244) with an .873 OPS and 16 steals in 19 attempts...His stolen base success rate of 84.2% was the best of his career.
- Led Worcester with 16 HR.
- Was the only Red Sox farmhand to hit at least 15 HR and steal at least 15 bases in 2021...Was 1 of 8 players to reach those totals at the Triple-A level.
- For the WooSox, had an OPS above .850 against both RHP (.868) and LHP (.886).
- Played for Team USA in the WBSC Americas Olympic Qualifier in May and June (7-for-19, 1 2B, 1 3B, 1 BB, 3 R, 1 SB).

HIT AND RUN

Despite playing in only 60 minor league games last season, Jarren was the only Red Sox farmhand to hit at least 15 HR and steal at least 15 bases in 2021. He was 1 of 8 players to reach those totals in Triple-A.

2021 Timeline

- Attended ML Spring Training camp as a non-roster invitee...Batted .340 (16-for-47) with a 1.069 OPS.
- Opened the season at the Sox' Alternate Training Site.
- Played 46 games for Triple-A Worcester from 5/4-7/13.
- Earned Red Sox Minor League Hitter of the Month honors for May...Hit .278 (20-for-72) with a .991 OPS, 7 HR, and 12 RBI in 18 games...Named to MLB.com's Prospect Team of the Week for 5/10-16.
- Through June, had a .283/.378/.610/.988 batting line with 15 HR in 38 games...Recorded 3 multi-HR games, going 5-for-5 with 2 HR on 5/22 vs. Buffalo.
- Selected to the ML roster on 7/16.
- Made his ML debut on 7/17 at NYY...Started in CF and singled off Gerrit Cole in the 2nd inning (1-for-2, 1 R, 1 BB).
- Was the 1st Red Sox to record a hit on the 1st pitch of his 1st big league PA since 2010, when Daniel Nava (6/12 vs. PHI) and Yamaico Navarro (8/20 vs. TOR) both did so.
- 4 Hit his 1st major league HR on 7/19 against TOR in Dunedin, a 2-run HR to LF in the 1st inning.
- On 7/28 vs. TOR, tripled and scored on an error... Needed just 11.11 seconds to reach 3rd base.
- Missed 20 games over 2 stints on the COVID-19 Related IL (8/6-7 and 9/3-22)...Optioned to Worcester on 9/23.

MLB'S FASTEST HOME-TO-THIRD **TIMES IN 2021**

Rk.	Player (Club)	Game	Sec.
1.	Billy Hamilton (CWS)	5/17 at MIN	10.96
2.	Billy Hamilton (CWS)	5/12 vs. MIN	11.03
3.	Trea Turner (WSH)	6/30 vs. TB	11.08
4.	Jazz Chisholm Jr. (MIA)	9/3 vs. PHI	11.09
5.	Jarren Duran (BOS)	7/28 vs. TOR	11.11

WOO-ING THE CROWD

Jarren began 2021 by going 0-for-11 in his first 3 games. In his next 35 games with Triple-A Worcester from 5/7-6/30, he hit .304 (45-for-148) with 10 steals, 15 HR, and a 1.054 OPS. At the time of his selection to the ML club on 7/16, he ranked among Triple-A East leaders in HR (3rd, 15), SLG (5th, .561), and runs (T-5th, 37). He was 1 of 4 minor leaguers with 15+ HR and 10+ steals as of his selection.

Personal

- Full name is Jarren William Duran.
- Played 3 seasons as a 2nd baseman at California State University, Long Beach (2016-18)...Left school ranked 4th in program history with 49 steals...Earned 2nd Team All-Big West honors in 2017...In 2018, led the conference in steals (17) and led LBSU in hits (67) and runs (42).
- Graduated in 2015 from Cypress High School in CA.

In the Community

As part of the Red Sox Rookie Development Program, visited patients at Boston Children's Hospital on 1/15/20.

Jarren Duran's Career Record

YEAR	CLUB	AVG	G	AB	R	Н	2B	3B	HR	RBI	SH	SF	HB	BB	SO	SB	CS	OBP	SLG	OPS
2018	Lowell	.348	37	155	28	54	5	10	2	20	0	1	1	11	26	12	4	.393	.548	.941
	Greenville	.367	30	128	24	47	9	1	1	15	0	0	1	5	22	12	6	.396	.477	.872
2019	Salem	.387	50	199	49	77	13	3	4	19	0	1	3	23	44	18	5	.456	.543	.998
	Portland	.250	82	320	41	80	11	5	1	19	3	1	5	23	84	28	8	.309	.325	.634
2020									D	id Not	Play									
2021	Worcester	.258	60	244	46	63	11	2	16	36	0	1	8	30	66	16	3	.357	.516	.873
	BOSTON	.215	33	107	17	23	3	2	2	10	0	1	0	4	40	2	1	.241	.336	.578
Major	League Totals	.215	33	107	17	23	3	2	2	10	0	1	0	4	40	2	1	.241	.336	.578
Minor	League Totals	.307	259	1046	188	321	49	21	24	109	3	4	18	92	242	86	26	.372	.463	.834

2018: Signed by the Boston Red Sox as a 7th-round selection in the June Draft (signed by Justin Horowitz); 2021: On the COVID-19 Related Injured List, 8/6-7 and 9/3-22

Wild Card Record

YEAR	CLUB	AVG	G	AB	R	Н	2B	3B	HR	RBI	SH	SF	HB	BB	SO	SB	CS	OBP	SLG	OPS
2021	BOS vs. NYY	-	0	0	0	0	0	0	0	0	0	0	0	0	0	0	0	-	-	-

Career Fielding Record

POS	PCT.	G	GS	PO	Α	Е	TC	DP
OF	1.000	29	26	47	1	0	47	1

Career Single-Game Highs

HITS: 2, 5x, last 8/13/21 vs. BAL: DOUBLES: 1, 3x, last 8/20/21 vs. TEX: HOME RUNS: 1, 2x, last 8/4/21 at DET: RBI: 2, 3x, last 8/13/21 vs. BAL: RUNS SCORED: 3, 8/26/21 vs. MIN; WALKS: 1, 4x, last 8/29/21 at CLE; STRIKEOUTS: 3, 3x, last 8/12/21 vs. TB; STOLEN BASES: 1, 2x, last 8/29/21 at CLE: HITTING STREAK: 4, 8/13-20/21; EJECTIONS: None

Home Run Notes

MULTI-HOME RUN GAMES (0); LEADOFF (0); GRAND SLAMS (0); PINCH-HIT (0); EXTRA-INNING (0); GAME-ENDING (0); INSIDE-THE-PARK (0)

Major League Firsts

GAME: 7/17/21 at NYY (start in CF); HIT: 7/17/21 at NYY off Gerrit Cole (single, 2nd inning); HOME RUN: 7/19/21 at TOR off Ross Stripling (2-run, 1st inning); GAME-ENDING RBI: N/A

17 NATHAN EOVALDI

Bats: Right • Throws: Right • Height: 6-2 • Weight: 208
Opening Day Age: 32 • MLB Service: 10 years. 13 days

Born: 2/13/1990 in Houston, TX **Resides:** Friendswood, TX

Acquired: Signed as a free agent on 12/6/2018

Contract Status: Signed through 2022



- Enters his 15th professional season, his 5th in the Red Sox organization.
- Made the first Opening Day starts of his career in 2020 and 2021.
- In 2021, finished 4th in AL Cy Young Award voting, earned his 1st All-Star Game selection, reached 10 years of MLB service, and was named Red Sox Pitcher of the Year by the Boston Baseball Writers.
- Was selected by the Dodgers in the 11th round of the 2008 June Draft...Has pitched in the majors for LAD (2011-12), MIA (2012-14), NYY (2015-16), TB (2018), and BOS (2018-21).
- Was traded from the Rays to the Red Sox in July 2018, then signed with BOS as a free agent the following off-season after helping the club win the World Series.
- Las undergone 2 Tommy John surgeries (see table on right)...Missed the entire 2017 season on the DL.
- His fastball has averaged 96.2 mph during his career (source: FanGraphs).
- Was the Red Sox' nominee for the 2021 Roberto Clemente Award...Will continue to serve as the Red Sox' Jimmy Fund captain in 2022.

Additional Career Highlights

- Selected to the Dodgers' roster on 8/6/11 and made his ML debut that night at ARI, earning the win and going 1-for-2 (5.0 IP, 2 ER)...Was the 1st Dodger to record a win and a hit in his ML debut since Doug Rau on 9/2/72 at STL...Singled off Joe Saunders in his 1st at-bat.
- Traded to MIA on 7/25/12 and to NYY on 12/19/14... Went 14-3 for the Yankees in 2015, with his .824 win leading the AL...Recorded a career-best 9-game win streak spanning 13 starts from 6/20–8/30/15.
- On 5/18/16 at ARI, yielded a double to start the game before retiring his final 18 batters...Was the 1st NYY pitcher to go 6.0+ IP and allow 1 or 0 baserunners since Mike Mussina lost his perfect game after 26 BF on 9/2/01 at BOS.
- Acquired by the Rays on 2/16/17 but spent the entire 2017 season recovering from Tommy John surgery...Made rehab appearances in the minors in September.
- In his first ML outing since his Tommy John surgery, threw 6.0 hitless innings on 5/30/18 at OAK (70 pitches).
- Acquired by BOS on 7/25/18...Began his Sox career with a 15.0-inning scoreless streak and became the 3rd Red Sox pitcher in the Live Ball Era to hold his opponent scoreless in each of his first 2 starts with the club (also "Boo" Ferris in 1945 and Vaughn Eshelman in 1995).



(
Stat	AL	MLB								
1.64 BB/9.0 IP	1st	1st								
5.88 SO/BB	1st	1st								
3.02 FIP	1st	3rd								
0.90 HR/9.0 IP	4th	11th								
29.7 hard-hit %	5th	16th								
49 pitchers recorded	d 200.0+ IP in	2020-21								

PITCHING LEADERS IN FANGRAPHS' WAR, 2020-21

Rk.	Pitcher	fWAR
1.	Corbin Burnes (MIL)	9.9
2.	Zack Wheeler (PHI)	9.2
3.	Jacob deGrom (NYM)	7.5
4.	Max Scherzer (WSH/LAD)	7.2
5.	Brandon Woodruff (MIL)	6.8
6.	Gerrit Cole (NYY)	6.7
7.	Nathan Eovaldi (BOS)	6.5

LOWEST POSTSEASON WHIP, RED SOX HISTORY (MIN. 25.0 IP)

111	D JOX IIIJIOKI (I	WIII 4. 23	,
Rk.	Pitcher	Inn.	WHIP
1.	Jonathan Papelbon	27.0	0.81
2.	Babe Ruth	31.0	0.94
3.	Nathan Eovaldi	43.0	0.98
4.	Cy Young	34.0	1.03
	Source: Elias Sport	s Bureau	

MOST STARTS IN THE MAJORS AFTER UNDERGOING MULTIPLE TOMMY JOHN SURGERIES

Nathan underwent Tommy John surgery as a junior in high school on 5/27/07, and again on 8/19/16. He became the 32nd player to pitch in the majors after multiple Tommy John surgeries, and only the 12th to *start* a major league game after doing so.

Pitcher	Surgeries	Starts
LHP Chris Capuano	2002, 2008	109
RHP Tyler Chatwood	2006, 2014	82
RHP Nathan Eovaldi	2007, 2016	74

Compiled by Jon Roegele (Hardball Times/Fangraphs)

	EOVALDI 2 2018 WOKLD SEKIES										
Gm.	Pitches	Notes									
1	16	Perfect 8th inning									
2	13	Perfect 8th inning									
3	97	6.0+ IP, 3 H, 2 R/1 ER, BB, 5 SO									

- Made his Sox debut on 7/29/18 vs. MIN (7.0 IP, 4 H, 0 R, O BB, 5 SO)...Prior to Eovaldi, the last Red Sox pitcher with 0 BB over 7.0+ scoreless IP in his team debut was King Brady on 10/5/1908 vs. the New York Highlanders.
- Held NYY to 3 hits on 8/4/18 and 2 on 9/18/18... Was the 1st Red Sox with consecutive scoreless starts and 3 hits or fewer allowed vs. NYY since Smoky Joe Wood (1911).
- On 4/23/19, underwent right elbow arthroscopy and loose body removal...The surgery was performed by Dr. Christopher Ahmad at New York-Presbyterian Hospital.
- Walked only 7 of his 199 batters faced in 2020 (48.1 IP)...His career-high 7.43 SO/BB ratio ranked 7th in MLB.
- Made his 1st career Opening Day start on 7/24/20 vs. BAL (6.0 IP, 1 R)...It marked the 20th time a Sox pitcher earned a win after throwing at least 6.0 innings and allowing 1 run or fewer in the club's 1st game of the season.
- Named a 2010 California League mid-season All-Star with High-A Inland Empire and a 2011 Southern League midseason and postseason All-Star with Double-A Chattanooga.

Postseason Highlights

- The Red Sox are 5-1 in his Postseason starts, winning each of the first 5 before losing 2021 ALCS Game 6...It marks the only time the Red Sox have won each of a pitcher's first 5 Postseason starts for the club.
- Ranks tied for 5th in Sox history with 4 Postseason wins (see table above).
- Joins Josh Beckett as 1 of only 2 pitchers to throw 5.0+ innings and allow 2 runs or fewer in each of their first 4 Postseason starts for the Red Sox.
- Made his Postseason debut in 2018...Won both of his starts and made 4 relief appearances, posting a 1.61 ERA (4 ER/22.1 IP) with 16 SO and 3 BB.
- Started and won Game 3 of the 2018 ALDS at Yankee Stadium (7.0 IP, 5 H, 1 R, 0 BB, 5 SO)...Became only the 7th Red Sox pitcher to throw 7.0+ innings, issue 0 BB, and give up 1 or 0 runs in a Postseason game.
- Is 1 of 21 pitchers in MLB history to throw 7.0+ IP, issue 0 BB, and allow 1 or 0 runs in a Postseason debut, and the 3rd Sox pitcher to do so (also Dutch Leonard and Rube Foster in 1915).
- Started and won Game 3 of the 2018 ALCS at HOU (6.0) IP, 2 R)...Became the 4th pitcher to throw 6.0+ innings and allow 2 runs or fewer in each of his first 2 career Postseason outings, both for BOS...The others are Dutch Leonard (1915-16), Babe Ruth (1916-18), and Jim Lonborg (1967).
- In Game 3 of the 2018 World Series at LAD, threw 97 pitches in relief during the Sox' 3-2, 18-inning loss (6.0 IP, 3 H, 2 R, 1 ER, 1 BB, 5 SO)...The only other Red Sox to throw 6.0+ innings of relief in a playoff game are Pedro Martinez (6.0, 1999 ALDS-G5), Charley Hall (8.0, 1912 WS-G7), Ray Collins (7.0, 1912 WS-G6), and Cy Young (7.0, 1903 WS-G3).

MOST POSTSEASON WINS FOR THE RED SOX

Rk.	Pitcher	Wins
T1.	Jon Lester	6
T1.	Pedro Martinez	6
T1.	Curt Schilling	6
4.	Josh Beckett	5
T5.	Nathan Eovaldi	4
T5.	Derek Lowe	4

POSTSEASON LEGEND

Nathan made his Postseason debut in 2018, when he posted a 1.61 ERA in 6 appearances, including 2 starts (both wins). In the World Series, he threw a perfect 8th inning in Game 1 and again in Game 2. He threw 97 pitches in relief in Game 3, allowing 1 run (unearned) in the 12th-17th innings before giving up a walk-off HR to Max Muncy in the 18th, the longest game in World Series history.

2021 Highlights

- Finished 4th in AL Cy Young Award voting and 15th in MVP voting, his first time receiving votes for either award.
- Named Red Sox Pitcher of the Year by the Boston BBWAA.
- Made his 1st All-Star Game appearance (MLB selection).
- Reached 10 years of MLB service.
- Nas the Red Sox' Opening Day starter for the 2nd consecutive season.
- Led the Sox in starts (32) and innings (182.1), both the 2nd-highest season totals of his career.
- His 5.57 SO/BB ratio also was the 2nd-highest of his career...In his final 17 starts (beginning 6/26), had a ratio of 7.31 (117 SO, 16 BB), the highest mark in the majors during that time (min. 50.0 IP).
- Led qualified pitchers in walk rate (4.6%) and BB/9.0 IP (1.73)...Also led qualified AL pitchers with a career-best 2.79 FIP.
- Made 28 starts of 5.0+ innings, tied for 3rd-most in the AL behind only Frankie Montas and José Berríos (29 each)...Allowed 1 or 0 runs in 13 of those outings.
- Made 5 scoreless starts...Made 6 starts of 7.0+ innings and 1 or 0 runs, tied for most in the AL.
- Posted a 3.47 ERA in 19 home starts (44 ER/114.0) IP), including a 2.39 ERA in his final 10 (17 ER/64.0 IP).
- Threw the Sox' fastest 2 pitches of 2021 (100.7, 100.6)...Averaged between 97-98 MPH with his 4-seam fastball for a 6th consecutive season (97.1).
- Had a 3.66 ERA before the All-Star break (42 ER/103.1 IP) and a 3.87 ERA after (34 ER/79.0 IP)...Posted a 4.50 ERA in May, but a sub-4.00 ERA in April (3.63), June (3.00), July (3.82), August (3.72), and September (3.94).

HIGHEST AVERAGE FASTBALL VELOCITY, 2011-2021

Rk.	Pitcher	Velo
1.	Gerrit Cole (PIT/HOU/NYY)	96.3
2.	Nathan Eovaldi (5 teams)	96.2
3.	Zack Wheeler (NYM/PHI)	95.9
4.	Jacob deGrom (NYM)	95.5
5.	James Paxton (SEA/NYY)	95.3
	Min. 750.0 IP (source: FanGraphs)	

2021 Timeline

- In spring training, made 4 Grapefruit League starts and went 1-0 with a 6.60 ERA (11 ER/15.0 IP).
- Made his 6th Opening Day roster (also 2014-16 and '19-20) and his 2nd Opening Day start (also 2020).
- Became only the 3rd pitcher to start consecutive Opening Day games for the Sox and allow 1 or 0 runs over 5.0+ IP in both, joining Pedro Martinez (2000-01) and Frank Sullivan (1955-56).
- Was 1 of 16 pitchers to start on Opening Day in both 2020 and 2021, but 1 of only 3 to allow 1 or 0 runs in each (also Jacob deGrom-NYM and German Márquez-COL).
- Library Did not allow his 1st HR until 5/22 at PHI, his 10th start of the season...It snapped his longest career homerless streak at 68.0 IP, spanning 13 starts and 283 batters faced dating back to 9/12/20 vs. TB.
- Pitched a scoreless 4th inning at the All-Star Game on 7/13 at COL, earning a hold (1.0 IP, 1 H) to help the AL earn a 5-2 win.
- ♣ Beginning 8/11, threw 5.0+ innings, allowed 3 ER or fewer, and issued 2 BB or fewer in 8 consecutive starts... In that time (8/11-9/19), posted a 2.27 ERA with a 1.03 WHIP and a .225 opponent AVG (47.2 IP, 12 ER, 41 H).
- Reached 10 years of MLB service on 9/6.
- Made his 200th career start on 9/24 vs. NYY.
- Threw 6.0 scoreless innings in his final start (9/29 at BAL). POSTSEASON: Made 5 appearances (4 starts)...Went 2-2 with a 4.79 ERA (11 ER/20.2 IP).
- Posted a 3.15 ERA (7 ER/20.0 IP) with 23 SO and 3 BB during his 4 starts...The Red Sox were 3-1 in his starts.
- Tossed at least 5.0 innings and allowed 3 runs or fewer in each of his first 3 starts, all Red Sox wins.
- Started the Wild Card Game vs. NYY...Allowed 1 run with 8 SO and 0 BB over 5.1 innings to earn the win.
- Prior to Eovaldi, the last 2 Red Sox pitchers with 8+ SO and 0 BB in a Postseason game were David Price (2018 ALCS Game 5) and John Lackey (2013 ALCS Game 3).
- Left Held TB to 2 runs over 5.0 innings in ALDS Game 3 at Fenway Park, with 8 SO and 1 BB.
- Learned the win in ALCS Game 2 at HOU...Allowed 3
- Pitched in relief in ALCS Game 5 and suffered the loss (0.2 IP, 2 H, 4 R, 2 BB, 2 SO).
- Facing elimination on the road in ALCS Game 6, received the loss despite allowing 1 run over 4.1 IP.

MOST WINS ABOVE REPLACEMENT, A.L. PITCHERS IN 2021 (FANGRAPHS)

Rk.	Pitcher	WAR
1.	Nathan Eovaldi (BOS)	5.6
2.	Gerrit Cole (NYY)	5.3
3.	Carlos Rodón (CWS)	4.9

EOVALDI'S 2021 RANKINGS AMONG QUALIFIED PITCHERS

Stat	AL	MLB
2.79 FIP	1st	3rd
0.74 HR/9.0 IP	2nd	4th
4.6 BB%	1st	1st
1.73 BB/9.0 IP	1st	1st
5.57 SO/BB	2nd	5th

Eovaldi allowed 7 ER over 2.2 IP on 9/24/21 vs. NYY, but in his other 14 outings against the Yankees as a member of the Red Sox he has posted a 1.44 ERA (11 ER/68.2 IP).

EOVALDI VS. THE YANKEES AS A MEMBER OF THE RED SOX

Game	Stats
8/4/18 vs. NYY	8.0 IP, 3 H, 0 R, 1 BB, 4 SO
9/18/18 at NYY	6.0 IP, 2 H, 0 R, 2 BB, 5 SO
9/29/18 vs. NYY	2.0 IP, 1 H, 1 R/0 ER, 0 BB, 4 SO
*10/8/18 at NYY	7.0 IP, 5 H, 1 R, 0 BB, 5 SO
4/17/19 at NYY	6.0 IP, 3 H, 1R/0 ER, 1 BB, 6 SO
^7/25/19 vs. NYY	1.0 IP, 1 H, 0 R, 0 BB, 1 SO
^7/27/19 vs. NYY	1.0 IP, 3 H, 2 R, 0 BB, 2 SO
^8/2/19 at NYY	1.0 IP, 0 H, 0 R, 0 BB, 1 SO
6/4/21 at NYY	6.0 IP, 8 H, 2 R/1 ER, 0 BB, 7 SO
6/26/21 vs. NYY	7.2 IP, 7 H, 1 R, 0 BB, 6 SO
7/17/21 at NYY	5.0 IP, 2 H, 1 R, 1 BB, 7 SO
7/24/21 vs. NYY	7.2 IP, 7 H, 2 R, 0 BB, 8 SO
8/17/21 at NYY-G2	5.0 IP, 7 H, 2 R, 1 BB, 6 SO
9/24/21 vs. NYY	2.2 IP, 7 H, 7 R, 2 BB, 0 SO
*10/5/21 vs. NYY	5.1 IP, 4 H, 1 R, 0 BB, 8 SO
Totals: 71.1 IF	, 2.27 ERA, 60 H, 8 BB, 70 SO

*Postseason ^In relief

Personal

- Let Full name is Nathan Edward Eovaldi...Last name is pronounced "ee-VAHL-dee."
- Is married with 2 children.
- Graduated in 2008 from Alvin (TX) High School... Underwent Tommy John surgery as a junior on 5/27/07, performed by Dr. David Lintner...Recovered in time to pitch as a senior.
- Grew up in Alvin, TX, the same hometown as Hall of Famer Nolan Ryan...Both pitchers attended Alvin High School, but they did not meet until 2016, when the Yankees visited the Astros.

LONGEST HOMERLESS STREAKS BY RED SOX TO BEGIN A SEASON **IN THE LAST 25 YEARS**

Rk.	Pitcher (Season)	Inn.
1.	Derek Lowe (2002)	88.1
T2.	Nathan Eovaldi (2021)	55.0
T2.	Pedro Martinez (2001)	55.0
	Source: Flias Sports Bureau	

In the Community

- Named the Red Sox nominee for the 2021 Roberto Clemente Award, a recognition given to a player who best represents the game of baseball through positive contributions on and off the field, including sportsmanship and community involvement.
- Served as the Red Sox' Jimmy Fund captain in 2021, also making a monetary donation to the Jimmy Fund Radio-Telethon.
- Participated in a Zoom session with 10 children as part of an auction experience in 2021.
- In 2020, participated in the "Home Plate Project", an MLB initiative created to address childhood hunger due to the COVID-19 pandemic.
- Has helped a group of players across all 30 MLB clubs raise nearly \$1 million to distribute food to children in need in partnership with the Garth Brooks' "Teammates for Kids Foundation" and "Big League Impact."

LONGEST HOMERLESS STREAKS **OF 2021**

Rk.	Pitcher (Team)	Inn.
1.	Adrian Houser (MIL)	55.2
2.	Nathan Eovaldi (BOS)	55.0
3.	Walker Buehler (LAD)	54.0
4.	Adam Ottavino (BOS)	53.2
	Source: Elias Sports Bureau	

- Attended Red Sox Winter Weekend in January 2020, signing autographs, posing for pictures with fans, and taking part in a game show event.
- Visited Walter Reed Medical Center in Washington, DC. in May 2019.
- In the summer of 2019, took part in a BoSox Luncheon and a Red Sox Kids Camp.
- Location
 During spring training in 2019, visited the Golisano Children's Hospital and attended a meet & greet with a Parkland Little League team.
- During his brief time with the Red Sox in 2018, took part in Picnic in the Park in August, an event that benefits the Red Sox Foundation...Also met with Jimmy Fund patients at Fenway Park in September.

Nathan Eovaldi's Career Record

YEAR	CLUB	W-L	ERA	G-GS	CG-SHO	SV	IP	Н	R	ER	HR	НВ	BB	SO	SO/9	WHIP	AVG
2008	GCL Dodgers	0-1	1.13	6-0	0-0	1	8.0	6	1	1	0	0	3	9	10.13	1.13	.207
	Odgen	0-0	0.00	1-0	0-0	0	2.2	1	0	0	0	0	0	2	8.18	0.37	.125
2009	Great Lakes	3-5	3.27	26-16	0-0	1	96.1	95	48	35	2	6	41	71	6.65	1.41	.265
2010	Inland	3-5	4.45	16-14	2-2	0	85.0	99	46	42	3	4	33	58	6.14	1.55	.302
	AZL Dodgers	0-1	4.32	3-3	0-0	0	8.1	6	4	4	0	1	4	10	11.11	1.20	.214
	Odgen	1-0	1.80	1-1	0-0	0	5.0	3	2	1	0	1	0	4	7.20	0.60	.167
2011	Chattanooga	6-5	2.62	20-19	0-0	0	103.0	76	41	30	3	2	46	99	8.65	1.18	.203
	LOS ANGELES-NI	1-2	3.63	10-6	0-0	0	34.2	28	14	14	2	2	20	23	5.97	1.38	.230
2012	Chattanooga	2-2	3.09	9-8	0-0	0	35.0	30	12	12	2	2	13	30	7.71	1.23	.244
	LOS ANGELES-NI	_ 1-6	4.15	10-10	0-0	0	56.1	63	27	26	5	0	20	34	5.43	1.47	.289
	MIAMI	3-7	4.43	12-12	0-0	0	63.0	70	32	31	5	3	27	44	6.29	1.54	.279
2013	Jupiter	0-1	3.00	2-2	0-0	0	9.0	9	3	3	1	0	2	6	6.00	1.22	.265
	Jacksonville	1-0	5.40	3-3	0-0	0	11.2	13	7	7	0	0	4	9	7.23	1.46	.289
	MIAMI	4-6	3.39	18-18	0-0	0	106.1	100	44	40	7	1	40	78	6.60	1.32	.249
2014	MIAMI	6-14	4.37	33-33	0-0	0	199.2	223	107	97	14	7	43	142	6.40	1.33	.282
2015	NEW YORK-AL	14-3	4.20	27-27	0-0	0	154.1	175	72	72	10	3	49	121	7.06	1.45	.285
2016	NEW YORK-AL	9-8	4.76	24-21	0-0	0	124.2	123	66	66	23	1	40	97	7.00	1.31	.255
2017								Did Not	Pitch								
2018	Charlotte	0-0	4.50	3-3	0-0	0	6.0	6	3	3	2	0	0	7	10.50	1.00	.250
	Durham	0-1	18.00	1-1	0-0	0	4.0	10	8	8	1	0	0	6	13.50	2.50	.455
	TAMPA BAY	3-4	4.26	10-10	0-0	0	57.0	48	27	27	11	1	8	53	8.37	0.98	.225
	BOSTON	3-3	3.33	12-11	0-0	0	54.0	57	28	20	3	2	12	48	8.00	1.28	.266
2019	BOSTON	2-1	5.99	23-12	0-0	0	67.2	72	46	45	16	3	35	70	9.31	1.58	.276
	Pawtucket	0-0	0.00	1-0	0-0	0	1.0	0	0	0	0	0	1	3	27.00	1.00	.000
2020	BOSTON	4-2	3.72	9-9	0-0	0	48.1	51	20	20	8	4	7	52	9.68	1.20	.273
2021	BOSTON	11-9	3.75	32-32	0-0	0	182.1	182	81	76	15	7	35	195	9.63	1.19	.253
Major League Totals		61-65		220-201	0-0	0		1092	564	534	119	34	336	957	7.50	1.33	.266
Minor League Totals		16-21	3.50	92-70	2-2	2	375.0	354	175	146	14	16	147	314	7.54	1.34	.254
Red Sox Totals		20-15	4.11	76-64	0-0	0	352.1	362	175	161	42	16	89	365	9.32	1.28	.262

2008: Signed by the Los Angeles Dodgers as an 11th-round selection in the June Draft (signed by Chris Smith); 2012: Acquired by the Miami Marlins with RHP Scott McGogh in exchange for LHP Randy Choate and INF Hanley Ramirez, 7/25; 2013: On disabled list with mild right shoulder inflammation, 3/24-6/17; 2014: Acquired by the New York Yankees with RHP Domingo Germán and 1B Garrett Jones in exchange for RHP David Phelps, INF Martin Prado, and cash considerations, 12/19; 2016: On disabled list with a right elbow tendon injury, 8/11 through remainder of season; 2017: Signed by the Tampa Bay Rays as a free agent, 2/16; On disabled list recovering from Tommy John surgery, 3/10 through remainder of season; 2018: On disabled list with loose bodies in right elbow, 3/28-5/30; Acquired by the Boston Red Sox in exchange for LHP Jalen Beeks, 7/25; Signed by the Boston Red Sox as a free agent, 12/6; 2019: On injured list with a loose body in his right elbow, 4/18-7/19; 2020: On injured list with a right calf strain, 8/26-9/11

Post	season Re	ecord															
		W-L	ERA		CG-SHO		IP	Н	R	ER	HR	НВ	BB	SO	SO/9		AVG
		4-3	3.14	11-6	0-0	0	43.0	34	16	15	3	0	8	41	8.58	0.98	.209
Wild	Card Rec	ord															
YEAR	CLUB	W-L	ERA	G-GS	CG-SHO	SV	IP	Н	R	ER	HR	HB	BB	SO	SO/9	WHIP	AVG
2021	BOS vs. NYY	1-0	1.69	1-1	0-0	0	5.1	4	1	1	1	0	0	8	13.50	0.75	.200
Divis	ion Serie	s Reco	rd														
YEAR	CLUB	W-L	ERA	G-GS	CG-SHO	SV	IP	Н	R	ER	HR	НВ	BB	SO	SO/9	WHIP	AVG
2018	BOS vs. NYY	1-0	1.29	1-1	0-0	0	7.0	5	1	1	0	0	0	5	6.43	0.71	.200
2021	BOS vs. TB	0-0	3.60	1-1	0-0	0	5.0	3	2	2	1	0	1	8	14.40	0.80	.158
Divisio	n Series Tota	ls 1-0	2.25	2-2	0-0	0	12.0	8	3	3	1	0	1	13	9.75	0.75	.182
Leag	ue Cham	pionsh	ip Se	eries F	Record	ł											
YEAR	CLUB	W-L	ERA	G-GS	CG-SHO	SV	IP	Н	R	ER	HR	HB	BB	SO	SO/9	WHIP	AVG
2018	BOS vs. HOU	1-0	2.45	2-1	0-0	0	7.1	7	2	2	0	0	2	5	6.14	1.23	.241
2021	BOS vs. HOU	1-2	6.97	3-2		0	10.1	12	8	8	0	0	4	9	7.84	1.55	.279
LCS To	tals	2-2	5.09	5-3	0-0	0	17.2	19	10	10	0	0	6	14	7.13	1.42	.264
Worl	d Series I	Record	I														
YEAR	CLUB	W-L	ERA	G-GS	CG-SHO	SV	IP	Н	R	ER	HR	НВ	BB	SO	SO/9	WHIP	AVG
2018	BOS vs. LAD	0-1	1.13	3-0	0-0	0	8.0	3	2	1	1	0	1	6	6.75	0.50	.111
All-S	tar Game	Recor	rd														
YEAR	CLUB	W-L	ERA	G-GS	CG-SHO	SV	IP	Н	R	ER	HR	НВ	BB	SO	SO/9	WHIP	AVG
2021	AL at COL	0-0	0.00	1-0	0-0	0	1.0	1	0	0	0	0	0	0	0.00	1.00	.333
Care	er Batting	g Total	s														
		AVG	G	AB	R H		3B	HR	RBI	SI	н :	SF	нв в	В	so s	B C	5 E
Major L	eague Totals	.078	220	153	9 12	. 0	0	0	2	14	4	0	0	7	97	0) 4

Career Single-Game Highs

INNINGS: 8.0, 8x, last 8/4/18 vs. NYY; STRIKEOUTS: 10, 5x, last 8/11/21 vs. TB; HITS: 12, 8/16/13 vs. SF; RUNS: 11, 8/16/13 vs. SF; WALKS: 6, 8/8/12 for MIA at NYM; HOME RUNS: 4, 2x, last 6/20/18 for TB at HOU; WINNING STREAK: 9, 6/20-8/30/15; EJECTIONS: None; SCORELESS INNINGS STREAK: 19.0, 7/20-8/10/18

Major League Firsts

APPEARANCE: 8/6/11 at ARI (start, 5.0 IP); STRIKEOUT: 8/6/11 at ARI (Kelly Johnson, swinging); WIN: 8/6/11 at ARI (5.0 IP); SAVE: N/A

MICHAEL FELIZ

Bats: Right • Throws: Right • Height: 6-4 • Weight: 250 Opening Day Age: 28 • MLB Service: 5 years, 168 days

Born: 6/28/1993 in Azua, DR

Resides: Azua, DR

Acquired: Signed as a minor league free agent on 12/1/2021

Contract Status: Signed through 2022



Career Highlights

- 🦶 Enters his 13th professional season, his 8th in Major League Spring Training camp (also 2015-21).
- Has pitched in 227 ML games for HOU (2015-17), PIT (2018-21), CIN (2021), BOS (2021), and OAK (2021).
- Has made 5 Opening Day rosters (2016, '17, '18, '20, '21).
- Originally signed by OAK in 2010 before his contract was voided...Signed with HOU later that year...Was part of the trade that sent Gerrit Cole from PIT to HOU.
- 226 of his 227 career ML appearances have been in relief...His lone start came as an opener in 2019.
- Made at least 46 ML appearances in 4 consecutive seasons from 2016-19, including a career-high 58 in 2019.
- Also pitched for Tigres Del Licey in the Dominican Winter League during the 2018 and '21 off-seasons.
- Recorded 11.66 SO/9.0 IP over 58 appearances in 2019...Averaged 13.10 SO/9.0 IP in 2017, the 6th-best ratio among AL relievers (min. 45.0 IP).
- Set a HOU rookie reliever record in 2016 with 13.15 SO/9.0 IP, surpassing Billy Wagner's record, which was set in 1996 (11.57)...Also set HOU rookie records in WHIP (1.05) and SO/9.0 IP (12.83) prior to the All-Star break.
- Finished T-3rd among relievers in wins in 2016 (6)... Ranked 5th among AL relievers with 95 SO, 2 shy of the HOU rookie reliever record (Brad Lidge in 1997).
- Made both his ML debut and Double-A debut in 2015...Had not pitched at Triple-A prior to his ML debut.

Minor League Career Highlights

- Ranked by Baseball America as one of HOU's top prospects in each season from 2014-16: No. 9 in 2014, No. 5 in 2015, and No. 11 in 2016.
- Also ranked by BA as one of his league's best prospects in each season from 2013-15: No. 3 in New York-Penn League (Short-A), No. 4 in Midwest League (Low-A), and No. 11 in Texas League (Double-A).
- Participated in the 2014 SiriusXM All-Star Futures Game at Target Field in Minnesota for the World Team.
- Earned Midwest League Pitcher of the Week honors for 8/4-10/14 (2-0, 0.69 ERA, 13.0 IP, 1 ER, 14 SO).
- Named a New York-Penn League mid-season All-Star in 2013 with Tri-City...Led the NYPL in ERA (1.96), ranked 2nd in WHIP (0.96) and was 3rd in SO (78).
- Selected as HOU's Minor League Pitcher of the Month for July 2012 with the GCL Astros...Posted a 1.96 ERA over 4 appearances (2 GS, 32.0 IP, 5 ER, 4 BB, 23 SO).

CHANGING SIDES

Michael pitched for 8 teams in 2021, including 4 big league clubs (PIT, CIN, BOS, OAK), 3 minor league teams (Louisville, Daytona, Worcester), and Licey in the Dominican Winter League.

FELIZ'S 4 RELIEF APPEARANCES WITH BOSTON IN 2021

Game	Stats
9/7 vs. TB	2.1 IP, 2 R, 2 H, 0 BB, 3 SO
9/10 at CWS	1.0 IP, 0 R, 1 H, 0 BB, 1 SO
9/11 at CWS	1.0 IP, 0 R, 1 H, 0 BB, 1 SO
9/14 at SEA	1.0 IP, 0 R, 0 H, 1 BB, 0 SO
Totals: 3.38 ERA,	5.1 IP, 2 R, 4 H, 1 BB, 5 SO

2021 Highlights

- Posted a 7.20 ERA (16 ER/20.0 IP) in 21 ML games with PIT (7), CIN (9), BOS (4), and OAK (1)...Each outing came in relief.
- Made PIT's Opening Day roster.
- Also made 13 appearances for Triple-A Louisville (CIN), 3 for High-A Daytona (CIN), and 2 for Triple-A Worcester (BOS)...Posted a 3.86 minor league ERA (8 ER/18.2 IP), including a 1.72 Triple-A ERA (3 ER/15.2 IP).
- Claimed off waivers by CIN on 5/14...Signed by BOS as a minor league free agent on 8/28...Selected to the ML roster on 9/6 and appeared in 4 games with the Sox, 3 of which were scoreless.
- In his 4 appearances for BOS, all coming from 9/7-14, posted a 3.38 ERA and 0.94 WHIP (5.1 IP, 4 H, 2 ER, 1 BB, 5 SO).
- Designated for assignment on 9/17 and claimed off waivers by OAK on 9/20.
- Following the season, pitched in 4 games for Licey in the Dominican Winter League, all from 11/18-27 (3.0 IP, 1 H, 0 R, 3 BB, 6 SO).

Personal

- Full name is Michael Lemos Feliz.
- Has one son (Yeder Michael).

Michael Feliz, Continued

Michael Feliz's Career Record

YEAR	CLUB	W-L	ERA		CG-SHO	SV	IP	Н	R	ER	HR	HB	BB	SO	SO/9	WHIP	AVG
2010	DSL Astros	0-1	4.26	3-3	0-0	0	12.2	9	7	6	1	1	3	13	9.24	0.95	.196
2011	GCL Astros	0-3	4.32	12-10	0-0	0	50.0	53	35	24	2	1	21	44	7.92	1.48	.270
2012	GCL Astros	5-0	1.64	7-3	0-0	0	38.1	25	8	7	2	1	9	35	8.22	0.89	.185
	Greeneville	1-1	5.13	6-6	0-0	0	26.1	28	16	15	1	0	14	28	9.57	1.59	.269
2013	Tri-City	4-2	1.96	14-10	0-0	1	69.0	53	19	15	2	3	13	78	10.17	0.96	.209
2014	Quad Cities	8-6	4.03	25-19	0-0	0	102.2	104	53	46	6	5	37	111	9.73	1.37	.263
2015	Lancaster	1-1	4.41	8-5	0-0	0	32.2	30	19	16	2	2	12	33	9.09	1.29	.246
	Corpus Christi	6-3	2.17	15-12	0-0	1	78.2	52	19	19	5	0	20	70	8.01	0.92	.185
	HOUSTON	0-0	7.88	5-0	0-0	0	8.0	9	7	7	2	1	4	7	7.86	1.63	.273
2016	HOUSTON	8-1	4.43	47-0	0-0	0	65.0	55	33	32	10	0	22	95	13.15	1.18	.224
	Fresno	1-0	9.72	2-2	0-0	0	8.1	8	9	9	1	0	7	7	7.56	1.80	.258
2017	HOUSTON	4-2	5.63	46-0	0-0	0	48.0	53	31	30	8	0	22	70	13.13	1.56	.276
	Corpus Christi	0-0	0.00	1-0	0-0	0	1.0	0	0	0	0	0	1	1	9.00	1.00	.000
	Quad Cities	0-0	0.00	1-1	0-0	0	1.0	0	0	0	0	0	0	2	18.00	0.00	.000
2018	PITTSBURGH	1-2	5.66	47-0	0-0	0	47.2	49	33	30	6	3	23	55	10.38	1.51	.261
	Indianapolis	2-1	7.20	9-0	0-0	2	10.0	13	8	8	2	0	1	12	10.80	1.40	.317
2019	Indianapolis	0-0	1.20	10-0	0-0	2	15.0	13	2	2	1	1	7	22	13.20	1.33	.236
	PITTSBURGH	4-4	3.99	58-1	0-0	0	56.1	44	27	25	11	2	27	73	11.66	1.26	.212
2020	PITTSBURGH	0-0	32.40	3-0	0-0	0	1.2	4	6	6	1	1	2	2	10.80	3.60	.444
2021	PITTSBURGH	0-0	2.35	7-0	0-0	0	7.2	8	3	2	0	0	1	8	9.39	1.17	.267
	CINCINNATI	0-0	16.20	9-0	0-0	1	6.2	13	12	12	2	0	4	9	12.15	2.55	.394
	Louisville	1-0	1.98	13-0	0-0	0	13.2	8	3	3	0	1	1	15	9.88	0.66	.163
	Daytona	0-2	15.00	3-1	0-0	0	3.0	4	5	5	2	0	1	5	15.00	1.67	.308
	Worcester	1-0	0.00	2-0	0-0	0	2.0	1	0	0	0	0	0	4	18.00	0.50	.143
	BOSTON	0-0	3.38	4-0	0-0	0	5.1	4	2	2	2	0	1	5	8.44	0.94	.222
	OAKLAND	0-0	0.00	1-0	0-0	0	0.1	1	0	0	0	0	1	0	0.00	6.00	.500
	League Totals	17-9	5.33	227-1	0-0	1	246.2	240	154	146	42	7	107	324	11.82	1.41	.250
	League Totals	30-20	3.39	131-72	0-0	6	464.1	401	203	175	27	15	147	480	9.30	1.18	.231
Red So	x Totals	0-0	3.38	4-0	0-0	0	5.1	4	2	2	2	0	1	5	8.44	0.94	.222

2010: Signed by the Oakland A's as a minor league free agent, 2/11; Signed by the Houston Astros as a minor league free agent, 5/26; 2017: On disabled list with right shoulder discomfort, 8/1 through remainder of season; 2018: Acquired by the Pittsburgh Pirates with 3B Colin Moran, LF Jason Martin, and RHP Joe Musgrove in exchange for RHP Gerrit Cole, 1/13; On injured list with right shoulder inflammation, 6/24-7/6; 2020: On injured list with right forearm discomfort, 8/2 through remainder of season; 2021: On injured list with cracked nail on right middle finger, 4/16-5/2; Claimed off waivers by the Cincinnati Reds, 5/14; Signed by the Boston Red Sox as a minor league free agent, 8/28; Claimed off waivers by the Oakland A's, 9/20; Signed by the Boston Red Sox as a minor league free agent, 12/1

Career Single-Game Highs

INNINGS: 4.1, 4/6/16 at NYY; STRIKEOUTS: 7, 4x, last 7/2/16 vs. CWS; HITS: 8, 7/26/17 at PHI; RUNS: 6, 2x, last 7/26/17 at PHI; WALKS: 4, 2x, last 5/8/19 vs. TEX; HOME RUNS: 2, 5x, last 9/7/21 vs TB; EJECTIONS (0); SCORELESS INNINGS STREAK: 12.1, 5/20-6/6/16

Major League Firsts

APPÉARANCE: 5/31/15 vs. CWS (1.0 IP, entered to start 9th inning); STRIKEOUT: 5/31/15 vs. CWS (Adam LaRoche, swinging); WIN: 5/11/16 vs. CLE (3.0 IP); SAVE: 6/4/21 at STL (0.1 IP)



Bats: Right • Throws: Right • Height: 6-0 • Weight: 207

Opening Day Age: 24 • MLB Service: None

Born: 4/18/1997 in Houston, TX

Resides: Conroe, TX

Acquired: Selected in the 3rd round of the 2018 June Draft

Contract Status: Signed through 2022



Non-Roster Invitee

Career Highlights

- Enters his 5th professional season, his 2nd in ML Spring Training camp (also 2021).
- Each of his 104 career appearances has been in relief.
- Has averaged 10.83 SO/9.0 IP in his pro career.
- In his 42 outings from 8/25/19 through the end of the 2021 season, went 8-1 with 4 saves and a 2.70 ERA between Double-A and Triple-A (56.2 IP, 44 H, 17 ER, 14 BB, 68 SO).
- Posted a 1.93 ERA (5 ER/23.1 IP) with 36 SO and 5 BB in his pro debut (2018), striking out 3 batters over 1.0 IP on 4 occasions...Allowed 0 hits in his first 4 pro appearances with Short-A Lowell (4.0 IP, 0 H, 0 BB, 7 SO) before being promoted to Single-A Greenville on 7/10/18.
- Entered 2019 ranked by Baseball America as the Red Sox' No. 11 prospect, and as having the best fastball and best secondary pitch in the system.

2021 Highlights

- Named Red Sox Minor League Relief Pitcher of the Year. Went 8-1 with a 2.96 ERA (17 ER/51.2 IP) and 1.06 WHIP between Double-A Portland and Triple-A Worcester.
- Recorded a 4.43 SO/BB ratio with 10.80 SO/9.0 IP and 2.43 BB/9.0 IP (62 SO, 14 BB).
- Ranked among Sox minor leaguers in appearances (T-2nd, 39) and wins (T-4th, 8).
- 24 of his 39 appearances were scoreless, including 12 of his 17 at the Triple-A level.
- Made his Triple-A debut on 7/23 at Lehigh Valley and allowed 3 runs in 2.0 IP...In his remaining 16 appearances, posted a 1.61 ERA (4 ER/22.1 IP) with a 0.81 WHIP, .175 opponent AVG, 24 SO, and 4 BB.

RED SOX 2021 MINOR LEAGUE AWARD WINNERS

Award	Player
Offensive Player of the Year	Nick Yorke
Defensive Player of the Year Cedda	nne Rafaela
Starting Pitcher of the Year E	Brayan Bello
Relief Pitcher of the Year Durbi	n Feltman
Baserunner of the YearINF Ch	ristian Koss
Latin Program Position Player of the Year	Allan Castro
Latin Program Pitcher of the YearJe	dixson Paez

Personal

- Full name is Durbin Sanders Feltman.
- Graduated from Oak Ridge High School.
- Served as Texas Christian University's closer from 2016-18, tying the school's all-time saves record (32) and setting the single-season mark in 2017 (17).
- Named to the 2016 Big 12 All-Freshman Team, the 2017 Academic All-Big 12 First Team, and 2018 All-Big 12 First Team.
- Ranked by Baseball America as the No. 94 prospect available in the 2018 MLB Draft.
- Named to Baseball America's 2018 All-America Third Team after averaging 15.9 SO/9.0 IP and posting a 0.74 ERA (2 ER/24.1 IP) with 43 SO and 6 BB in 18 games.
- Pitched for Falmouth in the Cape Cod Baseball League in 2017...Posted a 1.69 ERA (1 ER/5.1 IP) with 10 SO in 5 relief appearances.

Durbin Feltman's Career Record

YEAR	CLUB	W-L	ERA	G-GS	CG-SHO	SV	IP	Н	R	ER	HR	HB	BB	SO	SO/9	WHIP	AVG
2018	Lowell	0-0	0.00	4-0	0-0	0	4.0	0	0	0	0	0	0	7	15.75	0.00	.000
	Greenville	0-1	2.57	7-0	0-0	3	7.0	6	3	2	0	0	1	14	18.00	1.00	.214
	Salem	1-0	2.19	11-0	0-0	1	12.1	12	3	3	0	1	4	15	10.95	1.30	.261
2019	Portland	2-3	5.26	43-0	0-0	5	51.1	42	31	30	8	2	31	54	9.47	1.42	.223
2020								oid Not	Play								
2021	Portland	6-0	3.29	22-0	0-0	1	27.1	23	11	10	5	0	10	37	12.18	1.21	.228
	Worcester	2-1	2.59	17-0	0-0	- 1	24.1	18	7	7	3	0	4	25	9.25	0.90	.200
Minor	League Totals	11-5	3.70	104-0	0-0	11	126.1	101	55	52	16	3	50	152	10.83	1.20	.217

2018: Signed by the Boston Red Sox as a 3rd-round selection in the June Draft (signed by Brandon Agamennone)

SORYAN FITZGERALDINF

Bats: Left • Throws: Right • Height: 6-0 • Weight: 185

Opening Day Age: 27 • MLB Service: None

Born: 6/17/1994 in Hinsdale, IL

Resides: Burr Ridge, IL

Acquired: Signed as a non-drafted free agent on 5/8/2018

Contract Signed through 2022



Non-Roster Invitee

Career Highlights

- Enters his 6th professional season, his 1st in ML Spring Training camp.
- Last appeared at each defensive position other than pitcher and catcher during his professional career...Has made 262 starts at SS, 19 at 3B, 15 at 2B, 8 in CF, 1 in LF, and 1 in RF...Also appeared in 3 games at 1B.
- Made both his Double-A and Triple-A debuts in 2021.
- Named 2019 Red Sox Minor League Defensive Player of the Year after serving as High-A Salem's primary SS.
- Selected as a Carolina League mid- and post-season All-Star with High-A Salem in 2019...Led Salem in 2019 in games (127), runs (63), hits (125), doubles (25), triples (7), and walks (51).
- Played one season (2017) with the Gary SouthShore RailCats of the independent American Association before signing with the Red Sox as a non-drafted free agent.

2021 Highlights

- Hit .270 with 52 XBH and an .862 OPS over 108 games between Double-A Portland (95 G) and Triple-A Worcester (13 G).
- Made 75 starts at SS, 14 at 3B, 8 in CF, 6 at 2B, 1 in RF, and 1 in LF...Also appeared in 2 games at 1B.
- Named an MiLB.com Organization All-Star.
- Led Red Sox minor leaguers in XBH (52) and tied for the lead in doubles (32)...Also ranked among system leaders in SLG (7th, .512), OPS (10th, .862), and total bases (4th, 186).
- Ranked among Double-A Northeast leaders in doubles (T-2nd, 30), SLG (7th, .505), OPS (8th, .856), and XBH (46).
- In July, hit .360 (27-for-75) with a 1.171 OPS, 6 HR, and 19 RBI in 23 games for the Sea Dogs.
- Promoted to Worcester on 7/29 and hit .262 (11-for-42) with a .911 OPS, 6 XBH, and 9 RBI in 13 games for the WooSox before returning to Portland on 8/17.

RYAN'S 2021 TEAM RANKINGS WITH DOUBLE-A PORTLAND

Stat	Rank	Stat 87 hits	Rank
.271 AVG	4th	87 hits	3rd
.351 OBP	3rd	30 2B	1st
.505 SLG	2nd	3 3B	. T-1st
.856 OPS	2nd	46 XBH	1st
13 HR	T-2nd	33 BB	3rd
49 RBI	3rd	162 total bases	2nd

HOCKEY TOWN

An avid Detroit Red Wings fan, Ryan grew up in Michigan and played hockey for 15 years. "That's why I still keep the long hair," he told MassLive.com in September 2019. "That's always a part of me. I usually say I'm a hockey player playing baseball. That's kind of the mentality I bring out onto the field."

Personal

- Full name is Ryan Patrick Fitzgerald.
- Played 4 seasons at Creighton University (2013-16)...Graduated with a BS in business administration.
- Earned Second Team All-BIG EAST and BIG EAST All-Tournament Team honors as a junior in 2015...Started all 51 games, batting .279 with a team-leading 13 2B.
- Played for the Kenosha Kingfish of the Northwoods League, a collegiate summer league, in 2014.
- Graduated from Fenwick High School in Oak Park, IL.

Rvan Fitzgerald's Career Record

YEAR	CLUB	AVG	G	AB	R	Н	2B	3B	HR	RBI	SH	SF	НВ	BB	SO	SB	CS	OBP	SLG	OPS
2017	Gary (IND)	.239	84	289	39	69	12	6	7	20	2	1	3	23	64	8	2	.301	.394	.695
2018	Greenville	.274	80	318	44	87	9	3	8	38	1	1	2	29	70	5	3	.337	.396	.733
2019	Salem	.271	127	461	63	125	25	7	3	65	0	9	6	51	107	11	10	.345	.375	.721
2020								D	id No	t Play										
2021	Portland	.271	95	321	46	87	30	3	13	49	0	3	8	33	68	4	4	.351	.505	.856
	Worcester	.262	13	42	9	11	2	1	3	9	0	0	1	4	13	0	1	.340	.571	.911
Minor	League Totals	.271	315	1142	162	310	66	14	27	161	1	13	17	117	258	20	18	.344	.425	.769
Indepe	ndent Lg. Totals	.239	84	289	39	69	12	6	7	20	2	1	3	23	64	8	2	.301	.394	.695

2018: Signed by the Boston Red Sox as a non-drafted free agent, 5/8

RALPH GARZA JR.

RHP

Bats: Right • Throws: Right • Height: 6-2 • Weight: 220

Opening Day Age: 28 • MLB Service: 84 days

Born: 4/6/1994 in Edinburg, TX Resides: New Braunfels, TX

Acquired: Claimed off waivers from

the Minnesota Twins on 3/24/2022

Contract Status: Signed through 2022



Career Highlights

- Is in his 1st season with the Red Sox organization.
- Signed by HOU as a 26th-round selection in the 2015. June Draft...Made his ML debut in 2021 with the Astros.
- Attended ML spring training from 2018-21 with the Astros and in 2022 with the Twins.
- In the majors, has held LHH to a .195 AVG (8-for-41) and RHH to a .225 AVG (16-for-71).
- In 2019, led Astros minor leaguers in pitching appearances (42).
- Pitched for Monterrey in the Mexican Pacific Winter League following the 2019 season, and for Anzoategui in the Venezuelan Winter League in 2018.

2021 Highlights

- Made his ML debut, making 27 relief appearances for the Astros (9) and Twins (18).
- Attended ML spring training with the Astros as a non-roster invitee.
- Assigned to Triple-A Sugar Land from the Astros' Alternate Training Site...Allowed 1 hit over 3 scoreless relief outings (6.2 IP) before being selected by HOU on 5/26.
- Made his ML debut on 5/29 at SD, entering in the 12th inning and taking the loss (1.0 IP, 3 R/2 ER).

- After 3 ML stints with HOU, was designated for assignment on 8/1...Claimed off waivers by the Twins on 8/4 and assigned to Triple-A St. Paul.
- Recalled by MIN on 8/14 and spent the rest of the season in the majors...Tossed 2.0 perfect innings (1 SO) on 8/14 vs. TB, his Twins debut.
- Earned his first career save on 9/23 vs. TOR (1.1 IP. SO). Allowed 0 ER in 13 of his 18 appearances for the Twins...Worked more than 1.0 inning 5 times, including 3 outings of a career-high-tying 2.0 innings.

Personal

- Full name is Ralph Albert Garza Jr.
- Graduated from New Braunfels (TX) High School in 2012...Was named District MVP and All-State in his senior season...Was Freshman of the Year and Comal County Player of the Year in 2009.
- Pitched 3 seasons at the University of Oklahoma (2013-15)...Finished his college career with the 3rd-most appearances in program history (84).

Ralph Garza Jr.'s Career Record

YEAR	CLUB	W-L	ERA	G-GS	CG-SHO	SV	IP	Н	R	ER	HR	HB	BB	SO	SO/9	WHIP	AVG
2015	Tri-City	1-1	3.89	14-3	0-0	0	37.0	37	16	16	- 1	2	10	47	11.43	1.27	.264
2016	Quad Cities	5-4	2.33	32-0	0-0	6	58.0	56	15	15	3	5	16	46	7.14	1.24	.256
	Lancaster	1-1	6.75	8-0	0-0	0	17.1	21	15	13	2	2	10	18	9.35	1.79	.296
2017	Buies Creek	2-2	3.44	20-0	0-0	3	36.2	36	15	14	2	2	16	43	10.55	1.42	.257
	Corpus Christi	1-1	4.97	15-0	0-0	0	25.1	23	14	14	4	1	18	23	8.17	1.62	.253
	Fresno	0-0	9.00	1-0	0-0	0	2.0	1	2	2	0	0	2	2	9.00	1.50	.143
2018	Corpus Christi	6-0	3.31	17-0	0-0	0	32.2	27	15	12	0	6	9	34	9.37	1.10	.227
	Fresno	1-2	3.71	18-0	0-0	0	34.0	29	16	14	3	2	23	40	10.59	1.53	.227
2019	Round Rock	8-1	4.04	42-0	0-0	5	78.0	57	37	35	9	3	28	80	9.23	1.09	.202
2021	Sugar Land	2-0	1.26	10-0	0-0	0	14.1	5	2	2	2	1	8	17	10.67	0.91	.104
	HOUSTON	1-2	4.09	9-0	0-0	0	11.0	11	6	5	2	0	7	14	11.45	1.64	.262
	St. Paul	0-0	7.36	3-0	0-0	1	3.2	3	3	3	1	1	2	5	12.27	1.36	.214
	MINNESOTA	0-2	3.26	18-0	0-0	1	19.1	13	9	7	3	1	7	15	6.98	1.03	.186
Major	League Totals	1-4	3.56	27-0	0-0	1	30.1	24	15	12	5	1	14	29	8.60	1.25	.214
Minor	League Totals	27-12	3.72	180-3	0-0	15	339.0	295	150	140	27	25	142	355	9.42	1.29	.234

2015: Signed by the Houston Astros as a 26th-round selection in the June Draft (signed by Jim Stevenson); 2021: Claimed off waivers by the Minnesota Twins, 8/4; 2022: Claimed off waivers by the Boston Red Sox, 3/24

Career Single-Game Highs

INNINGS: 2.0, 4x, last 8/21/21 at NYY; STRIKEOUTS: 3, 2x, last 7/11/21 vs. NYY; HITS: 3, 6/24/21 at DET; RUNS: 3, 2x, last 9/30/21 vs. DET; WALKS: 3, 7/11/21 vs. NYY; HOME RUNS: 1, 5x, last 8/25/21 at BOS; SCORELESS INNINGS STREAK: 7.2, 7/11-8/21/21

Maior League Firsts

APPEARANCE: 5/29/21 vs. SD (1.0 IP, entered to start 12th inning); STRIKEOUT: 5/29/21 vs. SD (Victor Caratini, swinging); WIN: N/A; SAVE: 9/23/21 vs. TOR (1.1 IP)



Bats: Right • Throws: Right • Height: 6-4 • Weight: 220

Opening Day Age: 29 • MLB Service: None

Born: 11/6/1992 in San Jose, CA

Resides: Tempe, AZ

Acquired: Signed as a minor league free agent on 3/2/2022

Contract Status: Signed through 2022



Non-Roster Invitee

Career Highlights

- Let in the Red Sox organization.
- Selected by SEA in the 10th round of the 2015 June Draft...Pitched in the Mariners system from 2015-21.
- 207 of his 215 career appearances have been in relief.
- Has made 68 appearances (1 start) in Triple-A.
- Averaged more than 10.00 SO/9.0 IP in 2019 (10.92) and 2021 (10.40).
- Pitched for Eastern in the independent Constellation Energy League in 2020.
- In 2019, ranked among Texas League relievers in opponent AVG (5th, .231) and appearances (11th, 39).
- Tossed 18.1 consecutive scoreless innings from 5/6-6/19/17 with Double-A Arkansas.
- Following the 2017 season, pitched for Peoria in the Arizona Fall League.
- Named a Midwest League mid-season All-Star in 2016 with Single-A Clinton.

2021 Highlights

- Signed with SEA on 3/18...Went 5-0 with a 2.80 ERA (14 ER/45.0 IP) in 40 appearances (1 start) between Double-A Arkansas (22 G) and Triple-A Tacoma (18 G).
- Converted all 10 of his save opportunities, all with Arkansas...Led SEA minor leaguers in saves and ranked 3rd in appearances.
- Held RHH to a .154 AVG/.505 OPS and LHH to a .246 AVG/.766 OPS.
- Began the season with Arkansas...Allowed 0 ER in his first 10 outings from 5/6-6/6 (11.0 IP, 8 H, 7 BB, 19 SO).
- Promoted to Tacoma on 7/26...Spent the remainder of the season with the club, posting a 3.74 ERA and 1.20 WHIP (21.1 IP, 17 H, 9 ER, 9 BB, 22 SO).

Personal

- Full name is Darin Paul Gillies.
- Played 4 seasons at Arizona State University (2012-15).
- Pitched for Newport in the New England Collegiate Baseball League in the summer of 2013.
- Graduated from San Benito High School (CA).

Darin Gillies' Career Record

YEAR	CLUB	W-L	ERA	G-GS	CG-SHO	SV	IP	Н	R	ER	HR	HB	BB	SO	SO/9	WHIP	AVG
2015	Everett	1-2	4.36	16-6	0-0	0	43.1	46	30	21	3	8	26	37	7.68	1.66	.279
2016	Bakersfield	2-1	2.48	18-0	0-0	1	29.0	23	8	8	4	0	9	36	11.17	1.10	.221
	Clinton	5-2	1.19	21-0	0-0	7	37.2	21	6	5	3	2	9	39	9.32	0.80	.159
2017	Arkansas	3-3	3.32	39-0	0-0	3	59.2	52	23	22	4	1	25	47	7.09	1.29	.231
2018	Tacoma	1-1	5.44	26-0	0-0	1	43.0	40	26	26	7	2	17	45	9.42	1.33	.253
	Arkansas	2-1	4.58	15-0	0-0	1	19.2	16	11	10	2	0	8	23	10.53	1.22	.225
2019	Tacoma	1-2	8.55	24-0	0-0	1	33.2	47	32	32	9	2	14	43	11.50	1.81	.326
	Arkansas	2-1	3.62	16-1	0-0	4	27.1	24	13	11	3	0	9	31	10.21	1.21	.231
2020	Eastern (Ind.)	0-0	1.17	7-0	0-0	1	7.2	4	1	1	0	0	4	11	12.91	1.04	
2021	Tacoma	3-0	3.74	18-1	0-0	0	21.2	17	9	9	3	1	9	22	9.14	1.20	.213
	Arkansas	2-0	1.93	22-0	0-0	10	23.1	14	6	5	2	1	12	30	11.57	1.11	.175
Minor	League Totals	22-13	3.96	215-8	0-0	28	338.1	300	164	149	40	17	138	353	9.39	1.29	.238
Indepe	endent Lg. Total	ls 0-0	1.17	7-0	0-0	1	7.2	4	1	1	0	0	4	11	12.91	1.04	

2015: Signed by the Seattle Mariners as a 10th-round selection in the June Draft (signed by Chris Pelekoudas); 2021: Signed by the Seattle Mariners as a minor league free agent, 3/18; 2022: Signed by the Boston Red Sox as a minor league free agent, 3/2



Bats: Left • Throws: Left • Height: 6-6 • Weight: 257

Opening Day Age: 23 • MLB Service: None

Born: 8/23/1998 in Toms River, NJ

Resides: Barnegat, NJ

Acquired: Selected in the 1st round (12th overall)

of the 2016 June Draft

Contract Status: Signed through 2022



- Enters his 7th professional season, his 2nd in Major League Spring Training camp (also 2021).
- Added to the Red Sox' 40-man roster on 11/20/20.
- Begins 2022 ranked by Baseball America as the Sox' No. 10 prospect...Also ranked by the publication as one of the Sox' top prospects in 2017 (No. 3), '18 (No. 1), '19 (No. 4), '20 (No. 8), and '21 (No. 6).
- Ranked by MLB.com as one of the Sox' top 10 prospects in each season from 2017-21 (No. 3, 2, 5, 7, 7).
- Rated by BA as having the best curveball among Sox minor leaguers entering the 2020, '21, and '22 seasons.
- Missed the entire 2018 season and most of 2019 due to a left elbow injury that required Tommy John surgery, which was performed on 5/16/18 by Dr. Neal ElAttrache at the Kerlan-Jobe Institute in Los Angeles, CA.
- Spent the entire 2019 season on the IL, making 3 rehab starts in the regular season and 2 in the postseason...Spent 2020 at the Red Sox' Alternate Training Site.
- Named South Atlantic League Pitcher of the Week for 7/31-8/6 in 2017.

2021 Highlights

- Made his Double-A debut, starting 3 games for Portland after spending most of the season with High-A Greenville... Between the 2 levels, posted a 4.81 ERA (52 ER/97.1 IP).
- Allowed 12 ER in 7.1 IP in his first 3 starts, then posted a 4.00 ERA (40 ER/90.0 IP) in his remaining 18 starts.
- Led Red Sox minor leaguers with 134 SO...Also ranked among leaders in starts (T-6th, 21) and innings (7th, 97.1)...Recorded 12.39 SO/9.0 IP with a 3.72 SO/BB ratio.
- Recorded 8+ SO in 9 starts, including a season-high 10 for Portland on 9/4 at New Hampshire (5.0 IP, 0 BB).

BASEBALL AMERICA TOP RED SOX PITCHING PROSPECTS

Overall	Pitcher	Throws
5.	Brayan Bello	RHP
8.	Bryan Mata	RHP
9.	Josh Winckowski	RHP
10.	Jay Groome	LHP

- Made 3 scoreless starts in which he threw 5.0+ innings. allowed 2 or fewer hits, and issued 0 or 1 BB.
- Beginning 6/26, recorded 59 SO against only 12 BB.
- Finished the season with 3 starts for Portland...Was 2-0 with a 2.30 ERA, 1.02 WHIP, and 14.94 SO/9.0 IP (15.2 IP, 12 H, 4 R, 4 BB, 26 SO).

Personal

- Full name is Jason Joseph Groome.
- Ranked by Baseball America as the No. 3 prospect available in the 2016 June Draft.
- Pitched for Barnegat High School as a freshman, sophomore, and senior...Pitched for IMG Academy in Bradenton, FL as a junior.
- Posted a 0.77 ERA (5 ER/39.2 IP) with 90 SO and 14 BB as a senior...Tossed Barnegat's 1st no-hitter on 4/11/16, striking out 19 of 21 batters in 7.0 IP.
- In 8 starts at IMG Academy, went 5-0 with a 1.22 ERA, 81 SO, and 9 BB over 43.0 IP.

Jav Groome's Career Record

-u,																	
YEAR	CLUB	W-L	ERA	G-GS	CG-SHO	SV	IP	Н	R	ER	HR	HB	BB	SO	SO/9	WHIP	AVG
2016	GCL Red Sox	0-0	2.25	2-2	0-0	0	4.0	3	1	1	0	0	0	8	18.00	0.75	.200
	Lowell	0-0	3.38	1-1	0-0	0	2.2	0	1	1	0	0	4	2	6.75	1.50	.000
2017	Greenville	3-7	6.70	11-11	0-0	0	44.1	44	34	33	6	3	25	58	11.77	1.56	.257
	Lowell	0-2	1.64	3-3	0-0	0	11.0	5	4	2	0	1	5	14	11.45	0.91	.132
2018 Did Not Pitch																	
2019	GCL Red Sox	0-0	0.00	2-2	0-0	0	2.0	2	0	0	0	0	0	3	13.50	1.00	.250
	Lowell	0-0	4.50	1-1	0-0	0	2.0	3	1	1	0	0	1	3	13.50	2.00	.300
2020								oid Not	Pitch								
2021	Greenville	3-8	5.29	18-18	0-0	0	81.2	76	52	48	12	4	32	108	11.90	1.32	.244
	Portland	2-0	2.30	3-3	0-0	0	15.2	12	4	4	0	1	4	26	14.94	1.02	.211
Minor	League Totals	8-17	4.96	41-41	0-0	0	163.1	145	97	90	18	9	71	222	12.23	1.32	.234

2016: Signed by the Boston Red Sox as a 1st-round selection (12th overall) in the June Draft (signed by Ray Fagnant)

DEIVY GRULLÓN CATCHER

Bats: Right • Throws: Right • Height: 5-11 • Weight: 240

Age: 26 • MLB Service: 32 days

Born: 2/17/1996 in Bonao, Dominican Republic

Resides: Bonao, Dominican Republic

Acquired: Signed as a minor league free agent on 3/16/2022

Contract Status: Signed through 2022



Non-Roster Invitee

The Rundown

- Lenters his 10th professional season, 2nd in the Red Sox organization (also 2020).
- ♣ Attended ML Spring Training in each of the last 3 years with PHI (2019-20) and CIN (2021).
- Las appeared in 5 ML games with the Phillies (2019) and Red Sox (2020)...Played in 1 game for the Sox.
- ♦ Owns a .250 AVG with 121 doubles, 80 HR, and 333 RBI over 649 career minor league games.
- Last caught 31.3% of attempted base stealers over 472 minor league games at catcher (167 CS, 367 SB).

Additional Career Highlights

- Appointed the Red Sox' 29th man for the doubleheader on 9/8/20 at PHI...Started at catcher in Game 2, going 1-for-3 with 1 BB, including an RBI single in the Sox' 5-2 win.
- Ranked by *Baseball America* as one of the Phillies' top prospects in 2014 (No. 14), '15 (No. 13), '16 (No. 20), '19 (No. 30), and '20 (No. 16).
- Tabbed by Mil.B.com as a Phillies Organization All-Star in 2018 and 2019.
- Named a mid-season All-Star in 2017 (Florida State League), 2018 (Eastern League), and 2019 (International Leaue), as well as a post-season All-Star in 2018 (EL).
- Won the 2018 Eastern League Home Run Derby.
- Played with Aguilas in the Dominican Winter League during each of the last 4 off-seasons (2018-21).

ALL-STAR CALIBER

Deivy has been named a minor league mid-season All-Star three times in his career: 2017 (Single-A Florida State), 2018 (Double-A Eastern), and 2019 (Triple-A International). He was also named a post-season All-Star in 2018 (Eastern).

2021 Highlights

- Split 2021 between 4 organizations (CIN, NYM, TB, CWS), appearing only at the Triple-A level.
- Attended ML spring training with the Reds, batting .231 (3-for-13) with 2 HR and 6 RBI over 11 games.
- Claimed off waivers by the Rays on 4/6.
- Claimed off waivers by the Mets on 4/28 and played in 11 games with Triple-A Syracuse from 5/4-16.
- Claimed off waivers by the Rays again on 5/22... Played 21 games with Triple-A Durham.
- ♣ Traded from the Rays to the White Sox in exchange for cash considerations on 7/15 and played 11 games with Triple-A Charlotte.
- Following the season, played 7 regular-season games for Aguilas in the Dominican Winter League, as well as 2 Postseason games.

Personal

Full name is Deivy Wilfin Grullón...Pronounced Deivy (like "Davey") Grullón (grew-YOHN).

Deivy Grullón, Continued

Deivy Grullón's Career Record

YEAR	CLUB	AVG	G	AB	R	Н	2B	3B	HR	RBI	SH	SF	HB	BB	SO	SB	cs	OBP	SLG	OPS
2013	GCL Phillies	.273	41	121	13	33	8	0	1	14	0	0	1	10	18	0	0	.333	.364	.697
2014	Clearwater	.200	2	10	0	2	0	0	0	1	0	0	0	0	0	0	0	.200	.200	.400
	Lakewood	.237	24	76	9	18	5	0	1	7	1	0	1	3	13	0	0	.275	.342	.617
	Williamsport	.225	53	187	14	42	9	1	0	18	- 1	0	2	9	39	3	0	.268	.283	.551
2015	Lakewood	.221	107	394	38	87	19	1	8	50	2	0	5	23	105	0	0	.273	.335	.608
2016	Lakewood	.256	87	320	29	82	20	0	6	45	30	0	4	30	83	0	3	.320	.375	.695
2017	Clearwater	.255	71	271	31	69	14	0	8	24	0	2	1	12	61	0	1	.287	.395	.682
	Reading	.229	23	83	10	19	3	0	4	13	0	1	0	5	19	0	0	.270	.410	.679
2018	Reading	.273	90	326	36	89	14	1	21	59	18	1	6	2	18	0	0	.310	.515	.825
2019	Lehigh Valley	.283	108	407	55	115	24	0	21	77	0	3	2	45	133	1	0	.354	.496	.851
	PHILADELPHIA	.111	4	9	0	1	1	0	0	1	0	0	0	0	2	0	0	.111	.222	.333
2020	BOSTON	.333	1	3	0	1	0	0	0	1	0	0	0	1	1	0	0	.500	.333	.833
2021	Syracuse	.146	11	41	3	6	2	0	2	8	0	0	0	1	16	0	0	.167	.341	.508
	Durham	.226	21	62	14	14	1	0	6	12	0	1	1	11	26	0	0	.347	.532	.879
	Charlotte	.200	11	40	4	8	2	0	2	5	0	0	0	2	17	0	0	.238	.400	.638
Major	League Totals	.167	5	12	0	2	1	0	0	2	0	0	0	1	3	0	0	.231	.250	.481
Minor	League Totals	.250	649	2338	256	584	121	3	80	333	5	17	17	169	612	4	4	.303	.407	.710
Red So	x Totals	.333	1	3	0	1	0	0	0	1	0	0	0	1	1	0	0	.500	.333	.833

2012: Signed by the Philadelphia Phillies as an amateur free agent, 7/2; 2020: Claimed off waivers by the Boston Red Sox, 9/3; Claimed off waivers by the Cincinnati Reds, 12/23; 2021: Claimed off waivers by the Tampa Bay Rays, 4/6; Claimed off waivers by the New York Mets, 4/28; Claimed off waivers by the Tampa Bay Rays, 5/22; Acquired by the Chicago White Sox in exchange for cash considerations, 7/12; 2022: Signed by the Boston Red Sox as a minor league free agent, 3/16.

Career Fielding Record

POS	PCT.	G	GS	PO	Α	E	TC	DP
C	1 000	3	3	25	1	Λ	26	0

Career Single-Game Highs

HITS: 1, 2x, last 9/8/20 at PHI-G2; DOUBLES: 1, 9/28/19 vs. MIA; HOME RUNS: N/A; RBI: 1, 2x, last 9/8/20 at PHI-G2; RUNS SCORED: N/A; WALKS: 1, 9/8/20 at PHI-G2; STRIKEOUTS: 1, 3x, last 9/8/20 at PHI-G2; STOLEN BASES: N/A; HITTING STREAK: 2, 9/28/19-present; **EJECTIONS:** None

Home Run Notes

MULTI-HOME RUN GAMES (0); LEADOFF (0); GRAND SLAMS (0); PINCH-HIT (0); EXTRA-INNING (0); GAME-ENDING (0); INSIDE-THE-PARK (0)

Major League Firsts

GAME: 9/22/19 at CLE (entered as a pinch-hitter in the 9th inning); HIT: 9/28/19 vs. MIA off Caleb Smith (double, 3rd inning); HOME RUN: N/A; **GAME-ENDING RBI: N/A**



Bats: Left • Throws: Right • Height: 6-0 • Weight: 175

Opening Day Age: 24 • MLB Service: None

Born: 9/29/1997 in San Marcos, TX

Resides: San Marcos, TX

Acquired: From Milwaukee in a 4-player trade on 12/1/2021

Contract Status: Signed through 2022



Non-Roster Invitee

Career Highlights

- Enters his 1st season in the Red Sox organization, after making his professional debut in 2021 with the Brewers' High-A and Double-A affiliates.
- Is attending his 1st ML Spring Training camp.
- Begins 2022 ranked by Baseball America as the Red Sox' No. 25 prospect...Was ranked by BA as the Brewers' No. 17 prospect entering 2021.
- Let Stole 45 bases in 125 games at the University of Texas at Austin, then stole 52 bases in 101 games during his minor league debut in 2021...Also was 20-for-20 in attempts in the independent Constellation Energy League during 2020.
- Missed his entire junior season after undergoing surgery to repair a torn Achilles tendon in 2019 while at the University of Texas...Also missed his first pro season after being selected by MIL in the 8th round of the 2019 June Draft.

2021 Highlights

- Made his minor league debut and hit .258 (104-for-403) with a .760 OPS between High-A and Double-A... Made 87 starts at SS and 13 at 2B.
- Ranked among MiLB leaders in stolen bases (T-5th, 52) and triples (T-3rd, 11)...Led MIL minor leaguers in both.
- Also ranked among organization leaders in hits (T-4th, 104), doubles (T-7th, 19), XBH (T-4th, 38), total bases (4th, 169), and runs scored (8th, 66).
- Was 52-for-61 in stolen base attempts (85.2%)...Stole multiple bases in a game 11 times, including 6 bases on 6/2 vs. Peoria and 4 on 9/8 at Pensacola.
- Promoted to Biloxi on 8/3 and made his Double-A debut that night, starting at SS and batting leadoff.
- Reached base safely in each of his first 18 games with Biloxi (8/3-24)...Marked his longest career on-base streak and the club's 2nd-longest of 2021.
- Played 14 games for Salt River in the Arizona Fall League following the season...Hit .293 (12-for-41) with a .916 OPS, 3 2B, 2 3B, and 12 BB.

RUNNING WILD

While playing for High-A Wisconsin on 6/2/21 vs. Peoria, David was 6-for-6 in stolen base attempts in a 9-inning game. He was the only minor leaguer to steal as many as 6 bases in a game in 2021.

LIKE FATHER, LIKE SON

David's father, David Hamilton Sr., played 2 seasons of rookie ball in the Cincinnati Reds organization (1987-88) after being selected in the 60th round of the 1987 First-Year Player Draft, recording a .415 OBP and going 7-for-8 in stolen base attempts. "He's been my coach since I was young," David told MassLive.com in March 2022. He says he gets his speed from his dad. "He'd like to think so."

Personal

- Full name is David Lewis Hamilton.
- Played baseball for 3 seasons at the University of Texas at Austin (2017-19)...Missed the 2019 season after undergoing surgery to repair a torn Achilles tendon...Named Texas's inaugural Spike Owen Defensive Player of the Year in 2017 and to the All-Big 12 Second Team in 2018.
- Played for Yarmouth-Dennis in the Cape Cod Baseball League in 2018.
- Graduated from San Marcos High School (TX), where he also played football...Ran track in middle school.
- Selected by LAA in the 28th round of the 2016 June Draft but did not sign.
- Following the cancellation of the 2020 MiLB season due to the COVID-19 pandemic, played for Team Texas in the independent Constellation Energy League...Was a perfect 20-for-20 in stolen base attempts.

David Hamilton's Career Record

Davia mammeton 5 Career nectora																				
YEAR	CLUB	AVG	G	AB	R	Н	2B	3B	HR	RBI	SH	SF	HB	BB	SO	SB	CS	OBP	SLG	OPS
2019	2019 Did Not Play																			
2020								D	id No	t Play										
2021	Wisconsin	.263	68	270	50	71	14	7	5	31	1	1	2	35	58	41	6	.351	.422	.773
	Biloxi	.248	33	133	16	33	5	4	3	12	1	1	0	15	32	11	3	.322	.414	.736
Minor	League Totals	.258	101	403	66	104	19	11	8	43	2	2	2	50	90	52	9	.341	.419	.760

2016: Selected by the Los Angeles Angels in the 28th round of the June Draft (did not sign); 2019: Signed by the Milwaukee Brewers as an 8th-round selection in the June Draft (signed by KJ Hendricks); 2021: Acquired by the Boston Red Sox with OF Jackie Bradley Jr. and INF Alex Binelas in exchange for OF Hunter Renfroe, 12/1



Bats: Right • Throws: Right • Height: 6-5 • Weight: 240 Opening Day Age: 28 • MLB Service: 1 year, 130 days

Born: 12/9/1993 in Highland, IL

Resides: Troy, IL

Acquired: Claimed off waivers from the New York Mets on 9/4/2021

Contract Status: Signed through 2022



Non-Roster Invitee

Career Highlights

- Lance in the professional season, his 1st full season in the Red Sox organization.
- Has made 57 ML appearances for PIT (2019-21) and NYM (2021)...Also owns a 2.98 minor league ERA in 151 outings (71 ER/214.1 IP)...Each of his 208 professional outings has come in relief.
- Selected by PIT in the 29th round of the 2016 June Draft...Spent his first 5+ seasons in the Pirates' system (2016-21) before being claimed off waivers in 2021 by the Mets and then the Red Sox.
- Allowed 1 HR over 30 ML appearances (33.1 IP) from 9/18/19 through the end of the 2021 season, including 0 HR in the last 18 outings of that span (19.1 IP).
- In 2020, stranded 16 of 18 inherited runners (88.9%)...16 of his 21 appearances were scoreless... Posted a 1.86 ERA (4 ER/19.1 IP) in his first 16 outings.
- Set career highs in 2019 in appearances (29), innings (35.0), and strikeouts (38)...Made his ML debut with PIT on 5/18/19 at SD, striking out the 1st batter he faced (lan Kinsler) in a 1-2-3 9th inning during a 7-2 win.
- In 2018, led Pirates minor leaguers in appearances (47).

2021 Highlights

- Spent the year between the PIT, NYM, and BOS organizations, appearing between Triple-A and the majors.
- Started the season with Triple-A Indianapolis and made 4 appearances for PIT...Released on 7/3.
- Was claimed off waivers by the Mets on 7/9...Allowed 7 ER over 4.1 IP with NYM and 10 ER over 13.0 IP with Triple-A Syracuse...Released on 9/2.
- Was claimed off waivers by the Red Sox on 9/4.
- Made 4 appearances with Triple-A Worcester, allowing 0 hits and 0 ER (3.2 IP, 1 R, 4 BB, 2 SO, 2 HBP).
- Designated for assignment on 9/23 and outrighted to Worcester on 9/26.

DEAR MOM

Following his warmup pitches, Geoff looks towards the sky to commemorate his mother, Wendy, who passed away at 49 years old in April 2015 due to lung cancer. His letter titled "Dear Mom" was produced as a short video in February 2021.

HONOR ROLL STUDENT

Geoff graduated magna cum laude from Lindenwood University (Saint Charles, MO) in 2016 with a B.A. in Mass Communication & Advertising, Public Relations: Corporate Communications. He was twice selected to the Mid-America Intercollegiate Athletics Association Academic Honor Roll (2015-16), and in 2016 he was named Lindenwood Male Scholar-Athlete of the Year.

Personal

- Full name is Geoffrey Thomas Hartlieb.
- He and his wife, Alyse, have a son, Crew (born May 2021).
- 🦶 Was raised a Cardinals fan, attending his first game when he was 4 years old.
- Was the first member of the Pirates' 2016 draft class—and the first player on any team drafted outside of the top 13 rounds in that draft—to reach the majors.
- Began his collegiate career playing basketball at Division II Quincy University (2013) as a freshman... Transferred to Lindenwood University, where he played baseball for 3 seasons (2014-16).
- In 2016, graduated magna cum laude from Lindenwood with a B.A. in Mass Communication & Advertising, Public Relations: Corporate Communications.
- Named 2016 Lindenwood Male Scholar-Athlete of the Year...Selected to the Mid-America Intercollegiate Athletics Association Academic Honor Roll twice (2015-16).
- Graduated from Highland High School (IL).

Geoff Hartlieb, Continued

Geoff Hartlieb's Career Record

YEAR	CLUB	W-L	ERA	G-GS	CG-SHO	SV	IP	Н	R	ER	HR	HB	BB	SO	SO/9	WHIP	AVG
2016	Bristol	4-1	4.44	16-0	0-0	1	26.1	26	22	13	3	4	9	28	9.57	1.33	.252
2017	West Virginia	1-2	0.83	20-0	0-0	6	32.2	22	7	3	1	1	6	26	7.16	0.86	.191
	Bradenton	1-4	3.48	19-0	0-0	3	31.0	29	15	12	3	1	9	36	10.45	1.23	.250
2018	Altoona	8-2	3.24	47-0	0-0	10	58.1	56	29	21	3	3	24	56	8.64	1.37	.253
2019	Indianapolis	4-1	2.50	26-0	0-0	3	39.2	31	11	11	0	0	15	50	11.34	1.16	.212
	PITTSBURGH	0-1	9.00	29-0	0-0	0	35.0	52	35	35	8	0	18	38	9.77	2.00	.351
2020	PITTSBURGH	1-0	3.63	21-0	0-0	0	22.1	16	11	9	1	3	19	19	7.66	1.57	.205
2021	Indianapolis	1-1	1.86	9-0	0-0	0	9.2	5	2	2	1	0	4	13	12.10	0.93	.147
	PITTSBURGH	0-0	7.71	4-0	0-0	0	4.2	3	4	4	0	2	5	4	7.71	1.71	.188
	Syracuse	1-1	6.23	10-0	0-0	0	13.0	16	10	9	3	0	9	14	9.69	1.92	.276
	NEW YORK-NL	0-0	14.54	3-0	0-0	0	4.1	7	7	7	0	1	6	5	10.38	3.00	.350
	Worcester	1-0	0.00	4-0	0-0	0	3.2	0	1	0	0	2	4	2	4.91	1.09	.000
Major	League Totals	1-1	7.46	57-0	0-0	0	66.1	78	57	55	9	6	48	66	8.95	1.90	.298
Minor	League Totals	21-12	2.98	151-0	0-0	23	214.1	185	97	71	14	11	80	225	9.45	1.24	.230

2015: Selected by the New York Mets in the 37th round of the June Draft (did not sign); 2016: Signed by the Pittsburgh Pirates as a 29th-round selection in the June Draft (signed by Matt Bimeal); 2021: Claimed off waivers by the New York Mets, 7/9; Claimed off waivers by the Boston Red Sox, 9/4

Career Single-Game Highs

INNINGS: 2.1, 2x, last 9/13/19 at CHC; STRIKEOUTS: 4, 6/1/19 vs. MIL; HITS: 7, 5/28/19 at CIN; RUNS: 7, 5/28/19 at CIN; WALKS: 4, 9/14/20 at CIN; HOME RUNS: 2, 5/28/19 at CIN; EJECTIONS (0); SCORELESS INNINGS STREAK: 7.1, 8/27-9/11/20

Major League Firsts

APPÉARANCE: 5/18/19 at SD (1.0 IP, entered to start 9th inning); STRIKEOUT: 5/18/19 at SD (lan Kinsler, swinging); WIN: 7/28/20 vs. MIL (2.0 IP); SAVE: N/A

DARWINZON HERNANDEZ

Bats: Left • Throws: Left • Height: 6-2 • Weight: 248 Opening Day Age: 25 • MLB Service: 2 years, 80 days

Born: 12/17/1996 in Ciudad Bolivar, Bolivar, VZ Resides: San Francisco de Asis, Bolivar, VZ

Acquired: Signed as an international free agent on 8/26/2013

Contract Status: Signed through 2022

The Rundown

- Enters his 9th professional season since signing with the Red Sox in 2013 at 16 years old.
- Made his ML debut in April 2019 at only 22 years old. having never pitched above Double-A prior to his call-up.
- Made his first Opening Day roster in 2021, after beginning the 2020 season on the injured list.
- Has struck out 33.6% of his ML hitters faced (124 of 369), the highest rate of any Red Sox pitcher through their first 84 career appearances.
- Has averaged 14.19 SO/9.0 IP (78.2 IP) since his 2019 debut, 3rd-most among ML left-handed pitchers and 4th overall in the AL over that span (min. 75.0 IP).
- Has allowed only 6 HR to 369 ML hitters faced.
- Las struck out 44.4% of left-handed hitters faced in the majors (60 of 135), holding them to a .151 AVG (16-for-106).
- Has held opponents to a .102 AVG in the 8th and 9th innings (7-for-68, 20 BB, 36 SO).
- Language Technology
 Entered the 2018-20 seasons ranked by Baseball America as one of the Red Sox' top 10 prospects (No. 6 in 2018, No. 3 in 2019, No. 6 in 2020), as well as having the best fastball in the organization.

Additional Career Highlights

- Allowed 0 HR in the first 120.1 innings of his pro career.
- Won the 2015 ERA title in the Dominican Summer League (1.10; 8 ER/65.1 IP)...Allowed 0 ER in his final 35.2 IP that season.
- In 2017, led Single-A Greenville in starts (23) and strikeouts (116)...On 4/22/17 vs. Rome, allowed 0 hits and gave up 0 ER in 5.0 IP (5 SO, 2 BB, 2 HBP).
- Allowed only 1 HR in 2018 (107.0 IP), including 0 in his final 65.2 IP.
- Pitched in the 2018 Arizona Fall League Fall Stars Game.
- Attended his first Major League Spring Training camp in 2019 and made his ML debut that season, having never pitched above Double-A prior to his recall.
- Recalled for his first career ML stint on 4/23/19, as the 26th man prior to Game 2 of the Red Sox' daynight doubleheader vs. DET...Made his ML debut that night, entering the game in the 5th inning (2.1 IP, 0 R).
- Has not been optioned to the minors since being recalled from Triple-A Pawtucket on 7/16/19.

MOST SO/9.0 IP IN THE AMERICAN LEAGUE, 2019-2021 (MIN. 75.0 IP)

Rk.	Pitcher	SO/9.0 IP
1.	Aroldis Chapman (NYY)	14.69
2.	James Karinchak (CLE)	14.27
3.	Matt Barnes (BOS)	14.26
4.	Darwinzon Hernandez (BOS)	14.19

MOST SO/9.0 IP AMONG LHP, 2019-2021 (MIN. 75.0 IP)

Rk.	Pitcher	SO/9.0 IP
1.	Josh Hader (MIL)	15.91
2.	Aroldis Chapman (NYY)	14.69
3.	Darwinzon Hernandez (BOS)	14.19

HIGHEST STRIKEOUT % AMONG LHP, 2019-2021 (MIN. 75.0 IP)

Rk.	Pitcher	SO%
1.	Josh Hader (MIL)	45.9
2.	Aroldis Chapman (NYY)	39.0
3.	Chris Sale (BOS)	34.0
4.	Darwinzon Hernandez (BOS)	33.6
5.	Will Smith (SF/ATL)	33.4

HIGHEST STRIKEOUT % AGAINST LEFT-HANDED HITTERS, 2019-2021

Rk.	Pitcher	SO%
1.	Josh Hader (MIL)	47.7 (63 of 132)
2.	Michael Kopech (CWS)	46.2 (54 of 117)
3.	Darwinzon Hernandez (BOS)	44.4 (60 of 135)

Min. 50 LHH faced

FEWEST HR/9.0 IP AMONG AMERICAN **LEAGUE LHP, 2019-2021 (MIN. 75.0 IP)**

Rk.	Pitcher	HR/9.0 IP
1.	Zack Britton	0.46 (5 HR/98.2 IP)
2.	Aaron Bummer	0.47 (7 HR/133.1 IP)
3.	Darwinzon Hernandez (B	OS) 0.69 (6 HR/78.2 IP)

Darwinzon Hernandez, Continued

2021 Highlights

- Made his 1st Opening Day roster and appeared in 48 games with BOS, his 3rd season in the majors...Missed 37 games on the injured list with a right oblique strain.
- Allowed a season-high 4 ER in 0.0 IP on 7/18 at NYY, but posted a 2.48 ERA in his other 47 outings (11 ER/40.0 IP).
- Let Struck out 29.7% of his batters faced (54 of 182).
- 439 of his 48 appearances were scoreless (81.3%)...8 of those outings lasted 0.1 IP, 7 were 0.2 IP, and 24 were at least 1.0 IP.
- Stranded 18 of his 26 inherited runners and retired 34 of 48 first batters faced.
- Held RHH to a .202 AVG (18-for-89) and LHH to a .204 AVG (11-for-54).
- In 25 road games, posted a 2.42 ERA (6 ER/22.1 IP), compared to a 4.58 ERA in 23 home games (9 ER/17.2 IP).

2021 Timeline

- Allowed 0 ER in 11 of his first 13 games from 4/3-5/6.
- Made 9 straight scoreless appearances from 5/15-6/9...In that span, held opponents to a .045 AVG (7.1 IP, 1-for-22, 12 SO, 7 BB, 2 HBP).
- In his final 22 games heading into the All-Star break (5/15-7/11), was 2-0 with a 1.47 ERA (3 ER/18.1 IP).
- Allowed a HR to Jared Walsh on 7/7 at LAA, his first HR surrendered to a left-handed hitter in the regular season in more than 4 years (see box on right).
- Allowed 4 ER without recording an out on 7/18 at NYY, then made 9 consecutive scoreless appearances from 7/19-9/21...In that time, held opponents to a .097 AVG (9.1 IP, 3-for-31, 14 SO, 5 BB, 2 HB).
- Placed on the 10-Day IL with a right oblique strain on 7/31 (retro to 7/30)...Made 1 rehab appearance on 9/7 with Triple-A Worcester vs. Lehigh Valley (1.0 IP, BB, SO).

NOBODY'S PERFECT

On 7/7/21 at LAA, Darwinzon allowed a HR to Jared Walsh. It was the first HR he surrendered to a left-handed hitter in the regular season in more than 4 years, when he was pitching for Single-A Greenville on 4/17/17 at Lexington (Chris DeVito, 5th-inning grand slam). Prior to Walsh, Darwinzon had not allowed a HR to his last 486 lefties faced in the regular season between the major and minor leagues and the Arizona Fall League.

Reinstated from the IL on 9/10...On the Sox' road trip to CWS and SEA from 9/10-15, threw 4.0 hitless and scoreless innings (5 SO, 3 BB, HBP).

POSTSEASON: Was not on the Red Sox' rosters for the AL Wild Card Game or ALDS...Made his Postseason debut with 2 appearances vs. HOU in the ALCS (1.1 IP, 2 H, 2 ER, 2 HR, 2 SO).

- Struck out 2 batters but allowed 2 solo HR in ALCS Game 2 vs. HOU, his Postseason debut (0.2 IP, 2 H, 2 ER).
- ♣ Also pitched 0.2 scoreless innings in Game 5 at Fenway Park (1 BB, 1 SO).

Personal

Full name is Darwinzon David Hernandez Afanador... First name is pronounced "DAR-win-zin."

In the Community

Attended Red Sox Winter Weekend in January 2020, signing autographs, posing for pictures with fans, and playing schoolyard games against teammates and fans.

Darwinzon Hernandez's Career Record

YEAR	CLUB	W-L	ERA	G-GS	CG-SHO	SV	IP	Н	R	ER	HR	HB	BB	SO	SO/9	WHIP	AVG
2014	DSL Red Sox	1-1	2.89	14-1	0-0	0	28.0	24	12	9	0	4	19	15	4.82	1.54	.231
2015	DSL Red Sox2	6-1	1.10	16-13	0-0	0	65.1	55	17	8	0	5	30	66	9.09	1.30	.227
2016	Lowell	3-5	4.10	14-14	0-0	0	48.1	39	34	22	1	4	36	58	10.80	1.55	.217
2017	Greenville	4-5	4.01	23-23	0-0	0	103.1	85	57	46	8	13	49	116	10.10	1.30	.221
2018	Salem	9-5	3.56	23-23	0-0	0	101.0	80	43	40	1	12	60	124	11.05	1.39	.220
	Portland	0-0	3.00	5-0	0-0	0	6.0	6	3	2	0	2	6	10	15.00	2.00	.250
2019	Portland	1-4	5.13	10-9	0-0	0	40.1	33	28	23	2	3	32	59	13.17	1.61	.217
	BOSTON	0-1	4.45	29-1	0-0	0	30.1	27	18	15	1	3	26	57	16.91	1.75	.231
	Pawtucket	1-2	4.76	7-3	0-0	0	17.0	10	9	9	2	4	16	20	10.59	1.53	.175
2020	BOSTON	1-0	2.16	7-0	0-0	0	8.1	5	2	2	0	1	8	13	14.04	1.56	.161
2021	BOSTON	2-2	3.38	48-0	0-0	0	40.0	29	17	15	5	5	31	54	12.15	1.50	.203
	Worcester	0-0	0.00	1-0	0-0	0	1.0	0	0	0	0	0	1	1	9.00	1.00	.000
Major	League Totals	3-3	3.66	84-1	0-0	0	78.2	61	37	32	6	9	65	124	14.19	1.60	.210
Minor	League Totals	25-23	3.50	113-86	0-0	0	410.1	332	203	159	14	47	249	469	10.29	1.42	.220

2013: Signed by the Boston Red Sox as an international free agent, 8/26; 2020: On injured list, 7/15-8/19; On injured list with a sprained left SC joint, 8/30-9/17; 2021: On injured list with a right oblique strain, 7/30-9/9

League Championship Series Record

YEAR	CLUB	W-L	ERA	G-GS	CG-SHO	SV	IP	Н	R	ER	HR	НВ	BB	SO	SO/9	WHIP	AVG
2021	BOS vs. HOU	0-0	13.50	2-0	0-0	0	1.1	2	2	2	2	0	1	3	12.00	2.25	.333

Career Single-Game Highs

INNINGS: 3.0, 6/11/19 vs. TEX; STRIKEOUTS: 7, 6/11/19 vs. TEX; HITS: 4, 4/23/19 vs. DET; RUNS: 4, 4x, last 7/18/21 at NYY; WALKS: 5, 6/11/19 vs. TEX; HOME RUNS: 1, 6x, last 9/25/21 vs. NYY; SCORELESS INNINGS STREAK: 9.1, 7/19-9/21/21

Major League Firsts

APPEARANCE: 4/23/19 vs. DET-G2 (2.1 IP, entered to start 5th inning); STRIKEOUT: 4/23/19 vs. DET-G2 (Jeimer Candelario, swinging); WIN: 8/21/20 at BAL (2.0 IP); SAVE: N/A



Bats: Right • Throws: Right • Height: 5-11 • Weight: 195

Opening Day Age: 30 • MLB Service: 7 years, 54 days

Born: 8/24/1991 in San Juan, Puerto Rico

Resides: Glendale, CA

Acquired: Signed as a free agent on 2/2/2021

Contract Status: Signed through 2022

The Rundown

- Lentering his 14th professional season, his 2nd in the Red Sox organization.
- Selected by the Astros in the 6th round of the 2009 June Draft...Has played in 824 ML games with HOU (2014), MIA (2014), LAD (2015-20), and BOS (2021).
- Made an Opening Day roster in each of the 6 seasons. from 2016-21.
- Las played every defensive position in the majors except for catcher...In each season from 2017-19, made at least 1 start at every position other than pitcher and catcher.
- Has played in 69 Postseason games, all from 2015-21...Helped the Dodgers win the 2020 World Series...Has 13 Postseason HR, 1 of only 24 players to reach that mark.
- Won a Silver Medal with Team Puerto Rico in the 2017 World Baseball Classic; Alex Cora served as that team's general manager...Played in the Puerto Rican Winter League following the 2010-14 and 2016 seasons.

Additional Career Highlights

- Owns a career .262 AVG/.826 OPS vs. LHP.
- Has hit 12 career leadoff HR, 6 pinch-hit HR, and 2 grand slams in the regular season...Has recorded 6 multi-HR games (all 2 HR).
- On 2020 Opening Day (7/23 vs. SF), went 4-for-5 with a career-high 5 RBI, 1 HR, and 2 runs...Became the first Dodger since Raul Mondesi (1999) to record 4+ hits and 4+ RBI on Opening Day (also Rick Monday, 1978).
- Let 1 of 5 Dodgers ever to hit 2 HR on Opening Day (2019), joining Roy Campanella (1954), Raul Mondesi (1995 and 1999), Yasmani Grandal (2017), and Joc Pederson (2019).
- On 11/4/15, underwent an arthroscopic debridement of his right shoulder (Dr. Neal ElAttrache) in Los Angeles.
- Was part of 3 organizations in the 2014 calendar year...Traded from HOU to MIA on 7/31 and acquired by LAD on 12/10.
- Made his ML debut on 7/1/14 vs. SEA, entering the game in the 7th inning as a defensive replacement (2-for-2)...Hit an RBI double off Dominic Leone in his first at-bat.
- Tabbed a post-season All-Star in 2014 with Carolina in the Puerto Rican Winter League.
- Named 2009 Gulf Coast League Astros Team MVP.
- Let us the only Dodgers player ever to play every position other than catcher in a season (2018)...His lone ML pitching appearance came on 7/24/18 at PHI...Is the only player in Dodgers history to make at least 2 starts at every position other than pitcher and catcher in a season (2017, '18).

ONE OF A KIND

In his Postseason career. Kiké Hernández has:

- A 3-HR game (2018 NLCS Game 6)
- A 5-hit game (2021 ALDS Game 2)
- A 7-RBI game (2018 NLCS Game 6)
- A pinch-hit HR (2020 NLCS Game 7)
- A walk-off, series-clinching RBI (2021 ALDS G4) According to STATS, no other player in MLB history has accomplished more than 2 of those 5 feats in a Postseason career.

PLAYERS TO PLAY IN THE POSTSEASON IN EACH OF THE LAST 7 YEARS (2015-21)

Player	Teams
Yasmani Grandal	LAD, MIL, CWS
Kiké Hernández	LAD, BOS
Kenley Jansen	LAD
Joc Pederson	LAD, ATL
Justin Turner	LAD

KIKÉ IN THE REGULAR SEASON

Pos.	Games	Starts	Inn.
P	1	0	0.1
1B	15	11	89.0
2B	247	177	1,630.0
3B	33	14	154.2
SS	90	60	573.1
LF	127	60	603.0
CF	272	209	1,825.0
RF	75	35	342.2

KIKÉ, CORA, AND CAGUAS

Kiké's father, Enrique Sr., was a part-time scout for the Pittsburgh Pirates and used to coach with Caguas in Puerto Rico. Kiké served as a bat boy with Caguas, which is how he met Alex Cora. At 10 years old, Kiké would take ground balls and play catch with the players when he could. "Being around those guys is what allowed me to be a super-utility because whenever I wasn't allowed in the infield, I would go to center field or left field ... I would try to get reads off the bat, and some of those balls would take my glove off, but that's how you learn."

PLAYERS WITH AT LEAST 12 HR AND A .900 OPS IN THE POSTSEASON (CAREER)

Player	HR	OPS
Babe Ruth	15	1.214
Manny Ramirez	29	.937
Albert Pujols	19	1.007
David Ortiz	17	.947
Mickey Mantle	18	.908
Kiké Hernández	13	.900
Nelson Cruz	18	.979
Carlos Beltrán	16	1.021
José Altuve	23	.908

HERNÁNDEZ HITS 3 HR IN GAME 5 OF 2017 NLCS

Each of Kiké's first 3 postseason HR came in Game 5 of the 2017 NLCS at CHC (2nd-inning solo HR, 3rd-inning grand slam, 9th-inning 2-run HR). His father was in attendance, but most of his family stayed in Puerto Rico due to Hurricane Maria; he told them to watch on TV because he was going to hit a HR in his first at-bat (which he did).

- He is 1 of 2 Dodgers players ever to hit 3 HR in a postseason game (also Chris Taylor).
- He is 1 of 5 Dodgers ever to hit a grand slam in a postseason game (also Dusty Baker, Ron Cey, James Loney, and Max Muncy).
- He is 1 of only 5 players to hit 3 HR in a seriesclinching postseason win, joining Babe Ruth (1928 WS), Reggie Jackson (1977 WS), Adam Kennedy (2002 ALCS), and Adrián Beltré (2011 ALDS).
- List 7 RBI in the game are the most ever for a player in a League Championship Series game, and tied for the most ever in a Postseason series-clinching win (also Troy O'Leary, 1999 ALDS) (source: Elias).

Postseason Highlights

- Las played in 69 Postseason games, all from 2015-21...Ranks 7th in Postseason games played in that time (Justin Turner-80, Joc Pederson-79, Carlos Correa-79, José Altuve-79, Yuli Gurriel-73, Alex Bregman-73).
- Let 1 of 5 players to appear in the Postseason in each of the last 7 seasons (see table on previous page).
- Has recorded 10+ total bases in a Postseason game an MLB-high 3 times (2017 NLCS Game 5, 2021 ALDS Game 2, 2021 ALCS Game 1)...The only other players with multiple Postseason games with 10+ total bases are Babe Ruth, Albert Pujols, Steve Garvey, and George Brett.
- Has hit 13 HR during his Postseason career...Is 1 of only 24 players all-time with at least 13 Postseason HR, and 1 of 6 since 2015 (also José Altuve, George Springer, Carlos Correa, Justin Turner, and Corey Seager).
- Let Helped the Dodgers win the 2020 World Series... Appeared in 17 postseason games (5 starts) for the World Series champions...Hit 2 HR in the NLCS against the Braves (Game 1 and Game 7).
- In Game 7 of the 2020 NLCS, hit a game-tying, pinchhit HR in the bottom of the 6th inning, 1 of only 2 pinchhit HR in a Game 7 of any series in Postseason history (also Troy O'Leary, 2003 NLCS).
- See following pages for 2021 Postseason highlights.

ANGEL IN THE OUTFIELD

Among MLB center fielders in 2021, Kiké ranked 3rd in defensive runs saved (14) and T-2nd in assists (8).

MOST LEADOFF HR IN A SEASON, RED SOX HISTORY

Rk.	Player (Season)	HR
1.	Nomar Garciaparra (1997)	7
T2.	Kiké Hernández (2021)	6
T2.	Mookie Betts (2016)	6

MOST XBH IN THE FIRST INNING, 2021 (A.L.)

Rk.	Player (Team)	XBH
1.	Cedric Mullins (BAL)	22
2.	Shohei Ohtani (LAA)	21
3.	Marcus Semien (TOR)	18
T4.	Kiké Hernández (BOS)	16
T4.	José Ramírez (CLE)	16
T4.	Kyle Seager (SEA)	16

HIGHEST OPS IN TEAM'S 1ST PLATE APPEARANCE, A.L. PLAYERS IN 2021

Rk.	Player (Team)	OPS
1.	Cedric Mullins (BAL)	1.014
2.	Kiké Hernández (BOS)	.880
3.	George Springer (TOR)	.861
4.	Luis Arraez (MIN)	.848
5.	José Altuve (HOU)	.804
6.	Randy Arozarena (TB)	.798
7.	J.P. Crawford (SEA)	.794
8.	Whit Merrifield (KC)	.740
9.	Tim Anderson (CWS)	.735
10.	David Fletcher (LAA)	.722
	*Min. 50 PA	

2021 Highlights

- In his 1st season with the Red Sox, set career highs in hits (127), runs (84), doubles (35), XBH (58), walks (61), and at-bats (508)...Hit .250 with 20 HR and a .786 OPS.
- According to Baseball-Reference, was tied with Xander Bogaerts for the team lead in WAR (4.9).
- Made 93 starts in CF, 47 at 2B, and 4 at SS.
- Batted leadoff in 118 of his 144 starts...Posted a .286 AVG with a .901 OPS in the 1st inning (8 2B, 1 3B, 7 HR).
- Hit 20+ HR for the 2nd time in his career (21 in 2018).
- Ranked T-9th in the AL in doubles (35).
- Recorded the 2 longest on-base streaks of his career... Reached safely in 17 consecutive games from 6/26-7/17 and in 16 consecutive games from 8/8-26.

21

HIT REFRESH

After hitting .224 with a .650 OPS in his first 54 games, Kiké did not play in the Sox' games from 6/16-18 and was removed from the leadoff spot in the batting order. From the time returned to the Sox' leadoff role on 6/27 through the end of the season, he ranked 7th in the AL with a .374 OBP (min. 200 PA).

Stat	4/1-6/26	6/27-End
Games	61	73
AVG	.225	.270
OBP	.287	.374
SLG	.383	.502
OPS	.670	.876
HR	6	14
BB%	6.8	13.2
SO%	23.5	15.3

2021 Timeline

- Made his 6th consecutive Opening Day roster (2016-21).
- Led off the bottom of the 1st inning on Opening Day with a single (4/2 vs. BAL)...It had been 13 years since a Red Sox player recorded a hit in the team's first PA of the season (Dustin Pedroia in 2008).
- Became the 4th player born in Puerto Rico to bat leadoff for the Red Sox in the team's season opener, joining Wil Cordero (1996), Luis Alicea (1995), and Juan Beniquez (1975).
- Hit his 7th career leadoff HR on Patriots' Day (4/19) vs. CWS)...Is 1 of 2 Red Sox players with a leadoff HR on Patriots' Day, joining Ellis Burks in 1988 vs. TEX.
- Hit a team-high 9 HR over 25 games from 6/20-7/21, after hitting 0 HR in his previous 23 games...Are his most HR in any 25-game span during his career.
- Reached base safely in a career-best 17 consecutive games from 6/26-7/17 (.408 OBP, 16-for-60, 12 BB).
- 🥾 Hit 3 leadoff HR in a span of 5 days: 6/27 vs. NYY (Gerrit Cole), 6/28 vs. KC (Danny Duffy), and 7/1 vs. KC (Kris Bubic)...Become the 1st Red Sox player ever to hit 3 leadoff HR in a span of 5 days.
- Had 10 consecutive hits go for extra bases from 7/9-23...Became the first Red Sox player in the expansion era (1961-pres.) have 10 straight hits go for extra bases, all from the leadoff spot.
- Prior to Hernández, the most recent Red Sox who had 10 consecutive hits go for extra bases were Jackie Bradley Jr. (2015), David Ortiz (2014), and J.D. Drew (2008).
- 🥾 Hit a season-high 2 HR on 7/19 at TOR.
- Reached base safely in 49 of his 52 games from 6/26-8/26 (.407 OBP).
- Missed 11 games on the COVID-19 Related IL (8/27-9/7).
- 4 Hit .283 with an .896 OPS in his final 13 games of the season (9/18-10/3).
- 🦶 Hit a go-ahead 2-run HR in the 9th inning on 10/2 at WSH, giving the Sox a 3-1 lead.

MOST HITS BY RED SOX IN A SINGLE POSTSEASON Player (Year) Hits Marty Barrett (1986) 24 T2. David Ortiz (2004) 22 T2. Jacoby Ellsbury (2013) 22

Manny Ramirez (2004)

4.

5.

HIGH FIVE

Kiké Hernández (2021) 20

In 2021, Kiké became the first Red Sox player ever to hit 5 HR over any 5-game span in the Postseason:

Game	Stats
ALDS-G2	5-for-6, 1 HR, 3 2B, 3 RBI, 3 R
ALDS-G3	3-for-6, 1 HR, 2 RBI, 1 R
ALDS-G4	1-for-4, 1 RBI (walk-off SF)
ALCS-G1	4-for-5, 2 HR, 1 2B, 2 RBI, 2 R
ALCS-G2	2-for-4, 1 HR, 1 HBP, 1 RBI, 2 R
Totals:	15-for-25 (.600), 5 HR, 4 2B, 9 RBI, 8 R

POSTSEASON: Started each of the Sox' 11 games (10 in CF, 1 at 2B).

- Led MLB in XBH (10) and total bases (41) and was tied for the lead in HR (5, 3 others).
- Also ranked among leaders in AVG (5th, .408), SLG (3rd, .837), OPS (2nd, 1.260), hits (3rd, 20), doubles (T-2nd, 4), and runs scored (T-8th, 9).
- Recorded 5 hits in Game 2 of the ALDS at TB and 4 hits in Game 1 of the ALCS at HOU...The only other players with multiple 4-hit games in a single Postseason are Albert Pujols (3 in 2011), Robin Yount (2 in 1982), George Brett (2 in 1985), and Eddie Rosario (2 in 2021).
- Set the Red Sox record for most XBH in a single Postseason (10) and tied the record for most HR (5).
- His 41 total bases are the 2nd-most by a Red Sox player in a single Postseason (David Ortiz-42 in 2004).
- Hit 3 HR in the ALCS vs. HOU, tied for the most by a Red Sox in an ALCS...The others to do so were Trot Nixon (2003), David Ortiz (2004), Kevin Youkilis (2007), Dustin Pedroia (2008), and Rafael Devers (2021).
- Recorded a hit in 7 consecutive plate appearances spanning Games 2 and 3 of the ALDS vs. TB (see table on next page).
- Hit a walk-off sacrifice fly in the 13th inning of Game 4 of the ALDS, clinching the Sox' series win.
- Tied the Sox record for most XBH in a single Postseason series with 5 in the ALDS (see table on next page).
- His 9 hits in the ALDS are tied for the 2nd-most by a Red Sox in a Division Series (Mike Stanley-10 in 1999, Jacoby Ellsbury-9 in 2013).
- Went 4-for-5 with 2 HR in Game 1 of the ALCS...Hit a solo HR in the 3rd and 9th innings...Also made a diving catch in CF for the final out of the 2nd inning, stranding the bases loaded.

RECORD BREAKER

Kiké put together an historic performance in the 2021 Postseason. He led MLB in XBH (10) and total bases (41) and was tied for the lead in HR (5) while posting a .408/.423/.837/1.260 batting line in 11 games.

- Set the Red Sox record for most XBH in a single Postseason and tied the record for most HR (also Todd Walker-2003, David Ortiz-2004 & '13, Rafael Devers-2021).
- With 5 XBH in the ALDS, tied the Red Sox' record for most XBH in a single Postseason series (also Carl Yastrzemski-1967 WS. John Valentin-1999 ALDS, Kevin Youkilis-2007 ALCS & 2008 ALDS).
- Set the Sox record for most XBH in a single Postseason game (4), going 5-for-6 with 3 doubles and 1 HR in Game 2 of the ALDS at TB.
- Set the Sox' Postseason record for consecutive plate appearances with a hit (7), spanning Games 2 and 3 of the ALDS vs. TB (HR, 2B, 2B, 1B. 1B. 1B. HR)...That streak tied the MLB Postseason record for consecutive plate appearances with a hit (7), matching Billy Hatcher (1990) and Derek Jeter (2005-06) (source: Elias).
- Became the first player in MLB history to record 12 hits in a 4-game span in a single Postseason...Went 12-for-21 between Games 2-4 of the ALDS and Game 1 of the ALCS.
- Became the first Red Sox player to hit 5 HR in a 5-game span in the Postseason (ALDS) Game 2 through ALCS Game 2).

Personal

- Full name is Enrique J. (Kiké) Hernández...Nickname is pronounced "KEE-kay".
- 🦶 Married his wife, Mariana, in 2018...They had their first child, Penélope Isabel, on 1/15/21.
- Attended American Military Academy in Puerto Rico.
- His godfather is Jorge Posada's father.
- His father, Enrique Sr., was a part-time scout for the Pittsburgh Pirates and used to coach with Caguas in Puerto Rico.
- Was a bat boy with Caguas, which is how he met Alex Cora, a player for the club at the time...At 10 years old, Kiké would take ground balls and play catch with the players when he could.
- Appeared as himself in an episode of the popular soap opera The Bold and The Beautiful on 9/12/16.

In The Community

Participated in a Zoom session with Red Sox Kids Camp in 2021, speaking and answering guestions from the children.

PLAYERS TO HIT .400+ IN A SINGLE POSTSEASON (MIN. 50 PA)

Rk.	Player (Team)	Year	AVG
1.	Carlos Beltrán (HOU)	2004	.435
2.	Jose Offerman (BOS)	1999	.429
3.	Paul Molitor (TOR)	1993	.426
4.	Albert Pujols (STL)	2004	.414
5.	Hideki Matsui (NYY)	2004	.412
6.	Kiké Hernández (BOS)	2021	.408
T7.	David Ortiz (BOS)	2004	.400
T7.	Marty Barrett (BOS)	1986	.400

PLAYERS TO SLUG .800+ IN A SINGLE POSTSEASON (MIN. 50 PA)

Rk.	Player (Team)	Year	SLG
1.	Carlos Beltrán (HOU)	2004	1.022
2.	Barry Bonds (SF)	2002	.978
3.	Kiké Hernández (BOS)	2021	.837
4.	Randy Arozarena (TB)	2020	.831
5.	Ken Griffey Jr. (SEA)	1995	.818
6.	Paul Molitor (TOR)	1993	.809
7.	Alex Rodriguez (NYY)	2009	.808

PLAYERS WITH A 1.250+ OPS IN A **SINGLE POSTSEASON (MIN. 50 PA)**

Rk.	Player (Team)	Year	OPS	
1.	Barry Bonds (SF)	2002	1.559	
2.	Carlos Beltran (HOU)	2004	1.557	
3.	Paul Molitor (TOR)	1993	1.318	
4.	Alex Rodriguez (NYY)	2009	1.308	
5.	Albert Pujols (STL)	2004	1.286	
6.	David Ortiz (BOS)	2004	1.278	
7.	Randy Arozarena (TB)	2020	1.273	
8.	Ken Griffey Jr. (SEA)	1995	1.261	
9.	Kiké Hernández (BOS)	2021	1.260	
10.	David Freese (STL)	2011	1.259	

540 players have recorded 50+ PA in a single Postseason

ALL-TIME RED SOX POSTSEASON LEADERS

-	00.02,.00 22,.2	
Rk.	Player	SLG
1.	Kiké Hernández	.837
2.	John Valentin	.639
3.	Nomar Garciaparra	.625
4.	Carl Yastrzemski	.600
5.	J.D. Martinez	.585
Rk.	Player	OPS
1.	Kiké Hernández	1.260
2.	José Offerman	1.091
3.	Carl Yastrzemski	1.047
4	John Valentin	1 046

Nomar Garciaparra *Among 49 players with at least 50 PA

1.016

THAT'S BANANAS

On 5/22/15, after the Dodgers had been shut out in 3 consecutive games, they were tied with the Padres in the 5th inning, 0-0. Kiké looked for a way to rally the team. "I look around and I see bananas in the dugout. So I grab a banana and I start, like, pointing the banana." The Dodgers broke a 35-inning scoreless streak that inning and went on to win the game, 2-1. After the game, Kiké posted to Instagram a photo of him holding a banana in the dugout, with the caption, "Plain and simple; RALLY BANANA!!!"

Later in the year, on 8/31, Kiké was on the disabled list while the Dodgers were playing the Giants. With the game in extra innings, Kiké put on a banana-style hooded sweatshirt and returned to the dugout, watching the game with a serious look on his face as though nothing were out of the ordinary. The Dodgers walked off the Giants in 14 innings. "I just remember [Don Mattingly's] face. He was so disappointed, but at the same time it was like, 'I'm so disappointed, but I'm not surprised.

Kiké Hernández's Career Record

KIKE	nemanuez	. 3 C	arec	i ne	CUIU															
YEAR	CLUB	AVG	G	AB	R	Н	2B	3B	HR	RBI	SH	SF	HB	BB	SO	SB	cs	OBP	SLG	OPS
2009	GCL Astros	.295	53	207	35	61	12	3	1	27	2	2	4	10	28	8	2	.336	.396	.732
2010	Tri-City	.280	60	246	31	69	18	1	3	33	1	2	2	14	35	3	0	.322	.398	.720
2011	Lexington	.247	62	215	30	53	11	0	2	17	3	0	0	31	33	0	2	.341	.326	.667
2012	Corpus Christi	.247	23	81	7	20	2	0	1	3	1	0	2	4	9	2	2	.299	.309	.607
	Lancaster	.275	100	378	52	104	25	7	5	49	5	3	3	22	43	4	2	.318	.418	.736
2013	Corpus Christi	.236	116	437	53	103	18	2	13	46	5	2	5	34	70	5	3	.297	.375	.672
2014	Corpus Christi	.325	10	40	9	13	3	0	1	5	0	0	0	3	3	0	0	.372	.475	.847
	Oklahoma City	.337	67	264	41	89	17	2	8	31	2	3	2	18	25	6	5	.380	.508	.887
	HOUSTON	.284	24	81	10	23	4	2	1	8	0	0	0	8	11	0	0	.348	.420	.768
	MIAMI	.175	18	40	3	7	2	1	2	6	0	0	1	4	10	0	0	.267	.425	.692
	New Orleans	.250	21	72	8	18	5	0	2	6	0	1	1	10	13	0	1	.345	.403	.748
2015	LOS ANGELES-NL	.307	76	202	24	62	12	2	7	22	1	2	2	11	46	0	2	.346	.490	.836
	Oklahoma City	.169	16	59	6	10	2	0	1	9	0	1	0	4	14	1	0	.219	.254	.473
2016	LOS ANGELES-NL	.190	109	216	25	41	8	0	7	18	0	0	0	28	64	2	0	.283	.324	.607
	Tulsa	.000	2	8	0	0	0	0	0	0	0	0	0	1	3	0	0	.111	.000	.111
	Rancho Cucamonga	.375	2	8	2	3	1	0	0	0	0	0	0	2	3	1	0	.500	.500	1.000
	AZL Dodgers	.000	2	8	0	0	0	0	0	0	0	0	0	0	0	0	0	.000	.000	.000
2017	LOS ANGELES-NL		140	297	46	64	24	2	11	37	1	3	0	41	80	3	0	.308	.421	.729
2018	LOS ANGELES-NL		145	402	67	103	17	3	21	52	4	5	1	50	78	3	0	.336	.470	.806
2019	LOS ANGELES-NL	.237	130	414	57	98	19	1	17	64	0	4	6	36	97	4	0	.304	.411	.715
	AZL Dodgers2	.333	1	3	1	1	0	0	1	3	0	0	0	0	0	0	0	.333	1.333	1.667
	AZL Dodgers1	.500	2	6	1	3	1	0	0	0	0	0	0	2	1	0	0	.625	.667	1.292
2020	LOS ANGELES-NL	.230	48	139	20	32	8	1	5	20	0	1	2	6	31	0	1	.270	.410	.680
2021	BOSTON	.250	134	508	84	127	35	3	20	60	0	7	9	61	110	1	0	.337	.449	.786
	Worcester	.333	2	6	3	2	0	0	2	5	0	0	1	0	2	0	0	.429	1.333	1.762
Major	League Totals	.242	824	2299	336	557	129	15	91	287	6	22	21	245	527	13	3	.318	.430	.748
	League Totals	.269	539	2038	279	549	115	15	40	234	19	14	20	155	282	30	17	.325	.399	.724
Red So	x Totals	.250	134	508	84	127	35	3	20	60	0	7	9	61	110	1	0	.337	.449	.786

2009: Signed by the Houston Astros as a 6th-round selection in the June Draft; 2014: Acquired by the Miami Marlins with OF Austin Wates and RHP Jared Cosart in exchange for OF Jake Marisnick, RHP Francis Martes, INF Colin Moran, and a 2015 competitive balance round A draft pick, 7/31; Acquired by the Los Angeles Dodgers with C Austin Barnes, RHP Chris Hatcher, and LHP Andrew Heaney in exchange for INF/OF Dee Gordon, RHP Dan Haren, INF Miguel Rojas, and cash considerations, 12/11; 2015: On disabled list with a left hamstring strain, 8/31-9/27; 2016: On disabled list with left ribcage inflammation, 6/28-7/30; 2019: On injured list with a left hand sprain, 7/26-8/19; 2021: Signed by the Boston Red Sox as a free agent, 2/2; On injured list with a right hamstring strain, 5/7-18; On the COVID-19 Related Injured List, 8/27-9/7

Postseason Record

		AVG	G	AB	R	Н	2B	3B	HR	RBI	SH	SF	НВ	ВВ	SO	SB	CS	OBP	SLG	OPS
		.269	69	171	26	46	7	1	13	27	0	1	3	19	40	3	2	.351	.550	.901
Wild	Card Reco	rd																		
YEAR	CLUB	AVG	G	AB	R	Н	2B	3B	HR	RBI	SH	SF	НВ	BB	SO	SB	CS	OBP	SLG	OPS
2020	LAD vs. MIL	-	2	0	0	0	0	0	0	0	0	0	0	0	0	0	0	-	-	-
2021	BOS vs. NYY	.333	1	3	1	1	0	0	0	0	0	0	0	1	0	0	0	.500	.333	.833
Wild C	ard Totals	333	3	3	1	1	0	0	0	0	0	0	0	1	0	0	0	.500	.333	.833
Divi	sion Series	Reco	ord																	
YEAR	CLUB	AVG	G	AB	R	Н	2B	3B	HR	RBI	SH	SF	HB	BB	SO	SB	CS	OBP	SLG	OPS
2015	LAD vs. NYM	.308	4	13	3	4	0	0	0	0	0	0	0	2	4	1	0	.400	.308	.708
2017	LAD vs. ARI	.333	3	3	1	1	1	0	0	0	0	0	0	1	0	0	0	.500	.667	1.167
2018	LAD vs. ATL	.167	4	12	2	2	0	0	1	1	0	0	0	3	2	2	0	.333	.417	.750
2019	LAD vs. WSH	.429	3	7	2	3	1	0	1	3	0	0	0	1	2	0	0	.500	1.000	1.500
2020	LAD vs. SD	.000	3	5	0	0	0	0	0	0	0	0	1	0	3	0	0	.167	.000	.167
2021	BOS vs. TB	.450	4	20	4	5	3	0	2	6	0	1	0	0	2	0	0	.429	.900	1.329
Divisio	on Series Totals	.317	21	60	12	19	5	0	4	10	0	1	0	7	13	3	0	.391	.600	.991
Leag	jue Champi	onsh	nip S	erie	s Re	cord	ł													
YEAR	CLUB	AVG	G	AB	R	Н	2B	3B	HR	RBI	SH	SF	HB	BB	SO	SB	CS	OBP	SLG	OPS
2016	LAD vs. CHC	.000	6	8	0	0	0	0	0	0	0	0	0	3	2	0	0	.273	.000	.273
2017	LAD vs. CHC	.444	4	9	3	4	0	0	3	7	0	0	0	2	1	0	1	.545	1.444	1.990
2018	LAD vs. MIL	.071	6	14	0	1	0	0	0	0	0	0	0	2	8	0	1	.188	.071	.259
2020	LAD vs. ATL	.308	6	13	2	4	0	0	2	2	0	0	0	1	2	0	0	.357	.769	1.126
2021	BOS vs. HOU	.385	6	26	4	10	1	1	3	3	0	0	1	0	4	0	0	.407	.846	1.253
LCS To	otals	.271	28	70	9	19	1	1	8	12	0	0	1	8	17	0	2	.354	.657	1.011
Wor	ld Series Re	ecord	l																	
YEAR	CLUB	AVG	G	AB	R	Н	2B	3B	HR	RBI	SH	SF	НВ	BB	SO	SB	CS	OBP	SLG	OPS
2017	LAD vs. HOU	.231	6	13	2	3	0	0	0	1	0	0	1	2	3	0	0	.375	.231	.606

4

3 0 0 .273

10

1

0 .133

0 .262

.333 .467

.300 .573

.551

World Series Totals .184 17 Career Fielding Record

.133

.200 6 10

LAD vs. BOS

LAD vs. TB

2018

2020

POS	PCT.	G	GS	PO	Α	Е	TC	DP
P	-	1	0	0	0	0	0	0
1B	1.000	15	11	75	3	0	78	3
2B	.979	247	177	303	449	16	768	105
3B	.870	33	14	11	29	6	46	1
SS	.976	90	60	81	159	6	246	27
ΩF	986	/137	304	625	2/	a	658	12

15

Career Single-Game Highs

HITS: 4, 3x, last 4/17/21 vs. CWS; DOUBLES: 2, 6x, last 8/11/21 vs. TB; HOME RUNS: 2, 6x, last 7/19/21 at TOR; RBI: 5, 7/23/20 vs. SF; RUNS SCORED: 4, 8/14/19 vs. BAL; WALKS: 3, 2x, last 8/23/21 vs. TEX; STRIKEOUTS: 4, 4/16/18 at SD; STOLEN BASES: 2, 6/20/19 vs. SF; HITTING STREAK: 10, 9/28/18-4/3/19; EJECTIONS: None

0

2 1 0 0 2 0 0 0

1

0 0 0 0

Home Run Notes

MULTI-HOME RUN GAMES (6); 2-HOME RUN GAMES (6): 4/15/16 vs. SF; 7/19/17 at CWS; 6/24/18 at NYM; 3/28/19 vs. ARI; 7/18/19 at PHI; 7/19/21 at TOR; LEADOFF (12): 4/15/16 vs. SF off Madison Bumgarner; 6/1/16 at CHC off Jon Lester; 4/22/17 at ARI off Robbie Ray; 6/24/18 at NYM off Jerry Blevins; 4/3/19 vs. SF off Derek Holland; 6/25/19 at ARI off Robbie Ray; 4/19/21 vs. CWS off Lucas Giolito; 6/27/21 vs. NYY off Gerrit Cole; 6/28/21 vs. KC off Danny Duffy; 7/1/21 vs. KC off Kris Bubic; 7/9/21 vs. PHI off Vince Velasquez; 9/30/21 at BAL off Alexander Wells; GRAND SLAMS (2): 9/26/14 at WSH-G2 off Craig Stammen; 6/18/19 vs. SF off Trevor Gott; PINCH-HIT (6): 6/19/16 vs. MIL off Will Smith (8th inning); 6/14/17 at CLE off Andrew Miller (8th inning); 4/21/18 vs. WSH off Stephen Strasburg (7th inning); 8/31/18 vs. ARI off Zack Greinke (7th inning); 5/27/19 vs. NYM off Daniel Zamora (6th inning); 6/27/19 at COL off Wade Davis (9th inning); EXTRA-INNING (1): 8/25/21 vs. MIN (10th inning); GAME-ENDING (0): INSIDE-THE-PARK (0)

Major League Firsts

GAME: 7/1/14 vs. SEA (entered at 2B in 7th inning); HIT: 7/1/14 vs. SEA off Dominic Leone (double, 7th inning); HOME RUN: 7/2/14 vs. SEA off Chris Young (solo, 5th inning); GAME-ENDING RBI: 8/22/19 vs. TOR off Derek Law (single, 9th inning)



Bats: Right • Throws: Right • Height: 6-1 • Weight: 247

Opening Day Age: 24 • MLB Service: None

Born: 11/11/1997 in Arjona, Colombia

Resides: Malagana, Colombia

Acquired: From the Tampa Bay Rays

in a 4-player trade on 2/17/2021

Contract Status: Signed through 2022

The Rundown

- Enters his 2nd season in the Red Sox organization.
- Originally signed by the Rays in August 2014 and spent his first 6 seasons in the TB system (2015-20).
- Begins 2022 ranked by Baseball America as the Sox' No. 27 prospect, as well as the club's No. 2 catching prospect...Entered 2019 ranked by Baseball America as the No. 56 prospect in baseball.
- In 319 career games at catcher, has thrown out 42.2% of runners attempting to steal (137 of 325).
- Earned Milb.com Organization All-Star honors in 2017 (TB), '18 (TB), and '21 (BOS).

Additional Career Highlights

- Named a post-season All-Star in 2016 (Dominican Summer League), 2018 (Midwest League), and 2019 (Florida State League)...Also earned Midwest League mid-season All-Star honors in 2018.
- Land Tabbed a Baseball America All-Star in 2017 (Rookie) and 2018 (Low Class A).
- Named his team's MVP by the Rays Baseball Operations department in 2017 (Rookie-level Princeton) and 2018 (Single-A Bowling Green).
- Played for the AL in the 2019 All-Star Futures Game at Progressive Field.
- Played in the Arizona Fall League in 2018 (Peoria) and 2019 (Salt River)...Named a 2019 AFL Rising Star.
- Named Player of the Week in the Appalachian League (8/21-27/17) and Florida State League (6/10-16/19).
- In 2018, ranked 2nd in the Midwest League in HR (21) and 3rd in RBI (79) and SLG (.494)...His 21 HR ranked 2nd in the minors among catchers behind SD's Austin Allen (22).
- In June 2018, named Midwest League Player of the Month and Rays Minor League Hitter of the Month.
- Hit .340 with an .892 OPS in 2016, then in 2017 led Rays minor leaguers in AVG (.332) and threw out 57.1% of runners attempting to steal (20 of 35).
- Split the 2020 season between the Rays' taxi squad and the club's Alternate Training Site... Was also part of the Rays' 40-man player pool for the Postseason.

RONALDO'S TEAM PROSPECT RANKINGS. BASEBALL AMERICA

Season	Ranking, Organization
2018	No. 12, Tampa Bay
2019	No. 4, Tampa Bay
2020	No. 8, Tampa Bay
2021	No. 13, Boston
2022	No. 27, Boston

LENDING A HAND

Ronaldo returned home to Colombia at the onset of the COVID-19 pandemic in 2020 and went to work trying to improve the lives of people struggling with poverty in his home-town of Sincerin. He and his wife, Xilena, purchased and bagged essential goods such as rice, pasta, sugar, oil, salt, and eggs and delivered them door-to-door.

2021 Highlights

- Spent the majority of his Red Sox organization debut with Double-A Portland (92 G), also playing in 7 games for Triple-A Worcester...Was his first experience at both levels.
- Combined to hit .284 (103-for-363) with an .827 OPS. 29 doubles, 1 triple, 16 HR, and 58 RBI in 99 games.
- Ranked among Sox minor leaguers in SLG (3rd, .506), OPS (9th, .825), hits (T-9th, 103), doubles (T-5th, 29), HR (T-8th, 16), XBH (T-4th, 46), and total bases (T-7th, 182).
- Made 65 starts at catcher and 32 at DH...Threw out 17 of 65 (26.2%) attempted base stealers...Also made 1 start at 1B for Portland, his first career appearance at the position.

Ronaldo Hernández, Continued

2021 Timeline

- Began the season with Double-A Portland...In his first 37 games (through 7/2), hit .210 with a .632 OPS (29for-138, 12 XBH, 10 RBI).
- In his remaining 55 games with Portland (beginning) 7/3), batted .328 (65-for-198) with a .959 OPS, 20 doubles, 10 HR, and 43 RBI.
- Recorded a season-high 5 RBI on 7/10 vs. Hartford.
- Hit safely in 13 consecutive games from 8/17-9/3 (.469 AVG, 23-for-49).
- Hit a season-high 2 HR on 9/15 at Hartford, his 4th career multi-HR game.
- Assigned to Worcester on 9/20...Made 5 starts at catcher and 2 at DH for the WooSox...Hit .333 (9-for-27) with 3 doubles, 5 RBI, and an .844 OPS.
- Made his Triple-A debut on 9/22 vs. Rochester, starting at DH and going 2-for-3.
- Following the season, played 6 games for Toros Del Este in the Dominican Winter League (6 starts at C).

Personal

- Full name is Ronaldo José Hernández Martínez.
- He and his wife, Xilena, were married in late 2019
- Enjoys playing soccer in his free time.

In The Community

At the onset of the COVID-19 pandemic in 2020, Ronaldo and Xilena worked to help people in his hometown of Sincerin (see table on previous page).

Ronaldo Hernández's Career Record

YEAR	CLUB	AVG	G	AB	R	Н	2B	3B	HR	RBI	SH	SF	HB	BB	SO	SB	CS	OBP	SLG	OPS
2015	DSL Rays	.227	13	44	3	10	0	1	0	4	0	0	3	3	6	0	0	.320	.273	.593
2016	DSL Rays	.340	54	206	34	70	12	0	6	35	0	0	3	20	12	3	5	.406	.485	.892
2017	Princeton	.332	54	223	42	74	22	1	5	40	0	3	4	16	39	2	2	.382	.507	.889
2018	Bowling Green	.284	109	405	68	115	20	1	21	79	0	7	6	31	69	10	4	.339	.494	.832
2019	Charlotte	.265	103	393	43	104	19	3	9	60	0	9	6	17	65	7	0	.299	.397	.696
2020								D	id No	t Play										
2021	Portland	.280	92	336	44	94	26	1	16	53	0	1	9	11	70	0	2	.319	.506	.825
	Worcester	.333	7	27	1	9	3	0	0	5	0	0	2	1	7	0	0	.400	.444	.844
Minor	League Totals	.291	432	1634	235	476	102	7	57	276	0	20	33	99	268	22	13	.340	.467	.807

2014: Signed by the Tampa Bay Rays as an international free agent, 8/9 (signed by Ángel Contreras); 2021: Acquired by the Boston Red Sox with INF Nick Sogard and cash considerations in exchange for LHP Jeffrey Springs and RHP Chris Mazza, 2/17

4 RICH HILL

Bats: Left • Throws: Left • Height: 6-5 • Weight: 225

Opening Day Age: 42 • MLB Service: 12 years, 127 days

Born: 3/11/1980 in Boston, MA

Resides: Boston, MA

Acquired: Signed as a free agent on 12/1/2021

Contract Status: Signed through 2022

The Rundown

- Enters his 21st pro season...Originally signed by the Cubs as a 4th-round selection in the 2002 June Draft.
- Has made 324 ML appearances (195 starts) with 11 franchises: CHC (2005-08), BAL (2009), BOS (2010-12, '15), CLE (2013), LAA (2014), NYY (2014), OAK (2016), LAD (2016-19), MIN (2020), TB (2021), and NYM (2021).
- Joins Zack Greinke as the only pitchers to appear in at least 1 ML game in each of the last 17 seasons (2005-21)...Would become the 121st pitcher to appear in at least 1 ML game in as many as 18 seasons (42nd LHP).
- Since signing with the Red Sox in 2015, is 50-30 with a 3.15 ERA (232 ER/663.2 IP) in 127 games (125 starts)...Prior to that (2005-14), was 24-22 with a 4.72 ERA (247 ER/471.0 IP) in 197 games (70 starts).
- From 2015-21, ranked among ML leaders (min. 500.0 IP) in opponent AVG (6th, .212), opponent OPS (9th, .644), ERA (8th, 3.15), and WHIP (12th, 1.10).
- Enters 2022 with the lowest ERA in Red Sox history (min. 50.0 IP), having gone 4-1 with a 1.34 ERA (9 ER/60.2 IP) in 44 games (4 starts) for BOS across 4 seasons (2010-12, '15)...Also owns the 2nd-lowest ERA by a Red Sox pitcher at Fenway Park (0.68, min. 25.0 IP) (source: Elias).

LOWEST ERA BY RED SOX (MIN. 50.0 IP)

Rk.	Pitcher	ERA
1.	Rich Hill	1.34
2.	Fritz Coumbe	1.44
3.	Garrett Whitlock	1.96
4.	Smoky Joe Wood	1.99
5.	Cy Young	2.00

LOWEST ERA BY RED SOX AT FENWAY PARK (MIN. 25.0 IP)

Rk.	Pitcher	ERA
1.	Larry Pape	0.48
2.	Rich Hill	0.68
3.	Smoky Joe Wood	1.06
	Source: Elias Sports Bureau	

TONY CAWARD

Rich was named the 2019 Tony Conigliaro Award winner by the Boston Chapter of the BBWAA. The award, named after the former Red Sox outfielder, is presented annually by the Red Sox to a major leaguer who has overcome adversity through the attributes of spirit, determination, and courage.

WELCOME HOME

Rich was born in Boston and grew up in nearby Milton, with Milton High School located roughly 7 miles south of Fenway Park. He pitched in 44 games (4 starts) for the Red Sox from 2010-12 and in 2015.

LOWEST ERA BY PITCHERS WITH 50+ WINS, 2015-21

Rk.	Pitcher	W-L	ERA
1.	Jacob deGrom	68-47	2.47
2.	Clayton Kershaw	87-35	2.50
3.	Max Scherzer	99-47	2.75
4.	Justin Verlander	74-40	2.94
5.	Corey Kluber	72-42	3.13
6.	Gerrit Cole	96-51	3.14
7.	Rich Hill	50-30	3.15
8.	Zack Greinke	96-42	3.21
9.	Chris Sale	70-45	3.21
10.	Stephen Strasburg	70-31	3.36

Rich Hill enters the 2022 season at 42 years old, the 2nd-oldest active player in MLB behind Albert Pujols. With at least 1 appearance for the Red Sox, Hill would become the 15th player in franchise history to play for the club at 42 years of age or older.

PLAYERS TO APPEAR FOR THE RED SOX AT 42 YEARS OF AGE OR OLDER

Player	Games	Seasons
Deacon McGuire	7	1907-08
Jack Quinn *	1	1925
Bing Miller	1	1936
Mike Ryba *	34	1945-46
Earl Caldwell *	8	1948
Ted Williams	26	1960
Dave Philley	27	1962
Carl Yastrzemski	287	1981-83
Dennis Eckersley *	50	1998
Rickey Henderson	72	2002
David Wells *	32	2005-06
Mike Timlin *	47	2008
Tim Wakefield *	94	2008-11
John Smoltz *	8	2009

*Appeared as a pitcher

NEARLY PERFECT

Rich took a perfect game into the 9th inning on 8/23/17 at PIT before a fielding error, then took a no-hitter into the 10th inning before allowing a walk-off HR to Josh Harrison, his 1st batter faced in the frame.

- Was the 1st time in ML history a walk-off HR broke up a no-hitter (source: Elias).
- Became the 1st pitcher to lose a no-hit bid in the 10th inning or later since Pedro Martinez on 6/3/95, when he took a perfect game into the 10th for Montreal and was replaced after allowing a leadoff double.
- Tossed 7.0 perfect innings with just 89 pitches before being replaced on 9/10/16 at MIA...Was the 1st time in the modern era a pitcher was replaced with a perfect game bid of at least 7.0 innings still in tact.

Additional Career Highlights

- Named AL Pitcher of the Month for May 2016 and NL Pitcher of the Month for July 2017.
- Struck out 150+ batters in 2007 (183), 2017 (166), 2018 (150), and 2021 (150).
- Recorded a career-high-tying 12 wins in both 2016 (OAK & LAD) and 2017 (LAD)...Led LAD with 11 wins in 2018 despite 2 stints on the disabled list with left middle finger inflammation.
- Lack Has a 3.06 ERA (18 ER/53.0 IP) in 13 Postseason games (12 starts) for CHC (2007) and LAD (2016-19)... Owns a 1.80 ERA (3 ER/15.0 IP) in 3 World Series starts, all coming with the Dodgers in 2017-18.
- Started Game 4 of the 2018 World Series vs. the Red Sox at Dodger Stadium...Allowed 1 run over 6.1 IP in the Sox' 9-6 win (1 H, 3 BB, 7 SO).
- Made his ML debut for CHC on 6/15/05 vs. FLA in relief.
- ♣ Made his 1st ML start on 7/25/05 vs. SF, allowing 2 runs over 5.0 IP (did not factor into the decision).
- Led NL LHP in 2007, his 1st full ML season, with 183 SO...That total ranked 5th overall in the league.
- Underwent Tommy John surgery in 2011, performed by Dr. James Andrews in Pensacola, FL.
- Posted a 1.83 ERA (4 ER/19.2 IP) over 25 relief outings for the Sox in 2012, limiting opponents to a .236 AVG.
- Appeared exclusively in relief for CLE in 2013...Made a career-high 63 appearances after making the Opening Day roster as a non-roster invitee.
- In 2015, made 2 starts for the Long Island Ducks of the independent Atlantic League.
- Split the 2016 season between OAK and LAD...Ranked 2nd in the majors (min. 100.0 IP) with a 2.12 ERA, trailing only Clayton Kershaw (1.69).
- Won a career-high 9 consecutive decisions spanning 11 starts from 5/7-9/10/16.
- Was acquired by LAD on 8/1/16...At the time of the trade, led the AL (min. 75.0 IP) in ERA (2.25) and HR/9.0 IP (0.24) and ranked 2nd in opponent AVG (.201).
- Pitched for Aragua in the Venezuela Winter League in 2008, making 9 appearances (6 starts).

CONNECT FOUR

Rich has allowed 4 ER or fewer in each of his last 71 ML starts, posting a 3.27 ERA (133 ER/365.2 IP) as a starter during that time (beginning 5/13/18). He threw 5.0+ innings in 55 of those outings and 6.0+ innings in 28 of them, and twice he threw 1.0 inning or less. Rich last allowed more than 4 ER in a start on 5/8/18 vs. ARI (4.0 IP, 5 ER).

MUSICAL CHAIRS

Rich has made ML appearances for 11 different franchises (see "The Rundown" section), as well as one independent league team, the Long Island Ducks. He is 1 of just 32 major league players to appear for at least 11 different franchises. Edwin Jackson has appeared for the most (14).

SECOND ACT

After pitching for the Long Island Ducks of the independent Atlantic League in 2015, Rich signed with the Red Sox as a minor league free agent on 8/14 had his contract purchased by BOS in September.

- Made 4 starts for the Sox that September, going 2-1 with a 1.55 ERA (5 ER/29.0 IP), 36 SO, and 5 BB.
 Recorded 10 SO in each of his first 3 starts with the Sox...According to Elias, is the only pitcher since 1900 to make his season debut in September or later and record 10 or more SO in each of his first 3 starts.
- Made his 1st career start for the Sox on 9/14 vs. TB...Struck out 10 and allowed 1 hit over 7.0 scoreless IP...Joined Hideo Nomo (4/4/01, no-hitter) as the only pitchers in the last 100 years with at least 10 SO and 1 hit or fewer allowed in their first career start with the Red Sox.

Minor League Career Highlights

- Ranked by *Baseball America* as one of the Cubs' top prospects in 2004 (No. 27), '05 (No. 24), and '06 (No. 5).
- In 2006 with lowa, was named a Pacific Coast League Mid- and post-season All-Star, the Top Star of the Triple-A All-Star Game, and a Baseball America Triple-A All-Star.
- Earned MiLB Pitcher of the Week honors 4 times, doing so once with Double-A West Tennessee (2005) and 3 times with Triple-A lowa (2005-06).
- Led Cubs minor leaguers and ranked 2nd in the Pacific Coast League in 2006 with 135 SO.

LHP WITH 150.0+ INNINGS AND A SUB-4.00 ERA IN 2021 **ERA Pitcher** Robbie Ray 193.1 2.84 1. 2. Julio Urias 185.2 2.96 3. Max Fried 165.2 3.04 4. Wade Miley 163.0 3.37 5. Steven Matz 150.2 3.82 6. Jordan Montgomery 157.1 3.83 7. Rich Hill 158.2 3.86 8. Sean Manaea 179.1 3.91

HILL VS. POSTSI IN 20	
Game	Stats
4/9 vs. NYY	W, 6.0 IP, 4 R
5/2 vs. HOU	3.0 IP, 0 R
5/13 vs. NYY	W, 6.2 IP, 0 R
5/31 at NYY	W, 5.0 IP, 0 R
6/23 vs. BOS	W, 5.0 IP, 1 R
7/18 at ATL	4.0 IP, 3 R
8/16 at SF	3.2 IP, 2 R
8/21 at LAD	L, 5.0 IP, 3 R
9/13 vs. STL	L, 5.0 IP, 3 R
Totals: 4-2, 3.32 ER	A (16 ER/43.1 IP)

2021 Highlights

- Went 7-8 with a 3.86 ERA (68 ER/158.2 IP) in 32 appearances (31 starts) between TB and NYM.
- His 31 starts and 158.2 IP were each the 2nd-most of his career, while his 32 appearances tied for his 2nd-most.
- Was 1 of 55 pitchers to throw 150.0+ innings, and 1 of 35 with 150.0+ IP and a sub-4.00 ERA.
- Tossed 5.0+ innings in 22 of his starts and 6.0+ innings in 9.
- Became the 22nd pitcher in MLB history to make at least 30 starts in a season at age 41 or older (see table above).
- Began the season with TB after signing with the club as a free agent in February...Posted a 3.87 ERA (41 ER/95.1 IP) in 19 starts for the Rays.
- Posted scoreless streaks of 20.2 IP (4/26-5/20) and 16.0 IP (5/25-6/12) with TB.
- Both of his double-digit strikeout efforts in 2021 came with TB...Recorded 10 SO on 4/26 vs. OAK (6.0 IP) and a career-high 13 SO on 5/25 vs. KC (8.0 IP).
- Named AL Pitcher of the Month for May after going 3-1 with a 0.78 ERA (3 ER/34.2 IP) in 6 starts.
- Became the 4th pitcher since 1947 to lead his league in ERA in a month at age 41 or older (min. 25.0 IP; source: STATS)...Hill joined Roger Clemens (May 2005 with HOU), Nolan Ryan (June 1991 and September 1992 with TEX), Hoyt Wilhelm (August 1965 with CWS), and Satchel Paige (August 1948 with CLE).
- Acquired by the Mets on 7/23 in exchange for RHP Tommy Hunter and minor league C Matt Dyer.
- Posted a 3.84 ERA (27 ER/63.1 IP) over 13 games (12 starts) for NYM...Allowed 3 runs or fewer in 12 outings with the club, including each of his last 11.

PITCHERS TO MAKE 30+ **STARTS IN A SEASON AT 41** YEARS OF AGE AND OLDER

Pitcher	Seasons
Cy Young	1908-09
Pete Alexander	1928
Warren Spahn	1962-63, '65
Gaylord Perry	1980, '82-83
Phil Niekro	1980, '82-86
Jerry Koosman	1984
Steve Carlton	1986
Don Sutton	1986-87
Tommy John	1987-88
Nolan Ryan	1988-90
Charlie Hough	1989-90, '93
Jamie Moyer	2004-08
Roger Clemens	2004-05
David Wells	2005
Randy Johnson	2005-06, '08
Kenny Rogers	2006, '08
Tom Glavine	2007
Greg Maddux	2007-08
Tim Wakefield	2008
Bartolo Colon	2015-16
R.A. Dickey	2017
Rich Hill	2021

Personal

- Full name is Richard Joseph Hill.
- Married his wife, Caitlin, in 2007...The couple's first son, Brice, was born in 2011...Their second son, Brooks, was born in 2013 but passed away as an infant due to a rare set of brain disorders and kidney failure.
- He and Caitlin donated \$575,000 in their late son's name for a new campaign called Field of Genes to help prevent tragedies like the one that happened to Brooks.
- Played baseball at the University of Michigan (2000-02).
- During his junior season at Michigan in 2002, tossed 8 complete games, including 2 shutouts.
- Pitched for Chatham in the Cape Cod Baseball League during the 2000-01 seasons, winning the CCBL championship in 2001 while recording a 1.91 ERA.
- Was teammates with Dave Bush, the current Red Sox Pitching Coach, with Chatham in 2000.
- Graduated from Milton (MA) High School...Is 1 of 3 former Milton HS players to play in the majors, joining Elbie Fletcher (1934-50) and Chris Mahoney (1910).
- Selected by CIN in the 36th round of the 1999 June Draft (did not sign), by ANA in the 7th round of the 2001 June Draft (did not sign), and by CHC in the 4th round of the 2002 June Draft (signed by Scott May).

Rich Hill, Continued

Rich Hill's Career Record

NICII			coru														
YEAR	CLUB	W-L	ERA		CG-SHO	SV	IP	Н	R	ER	HR	HB	BB	SO		WHIP	AVG
2002	Boise	0-2	8.36	6-5	0-0	0	14.0	15	19	13	0	3	14	12	7.71	2.07	.268
2003	Boise	1-6	4.35	14-14	0-0	0	68.1	57	40	33	5	9	32	99	13.04	1.30	.233
	Lansing	0-1	2.76	15-4	0-0	0	29.1	14	12	9	0	3	36	50	15.34	1.70	.141
2004	Daytona	7-6	4.03	28-19	0-0	0	109.1	88	64	49	9	19	72	136	11.20	1.46	.221
2005	West Tennessee	4-3	3.28	10-10	0-0	0	57.2	42	22	21	9	2	21	90	14.05	1.09	.200
	lowa	6-1	3.60	11-10	1-0	0	65.0	53	28	26	11	4	14	92	12.74	1.03	.218
	CHICAGO-NL	0-2	9.13	10-4	0-0	0	23.2	25	24	24	3	1	17	21	7.99	1.77	.260
	Peoria	1-0	1.13	1-1	0-0	0	8.0	5	2	_ 1	0	0	0	12	13.50	0.63	.179
2006	lowa	7-1	1.80	15-15	0-0	0	100.0	62	22	20	3	5	21	135	12.15	0.83	.179
	CHICAGO-NL	6-7	4.17	17-16	2-1	0	99.1	83	51	46	16	2	39	90	8.15	1.23	.227
2007	CHICAGO-NL	11-8	3.92	32-32	0-0	0	195.0	170	89	85	27	12	63	183	8.45	1.19	.235
2008	CHICAGO-NL	1-0	4.12	5-5	0-0	0	19.2	13	9	9	2	1	18	15	6.86	1.58	.191
	lowa	2-4	5.88	7-7	0-0	0	26.0	22	19	17	4	2	28	32	11.08	1.92	.234
	AZL Cubs	1-1	2.89	3-3	0-0	0	9.1	5	5	3	0	1	5	11	10.61	1.07	.161
	Daytona	1-2	8.03	3-3	0-0	0	12.1	12	12	11	0	3	11	14	10.22	1.86	.267
2009	Frederick	0-1	3.00	1-1	0-0	0	3.0	1	1	1	0	1	0	3	9.00	0.33	.100
	Norfolk	1-1	1.35	3-3	0-0	0	13.1	5	2	2	1	1	9	14	9.45	1.05	.116
2040	BALTIMORE	3-3	7.80	14-13	0-0	0	57.2	68	53	50	7	1	40	46	7.18	1.87	.296
2010	Memphis	4-3	4.30	23-4	0-0	0	46.0	35	26	22	5	8	30	47	9.20	1.41	.217
	Pawtucket	3-1	3.74	19-6	0-0	0	53.0	45	22	22	_	9	29	55	9.34	1.40	.233
2044	BOSTON	1-0	0.00	6-0	0-0	0	4.0	5	0	0	0	0	1	3	6.75	1.50	.294
2011	Pawtucket	1-0	1.13	10-0	0-0	1	16.0	8	3	2	1	1	5 3	18	10.13	0.81	.143
2012	BOSTON	0-0	0.00	9-0	0-0	0	8.0	3	0	0	0	1	0	12	13.50	0.75	.115
2012	Greenville	0-0	4.50	2-2	0-0	0	2.0	2	1	1	-	0	-	5	22.50	1.00	.250
	Salem Pawtucket	0-0	0.00	3-3 8-0	0-0 0-0	0	4.0 8.0	1	0	0	0	1	1	8	18.00 11.25	0.50	.077
		1-0 1-0			0-0	0			1	4	0	0	11	10 21	9.61	0.63	.111
	BOSTON GCL Red Sox	0-1	1.83 13.50	25-0 2-1	0-0	0	19.2 1.1	17 0	2	2	0	0	2	3	20.25	1.42 1.50	.236 .000
	Portland	0-1	0.00	1-0	0-0	0	1.0	1	0	0	0	0	0	1	9.00	1.00	.250
2013	CLEVELAND	1-2	6.28	63-0	0-0	0	38.2	38	30	27	3	2	29	51	11.87	1.73	.257
2013	Pawtucket	3-3	3.23	25-0	0-0	2	39.0	29	15	14	0	2	17	45	10.38	1.18	.206
2014	LOS ANGELES-AL	0-0	3.23	23-0	0-0	0	0.0	1	1	14	0	0	3	43	0.00	1.10	1.000
	Scranton/WB	0-0	0.00	4-0	0-0	0	4.0	2	0	0	0	0	1	10	22.50	0.75	.133
	NEW YORK-AL	0-0	1.69	14-0	0-0	0	5.1	6	1	1	0	1	3	9	15.19	1.69	.286
2015	Syracuse	2-2	2.91	25-0	0-0	0	21.2	12	9	7	1	5	21	32	13.19	1.52	.167
2013	Long Island (Ind.)	1-0	0.00	2-2	0-0	0	11.0	2	0	0	Ö	0	3	21	17.18	0.46	.056
	Pawtucket	3-2	2.78	5-5	0-0	0	32.1	27	11	10	3	2	9	29	8.07	1.11	.231
	BOSTON	2-1	1.55	4-4	1-1	0	29.0	14	5	5	2	2	5	36	11.17	0.66	.141
2016	OAKLAND	9-3	2.25	14-14	0-0	0	76.0	55	22	19	2	8	28	90	10.66	1.09	.201
20.0	Stockton	0-0	3.00	1-1	0-0	0	3.0	4	1	1	0	0	0	6	18.00	1.33	.308
	LOS ANGELES-NL	3-2	1.83	6-6	0-0	0	34.1	22	7	7	2	0	5	39	10.22	0.79	.182
2017	LOS ANGELES-NL		3.32	25-25	1-0	0	135.2	99	51	50	18	9	49	166	11.01	1.09	.203
2017	Rancho Cucamonga		6.35	2-2	0-0	0	5.2	3	4	4	0	2	4	5	7.94	1.24	.167
2018	Rancho Cucamonga		0.00	1-1	0-0	0	4.2	4	2	0	0	0	0	10	19.29	0.86	.211
	LOS ANGELES-NL		3.66	25-24	0-0	0	132.2	108	57	54	20	8	41	150	10.18	1.12	.219
2019	Rancho Cucamonga		0.00	1-1	0-0	0	4.0	2	0	0	0	0	0	8	18.00	0.50	.143
	LOS ANGELES-NL	4-1	2.45	13-13	0-0	0	58.2	48	20	16	10	4	18	72	11.05	1.13	.223
2020	MINNESOTA	2-2	3.03	8-8	0-0	0	38.2	28	13	13	3	1	17	31	7.22	1.16	.204
2021	TAMPA BAY	6-4	3.87	19-19	0-0	0	95.1	75	41	41	14	8	36	91	8.59	1.16	.220
	NEW YORK-NL	1-4	3.84	13-12	0-0	0	63.1	62	29	27	7	8	19	59	8.38	1.28	.257
Major	League Totals 7	74-52	3.80	324-195	4-2	0	1134.2	940	507	479	136	69	445	1185	9.40	1.22	.225
Minor	League Totals 4	19-43	3.45	249-121	1-0	3	761.1	559	345	292	56	83	384	992	11.73	1.24	.205
Indepe	endent Totals	1-0	0.00	2-2	0-0	0	11.0	2	0	0	0	0	3	21	17.18	0.46	.056
Red So	x Totals	4-1	1.34	44-4	1-1	0	60.2	39	9	9	2	3	20	72	10.68	0.97	.182

2002: Signed by the Chicago Cubs as a 4th-round selection in the 2002 June Draft (signed by Scott May); 2008: On disabled list with a back strain, 5/17-29; On disabled list with a left calf strain, 6/22-7/15; On disabled list with a left calf strain, 8/4-30 and 8/31 through remainder of season: 2009: Acquired by the Baltimore Orioles in exchange for cash considerations, 2/2: On disabled list with a left elbow strain, 3/29-5/15: On disabled list with left shoulder inflammation, 7/28 through remainder of season; 2010: Signed by the St. Louis Cardinals as a minor league free agent, 1/28; Signed by the Boston Red Sox as a minor league free agent, 6/30; 2011: On disabled list recovering from Tommy John surgery, 6/2-10/31; 2012: On disabled list recovering from Tommy John surgery, 3/26-4/27; On disabled list with a left elbow strain, 6/9-8/31; 2013: Signed by the Cleveland Indians as a minor league free agent, 2/15; 2014: Signed by the Boston Red Sox as a minor league free agent, 1/29; Acquired by the Los Angeles Angles in exchange for cash considerations, 7/1; Signed by the New York Yankees as a minor league free agent, 7/16; On disabled list with left shoulder inflammation, 7/26-8/1; 2015: On disabled list with a neck strain, 6/5-11; Signed by the Boston Red Sox as a minor league free agent, 8/14; Signed by the Oakland A's as a free agent, 11/20; 2016: On disabled list with a groin strain, 5/30-7/1; On disabled list with a left middle finger blister, 7/20-8/23; Acquired by the Los Angeles Dodgers with OF Josh Reddick in exchange for RHPs Jharel Cotton, Grant Holmes, and Frankie Montas, 8/1; 2017: On disabled list with a left middle finger blister, 4/6-15 and 4/17-5/15; 2018: On disabled list with left middle finger inflammation, 4/15-5/7; On disabled list with a left middle finger blister, 5/20-6/18; 2019: On injured list with a left knee sprain, 3/25-4/27; On injured list with a left forearm strain, 6/20-9/11; 2020: Signed by the Minnesota Twins as a free agent, 1/2; On injured list with left shoulder inflammation, 7/31-8/18; 2021: Signed by the Tampa Bay Rays as a free agent, 2/17; On COVID-19 Related injured list, 4/30; Acquired by the New York Mets in exchange for RHP Tommy Hunter and C Matt Dyer, 7/23; Signed by the Boston Red Sox as a free agent, 12/1

111

0 0

Post	season Rec	ord															
		W-L	ERA	G-GS	CG-SHO	SV	IP	Н	R	ER	HR	НВ	BB	50	SO/9	WHIP	AVG
		1-2	3.06	13-12	0-0	0	53.0	41	18	18	5	4	32	65	11.04	1.38	.211
Divis	sion Series	Reco	rd														
YEAR	CLUB	W-L	ERA	G-GS	CG-SHO	SV	IP	Н	R	ER	HR	НВ	BB	50	SO/9	WHIP	AVG
2007	CHC vs. ARI	0-1	9.00	1-1	0-0	0	3.0	6	3	3	1	1	2	3	9.00	2.67	.400
2016	LAD vs. WSH	0-1	6.43	2-2	0-0	0	7.0	9	5	5	1	2	4	13	16.71	1.86	.310
2017	LAD vs. ARI	0-0	4.50	1-1	0-0	0	4.0	3	2	2	1	0	3	4	9.00	1.50	.214
2018	LAD vs. ATL	0-0	4.15	1-1	0-0	0	4.1	4	2	2	0	0	5	3	6.23	2.08	.235
2019	LAD vs. WSH	0-0	3.38	1-1	0-0	0	2.2	2	1	1	0	0	4	2	6.75	2.25	.250
Divisio	on Series Totals	0-2	5.57	6-6	0-0	0	21.0	24	13	13	3	3	18	25	10.71	2.00	.289
Leag	jue Champi	ionsh	ip Se	ries R	ecord	I											
YEAR	CLUB	W-L	ERA	G-GS	CG-SHO	SV	IP	Н	R	ER	HR	HB	BB	SO	SO/9	WHIP	AVG
2016	LAD vs. CHC	1-0	0.00	1-1	0-0	0	6.0	2	0	0	0	0	2	6	9.00	0.67	.100
2017	LAD vs. CHC	0-0	1.80	1-1	0-0	0	5.0	3	1	1	1	0	1	8	14.40	0.80	.167
2018	LAD vs. MIL	0-0	1.50	2-1	0-0	0	6.0	4	1	1	0	0	4	7	10.50	1.33	.190
LCS To	tals	1-0	1.06	4-3	0-0	0	17.0	9	2	2	1	0	7	21	11.12	0.94	.153
Wor	ld Series Re	cord															
YEAR	CLUB	W-L	ERA	G-GS	CG-SHO	SV	IP	Н	R	ER	HR	НВ	BB	SO	SO/9	WHIP	AVG
2017	LAD vs. HOU	0-0	2.08	2-2	0-0	0	8.2	7	2	2	1	0	4	12	12.46	1.27	.219
2018	LAD vs. BOS	0-0	1.42	1-1	0-0	0	6.1	1	1	1	0	1	3	7	9.95	0.63	.050
World	Series Totals	0-0	1.80	3-3	0-0	0	15.0	8	3	3	1	1	7	19	11.40	1.00	.154
Care	er Batting	Total	S														
		AVG	G	AB	R	Н	2B 3B	HF	R R	BI S	SH	SF	НВ	BB	SO	SB CS	S E

Career Single-Game Highs

.113 150

256

INNINGS: 9.0, 3x, last 8/23/17 at PIT; LOW-HIT COMPLETE GAME: 1, 8/23/17 at PIT; STRIKEOUTS: 13, 5/25/21 vs. KC; HITS: 10, 7/4/07 at WSH; RUNS: 9, 6/30/09 vs. BOS; WALKS: 7, 5/24/17 vs. STL; HOME RUNS: 4, 5/22/07 at SD; WINNING STREAK: 9, 5/7-9/10/16; EJECTIONS (0); SCORELESS INNINGS STREAK: 25.0, 7/7-9/15/16

13 12

29 5

Major League Firsts

Major League Totals

APPEARANCE: 6/15/05 vs. FLA (1.0 IP, entered to start 6th inning); STRIKEOUT: 6/15/05 vs. FLA (Carlos Delgado, swinging); WIN: 8/1/06 vs. ARI (8.0 IP, start); SAVE: N/A

22 DEREK HOLLAND

Bats: Switch • Throws: Left • Height: 6-2 • Weight: 215

Age: 35 • MLB Service: 12 years, 105 days

Born: 10/9/1986 in Newark, OH

Resides: Irving, TX

Acquired: Signed as a minor league free agent on 3/20/2022

Contract Status: Signed through 2022



Non-Roster Invitee

The Rundown

- Enters his 16th professional season, his 1st in the Red Sox organization.
- Originally selected by TEX in the 25th round of the 2006 June Draft.
- Over his 13-year ML career, has made 346 appearances (228 starts) for TEX (2009-2016), CWS (2017), SF (2018-19), CHC (2019), PIT (2020), and DET (2021).
- Ranks among the top 10 in Rangers history in shutouts (T-6th, 8), starts (8th, 158), strikeouts (8th, 790), wins (9th, 62), and innings pitched (10th, 985.0).
- From 2011-14, was 40-21 with a 3.83 ERA (265 ER/623.1 IP) in 100 ML appearances (97 starts).
- Pitched for Team USA in the 2013 World Baseball Classic.
- Let S 3-1 with a 5.02 ERA (21 ER/37.2 IP) in 14 career Postseason outings (5 starts), all with the Rangers.

Additional Career Highlights

- In 2018, led the Giants with 30 starts, 171.1 IP, and 169 SO.
- Carried a no-hitter into the 6th inning on 4/12/17 at CLE (broken up by a Francisco Lindor leadoff double).
- On 8/30/15 vs. BAL, his 11 SO were the most by a Ranger in a shutout since Nolan Ryan fanned 16 in his 3-0 no-hitter vs. TOR on 5/1/91.
- Named Rangers Player of the Month for September 2014.
- In 2013, recorded career highs in starts (33), ERA (3.42), innings (213.0), and strikeouts (189)...His 189 SO were the 2nd-most ever by a TEX LHP (C.J. Wilson, 206).
- Tossed a 2-hit shutout on 6/27/13 at NYY, becoming the 1st LHP to blank the Yankees in New York on 2 hits or fewer since SEA's Mark Young on 6/3/83.
- Pitched for Team USA in the 2013 World Baseball Classic, starting the win-or-go home matchup vs. Canada on 3/10 in Phoenix.
- Won a career-high 16 games in 2011, the most in WSH/ TEX franchise history by any player under the age of 25.
- His 4 shutouts in 2011 were a TEX record for a LHP.
- Set a franchise record for strikeouts by a rookie LHP on 7/30/09 at SEA (8.2 IP, 10 SO).
- On 8/9/09 at LAA, recorded a 3-hit shutout...At 22 years and 307 days old, became the youngest LHP in club history at the time of his 1st shutout and the youngest to record a shutout since Edwin Correa on 5/2/86 at NYY.

THE 60 FEET 6 FOUNDATION

Derek launched the 60 Feet 6 Foundation in 2015, a non-profit organization that serves as a platform for him to help grow awareness and offer direct financial support to charities dedicated to advancing the research and care for debilitating pediatric diseases, military veterans and their families, and organizations that focus on enhancing the well-being of the local community. Learn more at 60feet6.org.

MOST SHUTOUTS THROWN IN THE AMERICAN LEAGUE, 2009-15

Rk.	Pitcher	SHO
1.	Felix Hernandez	9
2.	Derek Holland	8
T3.	Jered Weaver	7
T3.	James Shields	7

DEREK'S MLB SHUTOUTS

Game	IP	Н	R	BB	SO
8/9/09 at LAA	9.0	3	0	1	8
6/4/11 at CLE	9.0	5	0	1	5
7/7/11 vs. OAK	9.0	4	0	2	7
7/14/11 at SEA	9.0	5	0	1	8
7/30/11 at TOR	9.0	4	0	1	5
6/27/13 at NYY	9.0	2	0	2	7
9/23/13 vs. HOU	9.0	6	0	1	9
8/30/15 vs. BAL	9.0	3	0	0	11

Postseason Career Highlights

- ♣ Is 3-1 with a 5.02 ERA (21 ER/37.2 IP) in 14 career Postseason outings (5 starts), all with the Rangers.
- In 2010, made 2 appearances in each round of the Postseason...Threw 5.2 scoreless innings to earn the win in Game 4 of the ALCS at Yankee Stadium.
- In 2011, earned wins in Game 2 of the ALDS vs. TB and Game 4 of the World Series vs. STL...Threw 8.1 scoreless innings with 2 hits allowed in his Game 4 victory over the Cardinals, becoming the first pitcher to post those numbers in the World Series since PIT's Nelson Briles (2H/9.0IP) in 1971 (Game 5 vs. BAL).

Derek Holland, Continued

YOUNGEST PITCHERS TO THROW 8.0+ SCORELESS INNINGS WITH 2 HITS OR FEWER ALLOWED IN A WORLD SERIES GAME

Rk.	Pitcher	Game	Age
1.	Waite Hoyt	1921-G2	22.027
2.	Bill James	1914-G2	22.212
3.	Derek Holland	2011-G4	25.014
4.	Ed Walsh	1906-G3	25.150
5.	Jim Lonborg	1967-G2	25.172

Minor League Career Highlights

- In 2008, named Rangers Minor League Pitcher of the Year, leading all Texas farmhands in ERA and strikeouts and ranking T-1st in wins...Also named a Midwest League midseason All-Star and to Baseball America's Minor League All-Star Team and Low Class-A All Star Team.
- Earned Rangers Minor League Pitcher of the Month honors for June, July, and August 2008...Tabbed California League Pitcher of the Week for 6/14-20 and Texas League Pitcher of the Week for 8/11-17.
- In 2009, was ranked as the No. 2 prospect in the Rangers organization and the No. 31 prospect overall by Baseball America...Also rated as possessing the best changeup and best control in the TEX system.
- Named Pacific Coast League Pitcher of the Week for 4/12-18 in 2010.

2021 Highlights

- Made the Tigers' Opening Day roster after attending spring training as a non-roster invitee.
- In 39 appearances (1 start) for DET, went 3-2 with a 5.07 ERA (28 ER/49.2 IP).
- Was on the 10-day injured list from 5/3-23 (left shoulder strain) and 6/10-7/9 (left shoulder inflammation).
- In 23 games after the All-Star break, was 2-0 with a 2.48 ERA, 30 SO, 8 BB, a 1.26 WHIP, and a .264 opponent AVG (32.2 IP, 33 H, 9 ER)...Before the break, had a 10.06 ERA and 2.18 WHIP (17.0 IP, 25 H, 19 ER, 12 BB, 21 SO).
- In his final 11 outings (beginning 9/2), recorded a 0.64 ERA, 0.79 WHIP, and .174 opponent AVG (14.0 IP, 8 H, 1 ER, 3 BB, 10 SO).

ONE OF A KIND

Derek underwent arthroscopic surgery on 1/10/14 to repair torn cartilage in his left knee suffered in a fall at his home on 1/7/14. He missed most of the 2014 season but returned to post a 1.46 ERA in 6 outings (6 ER/37.0 IP) for the Rangers.

In September 2014, Derek became the 1st pitcher in the modern era to throw at least 7.0 innings with 1 or 0 runs allowed and 0 walks over his first 3 starts of a season. No pitcher has since matched that streak.

Personal

- Goes by the nickname Dutch Oven, a nickname inspired by a Rangers fan's sign he spotted in the stands in 2009, his first year in the Majors that read "Dutch Oven bringing the heat."
- ls an avid University of Michigan fan...Grew up rooting for Desmond Howard and Charles Woodson.
- ls known for doing impressions of former broadcaster Harry Caray, actor Arnold Schwarzenegger, and Kermit the Frog.

In the Community

Level 1 Derek launched the 60 Feet 6 Foundation in 2015, a non-profit organization that serves as a platform for him to help grow awareness and offer direct financial support to charities dedicated to advancing the research and care for debilitating pediatric diseases, military veterans and their families, and organizations that focus on enhancing the well-being of the local community.

Derek Holland, Continued

B			6	D
Derei	k HOI	iand's	Career	Kecord

YEAR	CLUB	W-L	ERA	G-GS	CG-SHO	SV	IP	Н	R	ER	HR	НВ	BB	SO	SO/9	WHIP	AVG
2007	Spokane	4-5	3.22	16-14	0-0	0	67.0	57	33	24	7	6	21	83	11.15	1.16	.224
2008	Clinton	7-0	2.40	17-17	0-0	0	93.2	77	30	25	2	2	29	91	8.74	1.13	.228
	Bakersfield	3-1	3.19	5-5	0-0	0	31.0	20	12	11	1	1	5	37	10.74	0.81	.185
	Frisco	3-0	0.69	4-4	0-0	0	26.0	14	4	2	0	0	6	29	10.04	0.77	.163
2009	Oklahoma City	0-1	9.00	1-1	0-0	0	4.0	5	4	4	1	0	3	5	11.25	2.00	.357
	TEXAS	8-13	6.12	33-21	1-1	0	138.1	160	98	94	26	4	47	107	6.96	1.50	.288
2010	AZL Rangers	0-0	0.00	1-1	0-0	0	3.0	0	0	0	0	0	0	6	18.00	0.00	.000
	Oklahoma City	6-2	1.87	11-11	0-0	0	62.2	50	17	13	5	2	18	51	7.32	1.09	.216
	TEXAS	3-4	4.08	14-10	0-0	0	57.1	55	30	26	6	4	24	54	8.48	1.38	.247
2011	TEXAS	16-5	3.95	32-32	4-4	0	198.0	201	97	87	22	6	67	162	7.36	1.35	.262
2012	Round Rock	0-2	6.00	2-2	0-0	0	9.0	11	6	6	4	0	2	5	5.00	1.44	.324
	TEXAS	12-7	4.67	29-27	0-0	0	175.1	162	100	91	32	3	52	145	7.44	1.22	.243
2013	TEXAS	10-9	3.42	33-33	2-2	0	213.0	210	90	81	20	3	64	189	7.99	1.29	.259
2014	Frisco	0-0	0.00	2-2	0-0	0	5.0	3	0	0	0	0	2	8	14.40	1.00	.176
	Round Rock	2-1	5.87	4-4	0-0	0	15.1	20	15	10	5	0	8	19	11.15	1.83	.308
	TEXAS	2-0	1.46	6-5	0-0	0	37.0	34	8	6	0	0	5	25	6.08	1.05	.248
2015	Frisco	0-0	8.10	1-1	0-0	0	3.1	7	3	3	1	0	1	5	13.50	2.40	.412
	Round Rock	0-1	5.19	3-3	0-0	0	8.2	9	6	5	0	0	5	14	14.54	1.62	.257
	TEXAS	4-3	4.91	10-10	1-1	0	58.2	59	32	32	11	5	17	41	6.29	1.30	.269
2016	Round Rock	0-0	4.50	3-3	0-0	0	10.0	11	5	5	1	1	4	8	7.20	1.50	.268
	TEXAS	7-9	4.95	22-20	0-0	0	107.1	116	62	59	15	2	35	67	5.62	1.41	.276
2017	CHICAGO-AL	7-14	6.20	29-26	0-0	0	135.0	156	106	93	31	8	75	104	6.93	1.71	.290
2018	SAN FRANCISCO		3.57	36-30	0-0	0	171.1	154	74	68	19	4	67	169	8.88	1.29	.241
2019	South Bend	0-0	10.80	1-0	0-0	0	1.2	2	2	2	1	0	0	2	10.80	1.20	.286
	SAN FRANCISCO		5.90	31-7	1-0	0	68.2	68	49	45	17	4	35	71	9.31	1.50	.261
	CHICAGO-NL	0-1	6.89	20-1	0-0	0	15.2	14	12	12	3	0	10	11	6.32	1.53	.246
2020	PITTSBURGH	1-3	6.86	12-5	0-0	0	40.2	42	33	31	12	3	15	45	9.96	1.40	.261
2021	Toledo	0-0	6.75	4-1	0-0	0	4.0	5	3	3	2	2	3	4	9.00	2.00	.333
	DETROIT	3-2	5.07	39-1	0-0	0	49.2	58	29	28	6	_1	20	51	9.24	1.57	.287
	League Totals	82-83		346-228	9-8	0			820	753	220	47	533	1241	7.62	1.38	.263
Minor	League Totals	25-13	2.95	75-69	0-0	0	344.1	291	140	113	30	14	107	367	9.59	1.16	.229

2006: Signed by the Texas Rangers as a 25th-round selection in the MLB First-Year Player Draft; 2010: On injured list with left rotator cuff inflammation, 5/31-7/31; 2012: On injured list with left shoulder inflammation, 6/6-7/6; 2014: On injured list with a left patella fracture, 3/3-8/29; 2015: On injured list with a left shoulder strain, 4/11-8/18; 2016: On injured list with left shoulder inflammation, 6/21-8/22; Signed by the Chicago White Sox as a free agent, 1/14; 2018: Signed by the San Francisco Giants as a minor league free agent, 2/14; 2019: Signed by the San Francisco Giants as a free agent, 1/14; On injured list with a left index finger bone bruise, 4/28-5/7; Acquired by the Chicago Cubs in exchange for cash considerations, 7/26; On injured list with a left wrist contusion, 8/24-9/2; 2020: Signed by the Pittsburgh Pirates as a minor league free agent, 1/31; 2021: Signed by the Detroit Tigers as a minor league free agent, 1/25; On injured list with a left shoulder strain, 5/3-23; On injured list with left shoulder inflammation, 6/10-7/9; 2022: Signed by the Boston Red Sox as a minor league free agent, 3/20

D	^	+-	^-	-	n	D.	^	_	ᄱ
г	us	LS	ea	3 U	,,,,,,,,,,,,,,,,,,,,,,,,,,,,,,,,,,,,,,,	N	чL	u	ıu

season nec	uu															
CLUB	W-L	ERA	G-GS	CG-SHO	SV	IP	Н	R	ER	HR	HB	BB	SO	SO/9	WHIP	AVG
	3-1	5.02	14-5	0-0	0	37.2	37	23	21	10	1	16	24	5.73	1.41	.257
Card Reco	rd															
CLUB	W-L	ERA	G-GS	CG-SHO	SV	IP	Н	R	ER	HR	НВ	BB	SO	SO/9	WHIP	AVG
TEX vs. BAL	0-0	0.00	1-0	0-0	0	0.1	1	0	0	0	0	0	1	27.00	3.00	.500
sion Series	Reco	rd														
CLUB	W-L	ERA	G-GS	CG-SHO	SV	IP	Н	R	ER	HR	НВ	BB	SO	SO/9	WHIP	AVG
TEX vs. TB	0-0	5.79	2-0	0-0	0	4.2	6	3	3	1	0	1	4	7.71	1.50	.333
TEX vs. TB	1-0	1.42	2-1	0-0	0	6.1	7	3	1	1	0	2	2	2.84	1.42	.269
TEX vs. TOR	0-1	27.00	1-1	0-0	0	2.0	5	6	6	3	0	1	0	0.00	3.00	.455
on Series Totals	1-1	6.92	5-2	0-0	0	13.0	18	12	10	5	0	4	6	4.15	1.69	.327
jue Champi	onsh	ip Se	ries F	Record	ı											
CLUB	W-L	ERA	G-GS	CG-SHO	SV	IP	Н	R	ER	HR	HB	BB	SO	SO/9	WHIP	AVG
TEX vs. NYY	1-0	0.00	2-0	0-0	0	5.2	3	0	0	0	0	2	4	6.35	0.88	.158
TEX vs. DET	0-0	8.59	2-2	0-0	0	7.1	11	7	7	4	1	4	5	6.14	2.05	.355
tals	1-0	4.85	4-2	0-0	0	13.0	14	7	7	4	1	6	9	6.23	1.54	.280
ld Series Re	cord															
CLUB	W-L	ERA	G-GS	CG-SHO	SV	IP	Н	R	ER	HR	НВ	BB	SO	SO/9	WHIP	AVG
TEX vs. SF	0-0	27.00	2-0	0-0	0	1.0	0	3	3	0	0	4	1	9.00	4.00	.000
TEX vs. STL	1-0	0.87	2-1	0-0	0	10.1	4	1	1	1	0	2	7	6.10	0.58	.118
Series Totals	1-0	3.18	4-1	0-0	0	11.1	4	4	4	1	0	6	8	6.35	0.88	.108
	CLUB Card Record CLUB TEX vs. BAL SION Series CLUB TEX vs. TB TEX vs. TB TEX vs. TOR TEX vs. TOR On Series Totals QUE Champi CLUB TEX vs. DET tals d Series Rec CLUB TEX vs. SF TEX vs. SF TEX vs. SF TEX vs. SF	CLUB W-L TEX vs. BAL 0-0 Sion Series Reco CLUB W-L TEX vs. TB 0-0 TEX vs. TB 1-0 TEX vs. TB 1-0 TEX vs. TOR 0-1 In Series Totals 1-1 IUE Championsh CLUB W-L TEX vs. DET 0-0 TEX vs. SF 0-0 TEX vs. SF 0-0	CLUB W-L ERA 3-1 5.02 Card Record CLUB W-L ERA TEX vs. BAL 0-0 0.00 Sion Series Record CLUB W-L ERA TEX vs. TB 0-0 5.79 TEX vs. TB 1-0 1.42 TEX vs. TOR 0-1 27.00 TO Series Totals 1-1 6.92 CLUB W-L ERA TEX vs. NYY 1-0 0.00 TEX vs. DET 0-0 8.59 Table 1-0 4.85 d Series Record CLUB W-L ERA TEX vs. DET 0-0 8.59 Table 1-0 4.85 d Series Record CLUB W-L ERA TEX vs. SF 0-0 27.00	CLUB	CLUB	CLUB	CLUB	CLUB	CLUB	CLUB	CLUB	CLUB	CLUB	CLUB	CLUB	CLUB

Career Single-Game Highs

INNINGS: 9.0 IP, 8x, last 8/30/15 vs. BAL; STRIKEOUTS: 11, 2x, last 8/30/15 vs. BAL; HITS: 13, 2x, last 8/8/2020 at PIT; RUNS: 11, 5/5/16 at TOR; EARNED RUNS: 11, 5/5/16 at TOR; WALKS: 7, 8/8/17 vs. HOU; HOME RUNS: 5, 8/8/20 vs. DET; EJECTIONS (1): 7/26/20 at STL (HP, Jordan Baker); SCORELESS INNINGS STREAK: 18.0, 7/7-14/11

Major League Firsts

APPEARANCE: 4/22/09 at TOR (1.0 IP, entered in 7th inning with the bases loaded and 2 outs); STRIKEOUT: 4/22/09 at TOR (Aaron Hill, swinging); WIN: 5/12/09 vs. SEA (1.2 IP); SAVE: N/A



Bats: Right • Throws: Right • Height: 6-5 • Weight: 226

Opening Day Age: 25 • MLB Service: 100 days

Born: 6/29/1996 in St. Louis, MO

Resides: Collinsville, IL

Acquired: Selected in the 1st round (24th overall)

of the 2017 June Draft

Contract Status: Signed through 2022



The Rundown

- Is in his 6th professional season, all with the Red Sox.
- Selected in the 1st round (24th overall) of the 2017. June Draft out of the University of Missouri.
- Made 21 appearances (16 starts) for the Red Sox from 2020-21...Posted a 2.93 ERA (28 ER/86.0 IP) with 108 SO, 30 BB, a 1.08 WHIP, and a .204 opponent AVG.
- The Red Sox went 10-6 in his 16 starts from 2020-21 (2.97 ERA, 25 ER/75.2 IP)...In his 5 relief appearances, he posted a 2.61 ERA (3 ER/10.1 IP).
- During his ML career, has held RHH to a .194 AVG/.552 OPS and LHH to a .216 AVG/.613 OPS.
- Is the only pitcher since 1901 to earn a win, throw at least 5.0 innings, allow 1 or 0 runs, and give up 3 or fewer hits in each of his first 3 ML outings.
- Each of his first 48 professional appearances came as a starter...Made his 1st relief appearance in July 2019.

Additional Career Highlights

- Entered each of the 4 seasons from 2018-21 ranked by Baseball America as one of the Sox' top prospects: No. 3 in 2018, No. 7 in 2019, No. 11 in 2020, and No. 8 in 2021.
- Rated by Baseball America as having the best slider in the Red Sox system in 2018 and '21.
- Began his ML career with 10.0 scoreless innings and allowed 0 ER in his first 15.0 IP.
- Selected to the ML roster on 9/15/20 and made his debut that night at MIA, earning the win (GS, 5.0 IP, 0 R, 2 H, 3 BB, 7 SO)...Became the 1st Sox pitcher to win his ML debut since Eduardo Rodriguez on 5/28/15.
- Became the 13th Sox pitcher to throw 5.0+ innings and allow 0 runs in an MLB debut (last: Rodriguez on 5/28/15 at TEX and Vaughn Eshelman on 5/2/95).

AMERICAN LEAGUE RANKINGS, 2020-2021 (MIN. 75.0 IP)

RK.	Pitcher	opp. sea
1.	Tanner Houck (BOS)	.291
2.	Liam Hendriks (OAK, CWS)	.293
3.	Josh Staumont (KC)	.293
Rk.	Pitcher	HR/9.0 IP
Rk. 1.	Pitcher Spencer Turnbull (DET)	HR/9.0 IP 0.34
1.	Spencer Turnbull (DET)	0.34

Rk.	Pitcher	FIP
1.	Liam Hendriks (OAK/CWS)	2.02
2.	Ryan Pressly (HOU)	2.25
3.	Shane Bieber (CLE)	2.60
4.	Tanner Houck (BOS)	2.71
5.	Carlos Rodón (CWS)	2.77

- Made his 2nd start on 9/20/20 vs. NYY and carried a nohitter into the 6th inning (6.0 IP, 1 H, 1 R/0 ER, 3 BB, 4 SO).
- The only other Sox pitchers to throw at least 5.0 innings and allow 0 ER in each of their first 2 MLB starts are Vaughn Eshelman (1995) and Dave Ferriss (1945).
- Made his 3rd start on 9/26/20 at ATL (6.0 IP, 3 H, 1 R, 3 BB, 10 SO)...Joined Eduardo Rodriguez as the only Red Sox ever to throw 5.0+ innings and allow 1 or 0 runs in each of their first 3 MLB games.
- Struck out 33.3% of his batters faced in 2020 (21 of 63), the Sox' highest mark.
- Attended his 1st ML Spring Training in 2020 (NRI).

TANNER HOUCK'S PITCH FOR ADOPTION

Tanner's Pitch for Adoption (@Pitch4Adoption on Twitter) aims to raise money for Caritas Family Solutions, a nonprofit organization created to strengthen individuals and families experiencing social and emotional challenges in order to build healthy homes and communities. A key program of Caritas Family Solutions is St. John Bosco Children's Center, where children between the ages of 6-18 who have experienced a life of abuse and/or neglect can live in a loving, caring, structured, and therapeutic home so that they can eventually obtain permanency in a forever home.

"My family and I have been strong supporters of adoption for as long as I can remember, as it's what made our family complete. I hope that our story and my campaign will inspire others to learn more about the lifechanging benefits of adoption. My mom adopted my little sister Reanna when she was 4 years old. I remember meeting her for the first time when my mom brought her to my high school baseball game. I knew even then she was going to change our lives for the better, and we would help change hers."

Tanner Houck, Continued

Minor League Career Highlights

- Named a 2019 Eastern League mid-season All-Star... Pitched a scoreless inning of relief in the All-Star Game.
- Pitched for Peoria in the 2019 Arizona Fall League.
- Pitched for Team USA in the 2019 WBSC Premier12 tournament (2 GS)...Also pitched for USA on the 2015 and 2016 Collegiate National Teams.
- On 7/1/15, threw the first 4.0 innings of a no-hitter for the USA Collegiate National Team (see box below).

2021 Highlights

- Made his 1st career Opening Day roster...Made 18 appearances (13 starts) over 7 ML stints, including 3 as the club's 27th man for a doubleheader.
- Allowed 3 ER or fewer in each of his 18 ML outings.
- Posted a 3.68 ERA as a starter (24 ER/58.2 IP) and a 2.61 ERA as a reliever (3 ER/10.1 IP)...Had a sub-4.00 ERA at home (3.32) and on the road (3.77).
- Also made 6 appearances with Triple-A Worcester (all starts), going 0-2 with a 5.14 ERA (12 ER/21.0 IP).

2021 Timeline

- In spring training, made 4 appearances (2 starts) and went 2-0 with a 5.06 ERA (6 ER/10.2 IP).
- Started the Sox' 2nd game of the season (4/3 vs. BAL) and struck out 8 batters in 5.0 IP (L, 6 H, 1 BB, 3 R/2 ER).
- Became the 5th Sox pitcher (since ER became an official stat) to throw 5.0+ innings and allow 2 ER or fewer in each of his first 4 ML games, joining Dave Ferriss (1945), Don Schwall (1961), Dave Morehead (1963), and Aaron Sele (1993).
- In 3 July outings with the Sox (2 starts), allowed only 1 ER in 11.2 IP (0.77 ERA) and held opponents to a .125 AVG (5-for-40, 18 SO, 4 BB).
- On 7/16 at NYY, earned his 1st career save in the Sox' 4-0 win...Threw the final 3.0 innings (1 H, 1 BB, 3 SO).
- Recalled by BOS on 8/24 and spent the remainder of the season in the majors.
- Earned his 1st win of the season on 9/18 vs. BAL, allowing only 1 hit in 2.2 scoreless innings (0 BB, 3 SO).
- In his final outing (10/2 at WSH), threw 5.0 perfect innings with 8 SO...According to Elias, the only other Red Sox to allow 0 baserunners in an entire outing of 5.0+ innings is Cy Young (5/5/1904 vs. PHI, 9.0 IP).

POSTSEASON: Made 5 relief appearances for the Sox in his Postseason debut (10.1 IP, 7 H, 6 R, 0 BB, 10 SO).

- Larned a hold in his Postseason debut in the Wild Card Game vs. NYY...Tossed a perfect 7th inning with 2 SO.
- In Game 2 of the ALDS at TB, allowed 1 run in 5.0 innings of relief and earned the win (2 H, 0 BB, 5 SO).
- Was the 6th Red Sox pitcher to throw 5.0+ innings of relief in a Postseason game, only the 3rd in the last 100 years, joining Pedro Martinez (1999 ALDS Game 5 at CLE) and Nathan Eovaldi (2018 World Series Game 3 at LAD).
- Retired 30 consecutive batters spanning 9/28 at BAL to Game 2 of the ALDS at TB (see table above).

RED SOX TO RETIRE 27+ BATTERS IN A ROW IN A **SINGLE SEASON SINCE 1961**

Pitcher	Year (Dates)	BF						
Koji Uehara	2013 (8/17-9/13)	37						
Hideo Nomo	2001 (5/25-5/31)	31						
Tanner Houck	2021 (9/28-10/8)	30						
Pedro Martinez	1999 (9/10-9/15)	30						
Mike Timlin	2003 (9/22-10/15)	28						
Cource: Eliac Charte Ruraau								

ource: Elias Sports Bureau (Includes regular season and Postseason)

HOUCK'S 2020 GAME LOG

Game	Stats
9/15 at MIA	5.0 IP, 0 R, 2 H, 7 SO
9/20 vs. NYY	6.0 IP, 1 R/0 ER, 1 H, 4 SO
9/26 at ATL	6.0 IP, 1 R, 3 H, 10 SO

RED SOX TO WIN FIRST 3 MAJOR LEAGUE OUTINGS (ALL STARTS)

Pitcher (Years)	ERA in 3 GS
Tanner Houck (2020)	0.53
Dave Ferriss (1945)	0.67
Don Schwall (1961)	1.04
Don Aase (1977)	1.08
Vaughn Eshelman (1995)	1.45
George Winter (1901)	1.67
Bill Henry (1952)	3.81
Anthony Ranaudo (2014)	4.50

MOST STRIKEOUTS THROUGH FIRST 20 CAREER GAMES, RED SOX

Pitcher (Years)	SO
Daisuke Matsuzaka (2007)	131
Roger Clemens (1984)	119
Lynn McGlothen (1972)	106
Aaron Sele (1993)	101
Tanner Houck (2020-21)	100

HOUCK THROWS 4.0 INNINGS IN COMBINED NO-HITTER FOR TEAM USA

On 7/1/15, Tanner threw 4.0 perfect innings as part of a no-hitter for the USA Collegiate National . Team in a 2-0 win over the Cuban National Team. The game took place at the USA Baseball National Training Complex in Cary, NC. A.J. Puk (4.0 IP) and Ryan Hendrix (1.0 IP) also pitched for Team USA.

- Houck threw only 40 pitches in his 4.0 innings.
- Lit was the third no-hitter in USA Baseball Collegiate National Team history (also vs. Korea in 2010 and vs. Netherlands in 2014).
- It marked the first time the Cuban National Team was no-hit in international play.
- The victory was the first for Team USA vs. Cuba since 2013, snapping a 5-game losing streak.

Tanner Houck, Continued

Personal

- Full name is Tanner Lee Houck.
- Was selected by the Blue Jays out of Collinsville (IL) High School in the 2014 June Draft but elected to attend the University of Missouri.
- Ranked 2nd among 3-year players in Missouri history with 292 SO, trailing Kyle Gibson (304 from 2007-09)... Became the school's 2nd pitcher to throw at least 300 innings in 3 or fewer seasons.
- Ranked by Baseball America as the No. 8 college prospect available in the 2017 June Draft.

In the Community

- Created "Pitch for Adoption," which aims to raise money for Caritas Family Solutions...In 2020, raised \$5.013 for Caritas Family Solutions, personally donating \$100 for each of his 21 strikeouts.
- Made a monetary donation to the Home for Little Wanderers during the 2021 holiday season, an organization which helps build stable lives and hopeful futures for children who are abused, neglected or at-risk.
- As part of the Red Sox Rookie Development Program, visited patients at Boston Children's Hospital on 1/15/20.

Tanner Houck's Career Record

YEAR	CLUB	W-L	ERA	G-GS	CG-SHO	SV	IP	Н	R	ER	HR	НВ	BB	SO	SO/9	WHIP	AVG
2017	Lowell	0-3	3.63	10-10	0-0	0	22.1	21	14	9	0	2	8	25	10.07	1.30	.239
2018	Salem	7-11	4.24	23-23	0-0	0	119.0	110	68	56	11	4	60	111	8.39	1.43	.245
2019	Portland	8-6	4.25	17-15	1-1	0	82.2	86	41	39	4	9	32	80	8.71	1.43	.270
	Pawtucket	0-0	3.24	16-2	0-0	1	25.0	19	11	9	3	5	14	27	9.72	1.32	.209
2020	BOSTON	3-0	0.53	3-3	0-0	0	17.0	6	2	1	1	1	9	21	11.12	0.88	.113
2021	BOSTON	1-5	3.52	18-13	0-0	1	69.0	57	32	27	4	6	21	87	11.35	1.13	.223
	Worcester	0-2	5.14	6-6	0-0	0	21.0	19	13	12	1	3	7	26	11.14	1.24	.241
Major	League Totals	4-5	2.93	21-16	0-0	1	86.0	63	34	28	5	7	30	108	11.30	1.08	.204
Minor	League Totals	15-22	4.17	72-56	1-1	1	270.0	255	147	125	19	23	121	269	8.97	1.39	.249

2014: Selected by the Toronto Blue Jays in the 12th round of the June Draft (did not sign); 2017: Signed by the Boston Red Sox as a 1st-round selection (24th overall) in the June Draft (signed by Todd Gold)

Postseason Record

		1-0	5.23	G-GS 5-0	0-0	5 V	10.1	H 7	K	EK	HK	HB 1	0 RR	10	8.71	0.68	.189	
			3.23	30	0.0	Ü	10.1	,	Ü	Ü	,		Ü	10	0.71	0.00	.105	
Wild	Card Reco	rd																
YEAR	CLUB	W-L	ERA	G-GS	CG-SHO	SV	IP	Н	R	ER	HR	HB	BB	SO	SO/9	WHIP	AVG	
2021	BOS vs. NYY	0-0	0.00	1-0	0-0	0	1.0	0	0	0	0	0	0	2	18.00	0.00	.000	
Divis	ion Series	Reco	rd															
YEAR	CLUB	W-L	ERA	G-GS	CG-SHO	SV	IP	Н	R	ER	HR	HB	BB	SO	SO/9	WHIP	AVG	
2021	BOS vs. TB	1-0	3.00	2-0	0-0	0	6.0	3	2	2	2	0	0	6	9.00	0.50.	.143	

League Championship Series Record

YEAR	CLUB	W-L	ERA	G-GS	CG-SHO	SV	IP	Н	R	ER	HR	НВ	BB	SO	SO/9	WHIP	AVG
2021	BOS vs. HOU	0-0	10.80	2-0	0-0	0	3.1	4	4	4	1	1	0	2	5.40	1.20	.308

Career Single-Game Highs

INNINGS: 6.0, 2x, last 9/26/20 at ATL; STRIKEOUTS: 10, 9/26/20 at ATL; HITS: 8, 8/24/21 vs. MIN; RUNS: 4, 2x, last 9/10/21 at CWS; WALKS: 4, 2x, last 9/25/21 vs. NYY; HOME RUNS: 1, 5x, last 9/10/21 at CWS; SCORELESS INNINGS STREAK: 10.0, 9/15-20/20

Maior League Firsts

APPEARANCE: 9/15/20 at MIA (5.0 IP, start); STRIKEOUT: 9/15/20 at MIA (Jesus Aguilar, swinging); WIN: 9/15/20 at MIA (5.0 IP); SAVE: 7/16/21 at NYY (3.0 IP)



Bats: Right • Throws: Right • Height: 6-3 • Weight: 190

Opening Day Age: 27 • MLB Service: None

Born: 6/21/1994 in Milwaukee, WI

Resides: Germantown, WI

Acquired: Selected in the Triple-A phase

of the 2021 Rule 5 Draft

Contract Status: Signed through 2022



Non-Roster Invitee

Career Highlights

- Lenters his 7th professional season, his 1st with the Red Sox organization.
- Spent his first 6 seasons in the NYY system (2016-21) after being selected by the club in the 39th round of the 2016 June Draft.
- From 2016-21, made 71 starts and 27 relief appearances...As a reliever, owns a 1.45 ERA, 12.34 SO/9.0 IP, and .179 opponent AVG (62.0 IP, 39 H, 10 ER, 24 BB, 85 SO).
- Named a 2017 South Atlantic League Mid-Season All-Star with Low-A Charleston.
- Las been named his league's Pitcher of the Week 3 times, once in the Florida State League (7/24-30/17) and twice in the Eastern League (7/23-29/18 & 7/29-8/4/19).
- Threw a 7.0-inning no-hitter for Double-A Trenton on 8/1/19 vs. Altoona, throwing only 70 pitches and allowing 1 baserunner (BB)...Also threw a 9.0-inning shutout for High-A Tampa on 7/28/17 vs. Palm Beach (2 H).
- Lord not allow an earned run over his first 8 professional outings from 6/28-8/6/16 (23.0 IP, 12 H, 1 R, 3 BB, 29 SO).
- In 2017, led NYY minor leaguers in strikeouts (157)...Threw 5.0+ innings in all 24 starts with Low-A Charleston (14) and High-A Tampa (10), including 6.0+ innings in 17 starts and 4 complete games.

2021 Highlights

- Made a career-high 26 appearances (11 starts) for Triple-A Scranton/Wilkes-Barre, posting a 2.77 ERA (17 ER/55.1 IP).
- Owned a 1.80 ERA and .176 opponent AVG in relief (25.0 IP, 5 R, 15-for-85), compared to a 3.56 ERA and .241 opponent AVG as a starter (20.1 IP, 12 ER, 28-for-116).

KELLER THROWS NO-HITTER

Brian threw a 7.0-inning no-hitter for Double-A Trenton on 8/1/19 vs. Altoona, needing only 70 pitches and allowing 1 baserunner (BB).

- Threw more than 1.0 inning in 7 of his 11 relief outings...8 of his 11 relief appearances were scoreless.
- Held LHH to a .198 AVG/.634 OPS (0 HR) and RHH to a .225 AVG/.707 OPS (3 HR).
- Learned his 1st win of the season on 8/18 at Worcester, striking out 5 over 3.2 scoreless innings of relief (1 H).
- Library Did not allow an earned run in 10 of his final 11 outings from 7/27-10/2 (0.95 ERA, 2 ER/19.0 IP), after allowing runs in 9 of his first 15 outings (3.72 ERA, 15 ER/36.1 IP).
- In his final 6 outings (beginning 8/18 at Worcester), recorded 17 SO and 4 BB in 10.0 IP...In his first 20 games before that, had 48 SO against 42 BB.

Personal

- Pitched 4 seasons at the University of Wisconsin-Milwaukee (2013-16)...Left holding program records in strikeouts (239) and innings pitched (321.0).
- As a senior in 2016, set school records in wins (10), strikeouts (103), and innings pitched (107.1).
- Named 2016 Horizon League Pitcher of the Year, First-Team All-Horizon League, and American Baseball Coaches Association Second-Team All-Midwest Region.
- Graduated in 2012 from Germantown (WI) High School...Named Wisconsin Baseball Coaches Association 2012 State Player of the Year (11-0, 0.42 ERA).

Brian Keller's Career Record

YEAR	CLUB	W-L	ERA	G-GS	CG-SHO	SV	IP	Н	R	ER	HR	HB	BB	SO	SO/9	WHIP	AVG
2016	GCL Yankees We	est 0-0	0.00	7-0	0-0	1	20.0	11	1	0	0	1	1	23	10.35	0.60	.159
	Pulaski	1-0	1.89	5-2	0-0	0	19.0	17	6	4	0	1	5	25	11.84	1.16	.239
	Staten Island	0-0	0.00	1-0	0-0	1	2.0	0	0	0	0	0	1	3	13.50	0.50	.000
2017	Charleston	6-5	3.29	14-14	2-0	0	82.0	77	34	30	4	5	17	90	9.88	1.15	.248
	Tampa	5-3	2.90	10-10	2-1	0	62.0	59	21	20	2	3	11	67	9.73	1.13	.253
2018	Trenton	10-9	3.74	22-21	0-0	0	125.0	120	55	52	13	7	37	114	8.21	1.26	.253
2019	Staten Island	0-0	0.00	1-1	0-0	0	6.0	3	0	0	0	0	0	4	6.00	0.50	.143
	Trenton	3-1	2.32	7-7	1-1	0	42.2	30	14	11	1	2	10	33	6.96	0.94	.197
	Scranton/WB	1-2	6.91	5-5	0-0	0	27.1	36	21	21	3	1	9	25	8.23	1.65	.321
2020							0	id Not	Play								
2021	Scranton/WB	2-2	2.77	26-11	0-0	0	55.1	43	Ź1	17	3	3	46	65	10.57	1.61	.214
Minor	League Totals	28-22	3.16	98-71	5-2	2	441.1	396	173	155	26	23	137	449	9.16	1.21	.240

2016: Signed by the New York Yankees as a 39th-round selection in the June Draft; 2021: Selected by the Boston Red Sox in the Triple-A phase of the Rule 5 Draft, 12/8



Bats: Right • Throws: Right • Height: 6-3 • Weight: 205

Opening Day Age: 27 • MLB Service: None

Born: 3/3/1995 in Roanoke, VA

Resides: Chapin, SC

Acquired: Signed as a minor league free agent on 12/21/2020

Contract Status: Signed through 2022



Non-Roster Invitee

Career Highlights

- Language Professional Season, his 2nd in the Red Sox organization.
- Earned his first invite to ML Spring Training in 2022.
- Also pitched in the A's (2017) and Angels (2018-19) organizations...Originally signed by the A's as a non-drafted free agent in June 2017.
- 75 of his 88 minor league appearances have come in relief (2.78 ERA, 43 ER/139.0 IP).
- Has a 3.21 ERA, 1.28 WHIP, and 11.34 SO/9.0 IP in 56 appearances (13 starts) between Double-A and Triple-A (120.2 IP, 108 H, 43 ER, 47 BB, 152 SO).
- Suffered a UCL injury in his right elbow in 2020 before being released by the Angels on 5/29/20... Avoided Tommy John surgery and signed with the Red Sox as a minor league free agent on 1/5/21.

2021 Highlights

- Made a career-high 36 relief appearances between Double-A Portland and Triple-A Worcester, his Red Sox organization debut...Was also his Triple-A debut.
- Between the 2 levels, posted a 2.18 ERA, 1.08 WHIP, .194 opponent AVG, and 13.70 SO/9.0 IP (45.1 IP, 31 H, 11 ER. 18 BB. 69 SO).
- Ranked among Sox minor leaguers in relief appearances (T-8th, 36) and saves (T-6th, 6-for-8).
- Posted a 2.89 ERA (6 ER/18.2 IP) in 15 appearances for Worcester.
- Held LHH to a .154 AVG (10-for-65, 0 HR) and RHH to a .221 AVG (21-for-95, 2 HR).

ZACK CLOSES 2021 SEASON WITH 5 PERFECT RELIEF APPEARANCES

Game	Stats
9/19 at Syracuse	1.1 IP, 2 SO
9/24 vs. Rochester	2.0 IP, 5 SO
9/29 at Lehigh Vall	ey 0.1 IP
10/1 at Lehigh Vall	ey 0.1 IP, 1 SO
10/3 at Lehigh Vall	ey 1.0 IP, 2 SO
Totals:	5.0 IP, 0-for-15, 10 SO

- Threw 2.0+ innings 9 times...In those games, posted a 0.92 ERA (2 ER/19.2 IP).
- Recorded 8 SO in 3.0 scoreless innings in his season debut (5/7 vs. New Hampshire).
- Made 12 consecutive scoreless appearances from 5/27-7/1 (14.0 IP).
- Retired his final 17 batters faced...Each of his final 5 outings was perfect (5.0 IP, 0-for-15, 10 SO).

Personal

- Full name is Zachary Reed Kelly.
- Attended Concord University (WV) from 2014-15 and Newberry College (SC) from 2016-17, Division II schools.
- Left Entering the 2022 season, only 4 people who have attended Newberry College have appeared in the majors: Neil Chrisley (1957-61), Cal Cooper (1948), Billy Rhiel (1929-30, '32-33), and Al Shealy (1928, '30).
- Graduated from Lord Botetourt High School (VA).

Zack Kelly's Career Record

YEAR	CLUB	W-L	ERA	G-GS	CG-SHO	SV	IP	Н	R	ER	HR	HB	BB	SO	SO/9	WHIP	AVG
2017	AZL Athletics	1-0	3.77	13-0	0-0	1	28.2	28	16	12	1	1	6	23	7.22	1.19	.252
2018	Burlington	3-3	2.86	12-0	0-0	0	28.1	26	10	9	3	3	12	25	7.94	1.34	.260
	Orem	1-0	1.13	2-0	0-0	0	8.0	5	2	1	0	0	2	9	10.13	0.88	.192
	Inland Empire	1-0	5.40	4-0	0-0	1	6.2	9	4	4	0	0	2	7	9.45	1.65	.310
2019	Mobile	3-6	3.82	20-13	0-0	0	75.1	77	42	32	5	2	29	83	9.92	1.41	.262
	Inland Empire	0-1	0.00	1-0	0-0	0	4.0	4	1	0	0	1	0	2	4.50	1.00	.267
2020	•						[oid Not	Play								
2021	Portland	3-1	1.69	21-0	0-0	5	26.2	18	6	5	1	6	13	40	13.50	1.16	.196
	Worcester	1-0	2.89	15-0	0-0	1	18.2	13	6	6	1	1	5	29	13.98	0.96	.191
Minor	League Totals	13-11	3.16	88-13	0-0	8	196.1	180	87	69	11	14	69	218	9.99	1.27	.245

2017: Signed by the Oakland Athletics as a non-drafted free agent (signed by Neil Avent), 6/16; 2018: Signed by the Los Angeles Angels as a minor league free agent, 4/27; 2020: Signed by the Boston Red Sox as a minor league free agent, 12/21

94 CHRISTIAN KOSS

Bats: Right • Throws: Right • Height: 6-1 • Weight: 182

Opening Day Age: 24 • MLB Service: None

Born: 1/27/1998 in Riverside, CA

Resides: Riverside, CA

Acquired: From the Colorado Rockies on 12/3/2020 in

exchange for LHP Yoan Aybar

Contract Status: Signed through 2022



Non-Roster Invitee

Career Highlights

- Lenters his 4th professional season, his 2nd in the Red Sox organization.
- Is attending his 1st ML Spring Training camp.
- Selected by COL in the 12th round of the 2019 June Draft...Acquired by the Red Sox in December 2020.
- Begins 2022 ranked by Baseball America as the Red Sox' No. 26 prospect...Was ranked by BA as the Rockies' No. 25 prospect entering 2020.
- Has made 110 starts at SS, 25 at 2B, and 18 at 3B.
- Named a 2019 mid- and post-season All-Star in the Rookie-level Pioneer League...Ranked in the top 5 in the league in OPS (2nd, 1.052), OBP (2nd, .447), walks (T-2nd, 35), AVG (3rd, .332), RBI (3rd, 51), and SLG (5th, .605).
- Selected as MiLB.com's Pioneer League Player of the Month for July 2019 after leading the league in OBP (.482), OPS (1.207), RBI (29), and total bases (66).
- Las twice earned Player of the Week honors, both in 2019: 7/8-14 & 7/29-8/4.

2021 Highlights

- Spent the entire season with High-A Greenville, his most advanced level.
- Named Red Sox Minor League Baserunner of the Year.
- Led High-A East in triples (7) and ranked among league leaders in AVG (8th, .271), hits (2nd, 116), XBH (T-9th, 40), total bases (4th, 193), and runs (T-8th, 65).
- Ranked among Red Sox minor leaguers in hits (2nd), triples (T-2nd), total bases (2nd), and runs (8th).
- Named Red Sox Minor League Defensive Player of the Month for June and Baserunner of the Month for August.
- Had 2 hitting streaks of 10+ games...Had a career-best 14-game streak from 8/14-29 (.357 AVG, 20-for-56) and a 10-game streak from 5/26-6/5 (.333 AVG, 14-for-42).
- In 27 games from 7/1-8/5, hit .358 (39-for-109) with 8 HR and 24 RBI.

GET YOUR POPCORN READY

After batting .230 with 1 HR in his first 40 games of the 2021 season, Christian turned to a familiar technique. "So I went back to what I know best in hitting popcorn kernels," Koss told MassLive.com in September 2021. "And wouldn't you know, things started falling for me in July." From 7/1/21 through the end of the season, Christian hit 10-15 kernels before each game, with teammates joining in occasionally. In that time, he hit .297 with 14 HR and an .869 OPS.

- Hit 3 HR vs. Rome on 8/5, 1 of 10 3-HR games in High-A in 2021.
- Played 14 games for Scottsdale in the Arizona Fall League following the season.

Personal

- Full name is Christian Bradley Koss.
- Played baseball for 3 seasons at the University of California, Irvine (2017-19).
- Selected as the Big West Conference's Defensive Player of the Year as a junior in 2019.
- Played for Yarmouth-Dennis in the Cape Cod Baseball League in 2017 and '18...Named a CCBL All-Star in 2018.
- In the summer between his senior year of high school and freshman year of college, played for Yakima Valley in the West Coast League.
- 🥾 Graduated from John W. North High School (CA).
- His parents, Dale and Guadalupe, each played a sport at California Baptist University...Dale played basketball and Guadalupe played volleyball.
- Both of Christian's sisters, Laikyn and Ferryn, have also played a collegiate sport...Laikyn played soccer at Colorado State University Pueblo and Ferryn played volleyball at San Bernardino Valley College.

Christian Koss's Career Record

YEAR	CLUB	AVG	G	AB	R	Н	2B	3B	HR	RBI	SH	SF	HB	BB	SO	SB	cs	OBP	SLG	OPS
2019	Grand Junction	.332	53	190	45	63	11	4	11	51	3	3	7	35	43	10	4	.447	.605	1.052
2020								D	id No	t Play										
2021	Greenville	.271	104	428	65	116	18	7	15	55	0	4	5	31	100	10	4	.325	.451	.776
Minor	League Totals	.290	157	618	110	179	29	11	26	106	3	7	12	66	143	20	8	366	498	.864

2019: Signed by the Colorado Rockies as a 12th-round selection in the June Draft (signed by Jon Lukens); 2020: Acquired by the Boston Red Sox in exchange for LHP Yoan Aybar, 12/3

📮 J.D. MARTINEZ

Bats: Right • Throws: Right • Height: 6-3 • Weight: 230 Opening Day Age: 34 • MLB Service: 10 years, 36 days

Born: 8/21/1987 in Miami, FL Resides: Fort Lauderdale, FL

Acquired: Signed as a free agent on 2/26/2018

Contract Status: Signed through 2022



- Let Is in the final year of a 5-year contract he signed with the Red Sox on 2/26/18...In his first 4 years with BOS (2018-21), led the AL in total bases (see table on right).
- Has played in 1,270 ML games for HOU (2011-13), DET (2014-17), ARI (2017), and BOS (2018-21)...Reached 10 years of MLB service time in 2021.
- Signed by HOU as a 20th-round selection in the 2009 June Draft...Made his ML debut in 2011 and made the Astros' Opening Day roster in 2012 and 2013...In 2014, opened spring training in the HOU organization before being released on 3/22; signed by DET as a minor league free agent 2 days later...Since then (2014-21), his .561 SLG trails only Mike Trout (.598).
- Left Is a 4-time AL All-Star (2015, '18, '19, '21)...Was the AL's starting DH in 2018 and 2019.
- Earned AL MVP votes in 2015 (15th), '17 (14th), '18 (4th), and '19 (21st).
- Is the only player in the Louisville Slugger Silver Slugger Award's history (1980-2021) to earn the award at multiple positions in a single season (2018: OF and DH)...Also won a Silver Slugger Award in 2015 as an OF.
- Let use the only player to start at DH on Opening Day in each of the last 4 years (2018-21)...The only other Red Sox to start 4+ Opening Day games at DH is David Ortiz (11).
- Was the only AL player with 25+ HR and 95+ RBI in 2018, '19, and '21 (only NL: Arenado)...Was also the only AL player with 70+ XBH in 2018, '19, and '21 (only NL: Arenado and Castellanos).
- Let I s 1 of 8 players ever with 100+ HR and a .900+ OPS for BOS (see table on following page).
- Helped the Red Sox win the 2018 World Series...Joins Lou Gehrig as the only players ever to record 30+ RBI in their first 30 career Postseason games.
- Entering 2022, is the most recent player to hit 4 HR in a game (see table on page 158).

MARTINEZ SINCE JOINING THE RED SOX (2018-21)

	•	•
Stat	AL	MLB
1,055 total bases	1st	2nd
361 RBI	2nd	2nd
114 HR	4th	8th
.297 AVG*	5th	11th
.917 OPS*	3rd	10th
*Min.	1,500 PA	

MARTINEZ'S MLB RANKINGS, 2014-21

Stat	Rank	Leader
.561 SLG	2nd	Trout (.598)
.926 OPS	5th	Trout (1.022)
511 XBH	2nd	Arenado (552)
242 HR	4th	Cruz (292)
711 RBI	4th	Arenado (813)
	(Min. 2,000)	PA)

PLAYERS WITH 100+ DOUBLES, 100 - UD AND A 000 - ODC /2010

TOUT TIN, AND	T .300T	01 3 (20	10-21)						
Player	HR	2B	OPS						
Mookie Betts	100	125	.948						
Bryce Harper	117	121	.937						
Freddie Freeman	105	126	.930						
*J.D. Martinez	114	128	.917						
*Only AL player									

PLAYERS TO HIT .300+ WITH 35+ HR AND 100+ RBI

Player	Seasons	Player	Seasons	Player	Seasons
J.D. Martinez.	2017-19	Manny Ramirez	1999-2001	Willie Mays	1961-63
Albert Pujols	2003-06, '08-10	Vladimir Guerrei	ro1998-2000	Ted Kluszewski	1953-56
Barry Bonds	2000-02	Vinny Castilla	1996-98	Duke Snider	1953-55
Jason Giambi	2000-02	Andres Galarrag	a1996-98	Jimmie Foxx	1932-36
Alex Rodriguez.	2000-02	Frank Thomas	1993-97	Babe Ruth	1926-32
Todd Helton	1999-2001	Albert Belle	1994-96	Lou Gehrig	1929-31
Chipper Jones	1999-2001	Jim Rice	1977-79		

J.D. Martinez, Continued

PLAYERS WITH 100+ HR AND A .900+ OPS FOR THE RED SOX

71 1500 : 01 5 1 011 1112 1122 50X						
Player	HR	OPS	Seasons			
Jimmie Foxx	222	1.034	1936-42			
Ted Williams	521	1.116	1939-60			
Fred Lynn	124	.902	1974-80			
Mo Vaughn	230	.936	1991-98			
N. Garciaparra	178	.923	1996-04			
Manny Ramirez	274	.999	2001-08			
David Ortiz	483	.956	2003-16			
J.D. Martinez	114	.917	2018-21			

Additional Awards & Honors

- In 2018, was voted as the Player of the Year in the MLBPA's Players Choice Awards, was the AL recipient of MLB's Hank Aaron Award as the league's top offensive performer, and earned the Boston Baseball Writers' Ted Williams Award, given to MLB's most outstanding hitter.
- Has been named Player of the Month twice (September) 2017-NL, August 2018-AL).
- Has earned 9 Player of the Week honors: 6/16-22/14, 6/29-7/5/15, 5/15-21/17, 7/10-16/17, 9/4-10/17, 9/11-17/17, 5/14-20/18, 8/6-12/18, and 4/5-11/21...Is the only player to claim 4 Player of the Week honors in a single season since the award's inception in 1973 (1975 for AL).
- Was a 2015 Gold Glove Award finalist in RF.
- Named 2015 Tiger of the Year by the Detroit chapter of the BBWAA...Named Tigers Player of the Month for June 2014, July 2015, and August 2016.
- Named Astros 2011 Rookie of the Year by the Houston Chapter of the BBWAA.

Additional Career Highlights

- Joined Nolan Arenado and Nelson Cruz as the only players with 35+ HR in each of the 3 seasons from 2017-19...Hit 20+ HR in each of the 6 seasons from 2014-19, including 45 in 2017 and 43 in 2018.
- Had 35+ HR and 100+ RBI in 2018 and 2019 with BOS... Is 1 of 9 Red Sox to record 35+ HR and 100+ RBI in a season multiple times, joining David Ortiz (7x), Manny Ramirez (5x), Jimmie Foxx (5x), Jim Rice (4x), Ted Williams (4x), Mo Vaughn (3x), Carl Yastrzemski (3x), and Tony Armas (2x).
- Has hit at least 1 HR against each of the 30 MLB teams, completing the list on 8/22/17 at NYM.
- His teams are 168-76 (.689) in games in which he has hit at least 1 HR...The Red Sox went 78-24 (.776) in such games from 2018-21.
- Holds the Red Sox record for most HR in a player's 1st season with the club (43 in 2018)...Holds the Sox' single-season record for HR before July (25 in 2018).
- Holds ARI franchise records for most HR (16) and RBI (36) in any calendar month (September 2017)... That is tied with Ralph Kiner (1949) for the NL record for most HR in a September...Holds the ARI franchise record for most HR after the All-Star break (29 in 2017).
- Is the only player ever with 5+ RBI in more than 1 game for multiple teams in a season (2017, ARI and DET) (source: Elias).
- Holds the Astros rookie record for most RBI in a calendar month (28 in August 2011).

- Recorded the majors' best AB/RBI ratio in both 2017 (4.15) and 2018 (4.38) (min. 300 AB).
- Led the majors against LHP in 2019 in HR (19), AVG (.404), OBP (.494), SLG (.887), and OPS (1.381)...Since 1974, his HR, SLG, and OPS vs. LHP marks in 2019 rank 1st among Red Sox in a season.
- Hit safely in 21 of the Sox' first 22 games in 2019, including each of the club's first 10...The only other player to hit safely in 21+ of the Sox' first 22 games is Eddie Bressoud in 1964 (21 of 22; source: Elias).
- Reached base safely in each of the Red Sox' first 22 games of 2019...Since 1967, the only other Red Sox to reach in each of the team's first 22 games are Manny Ramirez in 2001 (23) and Wade Boggs in 1983 (27).
- In 2018, hit 43 HR with 130 RBI, 111 runs scored, and a .330/.402/.629/1.031 batting line...According to Elias, only 2 other players in MLB history have hit .330+ with 43+ HR and 130+ RBI in their 1st season with a team: Babe Ruth (1920 NYY) and Jimmie Foxx (1936 BOS).
- In 2018, became the 3rd Red Sox ever to hit at least .330 with 40+ HR and 130+ RBI, joining Ted Williams (1949) and Jimmie Foxx (1936, '38).
- Reached base in 51 straight games at Fenway Park from 4/13-8/18/18, MLB's longest home on-base streak of 2018 and the 3rd-longest single-season streak in the venue's history (Ted Williams-69 in 1941, Joe Foy-54 in 1966).
- In 2018, became the 1st Red Sox since Ted Williams in 1946 to have more HR at the All-Star break than any member of the team had in the entire season prior... Mookie Betts led BOS with 24 HR in 2017; Martinez had 29 at the 2018 break.
- ln 119 games between DET and ARI in 2017, hit 45 HR with 104 RBI...Among players with 300+ AB, led the majors in SLG (.690) and AB/HR (9.60).
- In 2017, became the 5th player in MLB history to hit 40+ combined HR with multiple teams in a single season (also Adam Dunn in 2008, David Justice in 2000, Mark McGwire in 1997, and Greg Vaughn in 1996).
- In 2017 with ARI, became the 2nd-fastest player alltime to reach 20 HR with a new team (45th game), behind only Mark McGwire (42 with STL in 1997).
- 4 On 8/3/16 vs. CWS, hit the 1st pitch he saw in the 8th inning for a pinch-hit, go-ahead HR off Chris Sale.
- Recorded the 1st multi-homer game of his career on 6/21/15 at NYY, hitting 3 HR in the 12-4 win...Became the 1st visiting player ever to hit 3 HR at the current Yankee Stadium...Was also the 1st Tiger to hit 3 HR vs. NYY since Charlie Maxwell on 5/3/59 at Briggs Stadium.
- Opened 2014 spring training in the HOU organization before being released on 3/22...Signed by the Tigers as a minor league free agent on 3/24 and assigned to Triple-A Toledo to begin the season...His contract was purchased by the Tigers on 4/21, the same day he was named International League Player of the Week.
- Played for Leones del Caracas in the Venezuelan Winter League following the 2013 season.
- Had surgery following the 2012 season to remove the hook of the hamate bone in his left hand.
- Had his contract purchased by HOU on 7/30/11 and made his ML debut that day at MIL, collecting a pinch-hit RBI double in his 1st at-bat for his 1st hit... Hit his 1st homer and had 4 RBI on 8/3/11 vs. CIN.

HIGHEST SLUGGING % WITH RUNNERS IN SCORING **POSITION, 2014-21**

Rk.	Player	SLG
1.	Mike Trout	.663
2.	Nolan Arenado	.642
3.	J.D. Martinez	.592
	*Min. 500 PA with RISP	

200+ XBH AND 300+ RBI THROUGH FIRST 400 GAMES WITH THE RED SOX

Player	XBH	RBI	Seasons
Jimmie Foxx	204	379	1936-38
Ted Williams	219	347	1939-41
Manny Ramirez	230	327	2001-03
David Ortiz	230	348	2003-05
J.D. Martinez	201	301	2018-21

PICK A SIDE

From 2014-21, J.D. joined Mike Trout and Aaron Judge as the only players to record an OPS of at least .900 vs. both RHP and LHP (min. 500 PA vs. each):

Player	vs. LHP	vs. RHP
J.D. Martinez	1.004	.900
Mike Trout	.951	1.046
Aaron Judge	.977	.927

Postseason Career Highlights

- Has 9 HR and 30 RBI in 30 career postseason games for DET (2014), ARI (2017), and BOS (2018, '21).
- Is 1 of only 6 players in Postseason history with 25+ RBI and a .975+ OPS (see table on page 157).
- See next page for 2021 Postseason highlights.
- Among 49 players with at least 50 plate appearances for the Sox in the Postseason, ranks 5th in SLG (.585) and 6th in OPS (1.005).
- Let us the only player in DET history to hit a HR in each of their first 2 postseason games, and 1 of only 17 players in ML history to do so.
- Homered in each of the Sox' 3 rounds of the 2018 Postseason...Reached base in 13 of their 14 playoff games, posting a .300/.403/.520 batting line with 3 HR and a team-high 14 RBI (15-for-50, 10 BB).
- In Game 1 of the 2018 ALDS vs. NYY, gave the Sox a 3-0 lead with a 3-run HR off J.A. Happ in the 1st inning... Gave the Sox a 1-0 lead in Game 5 of the ALCS with a 3rd-inning HR off Justin Verlander.
- In 2018, became the 10th player in MLB history to record multiple RBI in each of his first 2 career World Series games...In Game 5, led off the 7th inning with a HR off Clayton Kershaw, giving BOS a 4-1 lead.
- Appeared in each of ARI's 4 Postseason games in 2017, going 3-for-4 with a HR in Game 1 of the NLDS at LAD.
- Appeared in all 3 games for the Tigers during the 2014 ALDS vs. BAL...Recorded an XBH and an RBI in each game, homering in Games 1 and 2...Hit a HR in his 1st postseason at-bat, joining Mickey Lolich as the only Tigers in franchise history to accomplish the feat.

PLAYERS TO HIT A GRAND **SLAM IN EACH LEAGUE IN** A SINGLE SEASON

Player (Year)	Teams
Greg Vaughn (1996)	MIL/SD
Will Clark (2000)	BAL/STL
Yoenis Céspedes (2015)	DET/NYM
J.D. Martinez (2017)	DET/ARI

Source: ESPN Stats & Info

PLAYERS TO HIT 40+ HR **IN A SEASON IN 120 GAMES OR FEWER**

Player (Season)	HR	G	HR/G
Matt Williams (1994)	43	112	0.384
J.D. Martinez (2017)	45	119	0.378
Ken Griffey Jr. (1994)	40	111	0.360
Hank Aaron (1973)	40	120	0.333

PLAYERS TO RECORD A 3-HR **GAME FOR 3 DIFFERENT TEAMS**

Player	Teams
Dave Kingman	NYM, CHC, OAK
J.D. Martinez	DET, ARI, BOS
Johnny Mize	STL, NYG, NYY
Alex Rodriguez	SEA, TEX, NYY
Mark Teixeira	TEX, ATL, NYY

MOST HR BY A RED SOX

	Player (Year)	HR	
1.	Jimmie Foxx (1936)	8	
T2.	Jackie Jensen (1955)	7	
T2.	J.D. Martinez (2019)	7	
T2.	Mike Napoli (2013)	7	
T2.	Manny Ramirez (2004, '06)	7	

Minor League Career Highlights

- Named a mid-season All-Star in 2009 (New York-Penn League), 2010 (South Atlantic League), and 2011 (Texas League)...Also named a post-season All-Star in 2010 (SAL) and 2011 (TL).
- In 2010, named Astros Minor League Player of the Year, as well as the South Atlantic League's MVP and Player of the Year...Led the league with a .362 AVG.
- In 2010, was named Lexington's Offensive Player. of the Month for April and for May, as well as Corpus Christi's Offensive Player of the Month for August.
- Named Topps Texas League Player of the Month for July 2011.
- Tabbed a league's Player of the Week on 8/3/09 (New York-Penn), 7/11/10 (South Atlantic), 7/4/11 (Texas), 7/18/11 (Texas), and 4/21/14 (International).

J.D. Martinez, Continued

APRIL POWERS

- In 2021, Martinez led MLB outright in HR (9) and RBI (25) at the start of play on May 1...The only other Red Sox to do that is Jimmie Foxx in 1940 (4 HR, 19 RBI).
- Martinez and Rafael Devers (7 HR, 21 RBI) became the first Sox teammates to each record at least 7 HR and 20 RBI in a season before May.
- Martinez became just the 4th Red Sox player to hit as many as 9 HR before May...He joined David Ortiz (10 in 2006), Hanley Ramirez (10 in 2015), and Manny Ramirez (9 in 2001).

2021 Highlights

- Earned his 4th All-Star selection (player ballot).
- Lied for the AL lead with a career-high 42 doubles.
- Led the Red Sox in doubles (42) and ranked 2nd in games (148), runs (92), hits (163), RBI (99), total bases (295), triples (tied, 3), SLG (.518), and OPS (.867).
- ♣ The Sox were 21-3 when he hit at least 1 HR.
- Made 113 starts at DH, 28 in LF, and 7 in RF...In his 113 games at DH, hit .306 with 26 HR and a .945 OPS.
- ♦ Was 1 of 14 AL players with 90+ RBI and 90+ runs.
- Had an OPS above .800 at home (.890), on the road (.840), in day games (.971), in night games (.807), vs. LHP (.826), vs. RHP (.889), with bases empty (.859), with runners on (.874), with 0 outs (.918), with 1 out (.806), and with 2 outs (.883).
- With RISP (min. 100 PA), ranked 5th in the AL in AVG (.336) and 13th in OPS (.981)...With RISP and 2 outs, ranked 5th in the AL in AVG (.349) and 3rd in SLG (.762) and OPS (1.200).

2021 Timeline

- Made his 4th consecutive Opening Day start for the Red Sox. all at DH.
- Recorded at least 1 XBH in each of his first 8 games, totaling 12 XBH during that span...His 12 XBH marked the most ever by an AL player in his first 8 games of a season (source: STATS).
- His season-opening XBH streak tied Sandy Alomar Jr. (1997) and Alex Rodriguez (2007) for the longest to begin a season in the modern era.
- Recorded at least 1 XBH in 9 consecutive games dating back to 2020, tied for the longest XBH streak in Red Sox history (6th time).
- Hit a walk-off 2-run double in the 12th inning on 4/6 vs. TB, giving the Sox a 6-5 win...Was the 1st walk-off hit of his career.
- Tied the Red Sox single-game HR record (3) on 4/11 at BAL...It was the 34th 3-HR performance in club history (25th player to do so).
- Let Became the 5th player ever with a 3-HR game with 3 different teams (see table on previous page).
- Named AL Player of the Week on 4/12...Hit .458/.500/1.125 with 4 2B, 4 HR, and 13 RBI in 8 games.
- Hit 2 HR on 4/30 at TEX, a 3-run HR in the 1st inning and solo HR in the 3rd inning...His HR in the 1st inning was his 200th in the AL.

MARTINEZ'S A.L. RANKINGS IN 2021

Stat	Rank	Stat Rank
		42 doubles T-1st
.518 SLG	14th	73 XBHT-6th
.867 OPS	13th	295 TB13th

PLAYERS TO HIT .275+ WITH 70+ XBH, 90+ RUNS, AND 90+ RBI IN 2021

AVG	XBH	R	RBI
.311	78	123	111
.309	73	95	100
.286	73	92	99
.282	73	99	97
.279	76	101	113
	.311 .309 .286 .282	.311 78 .309 73 . 286 73 .282 73	.311 78 123 .309 73 95 .286 73 92 .282 73 99

- In 32 games from Opening Day through 5/8, he led the majors in RBI (31) and runs scored (30) and tied for the lead in HR (10)...Joined Ted Williams (1955) as the only Red Sox with 10+ 2B, 10+ HR, 30+ RBI, and 30+ runs scored in their first 32 games of a season.
- Lithis 250th career HR on 5/20 at TOR, a go-ahead 2-run HR with 2 outs in the 9th inning.
- Recorded his 300th RBI with BOS in his 398th game with the club (5/29 vs. MIA)...The only players to record 300 RBI in fewer games with the Red Sox are Vern Stephens (312), Jimmie Foxx (325), Ted Williams (341), David Ortiz (347), and Manny Ramirez (350).
- Hit his 100th HR as a member of the Red Sox on 6/19 at KC...Became the 32nd player to hit 100 HR for Boston (Rafael Devers later became the 33rd).
- Reached safely in a career-best 29 consecutive games from 6/10-7/16, tied for the longest on-base streak by a Red Sox in 2021 (T-5th in MLB)...Recorded at least 1 hit in 25 of the 29 games.
- Posted a 13-game hitting streak from 6/10-24 (.273 AVG, 15-for-55), the longest by a Red Sox player in 2021.
- Recorded 21 RBI in 19 games from 6/18-7/9.
- ♣ In 29 games from 8/28 through the end of the season, hit .312 with an .899 OPS, 9 2B, 5 HR, and 20 RBI.
- Litta go-ahead 3-run HR in the 10th inning on 8/28 at CLE, giving the Sox their decisive lead.

POSTSEASON: In 9 games—all starts at DH—hit .344 (11-for-32) with a 1.135 OPS, 2 2B, 3 HR, and 10 RBI.

- Ranked among MLB Postseason leaders in RBI (T-6th, 10), SLG (6th, .688), and OPS (8th, 1.135).
- Missed the AL Wild Card Game and ALDS Game 1 after spraining his ankle in the regular season finale at WSH... Was not on the Sox' Wild Card roster.
- In his 2021 Postseason debut in ALCS Game 2, broke a 5-5 tie with a 3-run HR in the 5th inning, giving the Sox' their decisive lead.
- Hit a grand slam in the 1st inning of ALCS Game 2, giving the Sox a 4-0 lead...It was the 7th grand slam in Red Sox Postseason history...Was joined by Rafael Devers (2nd inning) as the only teammates to each hit a grand slam in the same Postseason game.
- Hit a 2-run HR in the 6th inning of ALCS Game 3, extending the Sox' lead to 11-3 in their 12-3 win.

MOST RBI IN FIRST 20 POSTSEASON GAMES AS A RED SOX

Rk.	Player	RBI
1.	J.D. Martinez	24
2.	David Ortiz	21
T3.	Rafael Devers	20
T3.	Nomar Garciaparra	20

MOST RBI IN PLAYER'S FIRST 30 POSTSEASON GAMES

Rk.	Player	RBI
1.	Lou Gehrig	35
2.	J.D. Martinez	30
T3.	Lance Berkman	28
T3.	Jim Edmonds	28
T3.	Eric Hosmer	28
T6.	Nelson Cruz	26
T6.	Rafael Devers*	26
T6.	Justin Turner	26
*	Has played in only 26 g	ames

PLAYERS WITH 25+ RBI AND A .975+ OPS IN THE POSTSEASON

Player	RBI	OPS	Games
Carlos Beltrán	42	1.021	65
Nelson Cruz	38	.979	50
Lou Gehrig	35	1.214	32
J.D. Martinez	30	.987	30
Albert Pujols	54	1.007	86
Babe Ruth	33	1.214	40

Personal

- Full name is Julio Daniel Martinez.
- Has 5 older sisters.
- Graduated from Flanagan High School in Pembroke Pines, FL...Won consecutive state titles in 2005-06... Selected by MIN in the 36th round of the 2006 June Draft (did not sign).
- Attended Division II Nova Southeastern University in FL after not receiving any Division I scholarship offers... As a junior in 2009, hit .428 with 15 HR and 57 RBI while setting the school's single-season record with 73 runs.

In the Community

- Attended Red Sox Winter Weekend in January 2020, signing autographs, posing for pictures with fans, and playing schoolyard games against teammates and fans.
- Visited patients at Walter Reed Medical Center in Washington, DC, in May 2019.
- While with DET, participated in the Tigers Dreams Come True, the Autographed Memorabilia Donation, and the Autographs for a Cause programs.
- Visited children from Nuestros Pequeños Hermanos Orphanage at the Tigers Dominican Academy in 2014.
- Attended Keeping Kids in the Game, the Detroit Tigers Winter Caravan, and TigerFest.

RED SOX POSTSEASON GRAND SLAMS

Player	Game
Troy O'Leary	1999 ALDS-G5 at CLE
Johnny Damon	2004 ALCS-G7 at NYY
J.D. Drew	2007 ALCS-G6 vs. CLE
David Ortiz	2013 ALCS-G2 vs. DET
Shane Victorino	2013 ALCS-G6 vs. DET
Jackie Bradley Jr.	2018 ALCS-G3 at HOU
J.D. Martinez	2021 ALCS-G2 at HOU
Rafael Devers	2021 ALCS-G2 at HOU
Kyle Schwarber	2021 ALCS-G3 vs. HOU

100+ HR AND 350+ RBI THROUGH FIRST 500 GAMES WITH THE RED SOX

HR	RBI	Seasons
138	486	1936-39
108	447	1939-42
105	479	1948-51
101	370	1996-2000
137	413	2001-04
137	444	2003-06
114	361	2018-21
	138 108 105 101 137 137	138 486 108 447 105 479 101 370 137 413 137 444

*Martinez has played 498 games with BOS entering 2022

JUST A FAN

J.D. grew up a Marlins fan. He attended games during the 1997 World Series, but he wasn't able to go when the Marlins returned to the Fall Classic in 2003 because he had to finish a school project.

On August 21, 2006, his 19th birthday, J.D. visited his sister, who was attending dental school at Boston University. They went to that day's Red Sox game against the Yankees, with Alex Cora starting at shortstop and going 1-for-4.

"I'VE NEVER HIT A BALL THIS WAY"

After recording a .650 OPS over 86 games with the Astros in 2013, J.D. visited hitting instructor Craig Wallenbrock in California during the off-season and transformed his swing. That winter, he recorded a 1957 OPS for Caracas in Venezuela, hitting a HR in his first game and adding 2 more in his second game. "I remember the first BP I took, I was like, "I've never hit a ball this way. This is different," J.D. said on NESN's *My Story*. "I knew I had changed, and I knew I made an adjustment. So it's like I have this little golden thing that no one can see but me. I'm like, 'Dude, just give me a chance. Please, let me play, give me the opportunity to show you guys." J.D. was released by the Astros on March 22, 2014, but he signed with the Tigers 2 days later. At the All-Star break in 2014, he was batting .346 with 13 HR and a 1.035 OPS for the Tigers.

2017

2018

2019

2020

2021

Lakeland

Toledo

DETROIT

ARIZONA

BOSTON

BOSTON

BOSTON

BOSTON

Major League Totals

Minor League Totals

Red Sox Totals

J.D. Martinez, Continued

J.D. Martinez's Career Record

.375

.067

305

.302

.213 54 211 22 45 16 0 7 27 0 2 2 22 59 1 0 .291 .389 .680

330 150

.304 146

.286 148

.297 498

.290 1270 4753

.328 357 1352

57

62 232

8 2

15

200 38 61 13 2 16 39 0

569 111 188 37 2 43 130 0

575 98 175 33

570 92 163 42 3 28 99 0

1925 323 571 128 7 114 361

1

1

47 70

714 1376

228 443

MARTINEZ TIES MAJOR LEAGUE RECORD WITH 4 HR IN A SINGLE GAME

On 9/4/17 at LAD, Martinez became the 18th player in MLB history (and 1st in ARI history) to hit 4 HR in a game, homering in the 4th (off Rich Hill), 7th (Pedro Báez), 8th (Josh Fields), and 9th (Wilmer Font) innings.

- Became the 1st player since 1900 to homer in the 7th, 8th, and 9th innings of the same game (source: Elias)...Was later joined by Kris Bryant (5/17/19 at WSH).
- 🦶 It marked the 1st time a player had more HR than the opponent had hits (3) (source: ESPN Stats & Info).
- Became the 3rd player to hit 4 HR against 4 different pitchers in a game, the 1st since Joe Adcock in 1954.

YEAR	CLUB	AVG	G	AB	R	Н	2B	3B	HR	RBI	SH	SF	НВ	BB	SO	SB	CS	OBP	SLG	OPS
2009	Greeneville	.403	19	77	17	31	9	1	5	23	0	0	1	5	14	0	0	.446	.740	1.186
	Tri-City	.326	53	187	25	61	15	2	7	33	0	3	3	15	30	1	0	.380	.540	.920
2010	Lexington	.362	88	348	83	126	31	3	15	64	0	1	11	33	55	3	0	.433	.598	1.031
	Corpus Christi	.302	50	189	24	57	9	1	3	25	0	1	2	15	42	2	2	.357	.407	.764
2011	Corpus Christi	.338	88	317	50	107	25	1	13	72	0	7	4	42	55	- 1	0	.414	.546	.960
	HOUSTON	.274	53	208	29	57	13	0	6	35	0	3	2	13	48	0	1	.319	.423	.742
2012	HOUSTON	.241	113	395	34	95	14	3	11	55	0	2	1	40	96	0	2	.311	.375	.686
	Oklahoma City	.233	23	90	6	21	6	0	0	4	0	1	0	4	17	0	1	.263	.300	.563
2013	HOUSTON	.250	86	296	24	74	17	0	7	36	0	3	0	10	82	2	0	.272	.378	.650
	Corpus Christi	.300	5	20	1	6	2	0	1	5	0	0	0	0	1	0	0	.300	.550	.850
2014	Toledo	.308	17	65	16	20	3	1	10	22	0	0	3	3	17	2	0	.366	.846	1.212
	DETROIT	.315	123	441	57	139	30	3	23	76	0	6	3	30	126	6	3	.358	.553	.911
2015	DETROIT	.282	158	596	93	168	33	2	38	102	0	3	5	53	178	3	2	.344	.535	.879
2016	DETROIT	.307	120	460	69	141	35	2	22	68	0	5	3	49	128	- 1	2	.373	.535	.908
	Toledo	.278	8	36	3	10	3	0	0	5	0	0	1	1	11	- 1	0	.316	.361	.677

0

29 65

36 105 0

837

13

104

0 0 0 0

0 2 6

0 29

0 24

4 69 146 6 1 402 629

4 72 138 2 0 .383 .557 .939

3 55 150 0 0 .349 .518 .867

27 466 1279

25 120 249

13 218 493

54

74

2 0 .388

10

1

7

0 45

0 .375 .875 1.250

0 .366 .741 1.107

25 11 .353

3 .389

.369 .548 .917

0 .167

.267 .434

.528 .881

.542 .931

.630 1.018

1.031

2006: Selected by the Minnesota Twins in the 36th round of the June Draft (did not sign); 2009: Signed by the Houston Astros as a 20th-round selection in the June Draft (signed by Greg Brown); 2013: On disabled list with a right knee sprain, 4/20-5/6; On disabled list with a left wrist sprain, 7/27-9/12; 2014: Signed by the Detroit Tigers as a minor league free agent, 3/24; 2016: On disabled list with a non-displaced fracture of the radial neck at the right elbow, 6/17-8/2; 2017: On disabled list with a sprained right foot, 3/30-5/11; Acquired by the Arizona Diamond-backs in exchange for INFs Dawel Lugo, Sergio Alcántara, and Jose King, 7/18; 2018: Signed by the Boston Red Sox as a free agent, 2/26; 2021: On the COVID-19 Related Injured List, 4/10-11

20 266

9 56 257 0 14



Post	season Re	AVG	G	AB	R	н	2B	3B	HR	RBI	SH	SF	НВ	BB	SO	SB	cs	OBP	SLG	OPS
		.303	30	109	14	33	5	0	9	30	0	2	1	16	31	0	1	.391	.596	.987
Wild	Card Reco	rd																		
YEAR	CLUB	AVG	G	AB	R	н	2B	3B	HR	RBI	SH	SF	НВ	BB	SO	SB	CS	OBP	SLG	OPS
2017	ARI vs. COL	.000	1	4	1	0	0	0	0	0	0	0	0	1	2	0	0	.200	.000	.200
2021	BOS vs. NYY						[oid No	t Play											
Wild C	Card Totals	.000	1	4	1	0	0	0	0	0	0	0	0	1	2	0	0	.200	.000	.200
Divi	sion Series	Reco	ord																	
YEAR	CLUB	AVG	G	AB	R	Н	2B	3B	HR	RBI	SH	SF	НВ	BB	SO	SB	CS	OBP	SLG	OPS
2014	DET vs. BAL	.250	3	12	2	3	1	0	2	5	0	0	0	0	4	0	0	.250	.833	1.083
2017	ARI vs. LAD	.364	3	11	1	4	0	0	1	1	0	0	0	0	4	0	0	.364	.636	1.000
2018 2021	BOS vs. NYY	.357 .467	4	14 15	1	5 7	0	0	1	6 4	0	2	0	3	0	0	0	.421 .467	.571 .733	.992 1.200
	BOS vs. TB on Series Totals		3 13	52	5	19	2	0	5	16	0	2	0	0 3	1	0	0	.467		1.200 1.078
DIVISIO	un series iotais	.303	13	32	3	19		U	,	10	U		U	3	9	U	U	.300	.032	1.076
Leag	gue Champ	ionsl	nip S	eries	Re	cord	ŀ													
YEAR	CLUB	AVG	G	AB	R	Н	2B	3B	HR	RBI	SH	SF	HB	BB	SO	SB	cs	OBP	SLG	OPS
2018	BOS vs. HOU	.278	5	18	3	5	1	0	1	3	0	0	0	4	4	0	0	.409	.500	.909
2021	BOS vs. HOU	.235	6	17	3	4	1	0	2	6	0	0	1	5	9	0	0	.435	.647	1.082
LCS To	otals	.257	11	35	6	9	2	0	3	9	0	0	1	9	13	0	0	.422	.571	.993
Wor	ld Series R	ecor	b																	
YEAR	CLUB	AVG	G	AB	R	Н	2B	3B	HR	RBI	SH	SF	HB	BB	SO	SB	cs	OBP	SLG	OPS
2018	BOS vs. LAD	.278	5	18	2	5	1	0	1	5	0	0	0	3	7	0	1	.381	.500	.881
AII-S	Star Game	Reco	rd																	
YEAR	CLUB	AVG	G	AB	R	Н	2B	3B	HR	RBI	SH	SF	HB	BB	SO	SB	CS	OBP	SLG	OPS
2015	AL at CIN	.000	1	1	0	0	0	0	0	0	0	0	0	0	0	0	0	.000	.000	.000
2018	AL at WSH	.500	1	2	0	1	0	0	0	0	0	0	0	0	1	0	0	.500	.500	1.000
2019	AL at CLE	.000	1	2	0	0	0	0	0	0	0	0	0	0	1	0	0	.000	.000	.000
2021	AL at COL	.000	1	2	0	0	0	0	0	0	0	0	0	0	2	0	0	.000	.000	.000
AII-Sta	ar Game Totals	.143	4	7	0	1	0	0	0	0	0	0	0	0	4	0	0	.143	.143	.286
Care	er Fielding	Rec	ord																	
POS	PCT. G	GS	PO	Α		E	TC	DP												
OF	.983 849	835	1438	51	2	25 1	514	12												

Career Single-Game Highs

HITS: 4, 12x, last 8/11/21 vs. TB; **DOUBLES**: 3, 6/14/16 at CWS; **HOME RUNS**: 4, 9/4/17 for ARI at LAD; **RBI**: 7, 8/23/19 at SD; **RUNS SCORED**: 4, 3x, last 4/11/21 at BAL; WALKS: 4, 2x, last 8/3/19 at NYY; STRIKEOUTS: 5, 2x, last 6/18/19 at MIN (17 innings); STOLEN BASES: 1, 25x, last 9/18/20 vs. NYY; HITTING STREAK: 14, 2x, last 8/9-24/16; EJECTIONS (1): 8/27/16 vs. LAA (HP, Mike Everitt)

Home Run Notes

MULTI-HOME RUN GAMES (17); 4-HOME RUN GAMES (1): 9/4/17 for ARI at LAD; 3-HOME RUN GAMES (2): 6/21/15 at NYY; 4/11/21 at BAL; 2-HOME RUN GAMES (14): 5/13/17 for DET at LAA; 5/16/17 for DET vs. BAL; 7/26/17 for ARI vs. ATL; 8/27/17 for ARI vs. SF; 9/10/17 for ARI vs. SD; 5/20/18 vs. BAL; 7/24/18 at BAL; 8/11/18 at BAL-G2; 5/12/19 vs. SEA; 5/27/19 vs. CLE; 6/14/19 at BAL; 8/9/19 vs. LAA; 8/23/19 at SD; 4/30/21 at TEX; LEADOFF (0); GRAND SLAMS (7): 6/14/12 at SF off Barry Zito; 6/16/14 vs. KC off Donnie Joseph; 5/16/17 for DET vs. BAL off Brad Brach; 7/27/17 for ARI at STL off Luke Weaver; 9/26/17 for ARI vs. SF off Matt Moore; 4/11/18 vs. NYY off Masahiro Tanaka; 8/12/20 vs. TB off Aaron Slegers; PINCH-HIT (2): 5/19/14 at CLE off Cody Allen; 8/3/16 vs. CWS off Chris Sale; EXTRA-INNING (2): 9/16/15 at MIN off Brian Duensing (12th inning); 8/28/21 at CLE (10th inning); GAME-ENDING (0); INSIDE-THE-PARK (0)

Major League Firsts

GAME: 7/30/11 at MIL (pinch hitter, 8th inning); HIT: 7/30/11 at MIL off Marco Estrada (double, 8th inning); HOME RUN: 8/3/11 vs. CIN off Dontrelle Willis (2-run, 1st inning); GAME-ENDING RBI: 6/15/14 vs. MIN off Casey Fien (sac fly, 9th inning)

BRYAN MATA

Bats: Right • Throws: Right • Height: 6-3 • Weight: 229

Opening Day Age: 22 • MLB Service: None

Born: 5/3/1999 in Maracay, Aragua, VZ

Resides: Maracay, Aragua, VZ

Acquired: Signed as an international free agent on 1/27/2016

Contract Status: Signed through 2022



- Entering his 7th professional season, his 3rd in Major League Spring Training camp.
- Added to the Red Sox' 40-man roster on 11/20/20.
- Missed the entire 2021 season due to injury requiring Tommy John surgery on his right elbow...The procedure was performed on 4/14/21 by Dr. Neal ElAttrache at the Kerlan-Jobe Institute in Los Angeles, CA.
- Ranked by Baseball America and MLB.com as one of the Red Sox' top 10 prospects entering 2018 (No. 4, 4), 2019 (No. 6, 8), 2020 (No. 4, 4), 2021 (No. 4, 7), and 2022 (8, 8).
- Rated by Baseball America as having the best control among Sox prospects in 2018, best changeup in 2019, best fastball in 2021, and best slider in 2022.
- Leach of his 69 minor league appearances in the regular season has been as a starter.
- Has consistently been one of the youngest players in his league, including as an 18-year-old with Low-A Greenville in 2017.
- Pitched for the World team in the 2018 SiriusXM All-Star Futures Game at Nationals Park (1.0 IP. 0 R).

Additional Career Highlights

- Spent the 2020 season at the Red Sox' Alternate Training Site...At 21 years old, was the youngest pitcher in the Club Player Pool.
- Made 21 starts between High-A Salem and Double-A Portland in 2019, going 7-7 with a 3.43 ERA (40 ER/105.0 IP)...Opened the season with Salem and posted a 1.75 ERA (10 ER/51.1 IP) with a .201 opponent AVG in 10 starts...Transferred to Double-A Portland on 6/30/19.

BASEBALL AMERICA TOP RED SOX PITCHING PROSPECTS

Overall	Pitcher	Throws
5.	Brayan Bello	RHP
8.	Bryan Mata	RHP
9.	Josh Winckowski	RHP
10.	Jay Groome	LHP

- In his final 2 starts of 2019, allowed 2 runs in 6.0 IP. on 8/26 at Binghamton, then gave up 1 hit in 7.0 scoreless innings on 8/31 vs. New Hampshire (9 SO).
- Following the 2019 regular season, appeared in 8 games for Peoria in the Arizona Fall League and held opponents to a .156 AVG (5-for-32).
- Named Red Sox Minor League Starting Pitcher of the Month for June 2017 as an 18-year-old with Low-A Greenville...Helped the Drive win the South Atlantic League title, making 2 starts in the postseason.
- In his career, has held RHH to a .210 AVG/.578 OPS (129-for-614, 6 HR).

Personal

Full name is Bryan Eduardo Mata.

In the Community

As part of the Red Sox Rookie Development Program, visited patients at Boston Children's Hospital on 1/15/20.

Bryan Mata's Career Record

YEAR	CLUB	W-L	ERA	G-GS	CG-SHO	sv	IP	н	R	ER	HR	HB	BB	SO	SO/9	WHIP	AVG
2016	DSL Red Sox2	4-4	2.80	14-14	0-0	0	61.0	54	23	19	2	2	19	61	9.00	1.20	.242
2017	Greenville	5-6	3.74	17-17	1-1	0	77.0	75	34	32	3	7	26	74	8.65	1.31	.259
2018	Salem	6-3	3.50	17-17	0-0	0	72.0	58	33	28	1	12	58	61	7.63	1.61	.229
2019	Salem	3-1	1.75	10-10	0-0	0	51.1	38	18	10	1	7	18	52	9.12	1.09	.201
	Portland	4-6	5.03	11-11	0-0	0	53.2	54	32	30	6	4	24	59	9.89	1.45	.271
2020							0	id Not	Pitch								
2021							0	id Not	Pitch								
Minor	League Totals	22-20	3.40	69-69	1-1	0	315.0	279	140	119	13	32	145	307	8.77	1.35	.242

2016: Signed by the Boston Red Sox as an international free agent, 1/27 (signed by Eddie Romero and Alex Requena)

CHRIS MURPHY

Bats: Left • Throws: Left • Height: 6-1 • Weight: 175

Opening Day Age: 23 • MLB Service: None

Born: 6/5/1998 in Mission Hills, CA

Resides: Granada Hills. CA

Acquired: Selected in the 6th round of the 2019 June Draft

Contract Status: Signed through 2022



Non-Roster Invitee

Career Highlights

- Enters his 4th professional season, his 1st in ML Spring Training camp.
- Land Enters 2022 ranked by Baseball America as the Red Sox' No 12 prospect and No. 6 pitching prospect...Also began the season ranked as one of the Red Sox' top prospects in 2020 (No. 14) and '21 (No. 15).
- Owns a 3.35 ERA (50 ER/134.1 IP) over 30 career starts.
- Has held opposing LHH to a .144 AVG (19-for-132).
- In 2021, was twice named to MLB Pipeline's Prospect Team of the Week (8/16-22 and 9/6-12).
- Among the 117 New York-Penn League pitchers who threw 30.0+ innings in 2019, ranked 2nd in ERA (1.08) and 10th in WHIP (0.90)...Allowed only 1 HR and held opponents to a .197 AVG (23-for-117).
- Allowed 0 ER in 8 of his 10 starts with Lowell in 2019, including 5 straight from 8/2-24 (19.1 IP).

2021 Highlights

- Made 21 appearances (20 starts) between High-A Greenville (14 GS) and Double-A Portland (7 G/6 GS), his first experience at both levels.
- Allowed 6 ER in 0.1 IP in his final outing of the season (9/15 at Hartford), his lone relief appearance of 2021...In his 20 starts, was 8-5 with a 4.10 ERA (46 ER/101.0 IP).
- Entered 2021 ranked by Baseball America as the Red Sox' No. 15 prospect, then improved to No. 11 in BA's midseason rankings.
- Twice named to MLB Pipeline's Prospect Team of the Week (8/16-22 and 9/6-12).
- Ranked among Sox minor leaguers in strikeouts (5th, 128), innings pitched (5th, 101.1), wins (T-4th, 8), and starts (T-9th, 20).
- Named Red Sox Minor League Pitcher of the Month for June after posting a 1.66 ERA (4 ER/21.2 IP) over 4 starts.
- Promoted to Double-A Portland on 7/31, where he spent the remainder of the season.

BASEBALL AMERICA TOP **RED SOX PITCHING PROSPECTS**

Overall	Pitcher	Throws
5.	Brayan Bello	RHP
8.	Bryan Mata	RHP
9.	Josh Winckowski	RHP
10.	Jay Groome	LHP
11.	Brandon Walter	LHP
12.	Chris Murphy	LHP

- Threw a career-high 7.0 scoreless innings and allowed 1 hit on 8/17 vs. Binghamton (1 BB, 7 SO), earning Double-A Northeast Pitcher of the Week and MLB Pipeline Prospect Team of the Week honors for 8/16-22.
- Recorded a career-high-tying 11 SO over 6.0 scoreless innings on 9/10 vs. Binghamton (2 H), earning a selection to MLB Pipeline's Prospect Team of the Week for 9/6-12.

Personal

- Full name is Christopher Michael Murphy...Nicknamed "Murph."
- Graduated from Granada Hills (CA) High School, where he threw 2 no-hitters.
- Pitched at the University of San Diego from 2017-19, going 13-12 with a 3.98 ERA and 267 SO in 214.2 IP over 43 appearances (37 starts).
- In 2017 as a freshman, named a Collegiate Baseball. Freshman All-American and All-West Coast Conference Honorable Mention...Also named to the West Coast Conference All-Freshman team.
- Pitched for Brewster of the Cape Cod Baseball League in the summer of 2018.

Chris Murphy's Career Record

YEAR	CLUB	W-L	ERA	G-GS	CG-SHO	SV	IP	Н	R	ER	HR	НВ	BB	SO	SO/9	WHIP	AVG
2019	Lowell	0-1	1.08	10-10	0-0	0	33.1	23	6	4	1	3	7	34	9.18	0.90	.197
2020			Did Not Plav														
2021	Greenville	5-3	4.21	14-14	0-0	0	68.1	62	36	32	17	4	23	81	10.67	1.24	.240
	Portland	3-2	5.45	7-6	0-0	0	33.0	30	21	20	4	1	13	47	12.82	1.30	.242
Minor	League Totals	8-6	3.74	31-30	0-0	0	134.2	115	63	56	22	8	43	162	10.83	1.17	.230

2019: Signed by the Boston Red Sox as a 6th-round selection in the June Draft (signed by JJ Altobelli)

61 KALEB ORT

Bats: Right • Throws: Right • Height: 6-4 • Weight: 233

Opening Day Age: 30 • MLB Service: 5 days

Born: 2/5/1992 in Grand Rapids, MI

Resides: Lowell, MI

Acquired: Selected in the Triple-A phase

of the 2020 Rule 5 Draft

Contract Status: Signed through 2022



Non-Roster Invitee

Career Highlights

- Let Tiple-A phase of the 2020 Rule 5 Draft.
- Lis attending ML Spring Training camp for the 2nd consecutive season.
- ♣ In 66 career Triple-A appearances, has posted a 3.43 ERA with 12.93 SO/9.0 IP (78.2 IP. 30 ER. 113 SO).
- Las averaged at least 10.0 SO/9.0 IP with every minor league team he has played for.
- In his minor league career, has held LHH to a .227 AVG/.679 OPS and RHH to a .199 AVG/.562 OPS.
- Las allowed only 7 HR in 177.0 IP in the minors (0.36 HR/9.0 IP).
- Made his professional debut in 2016 with Joliet in the independent Frontier League.
- Signed by ARI as a non-drafted free agent on 9/23/16 but did not pitch in the Diamondbacks system before being released on 3/21/17.
- Signed by the Yankees as a minor league free agent on 5/16/17 and spent the 2017-20 seasons in the NYY organization.

2021 Highlights

- Made his ML debut with the Red Sox, but spent the majority of 2021 with Triple-A Worcester.
- Appeared in relief on 9/13 at SEA (0.1 IP, 1 H, 1 BB), his lone ML appearance...Was selected to the ML roster on 9/10 and returned to the Worcester roster on 9/14.
- Led Red Sox minor leaguers in appearances (42) and saves (19), both career highs.
- Led Triple-A East in saves (T-4th in MiLB).
- 4 30 of his 42 appearances were scoreless...Recorded at least 1 SO in 36 of his appearances.
- Named Red Sox Minor League Relief Pitcher of the Month for May...Allowed just 1 unearned run across 9 outings (10.0 IP, 6 H, 4 BB, 15 SO)...Did not allow a run in 7 consecutive outings from 5/9-29 (8.0 IP).
- Held RHH to a .175 AVG/.495 OPS (18-for-103, 5 XBH).

Personal

- Full name is Kaleb James Ort.
- Attended Lowell (MI) High School.
- Graduated in 2014 from Aquinas College (Grand Rapids, MI)...Pitched for the Saints from 2011-14, but tore the UCL in his right arm as a senior...Elected to rehab in 2015 rather than have surgery.

Kaleb Ort's Career Record

YEAR	CLUB	W-L	ERA	G-GS	CG-SHO	SV	IP	Н	R	ER	HR	HB	BB	SO	SO/9	WHIP	AVG
2016	Joliet (IND)	3-4	6.05	20-12	0-0	1	61.0	62	42	41	8	4	42	61	9.00	1.70	-
2017	Joliet (IND)	0-0	0.00	1-0	0-0	0	2.0	1	0	0	0	0	0	3	13.50	0.50	-
	Pulaski	2-0	0.63	12-0	0-0	8	14.1	5	1	1	0	1	4	23	14.44	0.63	.111
	Staten Island	1-0	2.31	8-0	0-0	2	11.2	7	4	3	0	1	5	16	12.34	1.03	.171
2018	Tampa	1-1	6.04	13-0	0-0	0	22.1	22	18	15	1	0	20	27	10.88	1.88	.250
	Trenton	1-1	2.18	22-0	0-0	3	33.0	23	10	8	0	0	22	42	11.45	1.36	.193
2019	Staten Island	1-0	0.00	2-0	0-0	0	3.0	0	0	0	0	0	1	7	21.00	0.33	.000
	Trenton	1-0	2.57	9-0	0-0	2	14.0	11	4	4	0	0	3	20	12.86	1.00	.220
	Scranton/WB	4-0	4.05	24-0	0-0	2	33.1	29	17	15	2	2	24	51	13.77	1.59	.236
2020								oid Not	Play								
2021	Worcester	1-3	2.98	42-0	0-0	19	45.1	40	19	15	4	5	20	62	12.31	1.32	.233
	BOSTON	0-0	0.00	1-0	0-0	0	0.1	1	0	0	0	0	1	0	0.00	6.00	.500
Major	League Totals	0-0	0.00	1-0	0-0	0	0.1	1	0	0	0	0	1	0	0.00	6.00	.500
Minor	League Totals	12-5	3.10	132-0	0-0	36	177.0	137	73	61	7	9	99	248	12.61	1.33	.212
Indepe	endent Lg. Totals	3-4	5.86	21-12	0-0	1	63.0	63	42	41	8	4	42	64	9.14	1.67	-

2016: Signed by the Arizona Diamondbacks as a non-drafted free agent, 9/23; 2017: Signed by the New York Yankees as a minor league free agent, 5/16; 2020: Selected by the Boston Red Sox in the Triple-A phase of the Rule 5 Draft, 12/10

Career Single-Game Highs

INNINGS: 0.1, 9/13/21 at SEA; STRIKEOUTS: N/A; HITS: 1, 9/13/21 at SEA; RUNS: N/A; EARNED RUNS: N/A; WALKS: 1, 9/13/21 at SEA; HOME RUNS: N/A; EJECTIONS (0); SCORELESS INNINGS STREAK: 0.1, 9/13/21-present

Major League Firsts

APPEARANCE: 9/13/21 at SEA (0.1 IP, entered to start 8th inning); STRIKEOUT: N/A; WIN: N/A; SAVE: N/A



Bats: Left • Throws: Left • Height: 6-4 • Weight: 215 Opening Day Age: 33 • MLB Service: 7 years, 151 days

Born: 11/6/1988 in Ladner, BC

Resides: Eau Claire, WI

Acquired: Signed as a free agent on 12/1/2021

Contract Status: Signed through 2022

(club option for 2023-24)



- Enters his 12th professional season, his 1st with BOS.
- Originally signed by SEA as a 4th-round selection in the 2010 June Draft...Made his ML debut in September 2013 and his 1st Opening Day roster in 2014.
- Is 57-33 with a 3.59 ERA (301 ER/754.2 IP) in 137 career appearances (all starts) for the Mariners (2013-18, '21) and Yankees (2019-20).
- Missed most of the 2020-21 seasons due to injury... Underwent Tommy John surgery on 4/13/21.
- In his last full season (2019 with NYY), set career highs in wins (15) and starts (29) and averaged 11.11 SO/9.0 IP, marking a new Yankees single-season record (min. 150.0 IP, since broken).
- Made at least 20 starts in each of the 4 seasons from 2016-19, including a career-high 29 in 2019.
- Posted a 3.90 ERA or lower in each of his first 7 ML seasons (2013-19)...Ranked 10th among ML lefties with a 3.50 ERA during that span (min. 500.0 IP).
- Threw a no-hitter on 5/8/18 at TOR (see box on right).

Awards and Records

- Named the 2017 Mariners Pitcher of the Year by the Seattle chapter of the BBWAA.
- Won the 2018 James Tip O'Neill Award, presented annually by the Canadian Baseball Hall of Fame and Museum to the Canadian player judged to have excelled in individual achievement and team contribution while adhering to baseball's highest ideals.
- Non the 2018 Best of B.C. Award, presented by the Province of British Columbia to the individual or team thought to have best represented B.C., nationally or internationally, in either a professional or amateur sport.
- Named AL Pitcher of the Month for July 2017.
- Named AL co-Player of the Week for 5/7-13/18, with CLE's Francisco Lindor.
- Is the only Mariners pitcher to earn 6 wins in a calendar month (6-0 in July 2017).
- Let 1 of only 6 pitchers in Mariners history (and the most recent) to strike out 200+ batters in a season (208 in 2018)...His 42 BB are the fewest by a SEA pitcher during a 200-strikeout season.
- Owns the longest season-opening scoreless streak in SEA history (23.0 IP, 2017)...Also had a 21.0-inning scoreless streak from 7/9-8/4/17...Was the 3rd SEA pitcher with multiple scoreless streaks of 20.0+ IP in the same season (also Hisashi Iwakuma-2013 and Freddy García-2001).

BIG MAPLE

Paxton got the nickname "Big Maple" in 2017 while pitching for the Mariners. After the left-hander threw 7.0 scoreless innings at DET on 4/26, bench coach Tim Bogar assigned the nickname that would soon be endorsed by SEA manager Scott Servais. The name stems from the maple leaf tattoo Paxton has on his right forearm, representing his Canadian roots.

HIGHEST STRIKEOUT % BY LHP.

2010 21 (111114: 300:0 11)									
Rk.	Pitcher	SO%							
1.	Chris Sale	33.1							
2.	Robbie Ray	30.8							
3.	Blake Snell	28.8							
4.	James Paxton	28.5							
5.	Clayton Kershaw	28.1							

HIGHEST SO/BB RATIO BY LHP. 2016-21 (MIN. 500.0 IP)

		,
Rk.	Pitcher	SO/BB
1.	Clayton Kershaw	6.60
2.	Chris Sale	6.13
3.	Hyun Jin Ryu	4.19
4.	James Paxton	4.19
5.	Madison Bumgarner	3.86

NO-HITTER

Paxton threw a no-hitter on 5/8/18 at TOR (7 SO, 3 BB), his 1st career complete game. He became the 5th Mariners pitcher to throw a no-hitter (6th occurrence in franchise history).

- Born in Ladner, British Columbia, Paxton became the 1st Canadian-born pitcher to throw a no-hitter in Canada. He was the 2nd Canadian-born pitcher overall to throw a no-hitter, joining the Philadelphia A's Dick Fowler in 1945.
- Paxton needed just 99 pitches to complete the no-hitter. He was the 12th pitcher to throw a no-hitter in fewer than 100 pitches since 1988.

James Paxton, Continued

MOST STARTS WITH 10+ STRIKEOUTS, LHP FROM 2018-21									
Rk.	Pitcher	Starts							
1.	Chris Sale	25							
2.	Robbie Ray	19							
3.	Blake Snell	18							
4.	James Paxton	14							
5.	Andrew Heaney	13							

LOWEST ERA BY LHP, 2013-19 (MIN. 500.0 IP)										
Rk.	Pitcher	ERA								
1.	Clayton Kershaw	2.19								
2.	Hyun Jin Ryu	2.98								
3.	Chris Sale	3.06								
4.	Madison Bumgarner	3.10								
5.	Rich Hill	3.17								
6.	Blake Snell	3.24								
7.	Jon Lester	3.398								
8.	Alex Wood	3.400								
9.	David Price	3.402								
10.	James Paxton	3.50								

Additional Career Highlights

- Ranks 10th on SEA's all-time strikeout list (619).
- In 2018, tied 7 other pitchers for the ML lead in complete games (2).
- Recorded 10+ SO 8 times in 2018...Became the 3rd SEA pitcher with at least 8 double-digit SO efforts in a season, joining Randy Johnson (6x) and Mark Langston (2x).
- Recorded a career-high 16 SO over 7.0 scoreless IP on 5/2/18 vs. OAK, tied for the highest SO total in the majors in 2018...Were the most SO by a SEA pitcher since Randy Johnson had 19 on 8/8/97 vs. CWS...Joined Johnson (twice) as the 2nd SEA pitcher to record 16+SO in a scoreless outing of 7.0+ IP.
- Became the 1st AL pitcher to record 16+ SO and throw a no-hitter in the same season since TEX's Nolan Ryan did so in the same game on 5/1/91 vs. TOR.
- List 1 of 6 pitchers in the Live Ball Era (since 1920) to throw 6.0+ scoreless innings in each of his first 3 starts in a season, doing so in April 2017...The others are Jordan Zimmermann (2016), Woody Williams (2003), Tommy Greene (1991), Luis Tiant (1966), and Harry Brecheen (1948).
- Let Had 4 SO in the 1st inning on 9/6/16 vs. TEX...Was the 4th SEA pitcher with 4 SO in an inning, joining Félix Hernández (2010), Kaz Sasaki (2003), and Matt Young (1990).
- Local Did not allow a HR over his final 10 starts in 2014 (57.2 IP).

A.L. PITCHERS WITH 200+ STRIKEOUTS AND 50 OR FEWER WALKS IN A SINGLE SEASON, 2018-21

Pitcher	Seasons
Gerrit Cole	2 (2019, '21)
Justin Verlander	2 (2018-19)
Chris Sale	2 (2018-19)
José Berríos	1 (2021)
Matthew Boyd	1 (2019)
Shane Bieber	1 (2019)
James Paxton	1 (2018)
Luis Severino	1 (2018)
Corey Kluber	1 (2018)
Carlos Carrasco	1 (2018)

Paxton recorded 208 SO and 42 BB over 28 starts for SEA in 2018. He is 1 of 3 LHP with 200+ SO and 50 or fewer BB in a single season since 2018, joining Chris Sale and Matthew Boyd.

Postseason Highlights

- Is the all-time Postseason strikeout leader among Canadian-born pitchers (20, next: John Axford-18).
- Made his Postseason debut in 2019 with NYY, going 1-0 with a 3.46 ERA (5 ER/13.0 IP) in 3 starts.
- Recorded 20 SO during the 2019 Postseason...Was the 3rd Yankees pitcher to record 20+ SO in his first 3 career Postseason starts, joining Red Ruffing (22 from 1932-36) and Monte Pearson (20 from 1936-38).
- Started Game 1 of the 2019 ALDS vs. MIN, a 10-4 Yankees win (4.2 IP, 3 R, 8 SO)...Became the 4th Yankee with 8+ SO in his Postseason debut, joining Dave Righetti (10 in 1981), Lefty Gomez (8 in 1932), and Red Ruffing (10 in 1932).
- Land Started Games 2 and 5 of the ALCS against HOU... In Game 5, a 4-1 win for NYY, Paxton struck out 9 and allowed 1 run over 6.0 IP at Yankee Stadium.

Minor League Career Highlights

- Pitched for Peoria in the Arizona Fall League following the 2012 and '15 seasons...Named a 2012 AFL Rising Star.
- Larned MiLB.com Organization All-Star honors with SEA in 3 consecutive seasons (2011-13).
- Selected as a 2011 Midwest League mid-season All-Star with Single-A Clinton.
- ♣ Earned MiLB Pitcher of the Week honors 3 times... Received the award twice with Double-A Jackson in the Southern League (8/1-7/11, 4/5-15/12) and once with Triple-A Tacoma in the Pacific Coast League (6/17-23/13).
- Ranked by *Baseball America* as one of the Mariners' top prospects in 2012 (No. 3), '13 (No. 4), and '14 (No. 3)...In each of those seasons, was ranked by *BA* as a top-100 prospect in baseball: No. 52 in 2012, No. 87 in '13, and No. 99 in '14...Rated by *BA* as a having the best curveball among SEA minor leaguers in each season from 2012-14.
- Selected to the World team for the 2011 All-Star Futures Game at Chase Field in Phoenix. AZ.
- Made his professional debut in 2010 with Grand Prairie of the independent American Association.

James Paxton, Continued

WINNING WAYS

James was the only pitcher from 2016-21 to win 7+ consecutive starts multiple times.

He won 7 consecutive starts from 7/2-8/4 in 2017 with the Mariners (1.59 ERA), tied with Jamie Moyer (2003) and Scott Bankhead (1989) for the longest streak in SEA history.

He then won 10 consecutive starts from 8/2-9/21 with the Yankees in 2019 (2.25 ERA), MLB's longest single-season streak since DET's Justin Verlander in 2011 (12 starts).

- Was the 6th NYY pitcher to win at least 10 consecutive starts, joining Jack Chesbro (14, 1904), Russ Ford (12, 1910), Ron Guidry (11, 1979), Whitey Ford (11, 1961), and Lefty Gomez (10, 1932).
- In 5 September starts, went 4-0 with a 1.05 ERA (3 ER/25.2 IP)...That was the lowest September ERA by a Yankee since Ron Guidry in 1978 (0.96).

2021 Highlights

- Attended Spring Training with SEA after signing with the club as a free agent in February.
- Made 2 Cactus League starts, posting a 1.08 ERA (1) ER/8.1 IP) with 17 SO and 4 BB.
- Started the Mariners' 5th game of the season on 4/6 vs. CWS...Did not allow a hit in 1.1 IP with 2 SO before leaving the game due to injury.
- Underwent Tommy John surgery on 4/13 and missed the remainder of the season.

Personal

- Full name is James Alston Paxton.
- Married to wife, Katie.
- Played baseball at the University of Kentucky (2007-09)...Ranked 3rd in the NCAA in SO/9.0 IP in 2009 (13.22).
- Selected by TOR in the 1st round (37th overall) of the 2009 June Draft but did not sign...Became the 1st Kentucky player selected in the 1st round of the MLB Draft since Joe Blanton in 2002 (OAK).
- Pitched for Anchorage in the Alaska Baseball League in 2008, making 4 starts for the Glacier Pilots.
- Graduated from Delta Secondary School in Ladner, British Columbia in 2006.
- Pitched for Team Canada's bronze medal-winning U18 squad in the 2006 World Junior Championships in Cuba.

11 AND 12

- In 2019, James recorded 11+ strikeouts in a game 5 times, and had 12+ strikeouts in a game 3 times.
- The only other NYY pitchers to record 11+ SO at least 5 times in a season are David Cone (7, 1998) and Gerrit Cole (7, 2021).
- The only other NYY pitchers to record 12+ SO at least 3 times in a season are Al Downing (4, 1963; 3, 1967), David Cone (3, 1997), Mike Mussina (3, 2001), Masahiro Tanaka (3, 2017), and Gerrit Cole (5, 2021).
- Threw 8.0 scoreless innings on 4/16/19 vs. BOS. recording 12 SO and allowing 2 hits...Was the 1st NYY pitcher with 8.0+ scoreless IP and 12+ SO since Mike Mussina in 2002.
- In his next start (4/21/19 vs. KC), threw 6.0 scoreless innings with 12 SO...Became the 2nd NYY pitcher to record 12+ SO in back-to-back games (David Cone in 1998), but the 1st with 12+ SO and 0 runs allowed in consecutive appearances...Only 12 others in MLB history have had such a streak.

WELCOME TO THE SHOW

In his first 15 big league outings (all starts), Paxton went 9-3 with a 2.01 ERA, a 1.01 WHIP, and a .199 opponent AVG (89.2 IP, 20 ER, 64 H).

THE FIRST 5

Game	Stats
9/7/13 vs. TB	W, 6.0 IP, 2 R (1 ER)
9/14/13 at STL	W, 6.0 IP, 0 R
9/19/13 at DET	ND, 5.0 IP, 3 R
9/24/13 vs. KC	W, 7.0 IP, 0 R
4/2/14 at LAA	W, 7.0 IP, 0 R
First 5 ML Starts:	4-0, 1.16 ERA

- Became the 3rd SEA pitcher to allow 1 or 0 ER over 6.0+ IP in his ML debut, joining Blake Beavan (7/3/11 vs. SD) and Erik Hanson (9/5/88 at MIN).
- Was the 5th SEA pitcher to throw 6.0+ scoreless innings within his first 2 games (also Doug Fister, Félix Hernández, Clint Nageotte, and Erik Hanson).
- On 9/24/13 vs. KC, recorded 10 SO with 0 BB over 7.0 scoreless IP...Became the 3rd pitcher in ML history with 10+ SO, 0 R, and 0 BB in 1 of his first 4 career games...Joined the Mets' Dennis Ribant (1964) and the Senators' Doc Ayers (1913).
- Was the 1st SEA pitcher in club history to toss 6.0+ scoreless innings multiple times in his first 4 career games.
- Became the 5th pitcher in MLB history with at least 6.0+ scoreless innings in 3 of his first 5 games, and the 1st since the White Sox' Cisco Carlos in 1967.

James Paxton, Continued

James Paxton's Career Record

YEAR	CLUB	W-L	ERA	G-GS	CG-SHO	SV	IP	Н	R	ER	HR	НВ	BB	SO	SO/9	WHIP	AVG
2011	Clinton	3-3	2.73	10-10	0-0	0	56.0	45	21	17	1	1	30	80	12.86	1.34	.225
	Jackson	3-0	1.85	7-7	0-0	0	39.0	28	10	8	2	1	13	51	11.77	1.05	.201
2012	Jackson	9-4	3.05	21-21	0-0	0	106.1	96	43	36	5	1	54	110	9.31	1.41	.244
2013	Tacoma	8-11	4.45	28-26	2-1	0	145.2	158	84	72	10	3	58	131	8.09	1.48	.277
	SEATTLE	3-0	1.50	4-4	0-0	0	24.0	15	5	4	2	0	7	21	7.88	0.92	.172
2014	SEATTLE	6-4	3.04	13-13	0-0	0	74.0	60	29	25	3	1	29	59	7.18	1.20	.223
	Tacoma	0-1	4.35	3-3	0-0	0	10.1	13	7	5	2	0	6	14	12.19	1.84	.295
	Everett	0-1	6.75	1-1	0-0	0	2.2	2	2	2	1	0	1	2	6.75	1.13	.222
2015	SEATTLE	3-4	3.90	13-13	0-0	0	67.0	67	34	29	8	0	29	56	7.52	1.43	.253
	Tacoma	0-1	8.10	3-3	0-0	0	6.2	12	6	6	0	0	3	4	5.40	2.25	.429
2016	Tacoma	4-3	3.73	11-11	0-0	0	50.2	43	24	21	6	0	15	53	9.41	1.14	.228
	SEATTLE	6-7	3.79	20-20	0-0	0	121.0	134	62	51	9	1	24	117	8.70	1.31	.279
2017	SEATTLE	12-5	2.98	24-24	0-0	0	136.0	113	47	45	9	3	37	156	10.32	1.10	.223
	Arkansas	0-0	4.50	1-1	0-0	0	4.0	5	2	2	1	0	0	5	11.25	1.25	.313
2018	SEATTLE	11-6	3.76	28-28	2-1	0	160.1	134	67	67	23	1	42	208	11.68	1.10	.224
2019	NEW YORK-AL	15-6	3.82	29-29	0-0	0	150.2	138	71	64	23	2	55	186	11.11	1.28	.242
2020	NEW YORK-AL	1-1	6.64	5-5	0-0	0	20.1	23	17	15	4	1	7	26	11.51	1.48	.284
2021	SEATTLE	0-0	6.75	1-1	0-0	0	1.1	0	1	1	0	0	1	2	13.50	0.75	.000
Major	League Totals	57-33	3.59	137-137	2-1	0	754.2	684	333	301	81	9	231	831	9.91	1.21	.239
Minor	League Totals	27-24	3.61	85-83	2-1	0	421.1	402	199	169	28	6	180	450	9.61	1.38	.253

2009: Selected by the Toronto Blue Jays in the 1st round (37th overall) of the June Draft (did not sign); 2010: Signed by the Seattle Mariners as a 4th-round selection in the June Draft (signed by Brian Williams and Jesse Kapellusch); 2014: On disabled list with a left lat strain, 4/9-8/1; 2015: On disabled list with a left of bow contusion, 8/8-24; 2017: On disabled list with a left forearm strain, 5/3-30; On disabled list with a left pectoral muscle strain, 8/11-9/14; 2018: On disabled list with lower back inflammation, 7/13-29; On disabled list with a left forearm contusion, 8/15-31; Acquired by the New York Yankees from the Seattle Mariners in exchange for LHP Justus Sheffield, RHP Erik Swanson, and OF Dom Thompson-Williams, 11/19; 2019: On injured list with left knee inflammation, 5/4-28; 2020: On injured list with left flexor strain, 8/21 through remainder of season; 2021: Signed by the Seattle Mariners as a free agent, 2/18; On injured list with a left forearm strain, 4/7 through remainder of season; Signed by the Boston Red Sox as a free agent, 12/1

Pos	tseasor	n Record

W-L	ERA	G-GS	CG-SHO	SV	IP	н	R	ER	HR	HB	BB	SO	SO/9	WHIP	AVG
1-0	3.46	3-3	0-0	0	13.0	13	5	5	2	0	7	20	13.85	1.54	.255

Division Series Record

YEAR	CLUB	W-L	ERA	G-GS	CG-SHO	sv	IP	н	R	ER	HR	HB	BB	SO	SO/9	WHIP	AVG
2019	NYY vs. MIN	0-0	5.79	1-1	0-0	0	4.2	5	3	3	2	0	1	8	15.43	1.29	.263

League Championship Series Record

YEAR	CLUB	W-L	ERA	G-GS	CG-SHO	SV	IP	Н	R	ER	HR	HB	BB	SO	SO/9	WHIP	AVG
2019	NYY vs. HOU	1-0	2.16	2-2	0-0	0	8.1	8	2	2	0	0	6	12	12.96	1.68	.250

Career Batting Totals

	AVG	G	AB	R	Н	2B	3B	HR	RBI	SH	SF	HB	BB	SO	SB	CS	Е
Major League Totals	.000	8	12	1	0	0	0	0	1	4	0	0	2	12	0	0	0

Career Single-Game Highs

INNINGS: 9.0, 2x, last 5/19/18 vs. DET; LOW-HIT COMPLETE GAME: 0, 5/8/18 at TOR; STRIKEOUTS: 16, 5/2/18 vs. OAK; HITS: 11, 6/21/16 at DET; RUNS: 9, 9/22/14 at TOR; WALKS: 6, 9/22/14 at TOR; HOME RUNS: 4, 7/26/19 at BOS; WINNING STREAK: 10, 8/2-9/21/19; EJECTIONS: NIA; SCORELESS INNINGS STREAK: 23.0, 4/5-20/17

Major League Firsts

APPEARANCE: 9/7/11 vs. TB (6.0 IP, start); STRIKEOUT: 9/7/13 vs. TB (Desmond Jennings, swinging); WIN: 9/7/13 vs. TB (6.0 IP); SAVE: N/A

NICK PIVETTA

Bats: Right • Throws: Right • Height: 6-5 • Weight: 208 Opening Day Age: 29 • MLB Service: 3 years, 166 days Born: 2/14/1993 in Victoria, British Columbia, Canada

Resides: Fort Myers, FL

Acquired: From the Phillies in a 4-player trade on 8/21/2020

Contract Status: Signed through 2022



- Lance in the season is a season in the season in the season is a season in the Red Sox organization, his 2nd full season.
- Originally selected by the Nationals in the 4th round of the 2013 June Draft...Traded to the Phillies on 7/28/15 and to the Red Sox on 8/21/20.
- Made his ML debut in 2017...Made Opening Day rosters in each season from 2018-21.
- The Red Sox went 11-1 in his first 12 starts after acquiring him from PHI (2020-21)...It marks the only time in club history the Sox have won 11 of a pitcher's first 12 starts with the team (source: Elias).
- Leach of his final 17 outings with the Phillies came in relief (moved to the bullpen in July 2019), but has spent most of his career as a starter.
- Pitched for Team Canada in the 2017 World Baseball Classic, making 1 start against Colombia.

Additional Career Highlights

- Has struck out 10+ batters in a ML game 5 times, including on 6/18/18 vs. STL (career-high 13 SO)...Is the only Phillies pitcher ever to record as many as 11 SO in an outing of 5.0 IP or fewer (8/16/17 at SD).
- Among ML rookies with 125.0+ IP in 2017, ranked 1st in SO/9.0 IP (9.47)...Had the highest SO/9.0 IP and SO rate (24.0%) of any Phillies rookie ever (min. 25 GS).
- Started the Little League Classic at Bowman Field in Williamsport, PA on 8/19/18 vs. NYM.
- On 8/25/18 at TOR, became the first Canadian-born Phillie to pitch in his home country since Paul Quantrill on 7/15/95 at MTL.
- Threw his lone ML complete game on 6/8/19 vs. CIN (9.0 IP, 6 H, 1 R, 0 BB, 6 SO).
- Recalled by BOS on 9/22/20 and started that day vs. BAL, earning the win (5.0 IP, 1 R)...Also earned the win in the Sox' season finale on 9/27/20 at ATL (5.0 IP, 1 R).

Minor League Career Highlights

- Is a 3-time mid-season All-Star: 2014 (South Atlantic League), 2015 (Carolina League), and 2016 (Eastern League).
- Named his league's Pitcher of the Week on 6/23/14 (South Atlantic) and 5/19/19 (International)...Named Phillies Minor League Pitcher of the Week for 4/6-16/17.
- Ranked by Baseball America as a top prospect in his organization in 2014 (No. 22, WSH), '15 (No. 10, WSH), '16 (No. 15, PHI), and '17 (No. 12, PHI).
- Large Tossed 6.0 hitless innings for Single-A Hagerstown on 6/20/14 at Greensboro.

RED SOX TO MAKE AS MANY AS 5 STARTS WITH 5.0+ IP, 0 RUNS, AND 2 OR FEWER HITS ALLOWED, SINGLE SEASON

Pitcher	Starts (Season)
Pedro Martinez	7 (2002)
Pedro Martinez	5 (2000)
Derek Lowe	5 (2002)
Nick Pivetta	5 (2021)

PIVETTA'S FIRST 12 STARTS WITH THE RED SOX

Game	Result	Stats
9/22/20 vs. BAL	W8-3	5.0 IP, 1 ER
9/27/20 at ATL	W9-1	5.0 IP, 1 ER
4/5/21 vs. TB	W11-2	5.0 IP, 0 ER
4/11/21 at BAL	W14-9	6.0 IP, 4 ER
4/17/21 vs. CWS	W7-4	3.2 IP, 2 ER
4/22/21 vs. SEA	L3-7	6.0 IP, 2 ER
4/28/21 at NYM	W1-0	5.0 IP, 0 ER
5/4/21 vs. DET	W11-7	5.0 IP, 3 ER
5/9/21 at BAL	W4-3	6.0 IP, 2 ER
5/14/21 vs. LAA	W4-3	6.0 IP, 2 ER
5/20/21 at TOR	W8-7	5.0 IP, 4 ER
5/26/21 vs. ATL	W9-5	6.0 IP, 4 ER
Tarana Daranala 4	1 1	

Team Record: 11-1

Pivetta's Stats: 8-0, 3.53 ERA

RED SOX PITCHERS

DUN	IN IIN CAI	NADA
Pitcher	Years	Birthplace
Win Kellum	1901	Waterford, ON
Oscar Judd	1941-45	London, ON
Phil Marchildon	1950 F	Penetanguishene, ON
Ted Bowsfield	1958-60	Vernon, BC
Reggie Cleveland*	1974-78	Swift Current, SK
Fergie Jenkins	1976-77	Chatham, ON
Mike Gardiner	1991-92	Sarnia, ON
Peter Hoy	1992	Brockville, ON
Paul Quantrill	1992-94	London, ON
Rheal Cormier *	1995, '99	-00 Moncton, NB
Eric Gagne *	2007	Montreal, QC
Erik Bedard	2011	Navan, ON
Ryan Dempster *	2013	Sechelt, BC
Nick Pivetta*	2020-21	Victoria. BC

*Pitched for Boston in the Postseason

Nick Pivetta, Continued

PIVETTA'S SCORELESS STARTS IN 2021

Game	Stats
4/5 vs. TB	5.0 IP, 2 H, 0 R
4/28 at NYM	5.0 IP, 1 H, 0 R
6/24 at TB	6.2 IP, 0 H, 0 R
7/4 at OAK	7.0 IP, 2 H, 0 R
8/7 at TOR	6.0 IP, 1 H, 0 R

NICK AND THE BABE

On 6/24/21 at TB, Pivetta was removed after allowing 0 hits and 0 runs in 6.2 IP (100 pitches). He was the 2nd Red Sox starter to be removed from a game with 0 hits allowed in 6.0+ innings, joining Babe Ruth on 5/20/1916 vs. STL (6.0 IP).

RED SOX TO ALLOW 0 RUNS IN 4.0+ RELIEF INNINGS IN THE POSTSEASON

Pitcher	Game	IP
Nick Pivetta	2021 ALDS Game 3	4.0
David Price	2017 ALDS Game 3	4.0
Pedro Martinez	1999 ALDS Game 5	6.0
Tex Hughson	1946 World Series Game 6	4.1
Ray Collins	1912 World Series Game 6	7.0

2021 Highlights

- Made his 4th consecutive Opening Day roster, his 1st with the Red Sox (2018-20 with PHI).
- Posted career bests in wins (9) and ERA (4.53)...His 30 starts, 155.0 IP, 10.16 SO/9.0 IP, and 1.39 HR/9.0 IP were all the 2nd-best single-season marks of his career.
- His 10.16 SO/9.0 IP ranked 6th in the AL (min. 150.0 IP).
- Averaged 95.0 MPH on his 4-seam fastball, tied for the highest mark of his career (also 2018).
- Was 1 of 4 pitchers to make as many as 5 scoreless starts with 5.0+ IP and 2 or fewer hits allowed (also Freddy Peralta-6, Carlos Rodón-6, and Max Scherzer-5).
- Allowed 1 or 0 HR in 27 of his 30 starts, including each of his first 12.
- Walked 3+ batters in 6 of his first 7 starts (14.7 BB%). but only 4 of his remaining 24 starts (8.4 BB%).
- In 16 road games (15 GS), posted a 3.75 ERA with a 1.18 WHIP and a .208 opponent AVG (81.2 IP, 34 ER, 62 H).
- Pitched in four 1-0 games, with the Red Sox going 2-2 in those: 4/28 at NYM (W), 6/24 at TB (L), 7/4 at OAK (W), and 8/7 at TOR-G1 (L).
- 🥾 The Red Sox went 11-1 in his first 12 starts after acquiring him from PHI (2020-21)...It marks the only time in club history the Sox have won 11 of a pitcher's first 12 starts with the team (source: Elias).
- Became only the 3rd pitcher to go unbeaten in his first 12 starts with the Red Sox (8-0), joining Mike Nagy in 1969 (12 GS) and Matt Clement in 2005 (12 GS).

2021 Timeline

- In spring training, made 4 Grapefruit League starts and posted a 6.23 ERA (9 ER/13.0 IP).
- Made his season debut on 4/5 vs. TB...Helped snap the Sox' season-opening 3-game losing streak (5.0 IP, 0 R, 2 H).
- Became the 6th pitcher to throw 5.0+ innings and allow 1 or 0 runs in each of his first 3 outings with BOS, joining Bullet Joe Bush (1918), Tim Wakefield (1995), Pedro Martinez (1998), Eduardo Rodriguez (2015), and Tanner Houck (2020).
- The Sox won his first 5 starts with the club, including his first 3 of 2021...Prior to Pivetta, the last time the Sox won each of a pitcher's first 5 starts with the club was 2002 (John Burkett, first 9).
- In 5 April starts, went 3-0 with a 2.81 ERA (8) ER/25.2 IP) and a .176 opponent AVG (15-for-85).
- In a 1-0 win on 4/28 at NYM, allowed only 1 hit in 5.0 scoreless innings...As a hitter, had a 10-pitch at-bat vs. Jacob deGrom, tied for the longest by a Red Sox pitcher in Interleague play (also Buchholz, 6/18/15 at ATL).
- In April, made 3 starts in which he threw 5.0+ innings and allowed 2 hits or fewer, matching the total from his first 4 ML seasons (2017-20)...On 4/22 vs. SEA and 4/28 at NYM, opponents were 2-for-32 (.063).
- The Sox went 5-0 in his May starts...He threw 5.0+ innings and allowed 4 ER or fewer in each of them.
- Through May, was 6-0 with a 3.86 ERA...Was the 1st Red Sox starter to begin a season 6-0 or better since Jon Lester (6-0) and Clay Buchholz (11-0) in 2013.
- Went 8-0 with a 3.53 ERA in his first 12 starts with the Sox (63.2 IP, 25 ER)...Was the 3rd pitcher to go unbeaten in his first 12 starts with BOS, joining Mike Nagy in 1969 (12 GS) and Matt Clement in 2005 (12 GS).
- In the Sox' 1-0, walk-off loss on 6/24 at TB, was removed after allowing 0 hits and 0 runs in 6.2 IP (see table on left).
- On 7/4 at OAK, allowed 2 hits and 0 runs in 7.0 IP, recording a season-high 10 SO.
- In his starts on 8/7 at TOR (6.0 IP) and 8/13 vs. BAL (6.0 IP), allowed a combined 1 run on 4 hits in 12.0 IP.
- Helped the Sox clinch a Postseason berth by earning the save on 10/3 at WSH in his only relief appearance of the season...Threw a perfect 9th inning, striking out Juan Soto (looking) for the final out.

POSTSEASON: Went 1-0 with a 2.63 ERA, 1.02 WHIP, and .188 opponent AVG in 3 appearances (1 start) during his Postseason debut (13.2 IP, 9 H, 4 R, 5 BB, 14 SO).

- Made his Postseason debut in Game 1 of the ALDS, allowing 3 runs in 4.2 IP during the Sox' 5-0 loss...Was the 8th Red Sox pitcher in Postseason history to throw 4.2+ IP in relief.
- Tossed scoreless 10th through 13th innings and earned the win in Game 3 of the ALDS vs. TB (4.0 IP, 3 H, 1 BB, 7 SO), the Sox' 6-4 win in 13 innings...Was the 5th Red Sox pitcher with 4.0+ scoreless IP in relief during a Postseason game (see table on left).
- Made his 1st career Postseason start in Game 4 of the ALCS vs. HOU (5.0 IP, 2 H, 1 R, 3 SO)...Was the 4th Sox pitcher in ALCS history to allow no more than 2 hits and 2 runs over 5.0+ IP, joining Pedro Martinez (1999-G3), Tim Wakefield (2003-G1), and Derek Lowe (2004-G7).

Personal

- Full name is Nicholas Johncarlo Pivetta.
- He and his wife have a Yorkshire terrier named Tucker.
- Graduated in 2011 from Lambrick Park High School... Missed his senior baseball season due to an elbow injury and received only one scholarship offer (New Mexico Junior College)...Graduated in 2013 from NMJC.
- Was a member of the Canadian Junior National Team from 2009-12.
- His idol was Roy Halladay, though he never got to meet him...As a kid, watched a lot of Blue Jays games, most of which started shortly after he got home from school.

In The Community

Recorded a public service announcement for the Greater Boston Food Bank in 2021.

DROP A LINE

"[Fishing is] something I do to kind of clear my head, get away from everything, kind of just focus on just a relaxed mind, being in nature, putting your legs in the water, just kind of being spiritually in tuned with the earth ... It's something I did at a young age, it's something I still do today ... Hopefully I can get to a tournament one day-I think that would be a lot of fun." - Nick Pivetta on NESN's My Story

Nick Pivetta's Career Pitching Record

IAICK	wick Fivetta's Career Fitching Record																
YEAR	CLUB	W-L	ERA	G-GS	CG-SHO	SV	IP	Н	R	ER	HR	HB	BB	SO	SO/9	WHIP	AVG
2013	GCL Nationals	1-0	2.13	4-3	0-0	0	12.2	11	4	3	0	0	2	8	5.68	1.03	.234
	Auburn	0-1	3.38	5-5	0-0	0	21.1	19	8	8	1	1	11	17	7.17	1.41	.238
2014	Hagerstown	13-8	4.22	26-25	0-0	0	132.1	142	66	62	15	6	39	98	6.68	1.37	.277
2015	Potomac	7-4	2.29	15-14	0-0	0	86.1	70	29	22	4	2	29	72	7.53	1.15	.225
	Harrisburg	0-2	7.20	3-3	0-0	0	15.0	19	12	12	4	0	9	6	3.60	1.87	.311
	Reading	2-2	7.31	7-7	0-0	0	28.1	32	24	23	4	3	19	25	7.94	1.80	.294
2016	Reading	11-6	3.41	22-22	1-1	0	124.0	108	50	47	10	6	41	111	8.06	1.20	.235
	Lehigh Valley	1-2	2.55	5-5	0-0	0	24.2	20	7	7	2	2	10	27	9.85	1.22	.233
2017	Lehigh Valley	5-0	1.41	5-5	1-1	0	32.0	25	6	5	1	1	2	37	10.41	0.84	.208
	PHILADELPHIA	8-10	6.02	26-26	0-0	0	133.0	144	91	89	25	4	57	140	9.47	1.51	.281
2018	PHILADELPHIA	7-14	4.77	33-32	0-0	0	164.0	163	91	87	24	5	51	188	10.32	1.30	.261
2019	PHILADELPHIA	4-6	5.38	30-13	1-0	1	93.2	103	64	56	20	4	39	89	8.55	1.52	.278
	Lehigh Valley	5-1	3.07	9-6	0-0	0	41.0	23	14	14	2	1	22	58	12.73	1.10	.164
2020	PHILADELPHIA	0-0	15.88	3-0	0-0	0	5.2	10	10	10	3	1	1	4	6.35	1.94	.385
	BOSTON	2-0	1.80	2-2	0-0	0	10.0	8	2	2	1	0	5	13	11.70	1.30	.216
2021	BOSTON	9-8	4.53	31-30	0-0	0	155.0	137	80	78	24	5	65	175	10.16	1.30	.234
Major	League Totals	30-38	5.16	125-103	1-0	1	561.1	565	338	322	97	19	218	609	9.76	1.39	.262
Minor	League Totals	45-26	3.53	101-95	2-2	0	517.2	469	220	203	43	22	184	459	7.98	1.26	.244
Red So	ox Totals	11-8	4.36	33-32	0-0	0	165.0	145	82	80	25	5	70	188	10.25	1.30	.233

2013: Signed by the Washington Nationals as a 4th-round selection in the June Draft (signed by Mitch Sokol); 2015: Acquired by the Philadelphia Phillies in exchange for RHP Jonathan Papelbon and cash considerations, 7/28; 2020: Acquired by the Boston Red Sox with RHP Connor Seabold in exchange for RHPs Brandon Workman and Heath Hembree, cash considerations, and a player to be named later or cash considerations, 8/21; 2021: On the COVID-19 Related Injured List, 5/12 and 9/5-11

Postseason	R	le	CO	r	d
------------	---	----	----	---	---

Post	season Re	cord															
		W-L	ERA		CG-SHO	SV	IP	Н	R	ER	HR	НВ		SO.	SO/9		AVG
		1-0	2.63	3-1	0-0	0	13.2	9	4	4	3	0	5	14	9.23	1.02	.188
Wild	Card Rec	ord															
YEAR	CLUB	W-L	ERA		CG-SHO	SV	IP	Н	R	ER	HR	НВ	BB	SO	SO/9	WHIP	AVG
2021	BOS vs. NYY	-	-	0-0	-	-	-	-	-	-	-	-	-	-	-	-	-
Divis	sion Series	s Reco	rd														
YEAR	CLUB	W-L	ERA	G-GS	CG-SHO	SV	IP	Н	R	ER	HR	НВ	BB	SO	SO/9	WHIP	AVG
2021	BOS vs. TB	1-0	3.12	2-0	0-0	0	8.2	7	3	3	2	0	3	11	11.42	1.15	.226
Leag	jue Champ	oionsh	ip Se	ries F	Record	ı											
YEAR	CLUB	W-L	ERA		CG-SHO	SV	IP	Н	R	ER	HR	HB	BB	SO	SO/9	WHIP	AVG
2021	BOS vs. HOU	0-0	1.80	1-1	0-0	0	5.0	2	1	1	1	0	2	3	5.40	0.80	.118
Wor	ld Basebal	l Class	ic Re	cord													
YEAR	CLUB	W-L	ERA	G-GS	CG-SHO	SV	IP	Н	R	ER	HR	НВ	BB	SO	SO/9	WHIP	AVG
2017	Canada	0-0	2.25	1-1	0-0	0	4.0	5	1	1	0	0	0	1	2.25	1.25	.333
Care	er Batting	Total	s														
		AVG	G	AB	R	Н	2B 3B	HR	RB	1 9	SH	SF	НВ	BB	SO	SB C	5 E
Major L	eague Totals	.081	87	111	7	9	1 0	0	1		8	0	0	3	62	0 (0 (

Career Single-Game Highs

INNINGS: 9.0, 6/8/19 vs. CIN; STRIKEOUTS: 13, 6/18/18 vs. STL; HITS: 11, 7/19/21 at TOR; RUNS: 9, 7/14/17 at MIL; WALKS: 5, 3x, last 8/30/21 at TB; HOME RUNS: 4, 6/12/21 vs. TOR; SCORELESS INNINGS STREAK: 18.0, 9/18/17-3/30/18

Major League Firsts

APPEARANCE: 4/30/17 at LAD (5.0 IP, start); STRIKEOUT: 4/30/17 at LAD (Adrian Gonzalez, swinging); WIN: 6/5/17 at ATL (5.0 IP); SAVE: 8/3/19 vs. CWS (2.0 IP)

25 KEVIN PLAWECKI CATCHER

Bats: Right • Throws: Right • Height: 6-2 • Weight: 209
Opening Day Age: 31 • MLB Service: 5 years, 167 days

Born: 2/26/1991 in Westfield, IN

Resides: Chandler, AZ

Acquired: Signed as a free agent on 1/2/2020

Contract Status: Signed through 2022



The Rundown

- Let Enters his 11th professional season, his 3rd with BOS.
- Has played in 384 ML games for NYM (2015-18), CLE (2019), and BOS (2020-21), making 296 starts at catcher.
- In 88 games with BOS, has hit .305 (73-for-239) with a .778 OPS and 32 RBI...Has made 58 starts at catcher.
- Selected by the Mets in the 1st round (35th overall) of the 2012 June Draft and played in the organization from 2012-18...Was a compensatory pick for the Mets' loss of free agent José Reyes.
- Last made 5 Opening Day rosters: 2016 and 2018 with NYM. 2019 with CLE. and 2020 and 2021 with BOS.
- Last made 6 pitching appearances in the majors (6.2 IP, 5 H, 4 R, 3 HR, 1 BB, 0 SO)...His last 5 outings have been scoreless (4.2 IP, 1 H, 1 BB).

Additional Career Highlights

- In 2020, his 1st season with the Sox, set career highs in AVG (.341), OBP (.393), SLG (.463), and OPS (.857)... Averaged a career-best 4.82 at-bats/RBI (17 RBI, 82 AB).
- Recorded at least 1 hit in each of his first 5 games with an at-bat in 2020, all starts at catcher (7/25-8/13)... That is the longest season-opening hit streak by a Sox catcher since Tony Peña in 1990 (15 games)...Had a .524 OBP in those 5 games, going 9-for-19 (.474) with 6 RBI.
- In 2018, set career highs in games (79), doubles (13), HR (7), RBI (30), BB (28), runs (33), and XBH (22).
- Made 2 pitching appearances for NYM in 2017, becoming the 2nd Mets position player to be used as a reliever twice in a single season (also Matt Franco, 2 G, 1999).
- In his 45 games behind the plate in 2016, Mets pitchers had a 3.47 ERA (135 ER/349.2 IP).
- ♣ Made his ML debut on 4/21/15 vs. ATL (2-for-4, 2 R) and hit his 1st career HR on 4/25/15 at NYY (2-run HR).
- Was on the Mets roster for the 2015 NLDS, NLCS, and World Series, as well as the 2016 NL Wild Card Game but did not appear in a game...Made his Postseason debut in 2021 with the Red Sox.

PLAWECKI'S RANKINGS AMONG CATCHERS, 2020-21

-						
AL	MLB					
1st	1st					
2nd	5th					
6th	11th					
	1st 2nd					

(Among 51 catchers with 250+ PA)
Source: FanGraphs

ENERGY BOOST

Kevin is credited with the Red Sox' "home run cart" celebration that was used in 2020 and 2021. His walk-up song, "Dancing on My Own," served as the Sox' primary celebration anthem throughout the final weeks of the 2021 regular season and Postseason.

CATCHERS WITH .300+ CAREER BATTING AVERAGE (RED SOX)

Rk.	Player	Seasons	AVG
1.	Victor Martinez	2009-10	.313
2.	Kevin Plawecki	2020-21	.305
3.	Ossee Schrecongost	1901	.304
4.	Rick Ferrell	1933-37	.302
Mi	n. 50% games played a	t C and 250-	+ PA

PLAWECKI'S MAJOR LEAGUE PITCHING APPEARANCES

Game	Team	Stats
4/30/17 at WSH	NYM	2.0 IP, 4 H, 4 R
8/29/17 at CIN	NYM	1.0 IP, 1 H, 0 R
4/21/19 vs. ATL	CLE	1.0 IP, 0 H, 0 R
5/5/19 vs. SEA	CLE	1.0 IP, 0 H, 0 R
8/13/20 vs. TB	BOS	0.2 IP, 0 H, 0 R
7/29/21 vs. TOR	BOS	1.0 IP, 0 H, 0 R

Kevin Plawecki. Continued

HYANNIS TO BOSTON FERRY

Kevin played for Hyannis in the Cape Cod Baseball League in 2011. He was named a West Division All-Star and helped lead the Harbor Hawks to the CCBL Playoffs. He joins Jason Varitek (1991, '93) and Doug Mirabelli (1990) as former Hyannis catchers to play for the Red Sox. Varitek currently serves as Boston's Game Planning Coordinator.

FIRST TIME FOR EVERYTHING

On 8/13/20 vs. TB, Plawecki caught the first 8.1 innings before replacing José Peraza on the mound. Plawecki recorded the final 2 outs of the 9th inning, marking the first time in Red Sox history a player pitched and played catcher in the same game (source: Elias). Plawecki went 2-for-5 with 3 RBI in that game, becoming the 3rd player since 1901 to pitch and catch in the same game, and record multiple hits and multiple RBI.

Minor League Career Highlights

- Started at catcher for Team USA in the 2014 All-Star Futures Game on 7/13 at Target Field.
- Named the Mets' 2013 Minor League Player of the Year.
- Selected as a South Atlantic League mid-season All-Star in 2013 for Savannah.
- Ranked by Baseball America as a top prospect in the NYM system in 2013 (No. 21), '14 (No. 5), and '15 (No. 5)... Also ranked as the No. 63 prospect in baseball in 2015 and as the best hitter for average in the NYM system in 2014.

2021 Highlights

- Made 40 starts at catcher and 5 at DH.
- Hit .287 (45-for-157) with 7 2B, 3 HR, and 15 RBI in 64 games...In his 45 starts, batted .303 (44-for-145).
- After the All-Star break, batted .312 with a .792 OPS (29-for-93, 8 R, 4 2B, 2 HR, 12 RBI, 7 BB, 2 HBP)...Among the 11 Sox hitters with at least 100 PA in the 2nd half, ranked 1st in AVG and 2nd in OBP.
- Recorded a career-best 10-game hitting streak from 9/19/20-4/17/21 (.424 AVG, 14-for-33)...Was tied for the longest active streak in the AL entering play on 4/18.
- Over 15 games from 7/19-8/13, led the Red Sox with a .409 AVG, his highest in any career 15-game span.

HIGHEST BATTING AVERAGE **AMONG CATCHERS IN 2021**

Rk.	Player	Team	AVG								
1.	Buster Posey	SF	.304								
2.	Kevin Plawecki	BOS	.287								
3.	Tyler Stephenson	CIN	.286								
4.	Salvador Perez	KC	.273								
5.	Omar Narvaez	MIL	.266								
	Min. 50 games played at catcher										

- Pitched a perfect 9th inning in the Sox' 13-1 loss vs. TOR on 7/29...Entered the game in the 8th inning at 1B.
- Lied a season high in hits and times on base while recording a season-high 3 RBI on 8/8 at TOR (3-for-4, R, 2B, 3 RBI, BB).
- Recorded an RBI in a career-high-tying 3 straight games from 9/15-25 (3rd time, previous: 5/26-6/1/19).

POSTSEASON: Made his Postseason debut, playing in 5 games for BOS...The Sox were 3-1 in his 4 starts.

- Started and caught the first 6 innings of the Sox' win over the Yankees in the AL Wild Card Game (1-for-2, 2B).
- Also started Game 3 of the ALDS vs. TB. as well as Games 2 and 6 of the ALCS at HOU.

Personal

- Full name is Kevin Jeffrev Plawecki ("pluh-WECK-ee").
- He and his wife, Tayler, have 2 sons, Kasen and Krew.
- Played 3 seasons at Purdue University, where his wife played soccer...Named PU's 2012 Male Athlete of the Year.
- Became the 1st player in school history to be named Big Ten Player of the Year (2012)...Also named Most Outstanding Player at the 2012 Big Ten tournament.
- In 2012, was a finalist for the Johnny Bench Award as the nation's top collegiate catcher.
- Struck out just 29 times in 638 career AB at Purdue.
- Played for Hyannis in the Cape Cod Baseball League in 2011 (see box above).
- Graduated from Westfield (IN) High School.

In The Community

Participated in a Zoom session as part of the Jimmy Fund Rally Against Cancer program in 2021.

Kevin Plawecki, Continued

Kevin Plawecki's Career Record

YEAR	CLUB	AVG	G	AB	R	Н	2B	3B	HR	RBI	SH	SF	НВ	BB	SO	SB	CS	OBP	SLG	OPS
2012	Brooklyn	.250	61	216	26	54	8	0	7	27	0	3	8	25	24	0	0	.345	.384	.729
2013	Savannah	.314	65	245	35	77	24	1	6	43	0	4	10	23	32	- 1	0	.390	.494	.884
	St. Lucie	.294	60	204	25	60	14	0	2	37	1	1	14	19	21	0	0	.391	.392	.783
2014	Binghamton	.326	58	224	33	73	18	0	6	43	0	4	5	16	27	0	0	.378	.487	.864
	Las Vegas	.283	43	152	25	43	6	0	5	21	2	1	1	14	21	0	0	.345	.421	.766
2015	Las Vegas	.224	22	85	7	19	5	1	1	9	0	0	2	3	12	0	0	.267	.341	.608
	NEW YORK-NL	.219	73	233	18	51	9	0	3	21	1	3	4	17	60	0	0	.280	.296	.576
2016	NEW YORK-NL	.197	48	132	6	26	6	0	1	11	0	0	2	17	33	0	0	.298	.265	.563
	Las Vegas	.300	55	190	27	57	11	0	8	40	0	2	2	13	19	0	1	.348	.484	.832
2017	Las Vegas	.328	64	247	37	81	17	1	9	45	0	6	6	16	38	0	0	.375	.514	.889
	NEW YORK-NL	.260	37	100	11	26	5	0	3	13	0	1	3	14	17	- 1	0	.364	.400	.764
2018	NEW YORK-NL	.210	79	238	33	50	13	2	7	30	1	1	9	28	65	0	1	.315	.370	.685
	Las Vegas	.231	4	13	2	3	0	0	1	3	0	0	0	2	3	0	0	.333	.462	.795
2019	CLEVELAND	.222	59	158	13	35	10	0	3	17	0	1	3	12	31	0	1	.287	.342	.629
2020	BOSTON	.341	24	82	8	28	5	1	1	17	0	0	2	5	14	- 1	0	.393	.463	.857
2021	BOSTON	.287	64	157	15	45	7	0	3	15	1	0	3	12	26	0	0	.349	.389	.737
Major League Totals		.237	384	1100	104	261	55	3	21	124	3	6	26	105	246	2	2	.317	.350	.667
Minor	League Totals	.296	432	1576	217	467	103	3	45	268	3	21	48	131	197	1	1	.364	.451	.815
Red So	x Totals	.305	88	239	23	73	12	1	4	32	1	0	5	17	40	1	0	.364	.414	.778

2012: Signed by the New York Mets as a 1st-round selection (35th overall) in the June Draft; 2018: On disabled list with a left hand fracture, 4/12-5/27; 2019: Acquired by the Cleveland Indians in exchange for RHP Walker Lockett and INF Sam Haggerty, 1/6; 2020: Signed by the Boston Red Sox as a free agent, 1/2; 2021: On COVID-19 Related Injured List, 2/17-3/6; On injured list with a left hamstring strain, 6/21-7/8

Postseason	Record
	AVC

1 030	scuson nec	.or u																		
		AVG	G	AB	R	Н	2B	3B	HR	RBI	SH	SF	HB	BB	SO	SB	cs	OBP	SLG	OPS
		.143	5	7	1	1	1	0	0	0	0	0	0	1	0	0	0	.250	.286	.536
Wild	Card Reco	rd																		
YEAR	CLUB	AVG	G	AB	R	Н	2B	3B	HR	RBI	SH	SF	HB	BB	SO	SB	CS	OBP	SLG	OPS
2016	NYM vs. SF							D	id No	Play										
2021	BOS vs. NYY	.500	1	2	0	1	- 1	0	0	0	0	0	0	0	0	0	0	.500	1.000	1.500
Wild C	ard Totals	.500	1	2	0	1	1	0	0	0	0	0	0	0	0	0	0	.500	1.000	1.500
Divis	sion Series	Reco	rd																	
YEAR	CLUB	AVG	G	AB	R	Н	2B	3B	HR	RBI	SH	SF	НВ	BB	SO	SB	CS	OBP	SLG	OPS
2015	NYM vs. LAD							D	id No	Play										
2021	BOS vs. TB	.000	1	2	0	0	0	0	0	0	0	0	0	0	0	0	0	.000	.000	.000
Divisio	on Series Totals	.000	1	2	0	0	0	0	0	0	0	0	0	0	0	0	0	.000	.000	.000
Leag	jue Champi	ionsh	ip S	eries	Re	cord	ł													
YEAR	CLUB	AVG	G	AB	R	Н	2B	3B	HR	RBI	SH	SF	HB	BB	SO	SB	CS	OBP	SLG	OPS
2015	NYM vs. CHC							D	id No	Play										
2021	BOS vs. HOU	.000	3	0	1	0	0	0	0	0	0	0	0	1	0	0	0	.250	.000	.250
LCS To	tals	.000	3	0	1	0	0	0	0	0	0	0	0	1	0	0	0	.250	.000	.250
Wor	ld Series Re	ecord																		
YEAR	CLUB	AVG	G	AB	R	Н	2B	3B	HR	RBI	SH	SF	НВ	BB	SO	SB	CS	OBP	SLG	OPS
2015	NYM vs. KC							D	id No	Play										
Care	er Fielding	Reco	ord																	
DOC	DCT G			Λ			TC	חח		c	CD	_	CC0/-	D	D D	VΛ		ININI	ED	EDA

POS	PCT.	G	GS	PO	Α	E	TC	DP	ccs	SB	CCS%	PB	PKO	INN	ER	ERA
C	.995	345	296	2635	136	15	2785	8	57	215	21.0	10	2	2678.0	1185	3.98
1B	1.000	10	4	31	3	0	34	0								
P		6	0	0	0	0	0	0								

Career Single-Game Highs

HITS: 4, 8/16/18 at PHI-G1; **DOUBLES**: 2, 2x, last 5/16/16 at SD; **HOME RUNS**: 1, 21x, last 9/25/21 vs. NYY; **RBI**: 4, 2x, last 8/15/18 at BAL; **RUNS**: 3, 2x, last 8/19/18 at PHI; **WALKS**: 3, 2x, last 9/30/17 at PHI; **STRIKEOUTS**: 3, 4x, last 7/24/19 at TOR; **STOLEN BASES**: 1, 2x, last 8/30/20 vs. WSH; **HITTING STREAK**: 10, 9/19/20-4/17/21; **EJECTIONS (1)**: 7/17/21 at NYY (HP umpire Jeff Nelson)

Home Run Notes

MULTI-HOME RUN GAMES (0); LEADOFF (0); GRAND SLAMS (1): 8/15/18 at BAL off Evan Phillips; PINCH-HIT (0); EXTRA-INNING (0); GAME-ENDING (0); INSIDE-THE-PARK (0)

Major League Firsts

GAME: 4/21/15 vs. ATL (started at C); HIT: 4/21/15 vs. ATL off Trevor Cahill (single, 5th inning); HOME RUN: 4/25/15 at NYY off CC Sabathia (2-run, 4th inning); GAME-ENDING RBI: N/A



Bats: Left • Throws: Right • Height: 6-5 • Weight: 220

Opening Day Age: 27 • MLB Service: None

Born: 12/28/1994 in Hermosillo, Mexico

Resides: Agoura Hills, CA

Acquired: Signed as a minor league free agent on 2/9/2022

Contract Status: Signed through 2022



Non-Roster Invitee

The Rundown

- Enters his 9th professional season, his 1st in the Red Sox organization and 1st in ML Spring Training camp.
- Spent 6 seasons (2014-19) in the COL system after being selected in the 16th round of the 2014 June Draft.
- From 2020-21, played for the LG Twins in the Korea Baseball Organization...Hit .268 (165-for-616) with 46 HR and 111 RBI in 168 games.
- Hit 30+ HR in 3 consecutive seasons from 2018-20...His 38 HR in 2020 ranked 2nd in the KBO.
- In 496 minor league games, has hit .292 with an .897 OPS (520-for-1,781, 98 HR, 349 RBI).
- Has made 224 starts at 1B during his minor league career...Has also appeared in 2 games at 3B.

Additional Career Highlights

- Selected as a Pacific Coast League mid-season All-Star in 2019 with Triple-A Albuquerque...That season, hit .309 with 30 HR and 105 RBI in 127 games.
- ln 2018, was named a California League mid-season All-Star and Baseball America High Class A All-Star.
- Won the 2018 California League Home Run Derby.
- Ranked T-4th in MiLB with 32 HR in 2018.
- Named California League Player of the Month for
- Has earned 2 Player of the Week awards: 4/30-5/6/18 (High-A California League) and 8/24-30/15 (Single-A South Atlantic League).

RECORD BREAKER

During his debut season in the Korea Baseball Organization (2020), Roberto set the LG Twins' single-season home run record, ranking 2nd in the league with 38 homers in 117 games. The previous record of 30 had been set by the team's 2020 hitting coach, Lee Byung-kyu, in 1999.

- Ranked by Baseball America as the Rockies' No. 27 prospect and best power hitter in their system in 2019.
- Played 10 games for Salt River in the Arizona Fall League following the 2019 season.
- 4 Has hit 14 HR over 150 regular-season games for Hermosillo in the Mexican Pacific League, following the 2015-19 and 2021 seasons.

Personal

- He and his wife, Elsa, were married at the Mexican Embassy in South Korea in April 2021...Mexican Ambassador to South Korea Bruno Figueroa Fischer presided over the wedding.
- Played baseball at College of the Canyons (2013-14).
- Graduated from San Fernando High School (CA).

Roberto Ramos's Career Record

YEAR	CLUB	AVG	G	AB	R	Н	2B	3B	HR	RBI	SH	SF	HB	BB	SO	SB	cs	OBP	SLG	OPS
2014	Tri-City	.220	15	50	5	11	2	0	2	7	0	0	0	4	16	0	0	.278	.380	.658
	Grand Junction	.208	24	72	6	15	3	0	1	10	0	1	3	6	23	1	1	.293	.292	.585
2015	Grand Junction	.289	9	38	11	11	3	0	3	10	0	0	2	4	12	0	0	.386	.605	.991
	Asheville	.341	46	164	33	56	14	0	10	40	1	3	4	18	39	4	0	.413	.610	1.023
2016	Modesto	.231	19	78	7	18	7	0	2	9	0	1	0	10	26	0	0	.315	.397	.712
	Grand Junction	.404	13	57	12	23	5	1	5	23	0	0	0	2	13	3	1	.424	.789	1.213
2017	Lancaster	.298	122	478	72	142	29	1	13	68	0	4	1	41	124	3	2	.351	.444	.795
2018	Lancaster	.304	60	214	44	65	15	3	17	43	2	0	7	32	65	3	1	.411	.640	1.051
	Hartford	.231	61	199	26	46	9	0	15	34	0	2	1	26	75	2	1	.320	.503	.823
2019	Albuquerque	.309	127	431	77	133	27	0	30	105	0	4	7	61	141	0	1	.400	.580	.980
2020	LG Twins (Korea)	.278	117	431	74	120	17	2	38	86	0	4	4	55	136	2	0	.362	.592	.954
2021	LG Twins (Korea)	.243	51	185	14	45	7	1	8	25	0	0	2	18	43	0	0	.317	.422	.739
Minor	League Totals	.292	496	1781	293	520	114	5	98	349	3	15	25	204	534	16	7	.370	.527	.897
Korea	Totals	.268	168	616	88	165	24	3	46	111	0	4	6	73	179	2	0	.349	.541	.890

2014: Signed by the Colorado Rockies as a 16th-round selection in the June Draft (signed by Jon Lukens); 2022: Signed by the Boston Red Sox as a minor league free agent, 2/9

30 ROB REFSNYDER

Bats: Right • Throws: Right • Height: 6-0 • Weight: 205
Opening Day Age: 31 • MLB Service: 3 years, 91 days

Born: 3/26/1991 in Seoul, South Korea

Resides: Phoenix. AZ

Acquired: Signed as a minor league free agent on 12/1/2021

Contract Status: Signed through 2022



Non-Roster Invitee

Career Highlights

- Lenters his 11th professional season, his 1st in the Red Sox organization.
- Is attending his 8th Major League Spring Training camp (also 2015-21).
- Selected by NYY in the 5th round of the 2012 June Draft.
- Has played 232 ML games for NYY (2015-17), TOR (2017), TB (2018), TEX (2020), and MIN (2021)...Was also in the CIN (2019) and ARI (2019) organizations.
- In the majors, has made 85 starts in the outfield (LF-38, RF-27, CF-20) and 56 in the infield (2B-29, 1B-27)...Also appeared in 1 game at 3B.
- Last played in 1 Postseason game...Started at 2B in the 2015 AL Wild Card Game vs. HOU at Yankee Stadium.
- ♣ Made his ML debut on 7/11/15 at Fenway Park... Recorded his 1st hit (single off Tommy Layne) and 1st HR (off Alexi Ogando) on 7/12/15 at Fenway Park.
- Ranked by *Baseball America* one of the Yankees' top prospects in 2014 (No. 29), 2015 (No. 7), and 2016 (No. 8).
- Named an Milb.com Organization All-Star with the Yankees in 3 consecutive seasons (2013-15).
- Selected as a Baseball America Triple-A All-Star in 2014 while playing for Scranton/Wilkes-Barre.
- Has earned 2 minor league Player of the Week awards...Named Eastern League Player of the Week for 5/26-6/1/14 with Trenton and International League Player of the Week for 5/11-1/1/15 with Scranton/Wilkes-Barre.
- In 2017-18, played 7 games for Gigantes del Cibao in the Dominican Winter League...Hit .370 (10-for-27).

2021 Highlights

- Spent the season in the MIN organization, playing 51 games for the Twins and 18 for Triple-A St. Paul...Was his 3rd season playing 50+ ML games (58 in 2016, 52 in 2017).
- Missed time due to 3 IL stints: 6/1-7 (concussion), 6/14-8/4 (left hamstring strain), and 9/18-10/3 (right elbow impingement).
- In the majors, appeared defensively only at the 3 OF positions, making 20 starts in CF, 10 in LF, and 7 in RF... Recorded 2 OF assists.
- Hit .304 (17-for-56) with a .784 OPS vs. LHP.
- Attended Major League Spring Training camp as a non-roster invitee and began the season with St. Paul.
- Selected to the ML roster on 5/15 and posted a .316/.391/.461/.851 batting line through his first 26 ML games (24-for-76, 14 R, 5 2B, 2 HR, 10 RBI, 10 BB).

ALL IN THE FAMILY

Rob was born in Seoul, South Korea, and adopted by Clint and Jane Refsnyder when he was 5 months old. His older sister, Elizabeth, also was adopted. Elizabeth played softball at Kenyon College (OH); Clint played basketball at Muhlenberg College (PA).

Rob's wife, Monica, was an All-American swimmer at the University of Arizona and participated in the 2008 and 2012 United States Olympic Trials (then Monica Drake).

MOST MLB GAMES PLAYED BY PEOPLE BORN IN SOUTH KOREA (ENTERING 2022)

Player	Years	Games
Shin-Soo Choo	2005-20	1,652
Chan Ho Park	1994-2010	380
Ji-Man Choi	2016-21	373
Hee-Seop Choi	2002-05	363
Byung-Hyun Kim	1999-2007	322
Jung Ho Kang	2015-19	297
Rob Refsnyder	2015-21	232

Personal

- Full name is Robert Daniel Refsnyder.
- Played 3 seasons at the University of Arizona (2010-12).
- Named Most Outstanding Player of the 2012 College World Series as the Wildcats defeated the University of South Carolina...Hit .476 (10-for-21) in Omaha and .352 with a team-high 6 HR and 63 RBI during the season.
- Played for Wareham of the Cape Cod Baseball League in 2011...ln 39 games, hit .308/.406/.436/.843 (41-for-133, 17 R, 9 2B, 4 3B, 11 RBI, 17 BB).
- Won a gold medal in 2007 for the 16U USA National Team at the IBAF World Youth Championships in Venezuela.
- Graduated from Laguna Hills High School (CA).

Rob Refsnyder, Continued

In the Community

- In 2017, spent time in the Dominican Republic working with Striking Out Poverty through Food for the Hungry, a non-profit organization that offers access to clean water, medical aid, food and educational opportunities to children living in underserved areas.
- Elected by fans as the AL East Division finalist for the MLBPA's 2016 Marvin Miller Man of the Year Award, which recognizes a player's on-field performances and contributions to his community.
- Has partnered with Athlete Brand to design a t-shirt that benefits A Kid's Place, an organization that works to provide stability and care for children removed from their homes due to abuse, neglect, or abandonment.
- In 2016, with NYY teammates, visited Harlem Grown garden and joined a class of elementary school students in planting seeds and learning about healthy eating.

Rob Refsnyder's Career Record

IVOD	Reisilyuei	3 Ca	ieei	wec	OI U															
YEAR	CLUB	AVG	G	AB	R	Н	2B	3B	HR	RBI	SH	SF	HB	BB	SO	SB	CS	OBP	SLG	OPS
2012	Charleston	.241	46	162	22	39	8	0	4	22	0	1	3	16	25	11	1	.319	.364	.683
2013	Charleston	.370	13	54	9	20	4	1	0	6	0	0	2	6	12	7	0	.452	.481	.933
	Tampa	.283	117	413	66	117	28	2	6	51	2	3	11	78	70	16	6	.408	.404	.812
2014	Trenton	.342	60	228	35	78	19	5	6	30	0	0	2	14	38	5	5	.385	.548	.934
	Scranton/WB	.300	77	287	47	86	19	1	8	33	1	2	2	41	67	4	4	.389	.456	.845
2015	Scranton/WB	.271	117	450	66	122	28	2	9	56	1	6	9	56	73	12	2	.359	.402	.761
	NEW YORK-AL	.302	16	43	3	13	3	0	2	5	0	0	0	3	7	2	0	.348	.512	.860
2016	Scranton/WB	.316	54	209	25	66	10	1	2	20	0	3	1	17	30	6	0	.365	.402	.767
	NEW YORK-AL	.250	58	152	25	38	9	0	0	12	0	3	1	18	30	2	1	.328	.309	.637
2017	Scranton/WB	.312	38	138	20	43	11	2	2	12	0	2	4	15	30	2	1	.390	.464	.854
	NEW YORK-AL	.135	20	37	3	5	1	1	0	0	0	0	0	3	8	2	0	.200	.216	.416
	Buffalo	.417	4	12	3	5	1	0	0	2	0	0	0	3	2	0	0	.533	.500	1.033
	TORONTO	.196	32	51	5	10	1	0	0	0	0	0	1	5	9	2	1	.281	.216	.496
2018	TAMPA BAY	.167	40	84	10	14	3	0	2	5	0	0	0	18	26	0	2	.314	.274	.588
	Durham	.283	51	184	31	52	10	0	4	15	0	1	4	18	46	0	0	.357	.402	.760
2019	Reno	.000	1	4	0	0	0	0	0	0	0	0	0	0	1	0	0	.000	.000	.000
	Louisville	.315	85	298	42	94	21	2	10	45	0	4	1	31	86	0	2	.377	.500	.877
	AZL Reds	.333	2	9	1	3	1	0	0	1	0	0	1	0	1	0	0	.400	.444	.844
2020	TEXAS	.200	15	30	4	6	1	0	0	1	0	1	1	2	11	0	0	.265	.233	.498
2021	St. Paul	.318	18	66	13	21	5	0	5	14	0	1	1	12	13	0	0	.425	.621	1.046
	MINNESOTA	.245	51	139	21	34	7	0	2	12	0	1	0	17	40	1	0	.325	.338	.663
Major	League Totals	.224	232	536	71	120	25	1	6	35	0	5	3	66	131	9	4	.310	.308	.618
Minor	League Totals	.297	683	2514	380	746	165	16	56	307	4	23	41	307	494	63	21	.379	.442	.821

2012: Signed by the New York Yankees as a 5th-round selection in the 2012 June Draft: 2017: Acquired by the Toronto Blue Jays in exchange for 1B Ryan McMahon, 7/23; Claimed off waivers by the Cleveland Indians, 11/20; 2018: Purchased by the Tampa Bay Rays from the Cleveland Indians, 3/27; Signed by the Arizona Diamondbacks as a minor league free agent, 11/26; 2019: Acquired by the Cincinnati Reds in exchange for a player to be named later, 4/7; Signed by the Texas Rangers as a minor league free agent, 12/5; 2020: Signed by the Minnesota Twins as a minor league free agent, 11/23; On injured list with a concussion, 6/1-7; On injured list with a left hamstring strain, 6/14-8/4; On injured list with a right elbow impingement, 9/18 through end of season; 2021: Signed by the Boston Red Sox as a minor league free agent, 12/1

Wild Card Record

YEAR	CLUB	AVG	G	AB	R	Н	2B	3B	HR	RBI	SH	SF	HB	BB	SO	SB	cs	OBP	SLG	OPS
2015	NYY vs. HOU	.000	1	3	0	0	0	0	0	0	0	0	0	0	0	0	0	.000	.000	.000

Career Fielding Record

POS	PCT.	G	GS	PO	Α	E	TC	DP
1B	.986	36	27	207	5	3	215	15
2B	.957	43	29	41	93	6	140	17
3B	-	1	0	0	0	0	0	0
OF	.988	119	85	159	9	2	170	2

Career Single-Game Highs

HITS: 4, 5/17/21 vs. CWS; DOUBLES: 2, 5/25/21 vs. BAL; HOME RUNS: 1, 6x, last 5/25/21 vs. BAL; RBI: 3, 5/30/18 at OAK; RUNS SCORED: 3, 5/25/21 vs. BAL; WALKS: 2, 7x, last 9/4/21 at TB; STRIKEOUTS: 4, 8/11/17 vs. PIT; STOLEN BASES: 1, 9x, last 9/8/21 at CLE; HITTING STREAK: 6. 9/28/15-5/21/16: EJECTIONS: None

Home Run Notes

MULTI-HOME RUN GAMES (0); 2-HOME RUN GAMES (0); LEADOFF (0); GRAND SLAMS (0); PINCH-HIT (0); EXTRA-INNING (0); GAME-ENDING (0); INSIDE-THE-PARK (0)

Major League Firsts

GAME: 7/11/15 at BOS (started at 2B); HIT: 7/12/15 at BOS off Tommy Layne (single, 7th inning); HOME RUN: 7/12/15 at BOS off Alexi Ogando (2-run, 9th inning); GAME-ENDING RBI: N/A



Bats: Right • Throws: Right • Height: 6-0 • Weight: 220

Age: 31 • MLB Service: 6 years, 119 days

Born: 8/13/1990 in Bonao, DR

Resides: Bonao, DR

Acquired: Signed as a minor league free agent on 3/18/2022

Contract Status: Signed through 2022



Non-Roster Invitee

The Rundown

- ls in his 14th professional season, his 1st full season in the Red Sox organization.
- Originally signed by the Mets as an international free agent on 8/21/08...Converted to a full-time reliever in July 2014.
- Has appeared in 385 ML games (1 start) with NYM (2015-18), LAA (2018-20), MIN (2021), and BOS (2021).
- Has made 5 Opening Day rosters (2016-17, '19-21).
- Has finished 122 ML games and earned 41 saves...His 77 games finished from 2019-21 ranked T-5th in the AL and 13th in the majors.
- ♦ Was 1 of only 6 pitchers to make 70+ appearances in both 2019 (71) and 2021 (72)...The only other AL pitcher to do that was Yusmeiro Petit...His 161 appearances from 2019-21 ranked T-10th in the majors.
- Pitched for the Dominican Republic in the 2017 World Baseball Classic.

Additional Career Highlights

- Learned the Angels' 2019 Nick Adenhart Pitcher of the Year Award after leading the club in saves (23-for-27).
- ♣ In 2019, retired 27 straight batters from 8/21-9/14 and threw 10.1 consecutive no-hit innings from 8/27-9/15.
- Made the lone start of his ML career on 4/21/19 vs. SEA, his 235th career game.
- Made his ML debut with the Mets on 4/24/15 at NYY.
- Las a 3.24 ERA (3 ER/8.1 IP) with 9 SO and 1 BB in 9 career Postseason outings for NYM (2015) and BOS (2021).
- Pitched for Scottsdale in the 2013 Arizona Fall League.
- In 2012 with Brooklyn, was named a New York-Penn League mid-season All-Star and was tabbed the league's Pitcher of the Week on 8/13...Earned his team's Sterling Award (affiliate MVP).
- In 2012, allowed 0 runs in his final 36.0 IP, then threw a 9.0-inning shutout in the opening round of the playoffs on 9/7 vs. Hudson Valley.
- Pitched for Licey in the Dominican Winter League following the 2014 and 2020 seasons.

MOST PITCHING APPEARANCES IN THE AMERICAN LEAGUE (2019-21)

Rk.	Pitcher (Clubs)	G
1.	Yusmeiro Petit (OAK)	184
2.	Liam Hendriks (OAK/CWS)	168
3.	Adam Ottavino (NYY/BOS)	166
T4.	Scott Barlow (KC)	164
T4.	Jake Diekman (KC/OAK)	164
6.	Hansel Robles (MIN/BOS)	161
7.	Matt Barnes (BOS)	154

MOST GAMES FINISHED IN THE AMERICAN LEAGUE (2019-21)

Rk.	Pitcher (Clubs)	GF
1.	Liam Hendriks (OAK/CWS)	119
2.	Aroldis Chapman (NYY)	107
3.	Alex Colome (CWS/MIN)	103
4.	Brad Hand (CLE/TOR)	80
T5.	Ian Kennedy (KC/TEX)	77
T5.	Hansel Robles (MIN/BOS)	77
T7.	Ryan Pressly (HOU)	72
T7.	Matt Barnes (BOS)	72

CABALLO BLANCO

Hansel is nicknamed "Caballo Blanco" (White Horse). His entrance from the bullpen at Angel Stadium became a viral hit in 2019, as it featured theme music of WWE's The Undertaker and video of a galloping white horse, candles, the moon, and lightning bolts.

Hansel Robles, Continued

	ST PITCHING APPEARANCE HE AMERICAN LEAGUE (20:	
Rk.	Pitcher (Club)	G
1.	Bryan Shaw (CLE)	81
2.	Yusmeiro Petit (OAK)	78
3.	Steve Cishek (LAA)	74
T4.	Hansel Robles (MIN/BOS)	72
T4.	Jake Brentz (KC)	72
T4.	Mike Mayers (LAA)	72
T4.	Ryne Stanek (HOU)	72

2021 Highlights

- Pitched in a career-high 72 games for the Twins (45 G) and Red Sox (27 G), going 14-for-16 in save opportunities with a 4.43 ERA (34 ER/69.0 IP).
- Made 60+ appearances for the 3rd time in his career (68 in 2016, 71 in 2019).
- \$51 of his 72 outings were scoreless.
- Had 14 saves and 17 holds...Only 5 other pitchers had 10+ saves and 15+ holds (Carlos Estévez, Giovanny Gallegos, Adam Ottavino, Tyler Rogers, Paul Sewald).
- With the Red Sox, posted a 3.60 ERA (10 ER/25.0 IP) and averaged 11.88 SO/9.0 IP (33 SO).
- Matched the longest scoreless streak of his career (by games), allowing 0 runs in his final 15 outings of the regular season (8/30-10/2).
- Posted an 11.12 ERA over a span of 12 outings from 6/22-8/6 (14 ER/11.1 IP)...In his other 60 appearances, posted a 2.76 ERA (10 ER/32.2 IP).

2021 Timeline

- Made the Twins' Opening Day roster...Moved into the closer's role in May and converted 10 of 12 save chances for MIN, including 8 in a row from 5/26-7/19.
- In 25 games from 4/26-6/20, posted a 1.75 ERA (5) ER/25.2 IP).
- His season ERA through 6/20 (33 G) was 2.76, but he posted an 11.12 ERA in his final 12 games with the Twins (14 ER/11.1 IP) before being traded to the Sox.
- Acquired by the Sox with cash considerations on 7/30, in exchange for minor league RHP Alex Scherff.
- In his first 12 games with BOS, posted a 7.94 ERA, a 2.12 WHIP, and a .327 opponent AVG (11.1 IP, 10 ER, 16 H)...Allowed 0 runs in his remaining 15 games for the Sox.
- Recorded his 1st save as a Red Sox on 8/24 vs. MIN... Entered in the 9th inning with 0 outs and 2 inherited runners and retired all 3 batters faced (2 SO).

HANSEL'S 2	021 S	CORI	ELESS	STRI	EAK
Game	IP	н	R	BB	SO
8/30 at TB	1.0	0	0	1	2
9/4 vs. CLE	0.1	0	0	0	0
9/5 vs. CLE	1.0	0	0	0	2
9/8 at TB	1.0	1	0	0	2
9/11 at CWS	1.0	1	0	0	1
9/12 at CWS	1.0	0	0	1	2
9/18 vs. BAL	1.0	0	0	0	2
9/19 vs. BAL	1.0	1	0	0	1
9/21 vs. NYM	1.0	0	0	0	2
9/25 vs. NYY	0.2	0	0	0	0
9/26 vs. NYY	1.0	0	0	0	1
9/28 at BAL	0.2	2	0	0	0
9/29 at BAL	1.0	0	0	0	1
10/1 at WSH	1.0	0	0	2	0
10/2 at WSH	1.0	0	0	1	1
Totals:	13.2	5	0	5	17
(0.00 ERA, 0.7	3 WHIP	, .111	oppo	nent A	AVG)

- Beginning 8/30, finished the regular season with 15 consecutive scoreless appearances, matching the longest streak of his career (also 8/17-9/24/19)...Allowed 0 hits in 11 of those 15 outings.
- Earned the save in the Sox' 2-1 come-from-behind win. on 9/8 vs. TB...Was on the mound for Hunter Renfroe's game-ending OF assist at 3rd base.

POSTSEASON: Pitched in 6 Postseason games.

- Threw a scoreless 8th inning in the Sox' 6-2 win over the Yankees in the AL Wild Card Game, and again in their 14-6 win over the Rays in Game 2 of the ALDS.
- Pitched a scoreless 7th inning in the Sox' 12-3 win over the Astros in Game 3 of the ALCS.

Personal

- Full name is Hansel Manuel Sanchez Robles (HAHNsell ROBE-lace).
- Married his wife, Yasmilka Morel, in December 2019.
- Attended Escuela Basica Sonador Bonao.
- 🦶 Raises cattle and enjoys hiking along rivers and fields in Sonador.

In the Community

Is active in the community in Sonador, DR...Delivers Christmas meals and participates in children's baseball clinics in the offseason.

Hansel Robles, Continued

Hansel Robles's Career Record

YEAR	CLUB	W-L	ERA	G-GS	CG-SHO	SV	IP	Н	R	ER	HR	НВ	BB	SO	SO/9	WHIP	AVG
2009	DSL Mets	5-4	2.91	15-9	0-0	0	58.2	47	30	19	0	9	16	60	9.20	1.07	.216
2010	DSL Mets	3-3	3.09	14-12	0-0	1	67.0	64	27	23	1	5	13	51	6.85	1.15	.257
2011	Kingsport	3-1	2.68	15-0	0-0	1	37.0	28	13	11	2	10	16	42	10.22	1.19	.211
2012	Brooklyn	6-1	1.11	12-12	0-0	0	72.2	47	14	9	0	4	10	66	8.17	0.78	.184
2013	GCL Mets	0-1	4.22	2-2	0-0	0	10.2	12	6	5	0	2	2	5	4.22	1.31	.300
	St. Lucie	5-4	3.72	16-15	0-0	0	84.2	83	38	35	8	6	29	66	7.02	1.32	.259
2014	Binghamton	7-6	4.31	30-18	1-1	0	110.2	107	57	53	10	7	43	106	8.62	1.36	.255
2015	Las Vegas	1-0	0.00	5-0	0-0	0	7.2	6	0	0	0	0	1	10	11.74	0.91	.207
	NEW YORK-NL	4-3	3.67	57-0	0-0	0	54.0	37	27	22	8	2	18	61	10.17	1.02	.190
2016	NEW YORK-NL	6-4	3.48	68-0	0-0	1	77.2	69	32	30	7	1	36	85	9.85	1.35	.240
2017	NEW YORK-NL	7-5	4.92	46-0	0-0	0	56.2	47	31	31	10	5	29	60	9.53	1.34	.226
	Las Vegas	0-1	5.79	18-0	0-0	4	23.1	27	16	15	5	2	14	22	8.49	1.76	.287
2018	Las Vegas	0-0	3.52	8-0	0-0	2	7.2	7	3	3	1	0	5	7	8.22	1.57	.241
	NEW YORK-NL	2-2	5.03	16-0	0-0	0	19.2	21	11	11	7	1	10	23	10.53	1.58	.280
	LOS ANGELES-AL	0-1	2.97	37-0	0-0	2	36.1	32	15	12	2	1	15	36	8.92	1.29	.237
2019	LOS ANGELES-AI	5-1	2.48	71-1	0-0	23	72.2	58	20	20	6	0	16	75	9.29	1.02	.221
2020	LOS ANGELES-AL	0-2	10.26	18-0	0-0	1	16.2	19	20	19	4	1	10	20	10.80	1.74	.284
2021	MINNESOTA	3-4	4.91	45-0	0-0	10	44.0	37	28	24	6	3	24	43	8.80	1.39	.231
	BOSTON	0-1	3.60	27-0	0-0	4	25.0	21	11	10	2	2	13	33	11.88	1.36	.223
Major	League Totals	27-23	4.00	385-1	0-0	41	402.2	341	195	179	52	16	171	436	9.75	1.27	.230
Minor	League Totals	30-21	3.24	135-68	1-1	8	480.0	428	204	173	27	45	149	435	8.16	1.20	.239
Red So	x Totals	0-1	3.60	27-0	0-0	4	25.0	21	11	10	2	2	13	33	11.88	1.36	.223

2008: Signed by the New York Mets as an international free agent, 8/21 (signed by Ramon Pena, Ismael Cruz, and Marciano Alvarez); 2018: On injured list with a right knee sprain, 5/9-27; Claimed off waivers by the Los Angeles Angele, 6/23; On injured list with a right shoulder impingement, 8/15-25; 2020: Signed by the Minnesota Twins as a free agent, 12/29; 2021: Acquired by the Boston Red Sox with cash considerations in exchange for minor league RHP Alex Scherff, 7/30; 2022: Signed by the Boston Red Sox as a minor league free agent, 3/18

DD CO CO/O WILLD AVC

Post:	season	Record			
VEAD	CLUD	10/ 1	EDA	 CC CIIO	CV

YEAR	CLUB	W-L	ERA	G-GS	CG-SHO	sv	IP	н	R	ER	HR	НВ	BB	so	SO/9	WHIP	AVG
		0-1	3.24	9-0	0-0	0	8.1	7	4	3	2	0	1	9	9.72	0.96	.233
Wild	Card Record	l															
YEAR	CLUB	W-L	ERA	G-GS	CG-SHO	SV	IP	Н	R	ER	HR	HB	BB	SO	SO/9	WHIP	AVG
2021	BOS vs. NYY	0-0	0.00	1-0	0-0	0	1.0	0	0	0	0	0	0	1	9.00	0.00	.000
Divis	ion Series R	eco	rd														
YEAR	CLUB	W-L	ERA	G-GS	CG-SHO	SV	IP	Н	R	ER	HR	НВ	BB	SO	SO/9	WHIP	AVG
2015	NYM vs. LAD	0-0	0.00	1-0	0-0	0	1.0	0	0	0	0	0	0	2	18.00	0.00	.000
2021	BOS vs. TB	0-0	10.80	2-0	0-0	0	1.2	4	2	2	1	0	0	3	16.20	2.40	.444
Divisio	n Series Totals	0-0	6.75	3-0	0-0	0	2.2	4	2	2	1	0	0	5	16.88	1.50	.333
Leag	ue Champio	nsh	ip Se	ries R	ecord	I											
									_	ED	HR	IID					
YEAR	CLUB	W-L	ERA	G-GS	CG-SHO	SV	IP	Н	R	ER	пк	HB	BB	so	50/9	WHIP	AVG
YEAR 2015	CLUB NYM vs. CHC	W-L	ERA	G-GS	CG-SHO	sv		H d Not∣		EK	пк	нв	RR	50	50/9	WHIP	AVG
		W-L 0-1	3.38	G-GS 3-0	CG-SHO 0-0	SV				EK 1	пк 1	0	1	SO	3.38	WHIP 1.50	.333
2015	NYM vs. CHC BOS vs. HOU						Di	d Not	Pitch					1 1			
2015 2021 LCS To	NYM vs. CHC BOS vs. HOU	0-1 0-1	3.38	3-0	0-0	0	Di 2.2	d Not	Pitch 2	1	1	0	1	1	3.38	1.50	.333
2015 2021 LCS To	NYM vs. CHC BOS vs. HOU tals	0-1 0-1	3.38	3-0 3-0	0-0	0	Di 2.2	d Not	Pitch 2	1	1	0	1	1	3.38	1.50	.333
2015 2021 LCS To	NYM vs. CHC BOS vs. HOU tals	0-1 0-1 cord	3.38 3.38	3-0 3-0	0-0 0-0	0 0	Di 2.2 2.2	d Not 3 3	Pitch 2 2	1 1	1 1	0 0	1 1	1 1	3.38 3.38	1.50 1.50	.333 .333
2015 2021 LCS To Worl YEAR 2015	NYM vs. CHC BOS vs. HOU tals d Series Rec CLUB	0-1 0-1 cord W-L 0-0	3.38 3.38 ERA 0.00	3-0 3-0 G-GS 2-0	0-0 0-0	0 0	2.2 2.2 1P	d Not 3 3 3	Pitch 2 2 2	1 1	1 1	0 0	1 1 BB	1 1	3.38 3.38 SO/9	1.50 1.50 WHIP	.333 .333
2015 2021 LCS To Worl YEAR 2015	NYM vs. CHC BOS vs. HOU tals d Series Rec CLUB NYM vs. KC	0-1 0-1 cord W-L 0-0	3.38 3.38 ERA 0.00	3-0 3-0 G-GS 2-0	0-0 0-0	0 0	2.2 2.2 1P	d Not 3 3 3	Pitch 2 2 2	1 1	1 1	0 0	1 1 BB	1 1	3.38 3.38 SO/9	1.50 1.50 WHIP	.333 .333

Career Single-Game Highs

INNINGS: 3.2, 6/21/16 vs. KC; STRIKEOUTS: 6, 6/21/16 vs. KC; HITS: 5, 2x, last 8/24/16 at STL; RUNS: 5, 3x, last 8/25/21 vs. MIN; EARNED RUNS: 5, 5/15/17 at ARI; WALKS: 3, 6x, last 8/12/21 vs. TB; HOME RUNS: 3, 5/28/16 vs. LAD; EJECTIONS (1): 9/30/15 at PHI (HP, Bob Davidson); SCORELESS INNINGS STREAK: 17.1, 8/17-9/24/19

Major League Firsts

APPEARANCE: 4/24/15 at NYY (1.0 IP, entered in 7th inning with runners on 1st and 2nd with 0 outs); STRIKEOUT: 4/24/15 at NYY (Brian McCann, swinging); WIN: 6/15/15 vs. TOR (2.0 IP); SAVE: 9/23/16 vs. PHI (2.2 IP)

CHRIS SALE

Bats: Left • Throws: Left • Height: 6-6 • Weight: 184 Opening Day Age: 33 • MLB Service: 11 years, 61 days

Born: 3/30/1989 in Lakeland, FL

Resides: Fort Myers, FL

Acquired: From the Chicago White Sox in exchange

for 4 minor league players on 12/6/2016 Contract Status: Signed through 2024



- Enters his 13th ML season, his 6th with the Red Sox... Signed a 5-year extension on 3/23/19 (2020-24).
- Made his ML debut only 60 days after being selected 13th overall by the White Sox in the 2010 June Draft.
- Pitched in relief in 2010 and 2011, then finished in the top 6 in Cv Young Award voting in each of his first 7 seasons as a starter (2012-18)...The only other pitchers ever to finish in the top 6 in Cy Young Award voting in 7 straight seasons are Greg Maddux (1992-98), Clayton Kershaw (2011-17), and Max Scherzer (2013-19).
- Is a 7-time All-Star (2012-18)...Started 3 consecutive All-Star Games for the AL from 2016-18.
- Has made 5 Opening Day starts (2013, '14, '16, '18, '19).
- Has struck out 30.6% of his batters faced, the highest rate in the Live Ball Era (min. 1,000.0 IP).
- Missed the entire 2020 season recovering from Tommy John surgery performed on 3/30/20 by Dr. Neal ElAttrache at the Kerlan-Jobe Institute in Los Angeles, CA.
- Leads the AL since the start of 2012 in strikeouts (1,948) and games with 10+ strikeouts (78).
- Recorded 200+ SO in each of the 7 seasons from 2013-19, including a career-best 308 in 2017.
- Made 25+ starts in each season from 2012-19...The only other AL pitcher to do so in that time was Rick Porcello.
- Closed out the 2018 World Series by striking out the side in the 9th inning of Game 5 at Dodger Stadium.

LEAGUE LEADER

Chris has led the AL in the following categories:

<u>Strikeouts</u>	Innings Pitched
2015 - 274	2017 - 214.1 (led MLB)
2017 - 308 (led MLB)	

Complete Games

SO/9.0 IP 2013 - 4 (tied) 2014 - 10.76 2016 - 6 (led MLB) 2015 - 11.82 (led MLB)

2017 - 12.93 (led MLB) SO/BB

2015 - 6.52

*Qualifying seasons only

SALE'S CY YOUNG AWARD FINISHES

20126th
20135th
20143rd
20154th
20165th
20172nd
20184th

Sale is the only pitcher ever to finish in the top 6 in American League Cy Young Award voting in as many as 7 consecutive years.

CHRIS SALE'S RANKINGS SINCE BECOMING A STARTER (2012-2021)

Stat	AL	MLB
1,948 SO	1st	2nd
3.06 ERA	1st	4th
1.04 WHIP	1st	4th
11.11 SO/9.0 IP	1st	3rd
5.58 SO/BB	1st	2nd
.220 opponent AVG	1st	5th
.630 opponent OPS	1st	4th
78 games w/10+ SO	1st	2nd
40 games w/12+ SO	1st	1st
Min. 1.000	.0 IP	

CHRIS SALE'S RANKINGS SINCE JOINING THE

NED 30% (2017 2021)		
Sale	AL	MLB
13.04 SO/9.0 IP	1st	1st
6.47 SO/BB	1st	1st
.209 opponent AVG	3rd	5th
.621 opponent OPS	3rd	5th
1.00 WHIP	3rd	5th
3.09 ERA	4th	7th
815 SO	3rd	11th
43 games w/10+ SO	1st	T-2nd
20 games w/12+ SO	1st	1st
Min. 500.0 IP		

Chris Sale, Continued

CHRIS SALE IN THE LIVE BALL ERA (1920-2021)		
Rk.	Pitcher	SO%
1.	Chris Sale	30.6
2.	Jacob deGrom	30.2
3.	Yu Darvish	29.8
4.	Max Scherzer	29.4
5.	Robbie Ray	29.2
Rk.	Pitcher	SO/BB
1.	Chris Sale	5.33
2.	Jacob deGrom	5.10
Rk.	Pitcher	SO/9.0 IP
1.	Robbie Ray	11.21
2.	Chris Sale	11.08
3.	Yu Darvish	11.07
Rk.	Pitcher	WHIP
1.	Mariano Rivera	1.000
2.	Clayton Kershaw	1.004
3.	Jacob deGrom	1.011
4.	Chris Sale	1.042
5.	Pedro Martinez	1.054
	(Min. 1,000.0	IP)

CHRIS SALE'S ALL-TIME RED SOX RANKINGS	
Sale	Rank
13.04 SO/9.0 IP	1st
6.47 SO/BB	1st
.209 opponent AVG	2nd
.621 opponent OPS	2nd
1.00 WHIP	3rd
43 games w/10+ SO	3rd
20 games w/12+ SO	T-2nd
Min. 500.0 IP	

SINGLE SEASON (1920-2021)			
Rk.	Pitcher (Club)	Year	SO/9.0
1.	Gerrit Cole (HOU)	2019	13.82
2.	Chris Sale (BOS)	2018	13.50
3.	Randy Johnson (ARI)	2001	13.41
4.	Pedro Martinez (BOS)	1999	13.20
5.	Chris Sale (BOS)	2017	12.93
Min. 150.0 IP			
HIGHEST STRIKEOUT % IN A			

ILICUIECT CO/O O ID DATIO IN A

SINGLE SEASON (1920-2021)			
Rk.	Pitcher (Club)	Year	SO%
1.	Gerrit Cole (HOU)	2019	39.9
2.	Chris Sale (BOS)	2018	38.4
3.	Pedro Martinez (BOS)	1999	37.5
4.	Randy Johnson (ARI)	2001	37.4
5.	Chris Sale (BOS)	2017	36.2
6.	Pedro Martinez (BOS)	2001	35.7
7.	Chris Sale (BOS)	2019	35.6
Min. 100.0 IP			

Major League Records

- Started 3 consecutive All-Star Games from 2016-18, matching the longest streak in MLB history (also Lefty Gomez, 1933-35; and Robin Roberts, 1953-55)...Is the only pitcher ever to start consecutive All-Star Games for 2 different organizations (2016-CWS, 2017-BOS).
- His 3 career immaculate innings (all with BOS) are tied with Sandy Koufax and Max Scherzer for the most by any pitcher on record...Joins Lefty Grove as the only pitchers ever to record multiple immaculate innings in a single season (5/8/19 at BAL and 6/5/19 at KC).
- Has recorded 7 seasons with 200+ SO and 50 or fewer BB, the most in MLB history...The only other pitchers with as many as 5 such seasons are Hall of Famers Pedro Martinez and Roy Halladay (5 each).
- Reached career strikeouts 1,500 and 2,000 in fewer innings than any other pitcher in history (source: Elias), doing so in 1,290.0 IP and 1,626.0 IP, respectively...In 2021, Jacob deGrom broke Sale's record for fewest innings needed to record 1,500 SO, doing so in 1,258.2 IP.
- List the only pitcher since 1900 with 10+ SO in 4 straight starts while increasing his total in each outing (source: Elias)...Had 10 SO on 5/23/15 vs. MIN, 12 on 5/28/15 at BAL, 13 on 6/3/15 at TEX, and 14 on 6/8/15 vs. HOU.
- ♣ Holds the single-season AL record for SO/9.0 IP prior to the All-Star break (13.12 in 2018) (min. 15 GS).
- Holds single-season records for most strikeouts on the road (191 in 2017) and games with 10+ SO on the road (13 in 2017).
- Owns MLB's longest streak with 11+ SO and 1 BB or fewer (5 from 6/19-7/11/18)...No other pitcher has done that in as many as 4 consecutive starts (source: Elias).
- Recorded 3 consecutive starts of 12+ SO with 1 or 0 runs allowed from 5/28-6/8/15, joining Sandy Koufax (3 straight in 1965) as the only ML pitchers since 1900 to do that (source: Elias).
- Struck out 10+ batters in 8 straight appearances from 5/23-6/30/15 and again from 4/10-5/19/17...ls the only pitcher with multiple double-digit strikeout streaks of at least 8 games (source: Elias).
- In 10 starts from 6/8-8/12/18, struck out 109 batters with a 0.69 ERA (5 ER/65.0 IP)...According to Elias, he is 1 of 2 pitchers ever with 100+ SO and 5 ER or fewer allowed over any 10-start span since ER became an official stat in 1912...He also accomplished that feat in is 10 starts from 6/13-9/11/18 (101 SO, 4 ER)...Jacob deGrom aslo did so in 10 starts from 4/10-6/16/21.
- Recorded 12+ SO on just 68 pitches on 8/12/18 at BAL...Is the only ML pitcher on record to finish a start with 12+ SO on 70 or fewer pitches.
- List the only pitcher in MLB history with multiple outings of 10+ SO and 1 or 0 hits vs. NYY, having done so on 5/22/14 with CWS and 6/30/18 with BOS (source: Elias).
- Later on Opening Day in 2019 (3/28 at SEA)...He is the only pitcher since at least 1908 to strike out the final batter of a World Series, then strike out the first batter that winning club faced in the following regular season.
- Prior to Sale, the last pitcher to record the final out of a World Series and then throw that winning club's first pitch of the following regular season was SF's Madison Bumgarner (2014-15)...The last AL pitcher to do so was BAL's Scott McGregor (1983-84), and the only other Sox pitcher to do it was Carl Mays (1918-19).

12

20

MOST CONSECUTIVE GAMES WITH 12+ SO **Pitcher** G Year 5 Randy Johnson 1998 Pedro Martinez 5 1999 5 Chris Sale 2015 MOST CONSECUTIVE **GAMES WITH 10+ SO** Pitcher G Year Gerrit Cole 9 2019 **Chris Sale** 8 2015, '17 Pedro Martinez 8 1999

Red Sox Records

- Is the only pitcher ever to start multiple All-Star Games as a Red Sox (2017, 2018).
- Owns Red Sox career records for SO/9.0 IP (13.04) and SO/BB ratio (6.47) (min. 500.0 IP).
- Holds the Red Sox' single-season record for strikeouts by a LHP (308 in 2017).
- Holds the Red Sox' single-season record for strikeouts prior to the All-Star break (188 in 2018), most games with 10+ strikeouts prior to the break (12 in 2017), and SO/9.0 IP prior to the break (13.12 in 2018).
- Let us the only pitcher in Fenway Park history to allow 0 runs and strike out 10+ batters in 3 straight starts at the venue (6/24-7/27/18)...The only other pitchers in the Live Ball Era to record 3 consecutive home starts with 10+ SO and 0 R are Randy Johnson (1998) and Sandy Koufax (1965).
- 🥾 In June/July 2018, joined Pedro Martinez (April/May 1999) as the only Red Sox ever to be named Player or Pitcher of the Month in back-to-back months.
- Holds the Red Sox' single-game records for strikeouts against the Blue Jays (15 on 5/11/18 at TOR) and against the Rockies (17 on 5/14/19 vs. COL).
- Earned his 1st win with BOS on 4/15/17 vs. TB and recorded 12 SO, the most ever by a pitcher in his 1st win as a member of the Red Sox (source: Elias).
- Began his Red Sox career with 4 consecutive starts in which he threw 7.0+ innings while allowing 2 ER or fewer and 5 hits or fewer...That is the longest such streak to begin a Red Sox career since ER became an official stat.
- On 7/15/17 vs. NYY, struck out 13 Yankees and allowed 3 hits over 7.2 scoreless IP...Is the only BOS pitcher in the Live Ball Era with 13+ SO and 3 or fewer hits in a scoreless start against the Yankees.
- Is the only Red Sox pitcher to throw 6.0+ scoreless innings and allow no more than 1 hit on Opening Day (3/29/18 vs. TB).
- Made 4 straight scoreless starts of 5.0+ IP from 7/11-8/12/18, tied for the longest such streak by a BOS pitcher (also Pedro Martinez in 2002, Luis Tiant in 1972, Ray Culp in 1968, Rube Foster in 1914, and Cy Young in 1903).
- Made 3 straight scoreless starts of 5.0+ IP with 3 or fewer hits allowed from 7/22-8/12/18, tied for the longest such streak by a Red Sox pitcher (also Pedro Martinez in 2002).
- Struck out 10+ batters and allowed 4 or fewer hits in 4 straight starts from 5/3-19/2019...According to Elias, that is tied for the longest such streak ever by a Red Sox pitcher (also Pedro Martinez, 1999).

MOST STARTS WITH 0 BB AND 12+ STRIKEOUTS Rk. **Pitcher Starts** Randy Johnson 15 1. 12 T2. Roger Clemens Gerrit Cole T2. 12

MOST GAMES WITH 10+ STRIKEOUTS, RED SOX HISTORY		
Rk.	Pitcher	Games
1.	Pedro Martinez	72
2.	Roger Clemens	68
3.	Chris Sale	43
MOST GAMES WITH 12+ STRIKEOUTS, RED SOX HISTORY		
Rk.	Pitcher	Games
1.	Pedro Martinez	30
T2.	Roger Clemens	20

White Sox Records

T2.

Chris Sale

T2.

5.

Chris Sale

Pedro Martinez

- Named to 5 consecutive All-Star teams as a member of the White Sox (2012-16), tied with Billy Pierce (1955-59) for the longest streak by a pitcher in CWS history.
- Owns 4 of the 8 highest single-season SO/9.0 IP marks in CWS history, including a then-franchise-record 11.82 in 2015 (since surpassed).
- Owns the White Sox' 4 highest single-season SO/BB ratios, including a franchise-best 6.52 in 2015.
- Owns the White Sox' single-season strikeout record (274 in 2015).
- Holds the White Sox' record for most consecutive seasons with 200+ SO (4, 2013-16).
- Owns CWS career records for most games with 10+ SO (35), most games with 12+ SO (20), and most games with 10+ SO and 0 BB (7).
- 4 His 75 SO in June 2015 are the most ever by a White Sox pitcher in any calendar month in the Live Ball Era.
- Listhe only pitcher in White Sox history to strike out 14+ batters and walk none in a game, doing so on 6/19/15 vs. TEX and 8/26/16 vs. SEA (CWS lost both).
- Allowed 3 or fewer runs in each of his first 11 career. starts, joining Gary Peters (16 GS, 1963), Cisco Carlos (13, 1967-68), and Fred Klages (12, 1966-67) as the only pitchers in CWS history to accomplish the feat.
- Became the fastest pitcher in CWS history to reach 200 SO in a season (153.2 IP and 23 GS in 2015) as well as the fastest to reach 500 career SO (472.1 IP)...Dylan Cease then recorded 200 SO in 149.2 IP in 2021.
- Owns the White Sox' single-season records for most games with 10+ SO (13 in 2015), most games with 11+ SO (9 in 2015), most games with 12+ SO (8 in 2015), and most games with 13+ SO (5 in 2015).

Chris Sale, Continued

Additional Career Highlights

- Among active pitchers (min. 1,000.0 IP), ranks 1st in the AL and 3rd in MLB in ERA (3.03)...Also leads the AL in opponent AVG (.219) and WHIP (1.04).
- Named Red Sox Pitcher of the Year by the Boston Baseball Writers in 2017 and 2018.
- Was the only pitcher named to an All-Star team in each of the 7 seasons from 2012-18.
- Lis a 4-time AL Pitcher of the Month (September 2012, June 2015, June 2018, July 2018).
- Was the only AL pitcher to win 11+ games in each of the 7 seasons from 2012-18...The only other pitchers to do that were Max Scherzer and Zack Greinke.
- Last thrown 8.0+ innings in 53 starts since 2012, tied for 2nd-most in MLB (Kershaw-61, Price-53).
- Las allowed 1 or 0 runs in 95 of his 241 starts (39.4%), the most in the AL from 2012-21.
- Has posted a sub-3.50 ERA in 10 of his 11 ML seasons, including a sub-3.00 mark in 5 of them (1.93 in 2010, 2.11 in 2018, 2.17 in 2014, 2.79 in 2011, 2.90 in 2017).
- ♣ Joined Max Scherzer as the only pitchers to record 200+ SO in each of the 7 seasons from 2013-19...Is 1 of 15 pitchers in MLB history to record as many as 7 seasons with 200+ SO...Is 1 of 5 pitchers in ML history with 200+ SO in 7+ consecutive seasons (also Walter Johnson, Tom Seaver, Roger Clemens, Max Scherzer).
- Joins Roger Clemens (8) and Pedro Martinez (6) as the only Red Sox with 200+ SO in as many as 3 seasons.
- Has held LHH to a .202 AVG and a .526 OPS (244-for-1,206, 12 HR)...Faced 518 consecutive lefties without allowing a HR from 9/8/12-6/10/16.
- Has recorded 10+ SO in 78 starts during his career... That is the 2nd-most in the majors since the start of 2012 (Max Scherzer-98), but 30 more than any other AL pitcher in that time (Justin Verlander-48).
- Recorded 12+ SO in a game 40 times from 2012-19, 18 more than any other pitcher in that span (Scherzer-22).
- Has 12 career starts with 12+ SO and 0 BB, tied with Roger Clemens and Gerrit Cole for the 2nd-most ever (Randy Johnson-15).
- In 2017, set the AL record for fewest innings needed to reach 200 SO in a season (141.1), then broke his own record in 2018 (136.0)...That record was broken by Gerrit Cole in 2019 (133.1).
- Joins Randy Johnson (1997, 1999-2001) and Pedro Martinez (2000) as the only pitchers ever to reach 250 SO in their first 25 games of a season (2017; source: Elias).
- Has produced 4 scoreless streaks of 20.0+ IP: 28.0 from 5/6-6/2/13, 22.2 from 5/23-6/8/15, 21.1 IP from 7/6-26/17, and 35.0 IP from 7/6-9/21/18 (source: STATS)...Recorded MLB's longest scoreless streak (35.0 IP) and longest homerless streak (74.0 IP) of 2018.
- Has struck out 6 consecutive batters faced in a game 3 times: 8/26/16 vs. SEA, 5/11/18 at TOR, and 5/14/19 vs. COL (first 6 batters).

CHRIS SALE'S 7 STARTS FROM JUNE 24-AUGUST 12, 2018

In 7 starts from 6/24-8/12/18, Chris went 6-0 with a 0.20 ERA (1 ER/44.0 IP), the lowest mark by a Red Sox pitcher over any 7-start span since ER became an official stat in the AL in 1913 (source: Elias).

The last pitcher with a 0.20 ERA or lower over a 7-start span (min. 15.0 IP) was Bob Gibson in his 1968 MVP season (0.14 ERA from 6/6-7/6, source: Elias).

Game	Stats
6/24 vs. SEA	7.0 IP, 4 H, 0 R, 1 BB, 13 SO
6/30 at NYY	7.0 IP, 1 H, 0 R, 1 BB, 11 SO
7/6 at KC	6.0 IP, 5 H, 1 R, 1 BB, 12 SO
7/11 vs. TEX	7.0 IP, 6 H, 0 R, 1 BB, 12 SO
7/22 at DET	6.0 IP, 2 H, 0 R, 0 BB, 9 SO
7/27 vs. MIN	6.0 IP, 3 H, 0 R, 2 BB, 10 SO
8/12 at BAL	5.0 IP, 1 H, 0 R, 0 BB, 12 SO
Totals: 0.20 ERA, 44	4.0 IP, 22 H, 1 R, 6 BB, 79 SO

- Is 1 of 4 pitchers in ML history to record multiple games with 14+ SO and 0 BB in a team loss, having done so 4 times (6/19/15 vs. TEX, 8/26/16 vs. SEA, 5/11/18 at TOR, 5/14/19 vs. COL)...The others are Randy Johnson (3 times), Jacob deGrom (twice) and Justin Verlander (twice).
- ♣ Is 1 of 5 pitchers since 1900 to allow 1 or 0 hits and strike out 10+ batters in consecutive starts, doing so on 4/17/14 vs. BOS and 5/22/14 vs. NYY (source: Elias)... The others are R.A. Dickey (2012), Max Scherzer (2015), Mike Clevinger (2019), and Blake Snell (2021).
- In 2015, became the 1st pitcher since Pedro Martinez (2002) to lead the AL in both SO (274) and SO/BB (6.52).
- Won his first 9 starts of 2016, the 2nd-longest seasonopening streak in White Sox history behind Eddie Cicotte (12 in 1919) and tied for 8th-longest in the modern era (since 1900) at the time...Had a 1.58 ERA in those games.
- Tossed 7.0+ innings and allowed 2 or fewer ER in each of his first 6 starts of 2017, joining Dave 'Boo' Ferriss (8, 1945) and Ernie Shore (6, 1914) as the only pitchers to begin a Red Sox career with such a streak since earned runs became an official stat in the AL in 1913.
- Led MLB with 10 scoreless starts of 6.0+ IP in 2017, tied with Smoky Joe Wood (1912) for the 2nd-most by a Red Sox in a single season (Cy Young had 11 in 1904).
- Is 1 of 6 LHP in ML history to record 15+ SO with 1 or 0 hits allowed, doing so on 8/16/15 vs. CHC...The others are Randy Johnson (4x), Clayton Kershaw, Jon Lester, Warren Spahn and Danny Duffy (once each).
- Was the only player from the 2010 June Draft to appear in the majors that season...Became the 1st White Sox pitcher to make his ML debut in the same year he was drafted since Alex Fernandez in 1990.
- Following the 2010 season, ranked by *Baseball America* as the White Sox' No. 1 prospect and the No. 20 prospect in all of baseball...Also ranked as having the best fastball, changeup, and slider in the CWS system.

WORTH THE WAIT

When Chris made his 2021 debut on 8/14 vs. BAL, it had been 732 days since his last ML appearance (8/13/19).

2021 Highlights

- Returned to make 9 starts for the Red Sox after missing the entire 2020 season (Tommy John surgery).
- The Red Sox went 7-2 in his starts.
- Allowed 3 ER or fewer in each of his 9 outings and 2 ER or fewer in 8 of them.
- Made 6 of his starts at Fenway Park, where he went 5-0 with a 2.48 ERA (8 ER/29.0 IP), 36 SO, and 6 BB.
- In 6 starts at night, was 4-1 with a 2.84 ERA, a 1.04 WHIP, and a .219 opponent AVG (31.2 IP, 10 ER, 25 H).
- Held lefties to 1 XBH (double) and a .154 AVG/.346 OPS (4-for-26, 0 BB, 8 SO).
- Threw an immaculate 3rd inning on 8/26 vs. MIN. matching Sandy Koufax for the most by any pitcher on record (3, later joined by Max Scherzer).

2021 Timeline

- Placed on the 60-day IL on 2/18.
- Made 5 rehab starts from 7/15-8/7, including 1 with the FCL Red Sox, 2 with Double-A Portland, and 2 with Triple-A Worcester...Struck out 35 batters and walked 5 in 20.0 IP (17 H, 3 R, 1.35 ERA).
- Reinstated from the IL on 8/14 and started that night vs. BAL...Made 3 starts in August, going 3-0 with a 2.35 ERA (4 ER/15.1 IP), 21 SO, and 3 BB.
- Placed on the COVID-19 Related IL on 9/10...Reinstated on 9/17 and made 4 more starts, including the season finale on 10/3 at WSH (2.1 IP, 2 R).

POSTSEASON: Made 3 starts, striking out 11 in 9.0 IP.

- Started Game 2 of the ALDS at TB (1.0 IP. 5 R) but did not factor into the decision during the Sox' 14-6 win.
- Started Game 1 of the ALCS at HOU...Allowed 1 run in 2.2 IP (5 H, 1 BB, 2 SO).
- Took the loss in Game 5 of the ALCS at Fenway Park despite limiting HOU to 2 ER in 5.1 IP (3 H, 4 R, 2 BB, 7 SO).

MOST CONSECUTIVE SEASONS WITH 200+ STRIKEOUTS

Rk.	Pitcher	Seasons
1.	Tom Seaver	9 (1968-76)
2.	Max Scherzer	8 (2012-19)
T3.	Roger Clemens	7 (1986-92)
T3.	Walter Johnson	7 (1910-16)
T3.	Chris Sale	7 (2013-19)

RED SOX IMMACULATE INNINGS

Chris Sale has recorded 3 immaculate innings, tied with Sandy Koufax and Max Scherzer for the most by any pitcher on record.

Pitcher	Game	Inning
Pedro Martinez	5/18/02 vs. SEA	1st
Clay Buchholz	8/16/12 at BAL	6th
Craig Kimbrel	5/11/17 at MIL	9th
Rick Porcello	8/9/17 at TB	5th
Chris Sale	5/8/19 at BAL	7th
Chris Sale	6/5/19 at KC	8th
Chris Sale	8/26/21 vs. MIN	3rd

ONE-TWO PUNCH

Chris Sale recorded 14 SO and 0 BB on 5/8/19 vs. BAL (8.0 IP, 3 H), then had a career-high 17 SO and 0 BB on 5/14/19 vs. COL (7.0 IP, 3 H)...According to Elias:

- Sale became just the 2nd pitcher since 1900 to strike out 30+ batters and walk none over a 2-start span, joining Dwight Gooden in 1984.
- Sale became the 1st pitcher ever with 17+ SO in a start of 7.0 IP or fewer.
- Sale is the only pitcher ever to allow 3 or fewer hits with 14+ SO and 0 BB in consecutive starts.
- Sale is only the 2nd Red Sox pitcher ever to post back-to-back starts of at least 10 SO and 0 BB, joining Cy Young (9/19 & 9/23, 1905).
- It had been 19 years since a Sox pitcher struck out 17+ batters (Pedro Martinez, 17, 5/6/00 vs. TB).
- Sale struck out his first 6 batters on 5/14 vs. COL, the longest streak of his career to begin a game, and tied for the longest by a Red Sox in the Expansion Era (1961-present)...Ray Culp struck out his first 6 batters faced on 5/11/70 at CAL.

SALE RECORDS 308 STRIKEOUTS IN 2017

- According to Elias, in only 2 of the 34 previous 300-SO seasons since 1900 did a pitcher have fewer walks. than Sale did (41) at the time of No. 300: Curt Schilling in 2002 (31) and Pedro Martinez in 1999 (37).
- 🦶 Sale joined Randy Johnson (1999 with ARI), Nolan Ryan (1989 with TEX & 1972 with CAL), and Steve Carlton (1972 with PHI) as the only pitchers since 1900 to record 300+ SO in his 1st season with a franchise.
- Sale reached 300 SO in 209.1 IP...Only Johnson (197.2 in 2001) and Martinez (203.2 in 1999) have done it faster.

Chris Sale. Continued

HIGHEST SO/9.0 IP RATIO VS. AL EAST OPPONENTS, LIVE BALL ERA

Opponent	Pitcher	SO/9.0 IP
Baltimore Orioles	Chris Sale	12.53
Boston Red Sox	Nolan Ryan	11.15
New York Yankees	Chris Sale	11.71
Tampa Bay Rays	Chris Sale	12.82
Toronto Blue Jays		10.78

Min. 100.0 IP

EASTERN STANDARD

- Chris has a sub-3.00 ERA against each of the 5 AL East clubs: BAL (2.71), BOS (2.29), NYY (2.98), TB (2.93), and TOR (2.93).
- Has posted a 2.82 ERA (173 ER/552.0 IP) at the 5 AL East ballparks: Camden Yards (2.20), Fenway Park (3.15), Rogers Centre (2.13), Tropicana Field (2.09), and Yankee Stadium (3.71).
- Has averaged 12.82 SO/9.0 IP vs. the Rays and 12.53 SO/9.0 IP vs. the Orioles, the two highest marks for any pitcher against any single opponent in the Live Ball Era (min. 100.0 IP).
- Had 192 SO vs. AL East clubs in 2017, the highest single-season total ever against the division.

Personal

- Full name is Christopher Allen Sale.
- He and his wife, Brianne, have 3 sons: Rylan, Brayson, and Camden.
- Pitched at Florida Gulf Coast University from 2008-10... His number (41) was retired by the school on 1/31/15... Was inducted into the school's inaugural Athletics Hall of Fame (Class of 2021), as well as the ASUN Conference's inaugural Hall of Fame (Class of 2015).
- Named 2010 National Player of the Year by Collegiate Baseball after going 11-0 with a 2.01 ERA (23 ER/103.0 IP).
- Named by Baseball America as the No. 1 prospect in the Cape Cod League in 2009 after going 4-2 with a 1.47 ERA (9 ER/55.0 IP) and 57 SO for Yarmouth-Dennis.
- Graduated in 2007 from Lakeland (FL) High School... Selected by COL in the 21st round of the June Draft, but did not sign.

In the Community

- In 2021, served as captain of The BASE, an urban academy that leverages sports as a vehicle to engage youth in a positive, success-driven culture.
- During the 2021 season, purchased suites for 2 games for soldiers and veterans.
- On 12/6/19, donated \$1 million to Florida Gulf Coast University at the school's annual Night at the Nest Gala fundraiser...It is the largest donation ever by a former FGCU athlete and the largest by an FGCU alum (Chris's wife, Brianne, graduated from FGCU).

LOWEST WHIP IN A SINGLE SEASON, RED SOX HISTORY

Rk.	Pitcher	Year	WHIP
1.	Pedro Martinez	2000	0.74
2.	Chris Sale	2018	0.86
3.	Cy Young	1905	0.87

LOWEST OPPONENT AVERAGE IN A SINGLE SEASON, RED SOX HISTORY

Rk.	Pitcher	Year	AVG
1.	Pedro Martinez	2000	.167
2.	Chris Sale	2018	.181
3.	Dick Radatz	1964	.186

Min. 150.0 IP

MOST STRIKEOUTS IN A SEASON, **RED SOX HISTORY**

1.	Pedro Martinez	313 (1999)
2.	Chris Sale	308 (2017)
3.	Roger Clemens	291 (1988)

MOST GAMES WITH 10+ STRIKEOUTS IN A SEASON, RED SOX HISTORY

Pedro Martinez 19 (1999) **Chris Sale** 18 (2017)

- 🥾 Is a regular participant in meet-and-greet events, including with individuals and patients from Boston Children's Hospital, the Jimmy Fund, and the Home Base program, as well as military veterans and 2013 Boston Marathon survivors.
- Visited the Walter Reed Medical Center in Washington, DC. in May 2019.
- On 1/30/18, helped deliver nearly 10 tons of supplies to aid Hurricane Maria recovery efforts in Puerto Rico... Helped distribute food, water, and supplies to nearly 300 families, and athletic gear to roughly 100 children.
- Attended Red Sox Winter Weekend in January 2017, 2018, and 2019, signing autographs, posing for pictures with fans, and taking part in panel discussions.
- In spring training, has visited Golisano Children's Hospital and taken part in the annual Children's Hospital Celebrity Golf Classic...In 2019, met with the Parkland Little League team and a group from the Sunshine Kids.
- Has participated in several events that benefit the Red Sox Foundation and the BoSox Club.
- For the White Sox, visited patients at Lurie Children's Hospital each season from 2013-16...In 2015, participated in the Comer Teen Program and hosted a Bear Necessities event at U.S. Cellular Field.
- In 2013, hosted families through the Make-A-Wish Foundation...In 2011-12, participated in the Charities Celebrity Bowling Classic and played video games with troops serving overseas as part of the "Pros vs. G.I. Joes" event.
- Also visited kids at the Bulls/Sox Academy, read to children at a local library in Glendale, AZ, and visited veterans at the Hines (IL) VA Hospital.

SO/9 WHIP

AVG

Chris Sale's Career Record

YEAR	CLUB	W-L	ERA	G-GS	CG-SHO	SV	IP	Н	R	ER	HR	НВ	BB	SO	SO/9	WHIP	AVG
2010	Winston-Salem	0-0	2.25	4-0	0-0	0	4.0	3	2	1	0	0	2	4	9.00	1.25	.200
	Charlotte	0-0	2.84	7-0	0-0	0	6.1	3	2	2	2	0	4	15	22.13	1.11	.136
	CHICAGO-AL	2-1	1.93	21-0	0-0	4	23.1	15	5	5	2	0	10	32	12.34	1.07	.185
2011	CHICAGO-AL	2-2	2.79	58-0	0-0	8	71.0	52	22	22	6	2	27	79	10.01	1.11	.203
2012	CHICAGO-AL	17-8	3.05	30-29	1-0	0	192.0	167	66	65	19	6	51	192	9.00	1.14	.235
2013	CHICAGO-AL	11-14	3.07	30-30	4-1	0	214.1	184	81	73	23	14	46	226	9.49	1.07	.230
2014	CHICAGO-AL	12-4	2.17	26-26	2-0	0	174.0	129	48	42	13	11	39	208	10.76	0.97	.205
	Charlotte	0-0	0.00	1-1	0-0	0	4.0	1	0	0	0	0	2	11	24.75	0.75	.077
2015	CHICAGO-AL	13-11	3.41	31-31	1-0	0	208.2	185	88	79	23	13	42	274	11.82	1.09	.233
2016	CHICAGO-AL	17-10	3.34	32-32	6-1	0	226.2	190	88	84	27	17	45	233	9.25	1.04	.227
2017	BOSTON	17-8	2.90	32-32	1-0	0	214.1	165	73	69	24	8	43	308	12.93	0.97	.208
2018	BOSTON	12-4	2.11	27-27	0-0	0	158.0	102	39	37	11	14	34	237	13.50	0.86	.181
2019	BOSTON	6-11	4.40	25-25	1-1	0	147.1	123	80	72	24	13	37	218	13.32	1.09	.221
2020	BOSTON						[Did Not	Pitch								
2021	FCL Red Sox	0-0	0.00	1-1	0-0	0	3.0	4	0	0	0	0	0	5	15.00	1.33	.308
	Portland	0-0	2.45	2-2	0-0	0	7.1	6	2	2	1	1	1	15	18.41	0.95	.214
	Worcester	1-0	0.93	2-2	0-0	0	9.2	7	1	1	0	0	4	15	13.97	1.14	.194
	BOSTON	5-1	3.16	9-9	0-0	0	42.2	45	19	15	6	4	12	52	10.97	1.34	.269
Major	League Totals	114-74	3.03	321-241	16-3	12	1672.1	1357	609	563	178	102	386	2059	11.08	1.04	.219
Minor	League Totals	1-0	1.57	17-6	0-0	0	34.1	24	7	6	3	1	13	65	17.04	1.08	.189
Red So	x Totals	40-24	3.09	93-93	2-1	0	562.1	435	211	193	65	39	126	815	13.04	1.00	.209

2007: Selected by the Colorado Rockies in the 21st round of the June Draft (did not sign); 2010: Signed by the Chicago White Sox as a 1stround selection (13th overall) in the June Draft (signed by Jose Ortega); 2014: On disabled list with a flexor muscle strain in his left arm, 4/18-5/21; 2015: On disabled list with a right foot cuboid avulsion fracture, 3/27-4/11; 2016: Acquired by the Boston Red Sox in exchange for INF Yoán Moncada, OF Luis Alexander Basabe, and RHPs Michael Kopech and Victor Diaz, 12/6; 2018: On disabled list with mild left shoulder inflammation, 7/28-8/11; On disabled list with mild left shoulder inflammation, 8/15-9/10; 2019: On injured list with left elbow inflammation, 8/14 through remainder of season; 2020: On injured list recovering from Tommy John surgery, 6/28 through remainder of season; 2021: On injured list recovering from Tommy John surgery, 2/18-8/13; On COVID-19 Related Injured List, 9/10-16

Н

ER HR НВ BB SO

Postseason	Record
------------	--------

ERA

G-GS CG-SHO SV

Division	Series R																
Division Series Record																	
YEAR CLU	В	W-L	ERA	G-GS	CG-SHO	SV	IP	Н	R	ER	HR	НВ	BB	SO	SO/9	WHIP	AVG
2017 BOS	vs. HOU	0-2	8.38	2-1	0-0	0	9.2	13	9	9	4	0	1	12	11.17	1.45	.310
2018 BOS	vs. NYY	1-0	2.84	2-1	0-0	0	6.1	5	2	2	0	0	2	9	12.79	1.11	.217
2021 BOS	vs. TB	0-0	45.00	1-1	0-0	0	1.0	4	5	5	1	0	1	2	18.00	5.00	.571
Division Ser	ries Totals	1-2	8.47	5-3	0-0	0	17.0	22	16	16	5	0	4	23	12.18	1.53	.306
League Championship Series Record																	
YEAR CLU	В	W-L	ERA	G-GS	CG-SHO	SV	IP	Н	R	ER	HR	HB	BB	SO	SO/9	WHIP	AVG
2018 BOS	vs. HOU	0-0	4.50	1-1	0-0	0	4.0	1	2	2	0	1	4	5	11.25	1.25	.083
	vs. HOU	0-1	3.38	2-2	0-0	0	8.0	8	5	3	1	1	3	9	10.13	1.38	.250
LCS Totals		0-1	3.75	3-3	0-0	0	12.0	9	7	5	1	2	7	14	10.50	1.33	.205
World Series Record																	
YEAR CLU	В	W-L	ERA	G-GS	CG-SHO	SV	IP	Н	R	ER	HR	НВ	BB	SO	SO/9	WHIP	AVG
2018 BOS	vs. LAD	0-0	5.40	2-1	0-0	0	5.0	5	3	3	1	0	2	10	18.00	1.40	.250
All-Star	Game Re	cor	d														
YEAR CLU	В	W-L	ERA	G-GS	CG-SHO	SV	IP	Н	R	ER	HR	НВ	BB	SO	SO/9	WHIP	AVG
2012 AL at	t KC	0-0	0.00	1-0	0-0	0	1.0	2	0	0	0	0	0	1	9.00	2.00	.400
2013 AL at	t NYM	1-0	0.00	1-0	0-0	0	2.0	0	0	0	0	0	0	2	9.00	0.00	.000
2014 AL at	t MIN	0-0	9.00	1-0	0-0	0	1.0	1	1	1	0	1	0	1	9.00	1.00	.200
	t CIN						Select	ed—D	id Not	Pitch							
2016 AL at	t SD	0-0	9.00	1-1	0-0	0	1.0	1	1	1	1	0	0	1	9.00	1.00	.250
2017 AL at	t MIA	0-0	0.00	1-1	0-0	0	2.0	3	0	0	0	0	0	2	9.00	1.50	.375
	t WSH	0-0	0.00	1-1	0-0	0	1.0	1	0	0	0	0	0	1	9.00	1.00	.250
All-Star Gan	ne Totals	1-0	2.25	6-3	0-0	0	8.0	8	2	2	1	1	0	8	9.00	1.00	.250

Career Single-Game Highs

AVG G AB

.115 321 26

Career Batting Totals

Major League Totals

INNINGS: 9.0, 14x, last 6/5/19 at KC; LOW-HIT COMPLETE GAME: 1, 5/12/13 vs. LAA; STRIKEOUTS: 17, 5/14/19 vs. COL; HITS: 12, 7/30/15 at BOS; RUNS: 9, 4/30/15 at MIN; WALKS: 5, 3x, last 5/19/19 vs. HOU; HOME RUNS: 4, 2x, last 9/26/17 vs. TOR; WINNING STREAK: 10, 10/2/15-5/19/16; EJECTIONS (3): 4/23/15 vs. KC (HP, Sam Holbrook); 6/13/18 at BAL (HP, Brian Knight); 8/3/19 at NYY-G1 (HP, Mike Estabrook); SCORELESS INNINGS STREAK: 35.0, 7/6-9/21/18

0 0 0

Major League Firsts

APPEARANCE: 8/6/10 at BAL (0.0 IP, entered to start 8th inning); STRIKEOUT: 8/12/10 vs. MIN (Danny Valencia, swinging); WIN: 9/6/10 at DET (2.2 IP): SAVE: 9/1/10 at CLE (1.0 IP)

14

47 YOLMER SÁNCHEZ

Bats: Switch • Throws: Right • Height: 5-11 • Weight: 200

Opening Day Age: 29 • MLB Service: 5 years, 40 days

Born: 6/29/1992 in Maracay, VZ **Resides:** Litchfield Park. AZ

Acquired: Signed as a minor league free agent on 2/9/2022

Contract Status: Signed through 2022



Non-Roster Invitee

The Rundown

- Enters his 14th professional season, his 1st in the Red Sox organization.
- Originally signed by the White Sox as an international free agent in 2009...Has spent time in the CWS (2009-20), SF (2020), BAL (2021), and ATL (2021) organizations.
- Has played 658 ML games, all with CWS from 2014-20.
- In the majors, has made 389 starts at 2B, 191 at 3B, and 10 at SS...Has also made 1 appearance in RF and 1 pitching appearance.
- Won the 2019 AL Rawlings Gold Glove Award at 2B.
- Luring his ML career, has batted .239 with 4 HR as a right-handed hitter (128-for-535), and .246 with 28 HR as a left-handed hitter (420-for-1,704).

Additional Career Highlights

- Played in 140+ games for CWS in all 3 seasons from 2017-19, including a career-high 155 in 2018...In that time, he ranked 22nd in the majors with 445 games played (6th in AL).
- Led CWS in 2018 in games played (155), at-bats (600), hits (145), and triples (10)...Tied for 1st in the AL in triples.
- Named CWS' MLBPAA Heart & Hustle Award winner in 2018...The award honors active MLB players who demonstrate a passion for the game of baseball and best exemplify the values, spirit, and traditions of the game.
- His lone Postseason appearance came with CWS during Game 1 of the 2020 AL Wild Card Series at OAK (pinch-runner, 9th inning).
- Las recorded a 12-game hitting streak 3 times, tied for his career high...Did so in 2015, '17, and '19.
- Recorded a career-best 22-game on-base streak from 8/11-9/3/18, batting .301 (25-for-83) during that span.
- Made his lone pitching appearance on 9/25/20 vs. CHC, a 10-0 loss to the Cubs...Entered to start the 9th inning and allowed 1 run (1.0 IP, 2 H, 1 HR).
- Has played 5 seasons for La Guaira in the Venezuelan Winter League (2011-15), winning the league's Rookie of the Year Award in 2014.

GOLD STAR

In 2019, Yolmer won the AL's Rawlings Gold Glove Award at 2B. It had been 21 years since a White Sox position player won the award (Robin Ventura in 1998). Earlier in 2019, Yolmer told NBC Sports Chicago, "I've believed in my defense since Day 1. That's why I use Rawlings, because in the future I want to win a Gold Glove."

Minor League Career Highlights

- Named an MiLB.com Organization All-Star twice (2012, '14) and a post-season All-Star once (2012, High-A Carolina League).
- Received the International League Player of the Week award twice in 2015 (4/12-18 & 4/26-5/2).
- Selected to the 2012 Futures Game as a member of the World Team...Matt Barnes (USA) and Xander Bogaerts (World) were also selected.
- Ranked by Baseball America as one of the White Sox' top prospects in 2012 (No. 21), '13 (No. 3), '14 (No. 12), and '15 (No. 12)...Rated the best hitter for average and best defensive infielder in the White Sox system in 2013.
- Played for Salt River in the Arizona Fall League in 2012.

2021 Highlights

- Attended ML Spring Training camp with BAL...Played in 15 Grapefruit League games.
- Released by the Orioles on 3/30 and signed with the Braves the next day as a minor league free agent.
- Began 2021 at the Alternate Training Site before spending the rest of the season with Triple-A Gwinnett.
- Played 102 games, making 35 starts at 2B, 28 at 3B, 19 at SS, 3 in RF, and 1 in LF...Posted a .993 fielding percentage (1 E/148 TC) in 41 games at 2B.

Personal

- Full name is Yolmer Carlos Sánchez...Went by Carlos prior to the 2017 season.
- He and his wife, Moralis, have 2 sons, Noah and Alan.
- 🥾 Attended Miguel José Sanz High School.

Yolmer Sánchez, Continued

Yolmer Sánchez's Career Record

YEAR	CLUB	AVG	G	AB	R	Н	2B	3B	HR	RBI	SH	SF	HB	BB	SO	SB	CS	OBP	SLG	OPS
2009	DSL White Sox	.156	22	32	7	5	0	0	0	3	- 1	0	1	8	10	- 1	0	.341	.156	.497
2010	DSL White Sox	.269	52	156	26	42	5	2	1	18	1	1	4	41	26	7	3	.431	.346	.777
2011	Bristol	.250	5	16	4	4	1	0	0	3	0	0	3	5	2	- 1	2	.500	.313	.813
	Kannapolis	.288	63	264	44	76	10	1	1	27	7	1	7	15	49	7	8	.341	.345	.686
2012	Winston-Salem	.315	92	365	57	115	14	6	1	42	7	6	7	31	64	19	10	.374	.395	.769
	Birmingham	.370	30	119	17	44	9	1	0	13	- 1	1	2	10	22	7	5	.424	.462	.886
	Charlotte	.256	11	39	4	10	2	0	0	1	0	0	0	0	6	0	0	.256	.308	.564
2013	Charlotte	.241	112	432	50	104	20	2	0	28	11	3	4	29	76	16	7	.293	.296	.589
2014	Charlotte	.293	110	437	60	128	19	6	7	57	10	6	5	36	84	16	4	.349	.412	.761
	CHICAGO-AL	.250	28	100	6	25	5	0	0	5	0	1	0	3	25	- 1	1	.269	.300	.569
2015	CHICAGO-AL	.224	120	389	40	87	23	1	5	31	6	1	5	19	81	2	2	.268	.326	.589
	Charlotte	.344	29	131	17	45	10	0	2	17	1	0	1	4	28	5	2	.368	.466	.834
2016	Charlotte	.255	61	235	31	60	11	2	8	29	4	2	2	17	55	10	4	.309	.421	.730
	CHICAGO-AL	.208	53	154	15	32	9	1	4	21	2	1	1	5	42	0	1	.236	.357	.593
2017	CHICAGO-AL	.267	141	484	63	129	19	8	12	59	7	4	4	35	111	8	9	.319	.413	.732
2018	CHICAGO-AL	.242	155	600	62	145	34	10	8	55	7	3	5	49	138	14	6	.306	.372	.678
2019	CHICAGO-AL	.252	149	496	59	125	20	4	2	43	7	3	5	44	117	5	4	.318	.321	.639
2020	CHICAGO-AL	.313	12	16	7	5	3	0	1	1	0	0	0	5	5	0	0	.476	.688	1.164
2021	Gwinnett	.216	102	310	36	67	9	3	9	35	2	1	7	35	88	6	3	.309	.352	.661
Major	League Totals	.245	658	2239	252	548	113	24	32	215	24	13	23	160	519	30	23	.300	.360	.660
Minor	League Totals	.276	689	2536	353	700	110	23	29	273	45	21	43	231	510	95	48	.344	.372	.716

2009: Signed by the Chicago White Sox as an international free agent (signed by Amador Arias), 5/29; 2020: Signed by the San Francisco Giants as a minor league free agent, 1/31; Signed by the Chicago White Sox as a minor league free agent, 8/28; Claimed off waivers by the Baltimore Orioles, 10/30; 2021: Signed by the Atlanta Braves as a minor league free agent, 3/31; 2022: Signed by the Boston Red Sox as a minor league free agent, 2/9

Wild Card Game Record

YEAR	CLUB	AVG	G	AB	R	Н	2B	3B	HR	RBI	SH	SF	HB	BB	SO	SB	CS	OBP	SLG	OPS
2020	CWS vs. OAK		1	0	0	0	0	0	0	0	0	0	0	0	0	0	0			

Career Fielding Record

POS	PCT.	G	GS	PO	Α	E	TC	DP
P	1.000	1	0	0	1	0	1	0
2B	.987	414	389	722	1035	24	1781	282
3B	.969	204	191	183	354	17	554	17
SS	.978	16	10	15	30	1	46	8
RF	1.000	1	0	1	0	0	1	0

Career Single-Game Highs

HITS: 4, 9/20/19 at DET; DOUBLES: 2, 11x, last 9/6/20 at KC; HOME RUNS: 1, 32x, last 9/24/20 at CLE; RBI: 4, 3x, last 6/26/18 vs. MIN; RUNS SCORED: 3, 3x, last 8/14/19 vs. HOU; WALKS: 3, 3x, last 9/2/19 at CLE; STRIKEOUTS: 4, 9/12/18 at KC; STOLEN BASES: 2, 9/2/17 vs. TB; HITTING STREAK: 12, 3x, last 8/13-24/19; EJECTIONS: N/A

Home Run Notes

MULTI-HOME RUN GAMES (0); LEADOFF (1): 6/6/17 at TB off Chris Archer; GRAND SLAMS (0); PINCH-HIT (0); EXTRA-INNING (0); GAME-ENDING (0); INSIDE-THE-PARK (0)

Major League Firsts

GAME: 7/13/14 at CLE (started at SS); HIT: 8/22/14 at NYY off Shane Greene (single, 1st inning); HOME RUN: 7/25/15 at CLE off Carlos Carrasco (solo, 4th inning); GAME-ENDING RBI: 5/18/15 vs. CLE (single, 10th inning)

18 HIROKAZU SAWAMURA

Bats: Right • Throws: Right • Height: 6-0 • Weight: 225

Opening Day Age: 34 • MLB Service: 1 year

Born: 4/3/1988 in Tochigi, Japan

Resides: Tochiqi, Japan

Acquired: Signed as a free agent on 2/16/2021

Contract Status: Signed through 2022

(dual club/player option for 2023)



- Enters his 2nd season with the Red Sox organization, after making 55 appearances in his ML debut in 2021.
- Is 1 of 9 players born in Japan to play for the Red Sox (see table on right).
- Spent the 10 years prior to joining the Red Sox pitching in Japan's Nippon Professional Baseball for the Yomiuri Giants (2011-20) and Chiba Lotte Marines (2020)...Helped Yomiuri win the 2012 Japan Series title.
- ♣ Began his career as a starter but pitched only in relief from 2015-21...Recorded 36 saves in 2015 and led the Central League with 37 in 2016.
- Named 2011 Central League Rookie of the Year and a 2013 All-Star...Tabbed MVP of the first game in the 2013 NPB All-Star Series.
- Last posted a sub-3.00 ERA 5 times, including a career-best 1.32 mark in 2015.
- Pitched for Japan in the 2013 World Baseball Classic, as well as in the World Baseball and Softball Confederation's first Premier12 tournament in 2015.

2021 Highlights

- Made the Sox' Opening Day roster and spent the entire season in the majors, going 5-1 with 10 holds and a 3.06 ERA (18 ER/53.0 IP).
- Ranked 4th among AL rookies in pitching appearances (55) and 5th in holds (10)...Among the 35 AL rookies who threw 50.0+ innings, he ranked 5th in ERA (3.06).
- In 26 home games, allowed only 1 HR and went 4-0 with a 2.08 ERA (6 ER/26.0 IP)...In 29 road games, gave up 8 HR and posted a 4.00 ERA (12 ER/27.0 IP).
- Led the majors with an average velocity of 91.6 MPH on his splitter (min. 100 splitters thrown)...Of the 85 splitters thrown at 93.0+ MPH in the majors last season, he accounted for 69 of them (81.2%).
- Stranded 29 of 35 inherited runners, including 15 in a row from 6/25-8/17...Among ML pitchers with 30+ inherited runners, ranked 4th in inherited runners scored percent (17.1).

HIGHEST AVERAGE VELOCITY WITH SPLIT-FINGER FASTBALL (2021)

TITLE STEEL STORE (LOLI)									
Rk.	Pitcher (Team)	MPH							
1.	Hirokazu Sawamura (BOS)	91.6							
2.	David Bednar (PIT)	89.6							
3.	Taijuan Walker (NYM)	89.5							
4.	Yu Darvish (SD)	89.0							
	Min. 100 splitters thrown								

FIVE BIG OUTS

In the Red Sox' 2021 season finale (10/3 at WSH), Hirokazu entered the 3rd inning with 1 out, the bases loaded, and the Sox trailing the Nationals, 2-0. After stranding all 3 inherited runners with an inning-ending double play, Hirokazu threw a scoreless 4th inning. The Sox went on to clinch a Postseason berth with a 7-5 win.

BORN IN JAPAN AND PLAYED FOR THE RED SOX

Name	Pos.	Years
Tomo Ohka	RHP	1999-2001
Hideo Nomo	RHP	2001
Dave Roberts	OF	2004
Daisuke Matsuzaka	RHP	2007-12
Hideki Okajima	LHP	2007-11
Takashi Saito	RHP	2009
Junichi Tazawa	RHP	2009, '11-16
Koji Uehara	RHP	2013-16
Hirokazu Sawamura	RHP	2021

Hirokazu Sawamura, Continued

2021 Timeline

- 🦶 Made his big league debut in the season opener on 4/2 vs. BAL...Worked a scoreless 9th inning and fanned Austin Hays for his 1st ML strikeout.
- In his first 5 games, allowed 0 runs and 1 hit in 5.1 IP (1-for-16, 0.94 WHIP, .063 AVG).
- Earned his 1st ML win on 4/23 vs. SEA (1.1 IP, H, 3 SO).
- Faced 42 consecutive batters without issuing a walk between 4/18-5/20.
- In his debut against the Yankees (6/4 at NYY), struck out 5 of 7 batters faced with 1 BB over 2.0 scoreless IP.
- In his final 22 games leading into the All-Star break (5/11-7/11), was 3-0 with a 1.61 ERA (4 ER/22.1 IP) and a .181 opponent AVG (15-for-83).
- On the injured list with right tricep inflammation from 7/20-30...Made 1 rehab appearance with Triple-A Worcester...Also was on the COVID-19 Related IL from 8/31-9/13.
- Helped the Sox clinch a Postseason berth by throwing 1.2 scoreless innings in the season finale (10/3 at WSH)... Entered the 3rd inning with 1 out and the bases loaded and got Jordy Mercer to ground into a double play.

FASTEST SPLITTERS THROWN IN	2021
Rk. Pitcher (Team)	МРН

1. Hirokazu Sawamura (BOS) 95.2 Yu Darvish (SD) 95.0 T2. Hirokazu Sawamura (BOS) 95.0

Hirokazu Sawamura (BOS) 94.7 T5. Hirokazu Sawamura (BOS) 94.5 T5. Hirokazu Sawamura (BOS) 94.5

POSTSEASON: Made the Red Sox' ALCS roster and pitched in Games 1, 3, and 5...Threw a perfect 9th inning in Game 3 vs. HOU (W, 12-3).

Personal

- Attended Chuo University in Tokyo...According to Baseball-Reference, is the 1st player from the school ever to appear in MLB, as well as the only player born in Tochigi to play in the majors.
- According to Baseball-Reference, Sawamura is also the only MLB player to attend Sano Nihondai High School in Japan.

Hirokazu Sawamura's Career Record

YEAR	CLUB	W-L	ERA	G-GS	CG-SHO	SV	IP	Н	R	ER	HR	HB	BB	SO	SO/9	WHIP	AVG
2011	Yomiuri (Japan)	11-11	2.03	29-29	5-1	0	200.0	149	53	45	14	5	45	174	7.83	0.97	-
2012	Yomiuri (Japan)	10-10	2.86	27-26	2-1	0	169.0	172	56	54	12	4	54	138	7.35	1.34	-
2013	Yomiuri (Japan)	5-10	3.13	34-22	3-1	0	158.1	138	58	55	18	5	43	148	8.41	1.14	-
2014	Yomiuri (Japan)	5-3	3.72	12-11	2-1	0	72.2	69	31	30	3	2	14	66	8.17	1.14	-
2015	Yomiuri (Japan)	7-3	1.32	60-0	0-0	36	68.1	58	12	10	4	3	21	60	7.90	1.16	-
2016	Yomiuri (Japan)	6-4	2.66	63-0	0-0	37	64.1	60	20	19	5	1	22	55	7.69	1.27	-
2018	Yomiuri (Japan)	1-6	4.64	49-0	0-0	0	52.1	55	29	27	4	3	27	54	9.29	1.57	-
2019	Yomiuri (Japan)	2-2	2.61	43-0	0-0	1	48.1	40	14	14	3	3	17	55	10.24	1.18	-
2020	Yomiuri (Japan)	1-1	6.08	13-0	0-0	0	13.1	14	9	9	1	2	8	11	7.43	1.65	-
	Lotte (Japan)	0-2	1.71	22-0	0-0	1	21.0	10	4	4	2	0	10	29	12.43	0.95	-
2021	BOSTON	5-1	3.06	55-0	0-0	0	53.0	45	24	18	9	2	32	61	10.36	1.45	.227
	Worcester	0-0	0.00	1-0	0-0	0	1.0	0	0	0	0	0	0	1	9.00	0.00	.000
Major League Totals		5-1	3.06	55-0	0-0	0	53.0	45	24	18	9	2	32	61	10.36	1.45	.227
Minor	League Totals	0-0	0.00	1-0	0-0	0	1.0	0	0	0	0	0	0	1	9.00	0.00	.000
Japan '	Totals	48-52	2.77	352-88	12-4	75	868.1	765	286	267	66	28	261	790	8.19	1.18	-

2010: Selected by the Yomiuri Giants in the NPB Draft; 2020: Acquired by the Chiba Lotte Marines, 9/8; 2021: Signed by the Boston Red Sox as a free agent, 2/16; 2021: On injured list with right tricep inflammation, 7/20-30; On the COVID-19 Related Injured list, 8/31-9/13

League Championship Series Record

YEAR	CLUB	W-L	ERA	G-GS	CG-SHO	SV	IP	н	R	ER	HR	нв	BB	SO	50/9	WHIP	AVG
2021	BOS vs. HOU	0-0	4.50	3-0	0-0	0	2.0	2	1	1	0	1	2	2	9.00	2.00	.286
Wor	World Baseball Classic Record																
YEAR	CLUB	W-L	ERA	G-GS	CG-SHO	SV	IP	Н	R	ER	HR	HB	BB	SO	SO/9	WHIP	AVG
2013	Japan	0-0	2.70	4-0	0-0	0	3.1	3	1	1	0	0	0	3	8.10	0.90	.231

Career Single-Game Highs

INNINGS: 2.1, 9/24/21 vs. NYY; STRIKEOUTS: 5, 6/4/21 at NYY; HITS: 3, 2x, last 9/24/21 vs. NYY; RUNS: 3, 6/1/21 at HOU; WALKS: 3, 6/26/21 vs. NYY; HOME RUNS: 2, 2x, last 7/17/21 at NYY; WINNING STREAK: 4, 4/23-6/28/21; EJECTIONS: None; SCORELESS INNINGS STREAK: 6.1, 6/19-7/3/21

Major League Firsts

APPEARANCE: 4/2/21 vs. BAL (1.0 IP, entered to begin 9th inning); STRIKEOUT: 4/2/21 vs. BAL (Austin Hays, swinging); WIN: 4/23/21 vs. SEA (1.1 IP); SAVE: N/A

46 JOHN SCHREIBER

Bats: Right • Throws: Right • Height: 6-2 • Weight: 210 Opening Day Age: 28 • MLB Service: 1 year, 41 days

Born: 3/5/1994 in Wyandotte, MI

Resides: Rockwood, MI

Acquired: Claimed off waivers from

the Detroit Tigers on 2/18/2021

Contract Status: Signed through 2022



Non-Roster Invitee

Career Highlights

- Enters his 7th professional season, his 2nd with BOS.
- Is attending his 2nd consecutive ML Spring Training camp with the Sox.
- Has made 29 ML appearances (28 with DET and 1 with BOS).
- Spent his first 5 seasons in the DET organization after being selected in the 15th round of the 2016 June Draft.
- Made his ML debut with DET on 8/9/19 vs. KC, then made the Tigers' 2020 Opening Day roster.
- In 81 Triple-A appearances (8 starts), is 9-7 with a 2.51 ERA, 1.17 WHIP, .217 opponent AVG, and 9.67 SO/9.0 IP (125.2 IP, 100 H, 45 ER, 47 BB, 135 SO).
- Rated by *Baseball America* in 2018 as having the best control in the Tigers system.
- ♣ Named Double-A Erie's Pitcher of the Year in 2018 after recording 18 saves and a 2.48 ERA (16 ER/58.0 IP).
- Pitched for Mesa in the Arizona Fall League in 2018.
- In 2017, led the Midwest League (min. 50.0 IP) in ERA (0.54), opponent AVG (.147), and WHIP (0.66) while pitching for Single-A West Michigan.

2021 Highlights

- ♣ Appeared in 1 ML game but spent most of the season with Triple-A Worcester, making 33 appearances and leading the WooSox with a 2.71 ERA (min. 25.0 IP).
- Made 8 starts with Worcester, his 1st professional starts (0-2, 3.79 ERA, 19.0 IP, 19 H, 8 ER, 9 BB, 22 SO, HBP).
- With Worcester, held RHH to a .200 AVG and a .563 OPS (25-for-125, 1 HR).

- Lesignated for assignment by DET on 2/12 and claimed off waivers by BOS on 2/18...Attended spring training with the Red Sox...Designated for assignment on 3/30 and outrighted to Worcester on 4/2.
- Added to the ML roster on 9/1 and made his lone appearance for BOS on 9/5 vs. CLE, allowing only 1 run in 3.0 IP (4 H, 5 SO, 1 BB)...Set single-game career highs in innings and strikeouts.
- Returned to the Worcester roster on 9/6 and spent the rest of the season with the WooSox.
- Local Did not allow a run over his last 7 Triple-A outings from 8/21-10/3 (13.1 IP, 8 H, 5 BB, 12 SO).

Personal

- Full name is John Robert Schreiber.
- Is married to Rebecca.
- Graduated from the University of Northwestern Ohio... Left as the program's all-time saves leader (24) despite attending Henry Ford Community College as a freshman... Set the Racers program single-season saves record as a junior in 2015 (14).
- Let Enters 2022 as the only player from the University of Northwestern Ohio to play in the majors.
- Graduated from Carlson High School in MI.

In the Community

Participated in the Tigers' Dreams Come True program and the Tigers Winter Caravan...Also participated in the annual Holiday Giving Party with families from TAPS (Tragedy Assistance Program for Survivors).

John Schreiber's Career Record

YEAR	CLUB	W-L	ERA	G-GS	CG-SHO	SV	IP	Н	R	ER	HR	НВ	BB	SO	SO/9	WHIP	AVG
2016	Connecticut	2-3	2.76	18-0	0-0	0	29.1	23	14	9	0	1	9	24	7.36	1.09	.213
2017	West Michigan	5-1	0.54	27-0	0-0	11	50.1	25	5	3	0	3	8	70	12.52	0.66	.147
2018	Erie	3-7	2.48	49-0	0-0	18	58.0	47	25	16	2	4	19	59	9.16	1.14	.224
2019	Erie	0-0	2.57	5-0	0-0	0	7.0	4	2	2	1	0	3	12	15.43	1.00	.154
	Toledo	6-4	2.28	48-0	0-0	4	59.1	39	22	15	4	3	21	70	10.62	1.01	.187
	DETROIT	2-0	6.23	13-0	0-0	0	13.0	16	9	9	3	1	4	19	13.15	1.54	.296
2020	DETROIT	0-1	6.32	15-0	0-0	0	15.2	19	11	11	2	1	4	14	8.04	1.47	.297
2021	Worcester	3-3	2.71	33-8	0-0	1	66.1	61	23	20	3	1	26	65	8.82	1.31	.242
	BOSTON	0-0	3.00	1-0	0-0	0	3.0	4	1	1	0	0	1	5	15.00	1.67	.333
Major	League Totals	2-1	5.97	29-0	0-0	0	31.2	39	21	21	5	2	9	38	10.80	1.52	.300
Minor	League Totals	19-18	2.16	180-8	0-0	34	270.1	198	91	65	10	12	86	300	9.99	1.05	.203
Red So	x Totals	0-0	3.00	1-0	0-0	0	3.0	4	1	1	0	0	1	5	15.00	1.67	.333

2016: Signed by the Detroit Tigers as a 15th-round selection in the June Draft (signed by Jeff Kunkel); 2021: Claimed off waivers by the Boston Red Sox, 2/18

Career Single-Game Highs

INNINGS: 3.0, 9/5/21 vs. CLE; STRIKEOUTS: 5, 9/5/21 vs. CLE; HITS: 4, 9/5/21 vs. CLE; RUNS: 3, 2x, last 8/24/20 vs. CHC; EARNED RUNS: 3, 2x, last 8/24/20 vs. CHC; WALKS: 2, 8/10/19 vs. KC; HOME RUNS: 1, 5x, last 8/24/20 vs. CHC; EJECTIONS (0); SCORELESS INNINGS STREAK: 8.1, 7/27-8/15/20

Major League Firsts

APPEARANCE: 8/9/19 vs. KC (entered to start 9th inning); STRIKEOUT: 8/10/19 vs. KC (Ryan O'Hearn, swinging); WIN: 9/6/19 at OAK (0.2 IP); SAVE: N/A

RED SOX WHO HAVE PLAYED IN EVERY GAME

25 players have played in every game of a regular season for the Red Sox (a total of 43 times). Shortstop Everett Scott did so 5 straight years (1917-21) when he set the club record by playing in 832 consecutive games from 6/20/1916-10/2/1921.

YEAR	GAMES	PLAYER	YEAR	GAMES	PLAYER
1901	138	2B Hobe Ferris	1922	154	2B Del Pratt
		SS Freddy Parent	1924	156	2B Bill Wambsganss
		3B Jimmy Collins	1926	154	1B Phil Todt
		LF Tommy Dowd	1930	154	CF Tom Oliver
1902	138	1B Candy LaChance	1936	155	1B Jimmie Foxx
		SS Freddy Parent	1943	155	2B Bobby Doerr
		RF Buck Freeman	1948	155	SS Vern Stephens
1903	141	1B Candy LaChance			CF Dom DiMaggio
		2B Hobe Ferris	1949	155	SS Vern Stephens
		RF Buck Freeman			LF Ted Williams
1904	157	1B Candy LaChance	1956	155	CF Jimmy Piersall
		RF Buck Freeman	1958	155	3B Frank Malzone
		CF Chick Stahl	1959	154	3B Frank Malzone
1905	153	SS Freddy Parent	1962	160	LF Carl Yastrzemski
1906	155	CF Chick Stahl	1966	162	1B George Scott
1912	154	LF Duffy Lewis	1969	162	LF Carl Yastrzemski
1917	157	SS Everett Scott	1978	163	LF Jim Rice
1918	126	SS Everett Scott	1981	108	LF Jim Rice
		RF Harry Hooper			RF Dwight Evans
1919	138	SS Everett Scott	1982	162	RF Dwight Evans
1920	154	SS Everett Scott	1984	162	RF Dwight Evans
1921	154	SS Everett Scott			



Bats: Right • Throws: Right • Height: 6-3 • Weight: 200

Opening Day Age: 26 • MLB Service: 23 days

Born: 1/24/1996 in Laguna Hills, CA

Resides: Costa Mesa, CA

Acquired: From Philadelphia in a 4-player trade on 8/21/2020

Contract Status: Signed through 2022



- Linters his 6th professional season, his 2nd full season in the Red Sox organization.
- Signed by the Phillies as a 3rd-round selection in the 2017 June Draft...Played in the PHI organization until being acquired by the Red Sox on 8/21/20.
- Added to the Red Sox' 40-man roster on 11/20/20.
- Ranked by *Baseball America* as one of the Red Sox' top prospects in 2021 (No. 11) and '22 (No. 21)...Also ranked by *BA* as one of the top prospects in the Phillies organization in 2019 (No. 25) and '20 (No. 30).
- Also ranked by MLB.com as one of the Red Sox' top prospects entering 2021 (No. 13) and 2022 (No. 15).
- Rated by *Baseball America* as having the best changeup in the Sox' system in 2021 and best control in 2022.
- Has averaged 2.39 BB/9.0 IP and 3.93 SO/BB in his minor league career (256.1 IP, 267 SO, 68 BB).
- 48 of his 49 outings since the beginning of 2018 have been starts, including each of his 14 in 2021.

Additional Career Highlights

- In his career, has held RHH to a .231 AVG/.633 OPS and LHH to a .201 AVG/.613 OPS.
- Spent the 2020 season at the Red Sox' and Phillies' Alternate Training Sites.
- Posted an 8.74 ERA in his first 5 career Double-A starts, but has a 2.84 ERA between Double-A and Triple-A since then (24 starts, 130.0 IP, 41 ER).
- Following the 2019 season, pitched for Scottsdale in the Arizona Fall League and recorded a 1.06 ERA (2 ER/17.0 IP) with 22 SO and 4 BB.
- Threw a complete game on 6/11/18 vs. High-A Tampa (9.0 IP, 3 H, 1 ER, 1 BB, 9 SO).
- ♣ Earned MiLB Pitcher of the Week honors 3 times during his career: 8/30-9/5/21 (Triple-A East), 8/2-8/21 (Triple-A East), and 6/11-17/18 (Florida State).

2021 Highlights

- Made his MLB debut (1 start) and completed his 1st full season in the Red Sox organization.
- Also made his Triple-A debut, spending most of the year with Worcester...In his final 9 starts with the club, went 4-1 with a 2.76 ERA (14 ER/45.2 IP).
- Named Triple-A East Pitcher of the Week twice (8/2-8 and 8/30-9/5).
- From his Triple-A debut on 7/23 through the end of the season, ranked among Triple-A East leaders in ERA (8th, 3.50), opponent AVG (T-6th, .215), and WHIP (10th, 1.15).

SEABOLD'S SCORELESS STARTS OF 5.0+ INNINGS IN 2021

Game	Stats
8/4 at SWB	6.0 IP, 1 H, 1 BB, 10 SO
8/21 vs. SWB	7.0 IP, 1 H, 1 BB, 9 SO
9/4 at ROC	6.0 IP, 1 H, 3 BB, 4 SO
9/18 at SYR	5.0 IP, 5 H, 1 BB, 5 SO

BASEBALL AMERICA TOP RED SOX PITCHING PROSPECTS

Overall	Pitcher	Throws
5.	Brayan Bello	RHP
8.	Bryan Mata	RHP
9.	Josh Winckowski	RHP
10.	Jay Groome	LHP
11.	Brandon Walter	LHP
12.	Chris Murphy	LHP
13.	Wilkelman Gonzalez	RHP
15.	Kutter Crawford	RHP
19.	Thaddeus Ward	RHP
21.	Connor Seabold	RHP

SEABOLD'S TRIPLE-A STARTS (ALL IN 2021 WITH WORCESTER)

•	
Game	Stats
7/23 at Lehigh Valley	3.1 IP, 3 ER
7/29 vs. Buffalo	5.0 IP, 4 ER
8/4 at Scranton/WB	6.0 IP, 0 ER
8/10 vs. Syracuse	5.0 IP, 4 ER
8/15 vs. Syracuse	5.0 IP, 2 ER
8/21 vs. Scranton/WB	7.0 IP, 0 ER
8/28 at Buffalo	4.1 IP, 4 ER
9/4 at Rochester	6.0 IP, 0 ER
9/18 at Syracuse	5.0 IP, 0 ER
9/26 vs. Rochester	2.1 IP, 3 ER
10/3 at Lehigh Valley	5.0 IP, 1 ER
Totals: 3 50 FRA (54 0 IP 21	I FR 6 HR)

- From 7/23 through the end of 2021, tied for the WooSox lead in wins (4) and starts (11).
- Left LHH to a .146 AVG/.547 OPS (14-for-96) for Worcester...Had a .212 opponent AVG with RISP (7-for-33).

Connor Seabold, Continued

2021 Timeline

- Attended his 1st ML Spring Training with the Sox and pitched in 1 Grapefruit League game (3/1 vs. ATL, 1.0 IP).
- Opened the season at the Sox' Alternate Training Site.
- Placed on the 7-day IL on 5/4 (right elbow inflammation)...Made 2 rehab starts in the Florida Complex League on 7/12 and 7/17 (5.2 IP, 2 R, 3 H, 3 BB, 12 SO).
- Reinstated from the IL on 7/23.
- Allowed 7 ER over 8.1 IP in his first 2 starts with Worcester, but in his remaining 9 starts for the WooSox he went 4-1 with a 2.76 ERA, a 1.03 WHIP, and a .193 opponent AVG (45.2 IP, 14 ER, 32 H, 15 BB, 46 SO).
- Made 3 scoreless starts in which he allowed only 1 hit (see table on previous page).
- Recalled by BOS on 9/11 and made his ML debut that day at CWS, starting and throwing 3.0 innings in the Red Sox' 9-8, 10-inning win (3 H, 2 R, 2 BB, 0 SO, 1 HR).
- Optioned to Worcester after the game on 9/11 and made 3 more starts for the WooSox.

Personal

- Full name is Connor Gregory Seabold.
- Pitched for 3 seasons at California State University, Fullerton...Went 23-15 with a 2.89 ERA (90 ER/280.0 IP), 294 SO, and 44 BB in 56 career appearances (42 starts).
- As a junior in 2017, selected to the All-Big West Conference First Team and named a Collegiate Baseball Second Team All-American.
- Made 1 start in the 2017 College World Series against Oregon State.
- Appeared in 3 games for Yarmouth-Dennis of the Cape Cod Baseball League in 2016.
- Graduated in 2014 from Newport Harbor High School in Newport Beach, CA...Selected by BAL in the 19th round of the 2014 June Draft, but did not sign.

Connor Seabold's Career Pitching Record

YEAR	CLUB	W-L	ERA	G-GS	CG-SHO	SV	IP	Н	R	ER	HR	HB	BB	SO	SO/9	WHIP	AVG
2017	Williamsport	2-0	0.90	5-0	0-0	0	10.0	5	1	1	0	0	2	13	11.70	0.70	.143
2018	Clearwater	4-4	3.77	12-12	1-0	0	71.2	57	31	30	6	2	14	68	8.54	0.99	.213
	Reading	1-4	4.91	11-11	0-0	0	58.2	55	32	32	10	3	19	64	9.82	1.26	.241
2019	GCL Phillies West	0-0	0.00	2-2	0-0	0	5.0	1	0	0	0	0	0	10	18.00	0.20	.063
	GCL Phillies East	0-1	11.57	1-1	0-0	0	2.1	6	3	3	0	3	0	2	7.71	2.57	.462
	Clearwater	1-0	1.00	2-1	0-0	0	9.0	4	1	1	1	1	1	10	10.00	0.56	.133
	Reading	3-1	2.25	7-7	0-0	0	40.0	35	12	10	2	0	10	36	8.10	1.13	.240
2020							0	id Not	Pitch								
2021	FCL Red Sox	0-0	3.18	2-2	0-0	0	5.2	3	2	2	0	1	3	12	19.06	1.06	.136
	Worcester	4-3	3.50	11-11	0-0	0	54.0	43	24	21	6	6	19	52	8.67	1.15	.215
	BOSTON	0-0	6.00	1-1	0-0	0	3.0	3	2	2	1	0	2	0	0.00	1.67	.300
	League Totals	0-0	6.00	1-1	0-0	0	3.0	3	2	2	1	0	2	0	0.00	1.67	.300
Minor	League Totals	15-13	3.51	53-47	1-0	0	256.1	209	106	100	25	16	68	267	9.37	1.08	.228

2014: Selected by the Baltimore Orioles in the 19th round of the June Draft (did not sign)...2017: Signed by the Philadelphia Phillies as a 3rdround selection in the June Draft (signed by Demerius Pittman); 2020: Acquired by the Boston Red Sox with RHP Nick Pivetta in exchange for RHPs Brandon Workman and Heath Hembree, cash considerations, and a player to be named later or cash considerations, 8/21

Career Single-Game Highs

INNINGS: 3.0, 9/11/21 at CWS; STRIKEOUTS: N/A; HITS: 3, 9/11/21 at CWS; RUNS: 2, 9/11/21 at CWS; WALKS: 2, 9/11/21 at CWS; HOME RUNS: 1, 9/11/21 at CWS; WINNING STREAK: N/A; EJECTIONS: None; SCORELESS INNINGS STREAK: 1.0, 2x, last 9/11/21 at CWS

Major League Firsts

APPEARANCE: 9/11/21 at CWS (start, 3.0 IP); STRIKEOUT: N/A; WIN: N/A; SAVE: N/A



Bats: Left • Throws: Right • Height: 6-4 • Weight: 230


Age: 31 • MLB Service: 6 years, 53 days

Born: 4/16/1990 in Washington Court House, OH

Resides: Columbus, OH

Acquired: Signed as a minor league free agent on 3/18/2022

Contract Status: Signed through 2022



Non-Roster Invitee

The Rundown

- Lenters his 12th professional season, 8th in the Red Sox organization (2011-16, 2021-22).
- Selected by the Red Sox in the 9th round of the 2011 June Draft out of Kent State University...Also selected by the Red Sox out of high school in the 32nd round of the 2008 June Draft, but did not sign.
- Has hit 114 HR in 726 ML games over 7 seasons with the Red Sox (2015-16, 2021), Brewers (2017-19, 2021), and Blue Jays (2020).
- Was his team's Opening Day starter at 3B in 6 consecutive seasons from 2016-21.
- Hit 30+ HR in both 2017 (31) and 2018 (32) with MIL.
- Named a 2018 Gold Glove finalist at 3B...Has appeared in 519 career games at 3B, 174 at 1B, 41 at 2B, 2 in LF, and 9 at DH.
- Over 18 career Postseason games, has hit .268 (11-for-41) with 2 doubles, 1 triple, 1 HR, and 5 RBI.

Additional Career Highlights

- Made his ML debut on 5/8/15 at TOR...Hit .270 with 10 doubles and 13 HR over 65 games in his debut season.
- In 210 games with the Red Sox from 2015-16, hit 29 HR with 107 RBI.
- Was traded to MIL along with SS Mauricio Dubon, RHP Josh Pennington and a player to be named later in exchange for RHP Tyler Thornburg on 12/6/16.
- Led the 2017 Brewers in HR (tied, 31), RBI (101), doubles (34), hits (147), XBH (66), and total bases (276)...Ranked T-10th in the NL in HR & 9th in RBI.
- Was the Brewers' 2017 Hank Aaron Award nominee... Voted 2017 Brewers MVP and Top Newcomer by the Milwaukee Chapter of the BBWAA...Named Brewers Player of the Month for May, June and July of 2017.
- Led MIL with 152 games played in 2018, hitting a career-high 32 HR with 86 RBI...Named a Gold Glove finalist at 3B...Played 99 games at 3B, 36 at 2B, and 3 at 1B.
- Was 1 of 12 players and 1 of 2 left-handed hitters with 30+ HR and 80+ RBI in both 2017 and '18.
- Signed with TOR as a free agent on 12/30/19 and spent the 2020 season with the Blue Jays.

POWER SURGE

Travis was 1 of only 23 major leaguers to hit 60+ HR in 2017 and 2018 combined. He was 1 of 11 players to record 60+ HR, 50+ doubles, and 10+ steals in that time, joining current teammates Trevor Story and J.D. Martinez on that list.

LIKE FATHER, LIKE SON

Travis's father, Jeff, played in 12 ML seasons with 5 clubs: CLE (1990-92), MON (1992-95), CWS (1995), CIN (1996-98), and LAD (1998-2001). A 2-time NL All-Star closer (1998, 2001), Jeff posted a 3.54 ERA and 203 saves over 633 career outings. He led the NL with 42 saves in 1997, collected a career-high 48 saves his 1998 All-Star campaign, and ranks 3rd all-time in saves by a Dodger (129).

Minor League Highlights

- Ranked by *Baseball America* as one of the Red Sox' top prospects entering 2013 (No. 23), 2014 (No. 26), and 2015 (No. 19).
- Named a Baseball America High-A All-Star in 2013.
- League by Baseball America in 2012.
- Led Red Sox minor leaguers in HR in 2014 (21 HR).
- Played for Surprise in the Arizona Fall League in 2013 and was named to the AFL Top Prospects Team.
- Named both a Carolina League mid-season and post-season All-Star in 2012...Earned MVP honors in the California Carolina League All-Star Game after hitting a 2-run HR.
- In 2012, ranked among Carolina League leaders in OBP (1st, .411), SLG (1st, .545), XBH (T-2nd, 50) AVG (4th, .305) and RBI (4th, 73).

Travis Shaw, Continued

GRAND EXIT

There have been 19 walk-off grand slams hit in Red Sox history. Below are the most recent:

Player	Date	Inning
Travis Shaw	8/23/21 vs. TEX	11th
Xander Bogaerts	7/14/18 vs. TOR	10th
Rico Brogna	8/14/00 vs. TB	9th
Nomar Garciaparra	9/2/98 vs. SEA	9th
Mo Vaughn	4/10/98 vs. SEA	9th
Bob Zupic	6/30/92 vs. DET	9th
Jim Rice	7/4/84 vs. OAK	10th
Ken Harrelson	6/13/68 vs. CAL (G2)	9th

2021 Highlights

- In 84 games between the Brewers and Red Sox, hit .200 (44-for-220) with 9 HR, 39 RBI, and a .659 OPS.
- For the Sox, made 5 starts at 1B and 2 at DH...Hit .238 (10-for-42) with an .843 OPS, 3 2B, 3 HR, and 11 RBI in 28 games.
- Attended ML Spring Training with the Brewers as a non-roster invitee, playing in 19 games.
- Made his 6th consecutive Opening Day roster (2016-21)...Started at 3B for the Brewers on Opening Day.
- Recorded 5 HR and 22 RBI in 26 games from Opening Day through 5/3.
- Placed on the 10-day IL on 6/10 and 60-day IL on 6/12 with a left shoulder dislocation.
- Played 11 rehab games for Triple-A Nashville from 7/27-8/11 and hit .273 (9-for-33, 2 HR, 8 RBI).
- Claimed off waivers by BOS on 8/15...Reinstated from the 60-day IL on 8/16.
- His 1st hit with the Red Sox in 2021 was a walk-off grand slam on 8/23 vs. TEX, his 3rd career grand slam and 2nd career walk-off HR...It was the Sox' 3rd walk-off grand slam since 2000 (see table above).
- Hit a solo HR in the Sox' next game, 8/24 vs. MIN, homering in back-to-back games for the 1st time since April 2019 (4/22-23).
- On 9/11 at CWS, hit a 3-run HR in the 3rd inning and gave the Sox their decisive 9-8 lead with an RBI single in the 10th inning.
- Hit an RBI single in the 9th inning on 10/2 at WSH, extending the Sox' lead to 3-1 in their 5-3 win.

2011 DRAFT CLASS

Of the Red Sox' 53 selections in the 2011 June Draft, 11 players (20.1%) have made their Major League debut, accumulating a combined 81.9 WAR (source: Baseball-Reference).

Round (Pick)	Player, Draft Position
1 (19)	Matt Barnes, RHP
1 (26)	Blake Swihart, C
Comp. (36)	Henry Owens, LHP
Comp. (40)	Jackie Bradley Jr., OF
2 (81)	Williams Jerez, OF
3 (111)	Jordan Weems, C
4 (142)	Noe Ramirez, RHP
5 (172)	Mookie Betts, SS
9 (292)	Travis Shaw, INF
16 (502)	Daniel Gossett, RHP
46 (1,402)	Mac Williamson, OF

Bold - Currently in Red Sox organization

Personal

- Full name is Travis Richard Shaw.
- 🥾 He and his wife, Lindy, have a daughter named Ryann.
- His father, Jeff, was a 2-time NL All-Star (1998, 2001) over a 12-year ML career (see box on previous page).
- In 2008, graduated from Washington Senior High School in Washington Court House, OH.
- Hit .321 (196-for-610) with 36 HR and 143 RBI in 173 games in his 3 seasons at Kent State University (2009-11).
- Was named to the All-MAC First Team in 2011 and Second Team in 2010.
- Was inducted to Kent State's Varsity "K" Hall of Fame on 10/9/21.

In the Community

- Interacted with fans during Red Sox Winter Weekend in January 2016.
- Attended several events throughout 2015, including the Red Sox Foundation's Picnic in the Park.
- Loring Spring Training in 2015, participated in the Fort Myers "Day of Service" by collecting for goodwill.
- Was involved in local community outreach through his participation in the Red Sox 2014 Rookie Development Program...Visited Boston Children's Hospital and painted murals at the McKinley Middle School with members of the Red Sox Scholars program.

Travis Shaw, Continued

Travis Shaw's Career Record

					-															
YEAR	CLUB	AVG	G	AB	R	Н	2B	3B	HR	RBI	SH	SF	НВ	BB	SO	SB	cs	OBP	SLG	OPS
2011	Lowell	.262	57	202	33	53	13	0	8	36	0	2	2	34	47	3	0	.371	.446	.816
	Greenville	.333	2	9	1	3	1	0	0	1	0	0	0	1	0	0	0	.400	.444	.844
2012	Salem	.305	99	354	69	108	31	3	16	73	0	3	7	59	81	11	2	.411	.545	.956
	Portland	.227	31	110	13	25	13	0	3	12	0	1	1	21	34	1	1	.353	.427	.781
2013	Portland	.221	127	444	57	98	21	4	16	50	0	2	5	78	117	7	3	.342	.394	.736
2014	Portland	.305	47	177	35	54	8	1	11	37	1	0	1	29	23	5	3	.406	.548	.954
	Pawtucket	.262	81	313	43	82	21	1	10	41	0	4	1	28	76	2	0	.321	.431	.752
2015	Pawtucket	.249	77	289	29	72	12	2	5	30	1	2	4	26	54	0	1	.318	.356	.674
	BOSTON	.270	65	226	31	61	10	0	13	36	0	2	2	18	57	0	1	.327	.487	.813
2016	BOSTON	.242	145	480	63	116	34	2	16	71	0	4	3	43	133	5	1	.306	.421	.726
2017	MILWAUKEE	.273	144	538	84	147	34	1	31	101	1	3	4	60	138	10	0	.349	.513	.862
2018	MILWAUKEE	.241	152	498	73	120	23	0	32	86	1	6	4	78	108	5	2	.345	.480	.825
2019	MILWAUKEE	.157	86	230	22	36	5	0	7	16	0	0	4	36	89	0	0	.281	.270	.551
	San Antonio	.286	42	133	27	38	4	0	12	33	0	3	2	36	37	3	1	.437	.586	1.023
2020	TORONTO	.239	50	163	17	39	10	0	6	17	0	1	0	16	50	0	0	.306	.411	.717
2021	San Antonio	.273	11	33	6	9	1	0	2	8	0	0	1	7	8	0	0	.415	.485	.900
	MILWAUKEE	.191	56	178	14	34	8	0	6	28	1	1	3	19	51	0	0	.279	.337	.616
	BOSTON	.238	28	42	6	10	3	0	3	11	- 1	0	0	5	17	0	0	.319	.524	.843
Major	League Totals	.239	726	2355	310	563	127	3	114	366	4	17	20	275	643	20	4	.322	.441	.762
Minor	League Totals	.263	574	2064	313	542	125	11	83	321	2	17	24	319	477	32	11	.365	.454	.820
Red So	x Totals	.250	238	748	100	187	47	2	32	118	1	6	5	66	207	5	2	.313	.447	.759

2008: Selected by the Boston Red Sox in the 32nd round of the June Draft (did not sign); 2011: Signed by the Boston Red Sox as a 9th-round selection in the June Draft; 2016: Acquired by the Milwaukee Brewers with SS Mauricio Dubon, RHP Josh Pennington, and a player to be named or cash (INF Yeison Coca) in exchange for RHP Tyler Thornburg, 12/6; 2019: On injured list with a right wrist strain, 5/14-6/3; Signed by the Toronto Blue Jays as a free agent, 12/30; 2020: Signed by the Milwaukee Brewers as a free agent, 2/23; 2021: On injured list with a left shoulder dislocation, 6/10-8/16; Claimed off waivers by the Boston Red Sox, 8/15; 2022: Signed by the Boston Red Sox as a minor league free agent, 3/18

Doc.	tcas	son R	arn	rd
T U S	LSE a.	SUII N	CLU	ıu

		AVG	G	AB	R	Н	2B	3B	HR	RBI	SH	SF	HB	BB	SO	SB	cs	OBP	SLG	OPS
		.268	18	41	2	11	2	1	1	2	0	0	0	5	14	1	0	.348	.439	.787
Wild	Wild Card Record																			
YEAR	CLUB	AVG	G	AB	R	Н	2B	3B	HR	RBI	SH	SF	HB	BB	SO	SB	cs	OBP	SLG	OPS
2019	MIL vs. WSH		1	0	0	0	0	0	0	0	0	0	0	1	0	0	0	1.000		1.000
2020	TOR vs. TB	.250	1	4	0	1	0	0	0	0	0	0	0	0	1	0	0	.250	.250	.500
2021	BOS vs. NYY	.000	1	1	0	0	0	0	0	0	0	0	0	0	1	0	0	.000	.000	.000
Wild C	ard Totals	.200	3	5	0	1	0	0	0	0	0	0	0	1	2	0	0	.333	.200	.533
Division Series Record																				
YEAR	CLUB	AVG	G	AB	R	Н	2B	3B	HR	RBI	SH	SF	HB	BB	SO	SB	cs	OBP	SLG	OPS
2016	BOS vs. CLE	.500	1	2	0	1	0	0	0	0	0	0	0	0	0	0	0	.500	.500	1.000
2018	MIL vs. COL	.364	3	11	0	4	1	0	0	1	0	0	0	3	2	1	0	.500	.455	.954
2021	BOS vs. TB	1.000	1	1	0	1	0	0	0	0	0	0	0	0	0	0	0	1.000	1.000	2.000
Divisio	n Series Totals	.429	5	14	0	6	1	0	0	1	0	0	0	3	2	1	0	.529	.500	1.029
League Championship Series Record																				
YEAR	CLUB	AVG	G	AB	R	Н	2B	3B	HR	RBI	SH	SF	HB	BB	SO	SB	cs	OBP	SLG	OPS
2018	MIL vs. LAD	.211	7	19	2	4	1	1	1	1	0	0	0	1	8	0	0	.250	.526	.776
2021	BOS vs. HOU	.000	3	3	0	0	0	0	0	0	0	0	0	0	2	0	0	.000	.000	.000
LCS To	tals	.182	10	22	2	4	1	1	1	1	0	0	0	1	10	0	0	.217	.455	.672

Career Fielding Record

POS	PCT.	G	GS	PO	Α	Е	TC	DP
1B	.994	174	99	862	74	6	942	94
2B	.968	53	47	85	98	6	189	27
3B	.964	519	478	307	890	45	1242	91
OF	1 000	2	0	1	0	0	1	0

Career Single-Game Highs

HITS: 4, 2x, last 8/18/15 vs. CLE; **DOUBLES**: 2, 11x, last 5/11/21 vs. STL; **HOME RUNS**: 2, 4x, last 8/12/20 vs. MIA; **RB**I: 5, 4x, last 9/2/16 at OAK; **RUNS SCORED**: 5, 8/1/15 vs. TB; **WALKS**: 3, 3x, last 4/2/19 at CIN; **STRIKEOUTS**: 4, 5x, last 4/18/21 vs. PIT; **STOLEN BASES**: 2, 9/30/18 vs. DET; **HITTING STREAK**: 11, 5/7-21/17; **EJECTIONS (3)**: 7/18/17 vs. PIT (HP Mike Muchlinski); 4/5/18 vs. CHC (HP Brian O'Nora); 9/21/18 at PIT (HP Marty Foster)

Home Run Notes

MULTI-HOME RUN GAMES (4); 2-HOME RUN GAMES (4): 8/1/15 vs. TB; 8/14/15 vs. SEA; 4/23/19 at STL; 8/12/20 vs. MIA; LEADOFF (0); GRAND SLAMS (3): 6/3/17 vs. LAD off Josh Field; 8/4/18 vs. COL off Tyler Anderson; 8/23/21 vs. TEX off Dennis Santana; PINCH-HIT (2): 7/29/18 at SF off Sam Dyson; 9/16/19 vs. SD off Ronald Bolanos; EXTRA-INNING (3): 5/1/17 at STL off Seunghwan Oh (10th inning); 9/23/17 vs. CHC off Wade Davis (10th inning); 8/23/21 vs. TEX off Dennis Santana (11th inning); 9/23/17 vs. CHC off Wade Davis (10th inning); 8/23/21 vs. TEX off Dennis Santana (11th inning); INSIDE-THE-PARK (0)

Major League Firsts

GAME: 5/8/15 at TOR (start, 1st base); HIT: 7/7/15 vs. MIA off Dan Haren (single, 2nd inning); HOME RUN: 8/1/15 vs. TB off Matt Moore (solo, 3rd inning); GAME-ENDING RBI: 9/23/19 vs. CHC off Wade Davis (HR, 10th inning)

CHRISTIN STEWART

Bats: Left • Throws: Right • Height: 6-0 • Weight: 220 Opening Day Age: 28 • MLB Service: 2 years, 8 days

Born: 12/10/1993 in Atlanta, GA

Resides: Nashville, TN

Acquired: Signed as a minor league free agent on 12/1/2021

Contract Status: Signed through 2022



Non-Roster Invitee

Career Highlights

- Lenters his 8th professional season, his 1st with the Red Sox organization.
- Selected by DET in the 1st round (34th overall) of the 2015 June Draft out of the University of Tennessee and spent his first 7 seasons in the Tigers organization.
- Is attending his 5th consecutive ML Spring Training camp.
- Has played 157 ML games for DET (2018-20), appearing in LF (136 G, 134 GS) and DH (14, 12).
- Spent the majority of the 2019 and '20 seasons with DET...Set career highs in 2019 in games (104), runs (32), hits (86), doubles (25), HR (10), RBI (40), and walks (34)...Ranked 2nd on the team in doubles.
- Had 2 HR and 6 RBI on 9/20/18 vs. KC, an 11-8 Tigers win...Hit a 2-run homer in the 1st inning and a 3-run homer in the 2nd.

Minor League Highlights

- Named DET's Minor League Player of the Year in 2016, '17, and '18.
- Led DET minor leaguers in HR in 2016 (30), 2017 (28), and 2018 (25)...Also led club minor leaguers in RBI and XBH in 2018 (80 RBI, 49 XBH) and 2017 (86 RBI, 60 XBH)...Tied for 1st in XBH in 2016 (55).
- Ranked as one of DET's top 10 prospects in each season from 2016-19 (see table on right)...Ranked by Baseball America as the best power hitter in the DET system in 2018 and '19.
- Named a mid- and post-season All-Star in 2016 (Florida State League), 2017 (Eastern League), and 2018 (International League)...In 2016, named All-Star Game Top Star.
- Received MiLB.com Organization All-Star recognition in each season from 2015-18.
- Named a 2016 Baseball America High Class-A All-Star.
- Played in the 2016 SiriusXM MLB Futures Game at Petco Park in San Diego, CA.
- Led Double-A in 2017 with 28 HR.
- Played for Salt River in the Arizona Fall League in 2016...Named a Fall-Star.
- Named Florida State League Player of the Week in 2016 with High-A Lakeland (5/9-15).

CHRISTIN'S TIGERS PROSPECT RANKINGS (BASEBALL AMERICA)

Season	Ranking
2016	No. 4
2017	No. 2
2018	No. 9
2019	No. 8

CHRISTIN'S RANKINGS **AMONG TIGERS MINOR LEAGUERS, 2016-18**

Stat	Rank
81 HR	1st
250 RBI	1st
162 XBH	1st
213 runs scored	1st
685 total bases	1st
209 walks	1st

Personal

- Full name is Christin Gaylin Harris Stewart.
- Played 3 seasons at the University of Tennessee... Named to the All-Southeastern Conference First Team as a sophomore (2014) and junior (2015).
- Played for Orleans in the Cape Cod Baseball League in 2014...Also played for the USA Baseball National Team in 2014, hitting .383 with a .605 SLG.
- Graduated from Providence Christian Academy (GA)... Hit 69 HR, which tied Micah Owings for the Georgia state career record and finished 6 shy of the national record (75).

Christin Stewart, Continued

Christin Stewart's Career Record

VEAD	CLUD	4116	-	A D			20	20	ш	DDI	CII	CF	un			CD		ODD		ODC
YEAR	CLUB	AVG	G	AB	R	Н	2B	3B	HR	RBI	SH	SF	HB	BB	SO	SB	cs	OBP	SLG	OPS
2015	GCL Tigers	.364	6	22	5	8	2	1	1	2	0	0	1	3	5	2	1	.462	.682	1.143
	Connecticut	.245	14	49	7	12	2	2	2	11	0	3	2	5	18	0	0	.322	.490	.812
	West Michigan	.286	51	185	29	53	9	4	7	31	0	3	10	18	45	3	2	.375	.492	.867
2016	Lakeland	.264	104	356	60	94	22	1	24	68	0	2	10	74	105	3	1	.403	.534	.936
	Erie	.218	24	87	17	19	2	0	6	19	0	1	0	12	26	0	0	.310	.448	.758
2017	Erie	.256	136	485	67	124	29	3	28	86	0	8	6	56	138	3	0	.335	.501	.836
2018	Toledo	.264	122	444	69	117	21	3	23	77	0	5	6	67	108	0	0	.364	.480	.844
	GCL Tigers	.200	2	5	1	1	0	0	1	1	0	0	0	1	0	0	0	.333	.800	1.133
	GCL Tigers West	.250	1	4	1	1	0	0	1	2	0	0	0	0	0	0	0	.250	1.000	1.250
	DETROIT	.267	17	60	7	16	1	1	2	10	0	1	1	10	13	0	0	.375	.417	.792
2019	DETROIT	.233	104	369	32	86	25	1	10	40	0	6	7	34	103	0	1	.305	.388	.693
	Lakeland	.350	6	20	2	7	1	0	1	5	0	2	0	3	3	0	0	.400	.550	.950
	Toledo	.289	22	83	14	24	2	0	4	14	0	0	1	18	25	- 1	0	.422	.458	.879
2020	DETROIT	.167	36	90	6	15	3	0	3	9	0	1	2	5	30	0	0	.224	.300	.524
2021	Toledo	.254	89	303	51	77	13	5	21	58	0	0	6	33	100	2	1	.339	.538	.877
Major	League Totals	.225	157	519	45	117	29	2	15	59	0	8	10	49	146	0	1	.300	.376	.676
Minor	League Totals	.263	577	2043	323	537	103	19	119	374	0	24	42	290	573	14	5	.362	.507	.869

2015: Signed by the Detroit Tigers as a 1st-round selection (34th overall) in the June Draft (signed by Harold Zonder); 2019: On injured list with a right quad strain, 4/18-5/8; On injured list with a concussion, 7/30-8/21; 2021: Signed by the Boston Red Sox as a minor league free agent, 12/1

Career Fielding Record

POS	PCT.	G	GS	PO	Α	Е	TC	DP
OF	.969	136	134	214	5	7	226	1

Career Single-Game Highs

HITS: 3, 8x, last 9/14/19 vs. BAL; DOUBLES: 2, 3x, last 7/14/19 at KC; HOME RUNS: 2, 9/20/18 vs. KC; RBI: 6, 9/20/18 vs. KC; RUNS SCORED: 2, 3x, last 7/14/19 at KC; WALKS: 3, 5/25/19 at NYM; STRIKEOUTS: 3, 8x, last 7/25/20 at CIN; STOLEN BASES: N/A; HITTING STREAK: 9, 7/21-9/4/19; EJECTIONS: None

Home Run Notes

MULTI-HOME RUN GAMES (1); 2-HOME RUN GAMES (1): 9/20/18 vs. KC; LEADOFF (0); GRAND SLAMS (1): 4/5/19 vs. KC off Wily Peralta; PINCH-HIT (0); EXTRA-INNING (1): 3/28/19 at TOR off Daniel Hudson (10th inning); GAME-ENDING (0); INSIDE-THE-PARK (0)

Major League Firsts

GAME: 9/9/18 vs. STL (entered in 9th inning as pinch-hitter); HIT: 9/10/18 vs. HOU off Justin Verlander (single, 6th inning); HOME RUN: 9/20/18 vs. KC off Jorge López (2-run, 2nd inning); GAME-ENDING RBI: N/A

TREVOR STORY

Bats: Right • Throws: Right • Height: 6-2 • Weight: 209

Opening Day Age: 29 • MLB Service: 6 years

Born: 11/15/1992 in Irving, TX

Resides: Irving, TX

Acquired: Signed as a free agent on 3/22/2022

Contract Status: Signed through 2027 (club option for 2028)



The Rundown

- Enters his 12th professional season, 1st with BOS.
- Signed by the Red Sox on 3/22/22 to a 6-year contract. through the 2027 season with a club option for 2028.
- Selected by COL in the 1st round of the 2011 MLB Draft (45th overall) and played in the Rockies organization from 2016-21.
- Is a 2-time All-Star and Silver Slugger Award recipient at shortstop, earning each honor in 2018 and '19.
- Finished in the top 12 in NL MVP voting in 2018 (8th), 2019 (12th), and 2020 (11th).
- Reached 100 HR in the fewest games by a shortstop in ML history (448), surpassing Alex Rodriguez (470).
- Led the NL with 254 XBH from 2018-21...Recorded 50+ XBH in all 5 of the 162-game seasons from 2016-21.
- Is 100-for-130 (76.9%) in stolen base attempts...Has stolen at least 20 bases 3 times (2018-19, '21).
- From 2016-21, led the majors in SLG vs. LHP (.621) and ranked 3rd with a 1.002 OPS (min. 500 PA vs. LHP).
- Is 1 of just 8 players in MLB history to record at least 40 2B, 35 HR, 100 RBI, and 25 SB in a season (2018).
- Ranked 3rd among shortstops from 2016-21 with 69 defensive runs saved (source: FanGraphs).

Additional Career Highlights

- Became the 1st shortstop in ML history to begin his career with 4 consecutive 20-HR seasons (27, 24, 37, 35).
- Has hit the Rockies' longest HR of the Statcast era (2015-present), a 487-foot shot that was part of a 3-HR day on 9/5/18 vs. SF.
- Finished 4th in NL Rookie of the Year voting in 2016.
- Named NL Player of the Week 4 times...Won the award twice in 2016, once in 2018, and once in 2019...In 2016, joined Fernando Valenzuela as the only NL rookies to be named Player of the Week for the 1st week of a season.
- Litta HR in his first career All-Star at-bat in 2018 at Nationals Park (7th inning, solo off Charlie Morton).
- Is the only Rockies player with 30+ HR and 20+ SB in multiple seasons, and 1 of only 2 shortstops in ML history to do so, joining Alex Rodriguez (1998-99).
- Hit his 100th and 101st career HR on 5/24/19 vs. BAL, his 448th career game...Marks the fewest games needed to reach 100 HR in Rockies franchise history...Surpassed Todd Helton's previous mark (491 games).
- Led the NL with 15 SB in 2020...Was the 4th Rockies player to lead the NL in steals...Was 1 of 6 major leaguers with 10+ HR and 10+ SB in 2020.

PLAYERS WITH 150+ HR AND 100+ STOLEN BASES, 2016-21

Player	HR	SB
Trevor Story	158	100
José Ramírez	155	134
Mookie Betts	155	118

TREVOR STORY'S MLB **RANKINGS, 2018-21**

Stat	NL	MLB
254 XBH	1st	2nd
127 doubles	2nd	7th
107 HR	5th	T-13th
1,035 total bases	3rd	5th
328 runs	7th	11th
296 RBI	9th	T-18th
17.1 fWAR	4th	11th

MOST DEFENSIVE RUNS SAVED AT SHORTSTOP, 2016-21

Rk.	Player	DRS
1.	Andrelton Simmons	99
2.	Nick Ahmed	73
3.	Trevor Story	69
4.	Carlos Correa	63
5.	Javier Báez	49
	Source: FanGraphs	

UNBELIEVABLE STORY

Trevor made his MLB debut in 2016, starting for the Rockies at shortstop on Opening Day. After hitting 2 HR in his 1st game, he added 1 in his 2nd game, 1 in his 3rd, and 2 in his 4th.

- Is the only player in ML history to homer in each of his first 4 career games.
- Is the only player in ML history to hit 6 HR in their first 4 career games.
- Is the only player in ML history to record 2 multi-HR games within their first 4 career games.
- Is the only player ever to hit 2 HR in a ML debut on Opening Day.
- Tied the ML record for consecutive games with a HR to begin a season (5th time).

Trevor Story, Continued

PLAYERS TO RECORD AN OPS OF .800+ IN EACH OF THE LAST 4 SEASONS (QUALIFIED FOR BATTING TITLE)

Player	2018	2019	2020	2021
Mookie Betts	1.079	.915	.928	.854
Xander Bogaerts	.883	.939	.867	.863
Nelson Cruz	.851	1.031	.992	.832
Freddie Freeman	.893	.938	1.102	.896
Paul Goldschmidt	.992	.821	.883	.879
Bryce Harper	.889	.882	.962	1.044
José Ramírez	.939	.806	.993	.893
Trevor Story	.915	.917	.874	.800

Story is the only player on this list to also steal 15+ bases in each of the last 4 seasons.

DUAL THREAT

Trevor has hit 20+ HR in each of his five 162-game seasons and stolen at least 20 bases in each of his last 3 (2018-19, '21).

- Is 1 of only 2 players with 20+ HR and 20+ SB in each of the last three 162-game seasons (also CLE's José Ramírez).
- There have been only three 20-HR/20-SB seasons by Red Sox infielders: John Valentin in 1995, Nomar Garciaparra in 1997, and Dustin Pedroia in 2011.
- In 2018, became the first shortstop in MLB history to record at least 40 2B, 30 HR, and 25 SB in a season.
- Let 1 of 2 shortstops ever with 30+ HR and 20+ SB in multiple seasons, joining Alex Rodriguez (5 times). Trevor has done so twice (2018-19).
- Set career highs in 2019 in runs (111), walks (58), AVG (.294), OBP (.363), and OPS (.917)...Led NL shortstops in runs, HR (35), OBP, and SLG (.554).
- In 2019, became just the 2nd Rockies shortstop to score 100 runs and hit 30 HR in a season, joining Troy Tulowitzki in 2009.
- In 2018, joined Ernie Banks and Honus Wagner as the only shortstops to lead the NL in XBH (85)...His 85 XBH were the 2nd-most by a shortstop in NL history, trailing only Jimmy Rollins' 88 in 2007.
- In 2018, also ranked among the top 5 in the NL in HR (2nd, 37), SLG (2nd, .567), doubles (T-4th, 42), and RBI (T-4th, 108)...His 108 RBI were the most by an NL shortstop since Ernie Banks' 117 in 1960.
- Led NL shortstops with 81 RBI in 2017 and ranked 2nd with 23 HR.
- Led ML rookies in HR in 2016 (27) and tied for the lead in RBI (72), despite being placed on the IL with a torn ligament in his left thumb on 8/2 and missing the remainder of the season...His 27 HR were the most for a rookie shortstop in NL history.
- Named NL Rookie of the Month for April 2016 after hitting 10 HR with 20 RBI...The 10 HR in April were tied for most by a rookie in MLB history (José Abreu, 2014).

LEADERS AGAINST LHP, 1990-2021

Rk.	Player	SLG
1.	Mark McGwire	.640
2.	Frank Thomas	.635
3.	Trevor Story	.621
4.	Albert Belle	.620
5.	Manny Ramirez	.617
Rk.	Player	OPS
1.	Frank Thomas	1.083
2.	Mark McGwire	1.069
3.	Manny Ramirez	1.060
4.	Barry Bonds	1.033
5.	Albert Belle	1.025
6.	Jeff Bagwell	1.023
7.	Paul Goldschmidt	1.022
8.	Giancarlo Stanton	1.005
9.	Trevor Story	1.002
	Min. 500 PA vs. LHP	

SHORTSTOPS TO LEAD THE N.L. IN EXTRA-BASE HITS

Player	XBH	Seasons
Trevor Story	85	2018
Ernie Banks	80	1960
Ernie Banks	81	1958
Ernie Banks	83	1957
Honus Wagner	54	1909
Honus Wagner	68	1908
Honus Wagner	58	1907
Honus Wagner	62	1904
Honus Wagner	54	1903

Minor League Career Highlights

- Named an Mil.B.com Organization All-Star in the Rockies system twice (2012, '15).
- ♣ Tabbed a South Atlantic League post-season All-Star in 2012 and California League mid-season All-Star in 2014.
- Learned Eastern League Player of the Month honors for April 2015 with Double-A New Britain.
- Named Pioneer League Player of the Week in 2011 for the week of 8/15-21.
- Played for Team USA in the 2015 All-Star Futures Game at Great American Ball Park in Cincinnati.
- Played 22 games for Salt River in the Arizona Fall League following the 2014 season.
- Ranked by Baseball America as the No. 96 prospect in baseball in 2013...Also ranked by BA as one of the Rockies' top prospects in 2012 (No. 6), '13 (No. 3), '14 (No. 9), '15 (No. 12), and '16 (No. 8).
- Rated by Baseball America as the best defensive infielder and as having the best infield arm in the COL system in 2014, as well as the system's best athlete in 2012.

PLAYERS WITH 150+ HR AND 100+ STEALS THROUGH THEIR FIRST 6 MLB SEASONS

Player	HR	SB
Bobby Bonds	165	222
Ryan Braun	202	126
Andruw Jones	150	106
Trevor Story	158	100
Darryl Strawberry	186	165
Mike Trout	168	143

2021 Highlights

- Played 142 games for COL, batting .251 (132-for-526) with 34 2B, 24 HR, 20 SB, and 75 RBI.
- Was 1 of only 10 players with 20+ HR and 20+ steals.
- Made 138 starts at SS and 1 at DH...Led NL shortstops in defensive runs saved (9) (source: FanGraphs).
- Ranked among NL leaders in triples (T-6th, 5) and steals (T-6th, 20).
- Hit at least 20 HR and recorded at least an .800 OPS for the 5th time in 6 seasons.
- Hit .297 with a .974 OPS vs. LHP (43-for-145, 25 XBH).
- Hit 2 HR in a game 3 times: 6/23 at SEA, 8/5 vs. CHC, and 8/30 at TEX.

2021 Timeline

- Made his 6th consecutive Opening Day start for the Rockies, all at shortstop.
- Joined Charlie Blackmon as the only players to start Opening Day for the Rockies in each season from 2016-21.
- Hit a walk-off solo HR in the 9th inning on 5/23 vs. ARI...Was his 4th career walk-off hit, all HR.
- Reached base safely in a season-best 16 consecutive games from 7/27-8/12 (.433 OBP).

PLAYERS WITH 40+ 2B, 35+ HR, 100+ RBI, AND 25+ SB IN A SEASON, MLB HISTORY

Player	Seasons
Trevor Story (COL)	2018
Alfonso Soriano (NYY, TEX)	2002, '05
Chipper Jones (ATL)	1999
Barry Bonds (SF)	1998
Larry Walker (COL)	1997
Jeff Bagwell (HOU)	1997
Ellis Burks (COL)	1996
Howard Johnson (NYM)	1989

- During the on-base streak, recorded a season-high 11game hitting streak from 7/27-8/8 (.381 AVG, 16-for-42).
- ln 50 games between August and September, hit .275 🌭 (50-for-182) with a .922 OPS, 11 HR, and 26 RBI...His .922 OPS in that time ranked 11th in the NL.
- Reached base safely in 15 consecutive games from 8/25-9/11.
- Recorded an XBH in 5 straight games from 9/6-11, tied for the longest streak by a Rockies player during the season (also Joshua Fuentes).

Personal

- Full name is Trevor John Story.
- He and his wife, Mallie, had their first child, Stetson. in March 2022.
- Played with major leaguer Josh Bell on the Dallas Patriots, an elite travel team, as a teenager.
- Graduated from Irving (TX) High School.
- Committed to play at Louisiana State University prior to being selected by COL in the 2011 MLB Draft.

PLAYERS WITH 175+ DOUBLES, 25+ TRIPLES, AND 150+ HOME RUNS IN THEIR FIRST 6 SEASONS

Player	Seasons	Player	Seasons	Player	Seasons
Trevor Story	2016-21	Frank Robinson	1956-61	Hal Trosky	1933-38
Nolan Arenado	2013-18	Hank Aaron	1954-59	Bob Johnson	1933-38
Mike Trout	2011-16	Ted Williams	1939-47	Wally Berger	1930-35
Ryan Braun	2007-12	Johnny Mize	1936-41	Chuck Klein	1928-33
Matt Holliday	2004-09	Joe DiMaggio	1936-41		

WHAT A WEEK

Trevor was introduced to Red Sox fans at a press conference in Fort Myers, FL, on Wednesday, 3/23. The next night, he received a call from his wife, who was going into labor back in Texas. "Yeah, it was in the middle of the night Thursday night, my wife called me and said this thing might be happening," Story told reporters. "I didn't sleep any that night. Got the earliest flight we could get out [Friday], jumped on it, and it was like a movie where I was speeding to the hospital and running through the lobby and straight to the delivery room. And he came very quick after that, I barely made it. Momma held on for me."

Trevor Story, Continued

Trevor Story's Career Record

YEAR	CLUB	AVG	G	AB	R	Н	2B	3B	HR	RBI	SH	SF	НВ	BB	SO	SB	CS	OBP	SLG	OPS
2011	Casper	.268	47	179	37	48	8	2	6	28	1	2	2	26	41	13	1	.364	.436	.800
2012	Asheville	.277	122	477	96	132	43	6	18	63	0	2	9	60	121	15	3	.367	.505	.872
2013	Modesto	.233	130	497	71	116	34	5	12	65	4	1	7	45	183	22	1	.305	.394	.699
2014	Modesto	.332	50	184	38	61	17	7	5	28	0	0	3	31	59	20	4	.436	.582	1.018
	Tulsa	.200	56	205	29	41	8	1	9	20	2	0	2	28	82	3	1	.302	.380	.682
	Tri-City	.286	2	7	2	2	1	0	0	0	0	0	0	1	3	0	0	.375	.429	.804
2015	New Britain	.285	69	256	46	73	20	6	10	40	0	4	5	36	73	15	2	.379	.527	.906
	Albuquerque	.277	61	256	37	71	20	4	10	40	0	1	2	16	68	7	1	.324	.504	.828
2016	COLORADO	.272	97	372	67	101	21	4	27	72	2	1	5	35	130	8	5	.341	.567	.908
2017	COLORADO	.239	145	503	68	120	32	3	24	82	0	1	2	49	191	7	2	.308	.457	.765
	Albuquerque	.273	4	11	2	3	0	0	1	2	0	0	0	2	3	- 1	0	.385	.545	.930
2018	COLORADO	.291	157	598	88	174	42	6	37	108	0	4	7	47	168	27	6	.348	.567	.915
2019	COLORADO	.294	145	588	111	173	38	5	35	85	0	3	7	58	174	23	8	.363	.554	.917
	Albuquerque	.333	2	6	0	2	0	0	0	0	0	0	0	0	2	0	0	.333	.333	.666
2020	COLORADO	.289	59	235	41	68	13	4	11	28	0	0	0	24	63	15	3	.355	.519	.874
2021	COLORADO	.251	142	526	88	132	34	5	24	75	0	5	11	53	139	20	6	.329	.471	.800
Major	League Totals	.272	745	2822	463	768	180	27	158	450	2	14	32	266	865	100	30	.340	.523	.863
Minor	League Totals	.264	543	2078	358	549	151	31	71	286	7	10	30	245	635	96	13	.349	.469	.818

2011: Signed by the Colorado Rockies as a 1st-round selection (45th overall) in the June Draft (signed by Dar Cox); 2016: On disabled list with a torm ligament in his left thumb, 8/2 through remainder of season; 2017: On disabled list with a left shoulder strain, 5/10-22; 2019: On injured list with a right thumb sprain, 6/20-7/1, 2021: On injured list, 5/29-6/10; 2022: Signed by the Boston Red Sox as a free agent, 3/22

	a rigitt tilulli			0 7/1,		ii iiijuie	u II3	i, 312	5 0/10	, 202	z. Jigi	icu b	y tric	DOSTO	iii iteu	JUX 6	13 4 11	ee a	gent, J	122	
Post	season F	Rec																			
			AVG	G	AB	R	н	2B	3B	HR	RBI	SH	SF	HB	BB	SO	SB	CS	OBP	SLG	OPS
			.318	5	22	3	7	2	0	1	1	0	0	0	0	7	0	0	.318	.545	.863
Wild	Card Re	co	rd																		
YEAR	CLUB		AVG	G	AB	R	Н	2B	3B	HR	RBI	SH	SF	НВ	BB	SO	SB	CS	OBP	SLG	OPS
2017	COL at ARI		.500	1	4	2	2	0	0	1	1	0	0	0	0	0	0	0	.500	1.250	1.750
2018	COL at CHC		.500	1	6	1	3	1	0	0	0	0	0	0	0	1	0	0	.500	.667	1.167
Wild C	ard Totals		.500	2	10	3	5	1	0	1	1	0	0	0	0	1	0	0	.500	.900	1.400
Divi	sion Seri	es	Reco	rd																	
YEAR	CLUB		AVG	G	AB	R	Н	2B	3B	HR	RBI	SH	SF	НВ	BB	SO	SB	CS	OBP	SLG	OPS
2018	COL vs. MIL		.167	3	12	0	2	1	0	0	0	0	0	0	0	6	0	0	.167	.250	.417
All-S	tar Gam	e I	Reco	rd																	
YEAR	CLUB		AVG	G	AB	R	Н	2B	3B	HR	RBI	SH	SF	НВ	BB	SO	SB	CS	OBP	SLG	OPS
2018	NL at WSH		.500	1	2	1	1	0	0	1	1	0	0	0	0	1	0	0	.500	2.000	2.500
2019	NL at CLE		.000	1	1	0	0	0	0	0	0	0	0	0	0	1	0	0	.000	.000	.000
All-Sta	ar Game Tot	als	.500	2	3	1	1	0	0	1	1	0	0	0	0	2	0	0	.333	1.333	1.666
Care	er Fieldi	ng	Reco	ord																	
POS SS	PCT. .979 7	G	GS 722	PO 987	A 2042	E 66		TC 095	DP 487												

Career Single-Game Highs

HITS: 4, ax, last 9/29/21 vs. WSH; DOUBLES: 2, 17x, last 8/14/21 at SF; HOME RUNS: 3, 9/5/18 vs. SF; RBI: 7, 5/31/19 vs. TOR; RUNS SCORED: 4, 3x, last 5/1/21 at ARI; WALKS: 3, 3x, last 8/26/20 at ARI; STRIKEOUTS: 5, 5/26/19 vs. BAL; STOLEN BASES: 3, 4/16/19 at SD; HITTING STREAK: 16, 4/11-28/19; EJECTIONS (0)

Home Run Notes

MULTI-HOME RUN GAMES (18); 3-HOME RUN GAMES (1): 9/5/18 vs. SF; 2-HOME RUN GAMES (17): 4/4/16 at ARI; 4/8/16 vs. SD; 7/7/16 vs. PHI; 7/23/16 vs. ATI; 8/16/17 vs. ATI; 5/12/18 vs. MIL; 6/9/18 vs. ARI; 8/4/18 at MIL; 9/3/18 vs. SF; 4/5/19 vs. LAD; 5/24/19 vs. BAL; 5/31/19 vs. TOR; 9/13/19 vs. SD; 7/26/20 at TEX; 6/23/21 at SEA; 8/5/21 vs. CHC; 8/30/21 at TEX; LEADOFF (0); GRAND SLAMS (3): 4/21/17 vs. SF off Johnny Cueto; 4/24/18 vs. SD off Eric Lauer; 4/25/21 vs. PHI off David Hale; PINCH-HIT (1): 6/16/17 vs. SF off Jeff Samardzija; EXTRA-INNING (1): 9/28/19 vs. MIL off Matt Albers (10th); GAME-ENDING (4): 7/15/18 vs. SEA off Nick Vincent; 5/24/19 vs. BAL off Mychal Givens; 9/28/19 vs. MIL off Matt Albers; 5/23/21 vs. ARI off Stefan Crichton; INSIDE-THE-PARK (0)

Major League Firsts

GAME: 4/4/16 at ARI (started at SS); HIT: 4/4/16 at ARI off Zack Greinke (HR, 3rd inning); HOME RUN: 4/4/16 at ARI off Zack Greinke (3-run, 3rd inning); GAME-ENDING RBI: 7/15/18 vs. SEA off Nick Vincent (HR, 9th inning)



Bats: Right • Throws: Left • Height: 6-3 • Weight: 193 Opening Day Age: 30 • MLB Service: 5 years, 64 days

Born: 11/12/1991 in West Fargo, ND

Resides: West Fargo, ND

Acquired: Signed as a free agent on 3/15/2022

Contract Status: Signed through 2022



- Enters his 11th professional season, 1st in the Red Sox organization.
- Selected by the Royals in the 21st round of the 2012 June Draft out of Neosho County Community College (KS).
- Underwent Tommy John surgery in July 2013.
- Las made 3 career Opening Day rosters, in 2017 with KC and 2019-20 with SD...Opened 2021 on the injured list.
- Owns a 2.90 ERA (49 ER/152.0 IP) in 132 ML relief outings and a 5.08 ERA (61 ER/108.0 IP) over 25 starts.
- Has held opponents to a .209 AVG and posted a 1.14 career WHIP as a reliever (152.0 IP, 115-for-550, 59 BB).
- From 2019-21, his 4.5 BB% ranked 11th in MLB (4th) among LHP) (min. 100.0 IP).
- Ranked in the 85th percentile for average exit velocity in 2020 (86.3 MPH), and the 91st in 2018 (86.4 MPH).

Additional Career Highlights

- Made his Postseson debut with SD in 2020, appearing in 4 games between the Wild Card Series and Division Series.
- Made a career-high 46 appearances in 2019, including a career-high 16 starts...Posted a 3.27 ERA (12 ER/33.0 IP) in relief, compared to a 5.29 ERA (48 ER/81.2 IP) as a starter.
- Issued 0 BB and tossed at least 5.0 IP in 5 consecutive starts from 4/7-5/2/19, becoming the first SD starter to do so since Grea Maddux in 2007.
- In 2018, ranked among NL pitchers (min. 40 appearances) in opponent AVG (6th, .178) and WHIP (7th, 0.98).
- As a rookie in 2016, held opponents to a .173 AVG (13-for-75), lowest by a Royals rookie since 1991 (min. 80 batters faced).
- Recorded a career-long 16.1-inning scoreless streak as a rookie from 8/2-9/10/16, the longest by a Royals pitcher in 2016.
- Was ranked by Baseball America as one of KC's top prospects in 2016 (No. 8) and 2017 (No. 2).
- Was a 2016 South Atlantic League mid-season All Star.
- Earned Milb.com Organization All-Star honors in 2015 and 2016.



STRAHM'S CAREER MLB STARTER/RELIEVER SPLITS

Stat	Starter	Reliever
Games	25	132
Inn.	108.0	152.0
ERA	5.08	2.90
Opp. AVG	.271	.209
WHIP	1.29	1.14

NO FREE PASSES

	NO TREE TASSES
Year	Strahm's BB% (BB/BF)
2017	12.9% (22/171)
2018	8.2% (25/306)
2019	4.5% (22/487)
2020	4.8% (4/83)
2021	2.5% (1/40)
	(Maine and uniness associated)

(Majors and minors combined)

2021 Highlights

- Spent most of the season on the 60-day IL recovering from right knee surgery...Made only 9 appearances between SD and Triple-A El Paso, his fewest total of any professional season.
- Began the season on the 10-day IL (right patellar tendon repair) and was transferred to the 60-day IL on 4/17.
- Made 3 scoreless rehab appearances with El Paso, recording 7 SO in 3.2 IP.
- Was reinstated from the 60-day IL on 8/3 and retired each of his first 6 batters faced across 2 appearances, 8/3 at OAK (1.0 IP, SO) and 8/6 vs. ARI (1.0 IP).
- Surrendered at least 1 run in each of his next 4 outings from 8/10-17 (4.2 IP, 15 H, 6 R, BB, 3 SO).
- Returned to the 10-day IL on 8/18 due to right knee inflammation...Transferred back to the 60-day IL on 9/1.

Matt Strahm, Continued

FROM WEST FARGO TO BOSTON

According to Baseball-Reference, Matt would become the first player born in North Dakota to appear in a game for the Red Sox. Matt is 1 of only 12 players born in the state ever to pitch in the big leagues, but he is the only one born in West Fargo. Three pitchers were born in Fargo, ND: Erik Swanson (2019-21 with SEA), Seth Rosin (2014 with TEX and 2015 with PHI), and Gary Serum (1977-79 with MIN).

Personal

- Full name is Matthew Scott Strahm.
- He and his wife, Megan, have a daughter, Wren.
- Graduated in 2010 from West Fargo High School (ND).
- Pitched 2 seasons at Neosho County Community College (KS), going 9-3 with a 1.48 ERA...Tossed 11 complete games in 2012 to help the Panthers reach the NJCAA World Series, along with Cubs infielder David Bote.
- Was committed to play at the University of Nebraska before he was drafted.
- His brother, Ben, was selected by the Giants in the 23rd round of the 2018 June Draft...Ben pitched in the SF system for 2 seasons (2018-19), before spending 2020-21 in independent leagues.
- Is an avid collector of baseball cards.

Matt Strahm's Career Record

YEAR	CLUB	W-L	ERA	G-GS	CG-SHO	SV	IP	Н	R	ER	HR	HB	BB	SO	SO/9	WHIP	AVG
2012	Idaho Falls	1-3	5.64	19-0	0-0	0	30.1	34	29	19	1	4	17	42	12.46	1.68	.268
2013							Die	d Not F	Play								
2014	Idaho Falls	1-0	2.29	10-1	0-0	1	19.2	10	6	5	1	1	10	27	12.36	1.02	.149
2015	Lexington	2-1	2.08	14-0	0-0	4	26.0	12	7	6	1	2	12	38	13.15	0.92	.140
	Wilmington	1-6	2.78	15-11	0-0	1	68.0	48	25	21	7	5	19	83	10.99	0.99	.194
2016	NW Arkansas	3-8	3.43	22-18	0-0	0	102.1	102	47	39	14	6	23	107	9.41	1.22	.260
	KANSAS CITY	2-2	1.23	21-0	0-0	0	22.0	13	4	3	0	1	11	30	12.27	1.09	.173
2017	KANSAS CITY	2-5	5.45	24-3	0-0	0	34.2	30	22	21	6	3	22	37	9.61	1.50	.236
	Omaha	0-0	0.00	4-0	0-0	0	5.0	2	0	0	0	0	0	7	12.60	0.40	.118
2018	San Antonio	1-0	2.51	9-2	0-0	0	14.1	14	5	4	1	2	4	22	13.81	1.26	.259
	SAN DIEGO	3-4	2.05	41-5	0-0	0	61.1	39	16	14	6	3	21	69	10.13	0.98	.178
2019	SAN DIEGO	6-11	4.71	46-16	0-0	0	114.2	121	61	60	22	7	22	118	9.26	1.25	.267
2020	SAN DIEGO	0-1	2.61	19-0	0-0	0	20.2	14	6	6	3	5	4	15	6.53	0.87	.189
2021	El Paso	0-0	0.00	3-0	0-0	0	3.2	2	2	0	0	0	0	7	17.18	0.55	.143
	SAN DIEGO	0-1	8.10	6-1	0-0	0	6.2	15	6	6	0	0	1	4	5.40	2.40	.441
Major	League Totals	13-24	3.81	157-25	0-0	0	260.0	232	115	110	37	19	81	273	9.45	1.20	.236
Minor	League Totals	9-18	3.14	96-32	0-0	6	269.1	224	121	94	25	20	85	333	11.13	1.15	.223

2012: Signed by the Kansas City Royals as a 21st-round selection in the June Draft; 2017: On disabled list with left knee inflammation, 7/1 through remainder of season; Acquired by the San Diego Padres with Travis Wood and Esteury Ruiz in exchange for Ryan Buchter, Trevor Cahill and Brandon Maurer, 7/24; 2018: On disabled list with a torn left patellar tendon, 3/26-5/7; 2019: On injured list with a left rib strain, 6/5-13; 2020: On injured list with right knee inflammation, 9/11-22; 2021: On injured list due to right patellar tendon repair, 4/17-8/3; On injured list with right knee inflammation, 8/18 through remainder of season; 2022: Signed by the Boston Red Sox as a free agent, 3/15

Postseason Record

	W-L	ERA	G-GS	CG-SHO	SV	IP	Н	R	ER	HR	HB	BB	SO	SO/9	WHIP	AVG
	0-0	11.57	4-0	0-0	0	2.1	7	3	3	0	0	2	2	7.71	3.86	.538
Card Serie	es Rec	ord														
CLUB	W-L	ERA	G-GS	CG-SHO	SV	IP	Н	R	ER	HR	HB	BB	SO	SO/9	WHIP	AVG
SD vs. STL	0-0	6.75	2-0	0-0	0	1.1	2	1	1	0	0	1	2	13.50	2.25	.333
ion Series	Reco	rd														
CLUB	W-L	ERA	G-GS	CG-SHO	SV	IP	Н	R	ER	HR	HB	BB	SO	SO/9	WHIP	AVG
SD vs. LAD	0-0	18.00	2-0	0-0	0	1.0	5	2	2	0	0	1	0	0.00	6.00	.714
	CLUB SD vs. STL ion Series CLUB	0-0 Card Series Rec CLUB W-L SD vs. STL 0-0 ion Series Reco CLUB W-L	0-0 11.57 Card Series Record CLUB W-L ERA SD vs. STL 0-0 6.75 ion Series Record CLUB W-L ERA	O-0 11.57 4-0 Card Series Record Record G-GS CLUB W-L ERA G-GS SD vs. STL 0-0 6.75 2-0 ion Series Record CLUB W-L ERA G-GS	0-0 11.57 4-0 0-0 Card Series Record CLUB W-L ERA G-GS CG-SHO SD vs. STL 0-0 6.75 2-0 0-0 ion Series Record CLUB W-L ERA G-GS CG-SHO	0-0 11.57 4-0 0-0 0	0-0 11.57 4-0 0-0 0 2.1	0-0 11.57 4-0 0-0 0 2.1 7	0-0 11.57 4-0 0-0 0 2.1 7 3	O-0 11.57 O-0 O-0 O-1 O-	0-0 11.57	0-0 11.57 4-0 0-0 0 2.1 7 3 3 0 0	O-0 11.57 O-0 O-0 O-2.1 O-7 O-7	Card Series Record CLUB W-L ERA G-GS CG-SHO SV IP H R ER HR HB BB SO SD vs. STL 0-0 6.75 2-0 0-0 0 1.1 2 1 1 0 0 1 2 2 COUNT STL 0-0 6.75 2-0 0-0 0 1.1 2 1 1 0 0 1 2 2 CLUB W-L ERA G-GS CG-SHO SV IP H R ER HR HB BB SO SO SD vs. STL 0-0 6.75 2-0 0-0 0 1.1 2 1 1 1 0 0 5 1 2 CLUB W-L ERA G-GS CG-SHO SV IP H R ER HR HB BB SO	0-0 11.57	O-0 11.57 O-0 O-

Career Single-Game Highs

INNINGS: 8.0, 4/19/19 vs. CIN; STRIKEOUTS: 10, 5/27/19 at NYY; HITS: 11, 7/2/19 vs. SF; RUNS: 7, 2x, last 7/2/19 vs. SF; EARNED RUNS: 7, 2x, last 7/2/19 vs. SF; WALKS: 4, 6/13/19 at COL; HOME RUNS: 3, 7/2/19 vs. SF; EJECTIONS (1): 6/15/19 at COL (3B umpire Mike Everitt); SCORELESS INNINGS STREAK: 16.1, 8/2-9/10/16

Major League Firsts

APPEARANCE: 7/13/16 at TEX (0.1 IP, entered to start 7th inning); STRIKEOUT: 7/13/16 at TEX (Ryan Rua, foul tip); WIN: 8/17/16 at DET (1.2 IP): SAVE: N/A

JOSH TAYLOR

Bats: Left • Throws: Left • Height: 6-5 • Weight: 245 Opening Day Age: 29 • MLB Service: 2 years, 121 days

Born: 3/2/1993 in Phoenix, AZ

Resides: Phoenix, AZ

Acquired: From the Arizona Diamondbacks on 5/15/2018 to complete the 3/24/2018 trade of INF Deven Marrero

Contract Status: Signed through 2022



The Rundown

- Language Professional Season, his 4th full season in the Red Sox organization.
- Signed by PHI as a non-drafted free agent on 8/12/14... Traded to ARI in July 2015 and to BOS in May 2018.
- Made his ML debut with the Red Sox in May 2019... Allowed 6 ER on 12 hits over 5.0 IP in his first 5 games with the club, but has since posted a 3.33 ERA and held opponents to a .220 AVG (97.1 IP, 80 H, 36 ER, 123 SO).
- Worked primarily as a starting pitcher from 2014-16, before transitioning to the bullpen in June 2017.
- Has held ML left-handed hitters to a .174 AVG and .478 OPS (28-for-161, 3 2B, 2 HR, 14 BB, 54 SO).
- Recorded a 26-game scoreless streak for BOS in 2021 (see table on right).
- Has allowed 0.79 HR/9.0 IP and averaged 11.35 SO/9.0 IP in the majors, striking out 29.4% of his batters faced (102.1 IP, 9 HR, 129 SO).

Additional Career Highlights

- Was 1 of only 15 rookies to make 50+ pitching appearances in 2019...Among rookies with 40.0+ IP, ranked 2nd in ERA (3.04) and opponent OPS (.642), 3rd in SO/9.0 IP (11.79), and 6th in HR/9.0 IP (0.95).
- In 47 outings from 6/16/19 through the end of the 2019 season, posted a 2.13 ERA (10 ER/42.1 IP) and held opponents to a .187 AVG (28-for-150)...Made 12 straight scoreless appearances from 8/6-28/19 (12.0 IP).
- Larned his first ML win on 8/22/19, the resumption of the 8/7/19 suspended game vs. KC.
- Made his lone ML start on 8/31/19 at LAA (1.0 IP).
- Ranked by Baseball America as the Diamondbacks' No. 25 prospect in 2017.
- Pitched in the Arizona Fall League in 2016 and 2018.
- Named Diamondbacks Minor League Pitcher of the Month for July 2016...Tabbed Southern League Pitcher of the Week for 7/4-10 in 2016 and South Atlantic League Pitcher of the Week for 6/8-14 in 2015.

A TAYLOR OF TWO HALVES

Stat	Through 5/25/18	Since 5/26/18
Innings	386.1	160.1
ERA	4.66	3.26
Opp. AVG	.299	.242
SO/9.0 IP	8.71	11.11

(Majors and minors combined. Taylor was acquired by BOS on 5/15/18.)

MOST CONSECUTIVE SCORELESS APPEARANCES, RED SOX HISTORY

Rk.	Pitcher	Dates	G
1.	Koji Uehara	7/9-9/13/13	27
2.	Josh Taylor	4/30-7/5/21	26
3.	Daniel Bard	5/27-7/31/11	25

LOWEST OPPONENT OPS VS. **LEFT-HANDED HITTERS, 2019-21**

Rk.	Pitcher (Club)	OPS
1.	Aaron Bummer (CWS)	.397
2.	Adam Kolarek (TB/LAD/OAK)	.438
3.	Ranger Suárez (PHI)	.443
4.	Josh Taylor (BOS)	.478
	Min 175 LHH faced	

2021 Highlights

- Made his 1st career Opening Day roster and set career highs in appearances (61) and innings (47.2)...Missed 16 games due to 3 IL stints.
- Allowed 1 XBH to his 90 LHH faced (double), holding them to a .146 AVG/.381 OPS (12-for-82, 7 BB, 28 SO)... After the All-Star break, allowed only 1 hit (single) to his 36 lefties faced (1-for-30, 6 BB, 10 SO).
- Set the Red Sox franchise record for most consecutive scoreless appearances by a LHP (26), the 2nd-longest streak ever by any Sox pitcher... His 26-game scoreless streak was tied for the 2ndlongest by any pitcher in 2021 (Sadler-28, Chafin-26).
- Land 1.14 ERA and .207 opponent AVG (23.2 IP, 3 ER, 18 H)...In 29 home games, had a 5.63 ERA and .281 opponent AVG (24.0 IP, 15 ER, 27 H).

Josh Taylor, Continued

EXIT STAGE LEFT

- In 2021, Taylor held opposing left-handed hitters to a .146/.222/.159/.381 batting line and only 1 XBH (12-for-82, 1 2B, 7 BB, 28 SO).
- After the All-Star break, he allowed only 1 hit to his 36 left-handed hitters faced (1-for-30, 6 BB, 10 SO)...The 1 hit was a single.

LOWEST OPPONENT OPS VS. LEFT-HANDED HITTERS IN 2021

Rk.	Pitcher (Club)	OPS
1.	Ranger Suárez (PHI)	.311
2.	Aaron Bummer (CWS)	.324
3.	Josh Taylor (BOS)	.381
	Min. 75 LHH faced	

2021 Timeline

- Allowed 6 ER on 10 hits over 3.0 IP in his first 3 outings.
- Lack Through his first 9 games, had a 9.72 ERA and .415 opponent AVG (8.1 IP, 17 H, 9 ER)...For the remainder of the season, posted a 2.06 ERA with a .197 opponent AVG (39.1 IP, 28 H, 9 ER).
- Began a 26-game scoreless streak on 4/30 at TEX (see table on right).
- Made his 20th consecutive scoreless appearance on 6/22 at TB, breaking the record for consecutive scoreless outings by a Red Sox LHP...Tony Fossas (1992) and Hideki Okajima (2007) held the previous record of 19.
- Extended his scoreless streak to 22.0 innings on 7/10 vs. PHI after he stranded 1 inherited runner to end the 7th inning, but he returned for the 8th and was charged with 4 runs.
- His scoreless streak lowered his season ERA from 9.72 on 4/29 to 2.70 on 7/5...During the streak, he stranded 13 of 15 inherited runners.
- In his remaining 25 appearances after the streak was snapped (beginning 7/17), posted a 2.60 ERA (5 ER/17.1 IP).
- ♦ Was on the COVID-19 Related IL from 8/15-16 and 8/31-9/5...Also placed on the 10-day IL with a low back strain on 9/26 (retro to 9/23) and missed the remainder of the regular season.

POSTSEASON: Reinstated from the IL on 10/4 and was part of each of the Sox' Postseason rosters...Appeared in 6 games (3 in the ALDS, 3 in the ALCS) and allowed 1 run over 4.0 IP, with 4 hits and 0 walks allowed (2 SO).

- Made his Postseason debut in Game 1 of the ALDS at TB (0.1 IP)...Retired his lone batter faced after Randy Arozarena stole home with 2 outs in the 7th inning.
- In the Sox' ALDS-clinching win over the Rays (Game 4), earned a hold by throwing a perfect 7th inning (1 SO).

TAYLOR'S 2	021 S	CORE	LESS	STRI	EAK
Game	IP	н	R	BB	SO
4/30 at TEX	1.0	1	0	0	1
5/1 at TEX	1.0	0	0	0	1
5/5 vs. DET	0.1	0	0	0	0
5/6 vs. DET	0.2	1	0	0	1
5/8 at BAL	0.1	0	0	0	1
5/9 at BAL	1.0	0	0	2	1
5/16 vs. LAA	1.0	0	0	0	0
5/19 at TOR	1.0	0	0	1	0
5/21 at PHI	0.1	0	0	0	1
5/22 at PHI	0.2	0	0	0	1
5/26 vs. ATL	0.2	0	0	0	0
5/29 vs. MIA	1.0	3	0	0	2
6/2 at HOU	0.1	0	0	0	0
6/6 at NYY	1.0	1	0	0	2
6/7 vs. MIA	0.2	1	0	1	1
6/10 vs. HOU	1.0	0	0	0	1
6/11 vs. TOR	0.2	0	0	0	2
6/14 vs. TOR	1.1	0	0	0	3
6/16 at ATL	1.0	0	0	1	2
6/22 at TB	1.0	1	0	0	2
6/23 at TB	1.0	1	0	1	2
6/24 at TB	0.1	0	0	1	0
6/28 vs. KC	1.0	0	0	0	0
6/30 vs. KC	1.0	0	0	0	1
7/3 at OAK	1.0	2	0	0	1
7/5 at LAA	1.1	0	0	0	2
Totals: (0.00 ERA, 0.8	21.2 3 WHIP	11 , .149	0 oppo	7 nent A	28 (VG)

Personal

- Full name is Joshua Earl Taylor.
- Attended Georgia College and State University (2014) and Scottsdale Community College (2012-13)... Helped lead the Artichokes to the National Junior College World Series in 2012 and 2013.
- Lis a 2011 graduate of Centennial High School (Peoria, AZ)...Earned the team's Cy Young Award 3 times and the MVP once.

In the Community

- Took part in the Red Sox Holiday Caravan in December 2019, visiting patients at Boston Children's Hospital, The Jimmy Fund, Shriners Hospital for Children, MassGeneral Hospital for Children, Beth Israel Deaconess Medical Center, and The BASE.
- Recorded voicemails for Sox auction winners in 2021.

Josh Taylor's Career Record

YEAR	CLUB	W-L	ERA	G-GS	CG-SHO	SV	IP	Н	R	ER	HR	HB	BB	SO	SO/9	WHIP	AVG
2014	GCL Phillies	2-0	0.00	3-0	0-0	0	9.1	5	0	0	0	0	4	13	12.54	0.96	.156
2015	Lakewood	4-5	4.61	13-13	0-0	0	68.1	71	38	35	6	1	24	70	9.22	1.39	.265
	Kane County	4-3	3.20	11-11	1-0	0	59.0	73	29	21	2	1	20	53	8.08	1.58	.311
2016	Visalia	2-7	5.65	15-13	0-0	0	78.0	105	57	49	7	4	24	77	8.88	1.65	.335
	Mobile	3-4	4.94	11-11	1-1	0	54.2	63	32	30	4	1	18	46	7.57	1.48	.289
2017	Jackson	4-7	5.01	33-14	0-0	1	97.0	115	59	54	7	1	46	91	8.44	1.66	.303
	AZL D-backs	0-0	0.00	1-0	0-0	1	1.0	0	0	0	0	0	0	1	9.00	0.00	.000
2018	Visalia	1-2	2.81	14-0	0-0	5	16.0	16	9	5	1	0	5	20	11.25	1.31	.262
	Portland	2-5	3.79	33-0	0-0	8	35.2	42	18	15	1	5	18	37	9.34	1.68	.294
	Pawtucket	0-0	0.00	1-0	0-0	0	2.0	1	0	0	0	0	0	3	13.50	0.50	.143
2019	Pawtucket	1-1	2.70	20-0	0-0	3	23.1	18	9	7	2	1	11	32	12.34	1.24	.222
	BOSTON	2-2	3.04	52-1	0-0	0	47.1	40	17	16	5	2	16	62	11.79	1.18	.229
2020	BOSTON	1-1	9.82	8-0	0-0	0	7.1	7	8	8	2	1	5	7	8.59	1.64	.233
2021	BOSTON	1-0	3.40	61-0	0-0	1	47.2	45	18	18	2	3	23	60	11.33	1.43	.246
Major	League Totals	4-3	3.69	121-1	0-0	1	102.1	92	43	42	9	6	44	129	11.35	1.33	.237
Minor	League Totals	23-34	4.38	155-62	2-1	18	444.1	509	251	216	30	14	170	443	8.97	1.53	.293

2014: Signed by the Philadelphia Phillies as a non-drafted free agent, 8/12 (signed by Steve Noworyta); 2015: Acquired by the Arizona Diamondbacks with RHP Chris Oliver and the No. 9 overall international bonus pool slot in exchange for the No. 1 overall international bonus pool slot, 7/5; 2018: Acquired by the Boston Red Sox, completing the 3/24/18 trade for INF Deven Marrero, 5/15; 2020: On injured list, 7/15-8/16; On injured list with left shoulder tendinitis, 9/8 through end of season; 2021: On COVID-19 related injured list, 8/15-16 and 8/31-9/5; On injured list with a low back strain, 9/23 through remainder of season

Postseason	Record
------------	--------

		W-L 0-0	ERA 2.25	G-GS 6-0	CG-SHO 0-0	SV 0	IP 4.0	H 4	R 1	ER 1	HR 0	HB 0	BB 0	SO 2	SO/9 4.50	WHIP 1.00	AVG .250
Wild	Card Reco	rd															
YEAR 2021	CLUB BOS vs. NYY	W-L	ERA -	G-GS 0-0		SV -	IP -	H	R	ER -	HR -	НВ	BB -	SO	SO/9	WHIP	AVG
Divis	sion Series	Reco	rd														
YEAR	CLUB	W-L	ERA	G-GS	CG-SHO	SV	IP	Н	R	ER	HR	HB	BB	SO	SO/9	WHIP	AVG
2021	BOS vs. TB	0-0	0.00	3-0	0-0	0	2.0	1	0	0	0	0	0	1	4.50	0.50	.143
League Championship Series Record																	
VEAR	CLUB	W-I	FRΛ	6-65	CC-SHO	ςν	ID	н	D	FR	HR	HR	RR	SO	SO/O	WHID	AVG

Career Single-Game Highs

0-0 4.50

INNINGS: 2.1, 8/11/19 vs. LAA; STRIKEOUTS: 5, 8/11/19 vs. LAA; HITS: 6, 6/8/19 vs. TB; RUNS: 4, 3x, last 7/10/21 vs. PHI; WALKS: 2, 5x, last 5/9/21 at BAL; HOME RUNS: 1, 9x, last 8/4/21 at DET; SCORELESS INNINGS STREAK: 21.2, 4/30-7/5/21

Major League Firsts

2021 BOS vs. HOU

APPEARANCE: 5/29/19 vs. CLE (1.0 IP, entered to start 5th inning); STRIKEOUT: 5/29/19 vs. CLE (Leonys Martin, swinging); WIN: 8/7/19 vs. KC (1.0 IP); SAVE: 9/11/21 at CWS (1.0 IP)

71 PHILLIPS VALDEZ

Bats: Right • Throws: Right • Height: 6-4 • Weight: 192 Opening Day Age: 30 • MLB Service: 1 year, 166 days

Born: 11/16/1991 in San Pedro de Macoris, DR

Resides: San Pedro de Macoris, DR

Acquired: Claimed off waivers from the

Seattle Mariners on 2/23/2020

Contract Status: Signed through 2022



The Rundown

- Enters his 14th professional season, his 3rd in the Red Sox organization.
- Last also pitched in the CLE (2009-10), WSH (2012-18), and TEX (2019) organizations...Was in the Rays and Mariners systems but did not pitch in a game for them.
- Last Mass Made 2 Opening Day rosters, both with the Red Sox (2020 and 2021).
- Since joining the Red Sox in 2020, he ranks 3rd on the team in relief innings (70.1).
- Last thrown his changeup 46.5% of the time during his ML career (691 of 1,486 pitches), the 4th-highest changeup percentage in MLB from 2019-21 (see table on right).
- Was a non-roster invitee with the Rangers in 2019 and made his ML debut that season...His 1st career strikeout victim was Mike Trout on 7/3/19.

Additional Career Highlights

- Selected to the ML roster as the Rangers' 26th man for the 6/8/19 doubleheader vs. OAK...Made his ML debut in the opener, throwing scoreless 8th and 9th innings.
- In 2020, led the Sox in relief innings (30.1), tied for 2nd most in MLB...Tied for the team lead in relief appearances (24)...Had the longest scoreless streak by a Sox reliever (8.1 IP).
- In his minor league career, has a 3.87 ERA as a starter (194 ER/451.0 IP) and a 3.58 ERA in relief (103 ER/259.0 IP).
- Lentered the 2016 season ranked by Baseball America as WSH's No. 26 prospect.
- Pitched for Estrellas in the Dominican Winter League in 5 consecutive offseasons, beginning in 2016-17.

2021 Highlights

- Made his 2nd career Opening Day roster (also 2020) and appeared in 28 games over 3 ML stints.
- Recorded career highs in games (28), innings (40.0), and strikeouts (35) and earned his 1st ML save.
- Allowed 12 of his 26 ER in 2 appearances over 2.0 IP of work (7 ER on 8/11 vs. TB, 5 ER on 9/5 vs. CLE)... In his other 26 games, had a 3.32 ERA (14 ER/38.0 IP).
- Pitched more than 1.0 inning in 12 of his 28 games (2.0+ IP 8 times)...Allowed 0 ER in each of his 8 outings of 2.0+ innings (19.0 IP, 5 H).
- Also appeared in 17 games with Triple-A Worcester, going 1-0 with 1 save and a 3.94 ERA (7 ER/16.0 IP).

RED SOX RELIEF INNINGS PITCHED, 2020-21

Rk.	Pitcher	Inn.
1.	Matt Barnes	77.2
2.	Garrett Whitlock	73.1
3.	Phillips Valdez	70.1

MOST FREQUENT USE OF CHANGEUP IN MLB. 2019-2021

Rk.	Pitcher	%
1.	Devin Williams (MIL)	56.3
2.	Tommy Kahnle (NYY)	51.2
3.	Nabil Crismatt (SD)	50.1
4.	Phillips Valdez (BOS)	46.5
5.	Chris Devenski (HOU-ARI)	38.3
	Min. 1,000 pitches (source: Baseball Savant)	

LONG RELIEF

From 2020-21, 12 of Phillips' 52 outings lasted 2.0+ innings. Across those 12 outings, 9 of which were scoreless, he allowed only 1 ER. His 0.31 ERA (1 ER/28.2 IP) in such appearances ranks 1st among 61 ML relievers with at least 10 relief outings of 2.0+ innings from 2020-21.

ERA IN RELIEF APPEARANCES OF 2.0+ INNINGS, 2020-21

	· ·		
Rk.	Pitcher	G	ERA
1.	Phillips Valdez (BOS)	12	0.31
2.	Andrew Kittredge (TB)	12	0.38
3.	Garrett Whitlock (BOS)	19	0.43
4.	Collin McHugh (TB)	16	0.49
5.	Chad Green (NYY)	15	0.56

Min. 10 outings of 2.0+ IP

Phillips Valdez, Continued

2021 Timeline

- Made 8 Grapefruit League appearances in Spring Training.
- Began the season with BOS and allowed 0 ER and 0 hits with 0 BB in his first 3 outings (4.0 IP).
- Retired 14 consecutive batters faced between appearances on 4/11-24.
- Larned his 1st career ML save in the Sox' 10-inning win on 6/6 at NYY (1.0 IP, 1 H, 1 R/0 ER, HBP).
- Struck out a career-high 7 batters over 3.0 scoreless innings of relief in the Sox' win on 7/23 vs. NYY... Entered the game in the 2nd inning and stranded 2 inherited runners in scoring position.

Placed on the COVID-19 Related IL on 9/12 and missed the remainder of the ML season...Appeared in 2 rehab games with Worcester on 9/29 and 10/1 at Lehigh Valley.

Personal

Full name is Phillips Chalier Valdez.

Phillips Valdor's Caroor Posord

Phili	ips vaidez	s care	eer K	ecord													
YEAR	CLUB	W-L	ERA	G-GS	CG-SHO	SV	IP	Н	R	ER	HR	HB	BB	SO	SO/9	WHIP	AVG
2009	DSL Indians	2-2	3.66	13-0	0-0	0	19.2	11	10	8	2	4	19	12	5.49	1.53	.164
2010	DSL Indians	0-0	8.40	10-0	0-0	0	15.0	16	14	14	1	4	11	14	8.40	1.80	.271
2011							0	id Not	Pitch								
2012	DSL Nationals	2-2	5.40	14-5	0-0	0	48.1	65	43	29	1	5	30	32	5.96	1.97	.327
2013	GCL Nationals	3-0	1.95	14-3	0-0	2	32.1	16	8	7	0	2	12	27	7.52	0.87	.148
2014	Auburn	2-0	0.68	8-0	0-0	0	13.1	5	1	1	0	1	3	11	7.43	0.60	.111
	Hagerstown	2-0	3.68	18-0	0-0	1	29.1	19	16	12	1	4	18	28	8.59	1.26	.178
2015	Hagerstown	5-2	1.47	8-8	0-0	0	43.0	30	8	7	3	6	10	32	6.70	0.93	.190
	Potomac	3-2	3.77	22-10	1-0	5	59.2	61	39	25	0	7	25	48	7.24	1.44	.254
2016	Potomac	6-3	3.74	11-11	0-0	0	65.0	60	30	27	3	4	15	52	7.20	1.15	.244
	Harrisburg	6-4	4.62	16-16	1-0	0	87.2	100	49	45	7	4	36	57	5.85	1.55	.292
2017	Harrisburg	0-2	2.72	25-0	0-0	1	43.0	37	14	13	1	1	13	34	7.12	1.16	.233
	Syracuse	0-3	6.75	10-3	0-0	0	24.0	30	18	18	1	3	5	19	7.13	1.46	.306
2018	Harrisburg	0-0	2.53	5-0	0-0	0	10.2	9	3	3	0	0	2	8	6.75	1.03	.237
	Syracuse	6-7	2.75	26-19	1-0	0	124.1	111	44	38	10	8	44	96	6.95	1.25	.239
2019	Nashville	1-7	4.92	26-14	0-0	1	78.2	87	53	43	10	11	36	65	7.44	1.56	.274
	TEXAS	0-0	3.94	11-0	0-0	0	16.0	17	7	7	3	2	9	18	10.13	1.63	.270
2020	BOSTON	1-1	3.26	24-0	0-0	0	30.1	33	16	11	3	3	16	30	8.90	1.62	.282
2021	BOSTON	2-0	5.85	28-0	0-0	1	40.0	35	29	26	4	7	18	35	7.88	1.35	.238
	Worcester	1-0	3.94	17-0	0-0	1	16.0	13	7	7	2	0	14	20	11.25	1.69	.228
Major	League Totals	3-1	4.59	63-0	0-0	1	86.1	85	52	44	10	12	44	83	8.65	1.49	.260
Minor	League Totals	39-34	3.76	243-89	3-0	11	710.0	670	357	297	42	64	293	555	7.04	1.36	.248
Red So	ox Totals	3-1	4.73	52-0	0-0	1	70.1	68	45	37	7	10	35	65	8.32	1.46	.258

2008: Signed by the Cleveland Indians as an international free agent, 12/31 (signed by Omar Rogers); 2010: Signed by the Tampa Bay Rays as a minor league free agent, 12/16; 2012: Signed by the Washington Nationals as a minor league free agent, 5/30; 2018: Signed by the Texas Rangers as a minor league free agent, 12/21; 2019: Claimed off waivers by the Seattle Mariners, 11/1; 2020: Claimed off waivers by the Boston Red Sox, 2/23; 2021: On COVID-19 Related Injured List, 9/12 through remainder of season

Career Single-Game Highs

INNINGS: 3.1, 8/20/19 vs. LAA; STRIKEOUTS: 7, 7/23/21 vs. NYY; HITS: 5, 2x, last 9/5/21 vs. CLE; RUNS: 7, 8/11/21 vs. TB; WALKS: 3, 3x, last 6/8/21 vs. HOU; HOME RUNS: 2, 9/3/20 vs. TOR; EJECTIONS: None; SCORELESS INNINGS STREAK: 8.1, 7/24-8/10/20

Major League Firsts

APPEARANCE: 6/8/19 vs. OAK (2.0 IP, entered to start 8th inning); STRIKEOUT: 7/3/19 vs. LAA (Mike Trout, swinging); WIN: 8/25/20 at TOR (1.2 IP); SAVE: 6/6/21 at NYY (1.0 IP)

CHRISTIAN VÁZQUEZCATCHER

Bats: Right • Throws: Right • Height: 5-9 • Weight: 204 Opening Day Age: 31 • MLB Service: 7 years, 31 days

Born: 8/21/1990 in Bayamon, PR


Resides: Dorado, PR

Acquired: Selected in the 9th round of the 2008 June Draft

Contract Status: Signed through 2022



- Let Enters his 15th pro season, all in the BOS organization.
- On 3/24/18, agreed to a 3-year contract extension through the 2021 season, with a club option for 2022 (exercised on 11/7/21).
- ♣ Made his ML debut in 2014 and his 1st Opening Day roster in 2017...Was the Red Sox' Opening Day catcher in each of the last 4 seasons (2018-21).
- Missed the entire 2015 season recovering from Tommy John surgery performed on his right elbow.
- From 2019-21, led ML catchers in games caught (293) and led AL catchers in runs scored (127), doubles (53), and stolen bases (15) (see table on right).
- Las 13 career pickoffs, the most by a Red Sox catcher since 1974 (next: Rich Gedman-12).
- Caught the final pitch of the 2018 World Series, a swinging 3rd strike to Manny Machado.
- Hit the latest walk-off HR in Red Sox Postseason history (13th inning, 2021 ALDS-G3 vs. TB).
- Played in the Puerto Rican Winter League following the 2011 (Mayaguez), 2012 (Manati), 2013 (Santurce), 2014 (San Juan), 2015 (Mayaguez & Santurce), 2016 (Santurce), and 2021 (Santurce) seasons.



The Red Sox went 9-1 in Christian's 10 starts during their 2018 Postseason run. Vázquez caught the final out of the 2018 World Series.

MOST GAMES AT CATCHER, RED SOX HISTORY

Rk.	Player	Games
1.	Jason Varitek	1,488
2.	Carlton Fisk	990
3.	Sammy White	967
4.	Rich Gedman	858
5.	Bill Carrigan	649
6.	Lou Criger	613
7.	Christian Vázquez	573

CATCHER RANKINGS, 2019-2021									
Vázquez	AL	MLB							
293 games caught	1st	1st							
127 runs	1st	4th							
15 steals	1st	2nd							
53 doubles	1st	2nd							
133 RBI	2nd	5th							
.274 AVG*	4th	4th							
32 HR	5th	12th							

*Min. 100 games caught

HIGHEST CAUGHT STEALING %, ACTIVE CATCHERS

Player	SB	CS	CS%				
Yadier Molina	545	368	40.3				
Roberto Pérez	145	94	39.3				
Martín Maldonado	258	148	36.5				
Salvador Perez	372	207	35.8				
Christian Vázquez	192	106	35.6				
(Min. 1.000.0 inn. at catcher - Source: FanGraphs)							

PUERTO RICAN PRIDE

Christian was born in Bayamon, Puerto Rico. His father was a catcher, though he never played professionally. Vázquez wears number 7 because of Iván Rodríguez, who he tried to model his game after. Christian's dad bought a Rodríguez VHS tape called "How to Play Baseball," which Vázquez watched often. His favorite team, though, was the Red Sox; his favorite hitter growing up was Manny Ramirez. "I liked his swaq—big pants, big ierseys."

Christian Vázquez, Continued

HITTING HIS STRIDE							
Stat	2014-18	2019-21					
Games	291	323					
HR	10	36					
RBI	80	144					
AVG	.246	.270					
OPS	.632	.741					

MOST SEASONS WITH A .450+ SLUGGING %, RED SOX CATCHERS

Rk.	Player	Seasons
T1.	Jason Varitek	4 (1999, 2003, '04, '05)
T1.	Carlton Fisk	4 (1972, '77, '78, '80)
3.	Christian Vázquez	2 (2019, '20)

(Min. 50% of games played at catcher and qualified for batting title)

Additional Career Highlights

- Named a finalist for the 2019 AL Rawlings Gold Glove Award at catcher.
- Earned the Unsung Hero Award from the Boston Baseball Writers following the 2017 season.
- The Sox are 33-11 (.750) in his 44 career games with a HR.
- 24 of his 46 HR have tied the score or given BOS a lead...Has hit 5 go-ahead HR in the 7th inning or later.
- Has recorded 3 ML games in which he caught a runner stealing and picked off another (8/21/14 vs. LAA, 8/4/17 vs. CWS, 9/25/17 vs. TOR).
- In 2020, became the 9th Red Sox player to hit 4+ HR in the team's first 7 games of a season, only the 2nd Sox catcher (Carlton Fisk, 5 in 1973)...Prior to Vázquez, the last players to hit 4+ HR as a catcher in their team's first 7 games were Mike Piazza and Jorge Posada in 2001.
- Stole a career-high 2 bases on 9/18/20 vs. NYY...Was the 1st Sox catcher to steal multiple bases in a game since Jason Varitek in 2004.
- The Red Sox won his first 5 career starts (7/9-21/14)... Is the only Red Sox ever to start as a catcher and win each of his first 5 ML games (source: Elias).
- Threw out 51.7% of base stealers in 2014 (15 of 29). the best rate in the majors (min. 50 G)...Was the best such mark in Red Sox history (since CS began being tracked in the AL in 1920).
- Caught all 10 innings of the Sox' 3-2 win at TB on 9/25/16, when BOS set a then-franchise record with 23 SO...The Sox set a ML record by striking out 11 consecutive batters faced from the 4th-7th innings.
- Picked off Tommy Pham at 1B for the final out on 4/20/19 at TB...According to Elias, it was the 1st Red Sox victory in the Expansion Era (1961-present) that ended with a catcher's pickoff.
- In 2019, led the majors in catcher pickoffs (4)...Became the 2nd Sox catcher since 1974 with 4+ catcher pickoffs in a season (also Rich Gedman, 5 in 1985).
- Hit the first 2 pinch-hit HR of his career in 2019... The only other Sox catchers since 1974 with 2+ pinchhit HR in a season are Mike Stanley (2 in 1997) and Rich Gedman (2 in 1984).

HIT AND RUN

In 2017, Vázquez twice went 4-for-4 with a stolen base in a game (4/11 vs. BAL and 8/28 at TOR)... According to Elias, no other Red Sox catcher has recorded at least 4 hits and stolen a base in a game multiple times in an entire career.

In 2021, Vázquez stole 8 bases. The AL's 14 other primary catchers combined to steal 5 bases.

FIRST TIME FOR EVERYTHING

Christian made his 1st career appearance at 1B in Game 3 of the 2018 World Series at LAD, switching to the position in the 12th inning and remaining there for the rest of the game.

According to Elias, he became the 5th non-pitcher ever to appear in a World Series game at a position he had never previously played, joining BOS's Patsy Dougherty (RF in 1903), WSH's Buddy Myer (3B in 1925), CHC's Stan Hack (SS in 1935), and NYY's Alfonso Soriano (RF in 2003).

Postseason Highlights

- Ranks 2nd in franchise history in Postseason games played at catcher (25 games, 19 starts), trailing only Jason Varitek (62)...Also played in 1 game at 1B (see table above).
- Has thrown out 3 of 7 attempted base stealers.
- Caught the final pitch of the 2018 World Series (Manny Machado swinging strikeout).
- Played 12 of the Red Sox' 14 Postseason games in 2018, with BOS going 9-1 in his 10 starts...Hit a solo HR in Game 4 of the 2018 ALDS at NYY, becoming the 6th BOS catcher to homer in the Postseason.
- Posted a 5-game hit streak in 2018 from ALCS-G4 through WS-G4...Tied the longest Postseason hitting streak ever by a BOS catcher (also Carlton Fisk in 1975, Rich Gedman in 1986-88, and Jason Varitek in 2003-04).
- Hit a walk-off 2-run HR in the 13th inning of Game 3 of the 2021 ALDS vs. TB (see table on next page).

Minor League Career Highlights

- Labbed as the Red Sox' top defensive catcher by Baseball America entering the 2012, 2013, and 2014 seasons.
- Named Baseball America's best defensive catcher in his primary league in 4 straight years: 2011-South Atlantic, 2012-Carolina, 2013-Eastern, and 2014-International.
- Named 2011 Red Sox Minor League Defensive Player of the Year.
- 🦶 Named a 2012 Carolina League post-season All-Star, throwing out a league-best 42% of base stealers (44 of 105).
- Played for Surprise in the Arizona Fall League in 2012.
- In 2013, was named MVP of Double-A Portland as well as a mid-season Eastern League All-Star...Started at catcher in the EL All-Star Game...Led EL catchers in 2013 by throwing out 47% of base stealers (47 of 101).
- Named a mid-season International League All-Star and was selected to the 2014 SiriusXM All-Star Futures Game...Did not participate in either due to his call-up.

Christian Vázquez, Continued

MR. RELIABLE

In 2021, Vázquez led MLB with 1,051.1 innings caught, the most by a Red Sox since Jason Varitek in 2008 (1,064.1). Vázquez was voted the Ameican League's best defensive catcher in 2021 by managers and coaches in *Baseball America*'s Best Tool survey, the results of which were announced on 8/26.

2021 Highlights

- Matched a career high with 138 games played.
- Led the majors in innings caught (1,051.1), the most by a Red Sox catcher since Jason Varitek in 2008 (1,064.1).
- Appeared in 132 games at catcher, making 119 starts...

 Also started 3 games at DH and appeared in 2 games at 3B, 2 at 2B, and 1 at 1B.
- ♣ Threw out 18 attempted base stealers, tied for the 4thmost in the majors (18-for-73, 24.7%).
- Recorded 3 pickoffs, most in the AL and tied for 3rdmost in the majors.
- Led the Sox with 8 stolen bases (8-for-12), most among AL catchers and tied for 2nd-most by any catcher (Realmuto-13, Alfaro-8).
- 4 of his 6 HR tied the score or gave the Sox a lead.

2021 Timeline

- Made his 4th consecutive Opening Day start at catcher for the Red Sox (2018-21).
- Hit .283 with a .721 OPS in 29 games from Opening Day through 5/8 (30-for-106, 8 XBH, 14 RBI).
- Stole a base and caught a baserunner stealing on 4/6 vs. TB...Was the 2nd time Vázquez has done both of those things in the same game (also 6/27/17 vs. MIN).
- In 15 games from 8/28-9/17, hit .360 with an .896 OPS (18-for-50, 7 R, 4 2B, 1 HR, 6 RBI, 3 BB).
- Recorded 1 RBI in each of the Sox' final 2 games, helping them clinch a Postseason berth with a sweep at WSH.
- ♣ Gave the Sox a 2-1 lead with an RBI triple in the 9th inning on 10/2 at WSH, a 5-3 win.
- ♣ In the season finale on 10/3, hit an RBI single in the 6th inning, cutting the Sox' deficit to 5-2.

POSTSEASON: Played in 11 games, making 7 starts.

- Batted .281 (9-for-32) with 1 HR and 6 RBI.
- Hit a walk-off 2-run HR in the 13th inning of Game 3 of the ALDS vs. TB (see table above).

Personal

- Full name is Christian Rafael Vázquez.
- Married to Gabriela...The couple had a son, Diego, in November 2019.
- Graduated from Puerto Rico Baseball Academy High School in 2008.

MOST HR IN A SEASON BY A RED SOX CATCHER

Rk.	Player H	IR (Season)
T1.	Carlton Fisk	26 (1977)
T1.	Carlton Fisk	26 (1973)
T3.	Jarrod Saltalamacchia	25 (2012)
T3.	Jason Varitek	25 (2003)
T5.	Mike Stanley	24 (1996)
T5.	Rich Gedman	24 (1984)
7.	Christian Vázquez	23 (2019)

MOST CATCHER PICKOFFS IN 2021

Rk.	Player (Team)	Pickoffs
T1.	Willson Contreras (CHC)	5
T1.	Elias Diaz (COL)	5
T3.	Christian Vázquez (BOS)	3
T3.	Yadier Molina (STL)	3

POSTSEASON POP

Christian hit a walk-off 2-run HR in the 13th inning in Game 3 of the 2021 ALDS vs. TB. It was the latest walk-off HR in Red Sox Postseason history and the Sox' 1st walk-off HR in the Postseason since Manny Ramirez in 2007 (ALDS Game 2 vs. LAA).

The HR was also the 8th walk-off HR by a catcher in Postseason history, and just the 2nd by a Red Sox catcher (also Carlton Fisk, 1975 World Series Game 6). The Sox are the only franchise with 2 walk-off HR hit by a catcher.

In the Community

- On 1/6/18 (Three Kings Day), he helped hand out toys to children in some of the island's poor communities.
- In January 2018, helped deliver nearly 10 tons of supplies to aid Hurricane Maria recovery efforts. The jetBlue plane cargo included medical supplies and vaccines, water filtration systems, first aid kits, flashlights, and diapers. In Caguas, he helped distribute food, water, and supplies to nearly 300 families, as well as baseball equipment to roughly 100 children.
- Signed autographs and posed for pictures with fans at Red Sox Winter Weekend in 2015, '16, '18, and '20.
- Along with his wife, spearheaded the Sox' Players Favorite Things basket auction in 2021 that benefitted
- Has participated in events that benefit the Red Sox Foundation, including Casino Night and Picnic in the Park.
- A Has taken part in Red Sox Destinations events, Red Sox Kids Camps, and the Red Sox Novatos program, in which tickets are donated to children who get to interact with Spanish-speaking players.
- As part of the Red Sox Rookie Development Programs in 2013 and 2014, made visits to the Jimmy Fund and Boston Children's Hospital, and painted murals at the McKinley Middle School in Boston with members of the Red Sox Scholars program.

Christian Vázquez, Continued

Chris	stian Vázqu	ıez's	Car	eer F	Reco	rd														
YEAR	CLUB	AVG	G	AB	R	Н	2B	3B	HR	RBI	SH	SF	НВ	BB	SO	SB	cs	OBP	SLG	OPS
2008	GCL Red Sox	.190	21	58	7	11	1	0	0	5	1	0	0	6	17	0	0	.266	.207	.473
2009	GCL Red Sox	.278	10	36	5	10	5	0	0	7	0	0	1	4	7	0	0	.366	.417	.783
	Lowell	.123	21	65	4	8	2	0	2	9	0	0	0	11	16	0	0	.250	.246	.496
2010	Greenville	.263	79	270	34	71	11	0	3	32	0	2	4	23	62	3	1	.328	.337	.665
2011	Greenville	.283	105	392	71	111	27	3	18	84	0	4	5	43	84	- 1	1	.358	.505	.863
2012	Salem	.266	81	293	43	78	17	0	7	41	3	2	4	40	70	2	2	.360	.396	.756
	Portland	.205	20	73	11	15	4	0	0	5	0	1	0	8	9	0	0	.280	.260	.540
2013	Portland	.289	96	342	48	99	19	1	5	48	3	4	3	47	44	7	5	.376	.395	.771
	Pawtucket	.000	1	3	0	0	0	0	0	0	0	0	0	1	0	0	0	.250	.000	.250
2014	Pawtucket	.279	66	244	35	68	17	0	3	20	2	2	1	21	52	0	1	.336	.385	.721
	BOSTON	.240	55	175	15	42	9	0	1	20	3	4	0	19	33	0	0	.308	.309	.617
2015	BOSTON							D	id No	t Play										
2016	Pawtucket	.270	42	152	19	41	9	0	2	16	0	1	3	15	31	2	0	.345	.368	.713
	BOSTON	.227	57	172	21	39	9	1	1	12	0	0	2	10	39	0	0	.277	.308	.585
2017	BOSTON	.290	99	324	43	94	18	2	5	32	0	1	3	17	64	7	2	.330	.404	.734
2018	BOSTON	.207	80	251	24	52	10	0	3	16	1	0	4	13	41	4	1	.257	.283	.540
	Portland	.500	1	2	1	1	0	0	0	3	0	1	0	0	0	0	0	.333	.500	.833
	Pawtucket	.273	3	11	1	3	0	0	0	1	0	0	0	1	1	0	0	.333	.273	.606
2019	BOSTON	.276	138	482	66	133	26	1	23	72	3	3	0	33	101	4	2	.320	.477	.798
2020	BOSTON	.283	47	173	22	49	9	0	7	23	0	0	0	16	43	4	3	.344	.457	.801
2021	BOSTON	.258	138	458	51	118	23	1	6	49	1	4	2	33	84	8	4	.308	.352	.659
Major	League Totals	.259	614	2035	242	527	104	5	46	224	8	12	11	141	405	27	12	.309	.383	.692
Minor	League Totals	.266	546	1941	279	516	112	4	40	271	9	17	21	220	393	15	10	.344	.389	.734

2008: Signed by the Boston Red Sox as a 9th-round selection in the June Draft; 2015: On disabled list with a right elbow sprain, 3/30 through remainder of season; 2016: On disabled list recovering from Tommy John surgery, 3/25-4/14; 2018: On disabled list with a right fifth finger fracture, 7/8-8/31

season R	ecord																		
	AVG	G	AB	R	Н	2B	3B	HR	RBI	SH	SF	НВ	BB	SO	SB	CS	OBP	SLG	OPS
	.253	25	75	10	19	2	0	2	8	1	0	0	4	17	0	0	.291	.360	.651
Card Re	ord																		
CLUB	AVG	G	AB	R	Н	2B	3B	HR	RBI	SH	SF	НВ	BB	SO	SB	cs	OBP	SLG	OPS
BOS vs. NYY	.000	1	1	0	0	0	0	0	0	0	0	0	0	1	0	0	.000	.000	.000
ion Serie	s Rec	ord																	
CLUB	AVG	G	AB	R	Н	2B	3B	HR	RBI	SH	SF	НВ	BB	SO	SB	CS	OBP	SLG	OPS
BOS vs. CLE							D	id Not	Play										
BOS vs. HOU	.333	2	6	1	2	0	0	0	0	0	0	0	2	2	0	0	.500	.333	.833
BOS vs. NYY		3	-	2		0	0	1	2	0	0	0	1	2	0	0		.677	1.067
BOS vs. TB	.375	4	16	3	6	0	0	1	4	1	0	0	0	3	0	0	.375	.563	.938
n Series Tota	ıls .333	9	31	6	11	0	0	2	6	1	0	0	3	7	0	0	.412	.548	.960
ue Cham	pionsl	hip S	eries	Red	cord	ŀ													
CLUB	AVG	G	AB	R	Н	2B	3B	HR	RBI	SH	SF	HB	BB	SO	SB	CS	OBP	SLG	OPS
BOS vs. HOU	.154	5		1	2	1	0	0	0	0	0	0	0	3	0	0	.154	.231	.385
BOS vs. HOU	.200	6	15	2	3	1	0	0	2	0	0	0	1	3	0	0	.250	.267	.517
tals	.179	11	28	3	5	2	0	0	2	0	0	0	1	6	0	0	.207	.250	.457
d Series	Recor	d																	
CLUB	AVG	G	AB	R	Н	2B	3B	HR	RBI	SH	SF	НВ	BB	SO	SB	CS	OBP	SLG	OPS
BOS vs. LAD	.200	4	15	1	3	0	0	0	0	0	0	0	0	3	0	0	.200	.200	.400
er Fieldiı	ng Rec	ord																	
		PO	Α		E	TC	DP	cc	S	SB	(CS%	Р	В Р	ко		INN		
.995 57	3 513	4705	279	2	7 5	011	27	10)6	192		35.6	6	2	15	4	597.1		
			-		1	E 7	3												
.982 1	1 7	49	7			37	3												
.982 1 1.000	1 7 5 1	49 1	4		0	5	1												
	Card Rec CLUB BOS vs. NYY Sion Series CLUB BOS vs. CLE BOS vs. HOU BOS vs. TB BO Series CLUB BOS vs. HOU BOS vs. LAD Er Fieldir PCT. (2095) 57	Card Record Club	AVG	AVG G AB 253 25 75	AVG G AB R .253 25 75 10	AVG	AVG	AVG G AB R H 2B 3B	AVG	AVG G AB R H 2B 3B HR RBI	AVG G AB R H 2B 3B HR RBI SH	AVG G AB R H 2B 3B HR RBI SH CZ ST ST ST ST ST ST ST S	AVG G AB R H 2B 3B HR RB SH SF HB L2B AVG G AB R H AVG A	AVG G AB R H 2B 3B HR RBI SH SF HB BB 22 2 2 2 2 2 2 2	AVG G AB R H 2B 3B HR RBI SH SF HB BB SO 2.253 25 75 10 19 2 0 2 8 1 0 0 0 4 17	AVG G AB R H 2B 3B HR RBI SH SF HB BB SO SB	AVG G AB R H 2B 3B HR RBI SH SF HB BB SO SB CS 253 25 75 10 19 2 0 2 0 2 8 1 0 0 0 4 17 0 0 0 0 0 0 0 0 0 0 0 0 0 0 0 0 0 0	AVG G AB R H 2B 3B HR RBI SH SF HB BB SO SB CS OBP	AVG G AB R H 2B 3B HR RBI SH SF HB BB SO SB CS OBP SLG

Career Single-Game Highs

HITS: 4, 5x, last 9/8/20 at PHI-G1; DOUBLES: 2, 5x, last 5/21/21 at PHI; HOME RUNS: 2, 2x, last 7/30/20 at NYM; RBI: 5, 9/15/19 at PHI; RUNS SCORED: 3. 4x. last 7/2/19 at TOR: WALKS: 2. 13x. last 7/26/21 vs. TOR: STRIKEOUTS: 4. 4/20/16 vs. TB: STOLEN BASES: 2. 9/18/20 vs. NYY; HITTING STREAK: 11, 6/11-25/19; EJECTIONS: None

Home Run Notes

MULTI-HOME RUN GAMES (2); 2-HOME RUN GAMES (2): 9/15/19 at PHI; 7/30/20 at NYM; LEADOFF (0); GRAND SLAMS (2): 9/15/19 at PHI; 9/26/20 at ATL; PINCH-HIT (2): 5/24/19 at HOU off Roberto Osuna; 7/23/19 at TB off Colin Poche; EXTRA-INNING (1): 6/21/19 vs. TOR off Jordan Romano (10th); GAME-ENDING (2): 8/1/17 vs. CLE off Cody Allen; 6/21/19 vs. TOR off Jordan Romano (10th); INSIDE-THE-PARK (0)

Major League Firsts

GAME: 7/9/14 vs. CWS (started at C); HIT: 7/11/14 at HOU off Scott Feldman (double, 3rd inning); HOME RUN: 9/25/14 vs. TB off Jeremy Hellickson (2-run, 2nd inning); GAME-ENDING RBI: 8/1/17 vs. CLE off Cody Allen (3-run HR, 9th inning)

99 ALEX VERDUGO OF

Bats: Left • Throws: Left • Height: 6-0 • Weight: 215 Opening Day Age: 25 • MLB Service: 3 years, 78 days

Born: 5/15/1996 in Tucson, AZ

Resides: Tucson, AZ

Acquired: From the Los Angeles Dodgers

in a 5-player trade on 2/10/2020

Contract Status: Signed through 2022



The Rundown

- Enters his 3rd season in the Red Sox organization.
- Selected by LAD in the 2nd round of the 2014 June Draft and spent his first 6 seasons in the Dodgers system.
- Made his ML debut in 2017 and his 1st Opening Day roster in 2019...Entered 2019 ranked by MLB.com as the Dodgers' top prospect (No. 35 overall).
- In 305 ML games from 2019-21, hit .294 (320-for-1,088) with an .802 OPS, 167 runs, 31 HR, and 122 RBI.
- In his ML career, has made 118 starts in LF, 100 in CF, and 69 in RF...Has recorded 23 OF assists.
- Played for Mexico in the 2017 World Baseball Classic (see "Family Roots" table on right).

Additional Career Highlights

- Received a 5th-place vote for AL MVP in 2020...That year, led the Red Sox in AVG (.308), OBP (.367), hits (62), runs (tied, 36), and doubles (tied, 16)...Also led the Sox in bWAR (2.1) and ranked 2nd in fWAR (1.6).
- Learning Time Teach Time Teach Time Teach Time Teach Teach Time Teach Te
- On 8/7/20 vs. TOR, hit 2 HR, recorded an OF assist, and robbed a HR in the 9th inning of the Sox' 5-3 win.
- Hit .320 (24-for-75) vs. LHP in 2020, the highest mark among AL left-handed hitters.
- Recorded 2 of the 4 longest hitting streaks by Red Sox in 2020...Had a career-best 14-game hitting streak from 8/10-25/20 (also a career-best on-base streak) and hit safely in 10 consecutive games from 9/8-23.
- Recorded an XBH in 7 consecutive games from 8/13-19 in 2020...Prior to Verdugo, the last Sox OF with an XBH in 7 straight games was Dwight Evans in 1982 (8).
- Recorded his 1st career game-ending RBI with a sacrifice fly in the 9th inning on 5/29/18 vs. NYM.
- On 6/22/18 vs. COL, recorded his 1st career multi-HR game (2 HR), his 1st career walk-off HR, and his 1st career extra-inning HR, breaking a 4-4 tie in the 11th inning.
- Homered in his 1st career plate appearance at Fenway Park (7/12/19 off Eduardo Rodriguez).
- Had his contract selected on 9/1/17 and made his ML debut that day, starting in CF at SD (0-for-3, BB)...His 1st HR came on 9/10/17 vs. COL, a pinch-hit solo homer in the 9th inning off Adam Ottavino.

MOST OUTFIELD ASSISTS IN THE MAJORS, 2020-21

Rk.	Player	Inn.	Α						
1.	Charlie Blackmon	1,572.0	18						
T2.	Joey Gallo	1,636.0	17						
T2.	Hunter Renfroe	1,498.0	17						
4.	Alex Verdugo	1,610.0	16						

VERDUGO'S RANKINGS, A.L. OUTFIELDERS IN 2021

Stat			
.289 AVG	5th	88 runs	T-9th
.351 OBP	8th	15.9 K%	3rd
157 hits	. T-5th	32 2B	T-5th

*Min. 50% of games played in OF

DRESS LIKE DUGIE

On Sunday, 8/29/21, the Red Sox' dress code for their trip from Cleveland to St. Petersburg was "Dress Like Dugie." Alex Cora wore a jersey from Verdugo's high school alma mater, while the players wore outfits that matched Dugie's unique style.

FAMILY ROOTS

The walk-up song Alex has used most often is "Volver, Volver," by renowned Mexican artist Vicente Fernández. Verdugo's father is Mexican, and hearing Fernández's music when he steps to the plate allows Alex to stay connected to his family roots. He also uses a glove and cleats that are painted in the colors of Mexico's flag (red, white, and green).

DUGIE AND PAPI

Alex grew up in Arizona as a Diamondbacks fan, but he also was a Red Sox fan because of David Ortiz, Manny Ramirez, and others. He sometimes wears cleats with "BIG PAPI" written on the heel. "I think about me as a kid watching him play for Boston. And just how much I looked up to him ... It gives me a little extra motivation to kind of go out there and compete." Verdugo finally met Ortiz during spring training in 2020.

Alex Verdugo, Continued

CLUTCH FACTOR

Verdugo hit .321 (18-for-46) with RISP & 2 outs in 2021. Of his 19 HR with the Red Sox (2020-21), 11 have been game-tying or go-ahead HR (9 of 13 in 2021).

MUSICAL CHAIRS

In 2021, Verdugo made 79 starts in LF, 38 in CF, and 19 in RF. He became the 1st player ever to start each of the Red Sox' first 3 games of a season at 3 different outfield positions (CF, RF, LF) (source: Elias). Despite ranking 17th in MLB in innings played in LF, his 7 defensive runs saved ranked T-2nd at the position (T-1st in AL) behind only STL's Tyler O'Neill (12).

Minor League Career Highlights

- Ranked by *Baseball America* as one of the top 100 prospects in baseball in each season from 2016-19 (100, 58, 37, 35)...Ranked as one of LAD's top prospects in each season from 2015-19 (5, 7, 4, 2, 2).
- Rated by Baseball America as having the best outfield arm, strike-zone discipline, and as the best hitter for average in the Dodger's system in both 2018 and '19.
- Earned 4 post-season All-Star selections: Arizona League (2014), Midwest League (2015), Texas League (2016), and Pacific Coast League (2018)...Earned 3 mid-season All-Star selections in the Texas League (2016) and Pacific Coast League (2017, '18).
- Named a 2014 Baseball America Rookie All-Star.
- Named the Dodgers' 2015 Branch Rickey Minor League Player of the Year.
- Selected to play in the 2017 SiriusXM All-Star Futures Game.
- Named a Rising Star after playing for Glendale in the 2016 Arizona Fall League.
- Is a 2-time Player of the Week in the California League (9/7/15) and Texas League (7/17/16).
- Land a 20-game hitting streak with Triple-A Oklahoma City from 6/8-30 in 2017, batting .488 (39-for-80).

2021 Highlights

- Set career highs in games (146), hits (158), runs (88), HR (13), RBI (63), doubles (32), XBH (47), walks (51), and stolen bases (6).
- Also recorded a career-high 9 outfield assists...Made 79 starts in LF, 38 in CF, and 19 in RF.
- Tied for the AL lead in defensive runs saved in LF (7).
- Tied for the team lead and ranked T-8th in the AL with 47 multi-hit games (also Devers).
- After the All-Star break, led the Sox in AVG (.304)... In 48 games from 8/1 through the end of the season, ranked 4th in the AL in AVG (.328) and 11th in OBP (.378) while posting an .838 OPS with 122 wRC+.
- In 70 games at Fenway Park, hit .312 with 16 doubles, triple, 6 HR, and 31 RBI (81-for-260).
- Hit .321 with an .894 OPS vs. RHP (114-for-355).

RED SOX TO LEAD MLB IN OUTFIELD ASSISTS

Player	Seasons
Hunter Renfroe	*2021
Alex Verdugo	*2020
Andrew Benintendi	*2018
Manny Ramirez	2005
Carl Yastrzemski	*1964, '69
Dom DiMaggio	1940, *'47
Ira Flagstead	1923
Tris Speaker	1909, '12, '13
Harry Hooper	*1910
Duffy Lewis	*1910
Source: Elias (*Tied	d for MLB lead)

2021 Timeline

- Became the 1st player ever to start each of the Red Sox' first 3 games of a season at 3 different outfield positions (CF, RF, LF) (source: Elias).
- Hit .311 with an .856 OPS in 31 games from Opening Day through 5/8 (37-for-119, 23 R, 7 2B, 1 3B, 4 HR, 16 RBI).
- Ended the 1st game of the Sox' doubleheader at MIN on 4/14 with a diving catch in LF on a sinking liner in front of him...In Game 2, went 3-for-4 with 2 R, 1 HR, and 3 RBI.
- Trailing 3-0 with 2 outs and the bases loaded in the 8th inning on 4/15 at MIN, hit the 10th pitch of his atbat down the LF line for a game-tying 3-run double.
- Lit a walk-off single in the 9th inning on 6/11 vs. TOR, his 1st walk-off hit of the season (3rd of his career).
- Placed on the Paternity Leave List on 8/8 and was reinstated on 8/13...The next day (8/14 vs. BAL), went 4-for-5 with 3 runs and 1 RBI.
- In 24 games in August, hit .341 with an .899 OPS (30for-88, 13 R, 7 2B, 2 HR, 10 RBI, 10 BB)...Ranked among AL leaders in August in AVG (5th) and OBP (3rd, .410).
- Hit a walk-off single in the 9th inning on 9/4 vs. CLE, his 2nd walk-off hit of the season (4th of his career).
- Luring the Sox' final series of the season at WSH, went 3-for-9 with 1 double and 2 RBI...Hit a 2-run double in the 7th inning in the season finale (10/3), tying the score at 5-5 to help the Sox clinch a Postseason berth.

POSTSEASON: Made his Postseason debut, playing in 11 games for the Red Sox...Started all 11 games in LF and appeared in 2 games in both CF and RF.

- Batted .310 (13-for-42) with an .835 OPS, 3 2B, 1 HR, 6 RBI, 5 BB, and 5 runs scored.
- Reached base safely in each of his first 9 games and recorded at least 1 hit in each of his first 8...That is the longest hitting streak to begin a Postseason career by a Red Sox player (previous: 7 games, Rick Burleson in 1975 & Chick Stahl in 1903).
- Made his Postseason debut in the Wild Card Game vs. NYY...Went 2-for-4 with a double and 3 RBI...The only other Red Sox since 1990 with 3+ RBI in their first career Postseason game are Jarrod Saltalamacchia (2013 ALDS Game 1 vs. TB), Todd Walker (2003 ALDS Game 1 at OAK), and Nomar Garciaparra (1998 ALDS at CLE).
- Became the youngest Sox player with at least 3 RBI in a winner-take-all Postseason game since Dustin Pedroia in Game 7 of the 2007 ALCS (5 RBI).

Alex Verdugo, Continued

Personal

- Full name is Alexander Brady Verdugo.
- His son, A.J., was born in August 2021.
- Was a 2-way player at Sahuarto High School in Tucson, AZ...Posted a 2.19 ERA with 401 SO and 26 wins while batting .486 with 16 HR and 145 RBI.
- Earned a spot on the National team for the 2013 Under Armour All-America Game, where he was voted MVP.

INTERNATIONAL WATERS

Alex's mom is from International Falls, MN, a small town along Rainy River on the U.S./Canada border. When he visits his family in Minnesota, Alex enjoys ice fishing, a far cry from the city lifestyle he grew up with in Phoenix and Los Angeles. "I feel like I get the best of both worlds," he said on NESN's My Story.

842

0

0 316 526

Alex Verdugo's Career Record

YEAR	CLUB	AVG	G	AB	R	Н	2B	3B	HR	RBI	SH	SF	HB	BB	SO	SB	CS	OBP	SLG	OPS
2014	AZL Dodgers	.347	49	170	28	59	14	3	3	33	0	2	4	20	14	8	0	.423	.518	.941
	Ogden	.400	5	20	3	8	1	0	0	8	0	0	0	0	4	3	0	.400	.450	.850
2015	Great Lakes	.295	101	421	50	124	23	2	5	42	1	2	3	17	53	13	5	.325	.394	.719
	Rancho Cucamong	a .385	23	91	20	35	9	2	4	19	0	1	0	4	12	1	0	.406	.659	1.066
2016	Tulsa	.273	126	477	58	130	23	1	13	63	0	4	4	44	67	2	6	.336	.407	.743
2017	Oklahoma City	.314	117	433	67	136	27	4	6	62	1	5	4	52	50	9	3	.389	.436	.825
	LOS ANGELES-NI	.174	15	23	1	4	0	0	1	1	0	0	0	2	4	0	1	.240	.304	.544
2018	Oklahoma City	.329	91	343	44	113	19	0	10	44	0	1	1	34	47	8	2	.391	.472	.863
	LOS ANGELES-NI	260	37	77	11	20	6	0	1	4	1	0	0	8	14	0	0	.329	.377	.706
2019	LOS ANGELES-NI	.294	106	343	43	101	22	2	12	44	0	6	2	26	49	4	1	.342	.475	.817
	Ogden	.000	1	1	1	0	0	0	0	0	0	0	0	2	0	0	0	.667	.000	.667
2020	BOSTON	.308	53	201	36	62	16	0	6	15	0	1	2	17	45	4	0	.367	.478	.844
2021	BOSTON	.289	146	544	88	157	32	2	13	63	0	5	4	51	96	6	2	.351	.426	.778
Major	League Totals	.290	357	1188	179	344	76	4	33	127	1	12	8	104	208	14	4	.348	.444	.791
Minor	League Totals	.309	513	1956	271	605	116	12	41	271	2	15	16	173	247	44	16	.368	.444	.811
Red So	x Totals	.294	199	745	124	219	48	2	19	78	0	6	6	68	141	10	2	.355	.440	.795

2014: Signed by the Los Angeles Dodgers as a 2nd-round selection in the June Draft; 2019: On injured list with a right oblique strain, 8/5 through end of season; 2020: Acquired by the Boston Red Sox with INF Jeter Downs and C/INF Connor Wong in exchange for OF Mookie Betts, LHP David Price, and cash, 2/10

Postseason Record

		AVG	G	AB	R	Н	2B	3B	HR	RBI	SH	SF	HB	BB	SO	SB	CS	OBP	SLG	OPS
		.310	11	42	5	13	3	0	1	6	0	0	0	5	3	1	1	.383	.452	.835
Wild	.310 11 42 5 13 3 0 1 6 0 0 0 5 3 1 1 .383 .452 .835 Wild Card Record																			
YEAR	CLUB	AVG	G	AB	R	Н	2B	3B	HR	RBI	SH	SF	НВ	BB	SO	SB	cs	OBP	SLG	OPS

DOC ... NIV

BOS vs TR

2021

2021	BOS vs. NYY	.500	1	4	0	2	1	0	0	3	0	0	0	0	0	0	0	.500	.750	1.250	
Divis	ion Series	Reco	rd																		
YEAR	CLUB	AVG	G	AB	R	Н	2B	3B	HR	RBI	SH	SF	HB	BB	SO	SB	cs	OBP	SLG	OPS	

0

n 0 0 0

3

AVG 316 League Championship Series Record

			-	••••			•													
YEAR	CLUB	AVG	G	AB	R	Н	2B	3B	HR	RBI	SH	SF	HB	BB	SO	SB	cs	OBP	SLG	OPS
2021	BOS vs. HOU	.263	6	19	2	5	1	0	0	0	0	0	0	5	1	1	1	.417	.316	.733

Career Fielding Record

POS	PCT.	G	GS	PO	Α	Е	TC	DP
OF	.980	287	240	511	23	11	545	2

19

Career Single-Game Highs

HITS: 4, 3x, last 8/14/21 vs. BAL; DOUBLES: 3, 8/31/20 vs. ATL; HOME RUNS: 2, 2x, last 8/7/20 vs. TOR; RBI: 3, 9x, last 7/26/21 vs. TOR; RUNS SCORED: 3, 4x, last 8/14/21 vs. BAL; WALKS: 3, 7/19/21 at TOR; STRIKEOUTS: 3, 6x, last 9/11/21 at CWS; STOLEN BASES: 2, 4/22/21 vs. SEA; HITTING STREAK: 14, 8/10-25/20; EJECTIONS: None

Home Run Notes

2-HOME RUN GAMES (2): 6/22/19 vs. COL; 8/7/20 vs. TOR; LEADOFF (0); GRAND SLAMS (0); PINCH-HIT (2): 9/10/17 vs. COL off Adam Ottavino; 4/1/19 vs. SF off Drew Pomeranz; EXTRA-INNING (1): 6/22/19 vs. COL off Jesus Tinoco (11th); GAME-ENDING (1): 6/22/19 vs. COL off Jesus Tinoco; INSIDE-THE-PARK (0)

Major League Firsts

GAME: 9/1/17 at SD (started in CF); HIT: 9/2/17 at SD-G1 off Clayton Richard (single, 2nd inning); HOME RUN: 9/10/17 vs. COL off Adam Ottavino (solo, 9th inning); GAME-ENDING RBI: 5/29/19 vs. NYM off Edwin Diaz (sac fly, 9th inning)

MICHAEL WACHA

Bats: Right • Throws: Right • Height: 6-6 • Weight: 225

Opening Day Age: 30 • MLB Service: 8 years, 62 days

Born: 7/1/1991 in Iowa City, IA

Resides: Jupiter, FL

Acquired: Signed as a free agent on 11/27/2021

Contract Status: Signed through 2022



- Enters his 11th professional season, his 1st with BOS.
- Is 63-48 with a 4.14 ERA (472 ER/1.026.1 IP) in 202 ML appearances (181 starts) across 9 seasons for STL (2013-19), NYM (2020), and TB (2021).
- Made his ML debut on 5/30/13 vs. KC, less than a year after being selected in the 1st round (19th overall) of the 2012 June Draft (6/4/12)...Made his 1st Opening Day roster in 2014.
- Earned his lone All-Star selection in 2015 with STL... Was 17-7 with a 3.38 ERA (68 ER/181.1 IP) in 30 starts.
- Was 1 of 3 pitchers to make at least 1 appearance in each of the 9 seasons from 2013-21 at the age of 29 or younger (also Carlos Martinez and Taijuan Walker).
- Has twice taken a no-hitter into the 9th inning: 6/3/18 vs. PIT (leadoff single) and 9/24/13 vs. WSH (2-out single)...Also carried a no-hitter into the 8th inning in Game 4 of the 2013 NLDS (1-out HR).
- Named Most Valuable Player of the 2013 NLCS.
- Owns MLB Postseason rookie records for longest scoreless-innings streak (18.2 IP in 2013) and most strikeouts in a single Postseason (33 in 2013).

Additional Career Highlights

- Owns a .647 winning % (33-18) at home in his career, 12th-best among active pitchers (min. 50 decisions).
- When he made his ML debut on 5/30/13 vs. KC, he became the fastest STL pitcher to debut following his draft selection since Cris Carpenter in 1988.
- On 4/23/14 at NYM, his first 9 outs recorded came via strikeout (9 SO, 2 BB, 1 single).
- In 2015, became the 1st STL pitcher with 17+ wins in a season, all at age 24 or younger, since Steve Carlton in 1969...Was the 1st STL pitcher with 10+ road wins at age 24 or younger since Lynn McGlothen in 1974.
- Threw 5.0+ innings in each of his first 25 starts of the 2015 season...Entered the All-Star break with a 2.93 ERA but did not pitch in the Midsummer Classic.
- In 2017, recorded a career-high 158 SO, ranked 3rd in the NL with 0.92 HR/9.0 IP, and ranked 9th in the NL with a career-best 48.6 ground ball %...Made 2 scoreless starts of 8.0+ IP (9.0 IP on 7/18 at NYM, 8.0 IP on 9/10 vs. PIT).
- Recorded his 500th strikeout on 7/1/17 vs. WSH, his 106th game...Tied Steve Carlton as the 2nd-fastest STL pitcher to reach 500 SO, trailing Lance Lynn (101 games).
- In 12 starts from 4/7-6/9/18, went 8-0 with a 2.13 ERA (17 ER/72.0 IP)...Threw 5.0+ innings in each of those 12 starts and allowed 2 runs or fewer in 11 of them.



In 2021, Wacha led MLB with 4 starts of 5.0+ innings, 0 runs, and 1 or 0 hits, Each of those starts came against a playoff team:

Game	Stats
4/16 at NYY	6.0 IP, 1 H, 0 R
6/24 vs. BOS	5.0 IP, 1 H, 0 R
9/28 at HOU	5.0 IP, 0 H, 0 R
10/3 at NYY	5.0 IP, 1 H, 0 R

WACHA'S FINAL 7 OUTINGS OF 2021 (REGULAR SEASON)

Game	Stats
8/28 at BAL	4.1 IP, 3 H, 1 R, 2 BB, 6 SO
9/3 vs. MIN	6.0 IP, 3 H, 2 R, 0 BB, 7 SO
9/10 at DET	5.0 IP, 3 H, 1 R, 0 BB, 6 SO
9/15 at TOR	6.0 IP, 7 H, 6 R, 2 BB, 5 SO
9/21 vs. TOR	3.0 IP, 3 H, 1 R, 0 BB, 4 SO
9/28 at HOU	5.0 IP, 0 H, 0 R, 2 BB, 6 SO
10/3 at NYY	5.0 IP, 1 H, 0 R, 1 BB, 2 SO
Totals: 2.88	ERA (11 ER/34.1 IP)

ROOKIES NAMED MVP OF A LEAGUE CHAMPIONSHIP SERIES

Player	Stats
Mike Boddicker (BAL)	1983 ALCS
Liván Hernández (FLA)	1997 NLCS
Michael Wacha (STL)	2013 NLCS
Randy Arozarena (TB)	2020 ALCS

Wacha was named MVP of the 2013 NLCS against the Dodgers after going 2-0 with 2 scoreless starts opposite Clayton Kershaw (6.2 IP in Game 2, 7.0 IP in Game 6). The Cardinals won both games, clinching the NL pennant with their Game 6 victory at Busch Stadium. His scoreless streak continued into the World Series against the Red Sox, ending at 18.2 IP.

Michael Wacha, Continued

POSTSEASON PROWESS

Michael won each of his first 4 career Postseason starts. He became only the 2nd pitcher to win each of his first 4 Postseason games and throw 6.0+ innings with 2 runs or fewer and 5 hits or fewer allowed in each of them (also OAK's Mike Moore. 1989-90).

Game	Stats
2013 NLDS-G4 at PIT	7.1 IP, 1 H, 1 R
2013 NLCS-G2 vs. LAD	6.2 IP, 5 H, 0 R
2013 NLCS-G6 vs. LAD	7.0 IP, 2 H, 0 R
2013 WS-G2 at BOS	6.0 IP, 3 H, 2 R

Postseason Highlights

- Has made 8 career Postseason appearances (6 starts) for STL (2013-15) and TB (2021).
- Went 4-3 with a 4.08 ERA (16 ER/35.1 IP) in 7 outings (6 starts) for STL...Allowed 6 ER in 2.2 IP in Game 2 of the 2021 ALDS vs. BOS.
- Went 4-1 with a 2.64 ERA (9 ER/30.2 IP) and 33 SO in 5 starts for STL as a rookie in 2013, helping the club capture the NL pennant.
- Was the 3rd rookie pitcher with 4+ wins in a single postseason, joining Francisco Rodríguez (5, 2002) and Liván Hernández (4, 1997).
- His 33 SO are a rookie record in a single postseason... His 30.2 IP are the 2nd-most by a rookie since Fernando Valenzuela in 1981 (40.2 IP).
- Made his Postseason debut in Game 4 of the 2013 NLDS at PIT...Started and did not allow a hit until Pedro Álvarez homered with 1 out in the 8th inning.
- Named MVP of the 2013 NLCS vs. LAD...Went 2-0 in scoreless starts, totaling 7 hits and 2 BB with 13 SO.
- Tossed 6.2 scoreless innings in Game 2 of the 2013 NLCS, a 1-0 win at Busch Stadium (5 H, 1 BB, 8 SO)... Also earned the win in the series-clinching Game 6 victory after tossing 7.0 scoreless innings (2 H, 1 BB, 5 SO).
- His scoreless streak continued into the 2013 World Series vs. BOS, where it ended at 18.2 IP...Is the longest Postseason scoreless streak by a rookie in MLB history.

Minor League Career Highlights

- Ranked by Baseball America as the No. 8 prospect in the 2012 June Draft, the No. 4 pitching prospect behind Kyle Zimmer, Mark Appel, and Kevin Gausman.
- ♣ In 2013, was ranked by Baseball America as STL's No. 6 prospect and the No. 76 prospect in baseball, as well as having the best changeup in the STL system.
- In 2013 with Triple-A Memphis, was named a Pacific Coast League mid-season All-Star, the Triple-A All-Star Game Top Star, and an MiLB.com Organization All-Star.

PITCHERS WITH 17+ WINS IN A SEASON AT AGE 24 OR YOUNGER (SINCE 2010)

Pitcher	Season	Wins
Trevor Cahill	2010	18
Phil Hughes	2010	18
Clayton Kershaw	2011	21
Chris Sale	2012	17
Matt Moore	2013	17
Michael Wacha	2015	17
Zach Davies	2017	17
Luis Severino	2018	19

FINISHING STRONG

In 2021, Wacha threw 5.0 hitless innings on 9/28 at HOU, then allowed 1 hit over 5.0 scoreless innings in his season finale on 10/3 at NYY.

- Became the 2nd TB pitcher to throw 5.0+ IP and allow 1 hit or fewer in back-to-back outings, joining Blake Snell in 2018 (2 starts, 9/12-18).
- On 9/28 at HOU, he retired his final 11 batters faced...Was the 5th starter in TB history to exit after 5.0+ hitless innings (previous: Yonny Chirinos, 5.0 IP, 5/27/19 vs. TOR).

2021 Highlights

- Spent the entire season with TB after signing with the club as a free agent in December 2020.
- Over 29 appearances (23 starts), went 3-5 with a 5.05 ERA (70 ER/124.2 IP).
- In his 23 starts, posted a 4.53 ERA (54 ER/107.1 IP).
- Posted a 2.88 ERA (11 ER/34.1 IP) in his final 7 outings.
 Recorded a sub-4.00 ERA in April (3.86), July (3.60),
- and September/October (3.00).

 Led the majors with 4 outings in which he threw
- Led the majors with 4 outings in which he threw 5.0+ IP, allowed 0 runs, and surrendered 1 or 0 hits.
- Leivered 1st-pitch strikes to a career-high 68.8% of batters faced, the 4th-most in the majors (min. 100.0 IP) behind Julio Urías (71.0), Michael Pineda (69.6), and John Means (69.3).
- https://dx.doi.org/10.10/10.10/10.
 https://dx.doi.org/10.10/10.10/10.
 https://dx.doi.org/10.10/10.10/10.
 https://dx.doi.org/10.10/10.
 https://d
- Recorded a season-high 9 SO 3 times: 4/16 at NYY (6.0 IP), 7/28 vs. NYY (5.0 IP), and 8/20 vs. CWS (5.0 IP).
- ♣ Allowed 1 hit (single) with 9 SO over 6.0 scoreless IP on 4/16 at NYY...Became the 10th visiting pitcher all-time to allow 1 hit or fewer and record 9+ SO over 6.0+ IP against NYY, and the 1st since Chris Sale on 6/30/18.

Michael Wacha, Continued

Personal

- Full name is Michael Joseph Wacha.
- Played baseball at Texas A&M University (2010-12)... In 3 seasons, went 27-7 with a 2.40 ERA (93 ER/348.2 IP) in 60 appearances (45 starts)...As a sophomore in 2011, pitched in the Big 12 Championship, NCAA College Station Regional, and College World Series.
- Went 1-0 with a 0.79 ERA (1 ER/11.1 IP) as a member of the USA Baseball Collegiate National Team in 2011.
- Named a freshman All-American by Louisville Slugger in 2010 as well as a Third-Team All-American and All-Big 12 Second Team member in 2011.

- Graduated from Pleasant Grove (TX) High School.
- Brother, Lucas, played football at the University of Wyoming (2012-15) and signed with the Dallas Cowboys as a non-drafted free agent in 2017...Later played for Hamilton in the Canadian Football League (2018) and Tampa Bay in the XFL (2019).
- Sister, Brette, played basketball at Southern Arkansas University (2016-19).
- Uncle, Dusty Rogers, pitched 5 seasons in the CIN system (1984-88).

Michael Wacha's Career Record

michael Hacha 5 Career Record																	
YEAR	CLUB	W-L	ERA	G-GS	CG-SHO	SV	IP	н	R	ER	HR	HB	BB	so	SO/9	WHIP	AVG
2012	GCL Cardinals	0-0	1.80	3-2	0-0	0	5.0	4	1	1	1	0	0	7	12.60	0.80	.222
	Palm Beach	0-0	0.00	4-0	0-0	0	8.0	1	0	0	0	0	1	16	18.00	0.25	.040
	Springfield	0-0	1.13	4-0	0-0	0	8.0	3	1	1	0	0	3	17	19.13	0.75	.111
2013	Memphis	5-3	2.65	15-15	0-0	0	85.0	65	26	25	9	0	19	73	7.73	0.99	.210
	ST. LOUIS	4-1	2.78	15-9	0-0	0	64.2	52	20	20	5	0	19	65	9.05	1.11	.219
2014	ST. LOUIS	5-6	3.20	19-19	0-0	0	107.0	95	41	38	6	5	33	94	7.91	1.20	.234
	Springfield	0-0	0.00	1-1	0-0	0	2.0	1	0	0	0	0	1	1	4.50	1.00	.143
2015	ST. LOUIS	17-7	3.38	30-30	0-0	0	181.1	162	74	68	19	6	58	153	7.59	1.21	.236
2016	ST. LOUIS	7-7	5.09	27-24	0-0	0	138.0	159	86	78	15	1	45	114	7.43	1.48	.289
2017	ST. LOUIS	12-9	4.13	30-30	1-1	0	165.2	170	82	76	17	3	55	158	8.58	1.36	.267
2018	ST. LOUIS	8-2	3.20	15-15	0-0	0	84.1	68	36	30	9	2	36	71	7.58	1.23	.221
	Palm Beach	0-0	6.23	2-2	0-0	0	4.1	2	3	3	0	0	2	5	10.38	0.92	.133
	Springfield	0-1	11.57	1-1	0-0	0	2.1	6	5	3	1	0	1	3	11.57	3.00	.429
2019	ST. LOUIS	6-7	4.76	29-24	0-0	0	126.2	143	71	67	26	3	55	104	7.39	1.56	.290
2020	NEW YORK-NL	1-4	6.62	8-7	0-0	0	34.0	46	26	25	9	2	7	37	9.79	1.56	.313
2021	TAMPA BAY	3-5	5.05	29-23	0-0	0	124.2	132	73	70	23	4	31	121	8.74	1.31	.270
Major	League Totals	63-48	4.14	202-181	1-1	0	1026.1	1027	509	472	129	26	339	917	8.04	1.33	.260
Minor	League Totals	5-4	2.59	30-21	0-0	0	114.2	82	36	33	11	0	27	122	9.58	0.95	.198
	-																

2012: Signed by the St. Louis Cardinals as a 1st-round (19th overall) selection in the June Draft (signed by Ralph Garr); 2014: On disabled list with a right shoulder stress reaction, 6/18-9/13; 2016: On disabled list with right shoulder inflammation, 8/9-9/13; 2018: On disabled list with a left oblique strain, 6/21 through remainder of season; 2019: On injured list with left knee patellar tendinitis, 4/22-29; Signed by the New York Mets as a free agent, 12/13; 2020: On injured list with right shoulder inflammation, 8/9-27; Signed by the Tampa Bay Rays as a free agent, 12/18; 2021: On injured list with right hamstring tightness, 5/4-23; Signed by the Boston Red Sox as a free agent, 11/27

Postseason Record

Division Series Totals

						-					-						
Division Series Record																	
YEAR	CLUB	W-L	ERA	G-GS	CG-SHO	SV	IP	Н	R	ER	HR	HB	BB	SO	SO/9	WHIP	AVG
2013	STL vs. PIT	1-0	1.23	1-1	0-0	0	7.1	1	1	1	1	0	2	9	11.05	0.41	.043
2015	STL vs. CHC	0-1	8.31	1-1	0-0	0	4.1	6	4	4	3	0	3	5	10.38	2.08	.333
2021	TB vs. BOS	0-0	20.25	1-0	0-0	0	2.2	9	6	6	1	0	0	4	13.50	3.38	.563

14.1

16

ΙP

38.0 33 22 22 8

ER HR HB BB SO

11

League Championship Series Record

1-1 6.91

4-3 5 21

ERA

G-GS CG-SHO

0-0

8-6

3-2 0-0

SV

YEAR	CLUB	W-L	ERA	G-GS	CG-SHO	SV	IP	Н	R	ER	HR	HB	BB	SO	SO/9	WHIP	AVG
2013	STL vs. LAD	2-0	0.00	2-2	0-0	0	13.2	7	0	0	0	0	2	13	8.56	0.66	.149
2014	STL vs. SF	0-1	81.00	1-0	0-0	0	0.1	2	3	3	1	0	1	0	0.00	9.00	.667
LCS To	tals	2-1	1.93	3-2	0-0	0	14.0	9	3	3	1	0	3	13	8.36	0.86	.180

World Series Record

YEAR	CLUB	W-L	ERA	G-GS C	G-SHO	sv	IP	н	R	ER	HR	HB	BB	SO	SO/9	WHIP	AVG
2013	STL vs. BOS	1-1	7.45	2-2	0-0	0	9.2	8	8	8	2	1	8	11	10.24	1.66	.222

Career Batting Totals

AVG ΔR Major League Totals .092 159 251 16 23 2 0 0 16 29 0 q 125 Λ

Career Single-Game Highs

INNINGS: 9.0, 7/18/17 at NYM; STRIKEOUTS: 10, 2x, last 6/9/15 at COL; HITS: 12, 9/19/13 at COL; RUNS: 9, 6/15/18 vs. CHC; WALKS: 8, 4/6/19 vs. SD; HOME RUNS: 3, 5x, last 6/30/21 at WSH; EJECTIONS (0); SCORELESS INNINGS STREAK: 23.2, 8/22-9/14/13

Major League Firsts

APPEARANCE: 5/30/14 vs. KC (7.0 IP, start); STRIKEOUT: 5/30/14 vs. KC (Alex Gordon, swinging); WIN: 6/11/13 at NYM (6.0 IP, start); SAVE: N/A

SO/9 WHIP

1.47 .281

18 11.30

16 42 9.95 1.29

1

5

AVG

72 GARRETT WHITLOCK RHP

Bats: Right • Throws: Right • Height: 6-5 • Weight: 214

Opening Day Age: 25 • MLB Service: 1 year

Born: 6/11/1996 in Snellville, GA

Resides: Birmingham, AL

Acquired: Selected in the major league phase

of the 2020 Rule 5 Draft

Contract Status: Signed through 2022



- Enters his 2nd season in the Red Sox organization.
- Spent all of 2021 with the ML club after the Sox selected him from the Yankees in the 2020 Rule 5 Draft.
- Following the 2021 season, earned the Fireman Award (top relief pitcher) and Unsung Hero Award from the Boston Baseball Writers.
- Selected by the Yankees in the 18th round of the 2017 June Draft and spent his first 4 seasons in the NYY organization (2017-20).
- Lunderwent Tommy John surgery in July 2019, missing the remainder of that season and all of 2020.
- Ranked by *Baseball America* as one of NYY's top prospects in 2019 (No. 18) and 2020 (No. 14).
- In 2018, his 1.86 ERA (25 ER/120.2 IP) was the 2nd-lowest among Yankees minor leaguers...Was named South Atlantic League Pitcher of the Week for 4/30-5/6/2018 with Single-A Charleston.

2021 Highlights

- Made his ML debut and his 1st ML Opening Day roster in his 1st season in the Red Sox organization, after the club selected him from the Yankees in the 2020 Rule 5 Draft...Also attended his first ML Spring Training camp.
- Went 8-4 with 2 saves, a 1.96 ERA and a 1.10 WHIP in 46 outings (73.1 IP, 64 H, 16 ER, 17 BB, 81 SO).
- Led the Red Sox in relief innings (73.1)...His 1.96 ERA led all Sox pitchers (min. 15.0 IP).
- Became only the 10th Red Sox pitcher in the Live Ball Era (since 1920) to throw 70.0+ innings and record a sub-2.00 ERA (see table on right).
- ♠ Made 24 scoreless appearances of more than 1.0 inning, the most in the majors and the most by a Red Sox pitcher since Greg Harris in 1993 (also 24).
- ♣ Was 1 of 30 rookies to throw 70.0+ innings in 2021... Among that group, ranked in the top 3 in ERA (1st, 1.96), opponent OBP (1st, .282), WHIP (2nd, 1.10), walk rate (3rd, 5.7%), and opponent OPS (3rd, .631).
- Posted a sub-1.00 ERA in April (0.00, 13.1 IP), June (0.66, 13.2 IP), and July (0.75, 12.0 IP).

FEEL GOOD STORY

Garrett spent the entire 2021 season with the Red Sox and led the team with a 1.96 ERA, despite having never pitched above Double-A prior to 2021. After undergoing Tommy John surgery in July 2019, he missed the entire 2020 season and was selected by Boston from the Yankees in the Rule 5 Draft.

LOWEST ERA BY MLB ROOKIES IN 2021 (MIN. 60.0 IP)

Rk.	Pitcher (Club)	ERA
1.	Emmanuel Clase (CLE)	1.29
2.	Garrett Whitlock (BOS)	1.96
3.	David Bednar (PIT)	2.23

LOWEST ERA BY RED SOX ROOKIES (MIN. 60.0 IP)

Rk.	Pitcher	Season	ERA
1.	Jonathan Papelbon	2006	0.92
2.	Fritz Coumbe	1914	1.44
3.	Garrett Whitlock	2021	1.96

RED SOX PITCHERS WITH 70.0+ INNINGS AND A SUB-2.00 ERA IN THE LIVE BALL ERA (1920-2021)

Rk.	Pitcher	Season	ERA
1.	Koji Uehara	2013	1.09
2.	Pedro Martinez	2000	1.742
3.	Clay Buchholz	2013	1.745
4.	Ellis Kinder	1953	1.85
5.	Brandon Workman	2019	1.88
6.	Luis Tiant	1972	1.91
7.	Daniel Bard	2010	1.929
8.	Roger Clemens	1990	1.931
9.	Garrett Whitlock	2021	1.96
10.	Dick Radatz	1963	1.97

Garrett Whitlock, Continued

WHITLOCK'S 2021 SPLITS										
Split	Stats									
Home	22 G, 2.35 ERA, .247 AVG									
Road	24 G, 1.54 ERA, .217 AVG									
Day	18 G, 2.33 ERA, .184 AVG									
Night	28 G, 1.75 ERA, .260 AVG									
vs. LHH	.293 AVG, .823 OPS, 4 HR									
vs. RHH	.199 AVG, .522 OPS, 2 HR									
Bases empty	.277 AVG, .728 OPS, 4 HR									
Runners on	.175 AVG, .508 OPS, 2 HR									

2021 Timeline

- Made his ML debut on 4/4 vs. BAL and threw 3.1 scoreless innings (3 H, 0 BB, 5 SO)...Is the only Red Sox pitcher ever to allow 0 runs, issue 0 walks, and strike out 5+ batters in a ML debut.
- Began his ML career with a 13.1-inning scoreless streak that spanned all 6 of his April outings...Had the longest scoreless innings streak by a Red Sox to begin a career since Austin Maddox in 2017 (16.1 IP).
- Retired 25 straight batters faced between his outings from 4/4-23, the longest streak for a Red Sox pitcher since Chris Sale also retired 25 straight in June 2019.
- Through July, was 4-1 with a 1.26 ERA (7 ER/50.0 IP)... That is the 3rd-lowest ERA by a Red Sox pitcher through 50.0 career innings since ER became an official stat (Boo Ferriss-0.54, Hideki Okajima-0.90) (source: Elias).
- Left Placed on the 10-day IL with a right pectoral strain on 9/21...Reinstated on 10/3 prior to the Sox' final game of the regular season and threw a perfect 7th inning that day (2 SO), helping the Sox clinch a Postseason berth.

POSTSEASON: Appeared in 5 games and went 1-0 with a 2.16 ERA, 0.72 WHIP, and .143 opponent AVG (8.1 IP, 4 H, 2 R, 2 BB, 5 SO).

- Made 3 consecutive scoreless and hitless appearances beginning with Game 3 of the ALDS (see table on right).
- Recorded the final 3 outs of the Sox' Wild Card Game win over the Yankees (1.0 IP, 1 R).
- Pitched in Games 3 and 4 of the ALDS vs. TB, allowing 0 hits and 0 runs in 3.1 IP (1 BB, 3 SO)...Earned the win in the clinching game with 2.0 perfect innings.
- Threw 2.0 scoreless and hitless innings in Game 2 of the ALCS at HOU...Also pitched in Game 4, allowing a tying HR to José Altuve in the 8th inning.

Personal

- Full name is Garrett Getts Whitlock.
- Married to his wife, Jordan.
- Pitched 2 seasons (2016-17) at the University of Alabama-Birmingham, going 7-11 with 2 saves and a 3.56 ERA in 42 games (8 starts).
- Begins 2022 as 1 of only 4 former University of Alabama-Birmingham players to appear in MLB...He joins Chris Hammond (1990-2006), Hector Villanueva (1993-96), and Charlie Moore (1973-87).
- Pitched for Chatham in the Cape Cod Baseball League in 2016...Made 4 scoreless relief appearances for the Anglers (6.0 IP, 2 H, 4 BB, 8 SO).
- Graduated from Providence Christian Academy (GA).

RULE 5 REWARDS

Garrett became the first pitcher to make the Sox' Opening Day roster after being selected by the club in the Rule 5 Draft the previous December since Vaughn Eshelman in 1995. Prior to Whitlock, it had been 17 years since a pitcher selected by the Sox in the Rule 5 Draft pitched for Boston in the ensuing season. The last to do so was current NESN analyst Lenny DiNardo in 2004.

HIGHEST SO/9.0 IP RATE BY RED SOX ROOKIES (MIN. 60.0 IP)

Rk.	Pitcher	Season	SO/9
1.	Tanner Houck	2021	11.35
2.	Dick Radatz	1962	10.40
3.	Ken Brett	1970	10.01
4.	Garrett Whitlock	2021	9.94

WHITLOCK'S RANKINGS AMONG **ROOKIES IN 2021 (MIN. 60.0 IP)**

	•	
Stat	AL	MLB
1.96 ERA	2nd	2nd
1.10 WHIP	3rd	5th
5.7 BB%	3rd	4th
4.76 SO/BB	2nd	2nd
.631 opponent OPS	4th	6th
241 ERA+	2nd	2nd

ON THE BIG STAGE

In the 2021 Postseason, Garrett made 3 consecutive scoreless and hitless appearances of more than 1.0 inning (ALDS Games 3 and 4, ALCS Game 2). The only other pitcher to make as many as 3 consecutive scoreless and hitless appearances of more than 1.0 inning in a single Postseason is NYY's Ron Davis (3 in 1981).

The only other Red Sox to make as many as 3 scoreless and hitless appearances of more than 1.0 inning at any point in a single Postseason are Koji Uehara (3 in 2013), Hideki Okajima (3 in 2007), and Keith Foulke (3 in 2004). The only Red Sox with more than 3 such appearances in an entire Postseason career are Okajima (5), Jonathan Papelbon (5), and Mike Timlin (4).

Garrett is the only Red Sox pitcher ever to throw 2.0+ hitless and scoreless innings in consecutive Postseason appearances. That ties the longest such streak in MLB history, as he became the 16th pitcher to accomplish the feat in a single Postseason for any team.

Game	Stats
ALDS-G3 vs. TB 1.1 IP, 0 H, 0 R,	1 BB, 3 SO
ALDS-G4 vs. TB 2.0 IP, 0 H, 0 R, 0	0 BB, 0 SO
ALCS-G2 at HOU2.0 IP, 0 H, 0 R,	1 BB. 2 SO

Garrett Whitlock, Continued

Garrett Whitlock's Career Pitching Record

YEAR	CLUB	W-L	ERA	G-GS	CG-SHO	sv	IP	н	R	ER	HR	HB	BB	SO	SO/9	WHIP	AVG
2017	GCL Yankees West	0-0	1.04	3-3	0-0	0	8.2	4	2	1	0	1	0	14	14.54	0.46	.138
	Pulaski	1-0	7.94	2-0	0-0	0	5.2	10	5	5	1	1	0	8	12.71	1.76	.400
2018	Charleston	2-2	1.13	7-7	0-0	0	40.0	23	5	5	1	2	7	44	9.90	0.75	.168
	Tampa	5-3	2.44	14-13	1-0	0	70.0	60	23	19	2	5	27	74	9.51	1.24	.231
	Trenton	1-0	0.84	2-1	0-0	0	10.2	10	2	1	0	2	7	4	3.38	1.59	.263
2019	Trenton	3-3	3.07	14-14	0-0	0	70.1	73	34	24	4	2	18	57	7.29	1.29	.265
2020						0	oid Not P	itch									
2021	BOSTON	8-4	1.96	46-0	0-0	2	73.1	64	22	16	6	3	17	81	9.94	1.10	.233
Major	League Totals	8-4	1.96	46-0	0-0	2	73.1	64	22	16	6	3	17	81	9.94	1.10	.233
	League Totals	12-8	2.41	42-38	1-0	0	205.1	180	71	55	8	13	59	201	8.81	1.16	.236

2017: Signed by the New York Yankees as an 18th-round selection in the June Draft; 2020: Selected by the Boston Red Sox in the major league phase of the Rule 5 Draft, 12/10; 2021: On COVID-19 Related Injured List, 5/15-16; On injured list with a right pectoral strain, 9/20-10/2

SO/9 WHIP

5.40 0.72

SO/9 WHIP

4.50

BB SO

SO

0 2 5

AVG

.143

AVG

Postseason Record													
W-L	ERA	G-GS	CG-SHO	SV	IP	Н	R	ER	HR	HB			
1-0	2.16	5-0	0-0	0	8.1	4	2	2	2	0			

2-0 0-0

Wild	Wild Card Record																
YEAR	CLUB	W-L	ERA	G-GS	CG-SHO	SV	IP	Н	R	ER	HR	HB	BB	SO	SO/9	WHIP	AVG
2021	BOS vs. NYY	0-0	9.00	1-0	0-0	0	1.0	1	1	1	1	0	0	0	0.00	1.00	.250

Division Series Record YEAR CLUB W-L ERA G-GS CG-SHO SV IP H R ER HR HB BB

_	CLUB		G-GS CG-SHO SV	IP	Н	R	ER I	HR HB	BB	SO	SO/9 WHIP	AVG
Lea	League Championship Series Record											
2021	BOS vs. TB	1-0 0.00	2-0 0-0 0	3.1	0	0	0	0 0	1	3	8.10 0.30	.000

4.0

Career Single-Game Highs

0-0 2.25

INNINGS: 3.1, 4/4/21 vs. BAL; STRIKEOUTS: 5, 4/4/21 vs. BAL; HITS: 4, 8/10/21 vs. TB; RUNS: 3, 3x, last 9/6/21 vs. TB; WALKS: 2, 5x, last 8/17/21 at NYY; HOME RUNS: 1, 6x, last 9/12/21 at CWS; WINNING STREAK: 4, 6/5-7/28/21; EJECTIONS: None; SCORELESS INNINGS STREAK: 15.0, 7/2-8/7/21

Major League Firsts

BOS vs. HOU

APPEARANCE: 4/4/21 vs. BAL (3.1 IP, entered with 2 outs in 3rd inning); STRIKEOUT: 4/4/21 vs. BAL (Chance Sisco, swinging); WIN: 6/5/21 at NYY (1.2 IP); SAVE: 5/13/21 vs. OAK (3.0 IP)

I JOSH WINCKOWSKI

Bats: Right • Throws: Right • Height: 6-4 • Weight: 215

Opening Day Age: 23 • MLB Service: None

Born: 6/28/1998 in Toledo, OH

Resides: Fort Myers, FL

Acquired: From the New York Mets in a 3-team trade that also involved the Kansas City Royals on 2/10/2021

Contract Status: Signed through 2022



Career Highlights

- Enters his 7th professional season, his 2nd in the Red Sox organization.
- Selected by the Blue Jays in the 15th round of the 2016 June Draft and spent the 2016-20 seasons in the TOR system...Was traded twice in a span of 15 days in 2021, from TOR to NYM on 1/27/21 and from NYM to BOS on 2/10/21.
- Added to the Sox' 40-man roster on 11/19/21.
- Begins 2022 ranked by Baseball America as the Red Sox' No 9 prospect... Was ranked by BA as the Mets' No. 20 prospect at the time he was traded to BOS, as well as the Sox' No. 24 prospect entering 2021.
- Recorded a 3.16 ERA and allowed 0.61 HR/9.0 IP from 2018-21 (307.1 IP, 108 ER, 21 HR).
- Named 2018 Northwest League Pitcher of the Year after posting a 2.78 ERA in 13 starts with Short-A Vancouver.
- Named a 2018 post-season All-Star (Northwest League) and 2019 mid-season All-Star (Midwest League)...Started the 2019 Midwest League All-Star game for the East team... Retired all 3 batters faced on only 10 pitches.
- Has earned MiLB Pitcher of the Week honors 3 times: 7/30-8/5/18 (Northwest League), 8/13-19/18 (Northwest League), and 5/24-30/21 (Double-A East).

2021 Highlights

- Attended ML Spring Training as a non-roster invitee... Pitched in 5 Grapefruit League games (1 start).
- Spent most of the season with Double-A Portland (21 G, 20 GS) and made 2 starts for Triple-A Worcester...Was his 1st Double-A and Triple-A experience.
- Ranked among Red Sox minor leaguers in innings (2nd, 112.0), wins (T-2nd, 9), and starts (T-4th, 22).

BASEBALL AMERICA TOP RED SOX PITCHING PROSPECTS

Overall	Pitcher	Throws
5.	Brayan Bello	RHP
8.	Bryan Mata	RHP
9.	Josh Winckowski	RHP

- Threw at least 5.0 innings in 18 of his 22 starts, at least 6.0 IP in 10, and a season-high-tying 7.0 IP twice.
- Issued 1 or 0 walks over 5.0+ IP in 11 starts.
- Named Double-A East Pitcher of the Week for 5/24-30...Allowed only 1 hit over 7.0 scoreless IP on 5/29 vs. Hartford (0 BB, 9 SO).
- In 6 appearances (5 starts) from 8/28 through the end of the season, posted a 2.70 ERA (9 ER/30.0 IP).
- Finished the season with 2 starts for Worcester... Allowed 2 runs over 6.0 IP on 9/24 vs. Rochester and 1 run over 6.0 IP on 10/1 at Lehigh Valley.
- Following the season, made 6 relief appearances for Scottsdale in the Arizona Fall League.

Personal

- Grew up in Fort Myers, FL, home of the Red Sox' Spring Training site... Attended Red Sox and Twins Spring Training games as a teenager.
- Graduated in 2016 from Estero (FL) High School... Transferred from Cypress Lake High School as a junior.

Josh Winckowski's Carper Record

30311	TTITICKOTTS		ui cci		, u												
YEAR	CLUB	W-L	ERA	G-GS	CG-SHO	SV	IP	Н	R	ER	HR	НВ	BB	SO	SO/9	WHIP	AVG
2016	GCL Blue Jays	2-2	4.61	5-3	0-0	0	13.2	16	9	7	2	0	4	13	8.56	1.46	.281
2017	GCL Blue Jays	2-2	5.33	12-11	0-0	0	54.0	61	41	32	8	2	24	45	7.50	1.57	.282
2018	Vancouver	4-5	2.78	13-13	0-0	0	68.0	68	27	21	2	6	15	71	9.40	1.22	.255
2019	Lansing	6-3	2.32	13-13	0-0	0	73.2	62	20	19	3	3	26	71	8.67	1.19	.230
	Dunedin	4-5	3.19	11-10	0-0	1	53.2	48	24	19	5	2	17	37	6.20	1.21	.232
2020						[oid Not P	lay									
2021	Portland	8-3	4.14	21-20	0-0	0	100.0	100	54	46	10	2	30	88	7.92	1.30	.253
	Worcester	1-1	2.25	2-2	0-0	0	12.0	5	3	3	1	1	3	13	9.75	0.67	.122
Minor	aletoT ounce l	27-21	3 53	77-72	0-0	1	375 N	360	172	1/17	21	16	110	338	2 11	1 22	2/12

2016: Signed by the Toronto Blue Jays as a 15th-round selection in the June Draft; 2021: Acquired by the New York Mets with RHPs Sean Reid-Foley and Yennsy Diaz in exchange for LHP Steven Matz, 1/27; Acquired by the Boston Red Sox with a player to be named later (OF Freddy Valdez) in a trade that also sent OF Andrew Benintendi and cash considerations to the Kansas City Royals in exchange for OF Franchy Cordero and 2 players to be named later (RHPs Luis De La Rosa and Grant Gambrell)

74 CONNOR WONG CATCHER

Bats: Right • Throws: Right • Height: 6-1 • Weight: 188

Opening Day Age: 25 • MLB Service: 27 days

Born: 5/19/1996 in Houston, TX

Resides: Houston, TX

Acquired: From the Los Angeles Dodgers

in a 5-player trade on 2/10/2020

Contract Status: Signed through 2022



The Rundown

- Entering his 6th professional season, his 3rd in the Red Sox organization.
- Selected by LAD in the 3rd round of the 2017 June Draft.
- Added to the Red Sox' 40-man roster on 11/20/20 and made his ML debut in 2021.
- Begins 2022 ranked by *Baseball America* as the Sox' No. 29 prospect, as well as the club's No. 3 catching prospect... Also rated as the Sox' best defensive catcher.
- ♣ Was also ranked by *BA* as one of his organization's top prospects in 2018 (No. 18, LAD), 2019 (No. 16, LAD), 2020 (No. 15, BOS), and 2021 (No. 17, BOS).
- Last played 230 games at catcher, 26 at 2B, and 13 at 3B in his professional career...Has thrown out 79 of 254 (31.1%) attempted base stealers.
- Selected as a California League mid-season All-Star in 2018 and 2019...Started at catcher in the 2018 ASG and participated in the 2019 Home Run Derby.

Additional Career Highlights

- In his professional career, has hit .287 with an .864 OPS against LHP (64-for-223, 9 HR) and .267 with an .819 OPS against RHP (237-for-886, 47 HR).
- Split the 2020 season between the Red Sox' Alternate Training Site and the Taxi Squad after attending Spring Training as a non-roster invitee.
- Named an Milb.com Organization All-Star in the LAD organization in 2018 and 2019.
- In 2019 between High-A Rancho Cucamonga (71 G) and Double-A Tulsa (40 G), hit .281 (119-for-423) with an .878 OPS, 24 HR, 82 RBI, 24 2B, and 7 3B.
- Named Texas League Player of the Week for 8/26-9/2/19.
- Named Milb.com Player of the Month for August 2019.
- Threw out all 3 attempted base stealers for High-A Rancho Cucamonga on 6/20/19 at Lancaster, as well as all 3 for Double-A Tulsa on 8/20/19 vs. Amarillo.
- Hit .512 (22-for-43) with 4 HR during an 11-game hitting streak with Tulsa from 8/16-27/19...Collected 3 hits in 6 of 7 games from 8/24-31, including in 4 straight from 8/24-27.
- Lits asfely in each of Tulsa's 10 playoff games in 2019, batting .417 (15-for-37) with 3 HR and 11 RBI...Recorded an RBI in each of his first 3 playoff games...Had multiple RBI in 3 straight Finals games vs. Amarillo (3, 2, 2).

WONG'S 2021 TRIPLE-A BREAKDOWN

Start-7/15	7/16-End
21	29
.152	.325
.459	.910
1	7
0	7
	21 .152 .459

HELPING IN A PINCH

Connor was recalled by BOS on 6/22/21 and made his ML debut that day at TB. He pinch ran in the 11th inning and scored a run in a 9-5 win, becoming the 1st AL player to pinch run in extra innings and score in his ML debut since Cal Ripken Jr. on 8/10/81 (source: STATS).

2021 Highlights

- Made his ML debut...Appeared in 6 games (3 starts) over 6 stints with BOS (4-for-13, 3 R, 1 2B, 1 3B, 1 RBI, 1 BB).
- In his 3 ML starts (all at catcher), Sox pitchers allowed a total of 7 ER in 26.0 IP (2.42 ERA).
- ♣ Also played in 50 games with Triple-A Worcester, making 44 starts at catcher, 5 at DH, and 1 at 2B.
- ♣ Threw out 12 of 43 (27.9%) runners attempting to steal in the minors...Also threw out the only runner attempting to steal against him in the majors.
- Played in 8 Spring Training games, batting .222 (2-for-9) with 4 R, 1 2B, 1 HR, 1 RBI, and 5 BB.
- Started the season at the Red Sox Alternate Training Site.
- Recalled by BOS on 6/22 and made his ML debut that day at TB...Pinch ran in the 11th inning and scored a run in a 9-5 win (see table above).
- Made his 1st career start on 6/26 vs. NYY...Recorded a hit in his 1st career PA that day, a single off Jordan Montgomery with 2 outs in the 2nd inning.
- Had exactly 1 hit in each of his first 3 career ML starts.
 Doubled off Shohei Ohtani for his 1st career XBH on 7/6 at LAA.
- In a 10-game stretch for Worcester from 8/17-9/4, hit .439 with 11 RBI (18-for-41, 3 2B, 3 HR).
- On 9/14 at Syracuse, went 4-for-5 with 2 HR and 3 RBI, his only multi-HR game of 2021.

Personal

- Full name is Connor Sun-Han Wong.
- Graduated from Pearland (TX) High School.
- Played baseball at the University of Houston from 2015-17...Was a 3-year starter.
- Named to the All-American Conference First Team in 2016 as a utility player, and to the Second Team in 2017 as a catcher.
- Played for Yarmouth-Dennis (2015) and Bourne (2016) of the Cape Cod Baseball League...Combined to hit .286 with a .739 OPS and 30 RBI in 79 games.
- Ahead of the 2017 June Draft, ranked by Baseball America as the No. 88 college prospect.
- Father, Matt Maysey, was a right-handed pitcher in the SD (1985-90), MTL (1991-92), MIL (1993), and PIT (1994-95) systems...Made 23 relief appearances between the Expos (1992) and Brewers (1993).

A BIT OF EVERYTHING

In 2019, Connor was 1 of only 5 minor leaguers to bat at least .275 with 20 HR. 20 doubles, 5 triples. 75 RBI, and 10 stolen bases.

Player	AVG	2B	3B	HR	RBI	SB
Gavin Lux	.347	25	8	26	76	10
Josh Rojas	.332	33	6	23	83	33
Luis Robert	.328	31	11	32	92	36
Connor Wong	.281	24	7	24	82	11
Dustin Fowler	.277	22	7	25	89	12

HIT AND RUN

In 2019 between High-A Rancho Cucamonga and Double-A Tulsa, Connor hit .281 with 24 HR and 11 steals. He was 1 of only 16 minor leaguers that season with at least a .275 AVG. 20 HR. and 10 SB.

Connor Wong's Career Record

YEAR	CLUB	AVG	G	AB	R	Н	2B	3B	HR	RBI	SH	SF	HB	BB	SO	SB	cs	OBP	SLG	OPS
2017	AZL Dodgers	.000	1	1	0	0	0	0	0	0	0	0	0	0	1	0	0	.000	.000	.000
	Great Lakes	.278	27	97	19	27	6	0	5	18	0	1	2	7	26	- 1	1	.336	.495	.831
2018	Rancho Cucamong	a .269	102	383	64	103	20	2	19	60	0	0	10	38	138	6	2	.350	.480	.831
2019	Rancho Cucamong	a .245	71	274	39	67	15	6	15	51	1	2	4	21	93	9	2	.306	.507	.813
	Tulsa	.349	40	149	17	52	9	1	9	31	0	2	1	11	50	2	1	.393	.604	.997
2020								D	id No	t Play										
2021	Worcester	.256	50	199	22	51	13	0	8	26	0	0	0	9	58	7	1	.288	.442	.731
	BOSTON	.308	6	13	3	4	1	1	0	1	0	0	0	1	7	0	0	.357	.538	.896
Major	League Totals	.308	6	13	3	4	1	1	0	1	0	0	0	1	7	0	0	.357	.538	.896
Minor	League Totals	.272	291	1103	161	300	63	9	56	186	1	5	17	86	366	25	7	.333	.498	.830

2017: Signed by the Los Angeles Dodgers as a 3rd-round selection in the June Draft (signed by Clint Bowers); 2020: Acquired by the Boston Red Sox with OF Alex Verdugo and INF Jeter Downs in exchange for OF Mookie Betts, LHP David Price, and cash, 2/10

Career Fielding Record

		5												
POS	PCT.	G	GS	PO	Α	Е	TC	DP	ccs	SB	CCS%	PB	PKO	INN
C	1.000	5	3	31	1	0	32	0	1	0	100.0	0	0	31.0

Career Single-Game Highs

HITS: 1, 4x, last 8/11/21 vs. TB; DOUBLES: 1, 7/6/21 at LAA; HOME RUNS: N/A; RBI: 1, 8/11/21 vs. TB; RUNS SCORED: 1, 3x, last 8/11/21 vs. TB; WALKS: 1, 7/29/21 vs. TOR; STRIKEOUTS: 3, 7/1/21 vs. KC; STOLEN BASES: NA; HITTING STREAK: 3, 6/26-7/6/21; EJECTIONS: None

Home Run Notes

MULTI-HOME RUN GAMES (0); LEADOFF (0); GRAND SLAMS (0); PINCH-HIT (0); EXTRA-INNING (0); GAME-ENDING (0); IN-SIDE-THE-PARK (0)

Major League Firsts

GAME: 6/22/21 at TB (entered in 11th inning as pinch-runner); HIT: 6/26/21 vs. NYY off Jordan Montgomery (single, 2nd inning); HOME RUN: N/A; **GAME-ENDING RBI: N/A**

2022 Red Sox Roster As of 4/1/22

*Non-Roster Invitee ^60-day Injured List

Numerical

2-Xander Bogaerts, SS

3-Jonathan Araúz, INF 5-Kiké Hernández, INF/OF

7-Christian Vázquez, C 10-Trevor Story, INF

11-Rafael Devers, 3B

13-Alex Cora, Manager

16-Franchy Cordero*, OF

17-Nathan Eovaldi, RHP

18-Hirokazu Sawamura, RHP

19-Jackie Bradley Jr., OF

20-Jeter Downs, INF

22-Derek Holland*, LHP

23-Travis Shaw*, INF

25-Kevin Plawecki, C 28-J.D. Martinez, OF/DH

29-Bobby Dalbec, 1B/3B 30-Rob Refsnyder*, OF

31-Jake Diekman, LHP

32-Matt Barnes, RHP

33-Jason Varitek, Game Planning Coord.

35-Christin Stewart*, OF

37-Nick Pivetta, RHP

38-Josh Taylor, LHP 39-Christian Arroyo, INF

40-Jarren Duran, OF

41-Chris Sale, LHP

44-Rich Hill, LHP

46-John Schreiber*, RHP

47-Yolmer Sánchez*, INF 48-Michael Feliz*, RHP

50-Kutter Crawford, RHP

51-Kevin Walker, Bullpen Coach

52-Michael Wacha, RHP

53-Carlos Febles, 3rd Base Coach

54-Luis Ortiz, Asst. Hitting Coach

55-Matt Strahm, LHP

56-Austin Davis, LHP

57-Hansel Robles*, RHP

58-Dave Bush, Pitching Coach 59-Ronaldo Hernández, C

60-Tyler Danish*, RHP

61-Kaleb Ort*, RHP

62-Peter Fatse, Hitting Coach

63-Darwinzon Hernandez, LHP

64-Triston Casas*, INF 65-James Paxton^, LHP

67-Connor Seabold, RHP

68-Silvino Bracho*, RHP

70-Ryan Brasier, RHP

71-Phillips Valdez, RHP

72-Garrett Whitlock, RHP

73-Josh Winckowski, RHP

74-Connor Wong, C/INF 75-Geoff Hartlieb*, RHP

76-Zack Kelly*, RHP

77-Jay Groome, LHP

79-Bryan Mata, RHP

80-Roberto Ramos*, IB

81-Andy Fox, Field Coordinator

82-Taylor Cole*, RHP

83-Eduard Bazardo, RHP

84-Ramón Vázquez, 1st Base Coach

85-Ben Rosenthal, Asst. Hitting Coach

86-Will Venable, Bench Coach 87-Darin Gillies*, RHP

89-Tanner Houck, RHP 90-Ryan Fitzgerald*, INF

91-Kole Cottam*, C

92-Brayan Bello, RHP

93-Brian Keller*, RHP

94-Christian Koss*, INF

95-Roldani Baldwin*, C

96-David Hamilton*, INF

97-Chris Murphy*, LHP

98-Durbin Feltman*, RHP

99-Alex Verdugo, OF

Ralph Garza, RHP

Deivy Grullón*, C

Mike Brenly, Staff Assistant

Alphabetical

3-Jonathan Araúz, INF

39-Christian Arroyo, INF 95-Roldani Baldwin*, C

32-Matt Barnes, RHP

83-Eduard Bazardo, RHP

92-Brayan Bello, RHP

2-Xander Bogaerts, SS

68-Silvino Bracho*, RHP

19-Jackie Bradley Jr., OF

70-Ryan Brasier, RHP

Mike Brenly, Staff Assistant

58-Dave Bush, Pitching Coach

64-Triston Casas*, INF 82-Taylor Cole*, RHP

13-Alex Cora, Manager

91-Kole Cottam*, C

16-Franchy Cordero*, OF 50-Kutter Crawford, RHP

29-Bobby Dalbec, 1B/3B 60-Tyler Danish*, RHP

56-Austin Davis, LHP 11-Rafael Devers, 3B

31-Jake Diekman, LHP

20-Jeter Downs, INF

40-Jarren Duran, OF

17-Nathan Eovaldi, RHP

62-Peter Fatse, Hitting Coach

53-Carlos Febles, 3rd Base Coach

48-Michael Feliz*, RHP

98-Durbin Feltman*, RHP 90-Ryan Fitzgerald*, INF

81-Andy Fox, Field Coordinator

Ralph Garza, RHP

87-Darin Gillies*, RHP 77-Jay Groome, LHP

Deivy Grullón*, C

96-David Hamilton*, INF

75-Geoff Hartlieb*, RHP

63-Darwinzon Hernandez, LHP

5-Kiké Hernández, INF/OF 59-Ronaldo Hernández, C

44-Rich Hill, LHP 22-Derek Holland*, LHP

89-Tanner Houck, RHP

93-Brian Keller*, RHP 76-Zack Kelly*, RHP

94-Christian Koss*, INF 28-J.D. Martinez, OF/DH

79-Bryan Mata, RHP

97-Chris Murphy*, LHP

61-Kaleb Ort*, RHP 54-Luis Ortiz, Asst. Hitting Coach

65-James Paxton^, LHP

37-Nick Pivetta, RHP 25-Kevin Plawecki, C

80-Roberto Ramos*, IB

30-Rob Refsnyder*, OF 57-Hansel Robles*, RHP

85-Ben Rosenthal, Asst. Hitting Coach

41-Chris Sale, LHP

47-Yolmer Sánchez*, INF 18-Hirokazu Sawamura, RHP

67-Connor Seabold, RHP

46-John Schreiber*, RHP

23-Travis Shaw*, INF

35-Christin Stewart*, OF 10-Trevor Story, INF

55-Matt Strahm, LHP

38-Josh Taylor, LHP

71-Phillips Valdez, RHP 33-Jason Varitek, Game Planning Coord.

7-Christian Vázquez, C

84-Ramón Vázguez,1st Base Coach 86-Will Venable, Bench Coach

99-Alex Verdugo, OF 52-Michael Wacha, RHP

51-Kevin Walker, Bullpen Coach 72-Garrett Whitlock, RHP

73-Josh Winckowski, RHP 74-Connor Wong, C/INF

By Position

13-Alex Cora, Manager

86-Will Venable, Bench Coach

62-Peter Fatse, Hitting Coach 54-Luis Ortiz, Asst. Hitting Coach

85-Ben Rosenthal, Asst. Hitting Coach

58-Dave Bush, Pitching Coach

51-Kevin Walker, Bullpen Coach

53-Carlos Febles, 3rd Base Coach

84-Ramón Vázquez, 1st Base Coach 33-Jason Varitek, Game Planning Coord.

81-Andy Fox, Field Coordinator

Mike Brenly, Staff Assistant

32-Matt Barnes, RHP

83-Eduard Bazardo, RHP

92-Brayan Bello, RHP

68-Silvino Bracho*, RHP

70-Ryan Brasier, RHP

82-Taylor Cole*, RHP 50-Kutter Crawford, RHP

60-Tyler Danish*, RHP

17-Nathan Eovaldi, RHP

48-Michael Feliz*, RHP

98-Durbin Feltman*, RHP Ralph Garza, RHP

87-Darin Gillies*, RHP

75-Geoff Hartlieb*, RHP

89-Tanner Houck, RHP 93-Brian Keller*, RHP

76-Zack Kelly*, RHP

79-Bryan Mata, RHP 61-Kaleb Ort*, RHP

37-Nick Pivetta, RHP

57-Hansel Robles*, RHP

18-Hirokazu Sawamura, RHP 67-Connor Seabold, RHP

46-John Schreiber*, RHP

71-Phillips Valdez, RHP 52-Michael Wacha, RHP

72-Garrett Whitlock, RHP

73-Josh Winckowski, RHP 56-Austin Davis, LHP

31-Jake Diekman, LHP

77-Jay Groome, LHP 63-Darwinzon Hernandez, LHP

44-Rich Hill, LHP

22-Derek Holland*, LHP

97-Chris Murphy*, LHP

65-James Paxton, LHP

41-Chris Sale, LHP

55-Matt Strahm, LHP

38-Josh Taylor, LHP 95-Roldani Baldwin*, C

91-Kole Cottam*, C

Deivy Grullón*, C 59-Ronaldo Hernández, C

25-Kevin Plawecki, C

7-Christian Vázquez, C

74-Connor Wong, C/INF

3-Jonathan Araúz, INF 39-Christian Arroyo, INF

2-Xander Bogaerts, SS

64-Triston Casas*, INF

29-Bobby Dalbec, 1B/3B 11-Rafael Devers, 3B

20-Jeter Downs, INF

90-Ryan Fitzgerald*, INF

96-David Hamilton*, INF

94-Christian Koss*, INF 80-Roberto Ramos*, IB 47-Yolmer Sánchez*, INF

23-Travis Shaw*, INF 10-Trevor Story, INF

5-Kiké Hernández, INF/OF

40-Jarren Duran*, OF

19-Jackie Bradley Jr., OF

16-Franchy Cordero*, OF 28-J.D. Martinez, OF/DH 30-Rob Refsnyder*, OF

35-Christin Stewart*, OF 99-Alex Verdugo, OF

226 | 2022 Boston Red Sox Media Guide

Pronunciation Guide

Jonathan Araúz (ah-rah-00Z) Christian Arrovo (uh-ROY-oh) Roldani (roll-DAH-nee) Baldwin Eduard Bazardo (buh-ZAHR-doh) Bravan Bello (BAY-o) Xander Bogaerts (BOH-garts) Silvino Bracho (BRAH-cho) Ryan Brasier (like "Frasier") Triston Casas (KOSS-iss) Kole Cottam (KAHT-um) **Bobby Dalbec** (DAHL-beck) Tyler Danish (DAY-nish) Rafael Devers (DEHV-ers) Jake Diekman (DEEK-min) Jarren Duran (duh-RAN) Nathan Eovaldi (ee-VAHL-dee) Peter Fatse (FATS-ee)

Carlos Febles (FEB-less) Darin Gillies (GILL-ees) **Deivy** (like "Davey) **Grullón** (grew-YON) Geoff Hartlieb (HART-leeb) Darwinzon (DAR-win-zin) Hernandez Kiké (KEE-kay) Hernández Tanner Houck (HOWk) Bryan Mata (MAH-ta) Kevin Plawecki (pluh-WECK-ee) Hansel (HAHN-sell) Robles (ROBE-lace) Hirokazu (hee-ro-KAH-zoo) Sawamura John Schreiber (like "fiber") Connor Seabold (SEE-bold) Will Venable (VEN-uh-bull) Alex Verdugo (vehr-DOO-go) Michael Wacha (WALK-uh) Josh Winckowski (win-COW-skee)

HOW THEY WERE OBTAINED (40-MAN ROSTER AND INJURED LIST)

Free Agents (12): Brasier (Mar. 2018), Diekman (Mar. 2022), Eovaldi (Dec. 2018), K. Hernández (Feb. 2021), Hill (Dec. 2021), Martinez (Feb. 2018), Paxton (Dec. 2021), Plawecki (Jan. 2020), Sawamura (Feb. 2021), Strahm (Mar. 2022), Story (Mar. 2022), Wacha (Nov. 2021)

Amateur Draft Picks (7): Barnes (2011-1st round), Crawford (2017-16th round), Dalbec (2016-4th round), Duran (2018-7th round), Groome (2016-1st round), Houck (2017-1st round), Vázquez (2008-9th round)

By Trade (11): Bradley Jr.* (From Brewers, Dec. 2021), Davis (From Pirates, July 2021), Downs (From Dodgers, Feb. 2021), R. Hernández (From Rays, Feb. 2021), Pivetta (From Phillies, Aug. 2020), Sale (From White Sox, Dec. 2016), Seabold (From Phillies, Aug. 2020), Taylor (From Diamondbacks, May 2018), Verdugo (From Dodgers, Feb. 2020), Winckowski (From Mets, Feb. 2021), Wong (From Dodgers, Feb. 2020)

International Free Agents (6): Bazardo (July 2014), Bello (July 2017), Bogaerts (Aug. 2009), Devers (Aug. 2013), D. Hernandez (Aug. 2013), Mata (Jan. 2016)

Claimed off Waivers (3): Arroyo (From Cleveland, Aug. 2020), Garza (From Twins, Mar. 2022), Valdez (From Mariners, Feb. 2020)

Rule 5 Draft Selections (2): Araúz (From Astros, Dec. 2019), Whitlock (From Yankees, Dec. 2020)

*Jackie Bradley Jr. was originally selected by the Red Sox in the 1st round (40th overall) of the 2011 June Draft.

RED SOX PLAYERS LOST IN EXPANSION DRAFTS

1960 – To Los Angeles Angels: RHP Jerry Casale, INF Jim Fregosi, RHP Fred Newman, C Ed Sadowski To Washington Senators: INF Jim Mahoney, RHP Tom Sturdivant, C Haywood Sullivan, OF Willie Tasby

1968 - To Kansas City Royals: INF Jerry Adair, INF Joe Foy, RHP Dave Morehead To Seattle Pilots: RHP Dick Baney, RHP Gary Bell, RHP Darrell Brandon

1976 - To Seattle Mariners: RHP Steve Burke, OF Luis Delgado, LHP Rick Jones, RHP Dick Pole To Toronto Blue Jays: C Ernie Whitt

1992 – To Colorado Rockies: INF Jody Reed, C Eric Wedge

1997 – To Arizona Diamondbacks: RHP Jeff Suppan

To Tampa Bay Devil Rays: RHP Jim Mecir

Notes



In 2021, Nathan Eovaldi earned his first All-Star Game selection and led AL pitchers in FanGraphs' WAR (5.6).

2021 Season Recap & Highlights

Overall

STATE OF THE SOX: The Red Sox finished tied for 2nd place in the AL East with a 92-70 record and advanced to the ALCS.

The Sox held at least a share of 1st place at the start of 85 days, including 46 straight from 4/9-5/24, 5 straight from 6/20-24, and 34 straight from 6/28-7/31.

	LARGEST INCREASE IN WIN % FROM 2020 TO 2021										
Rk.	Team	2020	2021	Diff.							
1.	Giants	.483 (29-31)	.660 (107-55)	.177							
2.	Red Sox	.400 (24-36)	.568 (92-70)	.168							
3.	Mariners	.450 (27-33)	.556 (90-72)	.106							

MOST IMPROVED: The Red Sox recorded MLB's 2nd-largest increase in win % from 2020 (.400) to 2021 (.568)...It was the 4th-largest increase in win % in franchise history, trailing 1945-46 (.214), 1911-12 (.181), and 2012-13 (.173).

TEAM EFFORT: The Red Sox used 56 players, tied for their most in franchise history (also 2012).

- The Sox used 33 pitchers, their most in franchise history (does not include position players).
- 10 players made their MLB debut and 28 made their Red Sox debut.
- The Red Sox earned 5 All-Star Game selections, more than any other team.

EXTRA CREDIT: The Red Sox were 11-5 (.688) in extra-inning games, including 10-5 (.667) in games that lasted more than 9 innings.

The Sox were 8-1 in extra-inning games on the road, the best record in the majors among teams who played at least 5 extra-inning road games...The Sox tied their franchise record for most wins in extra-inning road games (8-3 in 1956, 8-2 in 2017).

FENWAY FAITHFUL: The Red Sox began the season 10-11 at home but finished 39-21 in their final 60 home games...They finished with a home attendance of 1,725,323.

COMEBACK KIDS: The Red Sox led the majors with 47 come-from-behind wins...They won 4 games in which they trailed after 8 innings: 4/6 vs. TB, 4/10 at BAL, 5/20 at TOR, and 7/22 vs. NYY.

	LEAGUE WIN % (U.S. TEAMS)										
Rk.	Org.	Record	Win%								
1.	Tampa Bay Rays	354-188	.653								
2.	New York Yankees	327-207	.612								
3.	Boston Red Sox	316-223	.586								
	Source: Baseba	all America									

DOWN ON THE FARM: Each of the Red Sox' 7 minor league affiliates recorded a winning record: Triple-A Worcester (74-54), Double-A Portland (67-47), High-A Greenville (67-53), Low-A Salem (71-49), Florida Complex League (37-20), Dominican Summer League Blue (38-20), and Dominican Summer League Red (31-27).

FIRST IMPRESSION: The Red Sox were swept by the Orioles from 4/2-4, then won their next 9 games from 4/5-14...They became the first team in MLB history to open a season with a losing streak of 3+ games and immediately follow it with a win streak of 9+ games (source: Elias).

HALFWAY HOME: The Red Sox held a 1.5-game lead over the Rays at the All-Star break.

The Sox owned sole possession of the Al's best record through games played on 7/27 (62-39, .614)...From 7/28 through the end of the season, they went 30-31.

FINISH STRONG: The Red Sox went 17-11 beginning 9/1, including a 7-game win streak from 9/14-22 and a 3-game sweep in their

final series (10/1-3 at WSH).
 The Sox clinched a Postseason berth on the final day of the season, overcoming a 5-1 deficit to earn a 7-5 win at WSH, giving them home field advantage in the Wild Card Game.

RED SOX SEASON BREAKDOWN										
4/1-7/27	7/28-8/31	9/1-End								
101 games	33 games	28 games								
.614 win % (62-39)	.394 win % (13-20)	.607 win % (17-11)								
5.1 runs per game	4.9 runs per game	5.5 runs per game								
4.05 ERA	5.22 ERA	3.91 ERA								

2021 Season Recap & Highlights, Continued

829 runs5th

.261 AVG......3rd

.328 OBP......7th

.449 SLG2nd

.777 OPS3rd

Stat

RED SOX MLB

OFFENSIVE RANKINGS

572 XBH...... **1st** 1,386 SO11th

Stat Rank 330 doubles .. 1st

23 triples...T-12th

219 HR.....10th

512 BB18th

40 SB.....29th

Rank I

Team Batting

SLUGGING SOX: The Red Sox led MLB in doubles (330) and XBH (572)...They ranked among the top 5 in runs (5th, 829), AVG (3rd, .261), SLG (2nd, .449), and OPS (3rd, .778).

MONSTER MASH: The Red Sox led the majors with 37 three-run homers, their most in franchise history (source: Elias)...They led MLB with 40 HR with 2+ runners on base (3 grand slams), the 2nd-most in franchise history (41 in 2005).

- The Sox hit 4+ HR in a game 13 times, 2nd-most in franchise history (15 times in 1977).
- From the No. 9 spot in the batting order, the Sox led the majors in XBH (52) and SLG (.392)... They hit 18 HR in that spot, tied for the 2nd-most in franchise history (24 in 2003, 18 in 2011).

TOUGH WITH TWO: The Red Sox led the majors in 2-strike XBH (205), as well as 2-strike RBI (329), 35 more than any other team.

- The Sox led MLB in HR in counts of 0-2 (18) and 1-2 (29).
- The Sox led MLB in runs scored with 2 outs (334)...With RISP & 2 outs, the Sox led the AL in AVG (.262) and OPS (.824)...No other AL team had an OPS above .800 with RISP & 2 outs.

PICK YOUR POISON: Six players hit 20+ HR for the Red Sox, tied with LAD for 2nd-most in the majors (TOR-7).

Team Pitching & Fielding

ON THE MOUND: The Red Sox lowered their ERA from 5.58 (2020) to 4.26, marking the largest improvement in the AL and the 2nd-largest in the majors (SF-1.40).

STAY IN THE YARD: Red Sox pitchers allowed the fewest HR/9.0 IP in the AL (1.12), after allowing the most in the AL in 2020 (1.68).

RED SOX WITI	H 20+	HR IN	2021
Player	HR	RBI	OPS
Rafael Devers	38	113	.890
Kyle Schwarber	32	71	.928
Hunter Renfroe	31	96	.816
J.D. Martinez	28	99	.867
Bobby Dalbec	25	78	.792
Xander Bogaerts	23	79	.863
Kiké Hernández	20	60	.786

K CARDS: Red Sox pitchers ranked 3rd in the AL with 9.68 SO/9.0 IP.

From 4/25-5/5, Sox pitchers struck out 10+ batters in 9 consecutive games, the longest such streak in franchise history.

START ME UP: The Red Sox lowered their starting pitcher ERA by 0.85 from 2020 to 2021 (5.34 to 4.49).

- The Sox used only 10 starting pitchers, after using an MLB-high 16 in only 60 games in 2020... The only teams to use fewer than 10 starters in 2021 were CWS, HOU, and OAK (9 each).
- The Sox used only 6 starting pitchers in their first 118 games (Eovaldi, Rodriguez, Pivetta, Richards, Pérez, Houck)...In their remaining 44 games, they also started Chris Sale, Brad Peacock, Kutter Crawford, and Connor Seabold.

GIVE ME FIVE: Red Sox starters threw 5.0+ innings 111 times, 6th most in the AL; the Sox went 72-39 (.649) in those games...They were 36-9 (.800) when throwing 6.0+ innings.

Sox starters threw 5.0+ innings in 50 of the club's first 59 games (84.7%), tied for most in MLB in that time (through 6/6)...They threw 5.0+ innings in 61 of their remaining 103 games (59.2%).

RED SOX A	L. PITCHING	RANKINGS
Stat	2020	2021
ERA	5.58 (14th)	4.26 (7th)
WHIP	1.60 (15th)	1.38 (12th)
Opp. AVG	.281 (15th)	.258 (14th)
SO/9.0 IP	9.22 (5th)	9.68 (3rd)
BB/9.0 IP	4.33 (15th)	3.46 (11th)
HR/9.0 IP	1.68 (15th)	1.12 (1st)
Starter ERA	5.34 (13th)	4.49 (8th)
Reliever ERA	5.79 (14th)	3.99 (6th)

LET ME ASSIST YOU: Red Sox outfielders led MLB with 43 assists, their most in a season since 1987 (47)...3 of the 14 major leaguers with 8+ OF assists were Red Sox (Renfroe-16, Verdugo-9, Hernández-8).

Sox outfielders ranked 4th in the AL and 8th in the majors in defensive runs saved (15).

2021 Season Recap & Highlights, Continued

Postseason Notes

GETTING IN: The Red Sox made the 25th Postseason appearance in franchise history, their 1st since winning the 2018 World Series.

Under the current ownership group (2002-present), the Sox have been to the Postseason 11 times...The only other teams with 10+ appearances in the last 20 years are NYY (16), STL (13), LAD (13), and ATL (11).

MOST IMPROVED: Boston's .400 win % in 2020 (24-36) is the club's lowest ever prior to a Postseason campaign, surpassing the previous record of .426 (69-93 in 2012).

IT'S NOT HOW YOU START: The Red Sox became the 31st team to reach the Postseason despite losing its first 3 games of the regular season (last: ATL in 2019).

FENWAY FAITHFUL: The Red Sox set the franchise record for consecutive wins in home Postseason games (7), spanning the 2018 and 2021 seasons.

 RED SOX' MOST HOME RUNS IN A SINGLE POSTSEASON

 Rk.
 Season
 G
 HR

 1.
 2021
 9
 21

 2.
 2003
 12
 20

HIT PARADE: The Red Sox set a new MLB record for consecutive games with 10+ hits in a single Postseason (6) (ALDS Games 2-4 and ALCS Games 1-3).

The Sox set MLB Postseason records for HR hit in a span of 6 games (18) and 7 games (19) and tied the record for HR in a span of 8 games (20).

GIVE ME FIVE: Red Sox starters threw 5.0+ innings 8 times in the Postseason, tied with ATL for the most in the majors...All other AL teams combined for 5 such games (HOU-4, TB-1).

Wild Card Game Notes

WILD THING: On 10/5, the Red Sox defeated the Yankees at Fenway Park, 6-2, in front of a sellout crowd of 38,324...The Sox are 8-1 in their last 9 Postseason games against the Yankees.

- The Sox made their 1st trip to the Wild Card Game...It marked the 8th time they reached the Postseason without winning the division (1998-99, 2003-05, 2008-09, '21).
- The Sox improved to 7-6 all time in winner-take-all Postseason games...They have won each of their last 3 at Fenway Park (1986 ALCS-G7, 2007 ALCS-G7, 2021 ALWC).

PITCHING IN: Their win over the Yankees marked the 1st time in franchise history the Red Sox struck out 11+ batters and walked none in a Postseason game.

ALDS Notes

LONG DIVISION: In their 14th trip to the ALDS, the Red Sox defeated the Rays, 3 games to 1...The Sox lost Game 1 before winning Games 2-4.

The Rays had the AL's best record in the regular season (100-62).

RE	D SOX' HIGHEST IN A POSTSEAS		
Rk.	Series	G	AVG
1.	2021 ALDS	4	.341 (56-164)
2.	2007 World Series	4	.333 (47-141)

SLUGGING SOX: After being shut out and held without an extra-base hit in Game 1 (9 singles), the Red Sox scored 14 runs on 20 hits (9 XBH) in Game 2...They became the 1st team in MLB Postseason history with 20+ hits and 5+ HR in a game (source: ESPN Stats & Info).

- The Sox' 5 HR marked a new single-game Postseason record for the franchise.
- The Sox tied the MLB record for HR hit in a Postseason game on the road (5th time).
- The Sox set a new franchise record for hits in a road Postseason game (20).
- Game 2 was the 1st time in MLB Postseason history 4 players on a team had 3+ hits and 1+ HR.
- The Sox became the 1st team to have 6 players record multiple RBI in a Postseason game, since RBI became an official stat in 1920 (source: ESPN Stats & Info).

2021 Season Recap & Highlights, Continued

TOUGH WITH TWO: In their Game 2 win over the Rays, 11 of the Red Sox' 20 hits came with 2 strikes, including 4 of their 5 HR...It marked the 1st time in franchise history the Sox hit as many as 4 HR with 2 strikes in a Postseason game.

WALK IT OFF: The Red Sox earned walkoff wins in Games 3 and 4 of the ALDS... After Christian Vázguez hit a 2-run HR in the 13th inning of Game 3, Kiké Hernán-

RED SOX WALK-OFF HOME RUNS IN THE POSTSEASON									
Player	Game	Inn.							
Carlton Fisk	1975 WS-G6 vs. CIN	12th							
Trot Nixon	2003 ALDS-G3 vs. OAK	11th							
David Ortiz	2004 ALDS-G3 vs. ANA	10th							
David Ortiz	2004 ALCS-G4 vs. NYY	12th							
Manny Ramirez	2007 ALDS-G2 vs. LAA	9th							
Christian Vázquez	2021 ALDS-G3 vs. TB	13th							

dez brought in the winning run with a sacrifice fly in the 9th inning of Game 4.

The Sox became the 2nd team in MLB Postseason history to clinch a series with back-to-back walkoff wins, joining the 1991 Twins in the World Series (source: STATS).

THAT'S OFFENSIVE: The Red Sox became the 1st team in MLB history to record 15+ hits and 3+ HR in consecutive Postseason games...They had 20 hits (5 HR) in Game 2 and 15 hits (3 HR) in Game 3.

- The Sox tied the MLB Postseason record for most hits in a 2-game span (35), matching the 1960 Yankees (World Series Games 2-3) and 1999 Red Sox (ALDS Games 3-4).
- Lt was the 1st time 7 different players homered for the Red Sox in a Division Series (Bogaerts, Devers, Hernández, Martinez, Schwarber, Vázquez, Verdugo).

LEADING OFF: In Game 3, the Red Sox became the 1st team in MLB history to lead off each of the first 6 innings of a Postseason game with a hit (Schwarber HR, Martinez 1B, Arroyo 1B, Renfroe 1B, Hernández HR, Renfroe 1B) (source: Elias).

FINISHING TOUCH: Since the start of 2004, the Red Sox are 15-3 in potential clinching Postseason games (8-0 in last 8).

LONGEST GAMES IN RED SOX POSTSEASON HISTORY										
Series	Gm.	Орр.	Inn.	Result						
2018 World Series	3	at LAD	18	L, 2-3						
1916 World Series	2	vs. BRO	14	W, 2-1						
2004 ALCS	5	vs. NYY	14	W, 5-4						
1995 ALDS	1	at CLE	13	L, 4-5						
2021 ALDS	3	vs. TB	13	W, 6-4						

ALCS Notes

END OF THE LINE: The Red Sox made their 12th appearance in the ALCS and lost to the Astros. 4 games to 2 (won Games 2 and 3).

The Sox' 7 trips to the ALCS since 2003 are tied with the Yankees for the most in that time.

GRAND ENTRANCE: The Red Sox hit 2 grand slams in Game 2 of the ALCS and added another in Game 3...They are the only team ever to hit 3+ grand slams in a Postseason series.

- The only other team to hit 3+ grand slams in a single Postseason is ATL (3 in 1998).
- The Sox became the 4th team to hit a grand slam in back-to-back games in a single Postseason, joining the 1977 Dodgers, 2011 Diamondbacks, and 2020 Yankees.
- In Game 2, the Sox became the first team ever to hit multiple grand slams in a Postseason game (J.D. Martinez in the 1st inning, Rafael Devers in the 2nd)...Only 5 teams in MLB history have hit 2 grand slams in the first 2 innings of a regular season game: the 1961 Orioles, 1962 Twins, 1980 Brewers, 1984 Red Sox (Bill Buckner and Tony Armas), and 2021 Dodgers.

	' FINAL 8 S 021 POSTS	
Game	Starter	Stats
ALDS-G3 vs. TB	Eovaldi	5.0 IP, 2 R
ALDS-G4 vs. TB	Rodriguez	5.0 IP, 2 R
ALCS-G1 at HOU	Sale	2.2 IP, 1 R
ALCS-G2 at HOU	Eovaldi	5.1 IP, 3 R
ALCS-G3 vs. HOU	Rodriguez	6.0 IP, 3 R
ALCS-G4 vs. HOU	Pivetta	5.0 IP, 1 R
ALCS-G5 vs. HOU	Sale	5.1 IP, 4 R/2 ER
ALCS-G6 at HOU	Eovaldi	4.1 IP, 1 R
Totals:	3.49 ERA	(15 ER/38.2 IP)

PITCHING IN: Red Sox starters threw 5.0+ innings and allowed 3 ER or fewer in 4 straight games (ALCS Games 2-5)...That was their longest streak in a Postseason since the 2013 ALCS (G5-6) and World Series (G1-2).

2021 Statistical Summary

2021 Batting Statistics

PLAYER	AVG	G	AB	R	Н	2B	3B	HR	RBI	SH	SF	HP	BB	SO	SB	CS OBP	SLG	OPS
Araúz, J	.185	28	65	9	12	3	0	3	8	2	0	0	8	15	0	0 .274	.369	.643
Arroyo, C	.262	57	164	22	43	12	0	6	25	1	0	7	8	44	1	0 .324	.445	.769
Bogaerts, X	.295	144	529	90	156	34	1	23	79	0	7	5	62	113	5	1 .37	.493	.863
Chavis, M	.190	31	79	12	15	4	1	2	6	0	1	1	1	32	1	1 .207	.342	.549
Cordero, F	.189	48	127	12	24	6	0	1	9	1	0	0	8	51	1	1 .237	.260	.497
Dalbec, B	.240	133	417	50	100	21	5	25	78	0	1	7	28	156	2	0 .298	.494	.792
Devers, R	.279	156	591	101	165	37	1	38	113	0	4	7	62	143	5	5 .352	.538	.890
Duran, J	.215	33	107	17	23	3	2	2	10	0	1	0	4	40	2	1 .241	.336	.578
Gonzalez, M	.202	77	242	25	49	14	0	2	20	1	1	8	19	70	3	2 .281	.285	.567
Hernández, K	.250	134	508	84	127	35	3	20	60	0	7	9	61	110	1	0 .337	.449	.786
Iglesias, J	.356	23	59	8	21	4	1	1	7	0	0	2	3	9	0	0 .406	.508	.915
López, J	.154	7	13	2	2	2	0	0	0	2	0	0	1	6	0	0 .214	.308	.522
Martinez, J	.286	148	570	92	163	42	3	28	99	0	5	3	55	150	0	0 .349	.518	.867
Motter, T	.333	3	6	3	2	1	1	0	1	0	0	0	1	2	0	0 .429	.833	.262
Muñoz, Y	.091	5	11	0	1	0	0	0	0	0	0	0	0	2	0	0 .091	.091	.182
Plawecki, K	.287	64	157	15	45	7	0	3	15	1	0	3	12	26	0	0 .349	.389	.737
Renfroe, H	.259	144	521	89	135	33	0	31	96	0	6	1	44	130	1	2 .315	.501	.816
Santana, D	.181	38	116	15	21	2	1	5	14	0	0	1	10	30	4	2 .252	.345	.597
Schwarber, K	.291	41	134	34	39	10	0	7	18	0	0	1	33	39	0	0 .435	.522	.957
Shaw, T	.238	28	42	6	10	3	0	3	11	1	0	0	5	17	0	0 .319	.524	.843
Vázquez, C	.258	138	458	51	118	23	1	6	49	1	4	2	33	84	8	4 .308	.352	.659
Verdugo, A	.289	146	544	88	157	32	2	13	63	0	5	4	51	96	6	2 .351	.426	.778
Wong, C	.308	6	13	3	4	1	1	0	1	0	0	0	1	7	0	0 .357	.538	.896
TOTALS	.261	162	5495		1434		23	219	783	10	42	61		1386	40	21 .328	.449	.777
OPPONENTS	.258	162	5470	749	1409	306	20	176	714	12	40	79	546	1527	92	22 .332	.417	.749

2021 Pitching Statistics

2021 PITCH	ing Sta	ITISTIC	:S															
PLAYER	W-L	ERA	G	GS	CG	SHO	SV	IP	Н	R	ER	HR	HB	BB	SO	WP	BK	AVG
Andriese, M	2-3	6.03	26	0	0	0	1	37.1	55	29	25	7	3	11	38	0	1	.344
Barnes, M	6-5	3.79	60	0	0	0	24	54.2	41	25	23	8	2	20	84	3	0	.206
Bazardo, E	0-0	0.00	2	0	0	0	0	3.0	1	0	0	0	0	2	3	0	0	.100
Brasier, R	1-1	1.50	13	0	0	0	0	12.0	12	5	2	2	0	4	9	0	0	.267
Brennan, B	0-0	0.00	1	0	0	0	0	3.0	3	0	0	0	0	2	1	0	0	.333
Brewer, C	0-0	36.00	1	0	0	0	0	1.0	4	4	4	0	0	3	1	0	0	.667
Brice, A	0-0	6.59	13	0	0	0	0	13.2	14	10	10	2	4	7	12	0	0	.264
Crawford, K	0-1	22.50	1	1	0	0	0	2.0	5	5	5	1	0	2	2	0	0	.556
Davis, A	1-1	4.86	19	0	0	0	0	16.2	18	10	9	2	0	7	17	1	0	.273
Eovaldi, N	11-9	3.75	32	32	0	0	0	182.1	182	81	76	15	7	35	195	6	0	.253
Espinal, R	0-0	9.00	1	0	0	0	0	2.0	2	2	2	0	0	1	0	0	0	.286
Feliz, M	0-0	3.38	4	0	0	0	0	5.1	4	2	2	2	0	1	5	0	0	.222
Gonsalves, S	0-0	4.15	3	0	0	0	0	4.1	2	2	2	0	1	2	4	2	0	.133
Hernandez, D	2-2	3.38	48	0	0	0	0	40.0	29	17	15	5	5	31	54	3	0	.203
Houck, T	1-5	3.52	18	13	0	0	1	69.0	57	32	27	4	6	21	87	3	0	.223
Ort, K	0-0	0.00	1	0	0	0	0	0.1	1	0	0	0	0	1	0	0	0	.500
Ottavino, A	7-3	4.21	69	0	0	0	11	62.0	55	31	29	5	7	35	71	4	0	.239
Peacock, B	0-1	15.19	2	1	0	0	0	5.1	6	9	9	2	1	3	3	0	0	.273
Pérez, M	7-8	4.74	36	22	0	0	0	114.0	136	71	60	19	9	36	97	2	1	.296
Pivetta, N	9-8	4.53	31	30	0	0	1	155.0	137	80	78	24	5	65	175	9	0	.234
Richards, G	7-8	4.87	40	22	0	0	3	136.2	158	86	74	19	5	60	115	7	0	.289
Ríos, Y	3-0	3.70	20	0	0	0	0	24.1	13	10	10	3	1	14	21	3	0	.159
Robles, H	0-1	3.60	27	0	0	0	4	25.0	21	11	10	2	2	13	33	2	1	.223
Rodriguez, E	13-8	4.74	32	31	0	0	0	157.2	172	87	83	19	2	47	185	0	1	.277
Sale, C	5-1	3.16	9	9	0	0	0	42.2	45	19	15	6	4	12	52	0	0	.269
Sawamura, H	5-1	3.06	55	0	0	0	0	53.0	45	24	18	9	2	32	61	8	0	.227
Schreiber, J	0-0	3.00	1	0	0	0	0	3.0	4	1	1	0	0	1	5	0	0	.333
Seabold, C	0-0	6.00	1	1	0	0	0	3.0	3	2	2	1	0	2	0	0	0	.300
Taylor, J	1-0	3.40	61	0	0	0	1	47.2	45	18	18	2	3	23	60	2	0	.246
Valdez, P	2-0	5.85	28	0	0	0	1	40.0	35	29	26	4	7	19	35	5	0	.238
Weber, R	0-0	17.47	1	0	0	0	0	5.2	13	11	11	4	0	2	7	0	0	.481
Whitlock, G	8-4	1.96	46	0	0	0	2	73.1	64	22	16	6	3	17	81	3	1	.233
Workman, B	1-0	4.95	19	0	0	0	0	20.0	24	11	11	2	0	14	14	0	1	.304
TOTALS	92-70	4.26	162	162	0	0	49	1419.0	1409	749	671	176	79	546	1527	63	6	.258
OPPONENTS	70-92	4.84	162	162	1	5	35	1407.1	1434	829	757	219	61	512	1386	75	4	.261

2021 Statistical Summary, Continued

2021 Fielding	Statistic	cs								
PLAYER	POS	PCT	G	GS	INN.	TC	PO	Α	Е	DP
Araúz, J	2B	.935	12	9	68.0	31	9	20	2	4
	3B	1.000	2	1	9.0	3	1	2	0	0
	SS	.971	13	9	91.0	35	13	21	1	5
Arroyo, C	1B	1.000	1	1	2.2	2	2	0	0	0
	2B	1.000	51	43	387.0	171	75	96	0	25
	SS	1.000	2	0	2.0	1	0	1	0	0
Bogaerts, X	SS	.983	138	137	1169.0	523	152	362	9	76
Chavis, M	1B	.978	8	5	52.2	46	44	1	1	9
	2B	.986	22	14	135.0	72	25	46	1	13
Cordero, F	1B	1.000	11	8	65.0	49	47	2	0	3
	LF	.956	33	27	240.0	45	40	3	2	1
	RF	1.000	2	1	10.0	4	4	0	0	0
Dalbec, B	1B	.988	123	111	969.1	890	828	51	11	79
	3B	.944	14	4	52.0	18	2	15	1	3
	SS	1.000	2	0	4.0	2	2	0	0	0
Devers, R	2B	1.000	2	0	3.0	1	0	1	0	0
	3B	.950	151	151	1299.0	438	147	269	22	37
Duran, J	LF	1.000	1	1	8.0	1	1	0	0	0
6 1 14	CF	1.000	28	25	215.0	47	46	1	0	1
Gonzalez, M	1B	.978	15	12	99.0	91	83	6	2	9
	2B	.969	37	30	259.1	130	49	77	4	27
	3B	.933	6	6	55.0	15	3	11	1	1
	SS	.949	12	9 8	85.0	39	8	29	2	3
	LF RF	1.000	12 2	2	70.1 18.0	16 6	16 6	0 0	0 0	0
Hernández, K	ZB	1.000 .976	47	45	366.2	169	67	98	4	25
nemanuez, K	SS	1.000	8	43	37.0	11	4	7	0	1
	CF	.978	93	81	716.0	181	169	8	4	4
Iglesias, J	SS	1.000	5	3	31.0	16	7	9	0	0
igiesias, s	2B	.978	18	14	123.0	46	17	28	1	7
López, J	2B	.962	6	5	41.0	26	9	16	1	6
Martinez, J	LF	.983	30	28	247.1	58	54	3	1	1
	RF	1.000	8	7	52.0	10	9	1	0	0
Motter, T	2B	.750	2	1	11.0	4	1	2	1	1
Muñoz, Y	2B	1.000	3	1	20.0	5	2	3	0	0
	LF		1	1	9.0	0	0	0	0	0
Plawecki, K	C	.995	53	40	336.2	396	382	12	2	1
	1B	1.000	2	0	2.0	1	1	0	0	0
Renfroe, H	CF	1.000	8	6	47.0	11	11	0	0	0
	RF	.956	138	133	1166.0	270	242	16	12	3
Santana, D	1B	1.000	14	11	98.1	89	86	3	0	16
	LF	1.000	7	4	42.2	6	5	1	0	0
	CF	1.000	13	12	104.0	28	28	0	0	0
Schwarber, K	1B	.985	10	9	75.0	67	65	1	1	8
	LF	1.000	15	14	123.2	24	23	1	0	2
Shaw, T	1B	.952	11	5	53.0	42	37	3	2	4
Vázquez, C	C	.994	132	119	1051.1	1201	1136	58	7	6
	1B	1.000	1	0	2.0	2	1	1	0	0
	2B	1.000	2	0	5.0	1	0	1	0	0
	3B	.000	2	0	4.0	0	0	0	0	0
Verdugo, A	LF	.992	90	79	678.0	119	114	4	1	0
	CF	.975	42	38	337.0	81	75	4	2	1
	RF	.967	24	19	173.0	30	28	1	1	0
Wong, C	C	1.000	5	3	31.0	32	31	1	0	0
TOTALS		.981	162	162	12771.0	5786	4257	1421	108	143

2021 Day-by-Day Results

GM		D/N	OPP.	SCORE	REC.	POS.	GA/GB	WIN	LOSS	SAVE
1	4/1 4/2	D	BAL	L0-3	0-1	T4th	PPD to 4/2 -1.5	Means (1-0)	EOVALDI (0-1)	Valdez (1)
3	4/3 4/4	D	BAL BAL	L2-4 L3-11	0-2 0-3	5th 5th	-2.0 -3.0	Plutko (1-0) Zimmerman (1-0)	HOUCK (0-1) RICHARDS (0-1)	Valdez (2)
5	4/5 4/6	N	TB TB	W11-2 W6-5 (12)	1-3 2-3	5th T4th	-2.0 -1.0	PIVETTA (1-0) VALDEZ (1-0)	Wacha (0-1) Thompson (1-1)	
<u>6</u> 7	4/7 4/8	D	TB at BAL	W9-2 W7-3	3-3 4-3	T2nd T1st	-1.0 -	RODRIGUEZ (1-0)	Yarbrough (0-1) Harvey (0-1)	
8	4/9 4/10	N	at BAL	W6-4 (10)	5-3	1st	Off Day +1.0	BARNES (1-0)	Tate (0-1)	ANDRIESE (1)
9 10	4/11 4/12	D D	at BAL at MIN	W14-9	6-3	1st	+2.0 PPD to 4/14	PIVETTA (2-0)	López (0-2)	DADNEC (1)
11	4/13 4/14-G1	D	at MIN at MIN	W4-2 W3-2 (7)	7-3 8-3	1st	+2.5	OTTAVINO (1-0) EOVALDI (2-1)	Dobnak (0-2) Maeda (1-1)	BARNES (1) BARNES (2)
12 13	4/14-G2 4/15	N D	at MIN at MIN	W7-1 (7) L3-4	9-3 9-4	1st 1st	+3.0 +3.0	RODRIGUEZ (2-0) Colomé (1-1)	Berríos (2-1) OTTAVINO (1-1)	
14	4/16 4/17	D	CWS	W7-4	10-4	1st	PPD to 4/18 +3.5	OTTAVINO (2-1)	Heuer (1-1)	Handrika (2)
15 16	4/18-G1 4/18-G2		CWS	L2-3 (7) L1-5 (7)	10-5 10-6	1st	+2.0	Keuchel (1-0) Foster (1-1)	HOUCK (0-2) PÉREZ (0-1)	Hendriks (2)
17 18	4/19 4/20	D N	CWS TOR	W11-4 W4-2	11-6 12-6	1st 1st	+2.0 +2.0	EOVALDI (3-1) RODRIGUEZ (3-0)	Giolito (1-1) Ryu (1-2)	BARNES (3)
19 20	4/21 4/22	N N	TOR SEA	L3-6 L3-7 (10)	12-7 12-8	1st 1st	+2.0 +2.5	Borucki (2-1) Montero (2-0)	RICHARDS (0-2) HERNANDEZ (0-1)	Castro (1)
21 22	4/23 4/24	N D	SEA SEA	W6-5 L2-8	13-8 13-9	1st 1st	+2.5 +1.5	SAWAMURA (1-0) Flexen (2-1)	Kikuchi (0-1) EOVALDI (3-2)	
23	4/25 4/26	D	SEA	W5-3	14-9	1st	+2.5 Off Day	RODRIĞUEZ (4-0)	Margevicius (0-2)	BARNES (4)
24 25	4/27 4/28	N N	at NYM at NYM	W2-1 W1-0	15-9 16-9	1st 1st	+3.0 +3.0	RICHARDS (1-2) PIVETTA (3-0)	Peterson (1-3) deGrom (2-2)	BARNES (5) BARNES (6)
26 27	4/29 4/30	N N	at TEX at TEX	L1-4 W6-1	16-10 17-10	1st 1st	+3.0 +3.5	Gibson (3-0) EOVALDI (4-2)	PEREZ (0-2) Arihara (2-3)	Kennedy (5)
28 29	5/1 5/2	N D	at TEX at TEX	L6-8 L3-5	17-11 17-12	1st 1st	+2.5 +1.5	Sborz (2-1) Sborz (3-1)	RODRIGÙEZ (4-1) OTTAVINO (2-2)	Kennedy (6) Kennedy (7)
30	5/3 5/4	N	DET	W11-7	18-12	1st	Off Day +2.5	PIVETTA (4-0)	Fulmer (1-2)	BARNES (7)
31 32	5/5 5/6	N D	DET DET	L5-6 (10) W12-9	19-12 19-13	1st 1st	+1.5 +1.5	Soto (2-1) ANDRIESE (1-1)	WHITLOCK (0-1) Lange (0-1)	Fulmer (1) OTTAVINO (1)
33 34	5/7 5/8	N N	at BAL at BAL	W6-2 W11-6	20-13 21-13	1st 1st	+2.5 +3.0	RODRIGUEZ (5-0) RICHARDS (2-2)	Harvey (3-2) Lowther (0-1)	
35 36	5/9 5/10	D N	at BAL at BAL	W4-3 L1-4	22-13 22-14	1st 1st	+3.5 +3.0	PIVETTA (5-0) Scott (2-2)	Kremer (0-3) ANDRIESE (1-2)	BARNES (8) Valdez (8)
37 38	5/11 5/12	N N	OAK OAK	L2-3 L1-4	22-15 22-16	1st 1st	+2.0 +1.0	Bassitt (3-2) Kaprielian (1-0)	HERNANDEZ (0-2) RODRIGUEZ (5-1)	Diekman (4) Diekman (5)
39 40	5/13 5/14	N N	OAK LAA	W8-1 W4-3	23-16 24-16	1st 1st	+1.5 +2.0	RICHARDS (3-2) ANDRIESE (2-2)	Manaea (3-2) Watson (1-1)	WHITLOCK (1) BARNES (9)
41 42	5/15 5/16	D D	LAA LAA	W9-0 L5-6	25-16 25-17	1st 1st	+2.0 +1.5	PÉREZ (1-2) Iglesias (2-2)	Bundy (0-5) BARNES (1-1)	Mayers (2)
43	5/17 5/18	N	at TOR	L0-8	25-18	1st	Off Day +0.5	Ryu (4-2)	RODRIGUEZ (5-2)	
44 45	5/19 5/20	N N	at TOR at TOR	W7-3 W8-7	26-18 27-18	1st 1st	+1.0 +1.0	RICHARDS (4-2) VALDEZ (2-0)	Stripling (0-3) Dolis (1-1)	BARNES (10)
46 47	5/21 5/22	N N	at PHI at PHI	W11-3 W4-3	28-18 29-18	1st 1st	+1.0 +1.0	PEREZ (2-2) EOVALDI (5-2)	Nola (3-4) Howard (0-1)	BARNES (11)
48	5/23 5/24	D	at PHI	L2-6	29-19	T1st	Off Day	Wheeler (4-2)	RODRIGUEZ (5-3)	
49 50	5/25 5/26	N N	ATL ATL	L1-3 W9-5	29-20 30-20	2nd 2nd	-0.5 -0.5	Morton (3-2) PIVETTA (6-0)	RICHARDS (4-3) Smyly (2-3)	Smith (8)
51 52	5/27 5/28 5/29	N D	MIA	W5-2 (6)	31-20 32-20	2nd	Off Day -0.5	PÉREZ (3-2)	Poteet (2-1)	OTTAVINO (2)
	5/30	D	MIA	W3-1		2nd	-0.5 PPD to 6/7	EOVADLI (6-2)	Rogers (6-3)	BARNES (12)
53 54	5/31 6/1	N	at HOU at HOU	L2-11 L1-5	32-21 32-22	2nd 2nd	-2.0 -2.0	Urquidy (4-2) Garcia (4-3)	RODRIGUEZ (5-4) RICHARDS (4-4)	D(0)
55 56	6/2 6/3	N D	at HOU at HOU	L1-2 W5-1	32-23 33-23	2nd 2nd	-2.0 -2.0	Valdez (1-0) PÉREZ (4-2)	PIVETTA (6-1) Odorizzi (0-3)	Pressly (8)
57 58	6/4 6/5	N N	at NYY at NYY	W5-2 W7-3	34-23 35-23	2nd 2nd	-1.0 -1.0	EOVALDI (7-2) WHITLOCK (1-1)	King (0-3) Green (0-4)	BARNES (13) BARNES (14)
59 60	6/6 6/7	N N	at NYY MIA	W6-5 (10) W5-3	36-23 37-23	2nd 2nd	-1.0 - 0.5	SAWAMURA (2-0)	Cessa (1-1) Thompson (0-1)	VALDEZ (1) OTTAVINO (3)
61 62	6/8 6/9	N N	HOU	L1-7 L3-8	37-24 37-25	2nd 2nd	-1.5 -1.5	Valdez (2-0) Odorizzi (1-3)	PEREZ (4-3) EOVALDI (7-3)	Javier (1)
63 64	6/10 6/11	N N	HOU TOR	W12-8 W6-5	38-25 39-25	2nd 2nd	-1.0 -1.0	HERNANDEZ (1-2) WHITLOCK (2-1)	Taylor (0-1) Dolis (1-2)	
65 66	6/12 6/13	D D	TOR TOR	L2-7 L4-18	39-26 39-27	2nd 2nd	-2.0 -3.0	Matz (7-3) Ray (4-2)	PIVETTA (6-2) PÉREZ (4-4)	
67 68	6/14 6/15	N N	at ATL	W2-1 W10-8	40-27 41-27	2nd 2nd	-3.0 -2.0	BARNES (3-1) SAWAMURA (3-0)	Dolis (1-3) Martin (0-3)	BARNES (15)
69	6/16 6/17	N	at ATL	W10-8	42-27	2nd	-1.0 Off Day	RIOS (1-0)	Greene (0-1)	OTTAVINO (4)
70 71	6/18 6/19	N D	at KC at KC	L3-5 W7-1	42-28 43-28	2nd 1st	-0.5 +0.5	Bubic (2-2) PEREZ (5-4)	PIVETTA (6-3) Keller (6-7)	Holland (4)
72	6/20 6/21	D	at KC	L7-3	43-29	1st	+0.5 Off Day	Minor (6-4)	EOVALDI (7-4)	
73 74	6/22	N N	at TB at TB	W9-5 (11) L2-8	44-29 44-30	1st 1st	+1.5 +0.5	HERNANDEZ (2-2) Hill (6-2)	Fairbanks (1-3) RICHARDS (4-5)	
75 76	6/24 6/25	N N	At TB NYY	W5-3	44-31 45-31	2nd 2nd	-0.5 - 0.5	Feyereisen (4-3) WHITLOCK (3-1)	BARNES (3-2) Germán (4-5)	BARNES (16)
77 78	6/26 6/27	N D	NYY	W4-2 W9-2	46-31 47-31	2nd 1st	-0.5 +0.5	RODRIGUEZ (6-4)	Montgomery (3-2) Cole (8-4)	
79 80	6/28 6/29	N N	KC KC	W6-5 W7-6	48-31 49-31	1st 1st	+1.0 +2.0	SAWAMURA (4-0) RIOS (2-0)	Staumont (0-2) Brentz (2-1)	BARNES (17) BARNES (18)
81 82	6/30 7/1	N D	KC KC	W6-2 W15-1	50-31 51-31	1st 1st	+3.0 +3.5	PÉREZ (6-4) EOVALDI (9-4)	Minor (6-6) Bubic (2-4)	

2021 Day-by-Day Results, Continued

GM 83	DATE 7/2	D/N N	OPP.	SCORE W3-2 (10)	REC. 52-31	POS.	GA/GB +4.5	WIN BARNES (4-2)	LOSS Trivino (3-3)	SAVE OTTAVINO (6)
84 85	7/3 7/4	D D	at OAK at OAK	L6-7 (12) W1-0	52-32 53-32	1st 1st	+4.5 +4.5	Wendelken (1-0) PIVETTA (7-3)	ANDRIESE (2-3) Kaprielian (4-3)	BARNES (19)
86 87 88	7/5 7/6 7/7	N N D	at LAA at LAA at LAA	W5-4 L3-5 L4-5	54-32 54-33 54-34	1st 1st 1st	+4.5 +4.0 +2.5	PÉREZ (7-4) Ohtani (4-1) Heaney (5-6)	Suarez (3-2) EOVALDI (9-5) Rodriguez (6-5)	OTTAVINO (7) Iglesias (17) Iglesias (18)
89	7/8 7 /9	N	PHI	W11-5	55-34	1st	Off Day +2.5	RICHARDS (5-5)	Velasquez (3-4)	19,000,00
90 91	7/10 7/11 7/12-14	D D	PHI PHI	L2-11 L4-5	55-35 56-35	1st 1st tar Break	+1.5 +1.5 at Coors Fie	Falter (1-0) Sánchez (1-0) Id (Denver CO)	PÉREZ (7-5) PIVETTA (7-4)	Suárez (2)
92	7/12-14 7/15 7/16	N	at NYY at NYY	W4-0	56-36	1st	+1.5	ld (Denver, CO) RODRIGUEZ (7-5)	Montgomery (3-5)	HOUCK (1)
93 94 95	7/17 7/18 7/19	N N N	at NYY at NYY at TOR	L1-3 (6) L1-9 W13-4	56-37 56-38 57-38	1st 1st 1st	+1.5 +-0.5 +1.5	Cole (10-4) Taillon (5-4) PIVETTA (8-4)	SAWAMURA (4-1) PÉREZ (7-6) Stripling (3-6)	
96	7/20 7/21	N	at TOR at TOR	W7-4	58-38	1st	PPD to 8/7 +1.0	RICHARDS (6-5)	Ray (8-5)	BARNES (20)
97 98	7/22 7/23	N	NYY	W5-4 (10) W6-2	59-38 60-38	1st 1st	+1.0 +1.0	BARNES (5-2) RIOS (3-0)	Kriske (1-1) Cole (10-5)	Sh (40)
99 100 101	7/24 7/25 7/26	D D N	NYY NYY TOR	L3-4 W5-4 W5-4	60-39 61-39 62-39	T1st 1st 1st	+1.0 +1.5	Taillon (6-4) WORKMAN (1-2) OTTAVINO (3-3)	OTTAVINO (2-3) Loaisiga (7-4) Richards (4-1)	Chapman (18) BARNES (21) BARNES (22)
102	7/27 7/28-G1	D	TOR TOR	L1-4 (7)	62-40	-	PPD to 7/28	Ray (9-5)	RICHARDS (6-6)	Romano (8)
103 104 105	7/28-G2 7/29 7/30	N N N	TOR TOR at TB	W4-1 (7) L1-13 L3-7	63-40 63-41 63-42	1st 1st 1st	+2.5 +1.5 +0.5	WHITLOCK (4-1) Ryu (10-5) Fleming (8-5)	Matz (8-6) <u>RODRIGUEZ (7-6)</u> PÉREZ (7-7)	BARNES (23)
106 107	7/31 8/1	N N	at TB at TB	L5-9 L2-3	63-43 63-44	2nd 2nd	-0.5 -1.5	Kittredge (7-1) McClanahan (5-4)	EOVALDI (9-6) PIVETTA (8-5)	Wisler (1)
108 109	8/2 8/3 8/4	N N	at DET at DET	L2-4 W4-1	63-45 64-45	2nd 2nd	Off Day -1.0	Funkhouser (5-1)	RICHARDS (6-7)	Soto (12)
110 111	8/5 8/6	D N	at DET at TOR	L1-8 L4-12	64-46 64-47	2nd 2nd 2nd	-1.0 -1.5 -2.5	RODRIGUEZ (8-6) Skubal (7-10) Manoah (4-1)	Mize (6-6) PÉREZ (7-8) EOVALDI (9-7)	BARNES (24)
112 113	8/7-G1 8/7-G2	D N	at TOR at TOR	L0-1 (7) W2-1 (8)	64-48 65-48	2nd	-3.0	Romano (5-1) BARNES (6-3)	BARNES (5-3) Cimber (2-3)	OTTAVINO (8)
114 115	8/8 8/9 8/10	D N	at TOR TB	L8-9 L4-8	65-49 65-50	2nd 2nd	-4.0 Off Day -5.0	BARNES (6-4) Kittredge (8-1)	Dolis (2-3) BARNES (6-5)	Romano (10)
116 117	8/11 8/12	N D	TB TB	W20-8 L1-8	66-50 66-51	2nd 2nd	-4.0 -5.0	EOVALDI (10-7) McHugh (4-1)	Fleming (9-6) HOUCK (0-3)	
118 119	8/13 8/14	N D	BAL BAL	W8-1 W16-2	67-51 68-51	2nd 2nd	-5.0 -4.0	PIVETTA (9-5) SALE (1-0)	Watkins (2-4) López (3-13)	RICHARDS (1)
120	8/15 8/16 8/17-G1	D	at NYY	W6-2	69-51 69-52	2nd	-3.0 Off Day	Abreu (2-0)	Akin (0-7) WHITLOCK (4-2)	Loaisiga (5)
122 123	8/17-G2 8/18	N N	at NYY at NYY	L3-5 (7) L0-2 (7) L2-5	69-53 69-54	3rd 3rd	-5.0 -6.0	Peralta`(4-2) Heaney (8-8)	EOVALDI (1Ò-8) PIVETTA (9-6)	Loaisiga (5) Green (5) Luetge (1)
124 125	8/19 8/20 8/21	N N	TEX TEX	W6-0 L1-10	70-54 70-55	3rd 3rd	Off Day -5.5 -6.5	SALE (2-0) Lyles (6-10)	Dunning (5-8) RODRIGUEZ (9-7)	
126	8/22 8/23	D	TEX	W8-4 (11)	71-55	3rd	PPD to 8/23 -6.5	WHITLOCK (5-2)	Santana (2-3)	DODLES (44)
127 128 129	8/24 8/25 8/26	N N N	MIN MIN MIN	W11-9 L6-9 (10) W12-2	72-55 72-56 73-56	3rd 3rd 3rd	-6.5 -7.5 -7.0	TAYLOR (1-0) Colomé (4-4) SALE (3-0)	Jax (3-2) ROBLES (3-5) Gant (4-8)	ROBLES (11)
130 131	8/27 8/28	N D	at CLE at CLE	W4-3 W5-3 (10) L5-7	74-56 75-56	3rd 3rd	-7.0 -7.0	RODRIGUEZ (10-7) WHITLOCK (6-2)	Karinchak (7-4) Wittgren (2-7)	OTTAVINO (9) OTTAVINO (10)
132 133 134	8/29 8/30 8/31	D N N	at CLE at TB	L5-7 L1-6 L5-8	75-57 75-58 75-59	3rd 3rd 3rd	-8.0 -9.0 -10.0	Shaw (6-6) Patiño (4-3)	DAVÍS (0-2) PIVETTA (9-7)	Clase (19)
135 136	9/1 9/2	N N N	at TB at TB at TB	W3-2 W4-0	76-59 77-59	3rd 3rd	-9.0 -8.0	Yarbrough (8-4) WHITLOCK (7-2) RODRIGUEZ (11-7)	PEACOCK (0-1) Fairbanks (3-5) McClanahan (9-5)	Kittredge (5) OTTAVINO (11) RICHARDS (2)
137 138	9/3 9/4	N D	CLE	W8-5 W4-3	78-59 79-59	3rd 3rd	-8.0 -8.0	OTTAVINO (4-3) OTTAVINO (5-3)	Quantrill (4-3) Shaw (6-7)	WHITLOCK (2)
139 140 141	9/5 9/6 9/7	D D N	CLE TB TB	L5-11 L10-11 (10) L7-12	79-60 79-61 79-62	3rd 3rd 3rd	-8.0 -9.0 -10.0	Plesac (10-4) McHugh (6-1) Rasmussen (2-1)	CRAWFORD (0-1) WHITLOCK (7-3) RODRIGUEZ (11-8)	Clase (21)
142	9/8 9/9	N	TB	W2-1	80-62	2nd	-9.0 Off Day	RICHARDS (7-7)	Chargois (5-1)	ROBLES (12)
143 144	9/10 9/11	N N	at CWS	L3-4 W9-8	80-63 81-63 81-64	2nd 2nd	-9.0 -9.0	Rodón (12-5) WHITLOCK (8-3)	HOUCK (0-4) Wright Jr. (0-1)	Hendriks (34) TAYLOR (1)
145 146 147	9/12 9/13 9/14	D N N	at CWS at SEA at SEA	L1-2 L4-5 W8-4	81-65 82-65	3rd 4th 4th	-9.0 -9.0 -9.0	Kimbrel (4-4) Castillo (4-5) OTTAVINO (6-3)	WHITLOCK (8-4) BRASIER (1-0) Smith (2-4)	Steckenrider (9)
148	9/15 9/16	D	at SEA	W9-4 (10)	83-65	3rd	-8.5 Off Day	OTTAVINO (7-3)	Swanson (0-3)	
149 150 151	9/17 9/18 9/19	N D D	BAL BAL BAL	W7-1 W9-3 W8-6	84-65 85-65 86-65	2nd 2nd 2nd	-8.5 -7.5 -6.5	SALE (4-0) HOUCK (1-4) SAWAMURA (5-1)	Akin (2-10) Baumann (1-1) Greene (1-1)	RICHARDS (3)
152	9/20 9/21 9/22	N	NYM	W6-3	87-65	2nd	-6.0	BRASIER (1-1)	Stroman (9-13)	(0)
153 154	9/23 9/24	N N	NYM	W12-5 L3-8	88-65 88-66	2nd 2nd	-6.0 Off Day -7.0	SALE (5-0) Cole (16-8)	Walker (7-11) EOVALDI (10-9)	
155 156	9/25 9/26	D N	NYY NYY	L3-5 L3-6	88-67 88-68	T2nd 3rd	-8.0 -9.0	Severino (1-0) Green (10-7)	HOUCK (1-5) RICHARDS (7-8)	Chapman (29) Chapman (30)
157 158	9/27 9/28 9/29	N N	at BAL at BAL	L2-4 W6-0	88-69 89-69	3rd 3rd	Off Day -9.0 -9.0	Diplán (2-0) EOVALDI (11-9)	SALE (5-1) Lowther (1-3)	Sulser (8)
159 160	9/30 10/1	N N	at BAL at WSH	L2-6 W4-2	89-70 90-70	3rd 3rd	-9.0 -9.0	Wells (2-3) RODRIGUEZ (12-8)	PIVETTA (9-8) Rogers (2-2)	ROBLES (13) ROBLES (14)
161 162	10/2 10/3	D D	at WSH at WSH	W5-3 W7-5	91-70 92-70	T-2nd T-2nd	-9.0 -8.0	DAVIS (1-2) RODRIGUEZ (13-8)	Rainey (1-3) Finnegan (5-9)	ROBLES (14) PIVETTA (1)

2021 Statistical Breakdown

2021 Ma	jor Leag	ue Sta	ndin	gs
AL East	W-L	PCT	GB	Н

ZUZ I Maj	oi Ecug			,-							
AL East	W-L	PCT	GB	HOME	ROAD	vs. East	vs. Central	vs. West	RS	RA	DIFF
z-Tampa Bay	100-62	.617	-	52-29	48-33	51-25	19-13	15-19	857	651	206
w-Boston	92-70	.568	8.0	49-32	43-38	41-35	20-13	15-18	829	749	80
w-New York	92-70	.568	8.0	46-35	46-35	36-40	22-10	22-12	711	669	42
Toronto	91-71	.562	9.0	47-33	44-38	42-34	19-15	16-16	846	663	183
Baltimore	52-110	.321	48.0	27-54	25-56	20-56	10-24	15-17	659	956	-297
AL Central	W-L	PCT	GB	HOME	ROAD	vs. East	vs. Central	vs. West	RS	RA	DIFF
y-Chicago	93-69	.574	-	53-28	40-41	19-14	44-32	16-17	796	636	160
Cleveland	80-82	.494	13.0	40-41	40-41	13-21	43-33	15-17	717	727	-10
Detroit	77-85	.475	16.0	42-39	35-46	18-14	30-46	18-16	697	756	-59
Kansas City	74-88	.457	19.0	39-42	35-46	12-21	36-40	14-19	686	788	-102
Minnesota	73-89	.451	20.0	38-43	35-46	13-20	37-39	13-20	729	834	-105
AL West	W-L	PCT	GB	HOME	ROAD		vs. Central		RS	RA	DIFF
y-Houston	95-67	.586	-	51-30	44-37	18-13	19-16	49-27	863	658	205
Seattle	90-72	.556	5.0	46-35	44-37	19-15	15-17	47-29	697	748	-51
Oakland	86-76	.531	9.0	43-38	43-38	15-18	23-10	37-39	743	687	56
Los Angeles	77-85	.475	18.0	40-42	37-43	16-17	21-12	29-47	723	804	-81
Texas	60-102	.370	35.0	36-45	24-57	14-20	11-21	28-48	625	815	-190
NL East	W-L	PCT	GB	HOME	ROAD		vs. Central		RS	RA	DIFF
y-Atlanta	88-73	.547	-	42-38	46-35	45-31	22-12	15-16	790	656	134
Philadelphia	82-80	.506	6.5	47-34	35-46	41-35	20-14	13-19	734	745	-11
New York	77-85	.475	11.5	47-34	30-51	39-37	13-20	16-17	636	668	-32
Miami	67-95	.414	21.5	42-39	25-56	35-41	12-20	17-17	623	701	-78
Washington	65-97	.401	23.5	35-46	30-51	30-46	14-18	11-23	724	820	-96
NL Central	W-L	PCT	GB	HOME	ROAD	ve East	vs. Central	vs. West	RS	RA	DIFF
y-Milwaukee	95-67						47-29	23-12	738	623	115
		.586 556	- 5.0	45-36 45-36	50-31 45-36	17-14 17-16					34
w-St. Louis	90-72	.556	5.0	45-36	45-36	17-16	42-34	20-13	706	672	34 26
w-St. Louis Cincinnati	90-72 83-79	.556 .512	5.0 12.0	45-36 44-37	45-36 39-42	17-16 20-13	42-34 43-33	20-13 11-22	706 786	672 760	26
w-St. Louis Cincinnati Chicago	90-72 83-79 71-91	.556 .512 .438	5.0 12.0 24.0	45-36 44-37 39-42	45-36 39-42 32-49	17-16 20-13 13-21	42-34 43-33 35-41	20-13 11-22 17-15	706 786 705	672 760 839	26 -134
w-St. Louis Cincinnati	90-72 83-79	.556 .512	5.0 12.0	45-36 44-37	45-36 39-42	17-16 20-13	42-34 43-33	20-13 11-22	706 786	672 760	26
w-St. Louis Cincinnati Chicago	90-72 83-79 71-91	.556 .512 .438	5.0 12.0 24.0	45-36 44-37 39-42	45-36 39-42 32-49	17-16 20-13 13-21 17-17	42-34 43-33 35-41	20-13 11-22 17-15 11-21	706 786 705	672 760 839	26 -134
w-St. Louis Cincinnati Chicago Pittsburgh	90-72 83-79 71-91 61-101 W-L	.556 .512 .438 .377	5.0 12.0 24.0 34.0	45-36 44-37 39-42 37-44	45-36 39-42 32-49 24-57	17-16 20-13 13-21 17-17	42-34 43-33 35-41 23-53	20-13 11-22 17-15 11-21	706 786 705 609	672 760 839 833	26 -134 -224
w-St. Louis Cincinnati Chicago Pittsburgh	90-72 83-79 71-91 61-101 W-L o 107-55	.556 .512 .438 .377	5.0 12.0 24.0 34.0	45-36 44-37 39-42 37-44 HOME	45-36 39-42 32-49 24-57	17-16 20-13 13-21 17-17 vs. East	42-34 43-33 35-41 23-53 vs. Central	20-13 11-22 17-15 11-21 vs. West	706 786 705 609	672 760 839 833	26 -134 -224 DIFF
w-St. Louis Cincinnati Chicago Pittsburgh NL West z-San Francisco	90-72 83-79 71-91 61-101 W-L o 107-55	.556 .512 .438 .377 PCT .660	5.0 12.0 24.0 34.0 GB	45-36 44-37 39-42 37-44 HOME 54-27	45-36 39-42 32-49 24-57 ROAD 53-28	17-16 20-13 13-21 17-17 vs. East 21-11	42-34 43-33 35-41 23-53 vs. Central 20-14	20-13 11-22 17-15 11-21 vs. West 53-23	706 786 705 609 RS 804	672 760 839 833 RA 594	26 -134 -224 DIFF 210
w-St. Louis Cincinnati Chicago Pittsburgh NL West z-San Francisco w-Los Angele	90-72 83-79 71-91 61-101 W-L o 107-55 is 106-56	.556 .512 .438 .377 PCT .660 .654	5.0 12.0 24.0 34.0 GB	45-36 44-37 39-42 37-44 HOME 54-27 58-23	45-36 39-42 32-49 24-57 ROAD 53-28 48-33	17-16 20-13 13-21 17-17 vs. East 21-11 24-9	42-34 43-33 35-41 23-53 vs. Central 20-14 20-13	20-13 11-22 17-15 11-21 vs. West 53-23 50-26	706 786 705 609 RS 804 830	672 760 839 833 RA 594 561	26 -134 -224 DIFF 210 269
w-St. Louis Cincinnati Chicago Pittsburgh NL West z-San Francisco w-Los Angele San Diego	90-72 83-79 71-91 61-101 W-L 0 107-55 ss 106-56 79-83	.556 .512 .438 .377 PCT .660 .654 .488	5.0 12.0 24.0 34.0 GB - 1.0 28.0	45-36 44-37 39-42 37-44 HOME 54-27 58-23 45-36	45-36 39-42 32-49 24-57 ROAD 53-28 48-33 34-47	17-16 20-13 13-21 17-17 vs. East 21-11 24-9 15-18	42-34 43-33 35-41 23-53 vs. Central 20-14 20-13 16-17	20-13 11-22 17-15 11-21 vs. West 53-23 50-26 34-42	706 786 705 609 RS 804 830 729	672 760 839 833 RA 594 561 708	26 -134 -224 DIFF 210 269 21

w - Clinched Wild Card

2021 Wild Card Standings

	ea. a be		, ,				
AL	W-L	PCT.	GB	NL	W-L	PCT.	GA/GB
w-Boston	92-70	.568	-	w-Los Angeles	106-56	.654	+16.0
w-New York	92-70	.568	-	w-St. Louis	90-72	.556	-
Toronto	91-71	.562	-1.0	Cincinnati	83-79	.512	-7.0
Seattle	90-72	.556	-2.0	Philadelphia	82-80	.506	-8.0
Oakland	86-76	.531	-6.0	San Diego	79-83	.488	-11.0

w - Clinched Wild Card

x - Clinched Playoff Berth

y - Clinched Division

z - Clinched Division and Best Record in League

2021 Statistical Breakdown, Continued

Regular Season Breakdo	own
AL East Standing	T-2nd, -8.0
Home/Road	49-32/43-38
Day/Night	29-29/63-41
April/May/June	.17-10/15-11/18-10
July/August	13-12/12-16
September/October	14-11/3-0
vs. AL East	41-35
vs. AL Central	20-13
vs. AL West	15-18
vs. National League	16-4
vs. RH/LH starter	57-39/35-31
Leading after 6/7/8 innings.	69-9/66-10/75-2
Tied after 6/7/8 innings	10-5/15-3/8-6
Trailing after 6/7/8 innings	12-55/7-50/4-55

Red Sox score first	57-28
Opponents score first	35-42
Shutouts	7-5
Scoring less than 4 runs	10-52
Scoring 4 or more runs	82-18
Red Sox hit HR/hit 0 HR	
1-run/2-run games	26-18/16-13
Walk-offs	
Extra innings (home/road)	
Series openers/finales	33-20/30-23
Series W-L-T (home)	
Series W-L-T (road)	13-12-1
Series W-L-T (total)	27-19-7
Series sweeps (home/road)	8-2/6-2
Come-from-behind wins	47

Runs By Innings	1	2	3	4	5	6	7	8	9	10+	TOTAL
RED SOX	114	107	73	87	117	99	63	95	38	36	829
OPPONENTS	78	84	87	87	84	94	69	78	64	24	749

Pitching Breakdown

	IP	ERA	AVG
STARTERS	812.0	4.49	.267
RELIEVERS	607.0	3.99	.244

Catching Breakdown

	CS	SB	CS%	PB P	ICKOFF	S INN.	ER	ERA	GS
VÁZQUEZ	18	55	24.7	10	3	1,051.0	492	4.21	119
PLAWECKI	3	37	7.5	3	0	336.2	167	4.46	40
WONG	1	0	100.0	0	0	31.0	15	4.35	3

Red Sox Manager Challenges

TOTAL	OVERTURNED	CONFIRMED	STOOD	
31	19	1	11	

Outfield Assists (43)

Renfroe - 16	Martinez - 4	Santana - 1
Verdugo - 9	Cordero - 3	Schwarber - 1
Hernández - 8	Duran - 1	

Ejections (5)

Alex Cora - 4/15 at MIN (8th inning by HP umpire Jordan Baker)

Alex Cora - 6/3 at HOU (6th inning by HP umpire Lance Barrett)

Christian Arroyo - 6/18 at KC (9th inning by HP umpire Jim Wolf)

Will Venable - 7/17 at NYY (6th inning by 1B umpire Manny Gonzalez)

Kevin Plawecki - 7/17 at NYY (6th inning by HP umpire Jeff Nelson)

Walk-Off Wins (6)

4/6 vs. TB (J.D. Martinez 2-run double in 12th inning)

6/11 vs. TOR (Alex Verdugo RBI single in 9th inning)

6/14 vs. TOR (Rafael Devers RBI single in 9th inning)

7/22 vs. NYY (Hunter Renfroe sac fly in 10th inning)

8/23 vs. TEX (Travis Shaw grand slam in 11th inning)

9/4 vs. CLE (Alex Verdugo single in 9th inning)

2021 Home Run Notes

2021 Home Run Breakdown

Homers at Home:108	Solo Homers: 129	3-Run Homers:37
Homers on the Road:111	2-Run Homers:50	Grand Slams: 3

FIRST-INNING LEADOFF HOME RUNS (7)

Kiké Hernández - 4/19 vs. CWS (7th career leadoff HR) Kiké Hernández - 6/27 vs. NYY (8th career leadoff HR) Kiké Hernández - 6/28 vs. KC (9th career leadoff HR) Kiké Hernández - 7/1 vs. KC (10th career leadoff HR) Kiké Hernández - 7/9 vs. PHI (11th career leadoff HR) Kyle Schwarber - 9/3 vs. CLE (13th career leadoff HR) Kiké Hernández - 9/30 at BAL (12th career leadoff HR)

BACK-TO-BACK HOME RUNS (10)

Alex Verdugo & J.D. Martinez - 4/11 at BAL (3rd inn.)
J.D. Martinez & Xander Bogaerts - 4/30 at TEX (1st inn.)
Alex Verdugo & J.D. Martinez - 5/19 at TOR (1st inn.)
Xander Bogaerts & Danny Santana - 5/22 at PHI (6th inn.)
Rafael Devers & Hunter Renfroe - 6/15 at ATL (1st inn.)
J.D. Martinez & Hunter Renfroe - 7/21 at TOR (8th inn.)
Kiké Hernández & Jarren Duran - 8/4 at DET (5th inn.)
Bobby Dalbec & Danny Santana - 9/7 vs. TB (8th inn.)
Xander Bogaerts & Rafael Devers - 9/13 at SEA (8th inn.)
Hunter Renfroe & Bobby Dalbec - 10/1 at WSH (6th inn.)

2-HOME RUN GAMES (12)

Rafael Devers - 4/11 at BAL (7th career multi-HR game)
J.D. Martinez - 4/30 at TEX (17th career multi-HR game)
Hunter Renfroe - 6/28 vs. KC (13th career multi-HR game)
Kiké Hernández - 7/19 at TOR (6th career multi-HR game)
Rafael Devers - 7/23 vs. NYY (8th career multi-HR game)
Bobby Dalbec - 8/14 vs. BAL (1st career multi-HR game)
Hunter Renfroe - 8/24 vs. MIN (14th career multi-HR game)
Bobby Dalbec - 8/26 vs. MIN (2nd career multi-HR game)
Rafael Devers - 8/29 at CLE (9th career multi-HR game)
Bobby Dalbec - 9/7 vs. TB (3rd career multi-HR game)
Kyle Schwarber - 9/22 vs. NYM (14th career multi-HR game)
Rafael Devers - 10/3 at WSH (10th career multi-HR game)

3-HOME RUN GAMES (1)

J.D. Martinez - 4/11 at BAL (3rd career game with 3+ HR)

GRAND SLAMS (3)

Christian Arroyo - 6/16 at ATL (1st career grand slam) Hunter Renfroe - 7/19 at TOR (6th career grand slam) Travis Shaw - 8/23 vs. TEX (3rd career grand slam)

PINCH-HIT HOME RUNS (1)

Christian Arroyo - 6/16 at ATL (grand slam)

2021 Injured List

202 i inju	urea List			Games
Player	Injury	Placed on IL (Retro)	Reinstated	Missed
Kevin Plawecki	COVID-19 Related Injured List	2/17	3/7	0
Chris Sale	Recovering from TJ surgery	2/18, 60-day IL	8/14	118 (67-51)
Franchy Cordero	COVID-19 Related Injured List	2/22	3/30	0
Ryan Brasier	Left calf strain	4/1 (3/29), 60-day IL	9/1	134 (75-59)
Eduardo Rodriguez	Left elbow inflammation	4/1 (3/29)	4/8	6 (3-3)
J.D. Martinez	COVID-19 Related Injured List	4/10	4/11	1 (1-0)
Kiké Hernández	Right hamstring strain	5/7	5/18	10 (6-4)
Christian Arroyo	Left hand contusion	5/9 (5/7)	5/25	16 (10-6)
Nick Pivetta	COVID-19 Related Injured List	5/12	5/13	1 (0-1)
Garrett Whitlock	COVID-19 Related Injured List	5/15	5/16	1 (1-0)
Kevin Plawecki	Left hamstring strain	6/22 (6/21)	7/9	16 (11-5)
Christian Arroyo	Right knee contusion	6/24 (6/21)	7/5	13 (10-3)
Kyle Schwarber	Right hamstring strain	7/3	8/13	13 (3-10)
Eduard Bazardo	Right lat strain	7/5, 60-day IL	9/13	60 (28-32)
Danny Santana	Left quad strain	7/9 (7/7)	719	7 (2-5)
Matt Andriese	Right hamstring tendinitis	7/10	817	31 (14-17)
Marwin Gonzalez	Right hamstring strain	7/16 (7/13)	8/3	16 (8-8)
Christian Arroyo	Left hamstring strain	7/19	8/23	31 (14-17)
Danny Santana	Left groin strain	7/22	9/1	38 (17-21)
Hirokazu Sawamura	Right tricep inflammation	7/23 (7/20)	7/30	9 (6-3)
Darwinzon Hernandez	Right oblique strain	7/31 (7/30)	9/10	37 (17-20)
Matt Barnes	COVID-19 Related Injured List	8/3	8/4	1 (0-1)
Jarren Duran	COVID-19 Related Injured List	8/6	8/8	3 (1-2)
J.D. Martinez	COVID-19 Related Injured List	8/7	8/8	2 (1-1)
Josh Taylor	COVID-19 Related Injured List	8/15	8/17	1 (1-0)
Kiké Hernández	COVID-19 Related Injured List	8/27	9/7	11 (6-5)
Christian Arroyo	COVID-19 Related Injured List	8/27	9/21	22 (13-9)
Martín Pérez	COVID-19 Related Injured List	8/30	9/14	14 (6-8)
Matt Barnes	COVID-19 Related Injured List	8/30	9/17	16 (8-8)
Josh Taylor	COVID-19 Related Injured List	8/31	9/6	6 (4-2)
Hirokazu Sawamura	COVID-19 Related Injured List	8/31	9/13	12 (6-6)
Xander Bogaerts	COVID-19 Related Injured List	9/1	9/10	8 (5-3)
Yairo Muñoz	COVID-19 Related Injured List	9/1	-	28 (17-11)
Jarren Duran	COVID-19 Related Injured List	9/3	9/23	17 (11-6)
Nick Pivetta	COVID-19 Related Injured List	9/5	9/12	6 (2-4)
Danny Santana	COVID-19 Related Injured List	9/5	9/7	2 (0-2)
Jonathan Araúz	COVID-19 Related Injured List	9/10	9/23	11 (8-3)
Chris Sale	COVID-19 Related Injured List	9/10	9/17	6 (3-3)
Danny Santana	COVID-19 Related Injured List	9/11	-	19 (12-7)
Phillips Valdez	COVID-19 Related Injured List	9/12	-	18 (11-7)
Garrett Whitlock	Right pectoral strain	9/21 (9/20)	10/3	10 (5-5)
Josh Taylor	Low back strain	9/26 (9/23)	10/4	9 (4-5)
2021 Totals	25 Players	42 IL stints	780 Ga	mes Missed

2021 Transactions

- 1/18 Traded INF C.J. Chatham to the Philadelphia Phillies, in exchange for a player to be named later or cash considerations.
- 1/25 Acquired RHPs Adam Ottavino and Franklin German and cash considerations from the New York Yankees, in exchange for a player to be named later or cash considerations.
- 2/1 Dustin Pedroia announced his retirement from Major League Baseball.
- 2/2 Signed INF/OF **Kiké Hernández** to a 2-year contract through the 2022 season.
- 2/3 Signed RHP Garrett Richards to a 1-year contract for the 2021 season, with a club option for 2022... Designated RHP Joel Payamps for assignment.
- 2/10 Traded OF Andrew Benintendi and cash considerations to the Kansas City Royals, in exchange for OF Franchy Cordero and 2 players to be named later...Received minor league RHP Josh Winckowski and a player to be named later from the New York Mets.
- 2/12 Signed LHP Martín Pérez to a 1-year contract for the 2021 season, with a club option for 2022... Designated RHP Chris Mazza for assignment.. Added 12 non-roster invitees to the 2021 Spring Training roster: RHPs Matt Carasiti, Durbin Feltman, Franklin German, Daniel Gossett, Zac Grotz, Kaleb Ort, AJ Politi, Thaddeus Ward, Ryan Weber, and Josh Winckowski; LHPs Matt Hall and Kyle Hart; catchers Kole Cottam, Chris Herrmann, and Austin Rei; INFs Triston Casas, Chad De La Guerra, Jeter Downs, and Nick Yorke; and OFs Jarren Duran, Michael Gettys, and Yairo Muñoz.
- 2/16 Signed RHP Hirokazu Sawamura to a 2-year contract through the 2022 season, with a dual club/ player option for the 2023 season...Designated LHP Jeffrey Springs for assignment.
- 2/17 Acquired C Ronaldo Hernández and minor league INF Nick Sogard from the Tampa Bay Rays, in exchange for LHP Jeffrey Springs, RHP Chris Mazza, and cash considerations...Placed C Kevin Plawecki on the COVID-19 Related IL.
- 2/18 Claimed RHP **John Schreiber** off waivers from the Detroit Tigers...Placed LHP **Chris Sale** on the 60-day IL.

 2/22 Added C **Jett Bandy** to the 2021 Spring Training roster

 2/23 Added C **Jett Bandy** (Claimed PNP **Local Payments**)
- as a non-roster invitee...Claimed RHP Joel Payamps off waivers from the Toronto Blue Jays...Placed OF Franchy Cordero on the COVID-19 Related IL.
- 2/24 Signed INF/OF Marwin Gonzalez to a 1-year contract for the 2021 season...Designated RHP Marcus Walden for assignment.
- 2/27 Acquired minor league RHP Zach Bryant from the Chicago Cubs, completing the 8/31/20 trade for LHP Josh Osich.
- 3/1 Outrighted RHP Marcus Walden to Triple-A Worcester and added him to the 2021 Spring Training roster as a non-roster invitee.
- 3/5 Added OF Gilberto Jimenez to the 2021 Spring Training roster as a non-roster invitee.
- 3/7 Reinstated C Kevin Plawecki from the COVID-19 Related IL...Added INF/OF Danny Santana to the 2021 Spring Training roster as a non-roster invitee.
- 3/9 Reassigned 12 players to the minor leagues: catchers Roldani Baldwin and Austin Rei and RHPs Seth Blair, Matt Carasiti, Raynel Espinal, Durbin Feltman, Franklin German, Zac Grotz, Kaleb Ort, AJ Politi, Thaddeus Ward, and Josh Winckowski.
- 3/12 Optioned 4 players to the Alternate Training Site: 3B Hudson Potts, OFs Jeisson Rosario and Marcus Wilson, and RHP Connor Seabold...Reassigned 8 players to the minor leagues: C Jett Bandy, OF Gilberto Jimenez, INFs Chad De La Guerra and

- Jeter Downs, and pitchers Matt Hall, Kyle Hart, Caleb Simpson, and Ryan Weber.
- 3/13 Optioned 3 players to the Alternate Training Site: C Ronaldo Hernández, RHP Bryan Mata, and LHP Jay Groome...Reassigned INF Nick Yorke to the minor leaques.
- 3/16 Optioned 3 players to the Alternate Training Site: RHP Eduard Bazardo, RHP John Schreiber, and C/INF Connor Wong.
- 3/17 Optioned RHP Tanner Houck to the Alternate Training Site...Reassigned 7 players to the minor leagues: C Kole Cottam, RHP Daniel Gossett, LHP Stephen Gonsalves, 1B Josh Ockimey, 1B/3B Triston Casas, OF Jarren Duran, and INF/ OF Yairo Muñoz.
- 3/25 Optioned INF **Jonathan Araúz** to the Alternate Training Site.
- 3/26 Reassigned 6 players to the minor leagues: C Chris Herrmann, INF/OF Danny Santana, OFs César Puello and Michael Gettys, and RHPs Kevin McCarthy and Marcus Walden.
- 3/30 Reinstated OF Franchy Cordero from the COVID-19 Related IL...Designated RHP John Schreiber for assignment...Optioned INF Michael Chavis and RHP Colten Brewer to the Alternate Training Site.
- 4/1 Placed LHP Eduardo Rodriguez on the 10-day IL (retro to 3/29) with left elbow inflammation...Placed RHP Ryan Brasier on the 10-day IL (retro to 3/29) with a left calf strain...Recalled RHP Tanner Houck from the Alternate Training Site.
- 4/2 Outrighted RHP John Schreiber to the Alternate Training Site.
- 4/6 Optioned RHP Tanner Houck to the Alternate Training Site (post-game).
- 4/8 Reinstated LHP Eduardo Rodriguez from the 10-day IL.
- 4/10 Placed OF/DH J.D. Martinez on the COVID-19 Related IL...Recalled INF Michael Chavis from the Alternate Training Site.
- 4/11 Reinstated OF/DH J.D. Martinez from the COVID-19 Related IL...Optioned INF Michael Chavis to the Alternate Training Site.
- 4/14 Appointed RHP Eduard Bazardo as the club's 27th man for the doubleheader against the Twins... Returned Bazardo to the Alternate Training Site roster following the doubleheader.
- roster following the doubleheader.

 4/18 Appointed RHP **Tanner Houck** as the club's 27th man for the doubleheader against the White Sox...

 Returned Houck to the Alternate Training Site roster following the doubleheader.
- 5/3 Claimed RHP Brandon Brennan off waivers from the Seattle Mariners...Placed RHP Ryan Brasier on the 60-day IL.
- 5/7 Placed INF/OF **Kiké Hernández** on the 10-day IL with a right hamstring strain...Recalled INF/OF **Michael Chavis** from Triple-A Worcester.
- 5/9 Placed INF Christian Arroyo on the 10-day IL (retro to 5/7) with a left hand contusion...Recalled INF Jonathan Araúz from Triple-A Worcester.
- 5/12 Placed RHP **Nick Pivetta** on the COVID-19 Related IL (side effects from vaccination)...Recalled RHP **Eduard Bazardo** from Triple-A Worcester.
- 5/13 Reinstated RHP Nick Pivetta from the COVID-19 Related IL...Optioned RHP Eduard Bazardo to Triple-A Worcester.
- 5/15 Placed RHP Garrett Whitlock on the COVID-19 Related IL (side effects from vaccination)...Recalled RHP Colten Brewer from Triple-A Worcester.
- 5/16 Reinstated RHP Garrett Whitlock from the COVID-19 Related IL...Optioned RHP Colten Brewer to Triple-A Worcester...Optioned INF Jonathan Araúz to Triple-A Worcester (post-game).

2021 Transactions, Continued

- 5/18 Reinstated INF/OF Kiké Hernández from the 10-day IL. Selected INF/OF Danny Santana from Triple-A 5/21 Worcester...Designated RHP Austin Brice for assignment.
- 5/23 Optioned INF/OF Michael Chavis to Triple-A Worcester (post-game).
- Outrighted RHP 5/25 Austin Brice to Triple-A Worcester...Returned INF Christian Arroyo from his injury rehabilitation assignment with Triple-A Worcester and reinstated him from the 10-day IL.
- Optioned OF Franchy Cordero to Triple-A 5/26 Worcester (post-game).
- Recalled RHP Colten Brewer from Triple-A Worcester. 5/28 Optioned RHP Colten Brewer to Triple-A Worcester 6/2 (post-game).
- Acquired minor league RHPs Luis De La Rosa and 6/3 Grant Gambrell from the Kansas City Royals, as well as minor league OF Freddy Valdez from the New York Mets, completing the 2/10/21 trade for OF Andrew Benintendi...Designated RHP Colten **Brewer** for assignment.
- 6/7 Outrighted RHP Colten Brewer to Triple-A Worcester. Recalled RHP Brandon Brennan from Triple-A 6/10 Worcester...Optioned RHP Phillips Valdez to Triple-A Worcester.
- Selected RHP Ryan Weber from Triple-A Worcester... 6/13 Designated RHP Brandon Brennan for assignment.
- 6/14 Acquired RHP Yacksel Rios from the Seattle Mariners, in exchange for cash considerations...Designated RHP Ryan Weber for assignment...Recalled INF Michael Chavis from Triple-A Worcester.
- 6/15 Optioned INF Michael Chavis to Triple-A Worcester (post-game).
- 6/16 Outrighted RHP Brandon Brennan to Triple-A Worcester...Added RHP Yacksel Rios to the active major league roster...RHP Ryan Weber claimed off waivers by the Milwaukee Brewers.
- Placed C Kevin Plawecki on the 10-day IL (retro 6/22 to 6/21) with a left hamstring strain...Recalled C Connor Wong from Triple-A Worcester.
- Placed INF Christian Arroyo on the 10-day IL 6/24 (retro to 6/21) with a right knee contusion...Recalled INF/OF Michael Chavis from Triple-A Worcester.
- 7/5 Returned INF Christian Arroyo from his injury rehabilitation assignment with Triple-A Worcester and reinstated him from the 10-day IL...Optioned INF/OF Michael Chavis to Worcester...Reinstated RHP Eduard Bazardo from the minor league IL, recalled him from Worcester, and placed him on the 60-day IL with a right lat strain.
- 7/7 Optioned C Connor Wong to Triple-A Worcester (post-game)
- Reinstated C Kevin Plawecki from the 10-day IL... 7/9 Placed INF/OF Danny Santana on the 10-day IL with a left guad strain (retro to 7/7)...Recalled INF/ OF Michael Chavis from Triple-A Worcester.
- 7/10 Placed RHP Matt Andriese on the 10-day IL with right hamstring tendinitis...Selected RHP Austin Brice from Triple-A Worcester.
- 7/16 Selected OF Jarren Duran from Triple-A Worcester... Designated RHP Austin Brice for assignment... Placed INF/OF Marwin Gonzalez on the 10-day IL (retro to 7/13) with a right hamstring strain... Recalled RHP Tanner Houck from Worcester.
- Acquired minor league RHP Victor Santos from the Philadelphia Phillies, completing the 1/18 trade for INF C.J. Chatham...Outrighted RHP Austin Brice to Triple-A Worcester.
- 7/19 Placed INF Christian Arroyo on the 10-day IL with a left hamstring strain...Reinstated INF/OF Danny Santana from the 10-day IL.

- Placed INF/OF Danny Santana on the 10-day IL 7/22 with a left groin strain...Recalled OF/1B Franchy Cordero from Triple-A Worcester.
- 7/23 Placed RHP Hirokazu Sawamura on the 10-day IL (retro to 7/20) with right tricep inflammation...Recalled RHP Phillips Valdez from Triple-A Worcester.
- 7/28 Appointed C **Connor Wong** as the club's 27th man for the doubleheader against the Blue Jays...Optioned RHP Tanner Houck to Worcester (post-game).
- 7/29 Acquired OF **Kyle Schwarber** from the Chicago Cubs, in exchange for minor league RHP Aldo Ramirez... Designated RHP Brandon Workman for assignment.
- 7/30 Acquired RHP Hansel Robles from the Minnesota Twins, in exchange for minor league RHP Alex Scherff...Acquired LHP Austin Davis from the Pittsburgh Pirates, in exchange for INF/OF Michael Chavis...Recalled INF Jonathan Araúz from Triple-A Worcester...Reinstated RHP Hirokazu Sawamura from the 10-day IL...Optioned C Connor Wong to Worcester (post-game)
- 7/31 Placed LHP Darwinzon Hernandez on the 10-day IL with a right oblique strain...Added RHP Hansel **Robles** and LHP **Austin Davis** to the active roster. 8/3 Reinstated INF/OF Marwin Gonzalez from the 10day IL...Placed RHP Matt Barnes on the COVID-19 Related IL.
- 8/4 Reinstated RHP Matt Barnes from the COVID-19 Related IL...Optioned INF Jonathan Araúz to Triple-A Worcester.
- 8/6 Placed OF Jarren Duran on the COVID-19 Related IL... Recalled INF Jonathan Araúz from Triple-A Worcester. 8/7 Placed DH/OF J.D. Martinez on the COVID-19 Related IL...Recalled C Connor Wong from Triple-A Worcester... Appointed RHP Tanner Houck as the club's 27th man for the doubleheader against the Blue Jays...Returned
- Houck to the Worcester roster (post-game). 8/8 Placed OF Alex Verdugo on the paternity leave list...Optioned C Connor Wong to Triple-A Worcester...Reinstated OF/DH J.D. Martinez and OF Jarren Duran from the COVID-19 Related IL.
- 8/11 Placed C Christian Vázquez on the bereavement list... Recalled C Connor Wong from Triple-A Worcester.
- 8/12 Recalled RHP Tanner Houck from Triple-A Worcester... Optioned RHP Phillips Valdez to Worcester...Optioned Houck to Worcester (post-game).
- 8/13 Reinstated OF Kyle Schwarber from the 10-day IL...Reinstated OF **Alex Verdugo** from the paternity leave list...Designated INF/OF Marwin Gonzalez for assignment...Optioned RHP Yacksel Rios to Triple-A Worcester (post-game).
- Reinstated LHP Chris Sale from the 60-day IL... 8/14 Reinstated C Christian Vázquez from the bereavement list...Optioned C Connor Wong to Triple-A Worcester.
- 8/15 Placed LHP Josh Taylor on the COVID-19 Related IL...Recalled C Connor Wong from Triple-A Worcester...Claimed INF Travis Shaw off waivers from the Milwaukee Brewers...Optioned OF Franchy Cordero and Wong to Worcester (post-game).
- Added INF Travis Shaw to the active roster... 8/16 Released INF/OF Marwin Gonzalez.
- 8/17 Reinstated LHP Josh Taylor from the COVID-19 Related IL...Designated RHP Matt Andriese for assignment... Appointed RHP Tanner Houck as the club's 27th man for the doubleheader against the Yankees...Returned Houck to the Worcester roster (post-game).
- 8/19 Released RHP Matt Andriese.
- Reinstated INF Christian Arroyo from the 8/23 10-day IL...Optioned INF Jonathan Araúz to Triple-A Worcester...Optioned OF Jarren Duran to Worcester (post-game).
- 8/24 Recalled RHP **Tanner Houck** from Triple-A Worcester.

2021 Transactions, Continued

- 8/26 Placed OF Hunter Renfroe on the bereavement list... Recalled OF Jarren Duran from Triple-A Worcester.
- 8/27 Placed INF/OF Kiké Hernández and INF Christian Arroyo on the COVID-19 Related IL...Recalled INF Jonathan Araúz from Triple-A Worcester...Selected INF/OF Yairo Muñoz to the active major league roster from Worcester.
- 8/30 Placed LHP Martín Pérez and RHP Matt Barnes on the COVID-19 Related IL...Recalled RHP Phillips Valdez from Triple-A Worcester..Selected RHP Raynel Espinal from Worcester..Returned Espinal to the Worcester roster (post-game).
- 8/31 Selected RHP Brad Peacock to the active major league roster...Reinstated OF Hunter Renfroe from the Bereavement/Family Medical Emergency List... Selected LHP Stephen Gonsalves to the active major league roster from Triple-A Worcester...Placed RHP Hirokazu Sawamura and LHP Josh Taylor on the COVID-19 Related IL.
- 9/1 Placed SS Xander Bogaerts and INF/OF Yairo Muñoz on the COVID-19 Related IL...Selected INF Jack López and RHP John Schreiber from Worcester... Reinstated RHP Ryan Brasier from the 60-day IL and INF/OF Danny Santana from the 10-day IL.
- 9/2 Claimed INF Taylor Motter off waivers from the Colorado Rockies.
- 9/3 Placed OF Jarren Duran on the COVID-19 Related IL...Recalled C Connor Wong from Triple-A Worcester...Optioned Wong to Worcester (post-game). Added INF Taylor Motter to the active roster... Claimed RHP Geoff Hartlieb off waivers from the
- New York Mets and optioned him to Triple-A Worcester.
 Placed RHP Nick Pivetta and INF/OF Danny
 Santana on the COVID-19 Related IL...Selected
 RHP Kutter Crawford from Triple-A Worcester..
 Recalled OF Franchy Cordero from Worcester...
 Returned Crawford to Worcester (post-game).
- 9/6 Signed INF José Iglesias to a major league contract and added him to the active roster...Reinstated LHP Josh Taylor from the COVID-19 Related IL... Selected RHP Michael Feliz to the active major league roster...Returned INF Jack López and RHP John Schreiber to Triple-A Worcester.
- 9/7 Reinstated INF/OF Kiké Hernández and INF/OF Danny Santana from the COVID-19 Related IL... Optioned OF Franchy Cordero to Triple-A Worcester... Designated INF Taylor Motter for assignment.
- 9/10 Outrighted INF Taylor Motter to Triple-A Worcester... Placed INF Jonathan Araúz and LHP Chris Sale on the COVID-19 Related IL...Placed LHP Austin Davis on the Paternity Leave List...Reinstated SS Xander Bogaerts from the COVID-19 Related IL...Reinstated LHP Darwinzon Hernandez from the 10-Day IL... Selected RHP Kaleb Ort from Triple-A Worcester... Returned RHP Brad Peacock to the Worcester roster (post-game).
- 9/11 Recalled RHP Connor Seabold from Triple-A Worcester...Placed INF/OF Danny Santana on the COVID-19 Related IL...Selected INF Jack López from Triple-A Worcester...Optioned Seabold to Worcester (post-game).
- 9/12 Reinstated RHP Nick Pivetta from the COVID-19 Related IL...Placed RHP Phillips Valdez on the COVID-19 Related IL...Selected RHP Brad Peacock from Triple-A Worcester.
- 9/13 Reinstated LHP Austin Davis from the Paternity Leave List...Reinstated RHP Hirokazu Sawamura from the COVID-19 Related IL...Returned LHP Stephen Gonsalves and RHP Brad Peacock to the Triple-A Worcester roster...Reinstated RHP Eduard Bazardo from the 60-Day IL and optioned him to Worcester.

- 9/14 Reinstated LHP Martin Pérez from the COVID-19 Related IL...Returned RHP Kaleb Ort to the Triple-A Worcester roster.
- 9/17 Reinstated LHP Chris Sale and RHP Matt Barnes from the COVID-19 Related IL...Optioned RHP Ryan Brasier to Triple-A Worcester...Designated RHP Michael Feliz for assignment.
- 9/20 RHP **Michael Feliz** claimed off waivers by the Oakland A's.
- 9/21 Placed RHP Garrett Whitlock on the 10-Day IL with a right pectoral strain (retro to 9/20)...Recalled RHP Ryan Brasier from Triple-A Worcester...Reinstated INF Christian Arroyo from the COVID-19 Related IL...Returned INF Jack López to Worcester.
- 9/23 Reinstated OF Jarren Duran and INF Jonathan Araúz from the COVID-19 Related IL and optioned them to Triple-A Worcester...Designated RHPs Geoff Hartlieb and Yacksel Rios for assignment.
- 9/26 Outrighted RHPs Geoff Hartlieb and Yacksel Rios to Triple-A Worcester..Placed LHP Josh Taylor on the 10-Day IL with a low back strain (retro to 9/23)...Recalled RHP Eduard Bazardo from Worcester.
- 10/3 Reinstated RHP Garrett Whitlock from the 10-Day IL...Optioned RHP Eduard Bazardo to Triple-A Worcester.
- 10/6 Outrighted INF José Iglesias to the Triple-A Worcester roster...Reinstated INF/OF Yairo Muñoz from the COVID-19 Related IL and outrighted him to the Worcester roster.
- 10/8 Substituted RHP **Matt Barnes** for RHP **Garrett Richards** (left hamstring strain) on the ALDS roster.
- 10/21 Reinstated RHP Phillips Valdez from the COVID-19 Related IL...Designated OF Franchy Cordero for assignment.
- 11/5 Claimed OF **Tim Locastro** off waivers from the New York Yankees.
- 11/7 Exercised C Christian Vázquez's 2022 club option.
- 11/19 Selected INF Jeter Downs and RHPs Kutter Crawford and Josh Winckowski to the major league roster from Triple-A Worcester...Selected RHP Brayan Bello to the major league roster from Double-A Portland.
- 11/22 Exercised Manager **Alex Cora**'s club option for the 2023 and 2024 seasons.
- 11/27 Signed RHP **Michael Wacha** to a 1-year contract for the 2022 season.
- 11/30 Agreed to terms with RHP Ryan Brasier on a 1-year contract for the 2022 season...Did not tender a 2022 contract to OF Tim Locastro, who became a free agent.
- 12/1 Agreed to terms with C Kevin Plawecki on a 1-year contract for the 2022 season...Signed LHP Rich Hill to a 1-year contract for the 2022 season...Signed LHP James Paxton to a 1-year contract for the 2022 season, with a 2-year club option for the 2023-24 seasons; in the event the club does not exercise that option following the 2022 season, Paxton would have the right to exercise a conditional player option for the 2023 season...Acquired OF Jackie Bradley Jr. along with minor league INFs Alex Binelas and David Hamilton from the Milwaukee Brewers, in exchange for OF Hunter Renfroe.
- 12/8 Selected LHP Austin Lambright from the Kansas City Royals' High-A Quad Cities roster and RHP Brian Keller from the New York Yankees' Double-A Somerset roster in the Triple-A phase of the Rule 5 Draft.



OPPONENTS

The Red Sox and Yankees finished with identical 92-70 records in 2021, with Boston defeating New York in the AL Wild Card Game.



333 West Camden Street, Baltimore, MD 21201 | 410-685-9800

Series Facts (1954-2021)

All-Time Record vs. Baltimore	609-510 (306-252 home, 303-258 road)
All-Time Record at Camden Yards	153-100
All-Time Record at Fenway Park	306-252
Longest Red Sox Winning Streak	
Longest Orioles Winning Streak	
Most consecutive series won by Red Sox	
Most consecutive series won by Orioles	

Series Highs Since 1954 (Most Recent Occurrence) **Boston (in Boston)** Runs...... 19 (9/26/18) Hits22 (9/26/18) **Boston (in Baltimore)** Runs...... 19 (8/10/2018) Hits23 (2x, last: 8/2/2009) Orioles (in Boston) Runs...... 17 (9/27/1960) Hits21 (3x, last: 8/25/2017) **Orioles (in Baltimore)**

Runs...... 18 (4/26/2015)



Senior Director, Media Relations	Bob Beghtol
Series Facts (1901-2021)	
All-Time Record vs. Chicago	993-949-11 (570-402-7 home, 423-547-4 road)
All-Time Record at Guaranteed Rate Field	65-59
All-Time Record at Fenway Park	498-349-3
Longest Red Sox Winning Streak	
Longest White Sox Winning Streak	10 (2x, last: 8/2/1906-5/18/1907)
Most consecutive series won by Red Sox	
Most consecutive series won by White Sox	

333 West 35th Street, Chicago, IL 60616 | 312-674-1000

CHICAGO WHITE SOX

Guaranteed Rate Field

Progressive Field

Series Highs Since 1901 (Most Recent Occurrence) **Boston (in Boston)** Runs...19 (2x, last: 5/13/1947) Hits 23 (6/5/1929) Boston (in Chicago) Runs......21 (8/30/1970) Hits 22 (2x, last: 8/30/1970) White Sox (in Boston) Runs......22 (5/31/1970) Hits 25 (8/15/1922) White Sox (in Chicago) Runs......21 (6/26/1960) Hits 22 (6/26/1960)

2401 Officiallo Street, Clevelatiu, On 44113 210-420-4467					
Director, Baseball Information & Player RelationsBart Swain					
	(1901-2021)				
All-Time Record	vs. Cleveland	991-1,048-8 (537-485-5 home, 454-563-3 road)			
All-Time Record at Progressive Field55-5					
All-Time Record	at Fenway Park	472-429-4			
Longest Red So.	x Winning Streak	11 (2, last 9/7/1985-8/22/1986)			
Longest Guardi	ans Winning Streak				
Most consecutiv	ve series won by Red Sox				

2/01 Optorio Stroot Claveland OH ///115 | 216 //20 ///97

CLEVELAND GUARDIANS

Series Highs Since 1901 (Most Recent Occurrence) **Boston (in Boston)** Runs...... 18 (5/5/1930) Hits23 (3x, last: 5/5/1930) **Boston (in Cleveland)** Runs......24 (8/21/1986) **Guardians (in Boston)** Runs...19 (2x, last: 4/10/1977) **Guardians (in Cleveland)** Runs...... 27 (7/7/1923)

到	DETROIT TIGERS Comerica Park 2100 Woodward Avenue, Detroit, MI 48201 313-471-2000	
Director, Comn	nunications	Chad Crunk
_		

Series Facts (1901-2021)	
	18-980-13 (572-444-6 home, 476-536-7 road)
All-Time Record at Comerica Park	42-36
All-Time Record at Fenway Park	511-381-4
Longest Red Sox Winning Streak	11 (8/25/1989-4/11/1990)
Longest Tigers Winning Streak	10 (2, last 8/16/1927-5/6/1928)
Most consecutive series won by Red Sox	
Most consecutive series won by Tigers	

Hits24 (8/21/1986) Hits 24 (7/28/1925) Hits 25 (6/5/1930)

Series inglis since isor				
(Most Recent Occurrence)				
Boston (in Boston)				
Runs23 (6/18/1953)				
Hits 27 (6/18/1953)				
Boston (in Detroit)				
Runs18 (2x, last: 8/2/1956)				
Hits 22 (8/28/1947)				
Tigers (in Boston)				
Runs				
Hits 22 (6/13/1934)				
Tigers (in Detroit)				
Runs17 (3x, last: 7/28/1990)				
Hits 22 (5/9/1927)				

Series Highs Since 1901



501 Crawford Street, Houston, TX 77002 | 713-259-8000

Series Facts (1962-2021)

All-Time Record vs. Houston	34-29 (18-13 home, 16-16 road)
All-Time Record at Minute Maid Park	16-16
All-Time Record at Fenway Park	18-13
Longest Red Sox Winning Streak	7 (7/1/2011-4/28/2013)
Longest Astros Winning Streak	3 (3, last 5/31/2021-6/3/2021)
Most consecutive series won by Red Sox	4 (7/1/2011-7/13/2014)
Most consecutive series won by Astros	5 (9/7/18-present)

Series Highs Since 1962 (Most Recent Occurrence) **Boston (in Boston)**

Runs......12 (6/10/2021) Hits 17 (4/26/2013)

Boston (in Houston)

Runs......15 (8/6//2013) Hits 16 (2x, last: 4/24/2016)

Astros (in Boston)

Runs...12 (2x, last: 9/28/2017)

Hits 17 (3x, last: 6/9/2021) Astros (in Houston)

Runs....11 (2x, last 5/31/2021) Hits 14 (2x, last: 6/18/2017)



KANSAS CITY ROYALS

Kauffman Stadium 1 Royal Way, Kansas City, MO 64129 | 816-921-8000

Vice President, Communications...... Sam Mellinger Series Facts (1969-2021)

Series Highs Since 1969 (Most Recent Occurrence) **Boston (in Boston)** Runs...... 17 (5/28/1977) Hits 21 (8/14/1985) **Boston (in Kansas City)** Runs...... 22 (4/12/1994) Hits20 (2x, last: 5/8/1998) **Royals (in Boston)** Runs.....13 (5x, last: 6/1/2000) Hits 20 (5/28/2010) Royals (in Kansas City) Runs.....13 (4x, last: 8/2/1987) Hits 20 (8/2/1987)



LOS ANGELES ANGELS

Angel Stadium 2000 Gene Autry Way, Anaheim, CA 92806 | 714-940-2000

Series Facts (1961-2021)

All-Time Record vs. Los Angeles	353-312-1 (197-139-1 home, 156-173 road)
All-Time Record at Angel Stadium	140-144
All-Time Record at Fenway Park	197-139-1
Longest Red Sox Winning Streak	
Longest Angels Winning Streak	9 (2, last 5/4/2011-6/8/2013)
Most consecutive series won by Red Sox	5 (9/15/2009-4/24/2011)
Most consecutive series won by Angels	4 (8/25/1961-6/28/1962)

Series Highs Since 1961 (Most Recent Occurrence)

Boston (in Boston) Runs.....17 (2x, last: 5/3/2010)

Hits20 (5/3/2010) Boston (in Anaheim)

Runs...... 16 (7/21/1984) Hits 20 (7/21/1984)

Angels (in Boston) Runs......21 (7/2/2016) Hits26 (6/20/1980)

Angels (in Anaheim) Runs...13 (3x, last: 8/18/2005) Hits 19 (9/22/1965)



MINNESOTA TWINS

1 Twins Way, Minneapolis, MN 55403 | 612-659-3400

Carine Facts (Cines 4004 2024)

Series racts (Since 1901-2021)	
All-Time Record vs. Minnesota	321-316 (185-135 home, 136-181 road)
All-Time Record at Target Field	20-14
All-Time Record at Fenway Park	185-135
Longest Red Sox Winning Streak	
Longest Twins Winning Streak	
Most consecutive series won by Red Sox	6 (5/30/1975-6/14/1976)
Most consecutive series won by Twins	6 (5/25-9/12/1965)

Series Highs Since 1961 (Most Recent Occurrence) Boston (in Boston) Runs...... 18 (7/9/2008) Hits23 (7/9/2008) Boston (in Minnesota) Runs...... 17 (5/7/2017) Hits 18 (3x, last: 4/24/2012) Twins (in Boston)

Runs...... 17 (5/25/1965) Hits24 (5/25/1977)

Twins (in Minnesota) Runs...... 21 (5/20/1994)



One East 161st Street, Bronx, NY 10451 | 718-293-4300

Vice President, Communications & Media Relations.......................Jason Zillo

Series Facts (1903-2021)

All-Time Record vs. New York1,0	07-1,221-14 (555-561-7 home, 452-660-7 road)
All-Time Record at Current Yankee Stadium.	49-70
All-Time Record at Fenway Park	505-500-4
Longest Red Sox Winning Streak	
Longest Yankees Winning Streak	12 (3, last 9/7/2019-9/10/2020)
Most consecutive series won by Red Sox	7 (10/3/1911-9/26/1912)
Most consecutive series won by Yankees	21 (9/28/1930-6/6/1933)

Hits 22 (5/22/1928)



OAKLAND ATHLETICS

RingCentral Coliseum 7000 Coliseum Way, Oakland, CA 94621 | 510-638-4900

 Director, Baseball Communications.
 Mark Ling

 Series Facts (1968-2021)
 All-Time Record vs. Oakland
 303-250 (177-98 home, 126-152 road)

 All-Time Record at Oakland Coliseum
 125-151

 All-Time Record at Fenway Park
 177-98

 Longest Red Sox Winning Streak
 11 (7/10/1993-4/28/1994)

 Series Highs Since 1968 (Most Recent Occurrence) Boston (in Boston)

Runs...16 (2x, last: 5/20/1996) Hits21 (5/20/1996)



SEATTLE MARINERS

1250 First Avenue S., Seattle, WA 98134 | 206-346-4000

 All-Time Record at T-Mobile Park
 .45-53

 All-Time Record at Fenway Park
 .132-80

 Longest Red Sox Winning Streak
 .15 (5/4/1977-6/17/1978)

 Longest Mariners Winning Streak
 .5 (7/22/2006-8/27/2006)

 Most consecutive series won by Red Sox
 .6 (5/3/1977-6/18/1978)

 Most consecutive series won by Mariners
 .5 (5/29/1992-5/4/1993)

Hits18 (2x, last: 9/1/1991)

Mariners (in Boston)

Runs...15 (2x, last: 5/24/1995) Hits18 (2x, last: 7/20/2004)



TAMPA BAY RAYS

Tropicana Field One Tropicana Drive, St. Petersburg, FL 33705 | 727-825-3137

Director, Communications & Public Affairs......Devin O'Connell

Series Facts (1998-2021)

 Series Highs Since 1998 (Most Recent Occurrence) Boston (in Boston)

Runs......22 (7/23/2002) Hits21 (7/5/2007)



734 Stadium Drive, Arlington, TX 76011 | 817-273-5222

Vice President, Media Relations......Rich Rice

Series Facts (1972-2021)	
All-Time Record vs. Texas	248-234 (146-94 home, 102-140 road)
All-Time Record at Globe Life Field	1-3
All-Time Record at Fenway Park	146-94
Longest Red Sox Winning Streak	
Longest Rangers Winning Streak	
Most consecutive series won by Red Sox	6 (7/9/2004-4/5/2006)
Most consecutive series won by Rangers	5 (2, 8/24/1993-7/16/1995)

Series Highs Since 1972				
(Most Recent Occurrence)				
Boston (in Boston)				
Runs 19 (8/12/2008)				
Hits21 (2x, last: 7/4/2016)				
Boston (in Texas)				
Runs 17 (8/5/1997)				
Hits24 (8/5/1997)				
Rangers (in Boston)				
Runs 18 (4/17/2012)				
Hits 22 (6/11/2006)				
Rangers (in Texas)				
Runs 19 (8/1/2002)				
Hits 20 (8/1/2002)				



TORONTO BLUE JAYS

Rogers Centre 1 Blue Jays Way, Ste. 3200, Toronto, ON M5V 1J1, Canada | 416-341-1000

Director, Communications	Jessica Beard
Series Facts (1977-2021)	
All-Time Record vs. Toronto	379-304 (187-158 home, 192-146 road)
All-Time Record at Rogers Centre	143-111
All-Time Record at Fenway Park	187-158
Longest Red Sox Winning Streak	
Longest Blue Jays Winning Streak	
Most consecutive series won by Red Sox	6 (2, 4/24-9/13/2018)
Most consecutive series won by Blue Jays	7 (7/27/1987-6/4/1989)

Series Highs Since 1977 (Most Recent Occurrence) **Boston (in Boston)** Runs......18 (9/13/2011) Hits 22 (10/4/1980) **Boston (in Toronto)** Runs...16 (2x, last: 6/11/2011) Hits21 (2x, last: 7/2/2017) Blue Jays (in Boston) Runs......18 (6/13/2021) Hits22 (2x, last: 8/17/2008) Blue Jays (in Toronto) Runs...13 (2x, last: 9/24/2006) Hits 19 (2x, last: 6/1/2003)

ACTIVE OPPONENT LEADERS VS. RED SOX (REGULAR SEASON)					
RANK/PLAYER	AVG*	RANK/PLAYER	HR	RANK/PLAYER	RBI
 Whit Merrifield 		1. Evan Longoria		1. Robinson Canó	117
2. Brandon Lowe	357	2. Nelson Cruz	26	2. Evan Longoria	107
3. Luke Voit	351	3. Robinson Canó	25	3. Nelson Cruz	75
4. Carlos Correa	350	T4. Gary Sánchez	18	4. Brett Gardner	71
Freddie Freeman		T4. Teoscar Hernández	18	T5. 3 players	54
*Minimum 100 PA					
RANK/PLAYER	ERA*		W	RANK/PLAYER	
 David Robertson 	1.78	1. J.A. Happ	13	1. Scott Kazmir	166
2. Darren O'Day	2.45	2. David Price			
3. Blake Snell	2.59	T3. Alex Cobb	9	3. Chris Archer	129
4. Zack Britton	2.66	Scott Kazmir	9	4. J.A. Happ	128
5. J.A. Happ	2.82	T5. 3 players	7	5. Justin Verlander	105
*Minimum 50.0 IP					

ATLANTA BRAVES Truist Park

755 Battery Avenue SE, Atlanta, GA 30339 | 404-522-7630

Director, Baseball Communications......Jonathan Kerber

Series Facts (1997-2021)

All-Time Record vs. Atlanta	45-37 (18-23 home, 27-14 road)
All-Time Record at Truist Park	7-1
All-Time Record at Fenway Park	18-23
Longest Red Sox Winning Streak	6 (6/23/2012-5/29/2014)
Longest Braves Winning Streak	4 (4, last 8/31/2020-9/25/2020)
Most consecutive series won by Red Sox	
Most consecutive series won by Braves	4 (2, last 7/6/2001-7/4/2004)

Series Highs (Most Recent Occurrence) **Boston (in Boston)**

Runs......13 (5/19/2007-G1) Hits 18 (2x, last: 6/16/2015)

Boston (in Atlanta)

Runs...11 (2x, last: 4/26/2016) Hits 15 (2x, last: 9/27/2020)

Braves (in Boston) Runs......15 (8/30/1997)

Hits 19 (8/30/1997) **Braves (in Atlanta)**

Runs...... 10 (7/4/2004) Hits 15 (2x, last: 6/18/2007)



CHICAGO CUBS

Wrigley Field 1060 West Addison Street, Chicago, IL 60613 | 773-404-2827

Director, Media Relations......Jason Carr

Series Facts (1997-2021)	
All-Time Record vs. Chicago	
All-Time Record at Wrigley Field	3-3
All-Time Record at Fenway Park	4-5
Longest Red Sox Winning Streak	2 (2, last 6/16-17/2012)
Longest Cubs Winning Streak	3 (6/30-7/2/2016)
Most consecutive series won by Red Sox	
Most consecutive series won by Cubs	1 (2, last 6/30-7/2/2014)
•	

Series Highs (Most Recent Occurrence) **Boston (in Boston)** Runs...... 15 (5/20/2011) Hits 19 (5/20/2011) **Boston (in Chicago)** Runs...... 8 (6/12/2005) Hits 17 (6/12/2005) Chicago (in Boston) Runs...... 16 (7/2/2014) Hits 19 (7/2/2014) Chicago (in Chicago) Runs......14 (6/10/2005) Hits 20 (6/10/2005)



CINCINNATI REDS

Great American Ball Park 100 Joe Nuxhall Way, Cincinnati, OH 45202 | 513-765-7000

Vice President, Media Relations......Rob Butcher

Series Facts (1997-2021)	
All-Time Record vs. Cincinnati	12-1 (5-0 home, 7-1 road)
All-Time Record at Great American Ball Park	7-1
All-Time Record at Fenway Park	5-0
Longest Red Sox Winning Streak	9 (6/14/2008-present)
Longest Reds Winning Streak	1 (6/13/2008)
Most consecutive series won by Red Sox	5 (6/13/2005-present)
Most consecutive series won by Reds	N/A

Series Highs (Most Recent Occurrence) **Boston (in Boston)** Runs...... 10 (6/13/2005) Hits 16 (6/13/2005) **Boston (in Cincinnati)** Runs...... 9 (6/15/2008) Hits 13 (6/14/2008) Cincinnati (in Boston) Runs......3 (3x, last 5/7/2014) Hits 10 (5/6/2014) Cincinnati (in Cincinnati) Runs.....4 (4x, last: 9/24/2017) Hits 10 (8/13/2014)



MILWAUKEE BREWERS

American Family Field One Brewers Way, Milwaukee, WI 53214 | 414-902-4400

Senior Director, Media RelationsMike Vassallo

. . . . F. . . . /40C0 2024\

Series Facts (1969-2021)	
All-Time Record vs. Milwaukee	219-190 (118-88 home, 101-102 road)
All-Time Record at American Family Field	3-3
All-Time Record at Fenway Park	118-88
Longest Red Sox Winning Streak	
Longest Brewers Winning Streak	6 (7/31/1983-8/17/1983)
Most consecutive series won by Red Sox	4 (10/2/1987-7/31/1988)
Most consecutive series won by Brewers	5 (9/21/1981-9/30/1982)

Series Highs (Most Recent Occurrence)

Boston (in Boston) Runs.....15 (2x, last: 6/9/1984) Hits 19 (6/9/1984)

Boston (in Milwaukee) Runs...... 20 (9/6/1975) Hits27 (8/5/1979-G2)

Milwaukee (in Boston) Runs...... 19 (5/31/1980) Hits 22 (2x, last: 4/18/1983) Milwaukee (in Milwaukee) Runs...... 18 (4/12/1980)

Hits 21 (7/23/1990)

PITTSBURGH PIRATES

115 Federal Street, Pittsburgh, PA 15212 | 412-323-5000

Series Facts (1997-2021)

All-Time Record vs. Washington	8-7 (5-1 home, 3-6 road)
All-Time Record at PNC Park	3-6
All-Time Record at Fenway Park	5-1
Longest Red Sox Winning Streak	3 (4/3/2017-present)
Longest Pirates Winning Streak	3 (9/16-18/2014)
Most consecutive series won by Red Sox	
Most consecutive series won by Pirates	2 (6/24/2011-9/18/2014)

Series Highs (Most Recent Occurrence) Boston (in Boston)
Runs 8 (6/19/2005)
Hits 11 (6/17/2005)
Boston (in Pittsburgh)
Runs11 (6/4/2003-G1)
Hits16 (6/4/2003-G1)
Pittsburgh (in Boston)
Runs 5 (6/17/2005)
Hits 10 (6/18/2005)
Pittsburgh (in Pittsburgh)
Runs
Hits 15 (9/17/2014)



ST. LOUIS CARDINALS

Busch Stadium 700 Clark Street, St. Louis, MO, 63102 | 314-345-9600

Director, CommunicationsBrian Bartow Series Facts (1997-2021) All-Time Record at Current Busch Stadium3-2 Most consecutive series won by Red Sox......2 (5/16/2017-present)

Series Highs									
(Most Recent Occurrence)									
Boston (in Boston)									
Runs 13 (6/11/2003)									
Hits 19 (6/11/2003)									
Boston (in St. Louis)									
Runs 6 (5/16/2017)									
Hits 11 (5/17/2017)									
St. Louis (in Boston)									
Runs9 (2x, last: 6/21/2008)									
Hits 16 (6/22/2008)									
St. Louis (in St. Louis)									
Runs 9 (6/7/2005)									
Hits 12 (5/17/2017)									

ALL-TIME OPPONENT HOME RUN LEADERS AT FENWAY PARK (REG. SEASON)

PLAYER	HR	YEARS
Babe Ruth (L)	38	1920-1934
Mickey Mantle (S)	38	1951-1968
Harmon Killebrew	37	1954-1975
Al Kaline	30	1953-1974
Joe DiMaggio	29	1936-1951
Alex Rodriguez	29	1994-2016
Gus Zernial	28	1949-1959
Lou Gehrig (L)	27	1923-1939
Joe Gordon	27	.1938-1943/1946-1950

ACTIVE OPPONENT HR LEADERS AT FENWAY PARK (REG. SEASON)

PLAYER	HR
Evan Longoria	17
Robinson Canó (L)	15
Nelson Cruz	14
Teoscar Hernández	13
Justin Smoak (S)	10
Gary Sánchez	9
Manny Machado	
Carlos Correa, Josh Donaldson,	
Carlos Santana (S), and Mike Zunino	7

ALL-TIME OPPONENT BATTING **LEADERS AT FENWAY PARK**

Batting Leaders

Datting Leaders		
AVG (min. 100 AB)	.415	Tommy Harper
OBP (min. 100 PA)	.484	Tommy Harper
SLG (min. 100 AB)	.724	Frank Robinson
OPS (min. 100 PA)	1.188	Frank Robinson
Hits	218	Al Kaline
Runs	140	Lou Gehrig
Walks	126	Eddie Yost
Stolen bases	47	Rickey Henderson
Doubles	49	Al Kaline
Triples	17	Ty Cobb
HR	38	B. Ruth, M. Mantle
RBI	152	Lou Gehrig

ALL-TIME OPPONENT PITCHING LEADERS AT FENWAY PARK

Pitching Leaders		
Wins	19	Hooks Dauss
Strikeouts	186	Bob Feller
ERA (min. 100.0 IP)	1.72	Lefty Grove
Saves	36	Mariano Rivera

Year-by-Year Results vs. American League


		,												-9-	
YEAR	BAL	cws	CLE	DET	HOU	KC	LAA	MIL	MIN	NYY	OAK	SEA	ТВ	TEX	TOR
2021	13-6	3-4	4-2	3-3	2-5	5-2	3-3	-	5-2	10-9	3-3	4-3	8-11	3-4	10-9
2020	5-5		7 2	5-5		J 2	3-3		-	1-9	3-3	7.5	3-7	J 4	5-5
		- 5-2	3-3	5-2	2-4	5-1	4-3	-	3-3	5-14	4-3	4-3	7-12	4-3	
2019	12-7							-							11-8
2018	16-3	3-4	3-4	4-2	3-4	5-1	6-0	4.2*	4-3	10-9	2-4	4-3	11-8	6-1	15-4
2017	9-10	6-1	4-3	3-4	3-4	2-4	2-4	1-2*	5-2	8-11	3-4	3-3	11-8	5-1	13-6
2016	11-8	3-4	4-2	2-5	5-2	2-4	4-3	-	4-3	11-8	5-1	4-3	12-7	3-3	9-10
2015	8-11	3-4	2-4	4-2	2-4	4-3	2-5	-	2-5	8-11	5-1	4-3	9-10	2-5	10-9
2014	8-11	4-3	2-5	1-5	4-3	6-1	2-5	0-3*	4-2	7-12	3-4	1-5	9-10	4-2	7-12
2013	8-11	4-2	6-1	3-4	6-1	2-5	3-3	-	4-3	13-6	3-3	6-1	12-7	2-4	11-8
2012	5-13	6-2	5-3	5-5	-	4-3	0-6	-	4-3	5-13	1-8	5-4	9-9	2-6	7-11
2011	10-8	2-4	4-6	5-1	3-0*	5-3	6-2	2-1*	5-2	12-6	6-2	5-4	6-12	4-6	10-8
2010	9-9	1-6	4-4	3-3	-	4-3	9-1	-	3-2	9-9	4-5	7-3	7-11	4-6	12-6
2009	16-2	4-4	7-2	6-1	-	5-3	4-5	-	4-2	9-9	5-5	2-4	9-9	2-7	11-7
2008	12-6	4-3	5-1	5-2	1-2*	6-1	1-8	3-0*	4-3	9-9	6-4	6-3	8-10	9-1	9-9
2007	12-6	7-1	5-2	3-4	-	3-3	6-4	-	4-3	8-10	4-4	4-5	13-5	6-4	9-9
2006	15-3	4-2	3-4	3-3	-	4-5	3-3	-	1-5	8-11	3-7	4-6	10-9	5-4	7-12
2005	10-8	4-3	4-2	6-4	-	4-2	6-4	-	4-2	9-10	6-4	3-3	13-6	7-2	7-11
			3-4	6-1	-		5-4	-	2-4			5-4		4-5	
2004	9-10	4-2				4-2				11-8	8-1		14-5		14-5
2003	10-9	5-4	4-2	8-1	3-0*	5-1	6-3	2-1*	2-4	9-10	3-4	5-2	12-7	5-4	10-9
2002	13-6	2-4	5-4	5-4	-	4-2	4-3	-	3-3	9-10	6-3	4-5	16-3	4-3	13-6
2001	10-9	3-3	3-6	4-5	-	3-3	3-4	-	3-3	5-13	4-5	3-6	14-5	5-2	12-7
2000	7-5	7-5	6-6	7-5	-	4-6	4-5	-	8-2	6-7	5-5	5-5	6-6	7-3	4-8
1999	7-5	7-5	8-4	7-5	-	8-2	9-1	-	6-4	8-4	4-6	7-3	4-9	4-5	12-9
1998	6-6	7-5	8-3	5-5	-	8-3	5-6	-	5-6	5-7	9-2	7-4	9-3	6-5	5-7
1997	7-5	3-8	6-5	5-7	-	3-8	5-6	8-3	8-3	4-8	7-4	7-4	-	3-8	6-6
1996	6-7	6-6	1-11	12-1	-	3-9	8-4	7-5	6-6	7-6	8-5	7-6	-	6-6	8-5
1995	9-4	5-3	6-7	8-5	-	3-2	11-3	8-4	5-4	5-8	8-4	7-5		3-4	8-5
1994	2-4	2-4	3-7	4-2	-	4-2	7-5	5-5	1-8	3-7	9-3	6-6	-	1-5	7-3
1993	7-6	7-5	5-8	6-7	-	5-7	7-5	5-8	7-5	6-7	9-3	7-5	-	6-6	3-10
1992	5-8	6-6	6-7	4-9	-	7-5	8-4	5-8	3-9	7-6	5-7	6-6	-	4-8	7-6
1991	5-8	7-5	9-4	5-8	-	7-5	4-8	7-6	3-9	6-7	8-4	9-3	-	5-7	9-4
1990	9-4	6-6	9-4	8-5	-	4-8	7-5	5-8	4-8	9-4	4-8	8-4	-	5-7	10-3
1989	7-6	7-5	8-5	11-2	-	4-8	4-8	6-7	6-6	7-6	7-5	5-7	-	6-6	5-8
1988	9-4	7-5	8-5	6-7	-	6-6	8-4	10-3	7-5	9-4	3-9	6-6	-	8-4	2-11
1987	12-1	3-9	7-6	2-11	-	6-6	4-8	6-7	7-5	7-6	4-8	7-5	-	7-5	6-7
1986	9-4	7-5	10-3	7-6	-	6-6	5-7	6-6	10-2	5-8	7-5	8-4	-	8-4	7-6
1985	8-5	4-8-1	8-5	6-7	-	5-7	5-7	5-8	7-5	5-8	8-4	6-6	-	5-7	9-4
1984	7-6	7-5	10-3	7-6	-	3-9	9-3	9-4	6-6	7-6	7-5	4-8	-	5-7	5-8
1983	5-8	6-6	7-6	4-9	-	5-7	6-6	4-9	5-7	7-6	8-4	7-5	-	7-5	7-6
1982	9-4	4-8	6-7	8-5	-	6-6	7-5	4-9	6-6	7-6	8-4	7-5	-	10-2	7-6
1981	2-2	5-4	7-6	6-1	-	3-3	2-4	6-7	2-5	3-3	7-5	9-3	-	3-6	4-0
1980	5-8	6-4	7-6	8-5	-	5-7	9-3	6-7	6-6	3-10	9-3	7-5	-	5-7	7-6
													-		9-4
1979	5-8	5-6	6-7	8-5	-	8-4	5-7	8-4	9-3	5-8	9-3	8-4		6-6	
1978	8-7	7-3	7-8	12-3	-	4-6	9-2	10-5	9-2	7-9	5-5	7-3	-	3-7	11-4
1977	8-6	3-7	8-7	9-6	-	5-5	7-3	9-6	4-6	8-7	8-3	10-1	-	6-4	12-3
1976	11-7	6-6	9-9	14-4	-	3-9	7-5	12-6	7-5	7-11	4-8	-	-	3-9	-
1975	9-9	8-4	7-11	13-5	-	7-5	6-6	10-8	10-2	11-5	6-6	-	-	8-4	-
1974	8-10	8-4	9-9	11-7	-	4-8	4-8	10-8	6-6	11-7	8-4	-	-	5-7	-
1973	11-7	6-6	9-9	3-15	-	8-4	7-5	12-6	6-6	14-4	4-8	-	-	9-3	-
1972	11-7	6-6	8-7	5-9	-	6-6	8-4	11-7	4-8	9-9	9-3	-	-	8-4	-
1971	9-9	10-2	11-7	12-6	-	1-11	6-6	6-6	8-4	7-11	3-9	-	-	-	-
1970	5-13	8-4	12-6	9-9	-	7-5	5-7	5-7	7-5	10-8	7-5	-	-	-	-
1969	8-10	5-7	12-6	10-8	-	10-2	8-4	_	7-5	11-7	4-8	-	-	-	-
1968	9-9	14-4	10-8	6-12	-	-	9-9	-	9-9	10-8	8-10	-	-	-	-
1967	8-10	8-10	13-5	11-7	_	_	10-8	_	7-11	12-6	-	-	_		-
1966	6-12	11-7	7-11	8-10			9-9		6-12	8-10					-
1965	7-11	4-14	8-10	6-12	-	-	5-13	-	1-17	9-9	-	-	-	-	-
					-	-		-			-	-	-	-	-
1964	7-11	4-14	9-9	5-13			9-9	-	5-13	9-9		-		-	-
1963	11-7	8-10	10-8	9-9	-	-	9-8	-	7-11	6-12	-	-	-	-	-
1962	10-8	8-10	7-11	11-6	-	-	6-12	-	10-8	6-12	-	-	-	-	-
1961	7-11	9-9	5-13	8-10	-	-	11-7-1	-	11-7	5-13	-	-	-	-	-
1960	6-16	5-17	9-13	14-8	-	-	-	-	-	7-15	-	-	-	-	-
1959	14-8	8-14	8-14	11-11	-	-	-	-	-	13-9	-	-	-	-	-
1958	12-10	10-12	12-10	10-12	-	-	-	-	-	9-13-1	-	-	-	-	-
1957	14-8	8-14	12-10	10-12	-	-	-	-	-	8-14	-	-	-	-	-
1956	16-6	14-8	13-9-1	12-10	-	-	-	-	-	8-14	-	-	-	-	-
1955	14-8	9-13	11-11	13-9	-	-	-	-	-	8-14	-	-	-	-	-
1954	11-11	5-17	2-20-2	14-8	-	-	-	-	-	9-13	-	-	-	-	-
1953	-	6-16	13-9	13-9	-	-	-	-	-	10-11	-	-	-	-	-
1952	-	12-10	9-13	16-6	-	-	-	-	-	8-14	-	-	-	-	-
1951	-	11-11	8-14	12-10	-	-	-	-	-	11-11	-	-	-	-	-
1950	-	15-7	10-12	10-12	-	-	-	-	-	9-13	-	-	-	-	-
1949	-	17-5	8-14		-	-	-	-	-	9-13	-		-	-	-
1948	-	14-8	11-12	15-7	-	-	-	-	-	14-8	-	-	-	-	-
1947	-	16-6-1	9-13	12-10-1		-	-	-	-	9-13	-	-	-	-	-
1946	-	13-9	15-7	15-7-1	-	-	-	-	-	14-8	-		-	-	-

Year-by-Year Results vs. American League, Continued

YEAR	BAL	cws	CLE	DET	HOU	KC	LAA	MIL	MIN	NYY	OAK	SEA	TB	TEX	TOR
1945	-	9-13	11-11	12-10-1	-	-	-	-	-	6-16	-	-	-	-	-
1944	-	17-5	8-14	10-12-2	-	-	-	-	-	11-11	-	-	-	-	-
1943	-	8-14	12-10	11-11-1	-	-	-	-	-	5-17-1	-	-	-	-	-
1942	-	13-8	14-8	15-7	-	-	-	-	-	12-10	-	-	-	-	-
1941	-	16-6	9-13	11-11	-	-	-	-	-	9-13-1	-	-	-	-	-
1940	-	11-11	8-14	11-11	-	-	-	-	-	9-13	-	-	-	-	-
1939	-	8-14	11-11	10-12	-	-	-	-	-	11-8-1	-	-	-	-	-
1938	-	12-6	12-10	10-12	-	-	-	-	-	11-11-1	-	-	-	-	-
1937	-	10-12	11-11	12-10-1	-	-	-	-	-	7-15	-	-	-	-	-
1936	-	12-10	9-13	13-9	-	-	-	-	-	7-15-1	-	-	-	-	-
1935	-	13-9	9-13	9-13	-	-	-	-	-	9-12	-	-	-	-	-
1934	-	11-10	9-13	8-14	-	-	-	-	-	10-12	-	-	-	-	-
1933	-	11-7	9-13-1	11-11	-	-	-	-	-	8-14	-	-	-	-	-
1932	-	12-10	7-15	6-16	-	-	-	-	-	5-17	-	-	-	-	-
1931	-	12-10-1	6-16	12-10	-	-	-	-	-	6-16	-	-	-	-	-
1930	-	13-9	7-15	8-14	-	-	-	-	-	6-16	-	-	-	-	-
1929	-	11-11	9-13	8-14	-		-	-	-	5-17	-		-	-	-
1928	-	10-12	9-13	7-15	-	-	-	-	-	6-16	-	-	-	-	-
1927	-	11-11	15-7	5-17	-	-	-	-	-	4-18	-	-	-	-	-
1926	-	6-16	6-16	7-15	_	-	_	-	_	5-17	-	_	-	_	-
1925	-	9-13	7-15	5-17	-	-	-	-	-	9-13	-	_	-	-	-
1924	-	10-12	14-8	6-16	-	-	-	-	-	5-17-1	-	_	-	-	-
1923	-	9-13	10-12	10-12-1	-			_	_	8-14	-		_	_	-
1922	-	10-12	6-16	5-17	-	-	-	-	-	13-9	-	-	-	-	-
1921	-	15-7	8-14	15-7	-			_	_	7-15	-	-	_	_	-
1920	-	12-10	6-16	13-9	-	-	-	-	-	9-13	_	_	-	-	_
1919	-	9-11	4-15	9-11	-	_	_	_	_	10-9	_		_	_	
1918	-	12-7	10-10	13-5	_	_	_	_	_	6-11	_	_	_	_	-
1917	-	10-12-1		9-12	-	_	_	_	-	13-9-1	-	-	_	_	_
1916	-	14-8	15-7	14-8	-	-	-	_	-	11-11	_	_	_	-	_
1915	_	12-10	16-4	14-8	-	_		_	-	10-12	-		_		
1914	-	13-9	16-6	15-7-1						11-11	_				
1913	-	10-11	8-13	13-7-1	-	-	_	_	-	14-6-1	-	-	_	-	
1912	-	16-6-1	11-11-11							19-2					
1911	-	11-11	11-11	10-12	-	-			-	12-10	-	-			
1910	-	10-12	14-8-3	12-10	-	-	-	-	-	9-13-1	-	-	-	-	-
1909	-	13-9-1	14-8-3	9-13	-	-	-	-	-	13-9	-	-	-	-	-
1909	-	6-16-1	10-12	11-11	-	-	-	-	-	12-10	-	-	-	-	-
	-				-	-	-	-	-		-	-	-	-	-
1907 1906	-	10-11-3 4-18	8-14	6-16 10-12	-	-	-	-	-	8-12-1 5-17-1	-	-	-	-	-
					-	-	-	-	-		-	-	-	-	-
1905	-	6-16-1 13-9	14-8	10-12 16-6	-	-	-	-	-	13-8	-	-	-	-	_
1904			9-13		-	-	-	-	-	12-10-2		-	-	-	
1903	-	14-6	12-8	10-9-1	-	-	-	-	-	13-7	-	-	-	-	_
1902	-	12-8	6-14	11-7-1	-	-	-	-	-	-	-	-	-	-	-
1901	-	12-8	12-6	9-11-1	-	-	-	-	-	4007	-	-	-	-	-
Totals	609-	993-	991-	1048-	34-	250-	353-	219-	321-	1007-	303-	250-	232-	248-	379-
	510	949- 11	1048- 8	980- 13	29	239	312- 1	190	316	1221- 14	250	186	189	234	304

Year-by-Year Results in Interleague Play

YEAR	ARI	ATL	CHC	CIN	COL	HOU	LAD	MIA	MIL	NYM	PHI	PIT	SDP	SFG	STL	WSH	Total
2021	-	3-1	-	-	-	-	-	3-0	-	4-0	3-3	-	-	-	-	3-0	16-4
2020	-	2-4	-	-	-	-	-	2-1	-	2-2	2-2	-	-	-	-	2-1	10-10
2019	1-2	-	-	-	3-1	-	1-2	-	-	-	2-2	-	2-1	1-2	-	-	10-10
2018	-	5-1	-	-	-	-	-	4-0	-	2-1	2-2	-	-	-	-	3-0	16-4
2017	-	-	2-1	3-0	-	-	-	-	1-2	-	3-1	3-0	-	-	4-0	-	16-4
2016	3-0	3-1	-	-	2-1	-	1-2	-	-	-	-	-	2-1	3-1	-	-	14-6
2015	-	2-2	-	-	-	-	-	2-2	-	2-1	5-1	-	-	-	-	2-1	13-7
2014	-	4-0	0-3	4-0	-	-	-	-	0-3	-	-	0-3	-	-	1-2	-	9-11
2013	2-1	-	-	-	3-1	-	2-1	-	-	-	2-2	-	3-0	2-1	-	-	14-6
2012	-	2-1	2-1	-	-	-	-	5-1	-	-	2-1	-	-	-	-	0-3	11-7
2011	-	-	2-1	-	-	3-0	-	-	2-1	-	1-2	1-2	1-2	-	-	-	10-8
2010	3-0	-	-	-	1-2	-	3-0	-	-	-	4-2	-	-	2-1	-	-	13-5
2009	-	4-2	-	-	-	-	-	2-1	-	1-2	2-1	-	-	-	-	2-1	11-7
2008	2-1	-	-	2-1	-	1-2	-	-	3-0	-	2-1	-	-	-	1-2	-	11-7
2007	2-1	4-2	-	-	1-2	-	-	-	-	-	-	-	2-1	3-0	-	-	12-6
2006	-	3-0	-	-	-	-	-	2-1	-	3-0	5-1	-	-	-	-	3-0	16-2
2005	-	2-1	1-2	3-0	-	-	-	-	-	-	3-0	2-1	-	-	1-2	-	12-6
2004	-	1-2	-	-	1-2	-	2-1	-	-	-	2-1	-	2-1	1-2	-	-	9-9
2003	-	-	-	-	-	3-0	-	2-1	2-1	-	1-2	2-1	-	-	1-2	-	11-7
2002	0-3	1-5	-	-	2-1	-	0-3	-	-	-	-	-	2-1	-	-	-	5-13
2001	-	3-3	-	-	-	-	-	2-1	-	1-2	2-1	-	-	-	-	2-1	10-8
2000	-	2-4	-	-	-	-	-	2-1	-	2-1	0-3	-	-	-	-	3-0	9-9
1999	-	2-4	-	-	-	-	-	2-1	-	1-2	1-2	-	-	-	-	0-3	6-12
1998	-	2-1	-	-	-	-	-	2-1	-	1-2	1-3	-	-	-	-	3-0	9-7
1997	-	0-3	-	-	-	-	-	1-2	8-3	2-1	3-0	-	-	-	-	0-3	6-9
Totals	13-8	45-37	7-8	12-1	13-10	7-2	9-9	31-13	16-10	21-14	48-33	8-7	14-7	12-7	8-8	23-13	279- 184



Ted Williams won his second Triple Crown 75 years ago in 1947, batting .343 with 32 HR and 114 RBI.

The History of the Red Sox

9 WORLD SERIES TITLES: 1903, 1912, 1915, 1916, 1918, 2004, 2007, 2013, 2018

14 AL PENNANTS: 1903, 1904, 1912, 1915, 1916, 1918, 1946, 1967, 1975, 1986, 2004, 2007, 2013, 2018

10 AL EAST TITLES: 1975, 1986, 1988, 1990, 1995, 2007, 2013, 2016, 2017, 2018

8 AL WILD CARD BERTHS: 1998, 1999, 2003, 2004, 2005, 2008, 2009, 2021

Boston is one of only four remaining charter members of the American League, which was formed in 1901. The Red Sox franchise won five of Major League Baseball's 15 World Series championships from 1903-1918 and has seen similar success of late, adding four titles in a 15-year span from 2004-18. Along the way, Boston has been at the center of some of the game's greatest moments and served as a home to some of its most accomplished players. Playing their home games at "America's Most Beloved Ballpark," the Red Sox have called Fenway Park home since 1912, making it baseball's oldest venue and one of the most famous landmarks in all of sports. Thirty-seven former Red Sox have been enshrined in the National Baseball Hall of Fame for their playing careers, from legends like Cy Young and Babe Ruth, to Ted Williams, the greatest hitter who ever lived. In one of the franchise's signature moments, the Red Sox rallied for the biggest comeback in baseball history in 2004, defeating the New York Yankees in the ALCS after trailing in the series, three games to none. In 2013, the Red Sox demonstrated how important a role they can play in their community, using yet another World Series championship to help a city heal after the tragic events of the Boston Marathon bombing. Boston has since showed no sign of slowing down, most recently claiming three consecutive AL East titles from 2016-18 and capping off the 2018 season—which featured a franchise-record 108 regular-season victories—with the ninth World Series championship in the club's history.

How They Became the "Red Sox"

The Boston American League Base Ball Club was officially known as the Americans, but also known by the media as the Somersets—after owner Charles Somers—as well as the Plymouth Rocks, Speed Boys, Puritans, and Pilgrims. These various names were applied until December 18, 1907, when the current name "Red Sox" was adopted. The origin of this name is traced to the Boston Red Stockings of the powerful National League in the 1870s and 1880s. In 1907, the Red Stockings (who later became the Braves) abandoned the red hosiery they customarily wore, as Manager Fred Tenney believed that the red dye in the socks could possibly cause infection in spike wounds. Red Sox Owner John I. Taylor stated, "From now on we'll wear red stockings, and I'm grabbing that name Red Sox!"

The Early Years (1901-1938)

The Boston Americans didn't need long to cement their status as a serious contender. In 1903, the team finished in first place with a 91-47 record and earned a berth in Major League Baseball's first ever World Series against the Pittsburg Pirates of the more established National League. Boston won the best-of-nine series, five games to three, in only its third year of existence, causing such an embarrassment that the National League refused to participate in the World Series the following year when the Americans repeated



Cy Young pitched the first perfect game of the modern era in 1904.

as AL champions. During that 1904 season, Boston went 95-59 and saw **Cy Young** pitch the first perfect game of the modern era on May 5. In the latter half of the decade, Young continued to dominate, throwing a no-hitter in New York in 1908 on the way to his 511 career wins, still the most in MLB history.

When **Fenway Park** opened in **1912**—replacing Huntington Avenue Grounds as the Red Sox' home ballpark—a decade of dynasty began. The new park, named after its location in the Fenway area of Boston, opened April 20, 1912, with the Red Sox taking a 7-6, 11-inning decision from the New York Highlanders (Yankees). With a 105-47 record that season, the Sox headed for the World Series and defeated the Giants, four games to three with one tie. The Red Sox picked up a young left-handed pitcher in **1914** by the name of **George Herman "Babe" Ruth**, who would figure prominently in the team's World Series dynasty of the next several years. The Sox went to the World Series three more times in the decade, winning in **1915**, **1916**, and **1918**. Ruth was the hero in 1916, with a 23-12

regular-season record and a 1.75 ERA. In Game 2 of the World Series that year, Ruth pitched a 14-inning, complete-game, 2-1 win against Brooklyn. In 1918, Ruth extended his streak to 29.2 consecutive scoreless World Series innings, a record that stood until 1961, and also tied for the league lead with 11 home runs.

After Sox owner **Harry Frazee** sold Ruth and most of his best players to the Yankees, the "Roaring Twenties" were anything but for the Red Sox. To add to difficulties on the field, Fenway Park itself suffered a setback. On May 8, 1926, fire roared through the ballpark, destroying much of the left-field bleacher sections. Then-owner Bob Quinn could not afford to rebuild the sections, and the difficult decade for the Sox continued. When 30-year-old millionaire **Tom Yawkey** bought the club in 1933, his first order of business was to rebuild the fire-scarred stadium. Ironically, on January 5, 1934, during construction of the new Fenway Park, another fire raged through and destroyed much of the progress. The Red Sox fielded far better teams in the 1930s than they had in the decade prior, and also saw attendance figures increase, especially after Fenway was refurbished. On August 12, 1934, 46,766 fans attended Ruth's farewell game at Fenway, spilling out onto the field.

The Ted Williams Era (1939-1960)

1939 brought forth a new era in Red Sox baseball, when **Ted Williams** began his legendary career at only 20 years old. That season, the Red Sox had five future Hall of Famers on the roster in Williams, Joe Cronin. Jimmie Foxx, Lefty Grove, and Bobby Doerr. The early 1940s featured several individual milestones, highlighted by Williams batting .406 in 1941 and winning the Triple Crown in 1942, as well as Grove earning his 300th victory. After winning only 71 games in 1945, the Sox claimed the 1946 pennant by a comfortable 12-game margin with 104 wins before falling to the St. Louis Cardinals in seven games in the World Series. Fenway also played host to the 1946 All-Star Game, in which Williams went 4-for-4 with two home runs. Coming off the AL pennant year, Williams won a second Triple Crown in 1947. Lights were also installed that season to start the era of night baseball at Fenway. Despite collecting 96 wins in 1948 and 1949, the Sox finished both seasons one game out of first place.

By the end of the 1940s, Williams had established himself as one of the greatest players in baseball. He had played eight major league seasons through 1949—missing the 1943-45 seasons to serve in **World War II**—and in that time he earned two MVP awards, two Triple Crowns, four RBI titles, four home run titles, and four batting titles. Along with Williams and Doerrone of the game's greatest second basemen—the Red Sox' impressive core featured standout center fielder **Dom DiMaggio** and shortstop **Johnny Pesky**, with the four players forming a special bond that would one day be the inspiration for a statue outside of Fenway Park titled, "Teammates." Doerr and Williams would end up in the National Baseball Hall of Fame, while DiMaggio was a seven-time All-Star and Pesky spent 61 seasons in the Red Sox organization in various capacities.

The 1950s brought more offensive prowess for the Sox, with the 1950 club featuring perhaps the best-hitting Red Sox team ever. Ted Williams began his Hall of Fame Boston hit .302 as a team and scored 1,027 runs—both franchise records that still stand today—as Billy Goodman won the bat-



career with the Red Sox in 1939.

ting championship (.354) and helped the team post a 94-60 record, the club's best mark of the decade. For the second time in his career, Williams put off baseball for military service, this time in the Korean War in 1952 and 1953. Upon his return, Williams continued his usual impressive hitting with a tremendous league-leading .388 batting average and 38 home runs in 1957, followed by a second straight batting title with a .328 average at the age of 40 in 1958. Meanwhile, Jackie Jensen won the RBI title in 1955 (tied), 1958, and 1959, and was named American League MVP in 1958. On July 21, 1959, infielder Pumpsie Green made his debut as the first Red Sox African-American major leaguer, a day that was recognized as a "Memorable Red Sox Moment" during the club's 2018 Hall of Fame induction ceremonies.

The end of the 1950s also brought the end of the Williams era in Red Sox history. "Teddy Ballgame" hit his 521st and final home run into the Red Sox bullpen in his final major league at-bat on September 28, 1960. The spot he vacated in left field was filled in 1961 by rookie Carl Yastrzemski, who would later match some of Williams' feats as part of an illustrious 23-year career, all spent with the Red Sox en route to being enshrined in the National Baseball Hall of Fame.

The Birth of Red Sox Nation (1961-2001)

The early years of the post-Williams era featured several noteworthy accomplishments, including no-hitters by **Earl Wilson** and **Bill Monbouquette** in **1962**, as well as Yastrzemski's first batting title in **1963**. **Dave Morehead** added another no-hitter in **1965**, but that season the Sox had their worst record of the decade, losing 100 games. After finishing in ninth place in **1966** with 90 losses, the Red Sox overcame 100-to-1 odds to win the **"Impossible Dream"** pennant in **1967** with a 92-70 record. Though they did not win the World Series, that season lives on as one of the greatest in Red Sox history, beginning a stretch of 16 consecutive winning seasons (1967-82), which is still a club record. During that magical 1967 season, **Jim Lonborg** won 22 games and the Cy Young Award, while Yastrzemski won the Triple Crown and was named MVP of the American League.

While Yastrzemski and Massachusetts native **Tony Conigliaro** helped carry the Red Sox into the 1970s, a young catcher and New England native by the name of **Carlton Fisk** made his mark by unanimously winning the **1972** Rookie of the Year Award. Pitcher **Luis Tiant** thrilled Sox fans and took home the ERA title that season. Two other famous rookies, **Jim Rice** and **Fred Lynn**, were added to the mix in **1975**, contributing to another AL championship season. Lynn won both MVP and Rookie of the Year honors, the first player ever to do so in the same year, while Rice hit 22 home runs to Lynn's 21. In Game 6 of the 1975 World Series, **Bernie Carbo**'s two-out, three-run home run against the Reds in the 8th inning tied the game at 6-6. Fisk then left his mark on baseball history when he hit a 12th-inning pitch off the left-field foul pole for a dramatic finish for the Red Sox, in what many consider to be the greatest World Series game ever. Once again, however, the Sox came up short, and were defeated by Cincinnati in seven games.



Yaz was inducted into the National Baseball Hall of Fame in 1989.

The Sox continued to be successful through the end of the 1970s, winning 97 games in 1977, 99 in 1978, and 91 in 1979. Rice won the home run title in 1977 and took home MVP honors in 1978, Lynn won the 1979 batting championship, and Yastrzemski recorded his 3,000th hit on September 12, 1979. **Dwight Evans** did his part, not only with his bat, but also in right field, picking up three Gold Glove Awards in the last four seasons of the decade.

The Red Sox' next great run came in 1986, a season that got off to an auspicious start when Evans homered in Detroit on the first pitch of the major league season. Roger Clemens, who won the Cy Young and MVP Awards, dominated AL batters in 1986, winning 24 games—including his first 14 decisions—with a 2.48 ERA. He also broke a major league record, striking out 20 batters in a 3-1 win over Seattle on April 29. Wade Boggs led the offense, winning his third of five batting titles in the decade. Under manager John McNamara's leadership, the team won 95 games and came back from a three-games-

to-one deficit in the ALCS to earn a World Series matchup with the Mets, which the Sox lost in seven games. The Red Sox returned to their winning ways in **1988** with **Joe Morgan**'s miracle team. After Morgan took over from McNamara in July, the Sox won 12 straight and 19 of 20 games, to come from nine games behind and move into first place in the AL East. "Morgan's Magic" became the team's slogan, but the Red Sox were overpowered by Oakland in the ALCS.

The Sox started the next decade off on the right foot by winning the AL East in 1990. They fared well after the new division setup was established in 1995, reaching postseason play three times in the final five years of the decade. In 1995, the Red Sox and the Cleveland Indians started a Division Series rivalry that would last throughout the decade. Behind the powerful hitting of Mo Vaughn—who led the AL in home runs and earned the MVP Award—and the stable pitching of Clemens and knuckleballer Tim Wakefield, the Sox won the East Division title and faced the Indians in the 1995 ALDS. In 1996, Clemens can define the second time in his career, tying his own major league record. In 1997, shortstop Nomar Garciaparra made his way to Fenway and picked up the Rookie of the Year Award while leading the league with 209 hits.

The 1998 campaign began a string of 14 consecutive winning seasons for the Red Sox (1998-2011), as Boston earned back-to-back postseason appearances in 1998 and 1999. The Sox' winning ways of 1998 coincided with the arrival of Pedro Martinez, who won the 1997 Cy Young Award as a member of the Montreal Expos before being traded to the Red Sox that offseason. After winning 19 games and posting a 2.89 ERA in 1998, Martinez won another Cy Young Award in 1999 and finished second in MVP voting, going 23-4 with a 2.07 ERA. The Sox also hosted the final All-Star Game of the century in 1999, with Martinez retiring all six batters faced—five on strikeouts—en route to MVP honors. Martinez repeated as Cy Young Award winner in 2000, the same year Garciaparra won his second consecutive AL batting title (.372). On December 13, 2000, the Red Sox signed outfielder **Manny Ramirez**, a move that would help make Boston one of the best offensive teams of the 2000s. On April 4, 2001, Hideo Nomo won his Red Sox debut by throwing the club's first no-hitter since 1965, but the Sox would win only 82 games that season, the final year of Jean R. Yawkey Trust ownership era.

A New Era (2002-Present)

Prior to the 2002 season, a new ownership group led by John Henry, Tom Werner, and Larry Luc**chino** took control of the Red Sox and instilled unprecedented success and change to the organization. Following a 93-69 season that featured yet another no-hitter—thrown by Derek Lowe—Theo Epstein was named GM on November 25, 2002, making him the youngest in MLB history at 28 years and 10 months old. Epstein made offseason moves to help the team become an offensive powerhouse that set several records. The additions of David Ortiz, Kevin Millar, Bill Mueller, and Todd Walker solidified a batting order that produced 961 runs, 2nd-most in club history, and hit 238 home runs, then a single-season franchise record. The 2003 Red Sox had an exciting 95-67 regular season, their most wins since 1995, and came back from a 2-0 deficit in the ALDS to win three straight vs. Oakland and advance to the ALCS against the Yankees. A dramatic seven-game series wasn't resolved until Aaron Boone's 11th-inning home run stopped the Red Sox.

In his first year as manager, **Terry Francona** led the 2004 Red Sox to a 98-64 record and a Wild Card berth. The Sox swept the Anaheim Angels in the ALDS, as Ortiz's dramatic home run in the 10th inning of Game 3 ensured a rematch with the Yankees for the AL pennant, After dropping the first three games to New York, the Red Sox rallied behind the bat of Ortiz, the baserunning of Dave Roberts, timely hitting by Mueller, an airtight bullpen, and the gritty performance of **Curt Schilling** to win the final four games of the series, completing the greatest comeback in major league history. The Red Sox then swept the Cardinals to win the World Series for the sixth time, the first since 1918. Martinez and Schilling became the first Red Sox teammates ever to strike out 200 batters in the same season, while Ramirez and Ortiz became the first AL teammates to bat .300, hit 30 HR, and drive in 100 runs



The Red Sox stormed the field in 2004 to celebrate the club's 1st World Series title since 1918.

since 1931. The Red Sox sold out their entire 81-game home schedule for the first time in franchise history.

The Sox followed with a 95-67 record in 2005, while the 2006 season was highlighted by Ortiz setting a singleseason club record with 54 home runs. In 2007, the Red Sox clinched their first AL East title since 1995. going 96-66. After sweeping the Angels 3-0 in the ALDS, Boston went down three games to one in the ALCS vs. Cleveland. The Sox completed another comeback to clinch their 12th AL pennant, then swept the Rockies to win their second World Series title in four years and seventh overall. The Sox joined the Yankees as the only teams in AL history to sweep in successive World Series appearances. Boston led the AL East for the final 166 days of 2007 beginning April 18, the longest consecutive stretch in club history.

The 2008 Red Sox began their World Series title defense on March 25, 2008 in Tokyo, Japan vs. the A's. The club finished with a 95-67 record to clinch their sixth AL Wild Card berth. After defeating the Los Angeles Angels three games to one in the ALDS, Boston lost the ALCS to the Rays in seven games. Dustin Pedroia, who earned Rookie of the Year honors in 2007, was named the AL's MVP in 2008. In 2009, for the 10th straight year, the Red Sox set a new club record for home attendance, an accomplishment unprecedented in MLB. Boston won 95 games that year, followed by 89 wins in 2010 and 90 in 2011.

After losing 93 games in 2012—a season that marked the 100th anniversary of Fenway Park—the 2013 Red Sox had a storybook year, going from last place to first place in the East, winning the AL pennant, and capturing their third World Series title in 10 years (eighth overall). New manager John Farrell, the club's pitching coach from 2007-10, became the fourth manager to lead the Red Sox to a World Series title in his first year. At 97-65, the Sox were in first place an AL-high 158 days after failing to spend one day in first in 2012. The all-time home sellout streak in American sports history ended on April 10, the second game of the season. The streak began on May 15, 2003 and reached 794 games, plus 26 more in postseason play, Following the tragic events of the Boston Marathon bombing on April 15, Ortiz ignited a rallying cry for the city during a pre-game speech on April 20, the club's first home game since the marathon. Standing on the pitcher's mound, Ortiz declared, "This is our [expletive] city" and urged fans to "stay strong." Following a comeback win over the Royals that day, "Boston Strong" became the team's—and the city's—mantra. It all culminated in October with wins over Tampa Bay in the ALDS (3-1), Detroit in the ALCS (4-2), and St. Louis in the World Series (4-2). It was the first time the Red Sox clinched a World Series title at home since 1918. Ortiz went 11-for-16 (.688) with two home runs and eight walks in the Fall Classic en route to World Series MVP honors, with his game-tying grand slam in Game 2 of the ALCS saving the Sox' season as one of the most clutch hits in the franchise's history.

The 2014 and 2015 seasons were highlighted by the emergence of several young players, including Mookie Betts, Xander Bogaerts, and Jackie Bradley Jr. On August 18, 2015, Dave Dombrowski was hired as President of Baseball Operations, a newly created position in the organization. In his first full season, Dombrowski helped the Red Sox return to the top of the division, as they won 15 more games in 2016 (93) than they did in 2015 (78) en route to the AL East title. With Ortiz leading the way during his farewell tour season, Boston led the majors in runs scored with 878, while Rick Porcello won the AL Cy Young Award. The Ortiz era came to a close on October 10 when, after Boston's 4-3 loss to Cleveland in Game 3 of the ALDS, the largest postseason crowd in Fenway Park history (39,530) stayed long after the final out to give Big Papi a proper sendoff. Ortiz emerged from the clubhouse, walked to the pitcher's mound and saluted the crowd, unable to hold back tears as he showed his appreciation. The Red Sox won 93 games and were crowned champions of the AL East once again in 2017, but they were eliminated by the eventual AL champion for the second time in as many years, this time suffering a three-games-to-one loss to the Houston Astros. Chris Sale finished second in AL Cy Young Award voting in his Red Sox debut, as he led the majors with 308 strikeouts in a season that was constantly compared to Martinez's magical 1999 run. The Sox tied a franchise record with 15 extra-inning wins against only three losses thanks to an outstanding bullpen led by Craig Kimbrel, who earned the Mariano Rivera American League Reliever of the Year Award.



The Red Sox became the first franchise to win as many as 4 World Series titles in the 21st century.

Alex Cora was hired on October 22, 2017, as the 47th manager in Red Sox history, becoming only the second Puerto Rico native to manage a major league team. In **2018** he helped the Red Sox win 17 of its first 19 games en route to a 108-54 record, the club's third consecutive AL East title, and the franchise's fourth World Series championship in 15 years. The Sox' 108 wins bested the club's previous record of 105, which had been set in 1912. Among many individual accolades, Betts was named the AL's Most Valuable Player. In his first season with Boston, J.D. Martinez hit .330 with 43 home runs and 130 RBI, as he earned the AL's Hank Aaron Award as the league's top offensive performer. The Red Sox saw their run of AL East titles come to a halt in 2019, as they finished 84-78. On June 29-30, the Sox joined the Yankees in the two-game **London Series**, MLB's first games ever played in Europe.

Boston set the franchise's single-season home run record (245), while Martinez, Bogaerts, and **Rafael Devers** became the first Sox trio ever to hit at least .300 with 30 or more home runs in the same season. In **2020**, Sale and **Eduardo Rodriguez** missed the entire season on the injured list as the Sox finished 24-36 in a season that was shortened due to the coronavirus pandemic. The Club returned to the Postseason in **2021**, finishing the regular season with a 92-70 record before defeating the Yankees in the AL Wild Card Game, 6-2, in front of an electric Fenway Park. The Red Sox went on to upset the division-winning Rays in the ALDS, 3 games to 1, treating their fans to walk-off victories in Games 3 and 4. The team's magical run ended at the hands of the Astros in the ALCS, as Boston fell just 2 wins shy of reaching the World Series.

Own	ership History
1901-02	Charles W. Somers of Ohio was one of the founders and financiers of the new American League who also owned the Cleveland team and made his fortune in the lumber and coal business.
1903-04	Henry J. Killilea was a Milwaukee lawyer and expert on baseball law who played an important role in the negotiations that ended the National League-American League war in early 1903.
1904-11	John I. Taylor was an avid sportsman and son of the owner, publisher and editor of <i>The Boston Globe</i> . He changed the team's nickname to "Red Sox" in 1907 and oversaw the land acquisition and construction of Fenway Park, which opened in 1912.
1912-13	James R. McAleer was a National League outfielder during the 1890s who came out of retirement to help form the new American League's St. Louis franchise in 1901 as a player-manager. In December 1911, he bought 50 percent of the Red Sox from Taylor and was named club president.
1914-16	Joseph J. Lannin was a Canadian-born hotel and real estate tycoon in New York and Boston. He was a zealous baseball fan with a minority share in the National League Boston Braves before he purchased McAleer's 50 percent controlling interest in the Red Sox in early 1914.
1917-23	Harry H. Frazee was a long-time flamboyant baseball fan who was born in Peoria, IL. He became successful in real estate management and stock brokerage and as a Broadway theatrical producer. He purchased the Red Sox in late 1916 from Lannin in a deal that included Fenway Park.
1923-33	J.A. Robert Quinn was a career baseball executive who was business manager of the St. Louis Browns prior to putting together a syndicate that purchased the Red Sox from Frazee on August 1, 1923. He was appointed team president and presiding owner.
1933	Thomas A. Yawkey was a New York entrepreneur who bought the team on February 25, 4 days after his 30th birthday, and placed the club in a Trust.
7/9/1976	Tom Yawkey died, leaving his widow, Jean, as the primary beneficiary.
1978	The Yawkey Estate sold the team to a partnership including Jean R. Yawkey, Edward G. (Buddy) LeRoux, Jr. and Haywood C. Sullivan. The sale was approved by the American League on May 23.
1981	Jean R. Yawkey moved to Boston, established the Jean R. Yawkey Trust, and transferred team ownership interests to it. She appointed John L. Harrington as co-Trustee.
1987	The Jean R. Yawkey Trust bought out Edward G. (Buddy) LeRoux, Jr., giving it 2 out of 3 General Partner votes.
1992	Jean R. Yawkey died in February and the Jean R. Yawkey Trust continued with John Harrington as Trustee with sole authority over Red Sox matters.
1993	The Jean R. Yawkey Trust bought out Haywood C. Sullivan's 1 General Partnership unit, giving it all 3 General Partnership units of the Red Sox, along with the three Red Sox limited partnership units previously acquired (53.49%).
2002	The Jean R. Yawkey Trust sold the club to a group led by John W. Henry, Tom Werner and Larry Lucchino on December 20, 2001. The sale was approved by Major League Baseball

on January 16 and closed on February 27.

Managerial History

	*G	w	L	т	PCT.	YEARS
Baker, Del	7	2	5		.286	1960
Barrow, Ed	418	213	203	2	.512	1918-20
Barry, Jack	157	90	62	5	.592	1917
Boudreau, Lou	463	229	232	2	.497	1952-54
Carrigan, Bill	1,003	489	500	14	.494	1913-16; '27-29
Chance, Frank	154	61	91	2	.401	1923
Collins, Jimmy	842	455	376	11	.548	1901-06
Collins, J. "Shano"	208	73	134	1	.353	1931-32
Cora, Alex	486	284	202		.584	2018-19, '21
Cronin, Joe	2,007	1071	916	20	.539	1935-47
Donovan, Patsy	311	159	147	5	.520	1910-11
Duffy, Hugh	308	136	172		.442	1921-22
Farrell, John	810	432	378		.533	2013-17
Fohl, Lee	463	160	299	3	.349	1924-26
Francona, Terry	1,296	744	552		.574	2004-11
Harris, Bucky	153	76	76	1	.500	1934
Herman, Billy	310	128	182		.413	1964-66
Higgins, Mike	1,119	560	556	3	.502	1955-59; '60-62
Hobson, Butch	439	207	232		.472	1992-94
Houk, Ralph	594	312	282		.525	1981-84
Huff, George	8	2	6		.250	1907
Johnson, Darrell	408	220	188		.539	1974-76
Jurges, Billy	122	59	63		.484	1959-60
Kasko, Eddie	640	345	295		.539	1970-73
Kennedy, Kevin	306	171	135		.559	1995-96
Kerrigan, Joe	43	17	26		.395	2001
Lake, Fred	192	110	80	2	.579	1908-09
Little, Grady	324	188	136		.580	2002-03
McCarthy, Joe	369	223	145	1	.606	1948-50
McGuire, Deacon	227	98	123	6	.443	1907-08
McManus, Marty	248	95	153		.383	1932-33
McNamara, John	571	297	273	1	.521	1985-88
Morgan, Joe	563	301	262		.535	1988-91
O'Neill, Steve	249	150	99		.602	1950-51
Pesky, Johnny	326	147	179		.451	1963-64; '80
Popowski, Eddie	10	6	4		.600	1969, '73
Roenicke, Ron	60	24	36		.400	2020
Runnels, Pete	16	8	8		.500	1966
Stahl, C. "Chick"	40	14	26		.350	1906
Stahl, Jake	235	144	88	3	.621	1912-13
Unglaub, Bob	29	9	20	_	.310	1907
Valentine, Bobby	162	69	93		.426	2012
Wagner, C. "Heinie"	154	52	102		.338	1930
Williams, Dick	477	260	217		.545	1967-69
Williams, Jimy	766	414	352		.540	1997-2001
York, Rudy	1	0	1		.000	1959
Young, Cy	6	3	3		.500	1907
Zimmer, Don	715	411	304		.575	1976-80
TOTALS	18,815	9,718	9,014	82	.519	1901-2021
	,	27. 10	-,	-		.50. 2021

NOTE: The W-L-T columns total 1 game less than the 18,815 game total reflected above as a result of a protested game and a major league ruling. On 7/28/1924 the Red Sox played a 10-inning game vs. STL, a supposed 10-5 win. St. Louis protested the game and AL President Ban Johnson ordered the game replayed on 9/13 as the 2nd game of a doubleheader. The game of 7/28 was discounted and Red Sox Manager Lee Fohl and the STL manager were credited with a no decision. The Red Sox won the replay of the protested game, 13-11.

Beginning with the 1920 season, the MLB rule states: "If a protested game of at least 5 innings duration was ordered replayed in its entirety, then no win or loss is credited, but both managers are credited with a no-decision game."

All-Time Roster

1,866 players have appeared in at least 1 game for the Red Sox since the team joined the American League in 1901. (Bold-faced = living through 3/31/22)

A (59) Aardsma, David, rhp - 2008 Aase, Don, rhp - 1977 Abad, Andy, of-1b - 2003 Abad, Fernando, Ihp - 2016-17 Aceves, Alfredo, rhp - 2011-13 Adair, Jerry, inf - 1967-68 Adams, Bob, rhp - 1925 Adams, Terry, rhp - 2004 Adkins, Doc, rhp - 1902 Agbayani, Benny, of - 2002 Agganis, Harry, 1b - 1954-55 Agnew, Sam, c - 1916-18 Aguilera, Rick, rhp - 1995 Albers, Matt, rhp - 2011-12 Alcantara, Israel, of - 2000-01 Alexander, Dale, 1b - 1932-33 Alexander, Manny, inf - 2000 Alicea, Luis, 2b - 1995 Allenson, Gary, c - 1979-84 Almada, Mel, of - 1933-37 Almonte, Hector, rhp - 2003 Altrock, Nick, lhp - 1902-03 Alvarado, Luis, inf - 1968-70 Alvarez, Abe, Ihp - 2004-06 Andersen, Larry, rhp - 1990 Anderson, Brady, of - 1988 Anderson, Brian, of - 2009 Anderson, Fred, rhp - 1909, '13 Anderson, Jimmy, Ihp - 2004 Anderson, Lars, 1b - 2010-12 Andres, Ernie, 3b - 1946 Andrew, Kim, 2b - 1975 Andrews, Ivy, rhp - 1932-33 Andrews, Mike, 2b - 1966-70 Andrews, Shane, inf - 2002 Andriese, Matt, rhp - 2021 Aparicio, Luis, ss - 1971-73 Aponte, Luis, rhp - 1980-83 Araúz, Jonathan, inf - 2020-21 Arellanes, Frank, rhp - 1908-10 Armas, Tony, cf - 1983-86 Armbruster, Charley, c - 1905-07 Aro, Jonathan, rhp - 2015 Arrojo, Rolando, rhp - 2000-02 Arroyo, Bronson, rhp - 2003-05 Arroyo, Christian, inf - 2020-21 Asbjornson, Asby, c - 1928-29 Ashley, Billy, If - 1998 Aspromonte, Ken, 2b - 1957-58 Astacio, Pedro, rhp - 2004 Atchison, Scott, rhp - 2010-12 Atkins, Jim, rhp - 1950, '52 Auker, Elden, rhp - 1939 Aulds, Doyle, c - 1947 Avery, Steve, Ihp - 1997-98 Avila, Bobby, 2b - 1959 Aviles, Mike, inf - 2011-12 Aviles, Ramon, inf - 1977 Azcue, Joe, c - 1969

B (165)

Badenhop, Burke, rhp - 2014 Bader, Lore, rhp - 1917-18 Baerga, Carlos, 2b-3b - 2002 Bagby, Jr., Jim, rhp - 1938-40, '46 Bailey, Andrew, rhp - 2012-13 Bailey, Bob, inf-of - 1977-78

Bailey, Cory, rhp - 1993-94 Bailey, Gene, of - 1920 Bailey, Jeff, 1b-of - 2008-09 Baker, Al, rhp - 1938 Baker, Floyd, inf - 1953-54 Baker, Jack, 1b - 1976-77 Baker, Tracy, 1b - 1911 Baldelli, Rocco, of - 2009 Ball, Neal, inf - 1912-13 Bankhead, Scott, rhp - 1993-94 Banks, Willie, rhp - 2001-02 Barbare, Walter, 3b - 1918 Barberich, Frank, rhp - 1910 Bard, Daniel, rhp - 2009-13 Bard, Josh, c - 2006 Bark, Brian, lhp - 1995 Barkley, Brian, lhp - 1998 Barna, Babe, of - 1943 Barnes, Matt, rhp - 2014-21 Barr, Steve, Ihp - 1974-75 Barrett, Bill, of - 1929-30 Barrett, Bob, 3b - 1929 Barrett, Frank, rhp - 1944-45 Barrett, Jimmy, If - 1907-08 Barrett, Marty, 2b - 1982-90 Barrett, Tommy, 2b - 1992 Barry, Ed, lhp - 1905-07 Barry, Jack, ss-2b - 1915-17, '19 Bates, Aaron, inf - 2009 Batts, Matt, c - 1947-51 Baumann, Frank, Ihp - 1955-59 Bay, Jason, If - 2008-09 Baylor, Don, dh-of - 1986-87 Bayne, Bill, lhp - 1929-30 Bazardo, Eduard, rhp - 2021 Beato Pedro, rhp - 2012-13 Beck, Rod, rhp - 1999-2001 Beckett, Josh, rhp - 2006-12 Bedard, Erik, Ihp - 2011 Bedient, Hugh, rhp - 1912-14 Beeks, Jalen, Ihp - 2018 Belinda, Stan, rhp - 1995-96 Bell, Gary, rhp - 1967-68 Bell, Juan, 3b - 1995 Bellhorn, Mark, 2b - 2004-05 Beltré, Adrián, 3b - 2010 Beltre, Esteban, inf - 1996 Benintendi, Andrew, of - 2016-20 Beniquez, Juan, ss-lf - 1971-72, '74-75 Benjamin, Mike, inf - 1997-98 Bennett, Dennis, Ihp - 1965-67 Bennett, Frank, rhp - 1927-28 Benton, Al. rhp - 1952 Benzinger, Todd, of-1b - 1987-88 Berberet, Lou, c - 1958 Berg, Moe, c - 1935-39 Berger, Boze, inf - 1939 Berry, Charley, c - 1928-32 Berry, Quintin, of - 2013 Berry, Sean, 3b - 2000 Berryhill, Damon, c - 1994 Betts, Mookie, of-inf - 2014-19 Bevan, Hal, 3b - 1952 Beville, Ben, rhp - 1901 Bianchi, Jeff, inf - 2015 Bichette, Dante, dh-of - 2000-01 Bigelow, Elliott, of - 1929 Billingham, Jack, rhp - 1980 Bird, Doug, rhp - 1983

Bischoff, John, c - 1925-26 Bishop, Max, inf - 1934-35 Black, Dave, lhp - 1923 Blackwell, Tim, c - 1974-75 Blethen, Clarence, rhp - 1923 Blosser, Greg, of - 1993-94 Bluhm, Red, ph - 1918 Boddicker, Mike, rhp - 1988-90 Boerner, Larry, rhp - 1932 Bogaerts, Xander, ss - 2013-21 Boggs, Wade, 3b - 1982-92 Bolin, Bob, rhp - 1970-73 Bolling, Milt, inf - 1952-57 Bolton, Tom, lhp - 1987-92 Bonser, Boof, rhp - 2010 Boone, Ike, rf - 1923-25 Boone, Ray, 1b - 1960 Borland, Toby, rhp - 1997 Borland, Tom, Ihp - 1960-61 Boudreau, Lou, ss - 1951-52 Bowden, Michael, rhp - 2008-12 Bowen, Sam, of - 1977-78,'80 Bowers, Stew, rhp - 1935-37 Bowman, Joe, rhp - 1944-45 Bowsfield, Ted, Ihp - 1958-60 Boyd, Dennis, rhp - 1982-89 Boyer, Blaine, rhp - 2017 Bradford, Chad, rhp - 2005 Bradley, Herb, rhp - 1927-29 Bradley, Hugh, 1b - 1910-12 Bradley Jr., Jackie, of - 2013-20 Brady, Cliff, 2b - 1920 Brady, King, rhp - 1908 Bragg, Darren, of - 1996-98 Brandenburg, Mark, rhp - 1996-97 Brandon, Darrell, rhp - 1966-68 Brasier, Rvan, rhp - 2018-21 Bratschi, Fred, of - 1926-27 Brennan, Brandon, rhp - 2021 Brentz, Bryce, of - 2014, '16 Breslow, Craig, lhp - 2006, '12-15 Bressoud, Ed. ss - 1962-65 Brett, Ken, lhp - 1967, 1969-71 Brewer, Colten, rhp - 2019-21 Brewer, Tom. rhp - 1954-61 Brice, Austin, rhp - 2020-21 Brickner, Ralph, rhp - 1952 Brillheart, Jim, Ihp - 1931 Britton, Drake, Ihp - 2013-14 Brodowski, Dick, rhp - 1952, '55 Brogna, Rico, 1b - 2000 Brohamer, Jack, inf - 1978-80 Brown, Adrian, of - 2003 Brown, Corey, of - 2014 Brown, Dusty, c - 2009-10 Brown, Hal, rhp - 1953-55 Brown, Jamie, rhp - 2004 Brown, Kevin, c - 2002 Brown, Lloyd, lhp - 1933 Brown, Mace, rhp - 1942-43, '46 Brown, Mike, rhp - 1982-86 Brumley, Mike, inf - 1991-92 Brunansky, Tom, rf - 1990-92, '94 Bucher, Jim, inf - 1944-45 Buchholz, Clay, rhp - 2007-16 Buckner, Bill, 1b - 1984-87, '90 Buddin, Don, ss - 1956, '58-61 Buford, Damon, of - 1998-99 Bullinger, Kirk, rhp - 1999

Burchell, Fred, lhp - 1907-09 Burda, Bob. 1b - 1972 Burgmeier, Tom, Ihp - 1978-82 Burkett, Jesse, Ihp - 1905 Burkett, John, rhp - 2002-03 Burkhart, Morgan, dh-1b - 2000-01 Burks, Ellis, cf - 1987-92, '04 Burleson, Rick, ss - 1974-80 Burns, George, 1b - 1922-23 Burns, Mike, rhp - 2006 Burton, Jim, lhp - 1975, '77 Busby, Jim, of - 1959-60 Bush, Joe, rhp - 1918-21 Bushelman, Jack, rhp - 1911-12 Bushey, Frank, rhp - 1927, '30 Butland, Bill, rhp - 1940, '42, '46-47 Butler, Dan, c - 2014, '18 Byerly, Bud, rhp - 1958 Byrd, Jim, inf - 1993 Byrd, Marlon, of - 2012 Byrd, Paul, rhp - 2008-09

C (144)
Cabrera, Fernando, rhp - 2009-10

Cabrera, Orlando, ss - 2004 Cadv. Hick. c - 1912-17 Calderon, Ivan, of - 1993 Caldwell, Earl, rhp - 1948 Caldwell, Ray, rhp - 1919 Camilli, Dolf, 1b - 1945 Cameron, Mike, of - 2010-11 Campbell, Bill, rhp - 1977-81 Campbell, Paul, 1b - 1941-42, '46 Canseco, Jose, dh-of - 1995-96 Capuano, Chris, lhp - 2014 Carbo, Bernie, of - 1974-78 Carey, Tom, inf - 1939-42, '46 Carlisle, Walter, of - 1908 Carlstrom, Swede, ss - 1911 Carlyle, Cleo, of - 1927 Carlyle, Roy, of - 1925-26 Carp, Mike, 1b-of - 2013-14 Carpenter, Chris, rhp - 2012 Carrasco, Hector, rhp - 2000 Carrigan, Bill, c - 1906, '08-16 Carroll, Ed, rhp - 1929 Carter, Chris, of - 2008-09 Casale, Jerry, rhp - 1958-60 Cascarella, Joe, rhp - 1935-36 Casey, Sean, 1b-dh - 2008 Cash, Kevin, c - 2007-08, '10 Cashner, Andrew, rhp - 2019 Cassidy, Scott, rhp - 2005 Castillo, Carlos, rhp - 2001 Castillo, Frank, rhp - 2001-02, '04 Castillo, Rusney, of - 2014-16 Cater, Danny, 1b-of - 1972-74 Cecchini, Garin, 3b - 2014-15 Cecil, Rex, rhp - 1944-45 Centeno, Juan, c - 2019 Cepeda, Orlando, dh - 1973 Cerone, Rick, c - 1988-89 Cespedes, Yoenis, of - 2014 Chacín, Jhoulys, rhp - 2019 Chadbourne, Chet, inf-of - 1906-07 Chakales, Bob, rhp - 1957 Chamberlain, Wes, rf - 1994-95 Chaney, Esty, rhp - 1913 Chaplin, Ed. c - 1920-22 Chapman, Ben, of - 1937-38 Charton, Pete, rhp - 1964 Chase, Ken, Ihp - 1942-43 Chavis, Michael, inf - 2019-21

Chech, Charley, rhp - 1909 Checo, Robinson, rhp - 1997-98 Chen, Bruce, Ihp - 2003 Chesbro, Jack, rhp - 1909 Chittum, Nels, rhp - 1959-60 Cho, Jin Ho, rhp - 1998-99 Christopher, Joe, of - 1966 Christopher, Lloyd, of - 1945 Cicero, Joe, of - 1929-30 Cicotte, Ed, rhp - 1908-12 Ciriaco, Pedro, inf - 2012-13 Cisco, Galen, rhp - 1961-62, '67 Cissell, Bill, 2b - 1934 Clark, Danny, 3b - 1924 Clark, Jack, 1b-dh - 1991-92 Clark, Otey, rhp - 1945 Clark, Phil, of - 1996 Clark, Tony, 1b - 2002 Clayton, Royce, inf - 2007 Clear, Mark, rhp - 1981-85 Clemens, Roger, rhp - 1984-96 Clement, Matt, rhp - 2005-06 Clemons, Lance, lhp - 1974 Cleveland, Reggie, rhp - 1974-78 Clevenger, Tex, rhp - 1954 Clinton, Lu, rf - 1960-64 Clowers, Bill, lhp - 1926 Cochran, George, 3b - 1918 Coello, Robert, rhp - 2010 Coffey, Jack, 3b - 1918 Cole, Jr., Alex, of - 1996 Coleman, Dave, of - 1977 Coleman, Michael, of - 1997, '99 Collier, Lou, inf-of - 2003 Collins, Jimmy, 3b - 1901-07 Collins, Ray, Ihp - 1909-15 Collins, Rip, rhp - 1922 Collins, Shano, of - 1921-25 Colon, Bartolo, rhp - 2008 Combs, Merrill, 3b - 1947, 1949-50 Comstock, Ralph, rhp - 1915 Cone, David, rhp - 2001 Congalton, Bunk, rf - 1907 Conigliaro, Billy, of - 1969-71 Conigliaro, Tony, rf - 1964-67, '69-70, '75 Conley, Gene, rhp - 1961-63 Connolly, Bud, inf - 1925 Connolly, Sr., Ed, c - 1929-32 Connolly, Jr., Ed, lhp - 1964 Connolly, Joe, of - 1924 Conroy, Bill, c - 1942-44 Consolo, Billy, inf - 1953-59 Cook, Aaron rhp - 2012 Cook, Ryan, rhp - 2015 Cooke, Dusty, of - 1933-36 Cooney, Jimmy, 2b - 1917 Cooper, Cecil, 1b - 1971-76 Cooper, Guy, rhp - 1914-15 Cooper, Scott, 3b - 1990-94 Cora, Alex, inf - 2005-08 Cordero, Franchy, of - 2021 Cordero, Wilfredo, of - 1996-97 Corey, Bryan, rhp - 2006-08 Cormier, Rheal, Ihp - 1995, '99-00 Correll, Vic, c - 1972 Corsi, Jim, rhp - 1997-99 Coughtry, Marlan, 2b - 1960 Coumbe, Fritz, lhp - 1914 Covey, Dylan, rhp - 2020 Cox. Ted. dh - 1977 Craig, Allen, of-1b, 2014-15 Cramer, Doc, of - 1936-40

Cravath, Gavvy, of - 1908

Crawford, Carl, If - 2011-12 Crawford, Kutter, rhp - 2021 Crawford, Paxton, rhp - 2000-01 Crawford, Steve, rhp - 1980-82, '84-87 Creeden, Pat, 2b - 1931 Cremins, Bob, Ihp - 1927 Crespo, Cesar, inf-of - 2004 Criger, Lou, c - 1901-08 Crisp, Coco, cf - 2006-08 Cronin, Joe, ss - 1935-45 Crouch, Zach, Ihp - 1988 Croushore, Rick, rhp - 2000 Cruz, Jr., Jose, of - 2005 Cuevas, William, rhp - 2016, '18 Culberson, Leon, of - 1943-47 Culp, Ray, rhp - 1968-73 Cummings, Midre, of - 1998, '00 Cuppy, Nig, rhp - 1901 Curry, Steve, rhp - 1988 Curtis, John, Ihp - 1970-73 Cuyler, Milt, of - 1996

D (81)

Dahlgren, Babe, 1b - 1935-36 Dalbec, Bobby, 1b/3b - 2020-21 Daley, Pete, c - 1955-59 Dallessandro, Dom, of - 1937 Damon, Johnny, cf - 2002-05 Danzig, Babe, 1b - 1909 d'Arnaud, Chase, inf-of - 2017 Darwin, Bobby, rhp - 1976-77 Darwin, Danny, rhp - 1991-94 Daubach, Brian, 1b-dh - 1999-02, '04 Daughters, Bob, pr - 1937 Davis, Austin, lhp - 2021 Davis, Rajai, of - 2017 Dawson, Andre, of-dh - 1993-94 Deal, Cot, rhp - 1947-48 De Aza, Alejandro, of - 2015 Deer, Rob, rf - 1993 Deininger, Pep, Ihp - 1902 De Jesus, Ivan, inf - 2012 De La Rosa, Rubby, rhp - 2013-14 De La Torre, Jose, rhp - 2013 Delcarmen, Manny, rhp - 2005-10 Delgado, Alex, inf - 1996 Delock, Ike, rhp - 1952-53, '55-63 Demeter, Don, of - 1966-67 Dempster, Ryan, rhp - 2013 Denman, Brian, rhp - 1982 Dente, Sam, 3b - 1947 Derrick, Mike, of - 1970 Desautels, Gene, c - 1937-40 Deutsch, Mel, rhp - 1946 Devers, Rafael, 3b - 2017-21 Devine, Mickey, c - 1920 Deviney, Hal, rhp - 1920 De Vormer, Al, c - 1923 Diaz, Bo, c - 1977 Diaz, Jonathan, inf - 2013 Diaz, Juan, 1b-dh - 2002 Dickey, George, c - 1935-36 Dickman, Emerson, rhp - 1936, '38-41 Didier, Bob, c - 1974 Dillard, Steve, inf - 1975-77 DiMaggio, Dom, cf - 1940-42, '46-53 DiNardo, Lenny, lhp - 2004-06 Dinneen, Bill, rhp - 1902-07 DiPietro, Bob, of - 1951 Dobens, Ray, Ihp - 1929 Dobson, Joe, rhp - 1941-43, '46-50, '54 Dodge, Sam, rhp - 1921-22 Dodson, Pat, 1b - 1986-88

Doerr, Bobby, 2b - 1937-44, '46-51 Doherty, John, rhp - 1996 Dominique, Andy, c - 2004 Donahue, John, of - 1923 Donahue, Pat, c - 1908-10 Donnelly, Brendan, rhp - 2007 Donnels, Chris, inf - 1995 Donohue, Pete, rhp - 1932 Dopson, John, rhp - 1989-93 Doran, Tom, c - 1904-06 Dorish, Harry, rhp - 1947-49, '56 Dorsey, Jim, rhp - 1984-85 Doubront, Felix, Ihp - 2010-14 Dougherty, Patsy, If - 1902-04 Dowd, Tommy, If - 1901 Doyle, Danny, c - 1943 Doyle, Denny, 2b - 1975-77 Drago, Dick, rhp - 1974-75, '78-80 Dreisewerd, Clem, lhp - 1944-46 Drew, J.D., rf - 2007-11 Drew, Stephen, ss - 2013-14 Dropo, Walt, 1b - 1949-52 Dubuc, Jean, rhp - 1918 **Duffy, Frank, inf - 1978-79** Dugan, Joe, 3b - 1922 Duliba, Bob, rhp - 1965 Dumont, George, rhp - 1919 Duran, Jarren, of - 2021 Durham, Ed, rhp - 1929-32 Durst, Cedric, of - 1930 Dwyer, Jim, of - 1979-80

E (24)

Earley, Arnold, lhp - 1960-65 Easler, Mike, dh-1b - 1984-85 Eckersley, Dennis, rhp - 1978-84, '98 Eggert, Elmer, 2b - 1927 Ehmke, Howard, rhp - 1923-26 Eibel, Hack, lhp - 1920 Elias, Roenis, lhp - 2016-17 Ellsbury, Jacoby, of - 2007-13 Ellsworth, Dick, lhp - 1968-69 Ellsworth, Steve, lhp - 1988 Embree, Alan, Ihp - 2002-05 Engle, Clyde, inf-of - 1910-14 Eovaldi, Nathan, rhp - 2018-21 Erdos, Todd, rhp - 2001 Esasky, Nick, 1b - 1989 Escobar, Edwin, lhp - 2014 Eshelman, Vaughn, Ihp - 1995-97 Espinal, Raynel, rhp - 2021 Evans, Al, c - 1951 Evans, Bill, rhp - 1951 Evans, Dwight, rf - 1972-90 Everett, Carl, cf - 2000-01 Evers, Hoot, of - 1952-54

F (58)

Fanzone, Carmen, 3b - 1970 Farr, Steve, rhp - 1994 Farrell, Doc, 2b - 1935 Farrell, Duke, c - 1903-05 Fassero, Jeff, lhp - 2000 Feliz, Michael, rhp - 2021 Ferguson, Alex, rhp - 1922-25 Ferrell, Rick, c - 1933-37 Ferrell, Wes, rhp - 1934-37 Ferris. Hobe. 2b - 1901-07 Ferriss, Dave, rhp - 1945-50 Fewster, Chick, inf - 1922-23 Finch, Joel, rhp - 1979 Fine, Tom, rhp - 1947

Ezzell, Homer, inf - 1924-25

Finney, Lou, 1b-of - 1939-42, '44-45 Finnvold, Gar, rhp - 1994 Fiore, Mike, 1b - 1970-71 Fischer, Hank, rhp - 1966-67 Fisk, Carlton, c - 1969, '71-80 Fister, Doug, rhp - 2017 Fitzgerald, Howie, of - 1926 Flagstead, Ira, of - 1923-29 Flaherty, John, c - 1992-93 Flair, Al. 1b - 1941 Fleming, Bill, rhp - 1940-41 Fletcher, Scott, 2b - 1993-94 Florie, Bryce, rhp - 1999-01 Flowers, Ben, rhp - 1951, 1953 Floyd, Cliff, of - 2002 Fonville, Chad, inf - 1999 Foreman, Frank, rhp - 1901 Foreman, Happy, Ihp - 1926 Fornieles, Mike, rhp - 1957-63 Fortune, Gary, rhp - 1920 Fossas, Tony, Ihp - 1991-94 Fossum, Casey, Ihp - 2001-03 Foster, Eddie, 3b - 1920-22 Foster, Rube, rhp - 1913-17 Fothergill, Bob, of - 1933 Foulke, Keith, rhp - 2004-06 Fowler, Boob, inf - 1926 Fox, Chad, rhp - 2003 Fox, Matt, rhp - 2010 Fox, Pete, of - 1941-45 Foxx, Jimmie, rhp - 1936-42 Foy, Joe, 3b - 1966-68 Francis, Ray, Ihp - 1925 Freeman, Buck, 1b-rf - 1901-07 Freeman, Hersh, rhp - 1952-53, '55 Freeman, John, of - 1927 French, Charley, inf - 1909-10 Friberg, Bernie, inf-of - 1933 Friend, Owen, ss - 1955 Frohwirth, Todd, rhp - 1994 Frye, Jeff, 2b - 1996-97, '99-00 Fuhr, Oscar, lhp - 1924-25 Fuller, Frank, 2b - 1923 Fullerton, Curt, rhp - 1921-25, '33

G (98)

Gabbard, Kason, Ihp - 2006-07 Gaetti, Gary, 3b - 2000 Gaffke, Fabian, of - 1936-39 Gagliano, Phil, inf - 1971-72 Gagne, Eric, rhp - 2007 Gainer, Del, inf-of - 1914-17, '19 Gale, Rich, rhp - 1984 Galehouse, Denny, rhp - 1939-40, '47-49 Gallagher, Bob, of - 1972 Gallagher, Ed, lhp - 1932 Galvin, Jim, ph - 1930 Garbark, Bob, c - 1945 Garces, Rich, rhp - 1996-02 Garciaparra, Nomar, ss - 1996-04 Gardiner, Mike, rhp - 1991-92 Gardner, Billy, inf - 1962-63 Gardner, Larry, 3b - 1908-17 Gardner, Wes, rhp - 1986-90 Garman, Mike, rhp - 1969, '71-73 Garrison, Cliff, rhp - 1928 Garrison, Ford, of - 1943-44 Gaston, Alex, c - 1926, 1929 Gaston, Milt. rhp - 1929-31 Gathright, Joey, of - 2009, '11 Gedman, Rich, c - 1980-90 Geiger, Gary, of - 1959-65 Gelbert, Charley, 3b - 1940

Gerber, Wally, inf - 1928-29 Germano, Justin, rhp - 2012 Gernert, Dick, 1b - 1952-59 Gessler, Doc, rf - 1908-09 Geygan, Chappie, inf - 1924-26 Giambi, Jeremy, of-dh - 2003 Giannini, Joe, ss - 1911 Gibson, Norwood, rhp - 1903-06 Gibson, Russ, c - 1967-69 Gilbert, Andv. of - 1942, '46 Gile, Don, c - 1959-62 Gilhooley, Frank, of - 1919 Gilkey, Bernard, If - 2000 Gillespie, Bob, rhp - 1950 Gillis, Grant, 2b - 1929 Ginsberg, Joe, c - 1961 Glaze, Ralph, rhp - 1906-08 Gleason, Harry, inf - 1901-03 Glenn, Joe, c - 1940 Godley, Zack, rhp - 2020 Godwin, John, inf-of - 1905-06 Goggin, Chuck, 2b - 1974 Gomes, Jonny, of - 2013-14 Gomes, Wayne, rhp - 2002 Gomez, Mauro, 1b - 2012 Gonsalves, Stephen, lhp - 2021 Gonzales, Eusebio, ss - 1918 Gonzales, Joe, rhp - 1937 Gonzalez, Adrian, 1b - 2011-12 Gonzalez, Alex, ss - 2006, '09 Gonzalez, Enrique, rhp - 2009 Gonzalez, Geremi, rhp - 2005 Gonzalez, Marwin, inf/of - 2021 Gooch, Johnny, c - 1933 Goodman, Billy, inf - 1947-57 Gordon, Tom, rhp - 1996-99 Gosger, Jim, of - 1963, 1965-66 Graffanino, Tony, inf - 2005 Graham, Charley, c - 1906 Graham, Lee, of - 1983 Graham, Skinny, of - 1934-35 Gray, Dave, rhp - 1964 Gray, Jeff, rhp - 1990-91 Grebeck, Craig, ss - 2001 Green, Lenny, of - 1965-66 Green, Nick, inf - 2009 Green, Pumpsie, inf - 1959-62 Greenwell, Mike, If - 1985-96 Gregg, Vean, Ihp - 1914-16 Griffin, Doug, 2b - 1971-77 Griffin, Marty, rhp - 1928 Grilli, Guido, lhp - 1966 Grimes, Ray, 1b - 1920 Grimshaw, Moose, 1b - 1905-07 Grissom, Marv, rhp - 1953 Gross, Kip, rhp - 1999 Gross, Turkey, ss - 1925 Grove, Leftv. lhp - 1934-41 Grullón, Deivy, c - 2020 Grundt, Ken, lhp - 1996-97 Gubanich, Creighton, c - 1999 Guerra, Mike, c - 1951 Guerrero, Mario, ss - 1973-74 Guindon, Bob, 1b - 1964 Gumpert, Randy, rhp - 1952 Gunderson, Eric, Ihp - 1995-96 Gunning, Hy, 1b - 1911 Guthrie, Mark, lhp - 1999 Gutierrez, Jackie, ss - 1983-85 Gutierrez, Ricky, inf - 2004 Gutteridge, Don, inf - 1946-47

H (140) Hageman, Casey, rhp - 1911-12

Halama, John, Ihp - 2005 Hale. Odell. 3b - 1941 Haley, Justin, rhp - 2018 Haley, Ray, c - 1915-16 Hall, Bill, inf-of - 2010 Hall, Charley, rhp - 1909-13 Hall, Matt, lhp - 2020 Hammond, Chris, Ihp - 1997 Hancock, Garry, of - 1978, '80-82 Hancock, Josh, rhp - 2002 Haney, Chris, lhp - 2002 Haney, Fred, 3b - 1926-27 Hanigan, Ryan, c - 2015-16 Hanrahan, Joel, rhp - 2013 Hansack, Devern, rhp - 2006-08 Hansen, Craig, rhp - 2005-06, '08 Hanson, Erik, rhp - 1995 Hardy, Carroll, of - 1960-62 Harikkala, Tim, rhp - 1999 Harper, Harry, lhp - 1920 Harper, Tommy, of - 1972-74 Harrell, Billy, inf - 1961 Harrelson, Ken, 1b-rf - 1967-69 Harris, Bill, rhp - 1938 Harris, Greg, rhp - 1989-94 Harris, Joe, rhp - 1905-07 Harris, Joe, of-1b - 1922-25 Harris, Mickey, lhp - 1940-41, '46-49 Harris, Reggie, rhp - 1996 Harris, Willie, inf-of - 2006 Harriss, Slim, rhp - 1926-28 Harshman, Jack, Ihp - 1959 Hart, Kyle, lhp - 2020 Hartenstein, Chuck, rhp - 1970 Hartley, Grover, c - 1927 Hartley, Mike, rhp - 1995 Hartman, Charley, Ihp - 1908 Harville, Chad, rhp - 2005 Haselman, Bill, c - 1995-97, '03 Hash, Herb, rhp - 1940-41 Hassan, Alex, of - 2014 Hassler, Andy, Ihp - 1978-79 Hatcher, Billy, of - 1992-94 Hatfield, Fred, 3b - 1950-52 Hatteberg, Scott, c - 1995-01 Hatton, Grady, 3b - 1954-56 Hausmann, Clem, rhp - 1944-45 Hayden, John, rf - 1906 Hayes, Frankie, c - 1947 Hearne, Ed. ss - 1910 Heep, Danny, of - 1989-90 Heffner, Bob, rhp - 1963-65 Heflin, Randy, rhp - 1945-46 Heimach, Fred, lhp - 1926 Heise, Bob, inf - 1975-76 Helms, Tommy, inf - 1977 Hembree, Heath, rhp - 2014-20 Hemphill, Charley, rf - 1901 Henderson, Dave, of - 1986-87 Henderson, Rickey, of - 2002 Hendryx, Tim, of - 1920-21 Henriksen, Olaf, of - 1911-17 Henry, Bill, lhp - 1952-55 Henry, Butch, lhp - 1997-98 Henry, Jim, rhp - 1936-37 Hermanson, Dustin, rhp - 2002 Hermida, Jeremy, of - 2010 Hernandez, Darwinzon, lhp - 2019-21 Hernández, Gorkys, of - 2019 Hernández, Kiké, inf/of - 2021 Hernández, Marco, inf - 2016-17, '19

Hernandez, Ramon, Ihp - 1977 Herrera, Jonathan, inf - 2014 Herrera, Mike, inf - 1925-26 Herrin, Tom, rhp - 1954 Hesketh, Joe, lhp - 1990-94 Hetzel, Eric, rhp - 1989-90 Heving, Joe, rhp - 1938-40 Heving, Johnnie, c - 1924-25, '28-30 Hickman, Piano Legs, rhp - 1902 Higgins, Mike, 3b - 1937-38, '46 Hill, Aaron, inf - 2016 Hill, Rich, lhp - 2010-12, '15 Hillenbrand, Shea, 3b - 2001-03 Hiller, Hob, inf - 1920-21 Hillman, Dave, rhp - 1960-61 Hinkle, Gordie, c - 1934 Hinojosa, Dalier, rhp - 2015 Hinrichs, Paul, rhp - 1951 Hinske, Eric, of-1b - 2006-07 Hinson, Paul, ph - 1928 Hisner, Harley, rhp - 1951 Hitchcock, Billy, inf - 1948-49 Hoblitzell, Dick, 1b - 1914-18 Hobson, Butch, 3b - 1975-80 Hockette, George, lhp - 1934-35 Hodapp, Johnny, 2b - 1933 Hoderlein, Mel, inf - 1951 Hoeft, Billy, lhp - 1959 Hoey, John, If - 1906-08 Hoffman, Glenn, ss-3b - 1980-87 Hofmann, Fred, c - 1927-28 Holaday, Bryan, c - 2016 Holcombe, Ken, rhp - 1953 Hollins, Dave, inf - 1995 Holm, Billy, c - 1945 Holt, Brock, inf-of - 2013-19 Holtz, Mike, lhp - 2006 Hooper, Harry, rf - 1909-20 Horn, Sam, dh-1b - 1987-89 Horton, Tony, 1b - 1964-67 Hosey, Dwayne, of - 1995-96 Hottovy, Tommy, lhp - 2011 Houck, Tanner, rhp - 2020-21 House, Tom, Ihp - 1976-77 Housie, Wayne, of - 1991 Howard, Chris, lhp - 1994 Howard, Elston, c - 1967-68 Howard, Paul, of - 1909 Howe, Les, rhp - 1923-24 Howry, Bob, rhp - 2002-03 Hoy, Peter, rhp - 1992 Hoyt, Waite, rhp - 1919-20 Huckaby, Ken, c - 2006 Hudson, Joe, rhp - 1995-97 Hudson, Sid, rhp - 1952-54 Hughes, Ed, rhp - 1905-06 Hughes, Long Tom, rhp - 1902-03 Hughes, Terry, 3b - 1974 Hughson, Tex, rhp - 1941-44, '46-49 Humphrey, Bill, rhp - 1938 Hunt, Ben, lhp - 1910 Hunter, Buddy, inf - 1971, '73, '75 Hunter, Herb, of - 1920 Hurd, Tom, rhp - 1954-56 Hurst, Bruce, lhp - 1980-88 Huskey, Butch, of-inf - 1999 Husting, Bert, rhp - 1902 Hyzdu, Adam, of - 2004-05 Iglesias, Jose, ss - 2011-13, '21

Irvine, Daryl, rhp - 1990-92

J (46)

Jablonowski, Pete, rhp - 1932 (later known as Pete Appleton) Jackson, Conor, of - 2011 Jackson, Damian, inf-of - 2003 Jackson, Ron H., 1b - 1960 Jacobson, Baby Doll, of - 1926-27 Jacobson, Beany, Ihp - 1907 Jamerson, Charley, Ihp - 1924 James, Bill, rhp- 1919 James, Chris, of - 1995 Janvrin, Hal, inf - 1911, 1913-17 Jarvis, Kevin, rhp - 2006 Jarvis, Ray, rhp - 1969-70 Jefferson, Reggie, dh-1b - 1995-99 Jenkins, Ferguson, rhp - 1976-77 Jenkins, Tom, of - 1925-26 Jenks, Bobby, rhp - 2011 Jensen, Jackie, rf - 1954-59, 1961 Jensen, Marcus, c - 2001 Jimenez, Luis, inf - 2015 Johns, Keith, 2b - 1998 Johnson, A. Rankin, rhp - 1914 Johnson, Bob, If - 1944-45 Johnson, Brian, lhp - 2015, '17-19 Johnson, Deron, dh-1b - 1974-76 Johnson, Earl, lhp - 1940-41, '46-50 Johnson, Hank, rhp - 1933-35 Johnson, Jason, rhp - 2006 Johnson, John Henry, lhp - 1983-84 Johnson, Kelly, inf-of - 2014 Johnson, Roy, If-rf - 1932-35 Johnson, Vic. lhp - 1944-45 Johnston, Joel, rhp - 1995 Jolley, Smead, If - 1932-33 Jones, Bobby M, Ihp - 2004 Jones, Charley, of - 1901 Jones, Dalton, inf - 1964-69 Jones, Hunter, Ihp - 2009 Jones, Jake, 1b - 1947-48 Jones, Rick, lhp - 1976 Jones, Sad Sam, rhp - 1916-21 Jones, Todd, rhp - 2003 Joost, Eddie, inf - 1955 Josephson, Duane, c - 1971-72 Judd, Oscar, lhp - 1941-45 Judge, Joe, 1b - 1933-34 Jurak, Ed, inf - 1982-85

Kalish, Ryan, of - 2010, '12 Kallio, Rudy, rhp - 1925 Kapler, Gabe, of - 2003-06 Karger, Ed, lhp - 1909-11 Karl, Andy, rhp - 1943 Karow, Marty, inf - 1927 Karr, Benn, rhp - 1920-22 Kasko, Eddie, ss - 1966 Kell, George, 3b - 1952-54 Kellett, Al, rhp - 1924 Kellett, Red, inf - 1934 Kelley, Trevor, rhp - 2019 Kellum, Win, Ihp - 1901 Kelly, Ed, rhp - 1914 Kelly, Joe, rhp - 2014-18 Keltner, Ken, 3b - 1950 Kemmerer, Russ, rhp - 1954-55, '57 Kendall, Fred, c - 1978

K (55)

Kendail, Fred, c - 1978 Kendrick, Kyle, rhp - 2017 Kennedy, Bill, lhp - 1953 Kennedy, John, inf - 1970-74 Keough, Marty, of - 1956-60 Kickham, Mike, lhp - 2020

Kiecker, Dana, rhp - 1990-91 Kiefer, Joe. rhp - 1925-26 Kielty, Bobby, of - 2007 Kiely, Leo, Ihp - 1951, '54-56, '58-59 Killilay, Jack, rhp - 1911 Kim, Byung-Hyun, rhp - 2003-04 Kim, Sun-Woo, rhp - 2001-02 Kimbrel, Craig, rhp - 2016-18 Kinder, Ellis, rhp - 1948-55 Kinney, Walt, Ihp - 1918 Kinsler, Ian, 2b - 2018 Kison, Bruce, rhp - 1985 Klaus, Billy, ss-3b - 1955-58 Kleinow, Red, c - 1910-11 Kline, Bob, rhp - 1930-33 Kline, Ron, rhp - 1969 Klinger, Bob, rhp - 1946-47 Knackert, Brent, rhp - 1996 Knight, John, 3b - 1907 Kolstad, Hal, rhp - 1962-63 Koonce, Cal, rhp - 1970-71 Kosco, Andy, of - 1972 Kotchman, Casey, inf - 2009 Kotsay, Mark, of-1b - 2008-09 Kottaras, George, c - 2008-09 Kramer, Jack, rhp - 1948-49 Krausse, Lew, rhp - 1972 Kreuger, Rick, lhp - 1975-77 Kroh, Rube, Ihp - 1906-07 Kroner, John, inf - 1935-36 Krug, Marty, inf - 1912 Kutcher, Randy, of - 1988-90

L (90)

LaChance, Candy, 1b - 1902-05 Lackey, John, rhp - 2010-14 Lacy, Kerry, rhp - 1996-97 LaForest, Ty, 3b - 1945 LaFrancois, Roger, c - 1982 Lahoud, Joe, of - 1968-71 Lake, Eddie, rhp - 1943-45 Lakins, Travis, rhp - 2019 Lamabe, Jack, rhp - 1963-65 Lamar, Bill, of - 1919 LaMarre, Ryan, of - 2016 Lamp, Dennis, rhp - 1988-91 Lancellotti, Rick, 1b - 1990 Landis, Bill, lhp - 1967-69 Landis, Jim, of - 1967 Langford, Sam, of - 1926 Lansford, Carney, 3b - 1981-82 Lansing, Mike, inf - 2000-01 LaPorte, Frank, inf-of - 1908 LaRoche, Adam, 1b - 2009 LaRose, John, Ihp - 1978 Lary, Lyn, ss - 1934 Lavarnway, Ryan, c - 2011-14 Layne, Tommy, lhp - 2014-16 Lazor, Johnny, of - 1943-46 Lee, Bill, lhp - 1969-78 Lee. Dud. ss - 1924-26 Lee, Sang-Hoon, Ihp - 2000 LeFebvre, Lefty, lhp - 1938-39 Legett, Lou, c - 1933-35 Leheny, Regis, Ihp - 1932 Lehner, Paul, of - 1952 Leibold, Nemo, of - 1921-23 Leister, John, rhp - 1987, '90 Lemke, Mark, 2b - 1998 Lenhardt, Don. of - 1952, '54 León, Sandy, c - 2015-19 Leonard, H. Dutch, lhp - 1913-18 Lepcio, Ted, inf - 1952-59

Lerchen, Dutch, ss - 1910 LeRoy, Louis, rhp - 1910 Leskanic, Curtis, rhp - 2004 Lester, Jon, lhp - 2006-14 Lewis, Darren, of - 1998-01 Lewis, Duffy, If - 1910-17 Lewis, John, 2b - 1911 Lewis, Ted, rhp - 1901 Leyer, Robinson, rhp - 2020 Levritz, Jim, c - 1998 Lickert, John, c - 1981 Light, Pat, rhp - 2016 Lillibridge, Brent, inf-of - 2012 Lilliquist, Derek, lhp - 1995 Lin, Che-Hsuan, of - 2012 Lin, Tzu-Wei, inf - 2017-20 Lipon, Johnny, ss - 1952-53 Lisenbee, Hod, rhp - 1929-32 Littlefield, Dick, lhp - 1950 Litton, Greg, inf - 1994 Lock, Don, of - 1969 Lockwood, Skip, rhp - 1980 Loepp, George, of - 1928 Lofton, James, inf - 2001 Lollar, Tim, Ihp - 1985-86 Lomasney, Steve, c - 1999 Lonborg, Jim, rhp - 1965-71 Lonergan, Walt, inf - 1911 Loney, James, 1b - 2012 Looney, Brian, lhp - 1995 Lopez, Felipe, inf - 2010 López, Jack, inf - 2021 Lopez, Javier, Ihp - 2006-09 Lopez, Javy, c - 2006 Lord, Harry, 3b - 1907-10 Loretta, Mark, 2b - 2006 Lowe, Derek, rhp - 1997-04 Lowell, Mike, 3b - 2006-10 Lowrie, Jed. inf - 2008-11 Lucas, Johnny, of - 1931-32 Lucey, Joe, rhp - 1925 Lucier, Lou, rhp - 1943-44 Lucroy, Jonathan, c - 2020 Lugo, Julio, ss - 2007-09 Lundgren, Del, rhp - 1926-27 Lupien, Tony, 1b - 1940, '42-43 Lyle, Sparky, lhp - 1967-71 Lynch, Walt, c - 1922 Lynn, Fred, cf - 1974-80 Lyon, Brandon, rhp - 2003 Lyons, Steve, of-inf - 1985-86, '91-93 M (193)

Macfarlane, Mike, c - 1995 MacFayden, Danny, rhp - 1926-32 Machado, Aleiandro, inf - 2005 Machi, Jean, rhp - 2015 Mack, Shane, of - 1997 MacLeod, Bill, lhp - 1962 MacWhorter, Keith, rhp - 1980 Madden, Tom, c - 1909-11 Maddox, Austin, rhp - 2017 Maddux, Mike, rhp - 1995-96 Magrini, Pete, rhp - 1966 Mahay, Ron, of-lhp - 1995, '97-98 Mahomes, Pat , rhp - 1996-97 Mahoney, Chris, rhp - 1910 Mahoney, Jim, ss - 1959 Malaska, Mark, lhp - 2004 Malave, Jose, of - 1996-97 Mallett, Jerry, of - 1959 Maloy, Paul, rhp - 1913 Malzone, Frank, 3b - 1955-65

Mantei, Matt, rhp - 2005 Mantilla, Felix, 2b - 1963-65 Manto, Jeff, inf - 1996 Manuel, Robert, rhp - 2010 Manush, Heinie, of - 1936 Manzanillo, Josias, rhp - 1991 Marchildon, Phil, rhp - 1950 Marcum, Johnny, rhp - 1936-38 Marichal, Juan, rhp - 1974 Marguardt, Ollie, 2b - 1931 Marrero, Deven, inf - 2015-17 Marshall, Bill, ph - 1931 Marshall, Mike, 1b-of - 1990-91 Martin, Babe, c - 1948-49 Martin, Kyle, rhp - 2017 Martinez, Anastacio, rhp - 2004 Martinez, J.D., of/dh - 2018-21 Martinez, Michael, inf-of - 2016 Martinez, Pedro, rhp - 1998-04 Martinez, Ramon, rhp - 1999-00 Martinez, Sandy, c - 2004 Martinez, Victor, c - 2009-10 Marzano, John, c - 1987-92 Masterson, Justin, rhp - 2008-09, '15 Masterson, Walt, rhp - 1949-52 Matchick, Tommy, inf - 1970 Matthews, Bill, rhp - 1909 Matsuzaka, Daisuke, rhp - 2007-12 Mauch, Gene, 2b - 1956-57 Maxwell, Charley, of-1b - 1950-52,'54 Mayer, Wally, c - 1917-18 Maynard, Chick, ss - 1922 Mays, Carl, rhp - 1915-19 Mazza, Chris, rhp - 2020 McAuliffe, Dick, inf - 1974-75 McBride, Tom, of - 1943-47 McCabe, Dick, rhp - 1918 McCall, Windy, lhp - 1948-49 McCann, Emmett, inf - 1926 McCarthy, Tom, rhp - 1985 McCarty, David, of-1b - 2003-05 McCarver, Tim, c - 1974-75 McConnell, Amby, 2b - 1908-10 McDermott, Maurice, lhp - 1948-53 McDill, Allen, lhp - 2001 McDonald, Darnell, of - 2010-12 McDonald, Jim, rhp - 1950 McDonald, John, inf - 2013 McFarland, Ed, c - 1908 McGah, Ed, c - 1946-47 McGee, Willie, of - 1995 McGlothen, Lynn, rhp - 1972-73 McGovern, Art, c - 1905 McGraw, Bob, rhp - 1919 McGuire, Deacon, c - 1907-08 McHale, Jim, of - 1908 McHale, Marty, rhp - 1910-11, '16 McInnis, Stuffy, 1b - 1918-21 McKain, Archie, Ihp - 1937-38 McKeel, Walt, c - 1996-97 McLaughlin, Jud. lhp - 1931-33 McLean, Larry, 1b - 1901 McMahon, Doc, rhp - 1908 McMahon, Don, rhp - 1966-67 McManus, Marty, inf - 1931-33 McMillan, Norm, inf - 1923 McNair, Eric, inf - 1936-38 McNally, Mike, inf - 1915-17, '19-20 McNaughton, Gordon, rhp - 1932 McNeely, Jeff, of - 1993 McNeil, Norm, c - 1919 McWilliams, Bill, ph - 1931

Mejias, Roman, of - 1963-64

Melancon, Mark, rhp - 2012 Mele. Sam. of - 1947-49. '54-55 Melendez, Jose, rhp - 1993-94 Melillo, Oscar, 2b - 1935-37 Melvin, Bob, c - 1993 Mendez, Roman, rhp - 2015 Mendoza, Ramiro, rhp - 2003-04 Menosky, Mike, of - 1920-23 Meola, Mike, rhp - 1933, '36 Merced, Orlando, rf - 1998 Merchant, Andy, c - 1975-76 Mercker, Kent, lhp - 1999 Meredith, Cla, rhp - 2005 Merena, Spike, lhp - 1934 Merloni, Lou, inf - 1998-03 Merson, Jack, 2b - 1953 Metkovich, George, of-1b - 1943-46 Meyer, Russ, rhp - 1957 Michaels, John, lhp - 1932 Middlebrooks, Will, 3b - 2012-14 Midkiff, Dick, rhp - 1938 Mientkiewicz, Doug, 1b - 2004 Miles, Dee, of - 1943 Miley, Wade, Ihp - 2015 Millar, Kevin, 1b-dh - 2003-05 Miller, Andrew, lhp - 2011-14 Miller, Bing, of - 1935-36 Miller, Corky, c - 2006 Miller, Elmer, of - 1922 Miller, Hack, of - 1918 Miller, Mike, inf - 2016 Miller, Otto, 3b - 1930-32 Miller, Rick, of - 1971-77, '81-85 Miller, Trever, lhp - 2011 Miller, Wade, rhp - 2005 Mills, Buster, If - 1937 Mills, Dick, rhp - 1970 Minarcin, Rudy, rhp - 1956-57 Minchey, Nate, rhp - 1993-94, '96 Mirabelli, Doug, c - 2001-07 Mitchell, Charlie, rhp - 1984-85 Mitchell, Fred, rhp - 1901-02 Mitchell, Johnny, ss - 1922-23 Mitchell, Keith, of - 1998 Mitchell, Kevin, of - 1996 Moford, Herb, rhp - 1959 Mohr. Dustan, of - 2006 Molina, Gustavo, c - 2010 Molyneaux, Vince, rhp - 1918 Monbouquette, Bill, rhp - 1958-65 Moncada, Yoan, inf - 2016 Moncewicz, Freddie, ss - 1928 Montgomery, Bob, c - 1970-79 Moore, Bill, c - 1926-27 Moore, Wilcy, rhp - 1931-32 Morales, Franklin, lhp - 2011-13 Morehead, Dave, rhp - 1963-68 Moreland, Mitch, 1b - 2017-20 Moret, Roger, Ihp - 1970-75 Morgan, Cy, rhp - 1907-09 Morgan, Eddie, 1b - 1934 Morgan, Red, 3b - 1906 Morris, Ed, rhp - 1928-31 Morrissey, Deacon, rhp - 1901 Mortensen, Clayton, rhp - 2012-13 Morton, Guy, c - 1954 Morton, Kevin, Ihp - 1991 Moseley, Earl, rhp - 1913 Moser, Walter, rhp - 1911 Moses, Jerry, c - 1965, '68-70 Moses, Wally, of - 1946-48 Moskiman, Doc, 1b-of - 1910 Moss, Brandon, of - 2007-08

Moss, Les, c - 1951 Motter, Taylor, inf - 2021 Moyer, Jamie, Ihp - 1996 Mueller, Bill, 3b - 2003-05 Mueller, Gordie, rhp - 1950 Muffett, Billy, rhp - 1960-62 Mujica, Edward, rhp - 2014-15 Mulleavy, Greg, inf - 1933 Muller, Freddie, inf - 1933-34 Mulligan, Joe, rhp - 1934 Mulroney, Frank, rhp - 1930 Mundy, Bill, 1b - 1913 Muñoz, Yairo, of/inf - 2020-21 Murphy, David, of - 2006-07 Murphy, Johnny, rhp - 1947 Murphy, Rob, Ihp - 1989-90 Murphy, Tom, rhp - 1976-77 Murphy, Walter, rhp - 1931 Murray, George, rhp - 1923-24 Murray, Matt, rhp - 1995 Muser, Tony, 1b - 1969 Musser, Paul, rhp - 1919 Mustaikis, Alex, rhp - 1940 Myer, Buddy, ss-3b - 1927-28 Myers, Elmer, rhp - 1920-22 Myers, Hap, 1b - 1910-11 Myers, Mike, lhp - 2004-05

N (35) Nabholz, Chris, lhp - 1994 Naehring, Tim, ss-3b - 1990-97 Nagle, Judge, rhp - 1911 Nagy, Mike, rhp - 1969-72 Napoli, Mike, 1b - 2013-15 Narleski, Bill, inf - 1929-30 Nava, Daniel, of - 2010, '12-15 Navarro, Yamaico, ss - 2010-11 Neal, Blaine, rhp - 2005 Neitzke, Ernie, rhp - 1921 Nelson, Bryant, inf-of - 2002 Nelson, Joe, rhp - 2004, '10 Neubauer, Hal, rhp - 1925 Newhauser, Don, rhp - 1972-74 Newman, Jeff, c - 1983-84 Newsom, Bobo, rhp - 1937 Newsome, Dick, rhp - 1941-43 Newsome, Skeeter, inf - 1941-45 Niarhos, Gus, c - 1952-53 Nichols, Chet, Ihp - 1960-63 Nichols, Reid, of - 1980-85 Niemiec, Al, rhp - 1934 Niles, Harry, of-inf - 1908-10 Nipper, Al, rhp - 1983-87 Nippert, Merlin, rhp - 1962 Nixon, Otis, cf - 1994 Nixon, Russ, c - 1960-65, '68 Nixon, Trot, rf - 1996, 1998-06 Nixon, Willard, rhp - 1950-58 Nomo, Hideo, rhp - 2001 Nonnenkamp, Leo, of - 1938-40 Nourse, Chet, rhp - 1909

0 (46)

Oberlin, Frank, rhp - 1906-07 O'Berry, Mike, c - 1979 O'Brien, Buck, rhp - 1911-13 O'Brien, Jack, of - 1903 O'Brien, Syd, inf - 1969 O'Brien, Tom, of - 1949-50 O'Doul, Lefty, lhp - 1923

Nunamaker, Les, c - 1911-14

Nunnally, Jon, of - 1999

Nunez, Eduardo, inf - 2017-19

Offerman, Jose, inf-dh - 1999-02 Ogando, Alexi, rhp - 2015 Oglivie, Ben, of - 1971-73 Ohka, Tomokazu, rhp - 1999-01 Ojeda, Bob, lhp - 1980-85 Okajima, Hideki, lhp - 2007-11 Okrie, Len, c - 1952 O'Leary, Troy, of - 1995-01 Olerud, John, 1b - 2005 Oliver, Darren, lhp - 2002 Oliver, Gene, c - 1968 Oliver, Joe, c - 2001 Oliver, Tom, cf - 1930-33 Olmstead, Hank, rhp - 1905 Olson, Karl, of - 1951, '53-55 Olson, Marv, 2b - 1931-33 Olson, Ted, rhp - 1936-38 O'Neill, Bill, of - 1904 O'Neill, Emmett, rhp - 1943-45 O'Neill, Steve, c - 1924 Ontiveros, Steve, rhp - 2000 Orme, George, of - 1920 O'Rourke, Frank, inf - 1922 Ort, Kaleb, rhp - 2021 Ortiz, David, dh-1b - 2003-16 Ortiz, Luis, 3b - 1993-94 Osich, Josh, lhp - 2020 Osinski, Dan, rhp - 1966-67 Ostdiek, Harry, c - 1908 Ostermueller, Fritz, lhp - 1934-40 Ostrowski, John, of-inf - 1948 O'Sullivan, Sean - rhp - 2016 Ottavino, Adam, rhp - 2021 Owen, Marv, inf - 1940 Owen, Mickey, c - 1954 Owen, Spike, ss - 1986-88 Owens, Frank, c - 1905 Owens, Henry, Ihp - 2015-16 Owings, Chris, inf - 2019

P (102)

Padilla, Vicente, rhp - 2012 Pagliaroni, Jim, c - 1955, '60-62 Palm, Mike, rhp - 1948 Pankovits, Jim, inf - 1990 Papai, Al, rhp - 1950 Pape, Larry, rhp - 1909, '11-12 Papelbon, Jonathan, rhp - 2005-11 Papi, Stan, inf - 1979-80 Parent, Freddy, ss - 1901-07 Parnell, Mel, lhp - 1947-56 Parrish, Larry, 1b-dh - 1988 Partee, Roy, c - 1943-44, '46-47 Partenheimer, Stan, Ihp - 1944 Paschal, Ben, of - 1920 Patten, Casey, Ihp - 1908 Patterson, Eric, inf-of - 2010 Patterson, Hank, c - 1932 Pattin, Marty, rhp - 1972-73 Pauley, David, rhp - 2006, '08 Payletich, Don, c - 1970-71 Paxton, Mike, rhp - 1977 Payton, Jay, of - 2005 Peacock, Brad, rhp - 2021 Peacock, Johnny, c - 1937-44 Pearce, Steve, 1b - 2018-19 Peavy, Jake, rhp - 2013-14 Pedroia, Dustin, 2b - 2006-19 Peguero, Carlos, of - 2015 Pellagrini, Eddie, inf - 1946-47 Pemberton, Rudy, of - 1996-97 Pena, Alejandro, rhp - 1995 Pena, Carlos, 1b - 2006

Pena, Jesus, Ihp - 2000 Pena, Juan, rhp - 1999 Peña, Tony, c - 1990-93 Pena, Wily Mo, of-dh - 2006-07 Pennington, Brad, lhp - 1996 Pennock, Herb, lhp - 1915-17, '19-22, '34 Penny, Brad, rhp - 2009 Peraza, José, inf - 2020 Pérez, Martín, lhp - 2020-21 Perez, Tony, 1b-dh - 1980-82 Perisho, Matt, lhp - 2005 Perrin, Jack, of - 1921 Person, Robert, rhp - 2003 Pertica, Bill, rhp - 1918 Pesky, Johnny, ss-3b - 1942, '46-52 Petagine, Roberto, 1b - 2005 Peters, Gary, Ihp - 1970-72 Peterson, Bob, c - 1906-07 Petrocelli, Rico, ss-3b - 1963, '65-76 Petry, Dan, rhp - 1991 Philley, Dave, of - 1962 Phillips, Brandon, inf - 2018 Phillips, Ed, rhp - 1970 Pichardo, Hipolito, rhp - 2000-01 Picinich, Val, c - 1923-25 Pickering, Calvin, 1b-dh - 2001 Pickering, Urbane, 3b - 1931-32 Pierce, Jeff, rhp - 1995 Piercy, Bill, rhp - 1922-24 Piersall, Jimmy, cf - 1950, '52-58 Pierzynski, A.J., c - 2014 Pillar, Kevin, of - 2020 Pineiro, Joel, rhp - 2007 Pipgras, George, rhp - 1933-35 Pirkl, Greg, 1b - 1996 Pittenger, Pinky, of-inf - 1921-23 Pivetta, Nick, rhp - 2020-21 Pizarro, Juan, lhp - 1968-69 Plantier, Phil. of - 1990-92 Plawecki, Kevin, c - 2020-21 Plews, Herb, 2b - 1959 Plympton, Jeff, rhp - 1991 Podsednik, Scott, of - 2012 Poindexter, Jennings, Ihp - 1936 Pole, Dick, rhp - 1973-76 Polly, Nick, 3b - 1945 Pomeranz, Drew - Ihp - 2016-18 Pond, Ralph, of - 1910 Porcello, Rick, rhp - 2015-19 Poquette, Tom, of - 1979, '81 Porter, Dick, of - 1934 Porterfield, Bob, rhp - 1956-58 Portugal, Mark, rhp - 1999 Potter, Nelson, rhp - 1941 Poulsen, Ken, inf - 1967 Poyner, Bobby, lhp - 2018-19 Pozo, Arquimedez, inf - 1996-97 Pratt. Del. 2b - 1921-22 Pratt, Larry, c - 1914 Prentiss, George, rhp - 1901-02 Price, David - lhp - 2016-19 Price, Joe, lhp - 1989 Pride, Curtis, of-dh - 1997, '00 Prothro, Doc, 3b - 1925 Pruiett, Tex, rhp - 1907-08 Puello, César, of - 2020 Pulsipher, Bill, lhp - 2001 Punto, Nick, inf - 2012 Purtell, Billy, inf - 1910-11 Pytlak, Frankie, c - 1941, '45-46

0 (6) Ouantrill, Paul, rhp - 1992-94 Quinn, Frank, rhp - 1949-50 Quinn, Jack, rhp - 1922-25 Quinones, Rey, ss - 1986

Quintana, Carlos, 1b-of - 1988-91, '93 Quiroz, Guillermo, c - 2012

R (107) Radatz, Dick, rhp - 1962-66 Rader, Dave, c - 1980 Rainey, Chuck, rhp - 1979-82 Ramírez, Erasmo, rhp - 2019 Ramirez, Hanley, inf - 2005, '15-18 Ramirez, Manny, If - 2001-08 Ramirez, Noe, rhp - 2015-17 Ramirez, Ramon, rhp - 2009-10 Ranaudo, Anthony, rhp - 2014 Rapp, Pat, rhp - 1999 Reardon, Jeff, rhp - 1990-92 Reder, Johnny, 1b - 1932 Reddick, Josh, of - 2009-11 Reed, Addison, rhp - 2017 Reed, Jerry, rhp - 1990 Reed, Jody, 2b-ss - 1987-92 Reese, Pokey, ss-2b - 2004 Reeves, Bobby, inf - 1929-31 Regan, Bill, 2b - 1926-30 Rehg, Wally, of - 1913-15 Reichle, Dick, of - 1922-23 Remlinger, Mike, Ihp - 2005 Remmerswaal, Win, rhp - 1979-80 Remy, Jerry, 2b - 1978-84 Renda, Tony, inf - 2018 Renfroe, Hunter, of - 2021 Renko, Steve, rhp - 1979-80 Renna, Bill, of - 1958-59 Renteria, Edgar, ss - 2005 Repko, Jason, of - 2012 Repulski, Rip, of - 1960-61 Reyes, Carlos, rhp - 1998 Reves, Dennys, Ihp - 2011 Reynolds, Carl, of - 1934-35 Rhodes, Gordon, rhp - 1932-35 Rhodes, Tuffy, of - 1995 Rhyne, Hal, ss - 1929-32 Rice, Jim, If-dh - 1974-89 Rich, Woody, rhp - 1939-41 Richards, Garrett, rhp - 2021 Richardson, Dustin, lhp - 2009-10 Richardson, Jeff, inf - 1993 Richter, Al. ss - 1951, '53 Riggert, Joe, of - 1911 Rigney, Topper, ss - 1926-27 Riles, Ernest, inf - 1993 Rios, Yacksel, rhp - 2021 Ripley, Allen, rhp - 1978-79 Ripley, Walt, rhp - 1935 Rising, Pop, of - 1905 Riske, David, rhp - 2006 Ritchie, Jay, rhp - 1964-65 Rivera, Luis, ss - 1989-93 Rivero, Carlos, inf - 2014 Roberts, Dave, of - 2004

Roberts, Ryan, inf - 2014

Robinson, Aaron, c - 1951

Robinson, Jack, rhp - 1949

Rodgers, Bill, 2b - 1915

Robidoux, Billy Jo, 1b - 1990

Robinson, Floyd, of - 1968

Robles, Hansel, rhp - 2021

Rochford, Mike, Ihp - 1988-90

Rodriguez, Carlos, inf - 1994-95 Rodriguez, Eduardo, lhp - 2015-19, '21 Rodriguez, Frankie, rhp - 1995 Rodriguez, Steve, inf - 1995 Rodriguez, Tony, inf - 1996 Rogell, Billy, inf - 1925, '27-28 Rogers, Lee, lhp - 1938 Roggenburk, Garry, lhp - 1966, '68-69 Rohr, Billy, lhp - 1967 Rollings, Red, inf - 1927-28 Romero, Ed, inf - 1986-89 Romero, J.C., lhp - 2007 Romero, Mandy, c - 1998 Romero, Niuman, inf - 2010 Romine, Kevin, of - 1985-91 Romo, Vicente, rhp - 1969-70 Rosar, Buddy, c - 1950-51 Rose, Brian, rhp - 1997-00 Rosenthal, Si, of - 1925-26 Ross, Buster, Ihp - 1924-26 Ross, Cody, of - 2012 Ross, David, c - 2008, '13-14 Ross Jr., Robbie, lhp - 2015-17 Roth, Braggo, cf - 1919 Rothrock, Jack, rhp - 1925-32 Rowland, Rich, c - 1994-95 Royer, Stan, inf - 1994 Rudi, Joe, of - 1981 Ruel, Muddy, c - 1921-22, '31 Ruffing, Red, rhp - 1924-30 Runnels, Pete, 2b-1b - 1958-62 Rupe, Ryan, rhp - 2003 Russell, Allan, rhp - 1919-22 Russell, Jack, rhp - 1926-32, '36 Russell, Jeff, rhp - 1993-94 Russell, Rip, 3b - 1946-47 Ruth, Babe, Ihp-of - 1914-19 Rutledge, Josh, inf - 2015-17 Ryan, Jack, rhp - 1909 Ryan, Jack, of - 1929 Ryan, Ken, rhp - 1992-95 Ryan, Mike, c - 1964-67 Ryba, Mike, rhp - 1941-46 Rye, Gene, of - 1931

S (192)

Saberhagen, Bret, rhp - 1997-01 Sadler, Donnie, 2b-ss - 1998-00 Sadowski, Bob, rhp - 1966 Sadowski, Ed, c - 1960 Saito, Takashi, rhp - 2009 Sale, Chris, lhp - 2017-19, '21 Saltalamacchia, Jarrod, c - 2010-13 Sambito, Joe, lhp - 1986-87 Sanchez, Angel, inf - 2010 Sanchez, Freddy, inf - 2002-03 Sanchez, Rey, inf - 2002 Sanders, Ken, rhp - 1966 Sandoval, Pablo, 3b - 2015-17 Santana, Danny, inf/of - 2021 Santana, Marino, rhp - 1999 Santiago, Jose, rhp - 1966-70 Santos, Angel, inf - 2001 Satriano, Tom, c - 1969-70 Sauerbeck, Scott, Ihp - 2003 Sawamura, Hirokazu, rhp - 2021 Sax, Dave, c - 1985-87 Sayles, Bill, rhp - 1939 Scarborough, Ray, rhp - 1951-52 Scarritt, Russ, If - 1929-31 Schang, Wally, c-of - 1918-20 Schanz, Charley, rhp - 1950

Scherbarth, Bob, c - 1950

Schilling, Chuck, 2b - 1961-65

Schilling, Curt, rhp - 2004-07

Schiraldi, Calvin, rhp - 1986-87

Schlesinger, Bill, of - 1965 Schlitzer, Biff, rhp - 1909 Schmees, George, lhp - 1952 Schmidt, Dave, c - 1981 Schmitz, Johnny, Ihp - 1956 Schoeneweis, Scott, lhp - 2010 Schofield, Dick, inf - 1969-70 Schourek, Pete, Ihp - 1998, '00-01 Schrecongost, Ossee, c - 1901 Schreiber, John, rhp - 2021 Schroll, Al., rhp- 1958-59 Schwall, Don, rhp - 1961-62 Schwarber, Kyle, of - 2021 Scott. Everett. ss - 1914-21 Scott, George, 1b - 1966-71, '77-79 Scott, Robby, Ihp - 2016-18 Scutaro, Marco, ss - 2010-11 Seabold, Connor, rhp - 2021 Seanez, Rudy, rhp - 2003, '06 Seaver, Tom, rhp - 1986 Seeds, Bob, inf-of - 1933-34 Segui, Diego, rhp - 1974-75 Seibel, Phil, lhp - 2004 Selbach, Kip, of - 1904-06 Selby, Bill, inf - 1996 Sele, Aaron, rhp - 1993-97 Sellers, Jeff, rhp - 1985-88 Selsky, Steve, of-inf - 2017 Settlemire, Merle, lhp - 1928 Shaner, Wally, of - 1926-27 Shanks, Howard, inf - 1923-24 Shannon, Red, 2b - 1919 Shaw, Al, c - 1907 Shaw, Travis, inf - 2015-16, '21 Shawaryn, Mike, rhp - 2019 Shea, John, Ihp - 1928 Shea, Merv, c - 1933 Sheaffer, Danny, c - 1987 Shealy, Ryan, 1b - 2010 Shean, Dave, 2b - 1918-19 Sheets, Andy, inf - 2000 Sheldon, Rollie, rhp - 1966 Shepherd, Keith, rhp - 1995 Sheridan, Neill, of - 1948 Shields, Ben, lhp - 1930 Shiell, Jason, rhp - 2003 Shofner, Strick, 3b - 1947 Shoppach, Kelly, c - 2005, '12 Shore, Ernie, rhp - 1914-17 Short, Bill, lhp - 1966 Shorten, Chick, of - 1915-17 Shouse, Brian, lhp - 1998 Shumpert, Terry, inf - 1995 Siebern, Norm, 1b-of - 1967-68 Siebert, Sonny, rhp - 1969-73 Simmons, Al, of - 1943 Simmons, Pat. rhp - 1928-29 Sisler, Dave, rhp - 1956-59 Sizemore, Grady, of - 2014 Sizemore, Ted, 2b - 1979-80 Skinner, Camp, of - 1923 Skok, Craig, Ihp - 1973 Slattery, Jack, c - 1901 Slayton, Steve, rhp - 1928 Slocumb, Heathcliff, rhp - 1996-97 Small, Charley, of - 1930 Smith, Al, 3b-of - 1964 Smith, Bob, Ihp - 1955

Smith, Bob Riverboat, Ihp - 1958 Smith, Broadway Aleck, c - 1903 Smith, Carson, rhp - 2016-18 Smith, Charley, rhp - 1909-11 Smith, Chris, rhp - 2008 Smith, Dan, rhp - 2000 Smith, Doug, Ihp - 1912 Smith, Eddie, lhp - 1947 Smith, Elmer, of - 1922 Smith, Frank, rhp - 1910-11 Smith, George, C., 2b - 1966 Smith, George, S., rhp - 1930 Smith, John, 1b - 1931 Smith, Josh, rhp - 2019 Smith, Lee, rhp - 1988-90 Smith, Paddy, c - 1920 Smith, Pete, rhp - 1962-63 Smith, Reggie, cf-rf - 1966-73 Smith, Zane, Ihp - 1995 Smithson, Mike, rhp - 1988-89 Smoltz, John, rhp - 2009 Snell, Wally, c - 1913 Snopek, Chris, inf - 1998 Snow, J.T., 1b - 2006 Snyder, Brandon, inf - 2013 Snyder, Earl, 3b - 2004 Snyder, Kyle, rhp - 2006-08 Solters, Moose, of - 1934-35 Sommers, Rudy, Ihp - 1926-27 Sothoron, Allan, rhp - 1921 Spanswick, Bill, Ihp - 1964 Sparks, Tully, rhp - 1902 Speaker, Tris, cf - 1907-15 Spears, Nate, inf - 2011-12 Spence, Stan, of - 1940-41, '48-49 Spencer, Tubby, c - 1909 Spognardi, Andy, inf - 1932 Sprague, Ed, inf - 2000 Spring, Jack, Ihp - 1957 Springs, Jeffrey, Ihp - 2020 Sprowl, Bobby, lhp - 1978 Stahl, Chick, cf - 1901-06 Stahl, Jake, 1b-c - 1903, '08-10, '12-13 Stairs, Matt, of - 1995 Stallard, Tracy, rhp - 1960-62 Standaert, Jerry, 1b - 1929 Stange, Lee, rhp - 1966-70 Stanifer, Rob, rhp - 2000 Stanley, Bob, rhp - 1977-89 Stanley, Mike, c-1b - 1996-00 Stansbury, John, 3b - 1918 Stanton, Mike, lhp - 1995-96, '05 Stapleton, Dave, inf - 1980-86 Statz, Jigger, of - 1920 Steele, Elmer, rhp - 1907-09 Steiner, Ben, 2b - 1945-46 Steiner, Red, c - 1945 Stenhouse, Mike, of-1b - 1986 Stephens, Gene, of - 1952-53, '55-60 Stephens, Vern, ss-3b - 1948-52 Stephenson, Jerry, rhp - 1963, '65-68 Stern, Adam, of - 2005-06 Stewart, Sammy, rhp - 1986 Stewart, Zach, rhp - 2012 Stigman, Dick, Ihp - 1966 Stimson, Carl, rhp - 1923 Stobbs, Chuck, Ihp - 1947-51 Stock, Robert, rhp - 2020 Stokes, Al. c - 1925-26 Stone, Dean, Ihp - 1957 Stone, George, of - 1903 Stone, Jeff, of - 1989-90

Storie, Howie, c - 1931-32 Stringer, Lou, inf - 1948-50 Strunk, Amos, of - 1918-19 Stuart, Dick, 1b - 1963-64 Stumpf, George, of - 1931-33 Sturdivant, Tom, rhp - 1960 Stynes, Chris, inf-of - 2001 Suchecki, Jim, rhp - 1950 Sullivan, Denny, cf - 1907-08 Sullivan, Frank, rhp - 1953-60 Sullivan, Haywood, c -1955, '57, '59-60 Sullivan, Marc, c - 1982, '84-87 Sumner, Carl, of - 1928 Suppan, Jeff, rhp - 1995-97, '03 Susce, George, D., rhp - 1955-58 Sutton, Drew, inf - 2011 Swanson, Bill, inf - 1914 Sweeney, Bill. 1b - 1930-31 Sweeney, Ryan, of - 2012 Swihart, Blake, c-of - 2015-19 Swindell, Greg, lhp - 1998 Swormstedt, Len, rhp - 1906

T (58)

Tabor, Jim. 3b - 1938-44 Taitt, Doug, of - 1928-29 Tanana, Frank, lhp - 1981 Tannehill, Jesse, Ihp - 1904-08 Tapia, Domingo, rhp - 2020 Tarbert, Arlie, of - 1927-28 Tartabull, Jose, of - 1966-68 Tarver, La Schelle, of - 1986 Tasby, Willie, cf - 1960 Tate, Bennie, c - 1932 Tatum, Jim, 3b - 1996 Tatum, Ken, rhp - 1971-73 Tavares, Jesus, of - 1997 Tavarez, Julian, rhp - 2006-08 Taylor, Ben, rhp - 2017 Taylor, Harry, rhp - 1950-52 Taylor, Josh, lhp - 2019-21 Taylor, Scott, lhp - 1992-93 Tazawa, Junichi, rhp - 2009, '11-16 Tebbetts, Birdie, c - 1947-50 Terry, Yank, rhp - 1940, '42-45 Thielman, Jake, rhp - 1908 Thomas, Blaine, rhp - 1911 Thomas, Fred, 3b - 1918 Thomas, George, of - 1966-71 Thomas, Justin, Ihp - 2012 Thomas, Lee, 1b-rf - 1964-65 Thomas, Pinch, c - 1912-17 Thomas, Tommy, rhp - 1937 Thomson, Bobby, of - 1960 Thoney, Jack, of - 1908-09, '11 Thormahlen, Hank, lhp - 1921 Thornburg, Tyler, rhp - 2018-19 Thornton, Matt, lhp - 2013 Throneberry, Faye, of - 1952, '55-57 Thurston, Joe, inf - 2008 Tiant, Luis, rhp - 1971-78 Tillman, Bob, c - 1962-67 Timlin, Mike, rhp - 2003-08 Tinsley, Lee, of - 1994-96 Tobin, Jack, of - 1926-27 Tobin, Jackie, 3b - 1945 Todt, Phil, 1b - 1924-30 Tolar, Kevin, Ihp - 2003 Tomberlin, Andy, of - 1994 Tonneman, Tony, c - 1911 Torrez, Mike, rhp - 1978-82 Traber, Billy, lhp - 2009

Trautwein, John, rhp - 1988 Travis, Sam, 1b - 2017-19 Triggs, Andrew, rhp - 2020 Trimble, Joe, rhp - 1955 Trlicek, Ricky, rhp - 1994, '97 Trout, Dizzy, rhp - 1952 Truesdale, Frank, 2b - 1918 Trujillo, Mike, rhp - 1985-86 Tudor, John, lhp - 1979-83 Turley, Bob, rhp - 1963

U (4)

Uehara, Koji, rhp - 2013-16 Umphlett, Tom, cf - 1953 Unglaub, Bob. inf - 1904-05, '07-08 Urbina, Ugueth, rhp - 2001-02

V (35)

Vache, Tex, of - 1925 Valdez, Carlos, rhp - 1998 Valdez, Julio, ss - 1980-83 Valdez, Phillips, rhp - 2020-21 Valdez, Sergio, rhp - 1994 Valencia, Danny, 3b - 2012 Valentin, John, ss-3b - 1992-01 Valle, Dave, c - 1994 Van Camp, Al, of-1b - 1931-32 Vandenburg, Hy, rhp - 1935 Van Buren, Jermaine, rhp - 2006 Van Dyke, Ben, lhp - 1912 VanEgmond, Tim, rhp - 1994-95 Van Every, Jonathan, of - 2008-10 Varitek, Jason, c - 1997-11 Varvaro, Anthony, rhp - 2015 Vaughn, Mo, 1b - 1991-98 Vázquez, Christian, c - 2014, '16-21 Vazquez, Ramon, inf - 2005 Veach, Bobby, rhp - 1924-25 Veale, Bob, lhp - 1972-74 Velazquez, Gil, inf - 2008-09 Velazquez, Hector, rhp - 2017-19 Veras, Dario, rhp - 1998 Veras, Wilton, 3b - 1999-00 Verdugo, Alex, of - 2020-21 Vernon, Mickey, 1b - 1956-57 Vick, Sammy, of - 1921 Victorino, Shane, of - 2013-15 Villarreal, Brayan, rhp - 2013 Viola, Frank, lhp - 1992-94 Vitt, Oscar, inf - 1919-21 Vollmer, Clyde, of - 1950-53 Volz, Jake, rhp - 1901 Vosmik, Joe, If - 1938-39

W (110) Wade, Jake, Ihp - 1939 Wagner, Charlie, rhp - 1938-42, '46 Wagner, Billy, Ihp - 2009 Wagner, Gary, rhp - 1969-70 Wagner, Hal, c - 1944, '46-47 Wagner, Heinie, ss-2b - 1906-13, '15-16, '18 Wakefield, Tim, rhp - 1995-11 Walberg, Rube, Ihp - 1934-37 Walden, Marcus, rhp - 2018-20 Walker, Chico, of - 1980-81, '83-84 Walker, Tillie, cf - 1916-17 Walker, Todd, 2b - 2003 Wall, Murray, rhp - 1957-59 Walsh, Jimmy, of - 1916-17 Walters, Bucky, inf - 1933-34 Walters, Fred, c - 1945

Walters, Roxy, c - 1919-23

Wambsganss, Bill, 2b - 1924-25 Wanninger, Pee Wee, ss - 1927 Warner, John, c - 1902 Warstler, Rabbit, ss-2b - 1930-33 Wasdin, John, rhp - 1997-00 Waslewski, Gary, rhp - 1967-68 Watson, Bob. 1b - 1979 Watwood, Johnny, of-1b - 1932-33 Weaver, Monte, rhp - 1939 Webb. Earl. rf - 1930-32 Weber, Ryan, rhp - 2019-21 Webster, Allen, rhp - 2013-14 Webster, Lenny, c - 1999 Webster, Ray, 2b - 1960 Wedge, Eric, c - 1991-92, '94 Weeks, Jemile, inf-of - 2014-15 Weiland, Bob, Ihp - 1932-34 Weiland, Kyle, rhp - 2011 Welch, Frank, of - 1927 Welch, Herb, ss - 1925 Welch, Johnny, rhp - 1932-36 Wells, David, lhp - 2005-06 Welzer, Tony, rhp - 1926-27 Wenz, Fred, rhp - 1968-69 Werber, Bill, inf - 1933-36 Werle, Bill, lhp - 1953-54 Wertz, Vic, 1b - 1959-61 West, David, lhp - 1998 Wheeler, Dan, rhp - 2011 White, Matt, lhp - 2003 White, Sammy, c - 1951-59 Whiteman, George, of - 1907, '18 Whiten, Mark, rf - 1995 Whitlock, Garrett, rhp - 2021 Whitt, Ernie, c - 1976 Widmar, Al, rhp - 1947 Wight, Bill, lhp - 1951-52 Wilber, Del, c - 1952-54 Wilhoit, Joe, of - 1919 Williams, Dana, If - 1989 Williams, Dave, lhp - 1902 Williams, Denny, of - 1924-25, '28 Williams, Dib, inf - 1935 Williams, Dick, inf-of - 1963-64 Williams, Ken, of - 1928-29 Williams, Randy, lhp - 2011 Williams, Rip, 1b-c - 1911 Williams, Stan, rhp - 1972 Williams, Ted, If - 1939-42, '46-60 Williamson, Scott, rhp - 2003-04 Willoughby, Jim, rhp - 1975-77 Wills, Ted, lhp - 1959-62 Wilson, Alex, rhp - 2013-14 Wilson, Archie, of - 1952 Wilson, Duane, lhp - 1958 Wilson, Earl, rhp - 1959-60, '62-66 Wilson, Gary, 2b - 1902 Wilson, Jack, rhp - 1935-41 Wilson, Jim, rhp - 1945-46 Wilson, John, rhp - 1927-28 Wilson, Les. of - 1911 Wilson, Squanto, 1b - 1914 Wiltse, Hal, lhp - 1926-28 Wingfield, Ted, rhp - 1924-27 Winn, George, Ihp - 1919 Winningham, Herm, of - 1992 Winsett, Tom, rhp - 1930-31, '33 Winter, George, rhp - 1901-08 Winters, Clarence, rhp - 1924 Wise, Rick, rhp - 1974-77 Wittig, Johnny, rhp - 1949 Wolcott, Bob, rhp - 1999

Wolfe, Larry, inf - 1979-80 Wolter, Harry, lhp - 1909 Wong, Connor, c - 2021 Wood, Smoky Joe, rhp - 1908-15 Wood, Joe, rhp - 1944 Wood, Ken, of - 1952 Wood, Wilbur, lhp - 1961-64 Woodard, Steve, rhp - 2003 Woods, John, rhp - 1924 Woods, Pinky, rhp - 1943-45 Woodward, Chris, inf - 2009 Woodward, Rob, rhp - 1985-88 Wooten, Shawn, c-of - 2005 Workman, Brandon, rhp - 2013-14, '17-21 Workman, Hoge, rhp - 1924 Worthington, Al, rhp - 1960 Wright, Jim, rhp - 1978-79 Wright, Steven, rhp - 2013-19 Wright, Tom, of - 1948-51 Wyatt, John, rhp - 1966-68 Wyckoff, John, rhp - 1916-18

X (0)

Y (8)

Yastrzemski, Carl, If-1b - 1961-83 Yerkes, Steve, 2b-ss - 1909, '11-14 York, Rudy, 1b - 1946-47 Youkilis, Kevin, 1b-3b - 2004-12 Young, Chris, of - 2016-17 Young, Cy, rhp - 1901-08 Young, Matt, lhp - 1991-92 Young, Tim, Ihp - 2000

Z (8)

Zahniser, Paul, rhp - 1925-26 Zarilla, Al, of - 1949-50, '52-53 Zauchin, Norm, 1b - 1951, '55-57 Zeiser, Matt, rhp - 1914 Ziegler, Brad, rhp - 2016 Zink, Charlie, rhp - 2008 Zuber, Bill, rhp - 1946-47 Zupcic, Bob, of - 1991-94

All-Time Red Sox Managers (With Positions As Players)

Boudreau, Lou, ss - 1952-54
Carrigan, Bill, c - 1913-16, '27-29
Chance, Frank, 1b - 1923
Collins, Jimmy, 3b - 1901-06
Collins, Shano, of - 1931-32
Cora, Alex, inf - 2018-19, '21
Cronin, Joe, ss - 1935-47
Donovan, Patsy, of - 1910-11
Duffy, Hugh, of - 1921-22
Farrell, John, rhp - 2013-17
Fohl, Lee, c - 1924-26
Francona, Terry, inf-of - 2004-11
Harris, Bucky, 2b - 1934
Herman, Billy, 2b - 1964-66

Barrow, Ed - 1918-20 (no pro exp.)

*Baker, Del, c - 1960

Barry, Jack, ss-2b - 1917

Higgins, Mike, 3b - 1955-59, '60-62
Hobson, Butch, 3b - 1992-94
Houk, Ralph, c - 1981-84
Huff, George, c - 1907
Johnson, Darrell, c - 1974-76
Jurges, Billy, inf - 1959-60
Kasko, Eddie, ss - 1970-73
Kennedy, Kevin, c - 1995-96
Kerrigan, Joe, rhp - 2001
Lake, Fred, c - 1908-09
Little, Grady, c - 2002-03
*Lovullo, Torey, inf - 2015
McCarthy, Joe, inf-of - 1948-50
McGuire, Deacon, c - 1907-08
McManus, Marty, inf - 1932-33

McNamara, John, c - 1985-88

Morgan, Joe, inf - 1988-91

O'Neill, Steve, c - 1950-51
Pesky, Johnny, ss-3b - 1963-64, *'80
*Popowski, Eddie, inf - 1969, '73
Roenicke, Ron, of - 2020
*Runnels, Pete, 2b-1b - 1966
Stahl, Chick, cf - 1906
Stahl, Jake, 1b-c - 1912-13
Unglaub, Bob, inf - 1907
Valentine, Bobby, of - 2012
Wagner, Heinie, ss-2b - 1930
Williams, Dick, inf-of - 1967-69
Williams, Jimy, inf - 1997-01
*York, Rudy, 1b - 1959
*Young, Cy, rhp - 1907
Zimmer, Don. inf - 1976-80

*Interim Manager

All-Time Red Sox Coaches (1921-2021) and Head Trainers (1940-2021)

Alicea, Luis - 2007-08 Allenson, Gary - 1992-94 Amaro Jr., Ruben - 2016-17 Bailey, Buddy - 2000 Baker, Del - 1945-48, '53-60 Bannister, Brian - 2016-19 Barkett, Andy - 2018-19 Berardino, Dick - 1989-91 Berg, Moe - 1939-41 Beyeler, Arnie - 2013-15 Bjornson, Craig - 2018-19 Bogar, Tim - 2009-12 Brown, Mace - 1965 Brvant, Don - 1974-76 Bumbry, Al - 1988-93 Burke, Jimmy - 1921-23 Burleson, Rick - 1992-93 Burns, Jack - 1955-59 Burwell, Bill - 1944 Bush, Dave - 2020-21 Butterfield, Brian - 2013-17 Camilli, Doug - 1970-73 Carey, Tom - 1946-47 Carlucci, Dave - 1996 Cloninger, Tony - 2002-03 Colbrunn, Greg - 2013-14 Coleman, Bob - 1928 Combs. Earl - 1948-52 Cubbage, Mike - 2002-03 Cumberland, John - 1995, '99-01 Cuvler, Kiki - 1949 Daly, Tom - 1933-46 Davis, Chili - 2015-17 DiSarcina, Gary - 2017 Dobson, Joe - 1954 Doerr, Bobby - 1967-69 Dorish, Harry - 1963 Down, Rick - 2001 Duffy, Hugh - 1931, '39 Easler, Mike - 1993-94 Ellis, Sammy - 1996 Evans, Dwight - 2002 Falk, Bibb - 1934 Farrell, John - 2007-10 Fatse, Peter - 2020-21 Febles, Carlos - 2018-21 Ferriss, Dave - 1955-59 Fischer, Bill - 1985-91 Gale, Rich - 1992-93 Gardner, Billy - 1965-66 Goodwin, Tom - 2018-21 *Gregson, Goose - 2003 Haddix, Harvey - 1971 Hale, DeMarlo - 2006-11 Harper, Tommy - 1980-84, '00-02 Haselman, Bill - 2005-06 Hebner, Richie - 1989-91 Herman, Billy - 1960-64

Hriniak, Walt - 1977-88 Hulswitt, Rudy - 1931-33 Hyers, Tim - 2014*, '18-21 Jackson, Al - 1977-79 Jackson, Ron - 2003-06 Jauss, Dave - 1997-99, '01 Johnson, Darrell - 1968-69 Johnson, Ron - 2010-11 Johnson, Tim - 1995-96 Jones, Lynn - 2004-05 Kerrigan, Joe - 1997-01 Kim, Wendell - 1997-00 Kipper, Bob - 2002 Lachemann, Rene - 1985-86 Lakeman, Al - 1963-64, '67-69 Lamont, Gene - 2001 Leifield, Lefty - 1924-26 Lenhardt, Don - 1970-73 LeVangie, Dana - 2013-19 Little, Grady - 1997-99 Lovullo, Torey - 2013-16 Magadan, Dave - 2007-12 Maglie, Sal - 1960-62, '66-67 Malmberg, Harry - 1963-64 Mayo, Eddie - 1951 McCallister, Jack - 1930 McClure, Bob - 2012 McKechnie, Bill - 1952-53 McLaren, John - 1991 McNertney, Jerry - 1988 Melillo, Oscar - 1952-53 Miller, Bing - 1937 Mills, Brad - 2004-09 Mills, Buster - 1954 Morgan, Joe - 1985-88 Narron, Jerry - 2003, '20 Niemann, Randy - 2012 Nieves, Juan - 2013-15 Nipper, Al - 1995-96, '06 Norman, Nelson - 2001 Ochoa, Alex - 2012 Okrie, Len - 1961-62, '65-66 Oliver, Dave - 1995-96 O'Neill, Steve - 1950 Onslow, Jack - 1934 Owen, Mickey - 1955-56 Pennock, Herb - 1936-39 Pesky, Johnny - 1975-84 Podres, Johnny - 1980 Pole, Dick - 1998 Popowski, Eddie - 1967-74, '76 Rice, Jim - 1995-00 Roarke, Mike - 1994 Rodriguez, Victor - 2013-17 Roenicke, Ron - 2018-19 Roias, Euclides - 2003-04 Royster, Jerry - 2012 Runnels, Pete - 1965-66

Rvan. John - 1923-27 Schacht, Al - 1935-36 Schreiber, Paul - 1947-58 Schulte, John - 1949-50 Shellenback, Frank - 1940-44 Slider, Rac - 1987-90 Stange, Lee - 1972-74, '81-84 Stanley, Mike - 2002 Starrette, Herm - 1995-97 Susce, George, C.M. - 1950-54 Sveum, Dale - 2004-05 Thomas, George - 1970 Torchia, Tony - 1985 Treuel, Ralph - 2001, '06 **Tuck, Gary - 2007-12** Turley, Bob - 1964 Varitek, Jason - 2021 Vázquez, Ramón - 2018-21 Venable, Will - 2021 Wagner, Charlie - 1970 Wagner, Heinie - 1927-29 Walker, Kevin - 2020-21 **Wallace, Dave - 2003-06 Wathan, John - 1994 White, Frank - 1994-96 Williams, Dallas - 2003 Williams, Stan - 1975-76 Willis, Carl - 2015-17 Woodall, Larry - 1942-48 York, Rudy - 1959-62 Yost, Eddie - 1977-84 Young, Curt - 2011 Zimmer, Don - 1974-76, '92

*interim **interim in 2003

HEAD TRAINERS

Fadden, Jack - 1950-65 Froelich, Ed - 1948-50 "Green, Win - 1940-47 Jameyson, Rick - 2012-15 LeRoux, Buddy - 1966-74 Lessard, Paul - 2006-09 Moss, Charlie - 1975-94 Pearson, Brad - 2015-21 Reinold, Mike - 2010-11 Rowe, Jim - 1995-05

*Green was assistant trainer from the mid-1950s through the 1960s.

**Zawacki, Rich - 1981-2000

**Zawacki was the physical therapist with the Red Sox from 1981 and began traveling with the team full-time in

Relatives Who Played For the Red Sox

BROTHERS	Played Foi	YEARS	FATHERS/SONS	POS.	YEARS
Barrett, Marty	2B	1982-90	Camilli, Dolf	1B	1945
Barrett, Tommy	2B 2B	1982-90	Camilli, Doug	Coach	1970-73
barrett, forming	ZD	1992	Callilli, Doug	Coacii	1970-73
Carlyle, Roy	OF	1925-26	Connolly, Sr., Ed	C	1929-32
Carlyle, Cleo	OF	1927	Connolly, Jr., Ed	LHP	1964
Conigliaro, Tony	OF, DH	1964-67,69-70, 75	Ellsworth, Dick	LHP	1968-69
Conigliaro, Billy	OF	1969-71	Ellsworth, Steve	RHP	1988
Drew, J.D.	RF	2007-11	Ripley, Walt	RHP	1935
Drew, Stephen	SS	2013	Ripley, Allen	RHP	1978-79
Ferrell, Rick	С	1933-37	Sullivan, Haywood	C	1955, '57, 1959-60
Ferrell, Wes	RHP	1934-37	Sullivan, Marc	C	1982, '84-'87
Gaston, Alex	С	1926, 1929	Wood, Smoky Joe	RHP	1908-15
Gaston, Milt	RHP	1929-31	Wood, Joe	RHP	1944
Heving, Johnnie	С	1924-25, 1928-30	GRANDFATHER/SON	POS.	YEARS
Heving, Joe	RHP	1938-40	Collins, John "Shano"	OF	1921-25
Hughes, Long Tom	RHP	1902-03	Gallagher, Bob	PH-PR	1972
Hughes, Ed	RHP	1905-06	Dente, Sam	3B	1947
			Porcello, Rick	RHP	2015-18
Johnson, Roy					
	OF	1932-35			
Johnson, Bob	OF OF	1932-35 1944-45	UNCLE/NEPHEW	POS.	YEARS
Johnson, Bob	OF	1944-45	Aviles, Ramon	INF	1977
			0110000,111011		
Johnson, Bob Martinez, Pedro	OF RHP	1944-45 1998-04	Aviles, Ramon	INF	1977
Johnson, Bob Martinez, Pedro Martinez, Ramon Sadowski, Ed	OF RHP RHP	1944-45 1998-04 1999-00 1960	Aviles, Ramon Aviles, Mike	INF INF	1977 2011-12
Johnson, Bob Martinez, Pedro Martinez, Ramon	OF RHP RHP	1944-45 1998-04 1999-00	Aviles, Ramon Aviles, Mike Batts, Matt Heep, Danny	INF INF C OF	1977 2011-12 1947-51 1989-90
Johnson, Bob Martinez, Pedro Martinez, Ramon Sadowski, Ed	OF RHP RHP	1944-45 1998-04 1999-00 1960	Aviles, Ramon Aviles, Mike Batts, Matt	INF INF	1977 2011-12 1947-51

MOST SEASONS WITH THE RED SOX										
Rk.	Player	Pos.	Years	Games						
1.	Carl Yastrzemski	OF/1B	23 (1961-83)	3,308						
T2.	Dwight Evans	OF	19 (1972-90)	2,505						
T2.	Ted Williams	OF	19 (1939-42, '46-60)	2,292						
4.	Tim Wakefield	RHP	17 (1995-2011)	590						
5.	Jim Rice	OF/DH	16 (1974-89)	2,089						
6.	Jason Varitek	C	15 (1997-2011)	1,546						
T7.	Bobby Doerr	2B	14 (1937-44, '46-51)	1,865						
T7.	David Ortiz	DH/1B	14 (2003-16)	1,953						
T7.	Dustin Pedroia	2B	14 (2006-19)	1,506						

Red Sox Hall of Fame/Cooperstown

Since its inception in 1995, the **Red Sox Hall of Fame** has recognized the outstanding careers of former Red Sox players and managers. Selections are made by a committee comprised of club executives, local and national media members, historians, and fan representatives.

To be eligible for nomination, players and managers must have spent at least three years with the Red Sox and have been out of uniform as an active player or manager at least three years.

Also eligible for induction are non-playing and non-managing personnel, which include front office executives, broadcasters, scouts and coaches, as well as other deserving members of the Red Sox organization. The committee also singles out a memorable moment in Red Sox history for special recognition.



Red Sox Hall of Fame Classes

1995: Tony Conigliaro, Joe Cronin, Dom DiMaggio, Bobby Doerr, Rick Ferrell, Frank Malzone, Herb Pennock, Johnny Pesky, Jim Rice, Red Ruffing, Babe Ruth, Ted Williams, Smoky Joe Wood, Carl Yastrzemski, Jean Yawkey, Tom Yawkey

1997: Carlton Fisk, Jimmie Foxx, Harry Hooper, Dick O'Connell, Mel Parnell, Rico Petrocelli, Dick Radatz, Luis Tiant, Cy Young

2000: Ken Coleman, Dwight Evans, Larry Gardner, Curt Gowdy, Jackie Jensen, Ned Martin, Bill Monbouquette, Reggie Smith, Tris Speaker, Bob Stanley

2002: Rick Burleson, Boo Ferriss, Lou Gorman, Lefty Grove, John Harrington, Tex Hughson, Duffy Lewis, Jim Lonborg, Fred Lynn

2004: Wade Boggs, Bill Carrigan, Jimmy Collins, Dennis Eckersley, Billy Goodman, Bruce Hurst, Ben Mondor, Pete Runnels, Haywood Sullivan

2006: Dick Bresciani, Eddie Collins, Ellis Kinder, Joe Morgan, Jerry Remy, George Scott, Vern Stephens, Dick Williams

2008: George Digby, Wes Ferrell, Mike Greenwell, Ed Kenney Sr., Bill Lee, Everett Scott, Frank Sullivan, Mo Vaughn

2010: Tommy Harper, Eddie Kasko, Jimmy Piersall, John Valentin. Don Zimmer

2012: Marty Barrett, Ellis Burks, Joe Dobson, Dutch Leonard, Joe Mooney, Curt Schilling, John I. Taylor

2014: Joe Castiglione, Roger Clemens, Nomar Garciaparra, Pedro Martinez

2016: Ira Flagstead, Larry Lucchino, Jason Varitek, Tim Wakefield

2018: Arthur D'Angelo, John Frank "Buck" Freeman, Alphonso "Al" Green, Derek Lowe, Mike Lowell, Kevin Youkilis

2020: Bill Dinneen, Dan Duquette, Rich Gedman, David Ortiz. Manny Ramirez



Red Sox Hall of Fame Memorable Moments

1995: Roger Clemens' 20-strikeout game on 4/29/1986 vs. Seattle in Fenway Park.

1997: Carlton Fisk's 12th-inning, winning HR in Game 6 of the 1975 World Series vs. Cincinnati.

2000: Dave Henderson's 9th-inning, 2-out, go-ahead HR in Game 5 of the 1986 ALCS in Anaheim.

2002: Earl Wilson's no-hit game vs. the Los Angeles Angels on 6/26/1962 in Fenway Park, the first by an African-American in AL history.

2004: Bernie Carbo's 2-out, pinch-hit, game-tying, 3-run HR in the 8th inning of Game 6 in the 1975 World Series vs. Cincinnati in Fenway Park.

2006: Dave Roberts' 9th-inning stolen base in Game 4 of the 2004 ALCS vs. the Yankees in Fenway Park.

2008: Curt Schilling's ALCS Game 6 win in Yankee Stadium on 10/19/2004; Ted Williams' last HR on his final at-bat on 9/28/1960 in Fenway Park.

2010: Tom Brunansky's sliding catch vs. the White Sox to end the season and clinch the AL East on 10/3/1990.

2012: The final game of the 1967 season (10/1) when the Red Sox clinched the pennant, featuring Carl Yastrzemski and Jim Lonborg.

2014: Pedro Martinez's 17-strikeout, one-hit game vs. the Yankees in New York on 9/10/99.

2016: David Ortiz's game-tying grand slam in Game 2 of the 2013 ALCS vs. the Detroit Tigers.

2018: Pumpsie Green's major league debut on 7/21/1959 at Comiskey Park, as he became the first African-American player in Red Sox history.

2020: The Red Sox' 3-0, World Series-clinching win over the St. Louis Cardinals on October 27, 2004.

Red Sox Hall of Fame/Cooperstown, Continued

Below are the 100 members of the Red Sox Hall of Fame. In all, 37 former Red Sox have been enshrined in the National Baseball Hall of Fame in Cooperstown for their playing careers. Individuals who have been inducted to both the Red Sox Hall of Fame and National Baseball of Fame are in red boldface below.

Name (Pos., Years with BOS)	Inducted
Barrett, Marty (2B, 1982-90)	2012
Boggs, Wade (3B, 1982-92)	
Bresciani, Dick (Executive, 1972-2014)	
Burks, Ellis (CF, 1987-92, 2004)	
Purlocan Dick (CC 1074 90)	2012
Burleson, Rick (SS, 1974-80)	2002
Cartiglians Las (Duradantes 1002 present)	29) 2004
Classiglione, Joe (Broadcaster, 1983-present)	2014
Clemens, Roger (RHP, 1984-96)	2014
Coleman, Ken (Broadcaster, 1966-74, '79-89) 2000
Collins, Eddie* (Executive, 1933-51)	2006
Collins, Jimmy* (3B/Manager, 1901-07) Conigliaro, Tony (RF, 1964-67, '69-70, '75))2004
Conigliaro, Iony (RF, 1964-67, '69-70, '75)	1995
Cronin, Joe* (SS/Manager, 1935-47)	1995
D'Angelo, Arthur^N/A Digby, George (Scout, 1944-94)	2018
Digby, George (Scout, 1944-94)	2008
DiMaggio, Dom (CF, 1940-42, '46-53)	1995
Dinneen, Bill (RHP, 1902-07)	2020
Dobson, Joe (RHP, 1941-43, '46-50, '54)	2012
Doerr, Bobby* (2B/Coach, 1937-51, '67-	-69).1995
Duguette, Dan (Executive, 1994-2002)	2020
Eckersley, Dennis (RHP, 1978-84, '98)	2004
Evans, Dwight (RF/Coach, 1972-90, 2002)	2000
Ferrell, Rick* (C, 1933-37)	1995
Ferrell, Wes (RHP, 1934-37)	2008
Ferriss, Boo (RHP/Coach, 1945-50, '55-59)	2002
Fisk, Carlton (C, 1969, '71-80)	1997
Flagstead, Ira (OF/SS, 1923-29)	2016
Foxx, Jimmie* (1B, 1936-42)	1997
Freeman, John Frank (OF/1B, 1901-07)	
Garciaparra, Nomar (SS, 1996-2004)	2014
Gardner, Larry (3B, 1908-17)	2000
Gedman, Rich (C, 1980-90)	2020
Goodman, Billy (INF/OF, 1947-57)	
Gorman, Lou (Executive, 1984-2011)	
Gowdy, Curt% (Broadcaster, 1951-65)	2002
Green, Alphonso (Fan Services Employee, 1973-20	
Greenwell, Mike (LF, 1985-96)	
Grove, Lefty* (LHP, 1934-41)	
Harper, Tommy (OF/Coach, 1972-74, '80-85, 200	10) 2010
Harrington, John (Executive, 1973-2002)	2010
Hooper, Harry* (RF, 1909-20)	2002
Hughson, Tex (RHP, 1941-44, '46-49)	2002
Hurst, Bruce (LHP, 1980-88)	2002
Kasko, Eddie (SS/Manager/Executive, 1966-9	
Kenney, Sr., Ed (Executive, 1948-91)	
Kinder, Ellis (RHP, 1948-55)	2006
Jensen, Jackie (RF, 1954-59, '61)	2000
Lee, Bill (LHP, 1969-78)	2008
Leonard, Dutch (LHP, 1913-18)	
Lewis, Duffy (LF, 1910-17)	2002

Name (Dec. Vegra with BOS)	Industod
Name (Pos., Years with BOS) Lonborg, Jim (RHP, 1965-71)	2002
Lowe, Derek (RHP, 1997-2004)	2002
Lowell, Mike (3B, 2006-10)	
Lucchino, Larry (President/CEO, 2002-2015).	2016
Lynn, Fred (CF, 1974-80)	2010
Malzone, Frank (3B, 1955-65)	1005
Martin, Ned (Broadcaster, 1961-92)	2000
Martinez, Pedro* (RHP, 1998-2004)	2014
Monbouquette, Bill (RHP, 1958-65)	2000
Mondor, Ben (PawSox Owner, 1977-2010)	2004
Mooney, Joe (Groundskeeper, 1970-2011)	2017
Morgan, Joe (Coach/Manager, 1988-91)	
O'Connell, Dick (Executive, 1949-77)	
Ortiz, David (DH/1B, 2003-16)	2020
Parnell, Mel (LHP, 1947-56)	1997
Pennock, Herb* (LHP/Coach, 1915-22, '34, '36-	
Pesky, Johnny (SS/3B/Coach, 1942, '46-52, '75-8	4) 1995
Pesky, Johnny (SS/3B/Coach, 1942, '46-52, '75-8 Petrocelli, Rico (SS/3B, 1963, '65-76)	1997
Piersall, Jimmy (CF, 1950, '52-58)	2010
Radatz, Dick (RHP, 1962-66)	1997
Ramirez, Manny (OF, 2001-08)	2020
Remy, Jerry (2B, 1978-84)	
Rice, Jim (LF/Coach, 1974-89, '95-2000)	1995
Ruffing, Red* (RHP, 1924-30)	1995
Runnels, Pete (1B/2B/Coach, 1958-62, '65-66	5) 2004
Ruth, Babe* (LHP/OF, 1914-19)	1995
Schilling, Curt (RHP, 2004-07)	
Scott, Everett (SS, 1914-21)	2008
Scott, George (1B, 1966-71, '77-79)	2006
Smith, Reggie (CF/RF, 1966-73)	2000
Speaker, Tris* (CF, 1907-15)	2000
Stanley, Bob (RHP, 1977-89)	
Stephens, Vern (SS, 1948-52)	2006
Sullivan, Frank (RHP, 1953-60)	2008
Sullivan, Haywood (C/Executive, 1966-93) Taylor, John I. (Owner, 1904-11)	2004
Tiant, Luis (RHP, 1971-78)	1007
Valentin, John (SS/3B, 1992-2001)	2010
Varitek, Jason (C, 1997-2011)	2010
Vaughn, Mo (1B, 1991-98)	2010
Wakefield, Tim (RHP, 1995-2011)	2016
Williams, Dick (OF/Manager, 1963-64, '67-	-69) 2006
Williams, Ted* (LF, 1939-60)	1995
Wood, Smoky Joe (RHP, 1908-15)	
Yastrzemski, Carl* (LF. 1961-83)	1995
Yawkey, Jean (Owner, 1976-92)	1995
Yawkey, Tom* (Owner, 1933-76)	1995
Youkilis, Kevin (3B/1B, 2004-12)	2018
Young, Cv* (RHP, 1901-08)	1997
Zimmer, Don (Coach/Manager, 1974-80, '92)	2010

^{*} Elected to National Baseball Hall of Fame prior to the Red Sox Hall of Fame % Curt Gowdy was awarded the Ford C. Frick Award in 1984.

^ Arthur D'Angelo (founder of '47 Brand) was the Red Sox Hall of Fame's first-ever "Special Achievement" inductee

Other Red Sox in Cooperstown

17 additional National Baseball Hall of Fame players appeared in at least 1 game with the Red Sox: OF Jesse Burkett, P Jack Chesbro, OF Al Simmons, OF Heinie Manush, P Waite Hoyt, SS Lou Boudreau, 2B/OF George Kell, P Juan Marichal, SS Luis Aparicio, P Ferguson Jenkins, P Tom Seaver, DH Orlando Cepeda, 1B Tony Perez, OF Rickey Henderson, OF Andre Dawson, P John Smoltz, and P Lee Smith. In addition to Jimmy Collins and Joe Cronin, 9 other National Baseball Hall of Famers have managed the Red Sox: Ed Barrow, Lou Boudreau, Frank Chance, Hugh Duffy, Billy Herman, Bucky Harris, Joe McCarthy, Dick Williams, and Cy Young.

Congratulations, David!



On January 25, 2022, former Boston Red Sox designated hitter and first baseman David Ortiz was elected to the National Baseball Hall of Fame in his first year of eligibility, receiving 307 of the 394 votes (77.9%) cast by eligible members of the Baseball Writers Association of America.

Ortiz is one of 37 former Red Sox to be elected to the National Baseball Hall of Fame for their playing careers. He joins Pedro Martinez, Ted Williams, Carl Yastrzemski, and Wade Boggs as the only individuals to earn election in their first year of eligibility after spending more seasons with the Red Sox than with any other team. Overall, Ortiz is the 58th player to earn election in their first year on the BBWAA ballot (see below). He is the fourth player born in the Dominican Republic to be elected, joining Martinez, Vladimir Guerrero, and Juan Marichal.

The 2022 National Baseball Hall of Fame Induction Ceremony will take place **Sunday, July 24**, at 1:30 p.m. on the grounds of the Clark Sports Center in Cooperstown, NY. The only player elected by the BBWAA this year, Ortiz will be enshrined along with four Golden Days Era Committee electees (Gil Hodges, Jim Kaat, Minnie Miñoso, and Tony Oliva) and two Early Baseball Era Committee electees (Bud Fowler and Buck O'Neil).

Players Elected to National Baseball Hall of Fame in First Year on Ballot

David Ortiz (2022)
Derek Jeter (2020)
Mariano Rivera (2019)
Roy Halladay (2019)
Chipper Jones (2018)
Jim Thome (2018)
Iván Rodriguez (2017)
Ken Griffey, Jr. (2016)
Randy Johnson (2015)
Pedro Martinez (2015)
John Smoltz (2015)
Greg Maddux (2014)
Tom Glavine (2014)
Frank Thomas (2014)
Rickey Henderson (2009)

Tony Gwynn (2007)
Wade Boggs (2005)
Paul Molitor (2004)
Dennis Eckersley (2004)
Eddie Murray (2003)
Ozzie Smith (2002)
Dave Winfield (2001)

Kirby Puckett (2001)

Cal Ripken (2007)

Nolan Ryan (1999) George Brett (1999) Robin Yount (1999) Mike Schmidt (1995) Steve Carlton (1994) Reggie Jackson (1993) Tom Seaver (1992) Rod Carew (1991) Jim Palmer (1990) Joe Morgan (1990)

Carl Yastrzemski (1989)
Johnny Bench (1989)
Willie Stargell (1988)
Willie McCovey (1986)
Lou Brock (1985)
Brooks Robinson (1983)
Hank Aaron (1982)
Frank Robinson (1982)

Bob Gibson (1981) Al Kaline (1980) Willie Mays (1979) Ernie Banks (1977) Mickey Mantle (1974) Warren Spahn (1973) Sandy Koufax (1972)
Stan Musial (1969)
Ted Williams (1966)
Jackie Robinson (1962)
Bob Feller (1962)
Ty Cobb (1936)
Babe Ruth (1936)
Honus Wagner (1936)
Christy Mathewson (1936)
Walter Johnson (1936)



NOTE FROM THE NATIONAL BASEBALL HALL OF FAME: Lou Gehrig—who received votes in 1936 while active and then was elected by acclamation in 1939—and Roberto Clemente—who was elected by special election in 1973—were each elected through a non-traditional process and are not counted among the other 58.

¡Felicidades, David!

Statement from David Ortiz

On January 25, the Red Sox issued the following statement on behalf of David Ortiz:

"I am truly honored and blessed by my selection to the Hall of Fame—the highest honor that any baseball player can reach in their lifetime. I am grateful to the baseball writers who considered my career in its totality, not just on the statistics, but also on my contributions to the Red Sox, the City of Boston, and all of Red Sox Nation. I am also grateful to my teammates, my managers and coaches and Red Sox ownership for their faith in me and allowing me to be part of three World Championships.

"For a young boy from Santo Domingo, I always dreamed of playing professional baseball. Thanks to the encouragement of my father, Leo, and my mother, Angela Rosa, I knew from my earliest days at Estudia Espaillat High School in the Dominican Republic that I had the opportunity to pursue my dream of playing in the big leagues. And while

SOX BOX

my path to success was not straightforward, it was my friend, the Hall of Famer, Pedro Martinez, who convinced the Red Sox to give me a chance to achieve success. And while my path to Boston took 10 years, those 14 years in a Red Sox uniform were the best of my life. We broke the curse and then got two more championships before I retired in 2016—what a sweet and beautiful journey it has been.

"I am so thankful to my family and my children for being with me tonight on this special recognition. And I know my mother is throwing me kisses from heaven just like I always threw her a kiss after every home run."

Statement from Red Sox Ownership

David Ortiz's Major League Record

David Ortiz's Postspacon Posord

"There are countless reasons why David is deserving of this honor, beginning with three World Series trophies that we would not have without his heroics on the field and his leadership. He was critical in transforming the narrative around the Red Sox from one of curses and superstitions to tales of clutch moments and a collection of championships. David's most meaningful and profound contributions, however, are not fully reflected in trophies and awards, but rather on the faces of every player held in David's bear-hug embrace over the years, by our memories of stirring dugout rally speeches, and with his fist raised in solidarity with our community during its darkest hour. For the past two decades, David has meant the world to us and we are proud that Cooperstown will be another stop on his supremely impactful journey. Congratulations, David." - Red Sox Principal Owner John Henry

"It has been a privilege to watch David's storybook career in Boston for fourteen years and three World Series Championships. This honor only confirms what many of us at the Red Sox and throughout New England already knew: that he is not only one of our greatest players, but one of baseball's greatest players. Even now, as the sole BBWAA ballot inductee, he continues to stand out in the same way he did throughout his playing career. David, you deserve to take your rightful place alongside the Hall of Fame's legends. Congratulations on this special recognition." - Red Sox Chairman Tom Werner

Duvi	u or till 3 if	ıujvi	LCu	gue i		·												
YEAR	CLUB	ÁVG	G	AB	R	Н	2B	3B	HR	RBI	SH	SF	HB	BB	SO	SB	CS	E
1997	MINNESOTA	.327	15	49	10	16	3	0	1	6	0	0	0	2	19	0	0	1
1998	MINNESOTA	.277	86	278	47	77	20	0	9	46	0	4	5	39	72	1	0	6
1999	MINNESOTA	.000	10	20	1	0	0	0	0	0	0	0	0	5	12	0	0	0
2000	MINNESOTA	.282	130	415	59	117	36	1	10	63	0	6	0	57	81	1	0	1
2001	MINNESOTA	.234	89	303	46	71	17	1	18	48	1	2	1	40	68	1	0	0
2002	MINNESOTA	.272	125	412	52	112	32	1	20	75	0	8	3	43	87	1	2	1
2003	BOSTON	.288	128	448	79	129	39	2	31	101	0	2	1	58	83	0	0	3
2004	BOSTON	.301	150	582	94	175	47	3	41	139	0	8	4	75	133	0	0	4
2005	BOSTON	.300	159	601	119	180	40	1	47	148	0	9	1	102	124	1	0	2
2006	BOSTON	.287	151	558	115	160	29	2	54	137	0	5	4	119	117	1	0	2
2007	BOSTON	.332	149	549	116	182	52	1	35	117	0	3	4	111	103	3	1	0
2008	BOSTON	.264	109	416	74	110	30	1	23	89	1	3	1	70	74	1	0	0
2009	BOSTON	.238	150	541	77	129	35	1	28	99	0	7	5	74	134	0	2	1
2010	BOSTON	.270	145	518	86	140	36	1	32	102	0	4	2	82	145	0	1	0
2011	BOSTON	.309	146	525	84	162	40	1	29	96	0	1	1	78	83	1	1	0
2012	BOSTON	.318	90	324	65	103	26	0	23	60	0	3	0	56	51	0	1	0
2013	BOSTON	.309	137	518	84	160	38	2	30	103	0	5	1	76	88	4	0	0
2014	BOSTON	.263	142	518	59	136	27	0	35	104	0	6	3	75	95	0	0	0
2015	BOSTON	.273	146	528	73	144	37	0	37	108	0	9	0	77	95	0	1	1
2016	BOSTON	.315	151	537	79	169	48	1	38	127	0	7	2	80	86	2	0	0
Major	League Totals	.286	2408	8640	1419	2472	632	19	541	1768	2	92	38	1319	1750	17	9	22
Red So	ox Totals	.290	1953	7163	1204	2079	524	16	483	1530	1	72	29	1133	1411	13	7	13

Davi	u Ortiz S i	ostse	asui	ı nec	oru													
YEAR	CLUB	AVG	G	AB	R	Н	2B	3B	HR	RBI	SH	SF	HB	BB	SO	SB	CS	٦
2002	MINNESOTA	.276	9	29	0	8	3	0	0	4	0	0	0	0	10	0	0	
2003	BOSTON	.191	12	47	4	9	2	0	2	8	0	0	1	5	15	0	0	-
2004	BOSTON	.400	14	55	13	22	3	1	5	19	0	0	0	13	10	0	1	
2005	BOSTON	.333	3	12	2	4	2	0	1	1	0	0	0	0	3	0	0	-
2007	BOSTON	.370	14	46	16	17	6	0	3	10	0	2	1	14	9	0	0	
2008	BOSTON	.186	11	43	4	8	2	1	1	5	0	0	0	9	13	0	0	
2009	BOSTON	.083	3	12	0	1	0	0	0	0	0	0	0	0	4	0	0	-
2013	BOSTON	.353	16	51	12	18	3	0	5	13	0	1	0	16	7	0	0	
2016	BOSTON	.111	3	9	0	1	1	0	0	1	0	1	0	2	1	0	0	
Postse	ason Totals	.289	85	304	51	88	22	2	17	61	0	4	2	59	72	0	1	-

Retired Numbers

In 1997 the Red Sox retired No. 42, joining the rest of MLB in honoring Jackie Robinson. The organization has retired 10 additional numbers: 1 (Bobby Doerr), 4 (Joe Cronin), 6 (Johnny Pesky), 8 (Carl Yastrzemski), 9 (Ted Williams), 14 (Jim Rice), 26 (Wade Boggs), 27 (Carlton Fisk), 34 (David Ortiz), and 45 (Pedro Martinez).





Born: 4/7/1918 in Los Angeles, CA • Died: 11/13/2017 in Junction City, OR

Red Sox Player: 1937-44, '46-'51 • Coach: 1967-69

Number Formally Retired: 5/21/1988

Formally Inducted into Red Sox HOF: 11/1/1995

Elected to National Baseball HOF: 1986 (Veterans Committee)

MLB Playing Record

	AVG	G	R	Н	2B	3B	HR	RBI	BB	SO	SB
BOS	.288	1865	1094	2042	381	89	223	1247	809	608	54

1 - Bobby Doerr, 2B

- Spent entire 14-year ML playing career with the Red Sox (1937-44, 1946-51), before retiring due to back injury... Missed the 1945 season due to military service...Also coached for the Red Sox (1967-69) and Blue Jays (1977-81).
- 🦶 9-time All-Star (started at 2B in 1941, '43, '44, '46, <mark>'50)</mark>...Served as Honorary Captain for the 1988 All-Star Game.
- Ranks among all-time Red Sox leaders in runs (6th), hits (7th), doubles (7th), triples (4th), home runs (8th), RBI (6th), walks (7th), extra-base hits (6th), total bases (6th), and times on base.
- Only Red Sox to hit for cycle twice in the regular season (5/17/44 vs. St. Louis, 5/13/47 vs. Chicago).
- Had six 100-RBI seasons, the last in 1950; the next 2nd baseman to drive in 100 runs was Joe Morgan in 1976.
- Named The Sporting News AL Player of the Year in 1944 when he led the AL with a .528 SLG.
- Led the Sox with a .409 AVG (9-for-22) in the 1946 World Series.



Born: 10/12/1906 in San Francisco, CA • Died: 9/7/1984 in Osterville, MA **Red Sox Player:** 1935-45 • **Manager:** 1935-47 • **GM:** 1948-58

Number Formally Retired: 5/29/1984


Formally Inducted into Red Sox HOF: 11/1/1995 **Elected to National Baseball HOF:** 1956 (BBWAA)

	AVG	G	R	Н	2B	3B	HR	RBI	BB	so	SB
BOS				1168							
MIR	301	2124	1233	2285	515	118	170	1424	1059	700	87

Spent 24 seasons with the Red Sox as a player, manager, and general manager (1935-58).

MLB Plaving Record

- Participated in 12 All-Star Games for the AL; 6 as a player (1933. '35. '37-39, '41), 1 as a player/manager (1934), 2 as a manager (1940, '47), 2 as a coach (1936, '44), and 1 as an honorary captain (1983).
- Hit .301 in 20 ML seasons with the Pirates (1926-27), Senators (1928-34), and Red Sox (1935-45)...Named AL MVP in 1930...Led the AL in triples in 1932 and in doubles in 1933 and '38...Holds the AL record for pinch-hit HR in a season (5 in 1943)...Became the first player to record pinch-hit homers in both games of a doubleheader on 6/17/1943... Playing career ended with a broken leg at Yankee Stadium, 4/19/1945.
- Went 1,236-1,055 (.540) as a manager...Managed the Senators to the AL pennant in his first season as player/manager in 1933...Sold to the Red Sox after the 1934 season for \$250,000, a tremendous amount in the Depression era.
- Managed the Red Sox for 13 seasons (1935-47), most in team history...Leads all Red Sox managers with 1,071 wins (1,071-916, .539)...Managed Red Sox to AL pennant in 1946...Promoted to Red Sox general manager on 9/29/1947.
- Was the first modern-day player to become a league president (named AL President on 1/31/1959)...Named AL Chairman on 1/1/1974.



Born: 2/27/1919 in Portland, OR • Died: 8/13/2012 in Danvers, MA

Red Sox Player: 1942, '46-52 • Manager: 1963-64, '80 • Coach: 1975-84

Number Formally Retired: 9/28/2008

Formally Inducted into Red Sox HOF: 11/1/1995

MLB Playing Record

	AVG	G	R	Н	2B	3B	HR	RBI	BB	SO	SB
BOS	.313	1029	776	1277	196	46	13	361	581	189	48
MLB	.307	1270	867	1455	226	50	17	404	662	218	53

6 - Johnny Pesky, SS/3B

- Spent 61 seasons in the Red Sox organization as a player (1940-52), minor league manager (1961-62, '90), major league manager (1963-64, '80), radio/TV analyst (1969-74), first base coach (1975-84), special assistant to the GM (1985-92), special assistant for player development (1993-99), and special assignment instructor (2000-12).
- Fenway Park's right-field foul pole was officially dedicated as Pesky Pole on 9/27/2006.
- Managed Boston from 1963-64 and the last 5 games of 1980 (147-179, .451)...Managed the Seattle Rainiers of the Pacific Coast League from 1961-62 and served as interim manager at Triple-A Pawtucket for part of 1990.
- In addition to his 61 seasons in the Red Sox organization, played for the Tigers (1952-54) and Senators (1954)... Coached Triple-A Denver (NYY) in 1955 and managed in the Detroit system with 5 teams from 1956-60...Spent part of 1959 managing the Cinco Estrellas of the Nicaraguan Winter League...Was a coach with the Pirates from 1965-67 and managed their Triple-A Columbus club in 1968.
- Missed the 1943-45 seasons due to military service.
- Was a 1946 AL All-Star and finished in the top 20 in MVP voting in 1942 (3rd), '46 (4th), and '47 (18th).
- 🖶 Among Red Sox with 1,500 at-bats, ranks 8th in AVG (.313) and 7th in OBP (.401)...Scored 6 runs on 5/8/1946 vs. CWS, tied for the modern day ML record.
- Led the AL in hits in each of his first 3 seasons, the first ML player to do so (205, 208, 207)...Led the majors with 205 hits in 1942, the Red Sox' rookie record until Nomar Garciaparra's 209 in 1997...Batted .331 in 1942, 2nd behind Ted Williams (.356) in the AL.



Born: 8/22/1939 in Southampton LI, NY

Red Sox Player: 1961-83 Number Formally Retired: 8/6/1989

Formally Inducted into Red Sox HOF: 11/1/1995 Elected to National Baseball HOF: 1989 (BBWAA)

MLB Playing Record

		,									
	AVG	G	R	Н	2B	3B	HR	RBI	BB	SO	SB
ROS	285	3308	1816	3419	646	59	452	1844	1845	1393	168

8 - Carl Yastrzemski,

- Spent his entire 23-year ML playing career with the Red Sox (1961-83)...Shares the ML record with Brooks Robinson for playing 23 consecutive seasons with a single club.
- Was an 18-time AL All-Star...Named Outstanding Player of the 1970 All-Star Game...Was the AL Honorary Captain for the 1989 All-Star Game.
- ln 1967, named AL Most Valuable Player and won the Triple Crown...Finished in the top 20 in MVP voting 12. times, including in the top 10 five times...Named The Sporting News AL Player of the Year in 1967...Received the Joe Cronin AL Award for Significant Achievement in 1979.
- Won 3 AL batting titles (.321 in 1963, .326 in 1967, and .301 in 1968)...Led the AL in SLG in 1965 (.536). '67 (.622), and '70 (.592)...Led the AL in total bases in 1967 (360) and '70 (335).
- Set AL records with 3,308 games played, 11,988 at-bats, and 13,990 plate appearances...Was the first AL player with 400 homers and 3,000 hits...Held the AL record with 190 career intentional walks until the mark was broken by George Brett (228).
- 🦶 Is 1 of 3 players to play in 100+ games in 2<mark>2 years, an AL R</mark>ecord (also Pete Rose-23 and Hank Aaron-22)... AL-record 20 consecutive seasons with 100+ games played...Is the only player to collect 100+ hits in each of his first 20 years, and 1 of 3 players with 100+ hits in 22 years (also Ty Cobb and Pete Rose).
- Earned 7 Gold Glove Awards...Led AL outfielders in assists a record 7 times...Totaled 195 outfield assists in his career...Held Red Sox outfield record with 354 consecutive errorless chances (7/28/1976-4/7/1978), until Coco Crisp exceeded the mark with 429 total chances (7/21/2006-8/7/2007).
- 🦶 Elected to the National Baseball Hall of Fame on the 1st ballot, receiving 95% of the BBWAA vote, at the time the 7th-highest total in history...Was the first Little League alumnus to be elected to the Hall of Fame.



Born: 8/30/1918 in San Diego, CA • Died: 7/5/2002 in Inverness, FL

Red Sox Player: 1939-42, '46-'60 Number Formally Retired: 5/29/1984


Formally Inducted into Red Sox HOF: 11/1/1995 Elected to National Baseball HOF: 1966 (BBWAA)

MLB Playing Record

	AVG	G	R	н	2B	3B	HR	RBI	BB	SO	SB
BOS	.344	2292	1798	2654	525	71	521	1839	2021	709	24

9 - Ted Williams, LF

- ♣ Was a 1st-ballot inductee into the National Baseball Hall of Fame in 1966, receiving 93.4% of BBWAA votes.
- Spent all 19 of his ML seasons with the Red Sox...Missed the 1943-45 seasons while serving as a pilot instructor in World War II...Also missed most of the 1952-53 seasons serving in the Korean War.
- Finished in the top 5 in AL Most Valuable Player voting 9 times, winning the award in 1946 and 1949 and finishing 2nd 4 times (1941-42, '47, '57)...Named *The Sporting News* No. 1 Major League Player 5 times (1941-42, '47, '49, '57).
- Named MLB's Player of the Decade for the 1950s...Named to the starting outfield on the Greatest Living Team in 1969...Voted Greatest Red Sox Player of all time by fans in 1969 and 1982.
- Won the AL Triple Crown twice (1942, 47)...Hit for the cycle on 7/21/1946.
- & Was a 19-time AL All-Star (including 1953, when he threw out the ceremonial first pitch but did not play).
- Let Holds the ML record with a .482 career OBP and is 2nd all-time with a .634 SLG (Babe Ruth .690)... Hit 20+ homers in 16 seasons, tied for the AL record (also Babe Ruth, Reggie Jackson, and Alex Rodriguez)...Hit 30+ HR 8 times.
- List the last ML player to hit .400 in a season (.406 in 1941)...Led the AL in batting 6 times (1941-42, '47-48, '57-58)... Became the oldest player to win a batting title with a .388 AVG in 1957 at age 39...Won again in 1958 at age 40.
- Led the AL in HR 4 times (1941-42, '47, '49)...Led the AL in OBP 12 times (1940-42, '46-49, '51, '54, '56-58)...Led the AL in SLG 9 times (1941-42, '46-49, '51, '54, '57)...Led the AL in total bases 5 times (1939, '42, '46-47, '51)...Led the AL in walks 8 times (1941-42, '46-49, '51, '54)...Holds the ML record for most consecutive years leading in walks (6).
- Lit a Red Sox record 17 grand slams...Holds the ML rookie record for most RBI (145)...Holds the ML record for most successive times reaching base safely (16 in Sept. 1957: 2 1B, 4 HR, 9 BB, 1 HBP).
- ♣ Managed WSH/TEX from 1969-72 (.429, 273-364)...Named Red Sox Consultant, Organizational Hitting Instructor in 1978...Member of the Hall of Fame's Committee on Veterans from 1986-2002.



Born: 3/8/1953 in Anderson, SC

Red Sox Player: 1974-89 • Coach: 1995-2000 Number Formally Retired: 7/28/2009


Formally Inducted into Red Sox HOF: 11/1/1995 Elected to National Baseball HOF: 2009 (BBWAA)

MLB Playing Record

	AVG	G	R	Н	2B	3B	HR	RBI	BB	SO	SB
BOS	.298	2089	1249	2452	373	79	382	1451	670	1423	58

14 - Jim Rice, LF

- Was the Red Sox' 1st-round selection in the 1971 June Draft (15th overall)...Spent all 16 of his ML seasons with the Red Sox, 5th-most in franchise history.
- Ranks among the top 5 in Red Sox history in games (4th), runs (4th), hits (3rd), HR (4th), RBI (4th), XBH (5th), and total bases (3rd).
- Won the AL MVP in 1978 and finished in the top 5 five other times: 1975 (3rd), 1977 (4th), 1979 (5th), 1983 (4th), and 1986 (3rd)...Was an 8-time All-Star (1977-80, '83-86), including 4 starts...Selected as a coach for the 1999 All-Star Game at Fenway Park.
- List the only ML player ever to record 3 straight 35-HR, 200-hit seasons (1977-79)...Recorded 200+ hits 4 times (2nd-most in BOS history), 20+ HR 11 times, and 100+ RBI 8 times.
- Led the AL in total bases 3 straight years (1977-79) to tie Ted Williams and Ty Cobb for the AL record.
- List the only AL player since 1938 with 400+ total bases in a season (406 in 1978)...In 1978, also led the majors in HR (46), RBI (139), triples (15), hits (213), and SLG (.600)...Is the only player ever to lead either league in HR, triples, and RBI in the same season.
- Served as Red Sox roving minor league hitting instructor (1992-94) and Red Sox hitting coach (1995-2000).
- Inducted into the Ted Williams Hitters Hall of Fame in 2001.



26 - Wade Boggs, 3B

Born: 6/15/1958 in Omaha, NE Red Sox Player: 1982-92

Number Formally Retired: 5/26/2016

Formally Inducted into Red Sox HOF: 11/10/2004 Elected to National Baseball HOF: 2005 (BBWAA)

MLB Playing Record

	AVG	G	R	н	2B	3B	HR	RBI	BB	SO	SB
BOS	.338	1625	1067	2098	422	47	85	687	1004	470	16
MLB	.328	2440	1513	3010	578	61	118	1014	1412	745	24

- 🦶 Was a 1st-ballot inductee into the National Baseball Hall of Fame in 2005, receiving 91.9% of BBWAA votes.
- Listhe all-time leader among ML third basemen in times on base (4,445)...Ranks 3rd at the position in hits (3,010) and doubles (578) and is 4th in runs scored (1,513)...Among players with at least 5,000 plate appearances who played at least 50% of their games at 3B, his .328 AVG and .415 OBP both rank 1st all-time.
- During his Boston career (1982-92), led all major leaguers in AVG (.338), hits (2,098), doubles (422), OBP (.428), and times on base (3,124), and paced the AL in walks (1,004) and OPS (.890).
- With the Red Sox, was an 8-time All-Star (1985-92), won 5 batting titles (1983, '85-88), led the AL in OBP 6 times (1983, '85-89), won 6 Silver Slugger Awards (1983, '86-89, '91), and recorded 200+ hits a franchise-record 7 times (1983-89)...Started 7 straight All-Star Games from 1986-92.
- Ranks 2nd in Sox history in AVG behind only Ted Williams, and is 3rd in OBP behind only Williams and Jimmie Foxx...Led Boston in both hits and AVG in 9 straight years (1983-91).
- Has played more games at 3B than any other player in Red Sox history (1.520).
- Totaled at least 200 hits and 100 walks in 4 straight seasons (1986-89), still the longest streak in big league history...Holds the all-time record for seasons leading the AL in intentional walks (6, 1987-92).
- In 1985, established still-standing club records in hits (240) and multi-hit games (72)...His 135 games with at least 1 hit in 1985 are still tied for the single-season ML record, most recently matched by Ichiro Suzuki in 2001.
- Became the 23rd member of the 3.000-hit club with a home run on 8/7/99 vs. Cleveland.
- Also played with the Yankees (1993-97) and Devil Rays (1998-99).



27 - Carlton Fisk, C

Born: 12/26/1947 in Bellows Falls, VT Red Sox Player: 1969, '71-80 Number Formally Retired: 9/4/2000

Formally Inducted into Red Sox HOF: 9/8/1997 Elected to National Baseball HOF: 2000 (BBWAA)

MLB Plaving Record

	AVG	G	R	н	2B	3B	HR	RBI	ВВ	SO	SB
BOS	.284	1078	627	1097	207	33	162	568	389	588	61
MIR	269	2/199	1276	2356	/121	17	376	1330	2/10	1386	128

- 🦶 Joins Rick Ferrell as the only former Red Sox catchers elected to the National Baseball Hall of Fame...Was elected by the BBWAA in his 2nd year of eligibility, receiving 79.6% of votes.
- 🖶 After 24 ML seasons, retired with the most games (2,226) and HR (351 of career 376) of any catcher in ML history...Retired as 1 of only 3 catchers in ML history with 300 HR, 1,000 runs scored, and 1,000 RBI.
- 🖶 Hit a game-winning, 12th-inning home run in Game 6 of the 1975 World Series, one of the most dramatic moments in baseball history...Fenway Park's left-field foul pole was officially dedicated Fisk Pole on 6/13/2005.
- Appeared in 11 All-Star Games, his last in 1991 at the age of 43...7 of those came as a Red Sox (1972-74, '76-'78, '80), including 4 starts...Named AL Honorary Captain for the 1999 All-Star Game at Fenway Park.
- Finished in the top 10 in AL MVP voting 4 times: 1972 (4th), 1977 (8th), and 1978 (9th) with the Red Sox, and in 1983 (3rd) with the White Sox.
- Earned 3 Louisville Slugger Silver Slugger Awards (1981, '85, '88).
- In 1972, was the first unanimous winner of the AL Rookie of the Year Award...Also won his lone AL Rawlings Gold Glove Award that season.
- 🦶 In 1977, became just the 5th catcher in ML history with 100+ runs and 100+ RBI (.315 AVG, 106 R, 102 RBI)... Set the ML record in 1977 with only 4 passed balls in 151 games (broken by Gary Carter, 1 with Montreal in 1978).
- & Was the Red Sox' all-time leader in games caught (990) until that record was broken by Jason Varitek in 2006.



Born: 11/18/1975 in Santo Domingo, DR

Red Sox Player: 2003-16

Number Formally Retired: 6/23/2017

Formally Inducted into Red Sox HOF: N/A (Date TBD in 2022)

Elected to National Baseball HOF: 2022

MLB Playing Record

	AVG	G	R	н	2B	3B	HR	RBI	BB	SO	SB
BOS	.290	1953	1204	2079	524	16	483	1530	1133	1411	13
MLB	.286	2408	1419	2472	632	19	541	1768	1319	1750	17

- Was a 1st-ballot inductee into the National Baseball Hall of Fame in 2022, receiving 77.9% of BBWAA votes.
- Led the Red Sox to World Series titles in 2004, 2007, and 2013...Played 14 of his 20 ML seasons with Boston... Is 1 of 4 players with 500+ HR and 3 World Series titles (also Babe Ruth, Mickey Mantle, and Reggie Jackson).
- List 10 All-Star Game selections (7 starts), 7 top-10 MVP finishes, and 7 Silver Slugger Awards all came with the Red Sox...Finished in the top 5 in MVP voting in each of his first 5 seasons with Boston (5th, 4th, 2nd, 3rd, 4th).
- ♣ Twice earned the AL's Hank Aaron Award (2005, '16), given to the top offensive performer in each league.
- Earned the Edgar Martinez Outstanding Designated Hitter Award a record 8 times (2003-07, '11, '13, '16)...His 7 Silver Slugger Awards as a DH are the most ever at the position...Is the all-time leader in games played as a DH (2,029), as well as in hits (2,191), doubles (557), HR (485), XBH (1,060), total bases (4,239), and RBI (1,569) at the position.
- Las the most walk-off HR (10) in Red Sox history...His 17 game-ending RBI also rank 1st in franchise history... Ranks top-5 in Sox history in games (5th), runs (5th), doubles (3rd), HR (2nd), RBI (3rd), walks (4th), SLG (4th), XBH (3rd), and total bases (5th)...Hit 483 HR with the Sox, trailing only Ted Williams (521) on the franchise's all-time list.
- Lis 1 of only 5 players to record as many as 10 seasons with 30+ HR and 100+ RBI for a single team (also Babe Ruth, Lou Gehrig, Hank Aaron, and Albert Pujols).
- Lolds Red Sox records for postseason games (76), runs (51), hits (80), doubles (19), HR (17), XBH (38), RBI (57), total bases (154), and walks (59)...Won Games 4 and 5 of the 2004 ALCS with walk-off hits...Hit a game-tying grand slam in the 8th inning of a 6-5 win in Game 2 of the 2013 ALCS vs. DET...Among ML players with at least 50 plate appearances in the Fall Classic, owns the best-ever World Series AVG (.455), OBP (.576), and OPS (1.372).
- Was honored with the 2011 Roberto Clemente Award, MLB's highest honor for community service.



45 - Pedro Martinez, RHP

Born: 10/25/1971 in Manoguayabo, DR **Red Sox Player:** 1998-2004

Number Formally Retired: 7/28/2015

Formally Inducted into Red Sox HOF: 8/14/2014 Elected to National Baseball HOF: 7/26/2015

MLB Playing Record

	W-L	ERA	G	GS	IP	ER	BB	SO	WHIP	AVG
BOS	117-37	2.52	203	201	1383.2	387	309	1683	0.98	.206
MLB	219-100	2.93	476	409	2827.1	919	760	3154	1.05	.214

- First pitcher, and first foreign-born player, to have his number retired by the Red Sox...Was the 2nd Dominicanborn player to be inducted into the National Baseball Hall of Fame (joining Juan Marichal).
- Went 117-37 with a 2.52 ERA in 7 years with Boston (1998-2004)...Owns the best winning percentage in team history (.760)...Also owns club records (min. 1,000 IP) with 10.95 SO/9 IP and a .206 opponent AVG.
- Won 2 Cy Young Awards with Boston and 3 in his career (unanimous winner in 1999 and 2000).
- Was an 8-time All-Star, 4 with the Red Sox...Was the starter, winner, and MVP of the memorable 1999 All-Star Game at Fenway Park, striking out 5 of 6 batters faced: Larkin, Walker, McGwire, Sosa, and Bagwell.
- Luring his tenure with Boston, was MLB's leader in win %, ERA, opponent AVG, opponent OPS (.578), and WHIP (0.98), and also the AL leader in strikeout rate.
- Led MLB in ERA a record 5 times, including 4 of his first 5 years with Red Sox: 1999 (2.07), 2000 (1.74), 2002 (2.26), and 2003 (2.22)...Won the AL strikeout title in 1999 (313), 2000 (284), and 2002 (239).
- Won the AL Triple Crown in 1999 with a Red Sox-record 313 SO in 213.1 IP, and set an MLB record by striking out 38% of batters...His 1.74 ERA in 2000 is the best by a qualified AL pitcher since 1969 (min. 100.0 IP)...Also established modern MLB records for lowest opponent AVG (.167), opponent OBP (.213), and WHIP (0.74) in 2000.
- Was key part of 2004 team that brought a World Series title to Boston for the 1st time since 1918...Last game of Red Sox playing career was his World Series victory in Game 3 in St. Louis in 2004.
- Career .687 winning percentage (219-100) ranks 3rd since 1900 (min. 250 decisions)...Owns the lowest career opponent OBP (.276) in the live ball era (since 1920, min. 2,500 IP) and 2nd-lowest opponent AVG (.214).

Red Sox All-Fenway Park Team

As part of the 100th Anniversary Celebration of Fenway Park in 2012, the Red Sox presented an All-Fenway Park Team comprising the greatest 40 Red Sox players, and 3 managers, in Fenway Park history to appear in their positions of play. The All-Fenway Park Team was voted on by fans, historians, front office staff, and the club's historical and archival consultants. Below are the three teams that make up the 40-man roster along with the 3 managers of each team.

Position	Starting Lineup (Voted by Fans)	First Reserves	Second Reserves
С	Carlton Fisk	Jason Varitek	Rich Gedman
1B	Jimmie Foxx	Mo Vaughn	George Scott
2B	Dustin Pedroia	Bobby Doerr	Jerry Remy
3B	Wade Boggs	Mike Lowell	Frank Malzone
SS	Nomar Garciaparra	Johnny Pesky	Rico Petrocelli
LF	Ted Williams	Carl Yastrzemski	Jim Rice
CF	Fred Lynn	Dom DiMaggio	Reggie Smith
RF	Dwight Evans	Trot Nixon	Tony Conigliaro
DH	David Ortiz	-	-
Pinch Hitter	Bernie Carbo	-	-
Pinch Runner	Dave Roberts	-	-
Manager	Terry Francona	Joe Cronin	Dick Williams
Pitchers	Pedro Martinez (RHP)	Roger Clemens	Babe Ruth
	Lefty Grove (LHP)	Luis Tiant	Smoky Joe Wood
	Jonathan Papelbon (Closer)	Tim Wakefield	Curt Schilling
		Dennis Eckersley	Bill Lee
		Dick Radatz	Jim Lonborg

Previous Red Sox All-Time Teams

Voted by Fans in 1969

Position	Player
C	Birdie Tebbetts
1B	Jimmie Foxx
2B	Bobby Doerr
3B	Frank Malzone
SS	Joe Cronin
OF	Ted Williams
OF	Carl Yastrzemski
OF	Tris Speaker
RHP	Cy Young
LHP	Lefty Grove

Greatest Player: Ted Williams

Voted by Fans in 1982

Position	First Team	Second Team
С	Carlton Fisk	Birdie Tebbetts
1B	Jimmie Foxx	George Scott
2B	Bobby Doerr	Jerry Remy
3B	Rico Petrocelli	Frank Malzone
SS	Rick Burleson	Johnny Pesky
OF	Ted Williams	Jim Rice
OF	Carl Yastrzemski	Dom DiMaggio
OF	Dwight Evans	Fred Lynn
RHP	Cy Young	Luis Tiant
LHP	Babe Ruth	Lefty Grove
Reliever	Dick Radatz	Sparky Lyle
Manager	Dick Williams	Joe Cronin

Greatest Player: Ted Williams

Award Winners

AL Most Valuable Player (Presented By BBWAA since 1911)

YEAR	PLAYER STATS
1912	Tris Speaker, CF*383 AVG, 136 R, 53 2B, 52 SB
1938	Jimmie Foxx, 1B349 AVG, 50 HR, 175 RBI, 139 R
1946	Ted Williams, LF342 AVG, 38 HR, 123 RBI, 142 R
1949	Ted Williams, LF343 AVG, 43 HR, 159 RBI, 150 R
1958	Jackie Jensen, RF286 AVG, 35 HR, 31 2B, 122 RBI
1967	Carl Yastrzemski, LF326 AVG, 44 HR, 121 RBI
1975	Fred Lynn, CF331 AVG, 21 HR, 105 RBI, 103 R
1978	Jim Rice, LF/DH315 AVG, 46 HR, 139 RBI, 121 R
1986	Roger Clemens, RHP24-4, 2.48 ERA, 238 SO
1995	Mo Vaughn, 1B300 AVG, 39 HR, 126 RBI, 98 R
2008	Dustin Pedroia, 2B326 AVG, 54 2B, 118 R, 20 SB
2018	Mookie Betts, OF346 AVG, 32 HR, 30 SB, 129 R

^{*}Officially called the Chalmers Award from 1910-14

AL Manager of the Year (Presented By BBWAA since 1983)

YEAR	MANAGER W-	L
1986	John McNamara 95-66, 1st place in AL East	t
1999	Jimy Williams94-68, 2nd place in AL East	t

Edgar Martinez Outstanding Designated Hitter Award (Presented By MLB since 1973)

YEAR	PLAYER STATS
1973	Orlando Cepeda289 AVG, 20 HR, 25 2B, 86 RBI
1977	Jim Rice320 AVG, 39 HR, 114 RBI, 83 XBH
1986	Don Baylor238 AVG, 31 HR, 94 RBI, 93 R
2003	David Ortiz288 AVG, .961 OPS, 31 HR, 101 RBI
2004	David Ortiz301 AVG, .983 OPS, 41 HR, 139 RBI
2005	David Ortiz1.001 OPS, 47 HR, 148 RBI, 119 R
2006	David Ortiz1.049 OPS, 54 HR, 137 RBI, 115 R
2007	David Ortiz 1.066 OPS, 35 HR, 117 RBI, 116 R
2011	David Ortiz309 AVG, .953 OPS, 29 HR, 96 RBI
2013	David Ortiz309 AVG, .959 OPS, 30 HR, 103 RBI
2016	David Ortiz315 AVG, 1.021 OPS, 38 HR, 127 RBI

Ballots are cast by club beat writers, broadcasters and American League public relations departments, with nominees including all players with a minimum of 100 at-bats as a designated hitter.

Mariano Rivera AL Reliever of the Year (Presented By MLB since 1976)

YEAR	PLAYER STATS
1977	Bill Campbell69 G, 31 SV, 2.96 ERA, 140.0 IP
1998	Tom Gordon73 G, 46 SV, 2.72 ERA, 79.1 IP
2017	Craig Kimbrel67 G. 1.43 ERA. 16.43 SO/9.0 IP

Called the Rolaids Relief Man Award from 1976-2012

AL Cy Young Award (Presented By BBWAA since 1956)

YEAR	PITCHER STATS
1967	Jim Lonborg22-9, 3.16 ERA, 246 SO, 15 CG
1986	Roger Clemens24-4, 2.48 ERA, 238 SO, .195 AVG
1987	Roger Clemens 20-9, 2.97 ERA, 256 SO, 18 CG
1991	Roger Clemens 18-10, 2.62 ERA, 241 SO, 13 CG
1999	Pedro Martinez23-4, 2.07 ERA, 313 SO, 37 BB
2000	Pedro Martinez 18-6, 1.74 ERA, 284 SO, 0.74 WHIP
2016	Rick Porcello22-4, 3.15 ERA, 1.01 WHIP, 26 QS

In 2000, Martinez was a unanimous choice, the 5th in the AL since the award was split between leagues in 1967. He joined Sandy Koufax (1965-66) and Greg Maddux (1994-95) as the only 3 unanimous consecutive season selections.

AL Rookie of the Year (Presented By BBWAA since 1947)

PLAYER STATS
Walt Dropo, 1B322 AVG, 34 HR, 144 RBI, 101 R
Don Schwall, RHP15-7, 3.22 ERA, 10 CG
Carlton Fisk, C*293 AVG, 22 HR, .909 OPS
Fred Lynn, CF331 AVG, 21 HR, 105 RBI, 103 R
Nomar Garciaparra, SS*306 AVG, 30 HR, 98 RBI, 122 R
Dustin Pedroia, 2B317 AVG, 39 2B, 86 R, .380 OBP

^{*}Unanimous

Renamed the Jackie Robinson Award in July 1987

AL Hank Aaron Award (Presented By MLB since 1999)

YEAR	PLAYER	STATS
2004	Manny Ramirez, OF 1.009 OPS, 43 HR,	130 RBI
2005	David Ortiz, 1B/DH 1.001 OPS, 47 HR,	148 RBI
2008	Kevin Youkilis, 1B/3B958 OPS, 29 HR,	115 RBI
2016	David Ortiz, DH1.021 OPS, 38 HR,	127 RBI
2018	J.D. Martinez, OF/DH 1.031 OPS, 43 HR,	130 RBI

Presented annually to the best overall offensive performer in each league

All-MLB Team

(Presented By MLB since 2019)

YEAR	PLAYER	POS.	TEAM
2019	Xander Bogaerts	SS	First
2019	Mookie Betts	OF	Second
2021	Rafael Devers	3B	Second

The All-MLB Team recognizes and commemorates the top performances by players during the regular season. Winners are selected in a vote by fans, media members, broadcasters, former players, and other officials throughout the game.

Roberto Clemente Award (Presented By MLB since 1971)

The award is given annually to a player who demonstrates the values Roberto Clemente displayed in his commitment to community and understanding the value of helping others. Originally the Commissioner's Award, the honor was renamed for Clemente in 1973. **Tim Wakefield** (2010) and **David Ortiz** (2011) are the Red Sox' honorees.

Comeback Player of the Year (Presented By MLB since 2005)

The Comeback Player of the Year Awards are presented annually to one player in each league who has re-emerged on the field during the season. The 30 club beat reporters from MLB.com selected the winners from an original list of 30 candidates (one per MLB club). **Jacoby Ellsbury** (2011), **Rick Porcello** (2016), and **David Price** (2018) are the Red Sox' winners.

Award Winners, Continued

Heart and Hustle Award (Presented By MLBPAA since 2005)

Presented by the MLB Players Alumni Association, the Heart and Hustle Award honors active players who demonstrate a passion for the game of baseball and best embody the values, spirit, and tradition of the game. Dustin Pedroia (2013) and Mookie Betts (2018) are the Red Sox' honorees.

Louisville Slugger Silver Slugger Award (Presented since 1980)

23 different Red Sox have won a total of 46 Silver Slugger Awards since the award began in 1980. David Ortiz (7) is the all-time club leader, while Wade Boggs and Manny Ramirez rank 2nd with 6 apiece.

YEAR	PLAYER POS	YEAR	PLAYERPOS	YEAR	PLAYER POS
1981	Carney Lansford3B	1997	Nomar Garciaparra SS	2011	Adrián González1B
	Dwight EvansOF	2001	Manny RamirezOF		Jacoby Ellsbury CF
1983	Wade Boggs3B	2002	Manny RamirezOF		David OrtizDH
	Jim RiceOF	2003	Bill Mueller3B	2013	David OrtizDH
1984	Tony ArmasOF		Manny RamirezOF	2015	Xander Bogaerts SS
	Jim RiceOF	2004	David OrtizDH	2016	Mookie Betts RF
1986	Wade Boggs3B		Manny RamirezOF		Xander Bogaerts SS
	Don BaylorDH	2005	David OrtizDH		David OrtizDH
1987	Wade Boggs3B		Manny RamirezOF	2018	Mookie BettsOF
	Dwight EvansOF		Jason VaritekC		J.D. MartinezOF
1988	Wade Boggs3B	2006	David OrtizDH		J.D. Martinez DH
	Mike GreenwellOF		Manny RamirezOF	2019	Mookie BettsOF
1989	Wade Boggs3B	2007	David OrtizDH		Xander Bogaerts SS
1990	Ellis BurksOF	2008	Dustin Pedroia2B	2021	Xander Bogaerts SS
1991	Wade Boggs3B	2009	Jason BayOF		Rafael Devers3B
1995	John Valentin SS	2010	Adrián Beltré3B		
	Mo Vaughn1B				

NOTE: J.D. Martinez is the only major leaguer ever to win multiple Silver Slugger Awards in a single season.

Rawlings Gold Glove Award (Presented since 1957)

23 different Red Sox have won a total of 49 Gold Glove Awards since the award began in 1957. Dwight Evans (8) is the all-time club leader while Carl Yastrzemski is 2nd with 7.

YEAR	PLAYER POS	YEAR	PLAYER POS	YEAR	PLAYER POS
1957	Frank Malzone *3B	1975	Fred Lynn OF	2005	Jason VaritekC
1958	Frank Malzone 3B	1976	Dwight Evans OF	2007	Kevin Youkilis1B
	Jimmy Piersall CF	1977	Carl Yastrzemski OF	2008	Dustin Pedroia2B
1959	Frank Malzone 3B	1978	Dwight Evans OF	2011	Adrián González 1B
	Jackie JensenRF		Fred Lynn OF		Dustin Pedroia2B
1963	Carl Yastrzemski OF	1979	Rick BurlesonSS		Jacoby Ellsbury CF
1965	Carl Yastrzemski OF		Dwight EvansOF	2013	Dustin Pedroia2B
1967	George Scott1B		Fred LynnOF		Shane Victorino OF
	Carl Yastrzemski OF	1980	Fred Lynn OF	2014	Dustin Pedroia2B
1968	George Scott1B	1981	Dwight EvansOF	2016	Mookie BettsRF
	Carl Yastrzemski OF	1982	Dwight EvansOF	2017	Mookie BettsRF
	Reggie Smith OF	1983	Dwight EvansOF	2018	Mookie BettsRF
1969	Carl Yastrzemski OF	1984	Dwight EvansOF		Jackie Bradley Jr CF
1971	Carl Yastrzemski OF	1985	Dwight EvansOF		Ian Kinsler2B
	George Scott1B	1990	Mike Boddicker P	2019	Mookie BettsRF
1972	Carlton FiskC		Ellis Burks OF		
	Doug Griffin2B	1991	Tony PeñaC		* 1 ML team selected

Wilson Defensive Player of the Year (Presented since 2012)

The Wilson Defensive Player of the Year Award is the official MLB defensive achievement award. Since 2014, the award has recognized the top defensive player at each position across leagues, and has also recognized the best overall defensive team. One player is also recognized as the top Overall Defensive Player in MLB. From 2012-13, Wilson recognized the top defensive player on each team.

YEAR	PLAYER	POS	YEAR	PLAYER	POS	YEAR	PLAYER	POS
2012	Dustin Pedroia	2B	2016	Mookie Betts*	RF	2018	Mookie Betts.	RF
2013	Dustin Pedroia^	2B		Dustin Pedroia	2B			

^{*}Selected as MLB's Overall Defensive Player of the Year Aselected as the AL's Overall Defensive Player of the Year

Award Winners, Continued

The Hutch Award (Presented by the Fred Hutchinson Cancer Research Center since 1965)

The Hutch Award has been given annually to the Major League player who best exemplifies the character, fighting spirit and competitive desire of the late pitcher (Detroit 1939-53) and manager (Tigers, Cardinals, Reds), Fred Hutchinson. The award, which sits in the Baseball Hall of Fame in Cooperstown, NY, is sponsored by the Fred Hutchinson Cancer Research Center in Seattle, WA. Five Red Sox players have received the award: Carl Yastrzemski in 1967, Tony Conigliaro in 1970, Andre Dawson in 1994, Mark Loretta in 2006, and Jon Lester in 2008.

BoSox Club Man of the Year

Selected for contributions to the success of the Red Sox and for cooperation and efforts in community endeavors, the BoSox Club Man of the Year Award is presented at the annual BoSox Awards Luncheon near the end of the season.


YEAR	PLAYER POS	YEAR	PLAYER POS
1967	Rico Petrocelli SS	1986	Marty Barrett2B
1968	Mike Andrews2B	1987	Bruce HurstLHP
1969	Lee StangeRHP	1988	Bill Fischer Pitch. Coach
1970	Gerry MosesC	1989	Dennis LampRHP
1971	John KennedyINF	1990	Tony PeñaC
1972	Bob MontgomeryC	1991	Tony FossasLHP
1973	Tommy HarperLF	1992	Roger ClemensRHP
1974	Rick MillerCF	1993	Mo Vaughn1B
1975	Denny Doyle2B	1994	Ken RyanRHP
1976	Reggie ClevelandRHP	1995	Tim Naehring3B
1977	Butch Hobson3B	1996	Heathcliff SlocumbRHP
1978	Bill CampbellRHP	1997	Wendell Kim3B Coach
1979	Tom BurgmeierLHP	1998	Tim WakefieldRHP
1980	Steve RenkoRHP	1999	Trot Nixon RF
1981	Jerry Remy2B	2000	John HarringtonEXEC
1982	Bob StanleyRHP	2001	Ben MondorEXEC
1983	Carl Yastrzemski DH	2002	Carlos BaergaINF
1984	Mike EaslerDH	2003	Ron JacksonHit. Coach
1985	Wade Boggs3B	2004	Jason VaritekC

YEAR	DI AVED DOC
	PLAYER POS
2005	Mike TimlinRHP
2006	Gabe KaplerOF
2007	Kevin Youkilis1B
2008	Manny DelcarmenRHP
2009	Mike Lowell3B
2010	Clay BuchholzRHP
2011	Jed LowrieINF
2012	Jarrod SaltalamacchiaC
2013	Craig BreslowLHP
2014	Victor RodriguezAsst. Coach
2015	Brock Holt INF/OF
2016	Rick PorcelloRHP
2017	Jackie Bradley JrOF
2018	Blake Swihart C/Util
2019	Mitch Moreland1B
2020	N/A
2021	N/A

Tony Conigliaro Award

In 1990, the Red Sox instituted a national award to honor the memory of their former star outfielder Tony Conigliaro. The award is presented to a Major Leaguer who has overcome adversity through the attributes of spirit, determination and courage, which were trademarks of Tony C. Voting is conducted by media members, MLB executives, Red Sox officials, and members of the Conigliaro family. The presentation takes place at the Boston Baseball Writers dinner in January.

Conigliaro died on 2/24/1990 after an 8-year struggle to return from a massive heart attack that left him severely handicapped. Tony signed with the Red Sox in 1963 after graduation from St. Many's High School in Lynn, MA. In his only minor league season, he hit .363 with 24 HR and 74 RBI in 83 games for Wellsville, earning New York-Penn League



MVP Rookie of the Year honors. He broke in with the Red Sox in 1964, hit a HR in his 1st at-bat at Fenway Park, and finished with a .290 AVG and 24 HR to earn an All-Rookie selection. Tony became the youngest player to lead a league in HR with 32 in 1965 and the youngest AL player to reach 100 career HR. Mel Ott was the youngest in history at 22 years, 4 months, 10 days. He was 2nd-youngest (22 years, 6 months, 16 days). His career was tragically shortened when he was hit in the face by a pitch at Fenway Park 8/18/1967. He made a dramatic comeback in 1969, hit 56 HR with 198 RBI in 2 years, but he was never the same player. Conigliaro spent 1971 with the Angels and was out of baseball until he tried another comeback with the Red Sox in 1975. After an excellent Spring Training, he made the regular-season roster and got the team's 1st hit of that season and later the club's 1st HR. He was outrighted to Triple-A Pawtucket in mid-June and retired shortly after.

YEAR	PLAYER TEAM	YEAR	PLAYER TEAM	YEAR	PLAY
1990	Jim EisenreichKC	2001	Jason Johnson BAL	2012	R.A. D
1991	Dickie Thon PHI		Graeme Lloyd MON	2013	John L
1992	Jim AbbottCAL	2002	Jose RijoCIN	2014	Wilsor
1993	Bo Jackson CWS	2003	Jim Mecir OAK	2015	Mitch
1994	Mark Leiter CAL	2004	Dewon Brazelton TB	2016	Yange
1995	Scott Radinsky CWS	2005	Aaron CookCOL	2017	Chad I
1996	Curtis Pride DET	2006	Freddy SanchezPIT	2018	Stephe
1997	Eric Davis BAL	2007	Jon LesterBOS	2019	Rich H
1998	Bret Saberhagen BOS	2008	Rocco Baldelli TB	2020	Daniel
1999	Mike LowellFLA	2009	Chris Carpenter STL	2021	TBD
2000	Kent Mercker ANA	2010	Joaquin Benoit TB		
	Tony SaundersFLA	2011	Tony CampanaCHC		

Award Winners, Continued

Thomas A. Yawkey Red Sox Most Valuable Player Award

Each year, the Boston chapter of the Baseball Writers' Association of America presents the Thomas A. Yawkey Award to the Red Sox Most Valuable Player. From 1937 through 1952 the award went to either a Red Sox or a member of the Boston Braves. The Braves moved to Milwaukee prior to the 1953 season and the award became strictly a Red Sox MVP selection. After Mr. Yawkey's death in 1976, the Boston Writers renamed the award in his honor. Carl Yastrzemski (6), David Ortiz (5), Roger Clemens (4), Dwight Evans (4), Mo Vaughn (4), Ted Williams (4), and Pedro Martinez (3) each won the award three or more times.

YEAR	PLAYER	YEAR	PLAYER	YEAR	PLAYER	YEAR	PLAYER
1937	Jim Turner,* RHP	1960	Vic Wertz, 1B	1983	Jim Rice, LF	2004	David Ortiz, DH-1B
1938	Jimmie Foxx, RHP	1961	Chuck Schilling, 2B	1984	Dwight Evans, RF	2005	David Ortiz, DH-1B
1939	Joe Cronin, SS	1962	Eddie Bressoud, SS		Tony Armas, CF	2006	David Ortiz, DH-1B
1940	Johnny Cooney,* OF	1963	Carl Yastrzemski, LF	1985	Wade Boggs, 3B	2007	Mike Lowell, 3B
1941	Ted Williams, LF	1964	Dick Radatz, RHP	1986	Roger Clemens, RHP	2008	Dustin Pedroia, 2B
1942	(No Dinner)	1965	Carl Yastrzemski, LF	1987	Dwight Evans, RF	2009	Kevin Youkilis, 1B-3B
1943	held during	1966	Tony Conigliaro, RF	1988	Mike Greenwell, LF	2010	Adrián Beltré, 3B
1944	(World War II)	1967	Carl Yastrzemski, LF	1989	Nick Esasky, 1B	2011	Jacoby Ellsbury, CF
1945	Tommy Holmes,* RF	1968	Ken Harrelson, 1B-RF	1990	Roger Clemens, RHP	2012	Dustin Pedroia, 2B
1946	Ted Williams, LF	1969	Rico Petrocelli, SS-3B	1991	Roger Clemens, RHP	2013	David Ortiz, DH
1947	Bob Elliott,* 3B	1970	Carl Yastrzemski, 1B-LF	1992	Roger Clemens, RHP	2014	David Ortiz, DH
1948	Johnny Sain,* RHP	1971	Reggie Smith, CF-RF	1993	Mo Vaughn, 1B	2015	Xander Bogaerts, SS
1949	Ted Williams, LF	1972	Carlton Fisk, C	1994	Mo Vaughn, 1B	2016	Mookie Betts, RF
1950	Billy Goodman, INF	1973	Tommy Harper, OF	1995	Mo Vaughn, 1B	2017	Mookie Betts, RF
1951	Ellis Kinder, RHP	1974	Carl Yastrzemski, 1B-LF	1996	Mo Vaughn, 1B	2018	Mookie Betts, RF
1952	Walker Cooper, * C	1975	Fred Lynn, CF	1997	Nomar Garciaparra, SS	2019	Xander Bogaerts, SS
1953	Ellis Kinder, RHP	1976	Carl Yastrzemski, 1B-LF	1998	Nomar Garciaparra, SS	2020	None
1954	Jackie Jensen, RF	1977	Carlton Fisk, C	1999	Pedro Martinez, RHP	2021	Rafael Devers, 3B
1955	Ted Williams, LF	1978	Jim Rice, LF	2000	Pedro Martinez, RHP		*Boston Braves
1956	Jim Piersall, CF	1979	Rick Burleson, SS	2001	Trot Nixon, RF		BOSIOTI Braves
1957	Frank Malzone, 3B	1980	Rick Burleson, SS	2002	Derek Lowe, RHP		
1958	Jackie Jensen, RF	1981	Dwight Evans, RF		Pedro Martinez, RHP		
1959	Frank Malzone, 3B	1982	Dwight Evans, RF	2003	Jason Varitek, C		

Miscellaneous Boston Baseball Writers Awards

The Boston Baseball Writers Chapter also presents other awards annually, if applicable. Among them, since 1990:

YEAR RED SOX PITCHER RED SOX ROOKIE HEART & HUSTLE GOOD GUY 1990 Roger Clemens Dana Kiecker Tony Pena Ken Coleman 1991 Roger Clemens Bob Zupcic Steve Palermo Ernie Harwell 1992 Roger Clemens Bob Zupcic Steve Palermo Ernie Harwell 1993 Danny Darwin Aaron Sele Andre Dawson John Donovan, Jr. 1994 Roger Clemens Carlos Rodriguez No Selection John Donovan, Jr. 1995 Tim Wakefield Troy O'Leary No Selection Joe Gildea 1995 Roger Clemens No Selection Bill Haselman Bill Wanless 1996 Roger Clemens No Selection Bill Haselman Bill Wanless 1997 Tom Gordon Nomar Garciaparra Jeff Frye Mary Jane Ryan 1998 Pedro Martinez T. Nixon & B. Daubach Bret Saberhagen Jim Corsi 1999 Pedro Martinez No Selection Pete Schourek Rich Garces 2001 Hideo Nomo Shea Hil
1991Roger ClemensPhil PlantierJeff GrayTim Horgan1992Roger ClemensBob ZupcicSteve PalermoErnie Harwell1993Danny DarwinAaron SeleAndre DawsonJohn Donovan, Jr.1994Roger ClemensCarlos RodriguezNo SelectionJoe Gildea1995Tim WakefieldTroy O'LearyNo SelectionFrank Mackay1996Roger ClemensNo SelectionBill HaselmanBill Wanless1997Tom GordonNomar GarciaparraJeff FryeMary Jane Ryan1998Pedro MartinezJason VaritekBret SaberhagenJim Corsi1999Pedro MartinezT. Nixon & B. DaubachJason VaritekMike Port2000Pedro MartinezNo SelectionPete SchourekRich Garces2001Hideo NomoShea HillenbrandBrian DaubachJon Miller2002Pedro MartinezCasey FossumTim WakefieldJohnny Damon2003Derek LoweNo SelectionKevin MillarJoe Cochran2004Curt SchillingKevin YoukilisJohnny DamonJoe Castiglione2005Tim WakefieldNo SelectionJohnny DamonJ.P. Villaman2006Jonathan PapelbonJonathan PapelbonMike LowellRon Jackson2007Josh BeckettDustin PedroiaKevin YoukilisSean Casey2009Jon LesterJacoby EllsburyKevin YoukilisSean Casey2000JohnesterJohnesterJohnesterJohnester </td
1992 Roger Clemens Bob Zupcic Steve Palermo Ernie Harwell 1993 Danny Darwin Aaron Sele Andre Dawson John Donovan, Jr. 1994 Roger Clemens Carlos Rodriguez No Selection Joe Gildea 1995 Tim Wakefield Troy O'Leary No Selection Frank MacKay 1996 Roger Clemens No Selection Bill Haselman Bill Wanless 1997 Tom Gordon Nomar Garciaparra Jeff Frye Mary Jane Ryan 1998 Pedro Martinez Jason Varitek Bret Saberhagen Jim Corsi 1999 Pedro Martinez To Nixon & B. Daubach Jason Varitek Mike Port 2000 Pedro Martinez No Selection Pete Schourek Rich Garces 2001 Hideo Nomo Shea Hillenbrand Brian Daubach Jon Miller 2002 Pedro Martinez Casey Fossum Tim Wakefield Johnny Damon 2003 Derek Lowe No Selection Kevin Millar Joe Cochran 2004 Curt Schilling Kevin Youk
1993Danny DarwinAaron SeleAndre DawsonJohn Donovan, Jr.1994Roger ClemensCarlos RodriguezNo SelectionJoe Gildea1995Tim WakefieldTroy O'LearyNo SelectionBill HaselmanBill Wanless1996Roger ClemensNo SelectionBill HaselmanBill Wanless1997Tom GordonNomar GarciaparraJeff FryeMary Jane Ryan1998Pedro MartinezJason VaritekBret SaberhagenJim Corsi1999Pedro MartinezT. Nixon & B. DaubachJason VaritekMike Port2000Pedro MartinezNo SelectionPete SchourekRich Garces2001Hideo NomoShea HillenbrandBrian DaubachJon Miller2002Pedro MartinezCasey FossumTim WakefieldJohnny Damon2003Derek LoweNo SelectionKevin MillarJoe Cochran2004Curt SchillingKevin YoukilisJohnny DamonJ.P. Villaman2005Tim WakefieldNo SelectionJohnny DamonJ.P. Villaman2006Jonathan PapelbonJonathan PapelbonMike LowellRon Jackson2007Josh BeckettDustin PedroiaKevin YoukilisSean Casey2009Jon LesterDaniel BardNick GreenJohn Farrell2010J. Lester & C. BuchholzRyan KalishDarnell McDonaldBill Hall
1994 Roger Clemens Carlos Rodriguez No Selection Joe Gildea 1995 Tim Wakefield Troy O'Leary No Selection Frank MacKay 1996 Roger Clemens No Selection Bill Haselman Bill Wanless 1997 Tom Gordon Nomar Garciaparra Jeff Frye Mary Jane Ryan 1998 Pedro Martinez Jason Varitek Bret Saberhagen Jim Corsi 1999 Pedro Martinez T. Nixon & B. Daubach Jason Varitek Mike Port 2000 Pedro Martinez No Selection Pete Schourek Rich Garces 2001 Hideo Nomo Shea Hillenbrand Brian Daubach Jon Miller 2002 Pedro Martinez Casey Fossum Tim Wakefield Johnny Damon 2003 Derek Lowe No Selection Kevin Millar Joe Cochran 2004 Curt Schilling Kevin Youkilis Johnny Damon Joe Castiglione 2005 Tim Wakefield No Selection Johnny Damon J.P. Villaman 2006 Jonathan Papelbon Jonathan Papelbon Mike Lowell Ron Jackson 2007 Josh Beckett Dustin Pedroia Kevin Youkilis Sean Casey 2009 Jon Lester Jacoby Ellsbury Kevin Youkilis Sean Casey 2009 Jon Lester Daniel Bard Nick Green John Farrell 2010 J. Lester & C. Buchholz Ryan Kalish Darnell McDonald
1995 Tim Wakefield Troy O'Leary No Selection Frank MacKay 1996 Roger Clemens No Selection Bill Haselman Bill Wanless 1997 Tom Gordon Nomar Garciaparra Jeff Frye Mary Jane Ryan 1998 Pedro Martinez Jason Varitek Bret Saberhagen Jim Corsi 1999 Pedro Martinez No Selection Pete Schourek Rich Garces 2000 Pedro Martinez No Selection Pete Schourek Rich Garces 2001 Hideo Nomo Shea Hillenbrand Brian Daubach Jon Miller 2002 Pedro Martinez Casey Fossum Tim Wakefield Johnny Damon 2003 Derek Lowe No Selection Kevin Millar Joe Cochran 2004 Curt Schilling Kevin Youkilis Johnny Damon Joe Castiglione 2005 Tim Wakefield No Selection Johnny Damon J.P. Villaman 2006 Jonathan Papelbon Jonathan Papelbon Mike Lowell Ron Jackson 2007 Josh Beckett Dustin Pedroia Kevin Youkilis Sean Casey 2009 Jon Lester Jacoby Ellsbury Kevin Youkilis Sean Casey 2009 Jon Lester Daniel Bard Nick Green John Farrell 2010 J. Lester & C. Buchholz Ryan Kalish Darnell McDonald
1996 Roger Clemens No Selection Bill Haselman Bill Wanless 1997 Tom Gordon Nomar Garciaparra Jeff Frye Mary Jane Ryan 1998 Pedro Martinez Jason Varitek Bret Saberhagen Jim Corsi 1999 Pedro Martinez T. Nixon & B. Daubach Jason Varitek Mike Port 2000 Pedro Martinez No Selection Pete Schourek Rich Garces 2001 Hideo Nomo Shea Hillenbrand Brian Daubach Jon Miller 2002 Pedro Martinez Casey Fossum Tim Wakefield Johnny Damon 2003 Derek Lowe No Selection Kevin Millar Joe Cochran 2004 Curt Schilling Kevin Youkilis Johnny Damon Joe Castiglione 2005 Tim Wakefield No Selection Johnny Damon J.P. Villaman 2006 Jonathan Papelbon Jonathan Papelbon Mike Lowell Ron Jackson 2007 Josh Beckett Dustin Pedroia Kevin Youkilis Mike Lowell 2008 Jon Lester Jacoby Ellsbury Kevin Youkilis Sean Casey 2009 Jon Lester Daniel Bard Nick Green John Farrell 2010 J. Lester & C. Buchholz Ryan Kalish
1997 Tom Gordon Nomar Garciaparra Jeff Frye Mary Jane Ryan 1998 Pedro Martinez Jason Varitek Bret Saberhagen Jim Corsi 1999 Pedro Martinez T. Nixon & B. Daubach Jason Varitek Mike Port 2000 Pedro Martinez No Selection Pete Schourek Rich Garces 2001 Hideo Nomo Shea Hillenbrand Brian Daubach Jon Miller 2002 Pedro Martinez Casey Fossum Tim Wakefield Johnny Damon 2003 Derek Lowe No Selection Kevin Millar Joe Cochran 2004 Curt Schilling Kevin Youkilis Johnny Damon Joe Castiglione 2005 Tim Wakefield No Selection Johnny Damon J.P. Villaman 2006 Jonathan Papelbon Jonathan Papelbon Mike Lowell Ron Jackson 2007 Josh Beckett Dustin Pedroia Kevin Youkilis Mike Lowell 2008 Jon Lester Jacoby Ellsbury Kevin Youkilis Sean Casey 2009 Jon Lester Daniel Bard Nick Green John Farrell 2010 J. Lester & C. Buchholz Ryan Kalish Darnell McDonald Bill Hall
1998 Pedro Martinez Jason Varitek Bret Saberhagen Jim Corsi 1999 Pedro Martinez T. Nixon & B. Daubach Jason Varitek Mike Port 2000 Pedro Martinez No Selection Pete Schourek Rich Garces 2001 Hideo Nomo Shea Hillenbrand Brian Daubach Jon Miller 2002 Pedro Martinez Casey Fossum Tim Wakefield Johnny Damon 2003 Derek Lowe No Selection Kevin Millar Joe Cochran 2004 Curt Schilling Kevin Youkilis Johnny Damon Joe Castiglione 2005 Tim Wakefield No Selection Johnny Damon J.P. Villaman 2006 Jonathan Papelbon Jonathan Papelbon Mike Lowell Ron Jackson 2007 Josh Beckett Dustin Pedroia Kevin Youkilis Mike Lowell 2008 Jon Lester Jacoby Ellsbury Kevin Youkilis Sean Casey 2009 Jon Lester Daniel Bard Nick Green John Farrell 2010 J. Lester & C. Buchholz Ryan Kalish Darnell McDonald Bill Hall
1999Pedro MartinezT. Nixon & B. DaubachJason VaritekMike Port2000Pedro MartinezNo SelectionPete SchourekRich Garces2001Hideo NomoShea HillenbrandBrian DaubachJon Miller2002Pedro MartinezCasey FossumTim WakefieldJohnny Damon2003Derek LoweNo SelectionKevin MillarJoe Cochran2004Curt SchillingKevin YoukilisJohnny DamonJoe Castiglione2005Tim WakefieldNo SelectionJohnny DamonJ.P. Villaman2006Jonathan PapelbonJonathan PapelbonMike LowellRon Jackson2007Josh BeckettDustin PedroiaKevin YoukilisMike Lowell2008Jon LesterJacoby EllsburyKevin YoukilisSean Casey2009Jon LesterDaniel BardNick GreenJohn Farrell2010J. Lester & C. BuchholzRyan KalishDarnell McDonaldBill Hall
2000 Pedro Martinez No Selection Pete Schourek Rich Garces 2001 Hideo Nomo Shea Hillenbrand Brian Daubach Jon Miller 2002 Pedro Martinez Casey Fossum Tim Wakefield Johnny Damon 2003 Derek Lowe No Selection Kevin Millar Joe Cochran 2004 Curt Schilling Kevin Youkilis Johnny Damon Joe Castiglione 2005 Tim Wakefield No Selection Johnny Damon J.P. Villaman 2006 Jonathan Papelbon Jonathan Papelbon Mike Lowell Ron Jackson 2007 Josh Beckett Dustin Pedroia Kevin Youkilis Mike Lowell 2008 Jon Lester Jacoby Ellsbury Kevin Youkilis Sean Casey 2009 Jon Lester Daniel Bard Nick Green John Farrell 2010 J. Lester & C. Buchholz Ryan Kalish Darnell McDonald Bill Hall
2001 Hideo Nomo Shea Hillenbrand Brian Daubach Jon Miller 2002 Pedro Martinez Casey Fossum Tim Wakefield Johnny Damon 2003 Derek Lowe No Selection Kevin Millar Joe Cochran 2004 Curt Schilling Kevin Youkilis Johnny Damon Joe Castiglione 2005 Tim Wakefield No Selection Johnny Damon J.P. Villaman 2006 Jonathan Papelbon Jonathan Papelbon Mike Lowell Ron Jackson 2007 Josh Beckett Dustin Pedroia Kevin Youkilis Mike Lowell 2008 Jon Lester Jacoby Ellsbury Kevin Youkilis Sean Casey 2009 Jon Lester Daniel Bard Nick Green John Farrell 2010 J. Lester & C. Buchholz Ryan Kalish Darnell McDonald Bill Hall
2002 Pedro Martinez Casey Fossum Tim Wakefield Johnny Damon 2003 Derek Lowe No Selection Kevin Millar Joe Cochran 2004 Curt Schilling Kevin Youkilis Johnny Damon Joe Castiglione 2005 Tim Wakefield No Selection Johnny Damon J.P. Villaman 2006 Jonathan Papelbon Jonathan Papelbon Mike Lowell Ron Jackson 2007 Josh Beckett Dustin Pedroia Kevin Youkilis Mike Lowell 2008 Jon Lester Jacoby Ellsbury Kevin Youkilis Sean Casey 2009 Jon Lester Daniel Bard Nick Green John Farrell 2010 J. Lester & C. Buchholz Ryan Kalish Darnell McDonald Bill Hall
2003Derek LoweNo SelectionKevin MillarJoe Cochran2004Curt SchillingKevin YoukilisJohnny DamonJoe Castiglione2005Tim WakefieldNo SelectionJohnny DamonJ.P. Villaman2006Jonathan PapelbonMike LowellRon Jackson2007Josh BeckettDustin PedroiaKevin YoukilisMike Lowell2008Jon LesterJacoby EllsburyKevin YoukilisSean Casey2009Jon LesterDaniel BardNick GreenJohn Farrell2010J. Lester & C. BuchholzRyan KalishDarnell McDonaldBill Hall
2004Curt SchillingKevin YoukilisJohnny DamonJoe Castiglione2005Tim WakefieldNo SelectionJohnny DamonJ.P. Villaman2006Jonathan PapelbonJonathan PapelbonMike LowellRon Jackson2007Josh BeckettDustin PedroiaKevin YoukilisMike Lowell2008Jon LesterJacoby EllsburyKevin YoukilisSean Casey2009Jon LesterDaniel BardNick GreenJohn Farrell2010J. Lester & C. BuchholzRyan KalishDarnell McDonaldBill Hall
2005 Tim Wakefield No Selection Johnny Damon J.P. Villaman 2006 Jonathan Papelbon Mike Lowell Ron Jackson 2007 Josh Beckett Dustin Pedroia Kevin Youkilis Mike Lowell 2008 Jon Lester Jacoby Ellsbury Kevin Youkilis Sean Casey 2009 Jon Lester Daniel Bard Nick Green John Farrell 2010 J. Lester & C. Buchholz Ryan Kalish Darnell McDonald Bill Hall
2006 Jonathan Papelbon Jonathan Papelbon Mike Lowell Ron Jackson 2007 Josh Beckett Dustin Pedroia Kevin Youkilis Mike Lowell 2008 Jon Lester Jacoby Ellsbury Kevin Youkilis Sean Casey 2009 Jon Lester Daniel Bard Nick Green John Farrell 2010 J. Lester & C. Buchholz Ryan Kalish Darnell McDonald Bill Hall
2007Josh BeckettDustin PedroiaKevin YoukilisMike Lowell2008Jon LesterJacoby EllsburyKevin YoukilisSean Casey2009Jon LesterDaniel BardNick GreenJohn Farrell2010J. Lester & C. BuchholzRyan KalishDarnell McDonaldBill Hall
2008 Jon Lester Jacoby Ellsbury Kevin Youkilis Sean Casey 2009 Jon Lester Daniel Bard Nick Green John Farrell 2010 J. Lester & C. Buchholz Ryan Kalish Darnell McDonald Bill Hall
2009 Jon Lester Daniel Bard Nick Green John Farrell 2010 J. Lester & C. Buchholz Ryan Kalish Darnell McDonald Bill Hall
2010 J. Lester & C. Buchholz Ryan Kalish Darnell McDonald Bill Hall
,
2011 Alfredo Aceyes Josh Reddick Dustin Pedroja Jarrod Saltalamacchia
2012 Clay Buchholz Will Middlebrooks Mike Aviles Cody Ross
2013 Jon Lester Jose Iglesias Jonny Gomes David Ross
2014 Jon Lester Brock Holt Dustin Pedroia Brian Butterfield
2015 Eduardo Rodriquez Eduardo Rodriquez Mookie Betts Don Orsillo
2016 Rick Porcello N/A Xander Bogaerts Steven Wright
2017 Chris Sale Andrew Benintendi Xander Bogaerts Jack McCormick
2018 Chris Sale Ryan Brasier Brock Holt Kevin Doyle
2019 Eduardo Rodriguez Michael Chavis Rafael Devers Rick Porcello
2020 None None None None
2021 Nathan Eovaldi Bobby Dalbec Hunter Renfroe Adam Ottavino

Red Sox in the All-Star Game

Luis Alicea, coach (1)	2008
Mike Andrews, 2B (1)	
Luis Aparicio, SS (2)	
Tony Armas, outfield (1)	1984
Del Baker, coach (1)	1947
Andy Barkett, coach (1)	
Matt Barnes, RHP (1)	
Jason Bay, OF (1)	2007 2000 2011
Josh Beckett, P (3)	.2007, 2009, 2011
Gary Bell, P (1)	1968
Adrián Beltré, 3B (1)	2010
Mookie Betts, OF (4)	
Arnie Beyeler, coach (1)	2014
Craig Bjornson, coach (1)	2019
Xander Bogaerts, SS (3)	2016 , 19, 21
Wade Boggs, 3B (8)	1985, 86 , 87 , 88 ,
	89 90 91 92
Lou Boudreau, coach (1)	1953
Jackie Bradley Jr., OF	
Eddie Bressoud, SS (1)	
Tom Brewer, P (1)	
Don Bryant, coach (1)	
Clay Buchholz, P (2)	
Tom Burgmeier, P (1)	
Ellis Burks, OF (1)	1990
Rick Burleson, SS (3)	1977 , 78, 79
Brian Butterfield, coach (1)	
Bill Campbell, P (1)	
Mark Clear, P (1)	1982
Roger Clemens, P (5)19	
Matt Clement, P (1)	
Greg Colbrunn, coach (1)	
Greg Colbruill, Coach (1)	2014
Eddie Collins, coach (1)	
Tony Conigliaro, OF (1)	196/
Scott Cooper, 3B (2)	1993, 94
Alex Cora, manager (1)	2019
Roger Cramer, OF (4)	1937, 38, 39 , 40
Joe Cronin, manager, coach, SS (9).	1935 , 36,
37 , 38 , 39 , 40*	*, 41 , 44, 47*, 83†
Ray Culp, P (1)	1969
Tom Daley, coach (1)	1940
Johnny Damon, OF (2)	2002, 05
Rafael Devers, 3B (1)	2021
Dom DiMaggio, OF (7) 1941, 42,	
Joe Dobson, P (1)	1948
Bobby Doerr. 2B (9)	. 1941 . 42. 43 . 44 .
46.4	47, 48, 50 , 51, 88†
J.D. Drew, OF (1)	2008
Walter Dropo, 1B (1)	1950
Dennis Eckersley, P (1)	
Jacoby Ellsbury, OF (1)	
Nathan Eovaldi, RHP (1)	2021
Dwight Evans, OF (3)	1978, 81, 87
Carl Everett, OF (1)	2000
John Farrell, coach, manager (2)	
Carlos Febles, coach (1)	
Rick Ferrell, C (4)	
Dave Ferriss, P (1)	
Lou Finney, OF (1)	
Bill Fischer, coach (1)	
Carlton Fisk, C (7)1972, 73 , 74, 7	
Mike Fornieles, P (1)	
wike rottileles, r (1)	1301 (131 (1)

Pete Fox, OF (1)	1944
Jimmie Foxx, 3B, 1B (6)	1936 37 38 39 40 41
Torn, Francona manager (2)	2005 * 00*
Terry Francona, manager (2)	2005 , 06
Nomar Garciaparra, SS (5)	1997, 99, 00, 02, 03
Rich Gedman, C (2)	
Adrián González, 1B (1)	2011
Billy Goodman, 1B, 2B (2)	1949. 53
Tom Goodwin, coach (1)	
Tama Canalana D (1)	
Tom Gordon, P (1)	1998
Mike Greenwell, OF (2)	1988, 89
Lefty Grove, P (5)	1935, 36 , 37, 38, 39
DeMarlo Hale, coach (1)	2008
Erik Hanson, P (1)	1995
Ken Harrelson, OF (1)	1069
Mickey Harris, P (1)	1946
Bill Haselman, coach (1)	2005
Mike Higgins, coach (1)	1961 (2nd G)
Shea Hillenbrand, 3B (1)	2002
Brock Holt (1)	2015
Tex Hughson, P (3)	1942, 43, 44
Bruce Hurst, P (1)	1987
Tim Hyers, coach (1)	2019
Ron Jackson, coach (1)	2005
Jackie Jensen, OF (2)	1955. 58
Bob Johnson, OF (1)	1944
Darrell Johnson, manager (1)	1076*
Darrell Johnson, manager (1)) 19/6
Lynn Jones, coach (1)	2005
Oscar Judd, P (1)	1943
George Kell, 3B (2)	1952. 53
Craig Kimbrel, P (3)	2016 17 18
Bill Lee, P (1)	1072
Jon Lester, P (3)	2010 11 14
Jon Lester, P (3)	2010, 11, 14
Dana LeVangie, coach (2)	2014, 19
Jim Lonborg, P (1)	1967
Mark Loretta, 2B (1)	<mark>2006</mark>
Derek Lowe, P (2)	
Torey Lovullo, coach (1)	2014
Mike Lowell, 3B (1)	2007
First Lawrence (C)	1075 76 77 70 70 00
Fred Lynn, OF (6)	19/5, /6, //, /8, /9, 80
Dave Magadan, coach (1)	2008
Frank Malzone, 3B (8)	
	60 . 60 . 63 . 64
Felix Mantilla, 2B (1)	1965
J.D. Martinez, DH (3)	2019 10 21
Deduc Martines D (4)	1000 00 2000 02
Pedro Martinez, P (4)	1998 99 /11011 11/
John McNamara, manager, c	2010
	2010
Brad Mills, coach (2)	2010 oach (2) 1986, 87* 2005, 08
Brad Mills, coach (2)	2010 oach (2) 1986, 87* 2005, 08
Bill Monbouquette, P (4)	2010 oach (2) 1986, 87* 2005, 08 . 1960 , 60, 62 (1st G), 63
Bill Monbouquette, P (4) Mitch Moreland, 1B (1)	
Bill Monbouquette, P (4) Mitch Moreland, 1B (1) Joe Morgan, coach (1)	
Bill Monbouquette, P (4) Mitch Moreland, 1B (1) Joe Morgan, coach (1) Jerry Moses, C (1)	
Bill Monbouquette, P (4) Mitch Moreland, 1B (1) Joe Morgan, coach (1) Jerry Moses, C (1)	
Bill Monbouquette, P (4) Mitch Moreland, 1B (1) Joe Morgan, coach (1) Jerry Moses, C (1) Juan Nieves, coach (1)	
Bill Monbouquette, P (4) Mitch Moreland, 1B (1) Joe Morgan, coach (1) Jerry Moses, C (1) Juan Nieves, coach (1) Jose Offerman, 2B (1)	
Bill Monbouquette, P (4) Mitch Moreland, 1B (1) Joe Morgan, coach (1) Jerry Moses, C (1) Juan Nieves, coach (1) Jose Offerman, 2B (1) Hideki Okajima, P (1)	
Bill Monbouquette, P (4) Mitch Moreland, 1B (1) Joe Morgan, coach (1) Jerry Moses, C (1) Juan Nieves, coach (1) Jose Offerman, 2B (1)	
Bill Monbouquette, P (4) Mitch Moreland, 1B (1) Joe Morgan, coach (1) Jerry Moses, C (1) Juan Nieves, coach (1) Jose Offerman, 2B (1) Hideki Okajima, P (1) David Ortiz, DH, 1B (10)	
Bill Monbouquette, P (4) Mitch Moreland, 1B (1) Joe Morgan, coach (1) Jerry Moses, C (1) Juan Nieves, coach (1) Jose Offerman, 2B (1) Hideki Okajima, P (1) David Ortiz, DH, 1B (10) Jonathan Papelbon, P (4)	
Bill Monbouquette, P (4)	
Bill Monbouquette, P (4)	
Bill Monbouquette, P (4) Mitch Moreland, 1B (1) Joe Morgan, coach (1) Jerry Moses, C (1) Juan Nieves, coach (1) Jose Offerman, 2B (1) Hideki Okajima, P (1) David Ortiz, DH, 1B (10) Jonathan Papelbon, P (4) Mel Parnell, P (2) Dustin Pedroia, 2B (4)	
Bill Monbouquette, P (4)	2010 oach (2)

Red Sox in the All-Star Game, Continued

Jimmy Piersall, OF (2)	1954, 56	Luis Tiant, P (2)	1974, 76
Dick Radatz, P (2)		Gary Tuck, coach (1)	
Manny Ramirez, OF (8)		Koji Uehara, P (1)	
	05 , 06 , 07, 08	Ugueth Urbina, P (1)	
Jeff Reardon, P (1)	1991	Jason Varitek, C (2)	
Jerry Remy, 2B (1)		Mo Vaughn, 1B (3)	
Jim Rice, OF, coach (9)		Ramón Vázquez, coach (1)	
	83 , 84, 85 , 86, 99	Mickey Vernon, 1B (1)	
Victor Rodriguez, coach (1)	2014	Hal Wagner, C (1)	
Ron Roenicke, coach (1)		Tim Wakefield, P (1)	
Pete Runnels, 1B, 2B (5)19	959, 59 , 60 , 60 , 62 (G2)	Dave Wallace, coach	
Chris Sale, P (2)	2017, 18	Sammy White, C (1)	1953
Jose Santiago, P (1)	1968	Dick Williams, manager (1)	1968*
Curt Schilling, P (1)	2004	Jimy Williams, coach (1)	
Don Schwall, P (1)	1961 (2nd G)	Ted Williams, OF (19) 1940, 41	, 42 , 46 , 47 , 48, 49 ,
George Scott, 1B (2)		50 , 51 , 53, 54, 55 , 56 , 5	7 , 58, 59 , 59, 60, 60
Sonny Siebert, P (1)	1971	Steven Wright, P (1)	2016
Reggie Smith, OF (2)		Carl Yastrzemski, OF, 1B (18)	
Bob Stanley, P (2)		69 , 70 , 71 , 72 , 73, 74, 75, 76, 7	7 , 78, 79 , 82, 83, 89†
Vern Stephens, SS, 3B (4)		Rudy York, 1B (1)	1946
Frank Sullivan, P (2)		Kevin Youkilis, 1B, 3B (3)	<mark>2008</mark> , 09, 11
Dale Sveum, coach		Don Zimmer, coach (1)	
Birdie Tebbetts, C (2)			

Bold Red indicates selected to start game *Manager, AL Team Teams chosen by vote of fans 1947 thru 1957 and 1970 on; 2 games were played 1959-62

†Honorary AL Captain

MOST ALL-STAR GAMES AS PLAYER, RED SOX HISTORY

Player	Games
Ted Williams	19
Carl Yastrzemski	18
David Ortiz	10
Bobby Doerr	9
Jim Rice	8
Wade Boggs	8
Frank Malzone	8
Manny Ramirez	8
Dom DiMaggio	7
Carlton Fisk	7
Jimmie Foxx	6
Fred Lynn	6
Roger Clemens	5
Nomar Garciaparra	5
Lefty Grove	5
Pete Runnels	5

YEARS WITH MOST RED SOX ALL-STAR SELECTIONS

Year	Players							
1946	8 (DiMaggio, Doerr, Ferriss, Harris, Pesky, Wagner, Williams, York)							
1978	7 (Burleson, Evans, Fisk, Lynn, Remy, Rice, Yastrzemski							
2002	7 (Damon, Garciaparra, Hillenbrand, Lowe, Martinez, Ramirez, Urbina)							
2016	6 (Betts, Bogaerts, Bradley Jr., Kimbrel, Ortiz, Wright)							
2011	6 (Beckett, Ellsbury, Gonzalez, Lester, Ortiz, Youkilis)							
2010	6 (Beltre, Buchholz, Lester, Martinez, Ortiz, Pedroia)							
2009	6 (Bay, Beckett, Papelbon, Pedroia, Wakefield, Youkilis)							
2008	6 (Drew, Ortiz, Papelbon, Pedroia, Ramirez, Youkilis)							
1977	6 (Burleson, Campbell, Fisk, Lynn, Scott, Yastrzemski							
5 All-S	tars: 1940, '41, '48, '49, '50, '51, '56, '69, '79, 2005, '07, '18, '21;							
4 All-S	tars: 1936, '37, '38, '39, '42, '44, '53, '60g1, '60g2, '63, '67,							
'68, '72	, '76, '80, '86, 2000, '06; 3 All-Stars: 1935, '43, '55, '58, '59g1,							
'59g2, '	64, '71, '73, '74, '82, '83, '85, '87, '88, '89, '90, '91, '98, '99,							
2003, '	2003, '04, '13, '17, '19; 2 All-Stars: 1947, '52, '54, '57, '65, '66, '70, '75,							
'84, '92	, '95, 2014; 1 All-Star: 1933, '34, '61g2, '62g1, '62g2, '81, '93,							
'94, '96	5, '97, 2001, '12, '15; 0 All-Stars: 1945 (no game), '61g1							

MOST ALL-STAR STARTS, RED SOX HISTORY

Player	Starts
Ted Williams	12
Carl Yastrzemski	8
Wade Boggs	7
David Ortiz	7
Manny Ramirez	7
Bobby Doerr	5
Frank Malzone	5
Carlton Fisk	4
Fred Lynn	4
Jim Rice	4

YEARS WITH MOST RED SOX ALL-STAR STARTERS

Year	Players
1946	4 (DiMaggio-CF, Doerr-2B, Pesky-SS, Williams-LF)
1949	4 (DiMaggio-RF, Parnell-P, Tebbetts-C, Williams-LF)
2005	4 (Damon-CF, Ortiz-DH, Ramirez-LF, Varitek-C)
2016	4 (Betts-RF, Bogaerts-SS, Bradley JrLF, Ortiz-DH)
3 starters 0 starters	: 11 times; 2 starters: 18 times; 1 starter: 37 times; 21 times

Red Sox in the All-Star Game, Continued

All-Star Game Home Runs by Red Sox

PLAYER	DATE	WHERE	INN.	ON BASE	PITCHER
Ted Williams	7/8/41	DET	9th	2	Claude Passeau
Bobby Doerr	7/13/43	PHI (AL)-a	2nd	2	Mort Cooper
Ted Williams	7/9/46	Fenway	4th	0	Kirby Higbe
Ted Williams	7/9/46	Fenway	8th	2	Rip Sewell
Ted Williams	7/10/56	WAS-b	6th	1	Warren Spahn
Frank Malzone	8/3/59	LAD-c	2nd	0	Don Drysdale
Pete Runnels	7/30/62	CHC	3rd	0	Art Mahaffey
Carl Yastrzemski (PH)	7/15/75	MIL	6th	2	Tom Seaver
Fred Lynn	7/13/76	PHI (NL)	4th	0	Tom Seaver
George Scott	7/19/77	NYY	9th	1	Rich Gossage
Fred Lynn	7/17/79	SEA	1st	1	Steve Carlton
Fred Lynn	7/8/80	LAD-d	5th	1	Bob Welch
Jim Rice	7/6/83	CWS	3rd	0	Atlee Hammaker
Wade Boggs	7/11/89	ANA	1st	0	Rick Reuschel
Manny Ramirez	7/13/04	HOU	1st	1	Roger Clemens
David Ortiz	7/13/04	HOU	6th	1	Carl Pavano
J.D. Drew	7/15/08	NYY	7th	1	Edinson Volquez
Adrián González	7/12/11	ARI	4th	0	Cliff Lee .

a-Shibe Park b-Griffith Stadium c-LA Coliseum d-Dodger Stadium

Red Sox Pitchers Who Have Started the All-Star Game

PITCHER	YEAR/CITY	DEC.	IP	н	R	ER	BB	SO
Lefty Grove	1936/Boston (NL)	Lost	3.0	3	2	2	2	2
Mel Parnell	1949/Brooklyn	ND	†1.0	3	3	3	1	1
Bill Monbouquette	1960/Kansas City	Lost	2.0	5	4	4	0	2
Dennis Eckersley	1982/Montreal	Lost	3.0	2	3	3	2	1
Roger Clemens*	1986/Houston	Won	3.0	0	0	0	0	2
Pedro Martinez*	1999/Boston	Won	2.0	0	0	0	0	5
Derek Lowe	2002/Milwaukee	ND	2.0	2	1	1	0	0
Chris Sale	2017/Miami	ND	2.0	3	0	0	0	2
Chris Sale	2018/Washington	ND	1.0	1	0	0	0	1

Most Hits in an All-Star Game

Ted Williams and Carl Yastrzemski are tied with Joe Medwick for most hits in an All-Star Game with 4. Williams had his 4 (2 singles, 2 home runs) on 7/9/1946 at Fenway Park in a 12-0 American League win. Yastrzemski hit 3 singles and a double on 7/14/1970 in Cincinnati in a 12-inning, 5-4 National League win. He was named Outstanding Player of the game.



All-Star Games at Fenway Park

On 7/13/1999, the Red Sox hosted the 3rd All-Star Game ever to be played at Fenway Park. The American League defeated the National League, 4-1, as Pedro Martinez, the eventual MVP of the Mid-Summer Classic, started and struck out 5 of the 6 batters he faced for the win.

Fenway Park was the site of the 2nd All-Star Game played in 1961. That game featured solid pitching by both sides and ended in a 1-1 tie that was called after 9 innings and a 30-minute rain delay. The Tigers' Rocky Colavito hit a 1st-inning home run for the AL, which managed only 4 hits in the game. The NL's only run scored on an RBI single by the Cardinals' Bill White off Red Sox rookie Don Schwall, who allowed all 5 NL hits in 3.0 innings. The other Red Sox representative at the '61 game at Fenway was manager Mike Higgins, who served as a coach.

The 1st All-Star Game held at Fenway was on 7/9/1946 after a 1-year hiatus due to World War II-related travel restrictions. The American League defeated the National League, 12-0, in a game highlighted by the hitting heroics of Ted Williams. Williams delivered 2 home runs, 2 singles and a walk in his 5 plate appearances, scoring 4 runs and driving in 5 as the AL out-hit the NL, 14-3. In addition to Williams, 7 other Red Sox were AL All-Stars in '46: Johnny Pesky, Dom DiMaggio, Bobby Doerr, Rudy York, Hal Wagner, Dave Ferriss and Mickey Harris.

1945 All-Star Replacement Game

The 1945 All-Star Game was scheduled for Fenway Park. However, due to the on-going war in Europe and with Japan, the game was cancelled, the only year no game has been played since the series began in 1933.

On 7/9-10/1945, there were 9 exhibitions played with proceeds going to benefit war relief efforts. On 7/9, games were played at Chicago's Comiskey Park (Cubs vs. White Sox), New York's Polo Grounds (Yankees vs. Giants), in Great Lakes, IL (Athletics vs. Great Lakes Navy Team), in Cleveland (Reds vs. Indians), and in Indiantown Gap, PA (Pirates vs. Indiantown Gap Army Team). The biggest crowds were 47,144 (Chicago) and 41,267 (New York).

On 7/10, games were played at Washington's Griffith Stadium (Dodgers vs. Senators), St. Louis' Sportsmans Park (Cardinals vs. Browns), Boston's Fenway Park (Braves vs. Red Sox), and Philadelphia's Shibe Park (Phillies vs. Athletics). The highest attendance figures were in Washington (28,791) and St. Louis (24,113).

The only ML team that didn't play was Detroit, which was denied permission to travel to Pittsburgh by the U.S. Government. The Pirates therefore played a U.S. Army team. The A's played a game each day in 2 locations.

The game at Fenway Park drew 22,809 plus 846 servicemen and women and raised \$70,000 for the United War Fund. New Commissioner Senator A.B. "Happy" Chandler made his 1st official visit to Boston and took part in the 1st-pitch ceremonies with Massachusetts Governor Maurice Tobin.

The Red Sox won the game, 8-1, behind rookie pitching star Dave Ferriss and 3 hits, including a home run, by right fielder George "Catfish" Metkovich.

1945 All-Star Replacement Game Box Score


Braves	0	0	0	0	0	0	1	0 0	 1	7	0
Red Sox	0	2	2	0	0	2	1	1 x	 8	13	0

Braves - Javery (L), Hutchings (4), J. Tobin (5), Hutchinson (7) and Masi Red Sox - Ferriss (W), Heflin (4), Hausmann (7) and Garbark, Walters (4)

HR - Metkovich

T - 1:42; Att.- 22,809

Special thanks to Walt Wilson of the Society for American Baseball Research (SABR) and the Boston Globe sports department for the information on the 1945 All-Star replacement games.



Fenway Park

Major League Baseball's oldest and smallest ballpark, Fenway Park has been the home of the Boston Red Sox since April 20, 1912 when, after two days of rainouts, the park hosted its first regular season game, an 11-inning, 7-6 Boston win over the New York Highlanders in front of 27,000 fans.

In 110 seasons, venerable Fenway Park has been home to many of the greatest players in baseball history, including Hall of Famers Babe Ruth, Tris Speaker, Lefty Grove, Jimmie Foxx, Joe Cronin, Ted Williams, Bobby Doerr, Carl Yastrzemski, Carlton Fisk, Jim Rice, Pedro Martinez, and David Ortiz. The park has witnessed some of the most memorable moments in baseball history, highlighted, perhaps, by Fisk's 12th-inning home run to win Game 6 of the 1975 World Series, and the amazing comeback against the Yankees in Game 4 of the 2004 American League Championship Series.

Among the world's most famous sporting venues, Fenway Park is best known for the 37-foot high, 231-foot long "Green Monster" left-field wall, which looms only 310 feet from home plate. Equally enticing to hitters is "Pesky's Pole," the right-field foul pole named for Red Sox great Johnny Pesky, which stands only 302 feet from home plate.

Nestled into the Fenway neighborhood of Boston, the park was largely rebuilt for the 1934 season after a fivealarm fire destroyed construction underway by new owner Tom Yawkey. Fenway Park has undergone a series of improvements since the Henry-Werner Group purchased the team in 2002.

The astounding popularity of the ballpark and the team enabled the Red Sox to sell out 793 consecutive games from 2003-13, the longest recorded regular-season sellout streak in U.S. professional sports history. Hundreds of thousands of fans from all over the globe visit Fenway Park year-round. Tours of the ballpark, conducted in English, Spanish, and Japanese, are available daily.

FENWAY FACTS
Constructed1912
Rebuilt
First Game April 20, 1912
Red Sox 7, Highlanders 6 (11 inn.)
Seating Capacity (Night)37,535
Seating Capacity (Day)37,085
Dell Technologies and State Street Levels 5,437
Box Seats
Grandstand11,563
Bleachers
Green Monster269
Right Field Sam Deck203

OUTFIELD DIMENSIONS	
Left Field	310 feet
Left-Center Field	379 feet
Center Field	390 feet
Deep Center Field	
Deep Right Field	
Right Field	
9	
HEIGHT OF OUTFIELD WALLS	
Left Field	37 feet
Center Field	17 feet
Bullpens	
Right Field	
Trigite i leid	5 5 1001

LENGTH OF LEFT FIELD WALL 231 feet (228 feet in fair territory)

ALL-TIME RED SOX BATTING LEADERS AT FENWAY PARK

Batting Leaders

AVG (min. 2,000 AB)	.369	Wade Boggs
Hits	1,822	Carl Yastrzemski
HR	248	Ted Williams
RBI	1,063	Carl Yastrzemski

ALL-TIME RED SOX PITCHING LEADERS AT FENWAY PARK

Pitching Leaders

Wins	98	Tim Wakefield
Strikeouts	1,332	Roger Clemens
ERA (min. 500.0 IP)	1.80	Carl Mays
Saves	104	Jonathan Papelbon



The Seats

The Wooden Grandstands

Installed during the 1933-34 off-season, Fenway Park's wooden grandstand seats serve as living tributes to the ballpark's history. A fire in January 1934 interrupted renovations, but the park was ready for Opening Day, including these seats. Roughly 75 years later, as part of major improvements between 2008 and 2010, the seats were refurbished and reinstalled. Fans who attend games at Fenway Park today can sit in the same seats their grandparents (and great-grandparents) sat in decades prior.



The Red Seat

On June 9, 1946, Ted Williams hit a 502-foot home run to right field off Detroit RHP Fred Hutchinson. The ball landed on top of the straw hat of Joseph A. Boucher, 56, a construction engineer from Albany, NY who was sitting in **Section 42, Row 37, Seat 21**. "The sun was right in our eyes," he said. "All we could do was duck. I'm glad I didn't stand up. They say it bounced a dozen rows higher, but after it hit my head, I was no longer interested." At that time, the bleachers were benches and not individual seats. In 2016, David Ortiz said reaching the Red Seat is "unhuman." It is still the longest home run ever measured at Fenway Park.



The Foul Poles

Fisk Pole

In Game 6 of the 1975 World Series, Carlton Fisk led off the bottom of the 12th inning with a walk-off home run that clanged off the foul pole above Fenway Park's Green Monster, giving the Red Sox a 7-6 win over the Cincinnati Reds and tying the series at 3-3. Nearly 30 years later, on June 13, 2005, prior to an Interleague game against the Reds, the Red Sox honored their former catcher by officially renaming it "Fisk Pole" during a ceremony in the Monster Seats. "The video of Fisk trying to wave the ball fair remains one of the game's enduring images," Red Sox then-president Larry Lucchi-no said in 2005. "That home run, and that World Series, helped revitalize baseball."



Pesky's Pole

Johnny Pesky was one of the longest-serving ambassadors in Red Sox history, spending 61 years with the organization in nearly every role imaginable, beginning with his minor league playing career in 1940 and lasting until his death at the age of 93 in 2012. Believed to be coined by former Red Sox pitcher Mel Parnell, Fenway Park's right field foul pole was informally known as "Pesky's Pole" for decades beginning in the 1960s, a playful reference to Pesky taking advantage of Fenway's short distance to the right field corner (302 feet). It wasn't until September 27, 2006 (Pesky's 87th birthday) that the Red Sox made the name official. The pole has been dented by baseballs and signed by thousands of fans over the years, though it underwent significant repairs and received a fresh coat of paint in December 2016.



The Green Monster

Fenway Park's "Green Monster"—the 37-foot, 2-inch wall that extends 231 feet from the left-field foul line to the center-field bleachers—is arguably the most iconic feature of any ballpark in Major League Baseball, rivaled only by Wrigley Field's ivy-covered walls and the upper-deck façade of Yankee Stadium.

"Duffy's Cliff"

The wall did not exist in its current incarnation when Fenway Park opened on April 20, 1912. The original wall was a 25-foot wood-plank fence held fast by horizontal supports known as "whalers" on the backside, built to keep spectators from watching from the Boston Garage Company across Lansdowne Street. The fence was fronted by a 6-to-10 foot earthen embankment, which



In Fenway Park's early years, a 25-foot wood-plank fence was fronted by an embankment known as "Duffy's Cliff."

extended from the bleachers to the property line and was needed because the plot of land on which Fenway Park was built was on an uneven grade, higher on the street side. The embankment was soon dubbed "Duffy's Cliff" because of the skillful way Red Sox left fielder Duffy Lewis navigated the incline in pursuit of fly balls. During the 1912 World Series against the New York Giants, seven rows of bleachers were temporarily installed on the embankment.

First baseman Hugh Bradley, a Holy Cross graduate and native of Worcester, Mass., hit the first home run in Fenway Park on April 26, 1912, in the seventh inning of a 7-6 victory over the Philadelphia Athletics. Bradley's three-run home run, which erased a 6-4 deficit, cleared the wall in left field, which previously had been thought to be out of reach of hitters in baseball's "deadball" era. Paul Shannon, writing in the Boston Post, called it a "feat that may never be duplicated."

The Manual Scoreboard

The original left-field scoreboard was nearly identical to the one built in Detroit's Navin Field, which opened on the same day as Fenway Park in 1912. It was called an electronic scoreboard, but that was only partially the case; a pressbox keyboard operator communicated information to the scoreboard operators electronically. Operators behind the scoreboard then scrambled up and down a network of ladders and steps and benches, and manually slid markers into slots.

A new scoreboard debuted after Fenway Park was renovated for the 1934 season, the first truly electronically operated scoreboard in baseball with its red, green and yellow lights to signal balls, strikes and outs. It remains one of two manually operated scoreboards in the major leagues, the other being in Wrigley Field. As of 2019, the Red Sox employed seven scoreboard operators, four per game.

Creating a Monster

When Fenway Park was renovated for the 1934 season, work crews leveled Duffy's Cliff and replaced the wooden fence with what we now know as the Green Monster. The lower 18 feet of the wall was concrete and topped by a 19-foot frame made of 2-by-4 railroad ties bolted together, the entire structure covered with a skin of tin. The wall's reinforced steel-and-concrete foundation extended 22 feet below field level.

Red Sox left fielder Julius "Moose" Solters hit the first home run over the new wall on April 19, 1934, a walkoff home run in the ninth inning of a 5-4 victory over the Washington Senators in the first game of a Patriots Day doubleheader. Newspaper reports said Solters' home run off General Crowder of the Senators went into the windows of the auto shop across Lansdowne Street.



After the 1933 season, the wooden fence in left field was replaced by what we know today as the Green Monster (photo courtesy of the Boston Public Library).

In 1936, a 23-foot, 7-inch net was placed on top of the wall, to protect the windows of business establishments across the street. It was a prudent decision: right-handed slugger Jimmie Foxx would hit 217 home runs over the next six seasons, including 50 in 1938.

In 1947, the year light towers were installed in Fenway Park, the Red Sox elected to scrape the ads that had adorned the wall and painted it "Dartmouth green" to match the rest of the ballpark.

The Green Monster, Continued

The Modern Wall

It is unclear when the term "Green Monster" first was used. For many years—through the 1980s—it was usually referred to as "The Wall." In a 1958 story, Boston Globe reporter Hy Hurwitz referred to the "easy to reach green monster in Ted Williams' territory," and a *UPI* story on August 24, 1960 referred to a double off Fenway Park's "Green Monster." Red Sox reliever John Wyatt in 1966 referred to the 'jolly green monster" in left, and during the 1967 World Series frequent references were made to the Green Monster.

The left-field foul pole is known as the "Fisk Pole," in honor of the game-winning, 12th-inning home run hit off the pole by Hall of Fame catcher Carlton Fisk in Game 6 of the 1975 World Series against Cincinnati on



After the 1975 season, the original tin facing of the Green Monster was stripped off.

October 21, 1975. The home run came off Reds pitcher Pat Darcy and broke a 6-6 tie.

After the 1975 season, the original tin facing of the wall was stripped off and cut into thousands of 2 ½ inch-by-4 ½ inch rectangles that were mounted on wooden plaques and sold to raise money for the Jimmy Fund, which supports research and care for pediatric and adult cancer at the Dana-Farber Cancer Institute. Installed in its place was a Formica-like material.

After the 2002 season, the team's new ownership group, headed by John Henry and Tom Werner, decided to remove the screen atop the wall and replaced it with 269 barstool-type seats, which have quickly become among some of the most highly sought seats in the ballpark. Standing-room tickets are also available on the Monster.



Today, seats atop the Green Monster are some of the most coveted in all of baseball.

The Statues

Some of the greatest Red Sox players are immortalized outside Fenway Park's Gate B on Van Ness Street.



TED WILLIAMS

The Red Sox honored Hall of Famer Ted Williams with the first statue in the ballpark's history, unveiled on April 16, 2004. An idea originally proposed by Mayor Thomas M. Menino after Williams' passing in 2002, the statue depicts the slugger, standing 8-feet, 6-inches tall, holding a bat and placing his cap on a child with cancer. The statue was moved a few feet down Van Ness St. in 2010, when the Teammates statue was installed.



CARL YASTRZEMSKI

Hall of Famer Carl Yastrzemski was on hand when a statue in his honor was dedicated on September 22, 2013. The statue captures a moment that took place on Sunday, October 2, 1983, when the lifelong Red Sox star tipped his helmet to fans at Fenway Park before the final at-bat of his 23-year career. Yaz retired that day having played the most games that any player had ever played to that point in the history of MLB (3,308).

TEAMMATES

On June 9, 2010, the Red Sox unveiled a statue dedicated to Bobby Doerr, Dom DiMaggio, Johnny Pesky, and Ted Williams. The statue recognizes the remarkable bonds of camaraderie that these four Red Sox legends enjoyed for over half a century, first as teammates, and then as lifelong friends, the story of which was immortalized in David Halberstam's memorable book, *The Teammates – Portrait of a Friendship*.



Beyond Baseball

Football

Fenway Park's first non-baseball sporting event took place on November 28, 1912, when Boston Latin defeated Boston English, 7-6, in Fenway's first high school football game. Football at the high school, collegiate, and professional levels remained a constant at the venue through 1968, then returned in 2015 after a 47-year hiatus when Notre Dame defeated Boston College in the Shamrock Series, 19-16. High school football at Fenway has become an annual November tradition, while the Fenway Bowl—a collegiate Bowl Game featuring teams from the AAC and ACC was scheduled to make its debut in 2020 and again in 2021, before being cancelled due to the COVID-19 pandemic.



Hockey

The first hockey game at Fenway Park was played on January 1, 2010, when the Boston Bruins defeated the Philadelphia Flyers in overtime. 2-1, in the NHL's Winter Classic. That event paved the way for the inaugural "Frozen Fenway" event in 2010, featuring several men's and women's high school and collegiate games in January. The NHL's Winter Classic is scheduled to return to Fenway in January 2023, when the Bruins host an opponent to be determined.



Fenway Park hosted the Newport Jazz Festival in July 1973, an event that featured Ray Charles and Stevie Wonder. Thirty years later, when Bruce Springsteen and the E Street Band entertained thousands of fans from the Fenway outfield, it began a new era of America's Most Beloved Ballpark hosting some of the biggest music acts in the world (see below).

Other Events

Fenway Park has hosted a number of other sporting events, including lacrosse, boxing, wrestling, and soccer. In recent years, Fenway Sports Group has found new and exciting ways to showcase the ballpark's multi-use possibilities, perhaps none more daring than the 2016 Polartec Big Air, a skiing and snowboarding competition that featured a 140-foot snow ramp that stood taller than the ballpark's light towers. Other events of the past 20 years have included the Irish sport of hurling, the Spartan Race, and Red Bull Crashed Ice. In recent years, Fenway Park has served as an early voting center prior to the 2020 November presidential election and as a mass vaccination site to help administer COVID-19 vaccines and booster shots.



BANDS/ARTISTS TO PERFORM AT FENWAY PARK, 2003-2021

Sir Paul McCartney • Lady Gaga • Bruce Springsteen and the E Street Band Billy Joel • Zac Brown Band • Dave Matthews Band • Pearl Jam • The Rolling Stones Jay-Z and Justin Timberlake • James Taylor • Bonnie Raitt • Jackson Browne The Police • Luke Bryan • Jason Aldean • Foo Fighters • The Who • Jimmy Buffett Neil Diamond • Phish • Aerosmith • J. Geils Band • Sheryl Crow Tom Petty & the Heartbreakers • Jack White • Dead & Company • Black Eyed Peas Jonas Brothers • Maroon 5 • Guns N' Roses • Green Day • Weezer The Backstreet Boys • Journey and Def Leppard • Kid Rock • Dropkick Murphys Florida Georgia Line • Nelly • Chris Lane • Roger Waters performing "The Wall" Mighty Mighty Bosstones • Willie Nelson • Bleachers • Royal Blood • Boyz II Men • Bell Biv Devoe New Kids on the Block ● Paula Abdul ● Kelsea Ballerini ● Teddy Swims ● Ashland Craft Drake White and the Big Fire • Mammoth WVH • Mission to Burma • The Interrupters Thomas Rhett & A Thousand Horses • Fiction Plane • MGMT • Miranda Lambert Jenny Dee and the Deelinquents • Jordin Sparks • Street Dogs • Jake Owen Gavin DeGraw • Steve Winwood • Olivia Jean • Muddy Magnolias • Dee Jay Silver DJ White Shadow • Mark O'Connor Band • Darrel Scott • Sam Hunt • Jon Pardi Morgan Wallen ● DJ Rock ● The Monsieurs ● The Struts ● Speedy Ortiz ● Dinosaur Jr. Peter Wolf & the Midnight Travelers • Caroline Jones • Cheap Trick • Peter Wolf Lukas Nelson & Promise of the Real • Ava Max • blackbear • Jordan McGraw

Fenway Park History: 1912-1941

RED SOX BASEBALL AT FFNWAY

4.20.1912

Following an April 9 exhibition victory over Harvard and a pair of rainouts, the Red Sox won the first official game at Fenway, beating the New York Highlanders (who'd later become the Yan-

kees) 7-6 in 11 innings. Tris Speaker drove home the game winner in front of 27,000 fans. The Red Sox go on to win 105 regular season games and capture the World Series during their first season at Fenway Park.

1B Hugh Bradley hit the first home run at Fenway and the first over the left field wall vs. Philadelphia. It was the second and last home run of his Major League career.



Fenway Park until Game 6 of the 2013 Series. RHP George Foster threw the first no-hitter by a Red Sox pitcher at Fenway Park, leading the Red Sox to a 2-0 win over the New York Yankees. Fenway Park's first no-hitter was thrown by the Boston Braves'

George Davis in a 7-0 victory over

Philadelphia on September 9, 1914.

9.11.1918

The Red Sox clinched the 1918 World Series with a 2-1,

Game Six victory over the

Chicago Cubs. This was the

last championship-clinching

victory won by the Red Sox at

OTHER FENWAY **EVENTS**

11.28, 1912

Boston Latin defeated Boston English 7-6 in Fenway Park's first high school football game. Two days later, Oak Park (IL) High School beat Everett (MA) High School 32-12 in the National High School Championship Game. Over the next few decades, several high school football games were played at the park.

10.31.1914

TRIS SPEAKER

Boston College and Norwich University competed in Fenway Park's first college football game with BC winning 28-6. The Eagles used the park as a frequent home venue through the 1950s.



5.23.1915

In memory of American military members killed in the Spanish-American War, a memorial service was held at Fenway Park with 15,000 in attendance. A memorial service was regularly held at the park over the next few decades.

1914

1918

FENWAY PARK CONSTRUCTION

6.24.1911

Representing his family, John Taylor announced their intention to build Fenway Park. Prior to the 1912 season, the Red Sox played their home games at the Huntington Avenue Grounds, now part of the campus of Northeastern University.



9.24.1911

The groundbreaking occurred for the new ballpark.

5.8.1926


In the first Fenway Park fire, the bleachers along the left-field foul line burned down and were not replaced, giving fielders the chance to snare foul flies behind the third base grand-

7.3.1932

The Sox were hammered by the Yankees 13-2 in the first Sunday game at Fenway Park. Sunday baseball was approved in Boston three years earlier, but not at Fenway due to its proximity to a church. The Sox played

their Sunday games at Braves Field on Commonwealth Avenue until the law was changed. They actually played the first Boston Sunday game, a 7-3 loss to Philadelphia, at Braves Field, April 28, 1929 in front of 22,000 fans.





11.14.1925

Boston University played its first football game at Fenway Park, a 14-6 victory over Providence College. BU played occasional home games at Fenway Park through the mid-20th century.

1.5.1934

A five-alarm, four-hour blaze, the second Fenway Park fire, virtually destroyed the construction underway by new owner Thomas A. Yawkey to refurbish the park. Following the fire, construction began on a new left-field grandstand, the bleachers, and the new left field wall.

9.22.1935

The largest crowd to ever see a game at Fenway Park - 47,627 - turned out for a doubleheader with the Yankees. Crowds of this size will never be equaled under Fenway Park's current dimensions. More stringent fire laws and league rules after World War II prohibited overcrowding that was permitted in the 1930's.

1936

A 23-foot tall screen was installed above the left field wall. The screen would remain until the Green Monster Seats were constructed in 2003.

Bullpens were constructed in front of the bleachers replacing the old bullpen areas in the outfield foul territory beyond the dugouts. Tom Yawkey replaced the right field pavilion section he built in 1934 with an extension of the grandstand, reducing the distance to the right field foul pole to 302 feet.

Fenway Park History: 1942-2001

RED SOX BASEBALL AT FENWAY

6.9.1946

Ted Williams hit a monumental 502-foot home run to right field off Detroit right-hander Fred Hutchinson. The ball landed on top of the straw hat of Joseph A. Boucher, a 56-year-old construction engineer from Albany, NY who was sitting in Section 42, Row 37, Seat 21. "The sun was right in our eyes," he said. "All we could do was duck. I'm glad I didn't stand up. They say it bounced a dozen rows higher, but after it hit my head, I was no longer interested." At that time the bleachers were actual bleachers and not individual seats.

7.9.1946

The Red Sox hosted their first All-Star Game at Fenway Park, a 12-0 American League win. Eight Red Sox were on the All-Star team, but Ted Williams stole the show, going 4-for-4 with two homers, a walk, five RBI and four runs scored.

7.31.1961

Fenway Park was the site of the second All-Star Game played in 1961. The game ended in a 1-1 tie, called after nine innings and a 30-minute rain delay.

10.4.1948

The first playoff game in AL history took place at Fenway, and Cleveland rookie left-hander Gene Bearden beat the Red Sox 8-3. Shortstop-Manager Lou Boudreau led the Indians with two homers and two singles. The defeat prevented the only cross-town World Series in Boston history. Cleveland went on to beat the Boston Braves 4-2 in the World Series.

1946

OTHER FENWAY EVENTS

11.4.1944

Just three days before being elected to an unprecedented fourth term in the Oval Office, President Franklin D. Rooseveld delivered the final speech of his political career at Fenway Park before more than 40,000 supporters. Republican presidential nominee Barry Goldwater and Democratic presidential candidate Eugene McCarthy also gave speeches at Fenway Park in 1964 and 1968, respectively.



7.29.1954

Fenway Park's first basketball game took place as the Harlem Globetrotters defeated the George Mikan United States All-Stars, 61-41.

1960

FENWAY PARK CONSTRUCTION

1947

Green paint replaced advertisements covering the left field wall. No more Calvert Owl ("Be wise"), Gem Blades ("Avoid 5 o'clock shadow"), Lifebuoy ("The Red Sox use it") and Vimms ("Get that Vimms feeling").

1976

Fenway Park's first message board in center field was part of a construction project that included a rebuilding of the left field wall as well as a new enclosed press box. Starting in 1976, National League scores were shown only on the new message board. They returned to the left field scoreboard in 2003.

6.13.1947

The Red Sox defeated the White Sox 5-3 in Fenway Park's first night game. The Red Sox were the third-to-last of the 16 Major League clubs to add lights to the playing field.

1976

1947

6.26.1962

Red Sox RHP Earl Wilson no-hit the Los Angeles Angels in a 2-0 Boston win, becoming the first African-American to throw a no-hitter in the American League.



The first AL World Series night game was played at Fenway Park, and it was a classic. The memorable Game 6, delayed three days by rain, lasted 4:01. The Red Sox tied the game at 6-6 in the last of the eighth on Bernie Carbo's three-run, pinch-hit homer with two outs, taking the win with Carlton Fisk's oft-replayed home run off Pat Darcy leading off the last of the 12th.





10.1.1967

On the final day of the regular season, the "Impossible Dream" Red Sox clinched the American League pennant with a 5-3 victory over Minnesota. The Red Sox would fall in seven games to the St. Louis Cardinals in the World Series.

10.2.1978

After finishing the season with identical records. the Red Sox and New York Yankees played the second playoff game of its kind in American League history at Fenway Park. On the strength of Bucky Dent's three-run, 7th inning homer, the Yankees defeated the Red Sox 5-4 to capture the AL East Division crown.

4.29.1986

RHP Roger Clemens struck out a Maior League, single-game record 20 batters in a 3-1 victory over the Seattle Mariners. Clemens earned AL MVP and Cy Young honors, leading the Red Sox to the 1986 World Series where they lost to the New York Mets in seven games.

7.13.1999

The Red Sox hosted their third All-Star Game, a 4-1 AL win. For the first time in history, the All-Star Game was a threeday event featuring a celebrity hitting contest, a Futures game, and a home run derby.

9.8.1963

The AFL's Boston Patriots downed the Oakland Raiders, 20-14, kicking off a six-year stay at Fenway Park. The Boston Shamrocks, Boston Redskins, and Boston Yanks also played professional football games at the nark



7.8.1968

Legendary soccer player Pelé led his Santos FC team to a 7-1 victory over the Boston Beacons. Occasional soccer matches also took place at the park in the 1920s and 1930s.

: 7.27-28.1973

The Newport-New England Jazz Festival brought Ray Charles, Stevie Wonder, B.B. King, and many other famous musicians to play at Fenway Park.

1978



1988-1989

The 600 Club, a glass-enclosed section of 606 stadium club seats, was added on the roof behind home plate. New broadcast booths and the press box were relocated on top of the 600 Club. In 2002, the club was renamed the .406 Club in honor of the late Ted Williams, who passed away earlier that year.

1982-1983

Private suites were built atop the left and right field stands.

Fenway Park History: 2002-2021

RED SOX BASEBALL AT FENWAY

10.17.2004

With the Red Sox down to their last three outs in the 2004 ALCS, pinch-runner Dave Roberts stole second base off Yankees closer Mariano Rivera and set up a game-tying RBI by third baseman Bill Mueller. The game ended on a David Ortiz walk-off home run in the 12th inning.



4.11.2005

The defending champions received their World Series rings prior to the home opener against the Yankees. Led by Johnny Pesky and Carl Yastrzemski, former players who had longed for such a day helped the active players raise the World Championship flag. James Taylor sang "America the Beautiful," the Boston Symphony and Boston Pops played "The Star-Spangled Banner," and wounded soldiers back from war presented the rings. Boston icons Bobby Orr, Bill Russell, Tedy Bruschi and Richard Seymour threw the Ceremonial First Pitches. And, in fitting style, the Red Sox beat the Yankees.

9.1.2007

Clay Buchholz became the first Red Sox rookie to ever pitch a no-hitter, blanking the Baltimore Orioles 10-0.

5.19.2008

Jon Lester threw the first no-hitter of 2008 in a 7-0 win vs. Kansas City. He became the fourth lefty ever to throw a no-hitter at Fenway Park.

2007

1.19.2012

In perhaps the highest-attended event in Fenway Park history, the Red Sox welcomed nearly 55,000 fans to the storied ballpark for a free Open House on the eve of its official centennial.



4.20.2012

Over 200 Red Sox alumni returned to Fenway Park 100 years to the date of first Red Sox game at the ballpark. This reunion served as a major highlight of the season-long, 100th Anniversary celebration of Fenway Park. The Red Sox and Yankees battled it out in throwback uniforms, a reenactment of the franchise's Fenway opener in 1912.

OTHER FENWAY EVENTS

9.6-7.2003

Bruce Springsteen and the E Street Band performed the first concerts at Fenway Park in three decades, beginning a series of concerts the park has held in recent years. See page 297 for a complete list of concerts at Fenway Park.



9.17.2008

More than 3,000 new citizens were sworn in as Fenway Park hosted its first naturalization ceremony. The park also hosted a naturalization ceremony in 2010, the largest such ceremony ever held.

1.1.2010

On New Year's Day, the NHL's Boston Bruins won the 2010 Winter Classic beating the Philadelphia Flyers in a 2-1 overtime victory.

7.21.2010

42 years after Fenway Park's last soccer match, Celtic F.C. beat Sporting Lisbon, 2-1.

7.25.2012

Soccer fans from around the world turned out for a pre-season friendly at Fenway Park between Liverpool F.C. and A.S. Roma, with Roma ultimately prevailing by a 2-1 score. Roma won again, 1-0, when Fenway Park hosted a rematch on July 23, 2014.

WINTER 2011-12

An ice rink once again topped the Fenway Park tundra as several college and high school teams played at "Frozen Fenway," while open-public skating was also offered to Boston residents. "Frozen Fenway" returned during Winter 2013-14 and 2016-17.

2008

FENWAY PARK CONSTRUCTION

INSTALLING GREEN MONSTER SEATS



4.2002

Two rows of "dugout" seats debuted, along with a media interview room, players lounge and expanded family lounge. With these changes, a ten-year cycle of major, annual improvements to Fenway Park began.

2002

2003

Among many additions, Green Monster seats debuted above the left-field wall and Yawkey Way opened to the public after a one-month trial the previous September.

3.25.2005

The Red Sox announced a longterm commitment to remain at Fenway Park, "America's Most Beloved Ballpark," and the oldest park in the Major Leagues. A comprehensive plan for a complete renovation was submitted to the City of Boston Landmarks Commission, the Massachusetts Historic Commission, and the National Park Service.

2012

"Fenway Park: A Living Museum," a collection of 100 plaques, historical markers, and displays debuted throughout the ballpark in early 2012, as part of an effort to help educate guests about Fenway's wide-ranging history.



2015

Fenway Farms opens as a rooftop garden in time for Opening Day in 2015.

2015



10.30.2013

Boston's 6-1 win over St. Louis in Game 6 secured the franchise's eighth World Series title, and third in ten years. It was the Red Sox' first clinching World Series win at Fenway Park since the 1918 team won it all 95 years prior.

4.20.2013

In an emotional day at Fenway Park and throughout the City of Boston, the Red Sox played their first home game following the tragic events at the Boston Marathon five days earlier. An emotional David Ortiz proclaimed during pre-game ceremonies that "This is our...city," and Daniel Nava hit a go-ahead homer in the bottom of the eighth inning. leading the Red Sox to a 4-3 victory over the Royals.



Boston's season ended with a 4-3 loss to Cleveland in the ALDS, but the largest postseason crowd in Fenway's history (39,530) stayed long after the final out to give David Ortiz a proper sendoff in his final game as a player.



9 30 2018

The Red Sox closed out their 2018 regular season with a 10-2 win over the Yankees. Boston's 108 wins were 3 more than the previous franchise best, established 106 years prior in 1912 (105).



One day after defeating the Rays in Game 3 of the ALDS on a 13th-inning walkoff home run from Christian Vázquez, the Red Sox punched their ticket to the ALCS with another walkoff victory in Game 4, this time on a sacrifice fly from Kiké Hernández in front of an electric Fenway crowd. Boston became only the 2nd team ever to clinch a Postseason series with back-toback walk-off wins, joining the 1991 Twins.



SHAMROCK SERIES

Fenway Park donned football goalposts for the first time since 1968, playing host to the Shamrock Series, a 19-16 Notre Dame win over Boston College, as well as Thanksgiving high school games. The same week, Galway defeated Dublin in the first hurling match at Fenway since 1954.

9.1-2.2017

Lady Gaga made her Fenway Park debut as part of her Joanne World Tour, becoming the first female to headline a concert at the venue.



2.11-12.2016

An incredible 140-foot snow ramp, taller than the light towers, stood as the centerpiece of "Big Air at Fenway," a two-day snowboarding and freeskiing event.

2.8-9.2019

Boston experienced an exhilarating sport unlike any other as ice cross downhill made its stadium debut at Fenway Park for Red Bull Crashed Ice.



WINTER 2020-21

After more than 4,500 people voted early at Fenway Park from Oct. 17-18, 2020, the ballpark opened as Boston's first mass vaccination site on 2/1/21.

2016

The State Street Pavilion level was extended to accommodate 265 new seats in the Right Field Pavilion Reserved and Left Field Pavilion Reserved sections.



2017

The Red Sox made several new improvements for the 2017 season, including the addition of two rows of dugout seats, a new video board on the right-field roof deck, the restoration of Pesky Pole, and a removable bullpen wall that allows Fenway to better adapt to non-baseball events.

The Jim Beam Dugout, a new field-level group seating area situated beyond the Red Sox dugout on the first base line, was built to give fans a view similar to the players by recreating the dugout experience with bats, helmets, and even a giant Gatorade cooler. As part of a new partnership with Samuel Adams, the Official Beer of the Boston Red Sox, the Right Field Roof Deck was refreshed and rebranded as the "Sam Deck."



Annual Standings and Attendance

Year Pos W							
1993 16 91 47 60 562 6 1/2 James J. Collins 379,348 1994 1 95 59 617 1 1/2 James J. Collins 523,295 1996 8 49 105 318 45 1/2 Collins, Collins, Collins 466,828 1996 8 49 105 318 45 1/2 Collins, Charles S. Stahl 410,209 410,209 396 32 1/2 G. Huff, B. Unglaub, C. Young, J. McGuire 436,777 1998 5 75 79 487 15 1/2 Fred Lake 473,048 436,749 1990 3 88 63 583 9 1/2 Fred Lake 473,048 668,945 1991 5 78 75 5 5 5 24 Patrick J. Donovan 544,619 1911 5 78 75 5 5 5 24 Patrick J. Donovan 544,619 1912 1£ 105 47 691 14 J. Garland (Jake) Stahl 597,096 1913 4 79 71 5.27 15 1/2 Stahl, William F. Carrigan 431,359 1916 1£ 91 63 591 2 William F. Carrigan 431,359 1916 1£ 91 63 591 2 William F. Carrigan 436,397 1917 2 90 62 592 9 John J. Berry 387,856 1918 1£ 75 51 595 2 1/2 Edward G. Barrow 402,451 1919 6 65 71 482 20 1/2 Edward G. Barrow 402,445 1923 1823 8 61 93 396 33 Hugh Duffy 259,184 1923 8 61 93 336 33 Hugh Duffy 259,184 1924 7 67 87 435 25 EeA Fohl 486,556 1824 1829 1829 183 18 18 18 18 18 18 1							
1904 1							
1995 4 95 59 617 1 12 2 2 2 2 2 2 2							
1996 8 478 74 513 16 James J. Collins 466,828 1996 8 49 1015 318 45 12 Collins, Charles S. Stahl 410,209 1907 7 59 90 396 32 1/2 G. Huff, B. Unglaub, C. Young, J. McGuire 436,777 1908 5 75 79 90 396 32 1/2 G. Huff, B. Unglaub, C. Young, J. McGuire 436,777 1910 4 81 72 529 22 1/2 Patrick J. Donovan 584,619 1911 5 78 75 510 24 Patrick J. Donovan 503,961 1912 1E 105 47 6.91 14 J. Garland (Jake) Stahl 597,061 1913 4 79 71 527 15 1/2 Stahl, William F. Carrigan 437,194 1914 2 91 62 595 81 2 William F. Carrigan 437,194 1915 1E 101 50 669 2 1/2 William F. Carrigan 438,193 1915 1E 101 50 669 2 1/2 William F. Carrigan 495,385 1917 2 90 62 592 9 John J. Barry 387,856 1918 1E 75 551 595 2 1/2 Edward G. Barrow 417,291 1910 5 75 79 487 23 1/2 Hugh Duffy 279,273 1912 5 75 79 487 23 1/2 Hugh Duffy 279,273 1922 8 61 93 396 33 Hugh Duffy 279,273 1923 8 61 91 401 37 Frank L. Chance 229,688 1924 7 67 87 435 25 Lee A. Fohl 285,785 1927 8 51 103 331 59 William F. Carrigan 395,275 1928 8 57 96 377 48 William E. Carrigan 395,275 1930 8 58 96 377 48 William E. Carrigan 395,275 1931 6 62 90 408 45 Uniform E. Carrigan 395,275 1932 8 51 103 331 59 William E. Carrigan 395,275 1933 7 63 86 4/3 311 279 64 Collins, Martin H. William E. Carrigan 395,275 1934 7 67 67 67 67 67 67 67							
1996 8 49 105 318 45 1/2 Collins, Charles, S. Stahl 410,209 1997 7 59 90 396 32 1/2 G. Huff, B. Unglaub, C. Young, J. McGuire 436,771 1998 5 75 79 487 15 1/2 McGuire, Fred Lake 68,989 61 619 6							
1998 5 75 79 90 396 32 1/2 G. Huff, B. Unglaub, C. Young, J. McGuire 436,777 1998 5 75 79 487 15 12 McGuire, Fred Lake 668,965 668,965 675 79 71 527 529 22 1/2 Partick J. Donovan 503,961 1911 5 78 75 510 24 Partick J. Donovan 503,961 1912 16 105 47 691 14 J. Garland (Jake) Stahl 597,066 1913 4 79 71 527 15 1/2 Stahl, William F. Carrigan 437,194 1914 2 91 6/2 595 8 1/2 William F. Carrigan 437,194 1915 1 10 50 669 2 1/2 William F. Carrigan 438,397 1915 1 2 90 6/3 591 2 William F. Carrigan 436,397 1916 1 2 90 6/3 591 2 William F. Carrigan 436,397 1917 2 90 6/6 57 1 595 2 1/2 Edward G. Barrow 417,231 1920 5 72 81 471 25 1/2 Edward G. Barrow 402,445 1921 5 75 79 487 23 1/2 Hugh Duffy 279,273 1922 8 61 93 366 33 346 137 Hugh Duffy 279,173 1923 8 61 93 366 37 41 1/2 Lee A. Fohl 448,556 8 46 107 301 44 1/2 Lee A. Fohl 267,518 396,520 3913 44 1/2 Lee A. Fohl 267,538 395,529 3914 3914 3914 395,529 3915 3		-					
1909 3 75 79 487 15 1/2 McGuire, Fred Lake 68,956 1910 4 81 72 529 22 1/2 Patrick J Donovan 534,619 1911 5 78 75 510 24 Patrick J Donovan 534,619 1912 1£ 105 47 6.91 14 J. Garland (Jake) Stahl 597,096 1912 1£ 105 47 6.91 14 J. Garland (Jake) Stahl 597,096 1914 2 91 62 595 8 1/2 William F. Carrigan 4381,359 1915 1£ 101 50 6.69 2 1/2 William F. Carrigan 4381,359 1916 1£ 91 63 5.91 2 William F. Carrigan 436,397 1917 2 90 62 5.92 9 John, Barry 387,856 1918 1£ 75 51 5.95 2 1/2 Edward G. Barrow 472,291 1920 5 77 281 471 25 1/2 Edward G. Barrow 472,291 1920 5 77 79 487 23 1/2 Hugh Duffy 279,131 1921 5 75 79 487 23 1/2 Hugh Duffy 279,184 1923 8 61 91 401 37 Front L. Chance 2.96 8 47 105 309 49 1/2 Lee A. Fohl 448,556 1924 8 47 105 309 49 1/2 Lee A. Fohl 488,556 1927 8 47 105 309 49 1/2 Lee A. Fohl 285,155 1928 8 57 96 373 48 1/2 Lee A. Fohl 285,155 1933 8 58 96 373 48 1/2 Lee A. Fohl 285,155 1934 4 76 76 76 76 77 78 78 78							
1990 3							
1910							
1912 15 105 47 .691 14 J. Garland (Jake) Stahl 597,096 1913 4 79 71 527 15 172 Stahl, William F. Carrigan 437,194 1914 2 91 62 .595 8 1/2 William F. Carrigan 438,139 1915 16 101 50 .669 2 1/2 William F. Carrigan 438,139 1916 15 91 63 .591 2 William F. Carrigan 436,397 387,856 1918 16 75 .515 .595 2 1/2 Edward G. Barrow 249,513 1918 16 75 .51 .595 2 1/2 Edward G. Barrow 249,513 1919 6 66 71 .482 20 1/2 Edward G. Barrow 417,291 1920 5 72 81 .471 25 1/2 Edward G. Barrow 402,445 1921 5 75 79 .487 23 1/2 Hugh Duffy 279,273 1922 8 61 93 .396 33 Hugh Duffy 279,273 1922 8 61 93 .396 33 Hugh Duffy 279,273 1923 8 61 91 .401 37 Frank L. Chance 229,688 1924 7 67 87 .435 25 Lee A. Fohl 448,556 8 46 107 .301 44 1/2 Lee A. Fohl 267,782 1926 8 46 107 .301 44 1/2 Lee A. Fohl 267,782 1928 8 57 96 .373 43 1/2 William E. Carrigan 396,525 1928 8 57 96 .373 43 1/2 William E. Carrigan 396,525 1928 8 57 96 .373 43 1/2 William E. Carrigan 396,525 1928 8 57 96 .373 43 1/2 William E. Carrigan 396,525 1938 8 52 102 .338 50 Charles H. Wagner 444,045 1931 6 62 90 .408 45 John F. (Shano) Collins 330,975 1933 7 63 86 .423 34 1/2 William E. Carrigan 396,525 1933 7 63 86 .423 34 1/2 William E. Carrigan 396,520 1933 7 63 86 .423 34 1/2 William E. Carrigan 396,520 1933 7 63 86 .423 34 1/2 William E. Carrigan 396,520 1933 7 63 86 .423 34 1/2 William E. Carrigan 396,520 1933 7 63 86 .423 34 1/2 William E. Carrigan 396,520 1933 7 63 86 .423 34 1/2 William E. Carrigan 396,520 1933 1934 1934 1934 1934 1934 1934 1934 1934 1934 1934							
1912							
1914 2 91 - 62 595 8 1/2 William F, Carrigan *481,359 1916 16 191 - 63 591 2 William F, Carrigan 349,537 381,855 1918 16 75 - 51 .595 2 1/2 Edward G, Barrow 424,9513 1919 6 66 - 71 .482 20 1/2 Edward G, Barrow 402,445 1921 5 75 - 79 .487 23 1/2 Edward G, Barrow 402,445 1921 5 75 - 79 .487 23 1/2 Edward G, Barrow 402,445 1921 5 75 - 79 .487 23 1/2 Edward G, Barrow 402,445 1921 5 75 - 79 .487 23 1/2 Edward G, Barrow 402,445 1922 8 61 - 93 .396 .33 Hugh Duffy .299,134 1923 8 61 - 91 .401 .37 Frank L, Chance .229,688 1924 7 67 - 87 .435 25 Lee A, Fohl .267,782 1926 8 .47 - 105 .309 .49 1/2 Lee A, Fohl .267,782 .27 .2							
1914 2 91 - 62 595 8 1/2 William F, Carrigan *481,359 1916 16 191 - 63 591 2 William F, Carrigan 349,537 381,855 1918 16 75 - 51 .595 2 1/2 Edward G, Barrow 424,9513 1919 6 66 - 71 .482 20 1/2 Edward G, Barrow 402,445 1921 5 75 - 79 .487 23 1/2 Edward G, Barrow 402,445 1921 5 75 - 79 .487 23 1/2 Edward G, Barrow 402,445 1921 5 75 - 79 .487 23 1/2 Edward G, Barrow 402,445 1921 5 75 - 79 .487 23 1/2 Edward G, Barrow 402,445 1922 8 61 - 93 .396 .33 Hugh Duffy .299,134 1923 8 61 - 91 .401 .37 Frank L, Chance .229,688 1924 7 67 - 87 .435 25 Lee A, Fohl .267,782 1926 8 .47 - 105 .309 .49 1/2 Lee A, Fohl .267,782 .27 .2		4			15 1/2		-
1915 1£ 101 - 50 669 2 1/2 William F. Carrigan \$598,885 1917 2 90 - 62 592 9 John J. Barry 387,856 1918 1£ 75 - 51 .595 2 1/2 Edward G. Barrow 417,291 1920 5 72 - 81 .471 25 1/2 Edward G. Barrow 417,291 1920 5 72 - 81 .471 25 1/2 Edward G. Barrow 402,445 1921 5 75 - 79 .487 .330 33 Hugh Duffy 279,273 1922 8 61 - 93 .396 33 Hugh Duffy 259,184 1923 8 61 - 93 .491 25 Lee A. Fohl 448,556 1924 7 67 - 87 .435 25 Lee A. Fohl 248,556 1925 8 .46 - 107 .301 .44 1/2 Lee A. Fohl 285,752 1927 8 .55 - 103 .341 1/2 Lee A. Fohl	1914	2	91 - 62	.595	8 1/2	William F. Carrigan	
1918	1915	1£	101 - 50	.669	2 1/2	William F. Carrigan	*539,885
1919	1916	1£	91 - 63	.591	2	William F. Carrigan	496,397
1919 6			90 - 62	.592		John J. Barry	387,856
1920 5 72 81 471 25 1/2 Edward G. Barrow 402,445 1921 5 75 79 487 23 1/2 Hugh Duffy 279,273 1922 8 61 93 .396 33 Hugh Duffy 259,184 1923 8 61 91 .401 37 Frank L. Chance 229,688 47 67 67 67 67 67 67 67		1£					249,513
1921 5 75 - 79 4.87 23 1/2 Hugh Duffy 279,273 1922 8 61 - 93 3.96 33 Hugh Duffy 259,184 1924 7 67 - 87 - 435 25 Lee A. Fohl 448,556 1925 8 46 - 107 301 44 1/2 Lee A. Fohl 267,782 1926 8 46 - 107 301 44 1/2 Lee A. Fohl 285,155 1927 8 51 - 103 331 59 William F. Carrigan 396,220 1929 8 58 - 96 .377 48 William F. Carrigan 394,620 1930 8 52 - 102 .338 50 Charles H. Wagner 444,045 1931 6 62 - 90 .408 45 John F. (Shano) Collins 350,975 1932 8 43 111 .279 64 Collins, Martin J. M							
1922 8							
1923 8							
1924 7							
1925 8							
1926 8							
1927 8							
1928 8 57 96 373 43 1/2 William F. Carrigan 396,920 1929 8 58 96 377 48 William F. Carrigan 394,620 1930 8 52 - 102 338 50 Charles H. Wagner 444,045 1931 6 62 90 408 45 John F. (Shano) Collins 350,975 1932 8 43 - 111 2.79 64 Collins, Martin J. McManus 268,715 1934 4 76 - 76 500 24 Stanley R. (Bucky) Harris 610,640 1935 4 78 - 75 510 16 Joseph E. Cronin 558,568 1936 6 74 - 80 481 28 1/2 Joseph E. Cronin 558,568 1936 6 74 - 80 481 28 1/2 Joseph E. Cronin 626,895 1937 5 80 - 72 - 526 21 Joseph E. Cronin 646,459 1939 2 89 - 62 - 589 17 Joseph E. Cronin 646,459 1939 2 89 - 62 - 589 17 Joseph E. Cronin 716,234 1941 2 84 - 70 5.45 17 Joseph E. Cronin 718,497 1942 2 93 - 59 - 612 9 Joseph E. Cronin 730,340 1943 7 68 84 447 29 Joseph E. Cronin 588,275 1944 4 77 - 77 - 500 12 Joseph E. Cronin 538,275 1945 7 71 83 461 17 1/2 Joseph E. Cronin 538,275 1945 7 71 83 461 17 1/2 Joseph E. Cronin 603,794 1946 1 104 50 675 12 Joseph E. Cronin 1,416,944 1947 3 83 -71 -539 14 Joseph E. Cronin 1,427,315 1948 2 96 -59 619 1 Joseph E. Cronin 1,427,315 1948 2 96 -59 619 1 Joseph E. Cronin 1,427,315 1950 3 87 -67 -565 11 Stephen F. O'Neill 1,334,080 1955 4 84 -70 -545 13 Michael F. Higgins 1,137,158 1955 4 84 -70 -545 13 Michael F. Higgins 1,137,158 1966 7 7 7 7 7 7 7 7 7							
1929 8 58 - 96 .377 48 William F. Carrigan .394,620 .293 .8 .52 .702 .338 .50							
1930 8 52 - 102 338 50 Charles H. Wagner 444,045 1931 6 62 - 90 408 45 John F. (Shano) Collins 350,975 1933 7 63 - 86 423 34 1/2 Martin J. McManus 268,715 1934 4 76 - 76 500 24 Stanley R. (Bucky) Harris 610,640 1935 4 78 - 75 510 16 Joseph E. Cronin 558,568 1936 6 74 - 80 481 28 1/2 Joseph E. Cronin 559,659 1937 5 80 - 72 526 21 Joseph E. Cronin 626,895 1938 2 88 - 61 591 9 1/2 Joseph E. Cronin 646,459 1939 2 89 - 62 589 17 Joseph E. Cronin 573,070 1941 2 84 - 70 545 17 Joseph E. Cronin 716,234 1941 2 93 - 59 612 9 Joseph E. Cronin 730,340 1942 2 93 - 59 612 9 Joseph E. Cronin 730,340 1944 4 77 - 77 500 12 Joseph E. Cronin 506,975 1944 4 77 - 77 500 12 Joseph E. Cronin 506,975 1945 7 71 - 83 461 17 1/2 Joseph E. Cronin 603,794 1947 3 83 - 71 539 14 Joseph E. Cronin 603,794 1948 2 96 - 59 619 1 Joseph E. Cronin 1,416,944 1947 3 83 - 71 539 14 Joseph E. Cronin 1,416,944 1947 3 83 - 71 539 14 Joseph E. Cronin 1,416,944 1947 3 83 - 71 539 14 Joseph E. Cronin 1,416,944 1955 14 Joseph E. Cronin 1,417,315 1953 4 84 - 69 549 16 Louis Boudreau 1,115,750 1953 4 84 - 69 549 16 Louis Boudreau 1,115,750 1953 4 84 - 70 545 12 Michael F. Higgins 1,203,200 1956 4 84 - 70 545 12 Michael F. Higgins 1,203,200 1956 4 84 - 70 545 13 Michael F. Higgins 1,203,200 1966 7 65 - 89 422 32 Jurges, Higgins, Del Baker 1,129,866 1961 6 76 - 86 469 33 Michael F. Higgins 1,311,808 1,956,89 1,966 9 72 - 90 444 26 Herman, James E. (Pete) Runnels 81,172 1966 9 72 - 90 444 26 Herman, James E. (Pete) Runnels 81,172 1966 9 72 - 90 444 26 Herman, James E. (Pete) Runnels 81,172 1966 9 72 - 90 568 11 Richard H.						3	
1931 6 62 - 90 .408 45							
1932 8 43 - 111 2.79 64 Collins, Martin J. McManus 182,150 1933 7 63 - 86 .423 34 1/2 Martin J. McManus 268,715 1934 4 76 - 76 .500 24 Stanley R. (Bucky) Harris 66 10,640 1935 4 78 - 75 .510 16 Joseph E. Cronin 558,568 1936 6 74 - 80 .481 28 1/2 Joseph E. Cronin 626,895 1937 5 80 - 72 .526 21 Joseph E. Cronin 646,459 1939 2 88 - 61 .591 9 1/2 Joseph E. Cronin 646,459 1939 2 89 - 62 .589 17 Joseph E. Cronin 716,234 1941 2 84 - 70 .545 17 Joseph E. Cronin 718,497 1942 2 93 - 59 .612 9 Joseph E. Cronin 730,340 1943 7 68 - 84 447							
1933 7 63 - 86 .423 34 1/2 Martin J. McManus 268,715 1934 4 76 - 76 .500 24 Stanley R. (Bucky) Harris 610,640 1935 4 78 - 75 .510 16 Joseph E. Cronin 558,568 1936 6 74 - 80 .481 28 1/2 Joseph E. Cronin 626,895 1937 5 80 - 72 .526 21 Joseph E. Cronin 559,659 1938 2 88 - 61 .591 9 1/2 Joseph E. Cronin 646,459 1939 2 89 - 62 .589 17 Joseph E. Cronin 573,070 1940 4 82 - 72 .532 8 Joseph E. Cronin 716,234 1941 2 84 - 70 .545 17 Joseph E. Cronin 718,497 1942 2 93 - 59 .612 9 Joseph E. Cronin 730,340 1943 7 68 - 84 .447 29 Joseph E. Cronin 730,340 1943 7 68 - 84 .447 29 Joseph E. Cronin 506,975 1944 4 77 - 77 .500 12 Joseph E. Cronin 506,975 1945 7 71 - 83 .461 17 1/2 Joseph E. Cronin 603,794 1946 1 104 - 50 .675 12 Joseph E. Cronin 14,416,944 1947 3 83 - 71 .539 14 Joseph E. Cronin 14,416,944 1947 3 83 - 71 .539 14 Joseph E. Cronin 14,416,944 1947 3 83 - 71 .539 14 Joseph E. Cronin 14,416,944 1949 2 96 - 58 .623 1 Joseph E. Cronin 11,416,944 1950 3 94 - 60 .610 4 McCarthy 1,558,798 1950 3 94 - 60 .610 4 McCarthy 1,558,798 1951 3 87 - 67 .565 11 Stephen F. O'Neill 1,314,080 1951 3 87 - 67 .565 11 Stephen F. O'Neill 1,314,080 1951 3 87 - 67 .565 11 Stephen F. O'Neill 1,314,080 1951 4 69 - 85 .448 42 Louis Boudreau 1,1026,133 1954 4 69 - 85 .448 42 Louis Boudreau 1,1026,133 1955 4 84 - 70 .545 13 Michael F. Higgins 1,137,158 1958 3 79 - 75 .513 13 Michael F. Higgins 1,137,158 1957 3 82 - 72 .532 16 Michael F. Higgins 1,137,158 1960 7 65 - 89 .422 32 Jurges, Higgins, Del Baker 1,129,866 1961 6 76 - 86 .469 33 Michael F. Higgins 733,080 1963 7 76 - 85 .472 28 John M. Pesky 942,642 1966 9 62 - 100 .383 40 William J. Herman 652,201 1966 9 72 - 90 .444 27 Pesky, William J. Herman 652,201 1966 9 72 - 90 .444 26 Herman, James E. (Pete) Runnels 811,172 1967 1 92 - 70 .568 1 Richard H. Williams 1,1940,788						. ,	
1934 4 76 - 76 .500 24 Stanley R. (Bucky) Harris 610,640 1935 4 78 - 75 .510 16 Joseph E. Cronin 558,568 1937 5 80 - 72 .526 21 Joseph E. Cronin 559,659 1938 2 89 - 61 .591 9 1/2 Joseph E. Cronin 646,459 1939 2 89 - 62 .589 17 Joseph E. Cronin 716,234 1941 2 84 - 70 .545 17 Joseph E. Cronin 716,234 1941 2 84 - 70 .545 17 Joseph E. Cronin 718,497 1942 2 93 - 59 .612 9 Joseph E. Cronin 718,497 1943 7 68 - 84 .447 29 Joseph E. Cronin 730,340 1944 4 77 - 77 7500 12 Joseph E. Cronin 1,416,944							
1935 4 78 - 75 .510 16 Joseph E. Cronin 558,568 1936 6 74 - 80 .481 28 1/2 Joseph E. Cronin 626,895 1937 5 80 - 72 .526 21 Joseph E. Cronin 559,659 1938 2 88 - 61 .591 9 1/2 Joseph E. Cronin 646,459 1939 2 89 - 62 .589 17 Joseph E. Cronin 716,234 1941 2 84 - 70 .545 17 Joseph E. Cronin 716,234 1941 2 84 - 70 .545 17 Joseph E. Cronin 716,234 1942 2 93 - 59 .612 9 Joseph E. Cronin 730,340 1943 7 68 - 84 .447 29 Joseph E. Cronin 506,975 1944 4 77 - 77 500 12 Joseph E. Cronin <t< td=""><td></td><td></td><td></td><td></td><td></td><td></td><td></td></t<>							
1936 6 74 - 80 .481 28 1/2 Joseph E. Cronin 529,659 1937 5 80 - 72 .526 21 Joseph E. Cronin 559,659 1938 2 89 - 62 .589 17 Joseph E. Cronin 573,070 1940 4 82 - 72 .532 8 Joseph E. Cronin 716,234 1941 2 84 - 70 .545 17 Joseph E. Cronin 716,234 1942 2 93 - 59 .612 9 Joseph E. Cronin 730,340 1943 7 68 - 84 .447 29 Joseph E. Cronin 358,275 1944 4 77 - 77 .500 12 Joseph E. Cronin 603,794 1944 4 77 - 77 .500 12 Joseph E. Cronin 603,794 1946 1 104 - 50 .675 12 Joseph E. Cronin 1,416,944							
1937 5 80 - 72 .526 21 Joseph E. Cronin 559,659 1938 2 88 - 61 .591 9 1/2 Joseph E. Cronin 646,459 1939 2 89 - 62 .589 17 Joseph E. Cronin 716,234 1941 2 84 - 70 .545 17 Joseph E. Cronin 718,497 1942 2 93 - 59 .612 9 Joseph E. Cronin 730,340 1943 7 68 - 84 .447 29 Joseph E. Cronin 358,275 1944 4 77 - 77 .500 12 Joseph E. Cronin 506,975 1945 7 71 - 83 .461 17 1/2 Joseph E. Cronin 603,794 1946 1 104 - 50 .675 12 Joseph E. Cronin 1,416,944 1947 3 83 - 71 .539 14 Joseph E. Cronin 1,427,315 1948 2 96 - 59 .619 1 Joseph E. C		6					
1938 2 88 - 61 .591 9 1/2 Joseph E. Cronin 573,070 1930 2 89 - 62 .589 17 Joseph E. Cronin 716,234 1940 4 82 - 72 .532 8 Joseph E. Cronin 716,234 1941 2 84 - 70 .545 17 Joseph E. Cronin 730,340 1942 2 93 - 59 .612 9 Joseph E. Cronin 382,75 1944 4 77 - 77 .500 12 Joseph E. Cronin 506,975 1945 7 71 - 83 .461 17 1/2 Joseph E. Cronin 603,794 1946 1 104 - 50 .675 12 Joseph E. Cronin 1,416,944 1947 3 83 - 71 .539 14 Joseph E. Cronin 1,427,315 1946 1 104 - 50 .675 12 Joseph E. Cronin 1,427,315 1947 3 83 - 71 .539 14 Joseph E. Cronin 1,427,315		5					
1940 4 82 - 72 . 532 8 Joseph E. Cronin 716,234 1941 2 84 - 70 . 545 17 Joseph E. Cronin 718,497 1942 2 93 - 59 . 612 9 Joseph E. Cronin 338,275 1943 7 68 - 84 . 447 29 Joseph E. Cronin 506,975 1944 4 77 - 77 . 500 12 Joseph E. Cronin 603,794 1945 7 71 - 83 . 461 17 1/2 Joseph E. Cronin 603,794 1946 1 104 - 50 . 675 12 Joseph E. Cronin 1,416,944 1947 3 83 - 71 . 539 14 Joseph E. Cronin 1,427,315 1948 2 96 - 59 . 619 1 Joseph V. McCarthy 1,558,798 1949 2 96 - 58 . 623 1 Joseph V. McCarthy 1,596,650 1950 3 94 - 60 . 610 4 McCarthy, Stephen F. O'Neill 1,344,080 1951 3 87 - 67 . 565 11 Stephen F. O'Neill <td< td=""><td>1938</td><td>2</td><td>88 - 61</td><td>.591</td><td>9 1/2</td><td></td><td></td></td<>	1938	2	88 - 61	.591	9 1/2		
1941 2 84 - 70 .545 17 Joseph E. Cronin 718,497 1942 2 93 - 59 .612 9 Joseph E. Cronin 730,340 1943 7 68 - 84 .447 29 Joseph E. Cronin 506,975 1944 4 77 - 77 .500 12 Joseph E. Cronin 603,794 1946 1 104 - 50 .675 12 Joseph E. Cronin 1,416,944 1947 3 83 - 71 .539 14 Joseph E. Cronin 1,427,315 1948 2 96 - 59 .619 1 Joseph V. McCarthy 1,558,798 1949 2 96 - 58 .623 1 Joseph V. McCarthy 1,558,798 1950 3 94 - 60 .610 4 McCarthy, Stephen F. O'Neill 1,344,080 1951 3 87 - 67 .565 11 Stephen F. O'Neill 1,312,282 1952 6 76 - 78 .494 19 Louis Boudreau	1939	2	89 - 62	.589	17	Joseph E. Cronin	573,070
1942 2 93 - 59 .612 9 Joseph E. Cronin 730,340 1943 7 68 - 84 .447 29 Joseph E. Cronin 358,275 1944 4 77 - 77 .500 12 Joseph E. Cronin 603,794 1946 1 104 - 50 .675 12 Joseph E. Cronin 1,416,944 1947 3 83 - 71 .539 14 Joseph E. Cronin 1,427,315 1948 2 96 - 59 .619 1 Joseph V. McCarthy 1,558,798 1949 2 96 - 58 .623 1 Joseph V. McCarthy 1,556,50 1950 3 94 - 60 .610 4 McCarthy, Stephen F. O'Neill 1,344,080 1951 3 87 - 67 .565 11 Stephen F. O'Neill 1,312,282 1952 6 76 - 78 .494 19 Louis Boudreau 1,115,750 1953 4 84 - 69 .549 16 Louis Boudreau <	1940	4	82 - 72	.532	8	Joseph E. Cronin	716,234
1943 7 68 - 84 .447 29 Joseph E. Cronin 358,275 1944 4 77 - 77 .500 12 Joseph E. Cronin 506,975 1945 7 71 - 83 .461 17 1/2 Joseph E. Cronin 1,416,944 1947 3 83 - 71 .539 14 Joseph E. Cronin 1,427,315 1948 2 96 - 59 .619 1 Joseph V. McCarthy 1,558,798 1949 2 96 - 58 .623 1 Joseph V. McCarthy 1,596,650 1950 3 94 - 60 .610 4 McCarthy, Stephen F. O'Neill 1,344,080 1951 3 87 - 67 .565 11 Stephen F. O'Neill 1,312,282 1952 6 76 - 78 .494 19 Louis Boudreau 1,115,750 1953 4 84 - 69 .549 16 Louis Boudreau							
1944 4 77 - 77 .500 12 Joseph E. Cronin 506,975 1945 7 71 - 83 .461 17 1/2 Joseph E. Cronin 603,794 1946 1 104 - 50 .675 12 Joseph E. Cronin 1,416,944 1947 3 83 - 71 .539 14 Joseph V. McCarthy 1,558,798 1948 2 96 - 59 .619 1 Joseph V. McCarthy 1,558,798 1949 2 96 - 58 .623 1 Joseph V. McCarthy 1,596,650 1950 3 94 - 60 .610 4 McCarthy, Stephen F. O'Neill 1,344,080 1951 3 87 - 67 .565 11 Stephen F. O'Neill 1,312,282 1952 6 76 - 78 .494 19 Louis Boudreau 1,115,750 1953 4 84 - 69 .549 16 Louis Boudreau 1,203,200 1955 4 84 - 70 .545 12 Mich							
1945 7 71 - 83 .461 17 1/2 Joseph E. Cronin 603,794 1946 1 104 - 50 .675 12 Joseph E. Cronin 1,416,944 1947 3 83 - 71 .539 14 Joseph E. Cronin 1,427,315 1948 2 96 - 59 .619 1 Joseph V. McCarthy 1,558,798 1949 2 96 - 58 .623 1 Joseph V. McCarthy 1,596,650 1950 3 94 - 60 .610 4 McCarthy, Stephen F. O'Neill 1,344,080 1951 3 87 - 67 .565 11 Stephen F. O'Neill 1,312,282 1952 6 76 - 78 .494 19 Louis Boudreau 1,115,750 1953 4 84 - 69 .549 16 Louis Boudreau 1,026,133 1954 4 69 - 85 .448 42 Louis Boudreau							
1946 1 104 - 50 .675 12 Joseph E. Cronin 1,416,944 1947 3 83 - 71 .539 14 Joseph E. Cronin 1,427,315 1948 2 96 - 59 .619 1 Joseph V. McCarthy 1,558,798 1949 2 96 - 58 .623 1 Joseph V. McCarthy 1,596,650 1950 3 94 - 60 .610 4 McCarthy, Stephen F. O'Neill 1,344,080 1951 3 87 - 67 .565 11 Stephen F. O'Neill 1,312,282 1952 6 76 78 .494 19 Louis Boudreau 1,115,750 1953 4 84 - 69 .549 16 Louis Boudreau 1,120,133 1954 4 69 .85 .448 42 Louis Boudreau 931,127 1955 4 84 - 70 .545 12 Michael F. Higgins 1,137,032 <td></td> <td></td> <td></td> <td></td> <td></td> <td></td> <td></td>							
1947 3 83 - 71 .539 14 Joseph E. Cronin 1,427,315 1948 2 96 - 59 .619 1 Joseph V. McCarthy 1,558,798 1949 2 96 - 58 .623 1 Joseph V. McCarthy 1,596,650 1950 3 94 - 60 .610 4 McCarthy, Stephen F. O'Neill 1,344,080 1951 3 87 - 67 .565 11 Stephen F. O'Neill 1,312,282 1952 6 76 - 78 .494 19 Louis Boudreau 1,115,750 1953 4 84 - 69 .549 16 Louis Boudreau 1,202,6133 1954 4 69 .85 .448 42 Louis Boudreau 931,127 1955 4 84 - 70 .545 12 Michael F. Higgins 1,203,200 1956 4 84 - 70 .545 13 Michael F. Higgins 1,181,08							
1948 2 96 - 59 .619 1 Joseph V. McCarthy 1,558,798 1949 2 96 - 58 .623 1 Joseph V. McCarthy 1,596,650 1950 3 94 - 60 .610 4 McCarthy, Stephen F. O'Neill 1,344,080 1951 3 87 - 67 .565 11 Stephen F. O'Neill 1,312,282 1952 6 76 - 78 .494 19 Louis Boudreau 1,115,750 1953 4 84 - 69 .549 16 Louis Boudreau 1,202,6133 1954 4 69 .85 .448 42 Louis Boudreau 1,203,200 1955 4 84 - 70 .545 12 Michael F. Higgins 1,203,200 1956 4 84 - 70 .545 13 Michael F. Higgins 1,181,087 1957 3 82 - 72 .532 16 Michael F. Higgins 1,07							
1949 2 96 - 58 .623 1 Joseph V. McCarthy 1,596,650 1950 3 94 - 60 .610 4 McCarthy, Stephen F. O'Neill 1,344,080 1951 3 87 - 67 .565 11 Stephen F. O'Neill 1,312,282 1952 6 76 - 78 .494 19 Louis Boudreau 1,115,750 1953 4 84 - 69 .549 16 Louis Boudreau 931,127 1955 4 84 - 70 .545 12 Michael F. Higgins 1,203,200 1956 4 84 - 70 .545 12 Michael F. Higgins 1,137,158 1957 3 82 - 72 .532 16 Michael F. Higgins 1,177,047 1958 3 79 - 75 .513 13 Michael F. Higgins 1,077,047 1959 5 75 - 79 .487 19 Higgins, R. York, William F. Jurges 984,102 1960 7 65 - 89 .422 32 Ju							
1950 3 94 - 60 .610 4 McCarthy, Stephen F. O'Neill 1,344,080 1951 3 87 - 67 .565 11 Stephen F. O'Neill 1,312,282 1952 6 76 - 78 .494 19 Louis Boudreau 1,115,750 1953 4 84 - 69 .549 16 Louis Boudreau 1,026,133 1954 4 69 - 85 .448 42 Louis Boudreau 931,127 1955 4 84 - 70 .545 12 Michael F. Higgins 1,203,200 1956 4 84 - 70 .545 13 Michael F. Higgins 1,137,158 1957 3 82 - 72 .532 16 Michael F. Higgins 1,181,087 1958 3 79 - 75 .513 13 Michael F. Higgins 1,177,047 1959 5 75 - 79 .487 19 Higgins, R. York, William F. Jurges 984,102 1960 7 65 - 89 .422 32 Jurge							
1951 3 87 - 67 .565 11 Stephen F. O'Neill 1,312,282 1952 6 76 - 78 .494 19 Louis Boudreau 1,115,750 1953 4 84 - 69 .549 16 Louis Boudreau 1,026,133 1954 4 69 - 85 .448 42 Louis Boudreau 931,127 1955 4 84 - 70 .545 12 Michael F. Higgins 1,203,200 1956 4 84 - 70 .545 13 Michael F. Higgins 1,137,158 1957 3 82 - 72 .532 16 Michael F. Higgins 1,181,087 1958 3 79 - 75 .513 13 Michael F. Higgins 1,077,047 1959 5 75 - 79 .487 19 Higgins, R. York, William F. Jurges .984,102 1960 7 65 - 89 .422 32 Jurges, Higgins, Del Baker 1,129,866 1961 6 76 - 86 .469 33 Micha						•	
1952 6 76 - 78 .494 19 Louis Boudreau 1,115,750 1953 4 84 - 69 .549 16 Louis Boudreau 1,026,133 1954 4 69 .85 .448 42 Louis Boudreau 931,127 1955 4 84 - 70 .545 12 Michael F. Higgins 1,203,200 1956 4 84 - 70 .545 13 Michael F. Higgins 1,137,158 1957 3 82 - 72 .532 16 Michael F. Higgins 1,181,087 1958 3 79 - 75 .513 13 Michael F. Higgins 1,077,047 1959 5 75 - 79 .487 19 Higgins, R. York, William F. Jurges .984,102 1960 7 65 - 89 .422 32 Jurges, Higgins, Del Baker 1,129,866 1961 6 76 - 86 .469 33 Michael F. Higgins							
1953 4 84 - 69 . 549 16 Louis Boudreau 1,026,133 1954 4 69 - 85 . 448 42 Louis Boudreau 931,127 1955 4 84 - 70 . 545 12 Michael F. Higgins 1,203,200 1956 4 84 - 70 . 545 13 Michael F. Higgins 1,137,158 1957 3 82 - 72 . 532 16 Michael F. Higgins 1,177,047 1958 3 79 - 75 . 513 13 Michael F. Higgins 1,077,047 1959 5 75 - 79 . 487 19 Higgins, R. York, William F. Jurges 984,102 1960 7 65 - 89 . 422 32 Jurges, Higgins, Del Baker 1,129,866 1961 6 76 - 86 . 469 33 Michael F. Higgins 850,589 1962 8 76 - 84 . 475 19 Michael F. Higgins 733,080 1963 7 76 - 85 . 472 28 John M. Pesky 942,642 1964 8 72 - 90 .444 27 <td< td=""><td></td><td></td><td></td><td></td><td></td><td></td><td></td></td<>							
1954 4 69 - 85 .448 42 Louis Boudreau 931,127 1955 4 84 - 70 .545 12 Michael F. Higgins 1,203,200 1956 4 84 - 70 .545 13 Michael F. Higgins 1,137,158 1957 3 82 - 72 .532 16 Michael F. Higgins 1,181,087 1958 3 79 - 75 .513 13 Michael F. Higgins 1,077,047 1959 5 75 - 79 .487 19 Higgins, R. York, William F. Jurges 984,102 1960 7 65 - 89 .422 32 Jurges, Higgins, Del Baker 1,129,866 1961 6 76 - 86 .469 33 Michael F. Higgins 850,589 1962 8 76 - 84 .475 19 Michael F. Higgins 733,080 1963 7 76 - 85 .472 28 John M. Pesky 942,642 1964 8 72 - 90 .444 27 Pesky, Wi							
1955 4 84 - 70 .545 12 Michael F. Higgins 1,203,200 1956 4 84 - 70 .545 13 Michael F. Higgins 1,137,158 1957 3 82 - 72 .532 16 Michael F. Higgins 1,181,087 1958 3 79 - 75 .513 13 Michael F. Higgins 1,077,047 1959 5 .75 - 79 .487 19 Higgins, R. York, William F. Jurges .984,102 1960 7 .65 - 89 .422 32 Jurges, Higgins, Del Baker 1,129,866 1961 6 .76 - 86 .469 33 Michael F. Higgins 850,589 1962 8 .76 - 84 .475 19 Michael F. Higgins .733,080 1963 7 .76 - 85 .472 28 John M. Pesky .942,642 1964 8 .72 .90 .444 .27 .785ky, Willia							
1956 4 84 - 70 .545 13 Michael F. Higgins 1,137,158 1957 3 82 - 72 .532 16 Michael F. Higgins 1,181,087 1958 3 79 - 75 .513 13 Michael F. Higgins 1,077,047 1959 5 75 - 79 .487 19 Higgins, R. York, William F. Jurges .984,102 1960 7 65 - 89 .422 32 Jurges, Higgins, Del Baker 1,129,866 1961 6 76 - 86 .469 33 Michael F. Higgins 850,589 1962 8 76 - 84 .475 19 Michael F. Higgins 733,080 1963 7 76 - 85 .472 28 John M. Pesky .942,642 1964 8 72 - 90 .444 27 Pesky, William J. Herman 883,276 1965 9 62 - 100 .383 40 William J. Herma							
1957 3 82 - 72 .532 16 Michael F. Higgins 1,181,087 1958 3 79 - 75 .513 13 Michael F. Higgins 1,077,047 1959 5 75 - 79 .487 19 Higgins, R. York, William F. Jurges 984,102 1960 7 65 - 89 .422 32 Jurges, Higgins, Del Baker 1,129,866 1961 6 76 - 86 .469 33 Michael F. Higgins 850,589 1962 8 76 - 84 .475 19 Michael F. Higgins 733,080 1963 7 76 - 85 .472 28 John M. Pesky 942,642 1964 8 72 - 90 .444 27 Pesky, William J. Herman 883,276 1965 9 62 - 100 .383 40 William J. Herman 652,201 1966 9 72 - 90 .444 26 Herman, James E. (Pete) Runnels 811,172 1967 1 92 - 70 .568 1							
1958 3 79 - 75 .513 13 Michael F. Higgins 1,077,047 1959 5 75 - 79 .487 19 Higgins, R. York, William F. Jurges 984,102 1960 7 65 - 89 .422 32 Jurges, Higgins, Del Baker 1,129,866 1961 6 76 - 86 .469 33 Michael F. Higgins 850,589 1962 8 76 - 84 .475 19 Michael F. Higgins 733,080 1963 7 76 - 85 .472 28 John M. Pesky 942,642 1964 8 72 - 90 .444 27 Pesky, William J. Herman 883,276 1965 9 62 - 100 .383 40 William J. Herman 652,201 1966 9 72 - 90 .444 26 Herman, James E. (Pete) Runnels 811,172 1967 1 92 - 70 .568 1 Richard H. Williams *1,727,832 1968 4 86 - 76 .531 17		3					
1959 5 75 79 .487 19 Higgins, R. York, William F. Jurges 984,102 1960 7 65 89 .422 32 Jurges, Higgins, Del Baker 1,129,866 1961 6 76 86 .469 33 Michael F. Higgins 850,589 1962 8 76 84 .475 19 Michael F. Higgins 733,080 1963 7 76 85 .472 28 John M. Pesky 942,642 1964 8 72 90 .444 27 Pesky, William J. Herman 883,276 1965 9 62 - 100 .383 40 William J. Herman 652,201 1966 9 72 - 90 .444 26 Herman, James E. (Pete) Runnels 811,172 1967 1 92 - 70 .568 1 Richard H. Williams *1,727,832 1968 4 86 - 76 .531 17 Richard H. Williams </td <td></td> <td></td> <td>79 - 75</td> <td></td> <td></td> <td></td> <td></td>			79 - 75				
1960 7 65 - 89 .422 32 Jurges, Higgins, Del Baker 1,129,866 1961 6 76 - 86 .469 33 Michael F. Higgins 850,589 1962 8 76 - 84 .475 19 Michael F. Higgins 733,080 1963 7 76 - 85 .472 28 John M. Pesky 942,642 1964 8 72 - 90 .444 27 Pesky, William J. Herman 883,276 1965 9 62 - 100 .383 40 William J. Herman 652,201 1966 9 72 - 90 .444 26 Herman, James E. (Pete) Runnels 811,172 1967 1 92 - 70 .568 1 Richard H. Williams *1,727,832 1968 4 86 - 76 .531 17 Richard H. Williams 1,940,788	1959	5	75 - 79	.487	19	Higgins, R. York, William F. Jurges	
1962 8 76 - 84 .475 19 Michael F. Higgins 733,080 1963 7 76 - 85 .472 28 John M. Pesky 942,642 1964 8 72 - 90 .444 27 Pesky, William J. Herman 883,276 1965 9 62 - 100 .383 40 William J. Herman 652,201 1966 9 72 - 90 .444 26 Herman, James E. (Pete) Runnels 811,172 1967 1 92 - 70 .568 1 Richard H. Williams *1,727,832 1968 4 86 - 76 .531 17 Richard H. Williams 1,940,788			65 - 89				
1963 7 76 - 85 .472 28 John M. Pesky 942,642 1964 8 72 - 90 .444 27 Pesky, William J. Herman 883,276 1965 9 62 - 100 .383 40 William J. Herman 652,201 1966 9 72 - 90 .444 26 Herman, James E. (Pete) Runnels 811,172 1967 1 92 - 70 .568 1 Richard H. Williams *1,727,832 1968 4 86 - 76 .531 17 Richard H. Williams 1,940,788							
1964 8 72 - 90 .444 27 Pesky, William J. Herman 883,276 1965 9 62 - 100 .383 40 William J. Herman 652,201 1966 9 72 - 90 .444 26 Herman, James E. (Pete) Runnels 811,172 1967 1 92 - 70 .568 1 Richard H. Williams *1,727,832 1968 4 86 - 76 .531 17 Richard H. Williams 1,940,788							
1965 9 62 - 100 .383 40 William J. Herman 652,201 1966 9 72 - 90 .444 26 Herman, James E. (Pete) Runnels 811,172 1967 1 92 - 70 .568 1 Richard H. Williams *1,727,832 1968 4 86 - 76 .531 17 Richard H. Williams 1,940,788							
1966 9 72 - 90 .444 26 Herman, James E. (Pete) Runnels 811,172 1967 1 92 - 70 .568 1 Richard H. Williams *1,727,832 1968 4 86 - 76 .531 17 Richard H. Williams 1,940,788							
1967 1 92 - 70 .568 1 Richard H. Williams *1,727,832 1968 4 86 - 76 .531 17 Richard H. Williams 1,940,788							
1968 4 86 - 76 .531 17 Richard H. Williams 1,940,788							
от о							
	1909	3E	ŏ/ - /5	.53/	22	williallis, Euwaru J. Popowski	1,833,246

Annual Standings and Attendance, Continued

YEAR	POS	W - L	PCT.	GA/GB	MANAGER	ATTENDANCE
1970	3E	87 - 75	.537	21	Edward M. Kasko	*1,595,278
1971	3E	85 - 77	.525	18	Edward M. Kasko	*1,678,732
1972	2E	85 - 70	.548	1/2	Edward M. Kasko	1,441,718
1973	2E	89 - 73	.549	8	Edward M. Kasko	1,481,002
1974	3E	84 - 78	.519	7	Darrell D. Johnson	*1,566,411
1975	1E§	95 - 65	.594	4 1/2	Darrell D. Johnson	*1,748,587
1976	3E	83 - 79	.512	15 1/2	Johnson, Donald W. Zimmer	1,895,846
1977	2TE	97 - 64	.602	2 1/2	Donald W. Zimmer	2,074,549
1978	2E	99 - 64	.607	1	Donald W. Zimmer	2,320,643
1979	3E	91 - 69	.569	11 1/2	Donald W. Zimmer	2,353,114
1980	4E	83 - 77	.519	19	Zimmer, John M. Pesky	1,956,092
1981	5E†	59 - 49	.546	2 1/2†	Ralph G. Houk	1,060,379
	2TE	29 - 23	.558	1 1/2 4	2nd half	
1982	5E 3E	30 - 26 89 - 73	.536 .549	4 6	1st half	1 050 124
1982	6E	89 - 73 78 - 84	.549 .481	20	Ralph G. Houk	1,950,124
1983	0E 4E	78 - 84 86 - 76	.531	20 18	Ralph G. Houk	1,782,285
1984	4E 5E	81 - 81	.500	18 1/2	Ralph G. Houk John F. McNamara	1,661,618
1985 1986	1E§	95 - 66	.500	5 1/2	John F. McNamara	1,786,633
1987	5E	78 - 84	.481	20	John F. McNamara	2,147,641
1987 1988	1E	89 - 73	.461 .549	20 1	McNamara, Jos. M. Morgan	2,231,551 2,464,851
1989	3E	83 - 79	.512	6	Joseph M. Morgan	2,510,012
1990	1E	88 - 74	.543	2	Joseph M. Morgan	2,510,012
1991	2TE	84 - 78	.519	7	Joseph M. Morgan	2,562,435
1992	7E	73 - 89	.451	23	Clell L. Hobson	2,468,574
1993	5E	80 - 82	.494	15	Clell L. Hobson	2,422,021
1994	4E	54 - 61	.470	17	Clell L. Hobson	1,775,818
1995	1E	86 - 58	.597	7	Kevin C. Kennedy	2,164,410
1996	3E	85 - 77	.525	7	Kevin C. Kennedy	2,315,231
1997	4E	78 - 84	.481	20	James F. Williams	2,226,136
1998	2E	92 - 70	.568	22	James F. Williams	2,343,947
1999	2E¢	94 - 68	.580	4	James F. Williams	2,446,162
2000	2E	85 - 77	.525	2 1/2	James F. Williams	2,586,024
2001	2E	82 - 79	.509	13 1/2	Williams, Joseph T. Kerrigan	2,625,333
2002	2E	93 - 69	.574	10 1/2	William G. Little	2,650,063
2003	2E¢	95 - 67	.586	6	William G. Little	2,724,162
2004	2E£	98 - 64	.605	3	Terry J. Francona	2,837,304
2005	1TE	95 - 67	.586	15	Terry J. Francona	2,847,888
2006	3E	86 - 76	.531	11	Terry J. Francona	2,930,588
2007	1E£	96 - 66	.593	2	Terry J. Francona	2,971,025
2008	2E¢	95 - 67	.586	2	Terry J. Francona	3,048,248
2009	2E	95 - 67	.586	8	Terry J. Francona	3,062,699
2010	3E	89 - 73	.549	7	Terry J. Francona	3,046,444
2011	3E	90 - 72	.556	7	Terry J. Francona	3,054,001
2012	5E	69 - 93	.426	26	Robert J. Valentine	3,043,003
2013	1E£	97 - 65	.599	5 1/2	John E. Farrell	2,833,333
2014	5E	71 - 91	.438	25	John E. Farrell	2,956,089
2015	5E	78 - 84	.497	15 1/2	John E. Farrell	2,880,694
2016	1E	93 - 69	.574	4	John E. Farrell	2,955,434
2017	1E	93 - 69	.574	2	John E. Farrell	2,917,678
2018	1E£	108 - 54	.667	8	J. Alexander Cora	2,895,575
2019	3E	84 - 78	.519	19	J. Alexander Cora	2,924,627
2020	5E 2TE∢	24 - 36	.400	16 8	Ronald J. Roenicke	N/A 1 725 222
2021 TOTALS		92 - 70 9,718 - 9,01	.568	0	J. Alexander Cora	1,725,323
TOTALS	,	3,110 - 3,01	4.313			

Bold-Played in Postseason *led AL £Won WS \$Won ALCS ¢Won Div. Series †Overall record

Attendance Records

10 Largest Crowds Since 1967

Due to ballpark expansion since 2002, the seating capacity of Fenway Park has increased. Since 1967, the top 10 paid regular season attendances are:

ATTENDANCE	DATE	OPPONENT	RESULT
38,540	9/18/2013	Baltimore	L3-5 (12)
38,525	8/16/2011 (G1)	Tampa Bay	W3-1
38,477	8/4/2011	Cleveland	L3-7
38,422	6/21/2011	San Diego	L4-5
38,416	8/7/2012	Texas	L3-6
38,413	7/19/2012	Chicago (AL)	W3-1
38,378	7/26/2016	Detroit	L8-9
38,347	5/21/2009	Toronto	W5-1
38,334	7/16/2012	Chicago (AL)	W5-1
38,329	7/27/2011	Kansas City	W12-5

All-Time Record Crowds

47,627	9/22/1935 (DH) vs. NYY
46,995	8/19/1934 (DH) vs. DET
46,766	8/12/1934 (DH) vs. NYY

Postseason Single-Game Record

10/10/2016 vs. CLE (ALDS G3 - night) 39.530

Night Game Record

38,477 8/4/2011 vs. CLE

Opening Day Record 4/4/2010 vs. NYY (night)

The Red Sox sold out 794 consecutive regular season games from 5/15/03-4/8/13, the longest regular season sellout streak in major league sports history.

Crowds of 60,000 on the Road

There are 22 known regular season games and 3 postseason games that the Red Sox have played before a paid attendance of at least 60,000.

Single-Game Highs

ATTENDANCE	DATE	OPP.
75,997	8/26/1951	at CLE
74,747	5/16/1947	at NYY (n)
73,982	8/28/1949	at CLE
69,755	8/26/1948	at NYY
69,551	10/1/1949	at NYY

Most Recent (Since 1986)

ATTENDANCE	DATE	OPP.
65,813	4/11/1992	at CLE
61,068	9/1/2003	at PHI
60,960	6/22/2003	at PHI

Doubleheader Highs

Doubichicade	i iligiis	
ATTENDANCE	DATE	OPP.
81,841	5/30/1938	at NYY
73,728	5/30/1950	at NYY
73,599	7/17/1949	at CLE
71,513	7/30/1950	at CLE

Postseason

DATE	OPP.
10/12/1986	at CAL (ALCS)
10/11/1986	at CAL (ALCS)
10/10/1986	at CAL (ALCS)
	10/12/1986 10/11/1986

Ton 5 At Attendance Ranks Since 2002

iop	o al atte	naan	ce kanks	SINCE	2002						
2002		2006		2010		2013		2016		2019	
SEA	3,540,658	NYY	4,243,780	NYY	3,765,807	NYY	3,279,589	TOR	3,392,099	NYY	3,304,404
NYY	3,465,807	LAA	3,406,790	LAA	3,250,756	TEX	3,178,273	NYY	3,063,405	LAA	3,019,012
BAL	2,682,917	CWS	2,957,411	MIN	3,223,640	DET	3,083,397	LAA	3,016,142	BOS	2,924,627
BOS	2,650,063	BOS	2,930,588	BOS	3,046,444	LAA	3,019,505	BOS	2,955,434	HOU	2,857,367
CLE	2,616,940	DET	2,595,937	TEX	2,505,171	BOS	2,833,33	TEX	2,710,402	MIN	2,294,152
2003		2007		2011		2014		2017		2020	
NYY	3,465,585	NYY	4,271,083	NYY	3,653,680	NYY	3,401,624	TOR	3,203,886	No att	endance
SEA	3,268,864	LAA	3,365,632	MIN	3,168,107	LAA	3,095,935	NYY	3,146,966	due to	
ANA	3,061,090	DET	3,047,139	LAA	3,166,321	BOS	2,956,089	LAA	3,019,583	COVID	
BOS	2,724,162	BOS	2,971,025	BOS	3,054,001	DET	2,917,209	BOS	2,917,678	pande	mic.
BAL	2,454,523	CWS	2,684,395	TEX	2,946,949	TEX	2,718,733	TEX	2,507,760		
2004		2008		2012		2015		2018		2021	
NYY	3,775,292	NYY	4,287,132	NYY	3,542,406	NYY	3,193,795	NYY	3,482,855	TEX	2,110,258
ANA	3,375,677		3,336,747	TEX	3,460,280	LAA	3,012,765	LAA	3,020,216	HOU	2,068,509
SEA	2,940,731	DET	3,202,645	LAA	3,061,770	BOS	2,880,694		2,980,549	NYY	1,959,854
BOS	2,837,304	l	3,048,248	BOS	3,043,003	TOR	2,794,891	BOS	2,895,575	BOS	1,725,323
BAL	2,747,573	CWS	2,500,648	DET	3,028,033	DET	2,726,048	TOR	2,325,281	CWS	1,596,385
2005		2000									
2005	4 000 502	2009	2 674 405								
NYY	4,090,692		3,674,495		The top	10 sind	gle-season att	endano	e figures at F	enway	
LAA	3,404,686		3,240,374				•		_		
BOS	2,847,888	BOS	3,062,699		Park were reached under the current ownership group.						

2,624,740 MIN 2,416,237

2.567.193

2,725,549 DET

SEA

BAL

Best Win-Loss Records

Overa	ll			Home				Road			
Year	W	L	Pct.	Year	W	L	Pct.	Year	W	L	Pct.
1912	105	47	.691	1946	61	16	.792	1912	48	27	.640
1946	104	50	.675	1949	61	16	.792	2002	51	30	.630
1915	101	50	.669	1912	57	20	.740	2018	51	30	.630
2018	108	54	.667	1915	55	20	.733	1904	46	29	.613
1903	91	47	.659	1978	59	23	.720	1995	44	28	.611
1949	96	58	.623	1950	55	22	.714	1939	47	30	.610
1948	96	59	.619	1903	49	20	.710	1903	42	27	.609
1904	95	59	.617	1901	49	20	.710	1917	45	29	.608
1942	93	59	.612	1948	55	23	.705	1975	48	31	.608
1950	94	60	.610	2018	57	24	.704	1915	46	30	.605

Milestone Victories

VICTORY	DATE	OPPONENT	SCORE	WINNING PITCHER
1	4/30/1901	at Philadelphia	8-6 (10)	Cy Young
100	6/5/1902	at Cleveland	3-2	Cy Young
500	7/21/1907	at Chicago-G1	3-0	George Winter
1,000	7/29/1913	vs. Chicago-G1	2-0	Rube Foster
2,000	7/19/1927	at Cleveland-G2	6-5	Slim Harriss
3,000	9/1/1941	vs. Washington-G2	10-2	Joe Dobson
4,000	7/5/1953	at Philadelphia	10-2	Mel Parnell
5,000	8/27/1966	at Baltimore	3-2	Jim Lonborg
6,000	5/6/1978	vs. Chicago	6-4	Bob Stanley
7,000	4/14/1990	vs. Milwaukee	4-3	Roger Clemens
8,000	5/8/2002	at Oakland	12-6	John Burkett
9,000	5/10/2013	vs. Toronto	5-0	Jon Lester

Cumulative Standings

Since Divisional Play (1969-2021)	Play (1969-2021)
-----------------------------------	------------------

	W	L	PCT.
New York (AL)	4,688	3,653	.562
Los Angeles (NL)	4,547	3,808	.544
Boston	4,525	3,825	.542
St. Louis	4,402	3,943	.528
Oakland	4,353	4,000	.521

Since 3-Divisional Play (1995-2021)

W	L	PCT
2,490	1,760	.586
2,354	1,896	.554
2,343	1,910	.551
2,346	1,908	.551
2,313	1,936	.544
	2,490 2,354 2,343 2,346	2,490 1,760 2,354 1,896 2,343 1,910 2,346 1,908

Since Free Agency (1976-2021)

	W	L	PCT.
New York (AL)	4,102	3,115	.568
Boston	3,913	3,312	.542
Los Angeles (NL)	3,916	3,314	.542
St. Louis	3,825	3,393	.530
Atlanta	3,761	3,454	.521
/ taarra	3,701	3, 13 1	.52

SILICE ITEM OWI	icianip (20	02 2021)	
	W	L	PCT.
New York (AL)	1,829	1,308	.583
Los Angeles (NL)	1,758	1,380	.560
St. Louis	1,744	1,391	.556
Boston	1,741	1,397	.555
Atlanta	1,675	1,459	.534

Earliest/Latest Win Dates

WINS	EARLIEST	LATEST
20	4/29/2018	7/16/1927 and 1932*
30	5/17/2018	8/18/1932
40	6/2/2018	9/13/1925
50	6/21/2018	9/24/1927
55	6/28/2018	9/21/1929 and 1931**
60	7/6/2018	9/29/1923
65	7/11/2018	9/29/2013
70	7/22/2018	9/27/1905, 1920 and 1992
75	7/30/2018	10/7/1908
80	8/7/2018	10/1/1937, 1985; 10/5/2001***
85	8/12/2018	10/4/1972
90	8/23/2018	10/3/1904
95	9/3/2018	10/10/1904
100	9/12/2018	10/6/1915
105	9/21/2018	10/5/1912

*The 20th win of 2020 came on 9/20 of a season that did not begin until 7/24 due to the COVID-19 pandemic.

**The 55th win of 1981 came on 9/23 of a season interrupted

***The 2001 season was halted for 6 days due to the tragic events of 9/11.

Longest Games by Innings

INN.	GAME	SCORE	INN.	GAME	SCORE	INN.	GAME	SCORE
24	9/1/1906 vs. PHA	1-4	19	4/10/2015 at NYY	6-5	18*	10/26/2018 at LAD	2-3
20	9/3-4/1981 vs. SEA	7-8	19	8/9/2014 at LAA	4-5	18	8/25/2001 at TEX	7-8
20	7/27/1969 at SEA	5-3	19	7/9/2006 at CWS	5-6	18	6/5/2001 vs. DET	4-3
20	8/29/1967 at NYY-G2	3-4	19	8/1/2000 at SEA	4-5	18	8/25/1968 at BAL	2-3
20	7/4/1905 vs. PHA	2-4	19	4/11/1992 at CLE	7-5	18	4/16/1967 at NYY	6-7
19	9/5/2017 vs. TOR	3-2	19	7/13/1951 at CWS	4-5	18	9/5/1927 vs. NYY-G1	12-11

^{*}Longest game by inn. in World Series history.

Largest Win-Loss Margins

Wins				Losses			
DATE	OPP.	SCORE	RUNS	DATE	OPP.	SCORE	RUNS
6/8/1950	vs. STL	29-4	+25	7/7/1923 (G1)	at CLE	3-27	-24
9/27/1940	vs. WAS	24-4	+20	6/19/2000	vs. NYY	1-22	-21
6/18/1953	vs. DET	23-3	+20	9/28/1923	vs. NYY	4-24	-20
6/24/1949	vs. STL	21-2	+19	5/18/1955	vs. CLE	0-19	-19
4/30/1950 (G1)	vs. PHA	19-0	+19	5/20/1994	at MIN	2-21	-19
8/21/1986	at CLE	24-5	+19	7/2/2016	vs. LAA	2-21	-19
7/11/1954 (G1)	at PHA	18-0	+18	5/1/1929	vs. PHA	6-24	-18
7/23/2002 (G1)	vs. TB	22-4	+18	6/20/1980	vs. CAL	2-20	-18
4/24/1906	at WAS	19-2	+17	4/16/1990	vs. MIL	0-18	-18
6/27/2003	vs. FLA	25-8	+17	8/31/2012	at OAK	2-20	-18

20-Run Games

SCORE	DATE	OPP.	WINNER	SCORE	DATE	OPP.	WINNER
29-4	6/8/1950	vs. STL	Chuck Stobbs	22-14	6/29/1950	at PHA	Al Papai
25-8	6/27/2003	vs. FLA	Byung-Hyun Kim	21-11	8/30/1970 (G1)	at CWS	Ken Brett
24-5	8/21/1986	at CLE	Oil Can Boyd	21-2	6/24/1949	vs. STL	Ellis Kinder
24-4	9/27/1940	vs. WAS	Fritz Ostermueller	21-8	5/29/1912 (G1)	vs. WAS	Joe Wood
23-7	10/10/1999*	vs. CLE	Rich Garces	20-8	8/11/2021	vs. TB	Nathan Eovaldi
23-3	6/18/1953	vs. DET	Ellis Kinder	20-4	9/4/2013	vs. DET	Ryan Dempster
23-12	5/2/1901	at PHA	Ted Lewis	20-6	9/6/1975	at MIL	Roger Moret
22-10	8/15/2015	vs. SEA	Wade Miley	20-10	5/31/1954 (G1)	vs. PHA	Tom Herrin
22-4	7/23/2002 (G1)	vs. TB	Tim Wakefield	20-4	6/7/1950	vs. STL	Joe Dobson
22-11	4/12/1994	at KC	Danny Darwin				
* ALDS G4			•	•			

20-Run Games by Red Sox Opponents

SCORE	DATE	OPP.	LOSER	SCORE	DATE	OPP.	LOSER
27-3	7/7/1923 (G1)	at CLE	Curt Fullerton	21-2	5/20/1994	at MIN	Joe Hesketh
24-6	5/1/1929	vs. PHA	Milt Gaston	21-7	6/14/1969	vs. OAK	Ray Jarvis
24-4	9/28/1923	vs. NYY	Howard Ehmke	21-7	6/26/1960 (G2)	at CWS	Tom Borland
22-1	6/19/2000	vs. NYY	Brian Rose	20-2	8/31/2012	at OAK	Aaron Cook
22-13	5/31/1970	vs. CWS	Gary Peters	20-11	8/21/2009	vs. NYY	Brad Penny
22-9	7/8/1902	vs. PHA	George Prentiss	20-2	6/20/1980	vs. CAL	Steve Renko
21-2	7/2/2016	vs. LAA	Clay Buchholz	20-8	7/7/1928 (G1)	vs. DET	Slim Harriss

10-Run Innings

R	GAME	INN.	R	GAME	INN.	R	GAME	INN.
17	6/18/1953 vs. DET	7	11	8/29/2018 vs. MIA	7	10	5/7/2017 at MIN	9
14	6/27/2003 vs. FLA	1	11	6/26/1999 vs. CWS	1	10	6/20/2011 vs. SD	7
14	7/4/1948 vs. PHI	7	11	5/31/1998 at NYY	3	10	8/12/2008 vs. TEX	1
12	5/7/2009 vs. CLE	6	11	6/8/1977 vs. BAL	2	10	7/23/2002 vs. TB-G1	3
12	8/21/1986 at CLE	6	11	6/23/1952 at DET	4	10	6/21/1994 at TOR	1
12	8/10/1965 vs. BAL-G1	5	11	7/14/1950 vs. CWS	3	10	7/30/1991 vs. TEX	3
12	5/4/1962 vs. CWS	5	11	4/30/1950 vs. PHI	4	10	8/26/1957 at KC	7
12	8/4/1945 at WSH-G2	4	11	8/25/1940 vs. STL	6	10	7/26/1949 vs. CWS	8
12	7/25/1936 at DET	5	11	7/5/1936 vs. PHI-G1	2	10	9/27/1940 vs. WSH	4
12	5/6/1934 vs. DET	4	11	8/13/1933 vs. PHI	1	10	9/21/1937 vs. DET	5
			11	5/12/1928 vs. STL	3	10	7/11/1929 at DET	6
						10	4/19/1924 vs. PHI	2
						10	5/2/1901 at PHI	3

Team Streaks

Longest Red Sox Single-Season Winning Streaks

STREAK	DATES	STREAK	DATES	STREAK	DATES
15 games	4/25/1946-5/10/1946	11 games	9/15/2016-9/25/2016	10 games	7/2/2018-7/12/2018
13 games	7/18/1948-7/27/1948		4/15/2009-4/27/2009		8/24/2004-9/3/2004
12 games	6/16/2006-6/29/2006		8/30/1986-9/10/1986		7/16/1993-7/25/1993
	8/3/1995-8/14/1995		7/28/1977-8/10/1977		8/24/1990-9/2/1990
	7/15/1988-7/25/1988		8/15/1950-8/25/1950		7/7/1975-7/19/1975
	5/29/1946-6/11/1946*		9/13/1949-9/27/1949		7/14/1967-7/23/1967
	7/4/1939-7/16/1939		8/4/1909-8/18/1909		5/21/1951-5/30/1951
	7/28/1937-8/8/1937*		5/28/1903-6/8/1903		5/20/1917-5/31/1917*
* nlus 1 tie a	ame within the streak			•	8/28/1912-9/6/1912

plus 1 tie game within the streak

Longest Red Sox Single-Season Losing Streaks

STREAK	DATES	STREAK	DATES	STREAK	DATES
20 games	5/1/1906-5/24/1906	14 games	5/17/1930-5/31/1930	10 games	5/15/2014-5/25/2014
17 games	8/20/1926-9/7/1926	11 games	6/8/1994-6/19/1994	-	4/29/1976-5/11/1976
16 games	9/12/1907-10/2/1907**		7/31/1932-8/10/1932		5/14/1960-5/24/1960
15 games	6/21/1927-7/4/1927		7/25/1930-8/3/1930		9/17/1944-9/26/1944
** plus 2 tie g	games within the streak				8/12/1927-8/24/1927

Winningest Months

20	_\//i	n N	lon	ths

20 11	111 1410111113								
W-L	MONTH	W-L	MONTH	W-L	MONTH	W-L	MONTH	W-L	MONTH
25-9	July 1948	22-9	Aug. 1996	21-9	July 1988	20-7	Sept. 1915	20-9	July 1918
24-6	Aug. 1950	22-10	July 1915	21-9	Sept. 1914	20-7	Aug. 1912	20-10	July 1946
23-7	Aug. 1995	22-11	July 1975	21-9	July 1912	20-8	May 2007	20-10	July 1916
23-7	May 1978	21-6	May 1946	21-11	Aug. 1946	20-8	May 2002	20-12	July 1972
23-8	Aug. 1949	21-6	Aug. 1915	21-13	June 1961	20-8	May 1999	20-15	Aug. 1967
23-9	Aug. 1942	21-7	Aug. 2004	20-5	June 1901	20-8	June 1979		
23-10	July 1939	21-7	May 1986	20-6	July 2011	20-9	June 1990		
23-10	July 1910	21-8	July 1955	20-7	July 1993	20-9	Sept. 1972		
22-8	Sept. 1977	21-8	June 1912	20-7	Aug. 1980	20-9	June 1955		

Best Monthly Records

MOST WINS

March (2-1, 2018); April (19-6, 2018); May (23-7, 1978); June (21-8, 1912; 21-13, 1961); July (25-9, 1948); August (24-6, 1950); September (22-8, 1977); October (8-2, 1904)

BEST WINNING PERCENTAGE

March (.667, 2-1, 2018); April (.846, 11-2, 1918); May (.778, 21-6, 1946); June (.800, 20-5, 1901); July (.769, 20-6, 2011); August (.800, 24-6, 1950); September (.792, 19-5, 1949); October (1.000, 7-0, 1905)

NOTE: There have been 12 other years in which the Red Sox were undefeated in October with fewer than 7 wins.

Suspended Games and Doubleheaders

Suspended Games Since 1970

DATE	OPP.	SUSP.	TIME	SCORE	REASON	RESUMED	RESULT	INN.
8/7/2019	vs. KC	9 1/2	12:36 a.m.	4-4	Rain	8/22	W 5-4	10
4/16/2010	vs. TB	8 1/2	11:24 p.m.	1-1	Rain	4/17	L 1-3	12
5/3/1996	vs. TOR	6	1:06 a.m.	6-1	Curfew	5/4	W 8-7	9
7/27/1994	at NYY	8 1/2	11:22 p.m.	3-3	Rain	7/28	L 3-4	11
4/28/1989	at TEX	10	1:21 a.m.	6-6	Curfew	4/29	L 6-7	12
9/3/1981	vs. SEA	19	1:16 a.m.	7-7	Curfew	9/4	L 7-8	20
5/4/1981	at KC	10	1:12 a.m	5-5	Curfew	5/5	W 8-7	12
8/2/1978	at NYY	14	1:16 a.m.	5-5	Curfew	8/3	W 7-5	17

Doubleheaders at Home

LAST, single admission	9/21/1998 vs. TB
LAST, originally scheduled single admission.	. 8/30/1978 vs. TOR
LAST, day/night	. 7/28/2021 vs. TOR
LAST SWEEP	6/18/2013 vs. TB
LAST TIME SWEPT	4/18/2021 vs. CWS

Doubleheaders on the Road

LAST, single admission	.4/14/2021 at MIN
LAST, originally scheduled single admission	.7/27/1984 at DET
LAST, day/night	8/17/2021 at NYY
LAST SWEEP	.4/14/2021 at MIN
LAST TIME SWEPT	8/17/2021 at NYY

Club Season Records

+ML record (since 1900) ++tied for ML record *AL record **tied for AL record

General	
MOST PLAYERS	
MOST PLAYERS, making first appearance for Boston	
FEWEST PLAYERS	18+ in 1904
MOST PITCHERS	
MOST GAMES	
MOST GAMES, ahead during a season	
MOST EXTRA-INNING GAMES	31+ in 1943 (15-14-2)
MOST ONE-RUN GAMES	59 in 1961 (32-27) and 1943 (29-30)
FEWEST ONE-RUN GAMES	
MOST GAMES WON, by one run	
FEWEST GAMES WON, by one run	
MOST GAMES LOST, by one run	
FEWEST GAMES LOST, by one run	10 in 1986 (won 24)/9 in 2020 (won 4; 60-game season)
HIGHEST WINNING PERCENTAGE	
MOST GAMES WON	
MOST CONSECUTIVE GAMES WON, start of season	
MOST CONSECUTIVE GAMES WON, season	15 in 1946
MOST CONSECUTIVE GAMES WON, home	24* in 1988
MOST CONSECUTIVE GAMES WON, road	
MOST CONSECUTIVE GAMES WON, following All-Star Break	
MOST CONSECUTIVE GAMES WON, end of season	
MOST CONSECUTIVE GAMES WON, extra innings	
LOWEST WINNING PERCENTAGE	270 in 1022 (42 111)
MOST GAMES LOST	
MOST CONSECUTIVE GAMES LOST, start of season	
MOST CONSECUTIVE GAMES LOST, season	
MOST CONSECUTIVE GAMES LOST, home	
MOST CONSECUTIVE GAMES LOST, road	
MOST CONSECUTIVE GAMES LOST, following All-Star Break	
MOST CONSECUTIVE GAMES LOST, end of season	
MOST SHUTOUTS WON	
MOST SHUTOUTS LOST	
MOST 1-0 GAMES WON	
MOST 1-0 GAMES LOST	7 in 1914 (won 21); 1909 (won 23)
TIMES FINISHED, first	19
TIMES FINISHED, second	
TIMES FINISHED, last	
Chula Dattinas Dagassia	_
Club Batting Records	
+ML record (since 1900) ++tied for ML record *AL record **tied fo	r AL record
Single Season MOST CONSECUTIVE DAYS IN FIRST PLACE	455 2007
MOST AT-BATS	5,/81+ in 1997 (162 games)
MOST RUNS	1,027 in 1950 (154 games)
FEWEST RUNS	
MOST 20-RUN GAMES	
MOST RUNS, TWO CONSECUTIVE GAMES	
MOST RUNS, THREE CONSECUTIVE GAMES	
MOST RUNS, FOUR CONSECUTIVE GAMES	
MOST CONSECUTIVE GAMES, 10 OR MORE RUNS	4, 5/9-12/2016; 8/24-26/2007; 6/2-5/1950;
	6/20-22/1912; 6/14-17/1901
MOST LUTS	4 604 :- 4007 (462) 4 665 :- 4050 (454)

 MOST HITS
 1,684 in 1997 (162 games); 1,665 in 1950 (154 games)

 FEWEST HITS
 552 in 2020 (60 games); 990 in 1918 (126 games); 1,179 in 1905 (153 games)

 MOST SINGLES
 1,156 in 1950 (154 games)

 MOST DOUBLES
 373 in 2004 (162 games) and 1997 (162 games)

 MOST TRIPLES
 113* in 1903 (141 games)

 MOST HOME RUNS
 245 in 2019 (162 games)

Club Batting Records, Continued

MOST FXTRA-BASE HITS	
BEST STOLEN BASE PERCENTAGE	
LEAST CAUGHT STEALING	
FEWEST STRIKEOUTS	
LOWEST BATTING AVERAGE	
HIGHEST STUGGING PERCENTAGE	
LOWEST STREETING DEDCENTAGE	
FEWEST GROUNDED INTO DOUBLE PLA	Y 51 in 2020 (60 games); 87 in 1994 (115 games); 94 in 1942 (152 games)
	6 in 1938
FEMEST TIMES SHUT OUT	
Single Game	
LONGEST 9-INNING GAME by time	4:45+, 8/18/2006 (G2) vs. NYY
LONGEST GAME by time	6:49 (19 inn.), 4/10/2015 at NYY
	BOS 29, STL 4, 6/8/1950
MOST RUNS, both clubs	36*, BOS (19) vs. TEX (17), 8/12/2008; BOS (22) at PHA (14), 6/29/1950
MOST RUNS shutout	BOS 19, PHA 0, 4/30/1950
LADCECT DEFICIT OVERCOME TO WIN	
	down 12-5, one on and one out in 9th, 6/18/1961 (G1) vs. WAS, won 13-12
MOST RUNS, first inning	
MOST RUNS before first out in first inn	ing10+, 6/27/2003 vs. FLA
MOST RONS, Before mist out in mist min	
MOST HITS	20, 0/2//2005 VS. FLA, 0/0/1930 VS. 51L
MOST HITS IN CONSECUTIVE AT-BATS	12+, 8/29/2018 vs. MIA (7th)
MOST DOUBLES	12**, 7/29/1990 at DET
MOST RUNNERS LOR 9 innings	
	14, 5/16/1988 vs. OAK (L, 3-0); 5/2/1988 vs. KC (L, 2-0)
MOST STOLEN BASES	8, 9/29/1940-G2 vs. PHA (8 inn.); 7/4/1913 vs. PHA
	4, 9/8/1995 at NYY; 6/23/1954 at BAL
	19, 8/12/1974 at CAL
MOST WALKS, 9 innings	15, 5/7/1992 at CWS, (L, 6-7); 6/16/1961 vs. WAS, (W, 14-9);
_	7/7/1949 at WAS (W, 8-4); 5/18/1946 at STL (W, 18-8); 4/29/1924 at WAS (W, 15-6)
MOST WALKS overa innings	
MOST BATTERS WALKED, none scored	
MOST GROUNDED INTO DOUBLE PLAY	S, 9 innings6**, 7/18/1990 vs. MIN; 4/13/1984 vs. DET;
	5/1/1966, vs. CAL-G1
MOST PLAYERS USED IN 9-INNING GAI	5/1/1966, vs. CAL-G1 ME, both clubs46++, 10/2/2005 vs. NYY (NYY 24, BOS 22)
	12, 3001 0.000 1.011 1.011 1.011 1.011 1.011 1.011 1.011 1.011 1.011 1.011 1.011 1.011 1.011 1.011 1.011 1.011
Single Inning	
Single inning	
MOST RUNS	
	11, 8/21/1986 at CLE (6th)
MOST RUNS, with 2 out, none on	
MOST RUNS, extra inning	
MOST HITS	
MOST BATTERS REACHING BASE, conse	ecutive
	4, 11 times (see page 324)
MOST TOTAL BASES	
	4++, 9/8/1995 at NYY (8th)
	at NTT (out)

Individual Batting Records +ML record (since 1900) ++tied for ML record *AL record **tied for AL record

Single Season	
MOST GAMES	163, Jim Rice, 1978
MOST AT-BATS	
HIGHEST BATTING AVERAGE, right-handed	
HIGHEST BATTING AVERAGE left-handed	
THOREST SECONIC TERCETAL TO ELECTRICAL TERCETAL TO THE SECONIC TERCETAL TERCET	
MOST SINGLES	187, Wade Boggs, 1985
	92, Jimmie Foxx, 1938
WIOST EXTRA-DASE HITS	92, JIIIIIIIE FOXX, 1930
MOST GROUNDED INTO DOUBLE PLAYS	
MOST HIT BY DITCHER	
WOST THE BT FITCHER	
MOST HITS, right-handed	214, Mookie Betts, 2016
MOST HITS, switch-hitter	
	12++, Mike Higgins (plus 2 BB), 1938
MOST HITS, consecutive	53, Dom DiMaggio, August 1950; Johnny Pesky, August 1946
LONGECT LITTING CTDEAV	35, Doin Diwaggio, Adgust 1930, Johnny Fesky, Adgust 1940
LUNGEST HITTING STREAK, TO STATE SEASOIT	
MUST GAMES HIT SAFELY	
	9, Kevin Youkilis, 2007; Jim Rice, 1978; Roy Johnson, 1934
LONGEST ON-BASE STREAK, consecutive PA	16+, Ted Williams, 9/17-23/57 (2 singles, 4 HR, 9 BB, 1 HBP)
LONGEST ON-BASE STREAK, consecutive games	84+, Ted Williams, 1949
MOST RUNS	
	159, Ted Williams, 1949
	108, Carl Everett, 2000
MOST RUNS BATTED IN, consecutive games	12, Ted Williams (18 RBI), 1942; Joe Cronin (19 RBI), 1939
MOST RUNS BATTED IN, pinch-hitter	25++, Joe Cronin, 1943
MOST RUNS BATTED IN, back-to-back games	14, Rudy York, July 26-27, 1946
MOST CASDIFICE FUES	42 11 4055 4050 " 51 " 1155
	12, Jackie Jensen, 1955, 1959; Jim Piersall, 1956
MOST SACRIFICE HITS	54, Jack Barry, 1917
MOST STOLEN BASES	
	31, Duffy Lewis, 1914
WOST CAUGHT STEALING	
MOST STRIKEOUTS, right-hander	
	9, Stuffy McInnis, 1921
	•
MOST WALKS, right-handed	119, Jimmie Foxx, 1938
MOST WALKS, left-handed	

Individual Batting Records, Continued

Single Season Rookie	
MOST GAMES	162 George Scott 1966
MOST AT-BATS	684 Nomer Gercienerre 1997
HIGHEST BATTING AVERAGE	
HIGHEST ON-BASE PERCENTAGE	
HIGHEST SLUGGING PERCENTAGE	
MOST HITS	
LONGEST HITTING STREAK	
MOST SINGLES MOST DOUBLES	
MOST TRIPLES	
MOST HOME RUNS	
MOST EXTRA-BASE HITS	
MOST TOTAL BASES	
MOST RUNS	
MOST RUNS BATTED IN	
MOST STOLEN BASES	
MOST STRIKEOUTS	
FEWEST STRIKEOUTS (minimum 400 at-bats)	
MOST WALKS	
MOST WALKS, intentional	13, George Scott, 1966
Single Game	
MOST RUNS6++, Spike Ov	wen, 8/21/1986 at CLE; Johnny Pesky, 5/8/1946 vs. CWS
MOST HITS, 9 innings 6**, Rafael Devers, 8/13/2019 (2 1B, 4 2B)	sat CLE; Jimmy Piersall, 6/10/1953-G1 (5 1B, 2B) at STL
MOST HITS, extra innings	Nomar Garciaparra, 6/21/2003 (6 1B), 13 inn. at PHI:
Jerry Remy, 9/3/1981 (6 1B), 20 inn. vs. SEA	; Pete Runnels, 8/30/1960-G1 (5 1B, 2B), 15 inn. vs. DET
MOST HITS IN A DOUBLEHEADER (not a day-night DH)	
MOST CONSECUTIVE HITS, to start career	
MOST HITS IN ML DEBUT, 9 innings	4++. Ted Cox. 9/18/1977 at BAL
MOST HITS BY PITCHER	5++ Babe Ruth 5/9/1918 at WAS (1B 3 2B 3B)
MOST SINGLES, 9 innings	
MOST SINGLES, extra innings	6. Nomar Garcianarra, 6/21/2003, 13 inn. at PHI:
	Jerry Remy, 9/3-4/1981, 20 inn. vs. SFA
MOST DOUBLES 4++, Rafae	Devers 8/13/2019 at CLE: Brock Holt 6/1/2014 vs TB:
	artinez, 6/1/2010 vs. OAK; Rick Miller, 5/11/1981 at TOR;
	Ila, 6/8/1950 vs. STL; Billy Werber, 7/17/1935-G1 vs. CLE
MOST CONSECUTIVE DOUBLES	
MOST TRIPLES	
MOST TOTAL BASES	16 Fred Lypp 6/19/1075 at DET
MOST RBI	
MOST WALKS	
MOST INTENTIONAL WALKS, 9 innings	
David Orliz, 7/0/2010 at 1B; wade Boggs,	4/10/1990 vs. DET; Carl Yastrzemski, 4/17/1968 vs. CWS
MOST INTENTIONAL WALKS, extra innings	
MUST STRIKEUUTS, 9 Innings5++, Michael Ch	
MOST STRUCTURE A 1 1 1	Ray Jarvis, 4/20/1969 vs. CLE
MOST STRIKEOUTS, extra innings6++, J.D. Mart	inez, 6/18/2019 at MIN; Cecil Cooper, 6/14/19/4 at CAL
MOST SACRIFICE HITS	4++, Jack Barry, 8/21/1916 vs. CLE
MOST STOLEN BASES	5, Jacoby Ellsbury, 5/30/2013 at PHI
MOST RUNNERS LOB12, David Ortiz, 5/14/2009	at LAA (12 inn.); Trot Nixon, 6/12/2003 vs. STL (13 inn.)
Single Inning MOST RUNS	
MOST RUNS	3++, Sammy White, 6/18/1953 (7th) vs. DET
MOST HITS3++, Johnny Damon, 6/27/200	03 (1st) vs. FLA: Gene Stephens, 6/18/1953 (7th) vs. DET
MOST DOUBLES	
MOST HOME RUNS 2++, David Ortiz, 8/12/2008 (1st	
	/1990 (4th) at CLE; Bill Regan, 6/16/1928 (4th) vs. CWS
Lins Dulks, 0/27	
MOST PINCH HITS2++, Blake Swihart, 8/29/3	
MOST PINCH HITS2++, Blake Swihart, 8/29/. Eric Hinske, 7/21/2007 (7th) vs. CWS; Dave Henderson, 5/17	/1987 (8th) at MIN; Russ Nixon, 5/4/1962 (5th) vs. CWS
MOST PINCH HITS2++, Blake Swihart, 8/29/. Eric Hinske, 7/21/2007 (7th) vs. CWS; Dave Henderson, 5/17 MOST WALKS2++, Andrew Benintendi, 5/7/.	/1987 (8th) at MIN; Russ Nixon, 5/4/1962 (5th) vs. CWS 2017 (9th) at MIN; Sandy León, 8/14/2016 (5th) vs. ARI;
MOST PINCH HITS2++, Blake Swihart, 8/29/Eric Hinske, 7/21/2007 (7th) vs. CWS; Dave Henderson, 5/17 MOST WALKS2++, Andrew Benintendi, 5/7/. David Ortiz, 6/18/2010 (5th) vs. LAE	/1987 (8th) at MIN; Russ Nixon, 5/4/1962 (5th) vs. CWS 2017 (9th) at MIN; Sandy León, 8/14/2016 (5th) vs. ARI; b; Bobby Doerr and Ted Williams, 7/4/1948 (7th) vs. PHA
MOST PINCH HITS2++, Blake Swihart, 8/29/. Eric Hinske, 7/21/2007 (7th) vs. CWS; Dave Henderson, 5/17 MOST WALKS2++, Andrew Benintendi, 5/7/.	/1987 (8th) at MIN; Russ Nixon, 5/4/1962 (5th) vs. CWS 2017 (9th) at MIN; Sandy León, 8/14/2016 (5th) vs. ARI; b; Bobby Doerr and Ted Williams, 7/4/1948 (7th) vs. PHA

Career Batting Leaders

	arcer battiii
Gar	
1.	Yastrzemski (L)3,308
2.	Evans 2,505
3.	T. Williams (L)2,292
4.	Rice2,089
5.	Ortiz (L)1.953
6.	Doerr
7.	Hooper (L)
8.	Boggs (L)1,625
9.	Petrocelli
10.	Varitek (S)
11.	Pedroia1,512
12.	
	DiMaggio1,399
13.	Malzone1,359
14.	Greenwell (L) 1,269
15.	G. Scott1,192
16.	Du. Lewis1,184
17.	Goodman (L)1,177
18.	Cronin1,134
19.	Gardner (L)1,123
20.	Bogaerts1,114
	-
Hits	
1.	Yastrzemski (L)3,419
2.	T. Williams (L)2,654
3.	Rice2,452
4.	Evans2,373
5.	Boggs (L)2,098
6.	Ortiz (L)2,079
7.	Doerr
8.	Pedroia
9.	Hooper (L)1,707
10.	DiMaggio1,680
11.	Malzone1,454
12.	Greenwell (L)
13.	Petrocelli1,352
14.	Goodman (L)1,344
15.	Speaker (L) 1,328
16.	Varitek (S) 1,307
17.	Garciaparra1,281
18.	Pesky (L)1,277
19.	Du. Lewis1,248
20.	Bogaerts1,239
	_
	ne Runs
1.	T. Williams (L)521
2.	Ortiz (L)483
3.	Yastrzemski (L)452
4.	Rice382
5.	Evans 379
6.	Ramirez 274
7.	Vaughn (L)230
8.	Doerr 223
9.	Foxx222
10.	Petrocelli210
11.	Varitek (S)193
12.	Garciaparra178
13.	Jensen170
14.	T. Conigliaro162
14.	Fisk162
16.	G. Scott154
	G. SCOTT
17.	
18.	Bogaerts141
19.	Pedroia140
20.	Betts139

	Leaders	
At-I	Bats	
1.	Yastrzemski (L)11,988	
2.	Evans 8,726	
3.	Rice8,225	
4.	T. Williams (L)7,706	
5.	Ortiz (L)7,163	
6.	Doerr7,093	
7.	Hooper (L)6,270	
8.	Boggs (L)6,213	
9.	Pedroia 6,031	
10.	DiMaggio5,640	
11.	Petrocelli5,390	
12.	Malzone5,273	
13.	Varitek (S) 5,099	
14.	Greenwell (L) 4,623	
15.	Goodman (L)4,399	
16.	Du. Lewis4.325	
17.	Bogaerts4,277	
18.	G. Scott4,234	
19.	Pesky (L)4,085	
20.	Burleson 4,064	
	ıbles	
1.	Yastrzemski (L)646	
2.	T. Williams (L)525	
3.	Ortiz (L)524	
4.	Evans 474	
5.	Boggs (L)422	
6.	Pedroia394	
7.	Doerr381	
8.	Rice373	
9.	DiMaggio308	
10.	Varitek (S) 306	
11.	Garciaparra279	
12.	Greenwell (L)275	
13.	Cronin270	
	Bogaerts270	
15.	Valentin 266	
16.	Ramirez256	
17.	Du. Lewis254	
18.	Goodman (L)248	
19.	Hooper (L)246	
20.	Speaker (L)241	
_	- D- (1 - J.)	
	s Batted In	
1.	Yastrzemski (L)	
2.	T. Williams (L)	
3.	Ortiz (L)	
4.	Rice1,451	
5.	Evans	
6.	Doerr	
7.	Ramirez 868	
8.	Foxx	
9.	Petrocelli	
10.	Varitek (S)	
11.	Vaughn (L)	
12.	Cronin737	
13.	Jensen	
14.	Greenwell (L)	
15.	Pedroia	
16. 17.	Malzone 716 Garciaparra 690	
17.		
18. 19.	Boggs (L)	
13.	Du. Lewis629	

D	_
Run	
1.	Yastrzemski (L)1,816
2.	T. Williams (L)1,798
3.	Evans1,435
4.	Rice
5.	
	Ortiz (L)
6.	Doerr 1,094
7.	Boggs (L)1,067
8.	DiMaggio1,046
9.	Hooper (L)988
10.	Pedroia 922
11.	Pesky (L)776
12.	Ramirez
13.	Foxx721
14.	Garciaparra709
15.	Speaker (L)703
16.	Goodman (L)688
17.	Bogaerts668
18.	Varitek (S) 664
19.	Greenwell (L) 657
20.	Petrocelli653
20.	retroceiii033
Trip	les
1.	Hooper (L)130
2.	Speaker (1) 106
	Speaker (L)
3.	Freeman (L)90
4.	Doerr89
5.	Gardner (L)87
6.	Rice79
7.	Ferris77
8.	Evans 72
9.	T. Williams (L)71
10.	J. Collins65
11.	Parent
12.	Du. Lewis
12.	C. Stahl (L)
14.	Yastrzemski (L)59
15.	DiMaggio57
16.	Todt (L)56
17.	Garciaparra50
	J. Stahl50
19.	Boggs (L)47
	He. Wagner 47
	<u> </u>
Wal	
1.	T. Williams (L)2,021
2.	Yastrzemski (L)1,845
3.	Evans 1,337
4.	Ortiz (L)1,133
5.	Boggs (L)
6.	Hooper (L)826
	Doerr 809
7.	
8.	DiMaggio750
9.	Rice 670
10.	Petrocelli661
11.	Ramirez 636
12.	Foxx624
	Pedroia 624
14.	Varitek (S)
15.	Cronin585
13.	Jensen585
17.	Pesky (L)581
17.	
	Goodman (L)561
19.	Vaughn (L)519

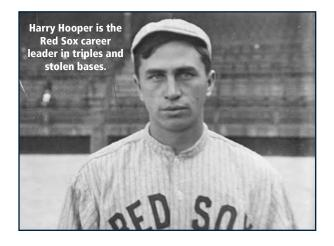
Career Batting Leaders, Continued

Slugging Pct. (1,500 AB)

Dat	ting Avg. (1,500 AB)
1.	T. Williams (L)
2.	Boggs (L)
3.	Speaker (L)
4.	Garciaparra
5.	Runnels (L)
6.	Foxx
7.	R. Johnson (L)
8.	Pesky (L)
9.	Ramirez
10.	Lynn (L)
11.	Goodman (L)
12.	Vaughn (L)
13.	Greenwell (L)
14.	Cramer (L)
15.	R. Ferrell
16.	Betts301
17.	Finney (L)
18.	Cronin
19.	Pedroia299
20.	Rice
	L B
	len Bases
1.	Hooper (L)300
1. 2.	Hooper (L)
1. 2. 3.	Hooper (L)
1. 2. 3. 4.	Hooper (L) 300 Speaker (L) 267 Ellsbury (L) 241 Yastrzemski (L) 168
1. 2. 3. 4. 5.	Hooper (L) 300 Speaker (L) 267 Ellsbury (L) 241 Yastrzemski (L) 168 He. Wagner 141
1. 2. 3. 4. 5.	Hooper (L) 300 Speaker (L) 267 Ellsbury (L) 241 Yastrzemski (L) 168 He. Wagner 141 Pedroia 138
1. 2. 3. 4. 5. 6. 7.	Hooper (L) 300 Speaker (L) 267 Ellsbury (L) 241 Yastrzemski (L) 168 He. Wagner 141 Pedroia 138 Gardner (L) 134
1. 2. 3. 4. 5. 6. 7.	Hooper (L)
1. 2. 3. 4. 5. 6. 7. 8.	Hooper (L) 300 Speaker (L) 267 Ellsbury (L) 241 Yastrzemski (L) 168 He. Wagner 141 Pedroia 138 Gardner (L) 134 Parent 129 Betts 126
1. 2. 3. 4. 5. 6. 7.	Hooper (L)
1. 2. 3. 4. 5. 6. 7. 8. 9.	Hooper (L)
1. 2. 3. 4. 5. 6. 7. 8. 9. 10.	Hooper (L)
1. 2. 3. 4. 5. 6. 7. 8. 9.	Hooper (L)
1. 2. 3. 4. 5. 6. 7. 8. 9. 10.	Hooper (L)
1. 2. 3. 4. 5. 6. 7. 8. 9. 10.	Hooper (L)
1. 2. 3. 4. 5. 6. 7. 8. 9. 10.	Hooper (L) 300 Speaker (L) 267 Ellsbury (L) 241 Yastrzemski (L) 168 He. Wagner 141 Pedroia 138 Gardner (L) 134 Parent 129 Betts 126 T. Harper 107 Werber 107 C. Stahl (L) 105 J. Collins 102 Du. Lewis 102 DiMaggio 100 Damon (L) 98
1. 2. 3. 4. 5. 6. 7. 8. 9. 10. 12. 13. 15. 16.	Hooper (L)
1. 2. 3. 4. 5. 6. 7. 8. 9. 10.	Hooper (L) 300 Speaker (L) 267 Ellsbury (L) 241 Yastrzemski (L) 168 He. Wagner 141 Pedroia 138 Gardner (L) 134 Parent 129 Betts 126 T. Harper 107 Werber 107 C. Stahl (L) 105 J. Collins 102 Du. Lewis 102 DiMaggio 100 Damon (L) 98 Remy (L) 98 Burks 95
1. 2. 3. 4. 5. 6. 7. 8. 9. 10. 12. 13. 15. 16.	Hooper (L)

On-	Base Pct. (1,500 AB)	
1.		482
2.		429
3.		428
4.		414
5.		411
6.	Runnels (L)	408
7.	Pesky (L)	401
8.		394
9.		394
10.	R. Ferrell	394
11.		388
12.		386
13.		386
14.		386
15.	DiMaggio	383
16.		383
17.	Yastrzemski (L)	379
18.	Jensen	374
19.		374
20.		374
Evt	ra-Raco Hitc	
1	ra-Base Hits Yastrzemski (L)1,	157
2.	T. Williams (L)	117
3.	Ortiz (L)1,	
4.	Evans	
5.	Rice	
6.	Doerr	
7.	Boggs (L)	
8.	Pedroia	
9.	Ramirez	
10.	Varitek (S)	
11.	Garciaparra	
12.	Petrocelli	
13.	DiMaggio	
14.	Foxx	
15.	Greenwell (L)	
16.	Vaughn (L)	
17.	Cronin	
18	Rogaerts	

Ι.	I. WIIIIams (L)		634
2.	Foxx		605
3.	Ramirez		588
4.	Ortiz (L)		570
5.	Garciaparra		553
6.	J.D. Martinez		548
7.	Vaughn (L)		542
8.	Lynn (L)		520
9.	Betts		
10.	Devers (L)		
11.	Rice		502
12.	V. Stephens		492
13.	Daubach (L)		488
14.	T. Conigliaro		488
15.	Youkilis		487
16.	Cronin		484
17.	Speaker (L)	-	482
18.	Fisk		481
19.	Armas		480
20.	T. Nixon (L)	ŀ	478
	_		
	al Bases		
1.	Yastrzemski (L)	5,	539
2.	T. Williams (L)		
3.	Rice		
4.	Evans		
5.			
	Ortiz (L)	4,	084
6.	Ortiz (L)	4, 3,	084 270
7.	Ortiz (L) Doerr Boggs (L)	4, 3, 2,	084 270 869
7. 8.	Ortiz (L) Doerr Boggs (L) Pedroia	4, 3, 2, 2,	084 270 869 649
7. 8. 9.	Ortiz (L)	4, 3, 2, 2,	084 270 869 649 363
7. 8. 9.	Ortiz (L)	4, 3, 2, 2, 2,	084 270 869 649 363 324
7. 8. 9. 10.	Ortiz (L)	4, 3, 2, 2, 2,	084 270 869 649 363 324 303
7. 8. 9. 10. 11.	Ortiz (L)	4, 3, 2, 2, 2, 2, 2,	084 270 869 649 363 324 303 263
7. 8. 9. 10. 11. 12.	Ortiz (L)	4, 3, 2, 2, 2, 2, 2,	084 270 869 649 363 324 303 263 220
7. 8. 9. 10. 11. 12. 13.	Ortiz (L)	4, 3, 2, 2, 2, 2, 2,	084 270 869 649 363 324 303 263 220 194
7. 8. 9. 10. 11. 12. 13. 14.	Ortiz (L)	4, 3, 2, 2, 2, 2, 2, 2,	084 270 869 649 363 324 303 263 220 194 141
7. 8. 9. 10. 11. 12. 13. 14. 15.	Ortiz (L)	4, 3, 2, 2, 2, 2, 2, 2,	084 270 869 649 363 324 303 2263 194 141
7. 8. 9. 10. 11. 12. 13. 14. 15. 16.	Ortiz (L)	4, 3, 2, 2, 2, 2, 2, 2, 2,	084 270 869 649 363 324 303 220 194 141 123 074
7. 8. 9. 10. 11. 12. 13. 14. 15. 16. 17.	Ortiz (L)	4, 3, 2, 2, 2, 2, 2, 2, 1,	084 270 869 649 363 324 303 220 194 141 123 074 988
7. 8. 9. 10. 11. 12. 13. 14. 15. 16.	Ortiz (L)	4, 3, 2, 2, 2, 2, 2, 1, 1,	084 270 869 649 363 324 303 263 220 194 141 123 074 988 962



19. Hooper (L).......406 20. Valentin 404

Gan	nes	At-	ats	Run	is
1.	Rice*163, 1978	1.	Garciaparra*684, 1997		T. Williams (L)*150, 1949
2.	Buckner (L)162, 1985	2.	Rice*677, 1978		T. Williams (L)*142, 1946
	Evans†162, 1984		Buckner (L)673, 1985		T. Williams (L)*141, 1942
	Evans†162, 1982		Betts*672, 2016		Foxx139, 1938
	Yastrzemski (L)†162, 1969		Burleson*663, 1977		
	Scott162, 1966		Cramer (L)*661, 1940		Speaker (L)136, 1912
7	Vaughn (L)161, 1996			6.	Betts*135, 2019
7.			Ellsbury (L)660, 2011		T. Williams (L)*135, 1941
	Boggs (L)161, 1985	8.	Garciaparra658, 2003	8.	T. Williams (L)*134, 1940
	Yastrzemski (L)161, 1970	l	Cramer (L)*658, 1938	9.	DiMaggio*131, 1950
	Yastrzemski (L)161, 1967	10.	Rice657, 1984		T. Williams (L)131, 1939
Hits		Dou	bles		
			Webb (L)*67, 1931	Trip	les
1.					Speaker (L)22, 1913
	Speaker (L)222, 1912		Garciaparra		Freeman (L)20, 1903
٥.	Betts214, 2016	3.	Devers (L)*54, 2019		L. Gardner (L)19, 1914
	Boggs (L)214, 1988	_	Pedroia*54, 2008	٥.	
5.	Gonzalez (L)†213, 2011		Speaker (L)*53, 1912		Freeman (L)
	Pedroia†213, 2008	6.	Bogaerts52, 2019		C. Stahl (L)†19, 1904
	Rice*213, 1978		Ortiz (L)52, 2007		Freeman (L)19, 1902
8.	Ellsbury (L)212, 2011	8.	Garciaparra51, 2000	7.	Speaker (L)18, 1914
	Boggs (L)210, 1983		Boggs (L)*51, 1989		L. Gardner (L)18, 1912
	Garciaparra*209, 1997		Cronin*51, 1938	9.	4 tied17
			, , , , , ,		
Hon	ne Runs	Run	s Batted In	Wal	ks
1.	Ortiz (L)*54, 2006	1.	Foxx*175, 1938		T. Williams (L)*162, 1949
2.	Foxx50, 1938	2.	V. Stephens†159, 1949	1	T. Williams (L)*162, 1947
	Ortiz (L)47, 2005		T. Williams (L)†159, 1949	١ ,	
	Rice*46, 1978	4	Ortiz (L)*148, 2005		T. Williams (L)*156, 1946
	M. Ramirez45, 2005		T. Williams (L)*145, 1939		T. Williams (L)*147, 1941
	Vaughn (L)44, 1996		Ramirez144, 2005	5.	T. Williams (L)*145, 1942
0.	Yastrzemski (L)	0.	Dropo1144, 1950	6.	T. Williams (L)*144, 1951
0			V. Stephens1144, 1950	7.	T. Williams (L)*136, 1954
٥.	J.D. Martinez	١ ,		8.	Yastrzemski (L)128, 1970
	M. Ramirez*43, 2004	9.	Vaughn (L)143, 1996		T. Williams (L)*126, 1948
	Armas*43, 1984		Foxx143, 1936		Boggs (L)*125, 1988
	T. Williams (L)*43, 1949				20995 (2)
Ratt	ting Avg.	On-	Base Pct.	Sluc	gging Pct.
1	T. Williams (L)*.406. 1941		T. Williams (L) *.553, 1941	1.	T. Williams (L) *.735, 1941
	T. Williams (L)**.388, 1957		T. Williams (L) *.526, 1957		T. Williams (L) *.731, 1957
	Speaker (L)		T. Williams (L) *.513, 1954		Foxx*.704, 1938
					Foxx*.694, 1939
4.	Garciaparra*.372, 2000	4.	T. Williams (L) *.499, 1942	T.	T. Williams (L) *.667, 1946
٥.	Alexander**.372, 1932 T. Williams (L)*.369, 1948) 5.	T. Williams (L) *.499, 1947	٥.	1. Williams (L)007, 1940
	I. WIIIIams (L)		T. Williams (L) *.497, 1946		Ruth (L)*.657, 1919
7.		/.	T. Williams (L) *.497, 1948		T. Williams (L) *.650, 1949
8.			T. Williams (L) *.490, 1949	8.	T. Williams (L) *.648, 1942
9.			T. Williams (L) *.479, 1956	9.	Ramirez
10.	Boggs (L)*.363, 1987	10.	Boggs (L) *.476, 1988	10.	Betts *.640, 2018
	en Bases		a-Base Hits	Tota	al Bases
	Ellsbury (L)*70, 2009	1 1.	Foxx*92, 1938		Rice*406, 1978
	T. Harper*54, 1973		Ortiz (L)*91, 2004		Foxx*398, 1938
3.	Ellsbury (L)*52, 2013		Devers (L)*90, 2019		Rice*382, 1977
	Speaker (L)52, 1912	4.	Ortiz (L)*88, 2007		Vaughn (L)
5.	Ellsbury (L)*50, 2008		Ortiz (L)*88, 2005		Rice*369, 1979
	Speaker (L)46, 1913	6.	Ortiz (L)*87, 2016	J.	
	O. Nixon (S)42, 1994	1	Ramirez87, 2004	-	Foxx369, 1936
		8	Rice*86, 1978	/.	T. Williams (L)*368, 1949
	Speaker (I.) 42 1914	1 .	T. Williams (L)*86, 1939		Garciaparra365, 1997
	Speaker (L)42, 1914 Werher *40, 1934	1			
	Werber*40, 1934	10			Ellsbury (L)*364, 2011
		10.			Ortiz (L)363, 2005
9. Pinc	Werber*40, 1934 Hooper (L)40, 1910 :h Hits		5 tied85 ti-Hit Games	10.	Ortiz (L)363, 2005
9. Pinc 1.	Werber *40, 1934 Hooper (L) 40, 1910 Ch Hits *18, 1943		5 tied85 ti-Hit Games Boggs (L)*72, 1985	10. Inte	Ortiz (Ĺ)363, 2009 entional Walks
9. Pinc 1.	Werber*40, 1934 Hooper (L)40, 1910 :h Hits	Mul	5 tied85 ti-Hit Games Boggs (L)*72, 1985	10. Inte	Ortiz (Ĺ)363, 2005 entional Walks T. Williams (L)*33, 195
9. Pinc 1.	Werber *40, 1934 Hooper (L) 40, 1910 Ch Hits *18, 1943	Mul 1. 2.	5 tied	10. Inte 1. 2.	Ortiz (Ĺ)363, 2009 entional Walks T. Williams (L)*33, 195; Ramirez*28, 2003
9. Pinc 1. 2.	Werber *40, 1934 Hooper (L) 40, 1910 :h Hits Cronin *18, 1943 R. Miller (L) 16, 1983 D. Williams *16, 1963	Mul 1. 2.	5 tied	10. Inte 1. 2. 3.	Ortiz (Ĺ)
9. Pinc 1. 2.	Werber *40, 1934 Hooper (L) 40, 1910 *th Hits *18, 1943 Cronin *18, 1943 R. Miller (L) 16, 1983 D. Williams *16, 1963 R. Miller (L) 14, 1984	Mul 1. 2.	5 tied	10. Inte 1. 2. 3.	Ortiz (Ú)
9. Pinc 1. 2. 4.	Werber *40, 1934 Hooper (L) 40, 1910 *h Hits *18, 1943 Cronin *18, 1943 R. Miller (L) 16, 1983 D. Williams *16, 1963 R. Miller (L) 14, 1984 L. Green (L) 14, 1966	Mul 1. 2. 3.	5 tied	10. Inte 1. 2. 3.	Ortiz (Ĺ)
9. Pinc 1. 2. 4.	Werber *40, 1934 Hooper (L) 40, 1910 :h Hits Cronin *18, 1943 R. Miller (L) 16, 1983 D. Williams *16, 1963 R. Miller (L) 14, 1984 L. Green (L) 14, 1986 D. Jones (L) *13, 1967	Mul 1. 2. 3.	5 tied 85 ti-Hit Games *72, 1985 Boggs (L) *69, 1978 Garciaparra *68, 1997 Boggs (L) *68, 1983 Betts *67, 2016 Gonzalez (L) *66, 2011	10. Intel 1. 2. 3. 4.	Ortiz (Í)
9. Pinc 1. 2. 4.	Werber *40, 1934 Hooper (L) 40, 1910 **Hits *18, 1943 Cronin *18, 1943 R. Miller (L) 16, 1983 D. Williams *16, 1963 R. Miller (L) 14, 1984 L. Green (L) 14, 1966 D. Jones (L) *13, 1967 D. Jones (L) 13, 1966	Mul 1. 2. 3. 5. 6.	5 tied 85 ti-Hit Games *72, 1985 Boggs (L) *72, 1985 Rice *69, 1978 Garciaparra *68, 1997 Boggs (L) *68, 1983 Betts *67, 2016 Gonzalez (L) *66, 2011 T. Williams (L) .66, 1940	10. Intel 1. 2. 3. 4.	Ortiz (Ú)
9. Pinc 1. 2. 4.	Werber *40, 1934 Hooper (L) 40, 1910 th Hits *18, 1943 Cronin *18, 1943 R. Miller (L) 16, 1983 D. Williams *16, 1963 R. Miller (L) 14, 1984 L. Green (L) 14, 1966 D. Jones (L) *13, 1967 D. Jones (L) 13, 1966 Finney (L) 13, 1936 Finney (L) 13, 1939	Mul 1. 2. 3. 5. 6.	5 tied 85 ti-Hit Games *72, 1985 Boggs (L) *69, 1978 Rice *68, 1997 Boggs (L) *68, 1983 Betts *67, 2016 Gonzalez (L) *66, 2011 T. Williams (L) 66, 1940 Garciaparra 65, 2000	10. Inte 1. 2. 3. 4. 6.	Ortiz (Ĺ)
9. Pinc 1. 2. 4.	Werber *40, 1934 Hooper (L) 40, 1910 **Hits *18, 1943 Cronin *18, 1943 R. Miller (L) 16, 1983 D. Williams *16, 1963 R. Miller (L) 14, 1984 L. Green (L) 14, 1966 D. Jones (L) *13, 1967 D. Jones (L) 13, 1966	Mul 1. 2. 3. 5. 6.	5 tied 85 ti-Hit Games *72, 1985 Boggs (L) *72, 1985 Rice *69, 1978 Garciaparra *68, 1997 Boggs (L) *68, 1983 Betts *67, 2016 Gonzalez (L) *66, 2011 T. Williams (L) .66, 1940	10. Inte 1. 2. 3. 4. 6.	Ortiz (Ú)

Annual Batting Leaders

BATTING AVERAGE

2021	Bogaerts	1990	Boggs	1959	Runnels314	1928	Myer313
2020	Verdugo		Boggs	1958	T. Williams *.328	1927	Tobin310
2019	Devers	1988	Boggs *.366	1957	T. Williams *.388	1926	Rigney
2018	Betts*.346	1987	Boggs *.363	1956	T. Williams345	1925	I. Boone
2017	Bogaerts	1986	Boggs *.357	1955	Goodman294	1924	I. Boone
2016	Betts318	1985	Boggs *.368	1954	T. Williams345	1923	J. Harris
2015	Bogaerts		Boggs	1953	Goodman313	1922	J. Harris316
2014	Pedroia	1983	Boggs *.361	1952	Goodman306	1921	Pratt324
2013	Ortiz		Rice309	1951	T. Williams318	1920	Hooper312
2012	González300	1981	Lansford *.336	1950	Goodman *.354	1919	Ruth
2011	González	1980	Rice294	1949	T. Williams343	1918	Hooper
2010	Beltré321	1979	Lynn *.333	1948	T. Williams *.369	1917	Du. Lewis
2009	Youkilis	1978	Rice315	1947	T. Williams *.343	1916	Gardner
2008	Pedroia	1977	Rice	1946	T. Williams342	1915	Speaker
2007	Ortiz	1976	Lynn	1945	B. Johnson280	1914	Speaker
2006	Ramirez	1975	Lynn	1944	Doerr	1913	Speaker
2005	Damon316	1974	Yastrzemski301	1943	Fox288	1912	Speaker
2004	Ramirez	1973	Yastrzemski296	1942	T. Williams *.356	1911	Speaker
		1972	Fisk	1941	T. Williams *.406	1910	Speaker
2002	Ramirez *.349	1971	R. Smith	1940	T. Williams344	1909	Lord
2001	Ramirez	1970	Yastrzemski329	1939	Foxx	1908	Gessler
		1969	R. Smith	1938	Foxx*.349	1907	Congalton286
1999	Garciaparra *.357	1968	Yastrzemski *.301	1937	Chapman	1906	Grimshaw
1998	Vaughn	1967	Yastrzemski *.326	1936	Foxx	1905	J. Collins
1997	Jefferson	1966	Yastrzemski278	1935	R. Johnson315	1904	Parent
1996	Vaughn	1965	Yastrzemski312	1934	Werber	1903	Dougherty331
1995	Naehring307	1964	Bressoud	1933	R. Johnson313	1902	Dougherty342
1994	Vaughn	1963	Yastrzemski *.321	1932	Alexander	1901	Freeman
1993	Greenwell315	1962	Runnels *.326	1931	Webb		
1992	Brunansky266	1961	Malzone	1930	Webb		
1991	Boggs	1960	Runnels *.320	1929	Rothrock		

HOME RUNS

HOME ROIS								
Devers38	1990	Burks21	1959	Jensen28	1928	Todt12		
Bogaerts, Devers11	1989	Esasky30	1958	Jensen35	1927	Todt6		
J.D. Martinez36	1988	Greenwell22	1957	T. Williams38	1926	Todt7		
J.D. Martinez43	1987	Evans34	1956	T. Williams24	1925	Todt11		
Betts24	1986	Baylor31	1955	T. Williams28	1924	I. Boone13		
Ortiz38			1954	T. Williams29	1923	J. Harris13		
Ortiz37	1984	Armas*43	1953	Gernert21	1922	Burns12		
Ortiz35			1952	Gernert19	1921	Pratt5		
Ortiz30	1982	Evans32	1951	T. Williams30	1920	Hooper7		
Saltalamacchia25	1981	Evans**22	1950	Dropo34	1919	Ruth*29		
Ellsbury32			1949	T. Williams*43	1918	Ruth**11		
Ortiz32			1948	V. Stephens29	1917	Hooper3		
Bay36	1978	Rice*46	1947	T. Williams*32	1916	3 tied3		
Youkilis29			1946	T. Williams38	1915	Ruth4		
Ortiz35	1976	Rice25	1945	B. Johnson12	1914	Speaker4		
Ortiz*54	1975	Rice22	1944	B. Johnson17	1913	Hooper4		
Ortiz47	1974	Petrocelli, Yastrzemski15	1943	Doerr16	1912	Speaker**10		
Ramirez*43	1973	Fisk26	1942	T. Williams*36	1911	Speaker8		
Ramirez37	1972	Fisk22	1941	T. Williams*37	1910	J. Stahl*10		
Ramirez33	1971	R. Smith30	1940	Foxx36	1909	Speaker7		
Ramirez41	1970	Yastrzemski40	1939	Foxx*35	1908	Gessler3		
Everett34	1969	Petrocelli, Yastrzemski40	1938	Foxx50	1907	Ferris4		
O'Leary28	1968	Harrelson35	1937	Foxx36	1906	C. Stahl4		
Vaughn40	1967	Yastrzemski**44	1936	Foxx41	1905	Ferris6		
Vaughn35	1966	T. Conigliaro28	1935	Werber14	1904	Freeman7		
Vaughn44	1965	T. Conigliaro*32	1934	Werber11	1903	Freeman*13		
Vaughn39	1964	Stuart33			1902	Freeman11		
Vaughn26	1963	Stuart42	1932	Jolley18	1901	Freeman12		
Vaughn29	1962	Malzone21	1931	Webb14				
Brunansky15	1961	Geiger18	1930	Webb16				
J. Clark28	1960	T. Williams29	1929	Rothrock6	1			
	Bogaerts, Devers 11 J.D. Martinez 36 J.D. Martinez 43 Betts 24 Ortiz 38 Ortiz 37 Ortiz 35 Ortiz 30 Saltalamacchia 25 Ellsbury 32 Ortiz 32 Bay 36 Youkilis 29 Ortiz 35 Ortiz 35 Ortiz 35 Ortiz 34 Ramirez 35 Ortiz 47 Ramirez 47 Ramirez 47 Ramirez 43 Ramirez 37 Ramirez 41 Everett 34 O'Leary 28 Vaughn 40 Vaughn 35 Vaughn 44 Vaughn 39 Vaughn 39 Vaughn 39 Vaughn 29 Vaughn 29 Brunansky 15	Bogaerts, Devers11 1989 J.D. Martinez	Bogaerts, Devers 11 1989 Esasky 30 J.D. Martinez 36 1988 Greenwell 22 J.D. Martinez 43 1987 Evans 34 Betts 24 1986 Baylor 31 Ortiz 38 1985 Evans 29 Ortiz 37 1984 Armas *43 Ortiz 35 1983 Rice 33 Saltalamacchia 25 1981 Evans 32 Siltalamacchia 25 1981 Evans 32 Soltalamacchia 25 1981 Evans 32 Ortiz	Bogaerts, Devers .11 1989 Esasky .30 1958 J.D. Martinez .36 1988 Greenwell .22 1957 J.D. Martinez .43 1987 Evans .34 1956 Betts .24 1986 Baylor .31 1955 Ortiz .38 1985 Evans .29 1954 Ortiz .37 1984 Armas *43 1953 Ortiz .35 1983 Rice *39 1952 Saltalamacchia .25 1981 Evans .32 1950 Griz .32 1980 T. Perez .25 1949 Ortiz .32 1979 Lynn, Rice .39 1948 Bay .36 1978 Rice *46 1947 Youkilis .29 1977 Rice .25 1945 Ortiz .35 1976 Rice .25 1945 Ortiz	Bogaerts, Devers 11 1989 Esasky 30 1958 Jensen 35 J.D. Martinez 36 1988 Greenwell 22 1957 T. Williams 38 J.D. Martinez 43 1986 Baylor 31 1955 T. Williams 24 Betts 24 1986 Baylor 31 1955 T. Williams 29 Ortiz 37 1984 Armas 43 1955 Gernert 21 Ortiz 35 1983 Rice *39 1952 Gernert 21 Ortiz 30 1982 Evans 32 1951 T. Williams 30 Saltalamacchia 25 1981 Evans 32 1950 Dropo 34 Ellsbury 32 1980 T. Perez 25 1949 T. Williams *43 Ortiz 32 1977 Rice *39 1948 V. Stephens 29 Bay	Bogaerts, Devers .11 1989 Esasky .30 1958 Jensen .35 1927 J.D. Martinez .36 1988 Greenwell .22 1957 T. Williams .38 1926 J.D. Martinez .43 1987 Evans .34 1956 T. Williams .24 1925 Betts .24 1986 Baylor .31 1955 T. Williams .28 1924 Ortiz .38 1985 Evans .29 1954 T. Williams .29 1923 Ortiz .37 1984 Armas *43 1953 Gernert .21 1922 Ortiz .35 1983 Rice *39 1952 Gernert .21 1922 Ortiz .35 1982 Evans .32 1951 T. Williams .30 1920 Saltalamacchia .25 1981 Evans **22 1950 Dropo .34 1919		

Annual Batting Leaders, Continued

RUNS SCORED

			110115				
	Devers101		Boggs, Burks89				Flagstead84
2020	Bogaerts, Verdugo36	1989	Boggs**113		Runnels103		Flagstead63
	Betts*135	1988	Boggs*128	1957	Piersall103	1926	Rigney71
2018	Betts**129	1987	Evans109	1956	Klaus, Piersall91	1925	Flagstead84
2017		1986	Boggs107	1955	Goodman100	1924	Flagstead106
2016	Betts122	1985	Evans110	1954	T. Williams93	1923	Burns91
2015	Betts92	1984	Evans*121	1953	Piersall76	1922	Pratt73
2014	Pedroia72	1983	Boggs100	1952	DiMaggio81	1921	Leibold88
2013	Ellsbury92	1982	Evans122	1951	DiMaggio*113	1920	Hooper91
2012	Pedroia81	1981	Evans84	1950	DiMaggio*131	1919	Ruth*103
2011	Ellsbury119	1980	Burleson89	1949	T. Williams*150	1918	Hooper81
	Scutaro92	1979	Rice117	1948	DiMaggio127	1917	Hooper89
2009	Pedroia*115	1978	Rice121	1947	T. Williams*125	1916	Hooper75
	Pedroia*118	1977	Fisk106	1946	T. Williams*142	1915	Speaker108
2007	Ortiz116	1976	Fisk, Lynn76	1945	Lake81	1914	Speaker100
2006	Ortiz115	1975	Lynn*103	1944	B. Johnson106	1913	Hooper100
2005	Ortiz119	1974	Yastrzemski*93	1943	Doerr78	1912	Speaker136
2004	Damon123	1973	T. Harper92	1942	T. Williams*141	1911	Hooper93
2003	Garciaparra120	1972	T. Harper92	1941	T. Williams*135	1910	Speaker92
2002	Damon118	1971	R. Smith85	1940	T. Williams*134	1909	Lord86
2001	T. Nixon100	1970	Yastrzemski*125	1939	T. Williams131	1908	McConnell77
2000	Garciaparra104	1969	Yastrzemski96	1938	Foxx139	1907	D. Sullivan73
	Offerman107	1968	Yastrzemski90	1937	Foxx111	1906	Parent67
1998	Valentin113	1967	Yastrzemski*112	1936	Foxx130	1905	Burkett78
1997	Garciaparra122	1966	Foy97	1935	Almada85	1904	Collins, Parent85
1996	Vaughn118	1965	T. Conigliaro82	1934	Werber129	1903	Dougherty*107
1995	Valentin108	1964	Bressoud86	1933	R. Johnson88	1902	C. Stahl92
1994	Vaughn65	1963	Yastrzemski91	1932	R. Johnson70	1901	J. Collins109
1993	Vaughn86	1962	Yastrzemski99	1931	Webb96		
1992	Reed64	1961	Schilling87	1930	Oliver86		
1991	Boggs93			1929	Rothrock70		
	-						

RUNS BATTED IN

RUNS BATTED IN									
2021	Devers113	1990	Burks89	1959	Jensen*112	1928	Regan75		
	Devers43		Esasky108		Jensen*122		Flagstead69		
2019	Bogaerts117	1988	Greenwell119	1957	Jensen, Malzone103	1926	Jacobson, Todt69		
2018	J.D. Martinez*130	1987	Evans123	1956	Jensen97	1925	Todt75		
2017	Betts102	1986	Rice110	1955	Jensen**116	1924	Veach99		
2016	Ortiz**127	1985	Buckner110	1954	Jensen117	1923	Burns82		
2015	Ortiz108	1984	Armas*123	1953	Kell73	1922	Pratt86		
2014	Ortiz104	1983	Rice**126	1952	Gernert67	1921	Pratt102		
2013	Ortiz103	1982	Evans98	1951	T. Williams126	1920	Hendryx73		
2012	González86	1981	Evans71	1950	Dropo, Stephens**144	1919	Ruth*114		
2011	González117	1980	T. Perez105	1949	Stephens, Williams159	1918	Ruth66		
2010	Beltré, Ortiz102	1979	Rice130	1948	V. Stephens137	1917	Du. Lewis65		
2009	Bay119	1978	Rice*139	1947	T. Williams*114	1916	Gardner62		
2008	Youkilis115	1977	Rice114	1946	T. Williams123	1915	Du. Lewis76		
2007	Lowell120	1976	Yastrzemski102	1945	B. Johnson74	1914	Speaker90		
	Ortiz*137	1975	Lynn105	1944	B. Johnson106		Du. Lewis90		
2005	Ortiz*148		Yastrzemski79		Tabor85	1912	Du. Lewis109		
2004	Ortiz139		Yastrzemski95	1942	T. Williams*137	1911	Du. Lewis86		
2003	Garciaparra105	1972	Petrocelli75	1941	T. Williams120		J. Stahl77		
2002	Garciaparra120		R. Smith96	1940	Foxx119	1909	Speaker77		
2001	Ramirez125		T. Conigliaro116	1939	T. Williams*145		Gessler63		
2000	Everett108		Yastrzemski111		Foxx*175		Unglaub62		
1999	Garciaparra104		Harrelson*109		Foxx127		C. Stahl51		
1998	Garicaparra122		Yastrzemski*121		Foxx143	1905	J. Collins65		
1997			T. Conigliaro93		Cronin95		Freeman84		
	Vaughn143		Mantilla92		R. Johnson119		Freeman*104		
	Vaughn**126		Stuart114		R. Johnson95		Freeman*121		
	Vaughn82		Stuart*118		Jolley99	1901	Freeman114		
	Vaughn101		Malzone95		Webb103				
	Brunansky74		Malzone87		Webb66				
1991	J. Clark87	1960	Wertz103	1929	Scarritt71				

Annual Batting Leaders, Continued

HITS

2021	Devers165	1990	Boggs187	1959	Runnels176	1928	Mver168
	Verdugo61		Boggs205		Malzone185		Myer135
	Devers201		Boggs214		Malzone185		Todt153
2018	J.D. Martinez188		Boggs200		Jensen182	1925	Flagstead160
	Betts166		Boggs207	1955	Goodman176		Wambsganss174
2016	Betts214		Boggs*240		Jensen160	1923	Burns181
2015	Bogaerts196		Boggs203	1953	Goodman161	1922	Pratt183
2014	Pedroia153		Boggs210	1952	Goodman157	1921	McInnis179
2013	Pedroia193	1982	Evans, Remy178	1951	DiMaggio189	1920	Hooper167
2012	Pedroia163	1981	Lansford134	1950	DiMaggio193	1919	E. Scott141
2011	González**213	1980	Burleson179	1949	T. Williams194	1918	Hooper137
2010	Beltré189	1979	Rice201	1948	T. Williams188	1917	Du. Lewis167
2009	Ellsbury188	1978	Rice*213		Pesky*207	1916	Hooper156
2008	Pedroia**213	1977	Rice206	1946	Pesky*208	1915	Speaker176
2007	Lowell191	1976	Rice164	1945	B. Johnson148	1914	Speaker*193
2006	Loretta181	1975	Lynn175	1944	B. Johnson170	1913	Speaker190
2005	Damon197	1974	Yastrzemski155	1943	Doerr163	1912	Speaker222
2004	Damon189	1973	Yastrzemski160	1942	Pesky*205	1911	Speaker167
2003	Garciaparra198	1972	T. Harper141	1941	T. Williams185	1910	Speaker183
2002	Garciaparra197	1971	R. Smith175	1940	Cramer**200	1909	Speaker168
2001	Ramirez162	1970	Yastrzemski186	1939	T. Williams185	1908	Lord145
2000	Garciaparra197	1969	R. Smith168		Vosmik*201	1907	Congalton142
1999	Garciaparra190		Yastrzemski162	1937	Cronin175	1906	C. Stahl170
1998	Vaughn205	1967	Yastrzemski*189	1936	Foxx198	1905	Burkett147
1997	Garciaparra*209	1966	Yastrzemski165	1935	Almada176	1904	Parent172
1996	Vaughn207	1965	Yastrzemski154	1934	Werber200	1903	Dougherty*195
1995	Vaughn165	1964	Stuart168	1933	R. Johnson151	1902	Freeman174
1994	Vaughn122	1963	Yastrzemski*183	1932	Jolley164	1901	J. Collins185
1993	Greenwell170	1962	Yastrzemski191	1931	Webb196		
1992	Reed136	1961	Schilling167	1930	Oliver189		
1991	Boggs181	1960	Runnels169	1929	Scarritt159		

STOLEN BASES

STOLEN BASES							
2021	Vázquez8	1990	Burks9	1959	Jensen20	1928	Myer*30
2020	Bogaerts8	1989	Burks21	1958	Piersall12	1927	Flagstead12
2019	Betts16	1988	Burks25	1957	Piersall14	1926	Haney*13
2018	Betts30	1987	Burks27	1956	Jensen11	1925	Ezzell, Prothro9
2017	Betts26	1986	Barrett15	1955	Jensen16	1924	Wambsganss14
2016	Betts26	1985	Buckner18	1954	Jensen*22	1923	McMillan13
2015	Betts21	1984	Gutierrez12	1953	Piersall11	1922	Menosky9
2014	Holt12	1983	Remy11	1952	Throneberry16	1921	S. Collins15
2013	Ellsbury*52	1982	Remy16		Goodman7	1920	Menosky23
2012	Pedroia20	1981	Lansford15	1950	DiMaggio*15	1919	Hooper23
2011	Ellsbury39	1980	Remy14	1949	DiMaggio9	1918	Hooper24
	Kalish10	1979	Remy14	1948	DiMaggio10	1917	Hooper21
2009	Ellsbury*70	1978	Remy30	1947	Pesky12	1916	Hooper27
	Ellsbury*50	1977	Burleson13	1946	DiMaggio10	1915	Speaker29
2007	Lugo33	1976	Burleson, Lynn14	1945	Metkovich19	1914	Speaker42
2006	Crisp22	1975	Lynn, Rice10	1944	Metkovich13	1913	Speaker46
2005	Damon18	1974	T. Harper28	1943	Fox22	1912	Speaker52
2004	Damon19	1973	T. Harper*54	1942	DiMaggio16	1911	Hooper38
2003	Damon30	1972	T. Harper25	1941	Tabor17	1910	Hooper40
2002	Damon31	1971	Griffin, Smith11	1940	Tabor14	1909	Lord36
2001	Everett9	1970	Yastrzemski23	1939	Tabor16	1908	McConnell31
2000	Everett11	1969	Yastrzemski15	1938	Chapman13	1907	He. Wagner20
1999	Offerman18		Foy26		Chapman27	1906	Parent16
1998	Da. Lewis29	1967	R. Smith16		Werber23		Parent25
	Garciaparra22		Tartabull11		Werber*29		Parent20
1996	Frye18	1965	L. Green, Jones8	1934	Werber*40	1903	Dougherty35
	Valentin20		Jones, Yastrzemski 6		Werber15		C. Stahl24
	O. Nixon42		Geiger9		R. Johnson13	1901	Dowd33
	Fletcher16				Rothrock13		
	Reed7		Geiger16		Oliver, Reeves6		
1991	Greenwell15	1960	Runnels, Stephens5	l 1929	Rothrock23	I	

Annual Batting Leaders, Continued

DOUBLES

2021	Martinez42	1990	Reed**45	1959	Malzone34	1928	Flagstead41
2020	Devers, Verdugo, Martinez 16	1989	Boggs*51	1958	Runnels32		Regan37
2019	Devers*54	1988	Boggs*45	1957	Malzone31	1926	Jacobson36
2018	Betts47	1987	Boggs40	1956	Piersall*40	1925	Flagstead38
2017	Betts46	1986	Boggs47	1955	Goodman31	1924	Wambsganss41
2016	Ortiz*48	1985	Buckner46	1954	3 tied25	1923	Burns47
2015	Betts42	1984	Evans37	1953	Kell41	1922	Pratt44
2014	Pedroia33	1983	Boggs44	1952	Goodman27	1921	Pratt36
2013	Pedroia42	1982	Evans37	1951	DiMaggio, Goodman34	1920	Hooper, Schang30
2012	Pedroia39	1981	Lansford23	1950	V. Stephens34	1919	Ruth34
2011	Ellsbury46	1980	Evans37	1949	T. Williams*39	1918	Hooper, Ruth26
2010	Beltré*49	1979	Lynn42	1948	T. Williams*44	1917	Du. Lewis29
	Pedroia48	1978	Fisk39	1947	T. Williams40	1916	Lewis, Walker29
2008	Pedroia*54	1977	Burleson36	1946	Pesky43	1915	Du. Lewis31
2007	Ortiz52	1976	Evans34	1945	Newsome30	1914	Speaker*46
2006	Lowell47	1975	Lynn*47	1944	B. Johnson40	1913	Speaker35
2005	Ortiz40	1974	Yastrzemski25	1943	Doerr32	1912	Speaker*53
2004	Ortiz47	1973	Cepeda, Yastrzemski25	1942	DiMaggio36	1911	Speaker34
2003	Mueller45	1972	T. Harper29	1941	Cronin38	1910	Du. Lewis29
2002	Garciaparra**56	1971	R. Smith*33	1940	T. Williams43	1909	Speaker26
2001	Ramirez33	1970	R. Smith32	1939	T. Williams44	1908	Lord15
2000	Garciaparra51	1969	Petrocelli32	1938	Cronin*51	1907	Ferris25
1999	Garciaparra42	1968	R. Smith*37	1937	Cronin40	1906	Ferris25
1998	Valentin44	1967	Yastrzemski31	1936	McNair36	1905	J. Collins25
1997	Valentin*47	1966	Yastrzemski*39	1935	Cronin37	1904	J. Collins33
1996	Jefferson30	1965	Yastrzemski**45	1934	R. Johnson43	1903	Freeman39
1995	Valentin37	1964	Bressoud41	1933	Cooke35	1902	Freeman38
1994	Valentin26	1963	Yastrzemski*40	1932	Pickering28	1901	J. Collins42
1993	Valentin40	1962	Yastrzemski43	1931	Webb*67		
1992	Brunansky31	1961	Yastrzemski31	1930	Regan35		
1991	Boggs, Reed42	1960	Malzone30	1929	Todt38		

TRIPLES								
2021	Dalbec5	1990	Burks8	1959	Runnels6	1928	Taitt14	
2020	Pillar3	1989	Boggs7	1958	Piersall, Runnels5	1927	Myer11	
2019	Benintendi, Betts5	1988	Greenwell8	1957	Malzone, Piersall5	1926	Todt12	
2018	Benintendi6	1987	Owen7	1956	Jensen**11	1925	Todt13	
2017	Bogaerts6	1986	Armas, Barrett4	1955	Jensen6	1924	Harris, Veach9	
2016	Bradley Jr7	1985	Armas, Gedman5	1954	Agganis8	1923	J. Harris11	
2015	Betts8	1984	Evans8		Piersall9	1922	J. Harris9	
2014	Holt5	1983	Boggs7	1952	Evers, Vollmer4	1921	S. Collins12	
2013	Drew, Ellsbury8	1982	Evans7	1951	Pesky6	1920	Hooper17	
2012	Pedroia3		Evans4		DiMaggio, Doerr**11	1919	Ruth12	
2011	Crawford7		Rice6		Doerr9		Hooper13	
	Youkilis5		Hobson7		V. Stephens8		Hooper11	
	Ellsbury**10		Rice*15		Doerr10		Hooper, Walker11	
	Ellsbury7		Rice15		Doerr9		Hooper13	
2007			Lynn, Rice8		Johnson, McBride7		Gardner19	
	7 tied2		Lynn7		Doerr10		Speaker22	
	Damon6		Evans8		Lupien9		Gardner18	
	Damon6		R. Miller7		Pesky9		Speaker13	
	Garciaparra13		Fisk**9		Finney10		J. Stahl16	
2002	Damon*11		Kennedy5		Finney15		Speaker13	
2001			R. Smith7		T. Williams11		Gessler14	
	T. Nixon8		R. Smith7		Foxx9		Unglaub13	
1999			R. Smith5		Chapman, Cramer11		Ferris13	
	Garciaparra, O'Leary 8		G. Scott7		Foxx, Kroner8		Ferris16	
1997			Foy8		Cronin14		Freeman, Stahl19	
1996			L. Green6		Johnson, Werber10		Freeman20	
	O'Leary6				Cooke10		Freeman19	
	S. Cooper4		Clinton7		Olson6	1901	Collins, Stahl16	
	Greenwell6		Clinton**10	1931	Oliver5			
	Boggs4		Geiger, Yastrzemski6					
1991	Greenwell6	1960	Buddin, Clinton5	1929	Scarritt17	I		

RBI History

Most Career 100-RBI Seasons

No.	PLAYER	YEARS	No.	PLAYER	YEARS	No.	PLAYER	YEARS
10	Ortiz	2003-07, 10, 13-16	6	Foxx	1936-41	4	Evans	1984, 87-89
9	T. Williams	1939-42, 46-49, 51	5	Yastrzemski	1967, 69-70, 76-77	3	V. Stephens	1948-50
8	Rice	1975, 77-79, 83-86	5	Jensen	1954-55, 57-59	3	Cronin	1937, 39-40
6	Ramirez	2001-06	4	Garciaparra	1998-99, 2002-03	3	Freeman	1901-03
6	Doerr	1940, 42, 46, 48-50	4	Vaughn	1993, 95-96, 98			

Red Sox 30-RBI Months (Since 1970)

YEAR	MONTH	PLAYER	RBI	YEAR	MONTH	PLAYER	RBI
2019	July	Rafael Devers	34	1989	Aug.	Nick Esasky	35
2011	May	Adrián González	31	1988	June	Mike Greenwell	31
2009	May	Jason Bay	30	1987	Aug.	Dwight Evans	31
2006	July	David Ortiz	35	1984	June	Tony Armas	30
2005	Aug.	David Ortiz	30	1983	Aug.	Jim Rice	32
2004	June	David Ortiz	31	1980	Sept.	Jim Rice	31
2002	Sept.	Manny Ramirez	30	1978	Aug.	Jim Rice	33
2001	April	Manny Ramirez	31	1978	May	Jim Rice	33
1999	May	Nomar Garciaparra	33	1977	Sept.	Carlton Fisk	35
1998	July	Nomar Garciaparra	33	1975	June	Fred Lynn	32
1995	Aug.	John Valentin	31	1973	Sept.	Carl Yastrzemski	30
1992	July	Tom Brunansky	32	1970	Sept.	Tony Conigliaro	32

NOTE: Ted Williams holds the club record for RBI in a month with 41 in May 1942 (28 G). He also had 40 RBI in June 1950 (29 G). Clyde Vollmer is the only other Red Sox player to reach 40 in a month with 40 in July 1951 (29 G).

Most RBI in One Game

RBI	PLAYER	DATE	OPP.	RBI	PLAYER	DATE	OPP.
10	Nomar Garciaparra	5/10/1999	vs. SEA	9	Jim Tabor	7/4/1939	at PHA (G2)
10	Fred Lynn	6/18/1975	at DET	8	Mookie Betts^	7/2/2017	at TOR
10	Norm Zauchin	5/27/1955	vs. WAS	8	Mookie Betts	8/14/2016	vs. ARI
10	Rudy York	7/27/1946	at STL	8	Nomar Garciaparra	7/23/2002	vs. TB (G1)
9	Bill Mueller	7/29/2003	at TEX	8	Bobby Doerr	6/8/1950	vs. STL
9	Mike Greenwell*	9/2/1996	at SEA (10)	8	Ted Williams	7/14/1946	vs. CLE (G1)
9	Jackie Jensen	8/2/1956	at DET	8	Jimmie Foxx	9/7/1938	vs. NYY (6)

^{*}ML record for a player who drove in all his team's runs in a single game ^Tied for ML record for most RBI as a leadoff hitter

Most Consecutive Games with at least One RBI (Since 1920)

most consecutive dumes with at least one RBI (Since 1920)						
PLAYER	GAMES	RBI	YEAR	DATES		
Ted Williams	12	18	1942	8/31-9/13		
Joe Cronin	12	19	1939	6/27-7/9		
Ted Williams	11	21	1950	5/30 (G1)-6/10		
Manny Ramirez	10	12	2002	9/14-24		
Dwight Evans	10	18	1989	9/15-26		
Butch Hobson	10	21	1978	4/14-23		
Mike Higgins	10	16	1938	8/30-9/6		
Joe Cronin	10	14	1935	8/7 (G1)-17 (G1)		
Roy Johnson	10	16	1934	7/6-16 (G2)		
Joe Harris	10	13	1924	5/14-24		

Walk-off RBI Leaders (Since 1916)

Rank RBI	Rank	RBI	Rank	RBI	Rank	RBI
1. Ortiz 17	T8. Foxx	8	T15. Malzone	6	T19. Goodman.	5
2. Yastrzemski 14	T8. Fisk	8	T15. Cronin	6	T19. Smith	5
T3. Jensen 11	T10. Williams .	7	T15. White	6	T19. Varitek	5
T3. Doerr11	T10. Ferrell	7	T15. Boggs	6	T19. DiMaggio.	5
T5. Evans 9	T10. Petrocelli	7	T19. Garciaparra	15	T19. Youkilis	5
T5. Stephens 9	T10. O'Leary	7	T19. Vaughn	5		
T5 Rice 9	T10 Piersall	7	T19 Finney	5		

Miscellaneous Batting

Hitting for the Cycle

PLAYER	DATE/OPP.
Brock Holt 10/8/20	18 at NYY (ALDS G3)*
Mookie Betts	
Brock Holt	. 6/16/2015 vs. ATL
John Valentin	. 6/6/1996 vs. CWS
Scott Cooper	4/12/1994 at KC
Mike Greenwell	.9/14/1988 vs. BAL
Rich Gedman	.9/18/1985 vs. TOR
Dwight Evans 6/2	28/1984 vs. SEA (11)

PLAYER	DATE/OPP.
Fred Lynn	.5/13/1980 vs. MIN
Bob Watson	9/15/1979 at BAL
Carl Yastrzemski 5	/14/1965 vs. DET (10)
Lou Clinton 7/13	/1962 at KCA (15)**
Bobby Doerr	5/13/1947 vs. CWS
Ted Williams7/	21/1946 (G2) vs. STL
Bob Johnson	7/6/1944 vs. DET
Bobby Doerr5/	17/1944 (G2) vs. STL

PLAYER	DATE/OPP.
Leon Culberson	7/3/1943 at CLE
Joe Cronin	8/2/1940 at DET
	19/1934 (G1) at DET
Roy Carlyle 7/2	1/1925 (G1) at CWS
Tris Speaker	6/9/1912 at STL
Patsy Dougherty	7/29/1903 vs. NY
Buck Freeman	6/21/1903 at CLE

200-Hit Seasons

RAN	IK/PLAYER	HITS, YEAR
1.	Boggs	*240, 1985
2.	Speaker	222, 1912
3.	Betts	214, 2016
	Boggs	214, 1988
5.	González	+213, 2011
	Pedroia	+213, 2008
	Rice	*213, 1978
8.	Ellsbury	212, 2011
9.		
		⊥tied for AL lead

*led AL +tied for AL lead

RAN	IK/PLAYER	HITS, YE	٩R
10.	Garciaparra	*209, 19	97
11.	Pesky	*208, 19	46
12.	Vaughn	207, 19	96
	Boggs	207, 19	86
	Pesky		
15.	Rice	206, 19	77
16.	Vaughn	205, 19	98
	Boggs	205, 19	89
	Pesky		

RAN	IK/PLAYER	HITS, YEAR
19.	Boggs	203, 1984
20.	Devers	201, 2019
	Pedroia	201, 2016
	Buckner	201, 1985
	Rice	201, 1979
	Vosmik	201, 1938
25.	Boggs	200, 1987
	Rice	200, 1986
	Cramer	+200, 1940
	Werber	200 1934

20-Game Hitting Streaks

RAN	IK/PLAYER	G	YEAR(S)	RAN	IK/PLAYER	G	YEAR(S)	RAN	K/PLAYER	G	YEAR(S)
1.	DiMaggio	34	1949		Boggs	25	1987	31.	Garciaparra	21	2000-01
2.	Garciaparra	30	1997		Metkovich	25	1944		Greenwell	21	1989
	Speaker	30	1912	18.	Garciaparra	24	1998		Rice	21	1980
4.	Bradley Jr.	29	2016	19.	Youkilis	23	2007		Doerr	21	1943
	Damon	29	2005		Bressoud	23	1963-64	35.	Walker	20	2003
6.	Boggs	28	1985		T. Williams	23	1941		Boggs	20	1986
7.	D. Ortiz	27	2012-13		Myer	23	1928		Easler	20	1984
	Ramirez	27	2006		Burns	23	1922		Lynn	20	1979
	DiMaggio	27	1951		Pratt	23	1922		Lynn	20	1975
10.	Bogaerts	26	2016	25.	Ellsbury	22	2009		Jolley	20	1932
	Garciaparra	26	2003		Ramirez	22	2002-03		Boone	20	1925
	Pesky .	26	1947		Jefferson	22	1997		Ruth	20	1919
	Freeman	26	1902		Doyle	22	1975		Speaker	20	1912
14.	Pedroia	25	2011		DiMaggio	22	1942		Speaker	20	1912
	V. Martinez	25	2009		Speaker	22	1913		•		

20-Homer, 20-Steal Seasons

YEAR	PLAYER	POS.	HR	SB	YEAR	PLAYER	POS.	HR	SB
2018	Mookie Betts	RF	32	30	1997	Nomar Garciaparra	SS	30	22
2017	Andrew Benintendi	LF	20	20	1995	John Valentin	SS	27	20
2017	Mookie Betts	RF	24	26	1987	Ellis Burks	CF	20	27
2016	Mookie Betts	RF	31	26	1970	Carl Yastrzemski	1B	40	23
2011	Jacoby Ellsbury	CF	32	39	1959	Jackie Jensen	RF	28	20
2011	Dustin Pedroia	2B	21	26	1954	Jackie Jensen	RF	25	22

NOTE: Jacoby Ellsbury (2011) and Mookie Betts (2018) are the only Red Sox players to reach 30 homers and 30 steals in a season.

Triple Crown Winners

PLAYER	SEASON	HR	RBI	AVG
Ted Williams	1942	36	137	.356
Ted Williams	1947	32	114	.343
Carl Yastrzemski	1967	44	121	.326

NOTES: Ted Williams is the only player to win the AL Triple Crown multiple times. After Carl Yastrzemski in 1967, it would be another 45 years before a player won the Triple Crown (Miguel Cabrera in 2012).



^{*}Marks the only cycle in MLB postseason history

^{**}Hit for cycle in 9 innings

Miscellaneous Batting, Continued

Red Sox with 30 or More Steals in a Season

Rank/Player	SB	Year	Rank/Player	SB	Year	Rank/Player	SB	Year
1. Ellsbury	*70	2009	11. Ellsbury	39	2011	21. Betts	30	2018
2. Harper	*54	1973	12. Hooper	38	1911	Damon	30	2003
3. Ellsbury	*52	2008	13. H. Lord	36	1909	Remy	30	1978
Speaker	52	1912	14. Speaker	35	1910	Myer	*30	1928
5. Ellsbury	*50	2008	Speaker	35	1909	,		
6. Speaker	46	1913	Dougherty	35	1903	*Led the AL		
7. O. Nixon	42	1994	17. Lugo	33	2007			
Speaker	42	1914	Dowd	33	1901			
9. Werber	*40	1934	19. Damon	31	2002			
Hooper	40	1910	McConnell	31	1908			

Career Pinch-Hit Leaders

Rank/Player	н	Rank/Player	Н	Rank/Player	Н	Rank/Player	Н
 D. Jones 	55	5. Cronin	29	9. G. Stephens	24	13. Geiger	22
R. Miller	49	Henricksen	29	10. Finney	23	14. L. Green	21
R. Nixon	42	Varitek	29	Gedman	23	15. Spence	20
T. Williams	33	8. Rothrock	27	P. Green	23	Tartabull	20

Pitchers Batting Since DH Rule (Non-Interleague Games)

DATE/OPP.	PITCHER	RESULT	DATE/OPP.	PITCHER	RESULT
8/12/2012 at CLE	Clayton Mortensen	SO (swing)	8/13/1985 vs. KC	Tim Lollar-PH	Line out (L-5)
7/31/2000 at SEA	Hipolito Pichardo	SO (called)	7/29/1980 at KC	Dick Drago	Ground out (6-3)
6/28/2000 vs. BAL	Tim Wakefield-PH	Sac. bunt	7/25/1979 vs. OAK	Joel Finch	Fly out (F-9)
6/28/2000 vs. BAL	Pete Schourek-PH	Single CF	7/5/1976 vs. CHW	Luis Tiant	SO (swinging)
5/13/2000 at BAL	Derek Lowe	SO (called)	6/17/1976 at OAK	Dick Pole	Ground out (1-3)
4/22/1998 at DET	Tim Wakefield-PH	Sac. bunt	5/21/1976 at NYY	Jim Willoughby	Fly out (F-8)
5/23/1996 vs. SEA	Roger Clemens	Single CF	7/12/1975 vs. TEX	Luis Tiant	Fly out (F-9)
8/12/1986 at KC (G2)	Tim Lollar-PH	Single CF			• • •

Red Sox Consecutive Innings Streaks

INNINGS	PLAYER	FROM		THROUGH
3,873	Candy LaChance	5/23/1902 (1st inn.)	_	4/28/1905 (9th inn.)
2,935	Buck Freeman	7/29/1901 (1st inn.)	_	9/9/1903-G1 (3rd inn.)
2.726	Frank Malzone	6/12/1958 (1st inn.)	_	6/7/1960 (9th inn.)

NOTE: Thanks to Trent McCotter of SABR for this research.

Red Sox Consecutive Games Played Streaks

GAMES	PLAYER	FROM		THROUGH
832	Everett Scott*	6/20/1916	_	10/2/1921
535	Buck Freeman	7/27/1901	_	6/6/1905
475	Frank Malzone	5/21/1957	_	6/7/1960
448	Candy LaChance	4/19/1902	_	4/28/1905
413	Freddy Parent	4/26/1901	_	9/25/1903
408	Freddy Parent	5/23/1904	_	9/4/1906
380	Dwight Evans	10/4/1980	_	8/6/1983
360	Vern Stephens	4/19/1948	_	8/28/1950
352	Bobby Doerr	7/19/1942	_	8/22/1944
350	Carl Yastrzemski	7/27/1968	_	8/21/1970

^{*}Overall Scott played in 1,307 consecutive games, including 4/12/22-5/5/25 with the Yankees.

Home Run Records

Most Home Runs in a Game (Team)

HR	DATE	OPP.	PLAYERS	SCORE
8	9/4/2013	vs. DET	Napoli, Lavarnway, Nava, Middlebrooks, Ortiz (2), Ellsbury, Drew	20-4
8	7/4/1977	vs. TOR	Lynn (2), Scott (2), Carbo, Hobson, Rice, Yastrzemski	9-6
7	7/4/2003	at NYY	Mueller (2), Ortiz (2), Varitek (2), Ramirez	10-3
7	7/23/2002 (G1)	vs. TB	Garciaparra (3), Ramirez (2), Damon, Nixon	22-4
7	7/24/1999	at DET	Nixon (3), Garciaparra (2), Daubach, O'Leary	11-4
7	6/8/1950	vs. STL	Doerr (3), Dropo (2), Williams (2)	29-4

NOTE: Boston has hit 6 homers in a game 26 times, last on 7/19/21 at TOR

Most Home Runs in an Inning

HR	DATE	OPP.	INN.	PLAYERS
4	5/20/2009	vs. TOR	5	Varitek, Ortiz, Bay, Lowell
4	4/22/2007	vs. NYY	3	Ramirez, Drew, Lowell, Varitek*
4	7/23/2002 (G1)	vs. TB	3	Damon, Garciaparra, Ramirez, Garciaparra
4	7/3/2000	at MIN	4	Everett, O'Leary, Varitek, Burkhart
4	7/18/1998	at DET	4	Sadler, Lewis, Garciaparra, Vaughn
4	5/31/1980	vs. MIL	4	Stapleton, Perez, Fisk, Hobson
4	7/4/1977	vs. TOR	8	Lynn, Rice, Yastrzemski, Scott
4	6/17/1977	vs. NYY	1	Burleson, Lynn, Fisk, Scott
4	8/26/1957	at KCA	7	Zauchin, Lepcio, Piersall, Malzone
4	5/22/1957	vs. CLE	6	Mauch, Williams, Gernert, Malzone
4	9/24/1940 (G1)	at PHA	6	Williams, Foxx, Cronin, Tabor
**: **				

Tied a ML record with 4 consecutive home runs in an inning

Single-Season Multi-Homer Game Leaders

Ran	k/Player G	Year	Rank/	Player	G	Year	Rank/Player G	Year
1.	Foxx10	1938	5. (Ortiz	6	2014	Armas 6	1983
2.	Ortiz9	2005	(Ortiz	6	2006	Rice 6	1983
3.	Ramirez 7	2002	(Ortiz	6	2003		
	Rice 7	1977	١ ١	/aughn	6	1996		

Career Multi-Homer Game Leaders

Ran	k/Player G	Ran	k/Player	G	Ran	k/Player	G	Rank	/Player	G
1.	D. Ortiz 49	7.	D. Evans	22	13.	Lynn	.12		Varitek	11
2.	T. Williams 37		Vaughn	22		Malzone	.12	20.	Devers	10
3.	Rice 35	9.	Garciaparra	17		G. Scott	.12		J.D. Martinez	10
4.	M. Ramirez 28	10.	Betts	16		R. Smith	.12		Armas	10
5.	Yastrzemski 27	11.	Doerr	14	17.	Fisk	.11			
6	Foxx 23	12.	V. Stephens	13		Valentin	11			

Red Sox to Hit 3 Home Runs in a Single Game

NOTE: No Red Sox player has ever hit as many as 4 HR in a game. There have been 34 3-HR games, accomplished by 25 different players

PLAYER GAME	PLAYER GAME	PLAYER GAME
J.D. Martinez 4/11/2021 at BAL	^Nomar Garciaparra7/23/2002 vs. TB	*Fred Lynn 6/18/1975 at DET
^Mookie Betts7/26/2019 vs. NYY	Jason Varitek 5/20/2001 at KC	*Joe Lahoud6/11/1969 at MIN
Steve Pearce8/2/2018 vs. NYY	*Trot Nixon 7/24/1999 at DET	^Ken Harrelson6/14/1968 at CLE
^Mookie Betts5/2/2018 vs. KC	Nomar Garciaparra 5/10/1999 vs. SEA	Ted Williams6/13/1957 at CLE
Mookie Betts4/17/2018 at LAA	Mo Vaughn5/30/1997 vs. NYY	Ted Williams5/8/1957 at CWS
Mookie Betts8/14/2016 vs. ARI	^Mo Vaughn 9/24/1996 vs. BAL	*Norm Zauchin 5/27/1955 vs. WAS
Hanley Ramirez7/20/2016 vs. SF	John Valentin 6/2/1995 vs. SEA	Clyde Vollmer 7/26/1951 vs. CWS
Mookie Betts 5/31/2016 at BAL	Jack Clark 7/31/1991 vs. OAK	Bobby Doerr 6/8/1950 vs. STL
Will Middlebrooks 4/7/2013 at TOR	^Tom Brunansky 9/29/1990 vs. TOR	Ted Williams7/14/1946 vs. CLE-G1
Dustin Pedroia6/24/2010 at COL	Jim Rice 8/29/1983 at TOR-G2	Jim Tabor*7/4/1939 at PHA-G2
	Jim Rice 8/29/1977 vs. OAK	
Bill Mueller7/29/2003 at TEX	Carl Yastrzemski 5/19/1976 at DET	* Rookie A HR in 3 straight PA

Opponents to Hit 3 Home Runs vs. the Red Sox in a Single Game

NOTE: No player has ever hit as many as 4 HR in a game vs. BOS. There have been 26 3-HR games, accomplished by 24 different players

PLAYER GAN	E PLAYER GAMI	PLAYER GAME
Adam Duvall9/2/2020 vs. A	L Mark McGwire 6/11/1995 vs. OA	Don Leppert4/11/1963 at WAS
Marcell Ozuna9/1/2020 vs. A	L Tim Raines4/18/1994 vs. CW	Bob Cerv8/20/1959 at KCA
Aaron Hicks7/1/2018 at N	Y Joe Carter5/28/1987 vs. CLI	Bobby Avila6/20/1951 vs. CLE
Mark Teixeira5/8/2010 vs. N	Y Joe Carter8/29/1986 vs. CLI	Sam Chapman8/15/1946 at PHA
Adam Lind 9/29/2009 vs. TO	R Ben Oglivie 5/14/1983 at MII	Mike Higgins 5/20/1940 at DET
Frank Thomas 9/17/2007 at TO	R Freddie Patek 6/20/1980 vs. CA	Ken Keltner5/25/1939 vs. CLE
Vernon Wells 5/30/2006 at TO	R Bill Freehan 8/9/1971 vs. DE	Pinky Higgins6/27/1935 at PHA
Roberto Alomar 4/26/1997 at B/	L Boog Powell 8/15/1966 vs. BA	Lou Gehrig6/23/1927 vs. NYY
Frank Thomas 9/15/1996 vs. CV	S Harmon Killebrew 9/21/1963 vs. MIN-G	

Home Run Records, Continued

Career Pinch-Hit Home Run Leaders

Ran	k/Player	HR	Rank/Player	HR	Rank/Player	HR
1.	T. Williams	7	Gedman	3	Spence	3
2.	Gomes	6	Hatteberg	3	B. Stanley	3
3.	Cronin	5	Holt	3	Varitek	3
4.	Wilber	4	C. Maxwell	3	Vollmer	3
5.	Carbo	3	Ortiz	3	15. 23 players	2

Single-Season Pinch-Hit Home Run Leaders

Ran	ık/Player HF	R Year	Rank/Player H	R Year	Rank/Player HR	Year
1.	Cronin	1943	Carp	2 2013	Ch. Schilling 2	1965
2.	Gomes	1 2013	Hatteberg	2 2000	Tillman 2	1962
	Wilber	1 1953	Cummings	2 1998	Repulski2	1960
4.	Carbo	3 1977	B. Stanley	2 1997	T. Williams 2	1953
	T. Williams	3 1957	Gedman	2 1984	Vollmer 2	1950
	C. Maxwell	3 1951	T. Perez	2 1982	Spence 2	1940
7.	Holt	2 2018	Kosco	2 1972	Reynolds2	1934
	Gomes	2014	Peters	1971	Jolley 2	1933

Pinch-Hit Grand Slams

PLAYER	DATE	OPP.	PITCHER	INN.	SCORE
Christian Arroyo	6/16/21	at ATL	A.J. Minter	7	10-8
Mike Carp	9/11/2013	at TB	Roberto Hernandez	10	7-3
Kevin Millar	6/7/2003	at MIL	Jayson Durocher	7	11-10
Shea Hillenbrand	5/4/2002	at TB	Victor Zambrano	9	7-5
Rich Gedman	8/10/1986	at DET	Willie Hernandez	8	8-6
Vic Wertz	8/25/1960	vs. CLE	Don Newcombe	4	10-6
Rip Repulski	5/10/1960	vs. CWS	Don Ferrarese	8	9-7
Vic Wertz	8/14/1959	at NYY	Ryne Duren	8	11-6
Charlie Maxwell	8/2/1951 (G2)	vs. STL	Satchel Paige	7	11-6
Clyde Vollmer	8/27/1950	vs. CLE	Al Benton	7	11-9

Career Grand Slam Leaders

Rank/Player	GS	Rank/Player	GS	Rank/Player	GS
1. T. Williams		7. Foxx	7 7 7 7	14. Bogaerts	5 5 5 5

NOTE: The Red Sox have hit a total of 397 grand slams, including 229 at Fenway Park and 3 at the Huntington Avenue Grounds.

Single-Season Grand Slam Leaders

Ran	k/Player (GS	Year	Rank/Player	GS	Year	Rank/Player	GS	Year
1.	Ruth	4	1919	Petrocelli	3	1972	Foxx	3	1940
2.	Bogaerts	3	2018	Yastrzemski	3	1969	Foxx	3	1938
	Napoli	3	2013	Stuart	3	1964	13. 51 players	2	
	Ramirez	3	2005	Wertz	3	1960			
	Vaughn	3	1995	T. Williams	3	1955			

Red Sox Hitting 2 Grand Slams in a Game (Team)

NOTE: The Red Sox have never hit 3 grand slams in a game. They own the major league record for most multi-slam games with 10.

GAME PLAYE	RS GAME	PLAYERS	GAME	PLAYERS
5/22/2008 vs. KC Drew, Lov	ell 6/10/19	87 at BAL Burks. Barrett	7/4/1939 at PHA-G2	Tabor (2)
//29/2003 at 1EX Iviueller	(2) 8/7/198	A vs. DFT-G1 Armas Ruckner	15/13/1934 vs CWS	Walters Morgan
5/10/1999 vs. SEA Garciaparra	(2) 5/10/19	160 vs. CWS Wertz. Repulski	37.137.133.113.12113.11.1	gan
5/2/1995 at NYY Valentin. Vauc	hn 7/27/10	1/6 at STI Vork (2)		

NOTE: Rafael Devers and J.D. Martinez became the 1st teammates ever to each hit a grand slam in a Postseason game (2021 ALCS Game 2 at HOU, Oct. 10).

Pitchers With Grand Slams

PITCHER	DATE	OPP.	SCORE	DECISION
Ellis Kinder	8/6/1950	at CWS	9-2 (G1)	Won
Wes Ferrell	8/12/1936	vs. PHA	6-4 (G1)	Won
Lefty Grove	7/27/1935	at PHA	6-7 (G1)	Lost
Babe Ruth	5/20/1919	at STL	6-4	Won

Career Extra-Inning Home Run Leaders

Ran	Rank/Player HR		Rank/Player HR		Rank/Player	HR	
1.	T. Williams	13	6.	D. Evans	7	V. Stephens	5
2.	D. Ortiz	11	7.	Foxx	6	•	
3.	Jensen	8	8.	Betts	5		
	Rice	8		Doerr	5		
	Yastrzemski	8		Gernert	5		

Single-Season Extra-Inning Home Run Leaders

Ran	k/Player HR	Vear	Rank/Player HR	Vear	Rank/Player HR	Year
	Betts3		Armas2		Jensen 2	
	Ortiz 3		Yastrzemski 2		Gernert 2	
	Ortiz 3		Montgomery2		T. Williams2	
	T. Williams 3	1946	Petrocelli2		Gernert 2	1952
5.	Napoli2	2014	Foy 2	1966	Vollmer 2	1951
	Youkilis2	2008	Horton 2	1965	T. Williams 2	1951
	Ortiz 2	2005	Stuart 2	1963	Stephens2	1949
	Evans 2	1990	Tillman 2	1962	Tabor 2	1943
	Evans 2	1985	Jensen 2	1961	Foxx2	1941
	Greenwell2	1985	Buddin 2	1959	Foxx2	1940

NOTE: The Red Sox club record for most extra-inning home runs in a season is 9 in 2019 (tied for ML record). They hit 8 in 1951 and 1959.

Game-Ending Grand Slams

PLAYER	DATE	OPP.	PITCHER	INN.	SCORE
Travis Shaw	8/23/2021	vs. TEX	Dennis Santana	11	8-4
Xander Bogaerts	7/14/2018	vs. TOR	Chris Rowley	10	6-2
Rico Brogna	8/14/2000	vs. TB	Billy Taylor	9	7-3
Nomar Garciaparra	9/2/1998	vs. SEA	Bobby Ayala	9	7-3
Mo Vaughn .	4/10/1998	vs. SEA	Paul Spoljaric	9	9-7
Bob Zupcic	6/30/1992	vs. DET	Mike Henneman	9	8-5
Jim Rice	7/4/1984	vs. OAK	Gorman Heimueller	10	13-9
Ken Harrelson	6/13/1968 (G2)	vs. CAL	Andy Messersmith	9	5-1
George Smith	7/10/1966 (G2)	vs. CWS	Juan Pizarro	10	10-6
Dick Stuart	4/28/1964	vs. BAL	Dick Hall	11	6-4
Carroll Hardy	4/11/1962	vs. CLE	Ron Taylor	12	4-0
Don Buddin	7/11/1959	vs. NYY	Bob Turley	10	8-4
Mickey Owen	7/19/1954 (G1)	vs. BAL	Mike Blyzka	9	9-7
Sammy White	6/11/1952	vs. STL	Satchel Paige	9	11-9
Don Lenhardt	6/2/1952	vs. CWS	Ken Holcombe	10	6-2
Clyde Vollmer	7/28/1951	vs. CLE	Bob Feller	16	8-4
Vern Stephens	8/24/1950	vs. STL	Ned Garver	9	6-2
Vern Stephens	8/13/1949	vs. WAS	Joe Haynes	12	5-1
Jake Jones	6/15/1947 (G2)	vs. CWS	Orval Grove	9	8-4
Leon Culberson	5/7/1946	vs. STL	Tex Shirley	14	10-6
limmie Foxx	8/23/1938 (G2)	vs. CLF	Willis Hudlin	9	14-12

Additional Extra-Inning Grand Slams

PLAYER	DATE	OPP.	PITCHER	INN.	SCORE
Mike Carp	9/11/2013	at TB	Roberto Hernandez	10	7-3
Dwight Evans	5/19/1989	at OAK	Dennis Eckersley	10	7-4
Bob Montgomery	7/8/1973	at CWS	Steve Kealey	10	11-2

Career Game-Ending Home Run Leaders

Ran	k/Player	HR	Rai	ık/Player	HR	∣ Ra	nk/Player	HR
1.	D. Ortiz	10	3.	Doerr	6	5	Rice	5
2.	Foxx	8		Jensen	6		V. Stephens	5

Single-Season Game-Ending Home Run Leaders

Rani	c/Player I	HR	Year	Rank/Player	HR	Year	Rank/Player	HR	Year
1.	Foxx	. 4	1940	Ortiz	2	2005	Foxx	2	1938
2.	Ortiz	. 3	2006	Garciaparra	2	1998	W. Ferrell	2	1935
3.	Gomes	. 2	2013	V. Stephens	2	1948	S. White	2	1952

NOTE: The Red Sox club record for most game-ending home runs in a season is 6 in 1959.

Single-Season Leadoff Home Run Leaders

Rank/Player		HR Year		Rank/Player		HR	Year	NOTE: The Red Sox club record for most
1.	Garciaparra	7	1997	4.	Betts	5	2018	leadoff home runs in a season is 8 in 1997.
2.	Betts	6	2016		Evans	5	1985	
	K. Hernández	6	2021					

Career Leadoff Home Run Leaders

Ran	k/Player	HR		k/Player	HR	9.	Burks	6
1.	Betts	20	5.	M. Andrews	8		Damon	6
2.	Ellsbury	10	6.	D. Evans	7		K. Hernández	6
3.	DiMaggio	9		Garciaparra	7	12.	Burleson	5
	T. Harper	9		Hooper	7			

Red Sox Home Runs from Both Sides of the Plate

PLAYER	GAME	PLAYER	GAME	PLAYER	GAME
Victor Martinez	5/17/2010 at NYY	Carl Everett	8/29/2000 at TB	Reggie Smith	7/2/1972 vs. MIL-G1
Jason Varitek	8/16/2005 at DET	Carl Everett	4/11/2000 vs. MIN	Reggie Smith	8/11/1968 at DET-G2
Bill Mueller	7/29/2003 at TEX	Luis Alicea	7/28/1995 at TEX	Reggie Smith	8/20/1967 vs. CAL-G1
Bill Mueller	7/4/2003 at NYY	Reggie Smith	4/16/1973 vs. DET		

Home Runs in First Red Sox Plate Appearance

PLAYER	DATE	OPP.	PITCHER	INN.	ON BASE	SCORE
Daniel Nava*	6/12/2010	vs. PHI	Joe Blanton	2	3	10-2
Darnell McDonald (PH)	4/20/2010	vs. TEX	Darren Oliver	8	1	4-6
Orlando Cabrera	8/1/2004	at MIN	Johan Santana	1	0	3-4
Curtis Pride (PH)	9/19/1997	vs. CWS	Keith Foulke	9	0	4-5
Rob Deer	8/22/1993	vs. CLE	Derek Lilliquist	2	0	2-3
John Kennedy (PH)**	7/5/1970	vs. CLE	Rick Austin	5	0	8-4
Ken Harrelson	8/29/1967 (G2)	at NYY	Bill Monbouquette	2	0	3-4 (20)
Rip Repulski	5/10/1960	vs. CWS	Don Ferrarese	8	3	9-7
Vern Stephens	4/19/1948 (G1)	vs. PHA	Phil Marchildon	2	0	4-5 (11)
Eddie Pellagrini*	4/22/1946	vs. WAS	Sid Hudson	7	0	5-4
Lefty LeFebvre*	6/10/1938	vs. CWS	Mike Kreevich	8	1	2-15

^{*} First ML plate appearance ** Inside-the-park

NOTE: Bob Tillman hit a solo homer in his 1st career AB (BB in 1st 2 PA) off Ted Bowsfield in the 4th inning on 5/19/1962 vs. the Angels.

Rookie Home Run Leaders

Ran	k/Player	HR	Year	Ran	k/Player	HR	Year	Rank/Player	HR	Year
1.	Dropo	34	1950	6.	Dalbec	25	2021	Lynn	21	1975
2.	T. Williams	31	1939	7.	T. Conigliaro .	24	1964	12. Burks	20	1987
3.	Garciaparra	30	1997	8.	Rice	22	1975	Benintendi	20	2017
4.	G. Scott	27	1966		Fisk	22	1972			
	Zauchin	27	1955	10.	Daubach	21	1999			

Red Sox Monthly Home Run Records

MONTH	HR	PLAYERS (YEARS)
April	10	Hanley Ramirez (2015), David Ortiz (2006)
May	13	Jim Rice (1978), J.D. Martinez (2018)
June	14	Jackie Jensen (1958)
July	14	David Ortiz (2006)
August	13	Dwight Evans (1987), Jimmie Foxx (1940)
September	11	David Ortiz (2005)
SeptOct.	12	Manny Ramirez (2005, 9 in Sept., 3 in Oct.), Jimmie Foxx (1938, 10 in Sept., 2 in Oct.)

Most Home Runs by Position

POSITION	SINGLE SEASON	CAREER
Pitcher	6 - W. Ferrell (1935), E. Wilson (1965), S. Siebert (1971)	17 - Earl Wilson
Catcher	26 - Carlton Fisk (1973, 1977)	193 - Jason Varitek
First Base	50 - Jimmie Foxx (1938)	217 - Mo Vaughn
Second Base	27 - Bobby Doerr (1948, 1950)	223 - Bobby Doerr
Third Base	38 - Rafael Devers (2021)	131 - Frank Malzone
Shortstop	40 - Rico Petrocelli (1969)	177 - Nomar Garciaparra
Left Field	45 - Manny Ramirez (2005)	477 - Ted Williams
Center Field	38 - F. Lynn (1979), T. Armas (1984)	123 - Fred Lynn
Right Field	36 - Tony Conigliaro (1970)	319 - Dwight Evans
Designated Hitter	47 - David Ortiz (2006)	443 - David Ortiz

Single-Season Inside-The-Park Home Run Leaders

Rank	/Player	HR	Year	Rank	/Player	HR	Year	Rank	d/Player	HR	Year
1.	H. Ferris	9	1903		Freeman	6	1901		H. Ferris	5	1902
2.	Speaker	8	1912		C. Stahl	6	1901		Freeman	5	1902
3.	Freeman	7	1903	7.	Parent	5	1904	11.	13 players	4	
4.	Speaker	6	1909		J. Collins	5	1902				

Career Inside-The-Park Home Run Leaders

Ran	k/Player	HR	Ran	k/Player	HR	Ran	k/Player	HR
1.	Speaker	25	6.	L. Gardner	14		He. Wagner	8
2.	H. Ferris	24		Parent	14	12.	Criger	6
3.	J. Collins	21	8.	Hooper	11	13.	C. Young	5
	Freeman	21		Du. Lewis	11	14.	5 players	4
5.	C. Stahl	16	10.	J. Stahl	8			

Inside-The-Park Grand Slams

PLAYER	DATE	OPP.	PITCHER	INN.	SCORE
Mike Greenwell	9/1/1990	vs. NYY	Greg Cadaret	5	15-1
Gary Geiger	8/8/1961	vs. MIN	Camilo Pascual	3	5-6
Don Lenhardt	4/19/1952 (G1)	vs. PHA	Dick Fowler	4	11-2
Jim Tabor	7/4/1939 (G2)	at PHA	Lynn Nelson	6	18-12
Shano Collins	8/18/1921 (G1)	at DET	Red Oldham	1	6-5 (11)
Duffy Lewis	10/3/1912	at PHA	Boardwalk Brown	5	17-5
Duffy Lewis	5/13/1911	at DET	Ed Willett	9	13-11
Freddy Parent	7/8/1904	at NYY	Jack Powell	2	12-3
Hobe Ferris	6/5/1903	vs. CWS	Roy Patterson	5	10-8
Jimmy Collins	7/25/1902	vs. STL	Jack Harper	4	6-3

Inside-The-Park and Conventional Home Runs in Same Game

PLAYER	DATE	INN. INSIDE	INN. CONV.	OPP.
Pokey Reese	5/8/2004	5	6	vs. KC
Tony Armas	9/24/1983	8	1	at DET
Carl Yastrzemski	4/10/1968	9	7	at DET
Dick Stuart	8/19/1963	2	9	vs. CLE
Jim Tabor	7/4/1939 (G2)	6	3	vs. PHA
Bill Regan	6/16/1928	4	4	vs. CWS
Buck Freeman	7/17/1901	9	6	vs. CLE

Most Recent Inside-The-Park Home Runs by Red Sox

PLAYER	DATE	OPP.	PITCHER	INN.	ON BASE
Eduardo Núñez	3/29/2018	at TB	Chris Archer	2	1
Blake Swihart	8/28/2015	at NYM	Carlos Torres	10	0
Jacoby Ellsbury	9/19/2011 (G2)	vs. BAL	Jeremy Accardo	7	0
Kevin Youkilis	5/28/2007	vs. CLE	Roberto Hernandez	7	0
Trot Nixon	7/15/2005	vs. NYY	Darrell May	2	2
Pokey Reese	5/8/2004	vs. KC	Jimmy Gobble	5	0
Kevin Millar	8/26/2003	vs. TOR	Aquilino Lopez	9	0
Darren Lewis	7/28/1998	at OAK	T. J. Mathews	6	2
Nomar Garciaparra	7/26/1998	vs. TOR	Pat Hentgen	7	2
Luis Rivera	6/21/1991	vs. OAK	Mike Moore	6	0

NOTE: Rafael Devers hit the most recent inside-the-park home run by a Red Sox player in the postseason (2017 ALDS Game 4 vs. HOU, Oct. 9).

Most Recent	Inside-The-Park H	ome Runs by	Onnonente
wost recent	inside-ine-Park n	ome kuns by	Opponents

PLAYER	DATE	OPP.	PITCHER	INN.	ON BASE
Austin Meadows	9/6/2021	vs. TB	Garrett Whitlock	9	0
Denard Span	4/28/2018	vs. TB	David Price	2	1
Kevin Kiermaier	5/31/2014	vs. TB	Alex Wilson	8	0
Robert Andino	9/26/2011	at BAL	Josh Beckett	6	2
Adrián Beltré	7/23/2006	at SEA	Mike Timlin	8	0
David Newhan	7/21/2004	vs. BAL	Pedro Martinez	7	1
Carlos Beltrán	4/29/2003	vs. KC	Tim Wakefield	3	0
Junior Spivey	6/9/2002	vs. ARI	Chris Haney	7	0
Roberto Alomar	6/18/1993	at TOR	Tony Fossas	8	0
Gene Larkin	5/26/1990	at MIN	Mike Boddicker	6	0
Junior Felix	6/2/1989	vs. TOR	Bob Stanley	9	3
Don Baylor	6/4/1984	at NYY	Bob Ojeda	1	1

Major League Ballparks with the Most Regular Season Home Runs

RANK	BALLPARK	TEAM	HR	YEARS
1.	Wrigley Field	Cubs	13,760	1914-present
2.	Fenway Park	Red Sox	12,856	1912-present
3.	Yankee Stadium	Yankees	11,270	1923-2008

NOTE: The Red Sox have hit 6,824 home runs in Fenway Park. Kevin Millar hit No. 10,000 in Fenway Park history on 8/9/2003 vs. Baltimore.

Red Sox with 100+ Home Runs at Fenway Park

		Rank/Player	HR
1.	Ted Williams248	6. Bobby Doerr	145
2.	Carl Yastrzemski237	7. Manny Ramirez	136
3.	David Ortiz	8. Rico Petrocelli	134
4.	Jim Rice	9. Jimmie Foxx	126
5.	Dwight Evans 199	10. Mo Vaughn	118

Most Home Runs at Home in a Single Season

Rank/Player	HR	Year	Rank/Player	HR	Year	Rank/Player	HR	Year
1. Foxx	35	1938	4. Vaughn	27	1996	8. J.D. Martinez	26	2018
2. Lynn	28	1979	Rice	27	1979	9. Stuart	25	1963
Rice	28	1978	Rice	27	1977			
			Vactrzomski	27	1067			

Most Home Runs on The Road in a Single Season

Ran	k/Player	HR	Year	Ran	k/Player	HR	Year	Ran	k/Player	HR	Year
1.	Ortiz	32	2006	2.	Ortiz	27	2005	3.	T. Williams	26	1957

NOTE: Tony Armas (1984), Jimmie Foxx (1936), David Ortiz (2005-06), Manny Ramirez (2001, 2004-05) and Ted Williams (1949) are the only Red Sox ever with at least 20 homers in a season at home and on the road. Ortiz tied Babe Ruth's (1927) AL record with 32 road home runs in 2006.

Longest Known Home Runs at Fenway Park

On June 9, 1946, Ted Williams hit a 502-foot home run to right off Detroit RHP Fred Hutchinson, the longest home run ever measured at Fenway Park (see "The Red Seat" on page 293 for more information).

In the Statcast Era (2015-present), the two longest estimated home runs were hit by Minnesota's Miguel Sanó on August 25, 2021 (495 feet) and Boston's Hanley Ramirez on April 29, 2017 (469 feet).

On June 19, 1977, Carl Yastrzemski hit the longest known home run to the right of the bleachers, an 8th-inning bomb off Yankees RHP Dick Tidrow. It reached approximately 460 feet before striking the facing of the right-field roof about 20 feet to the right of where the retired No. 42 now appears. It is the only ball to reach the right-field roof façade.

On September 21, 1956, Mickey Mantle of the Yankees, batting left-handed, hit the longest known homer to straight-away center field off RHP Frank Sullivan. It carried approximately 480 feet before it struck one foot below the top of the brick barrier located behind Section 36.

Six home runs were hit over the old center field wall to the right of the flag pole. The elevation over the old brick wall was installed prior to the 1976 season and was removed prior to the 2003 season. Those six home runs were hit by Hank Greenberg (5/22/37 at BOS), Jimmie Foxx (8/12/37 vs. NYY-G1), Bill Skowron (4/20/57 at BOS), Carl Yastrzemski (5/16/70 vs. CLE), Bobby Mitchell (9/29/73 at BOS), and Jim Rice (7/18/75 vs. KC).

Top Pairs of Major League Teammates Homering in Same Game

PLAYERS	HR	NO.	PLAYERS	HR
Hank Aaron/Eddie Mathews	75	10.	Yogi Berra/Mickey Mantle	55
Lou Gehrig/Babe Ruth	73	11.	Jay Buhner/Ken Griffey Jr.	53
Willie Mays/Willie McCovey	68	12.	Jim Edmonds/Albert Pujols	52
Gil Hodges/Duke Snider	67	13.	Ryan Howard/Chase Utley	51
Ron Santo/Billy Williams	64	14.	Orlando Cepeda/Willie Mays	50
Bob Allison/Harmon Killebrew	61	15.	David Ortiz/Manny Ramirez	48
Andruw Jones/Chipper Jones	59		Manny Ramirez/Jim Thome	48
Dwight Evans/Jim Rice	56		Albert Pujols/Mike Trout	48
Joe Adcock/Eddie Mathews	56		•	
	Hank Aaron/Eddie Mathews Lou Gehrig/Babe Ruth Willie Mays/Willie McCovey Gil Hodges/Duke Snider Ron Santo/Billy Williams Bob Allison/Harmon Killebrew Andruw Jones/Chipper Jones Dwight Evans/Jim Rice	Hank Aaron/Eddie Mathews 75 Lou Gehrig/Babe Ruth 73 Willie Mays/Willie McCovey 68 Gil Hodges/Duke Snider 67 Ron Santo/Billy Williams 64 Bob Allison/Harmon Killebrew 61 Andruw Jones/Chipper Jones 59 Dwight Evans/Jim Rice 56	Hank Aaron/Eddie Mathews 75 10. Lou Gehrig/Babe Ruth 73 11. Willie Mays/Willie McCovey 68 12. Gil Hodges/Duke Snider 67 13. Ron Santo/Billy Williams 64 14. Bob Allison/Harmon Killebrew 61 15. Andruw Jones/Chipper Jones 59 Dwight Evans/Jim Rice 56	Hank Aaron/Eddie Mathews 75 Lou Gehrig/Babe Ruth 73 Ill. Jay Buhner/Ken Griffey Jr. Willie Mays/Willie McCovey 68 Ill. Jim Edmonds/Albert Pujols Gil Hodges/Duke Snider 67 Ill. Jay Buhner/Ken Griffey Jr. Willie Mays/Willie McCovey 68 Ill. Jim Edmonds/Albert Pujols Gil Hodges/Duke Snider 67 Ill. Jay Buhner/Ken Griffey Jr. Wan Santo/Billy Williams 64 Ill. Jordon Griffey Jr. Wan Howard/Chase Utley Orlando Cepeda/Willie Mays Bob Allison/Harmon Killebrew 61 Ill. Jay Buhner/Ken Griffey Jr. Wan Howard/Chase Utley Ill. Orlando Cepeda/Willie Mays Bob Allison/Harmon Killebrew 61 Ill. Jay Buhner/Ken Griffey Jr. Wan Howard/Chase Utley Manny Ramirez Manny Ramirez Manny Ramirez/Jim Thome Albert Pujols/Mike Trout

Top Pairs of Red Sox Teammates Homering in Same Game

NO.	PLAYERS HR	NO.	PLAYERS	HR
1.	Dwight Evans/Jim Rice56	12.	David Ortiz/Kevin Youkilis	25
2.	David Ortiz/Manny Ramirez		Manny Ramirez/Jason Varitek	25
3.	Bobby Doerr/Ted Williams38		John Valentin/Mo Vaughn	25
4.	Tony Conigliaro/Carl Yastrzemski		Jackie Jensen/Ted Williams	25
5.	Trot Nixon/Manny Ramirez	16.	Carlton Fisk/Jim Rice	24
	Rico Petrocelli/Carl Yastrzemski		Jimmie Foxx/Ted Williams	24
7.	David Ortiz/Jason Varitek27		Joe Cronin/Jimmie Foxx	24
	Jim Rice/Carl Yastrzemski27		J.D. Martinez/Xander Bogaerts	24
	George Scott/Carl Yastrzemski		<u> </u>	
10.	Reggie Smith/Carl Yastrzemski			
	David Ortiz/Dustin Pedroia			

Miscellaneous Home Run Records


+ML record (since 1900) ++tied for ML record *AL record **tied for AL record

+WE record (since 1900) ++tied for WE record	Actecord tied for Actecord
Individual	
MOST, Consecutive At-Bats	4++, Ted Williams, 9/17-22, 1957
MOST, Consecutive Innings	3++, Nomar Garciaparra, 7/23/2002 (G1) vs. TB (3rd & 4th)
MOST, Doubleheader	4**, Jim Tabor, 7/4/1939 (G2) at PHA
	2++, David Ortiz, 8/12/2008 vs. TEX (1st); Nomar Garciaparra,
	TB (3rd); Ellis Burks, 8/27/1990 at CLE (4th); Bill Regan, 7/16/1928 at CWS (4th)
	s2++, Bill Mueller, 6/29/2003 at TEX (7th & 8th)
	+Bill Mueller, 6/29/2003 at TEX
most divite se ins, noone	Faye Throneberry, 1952; Walt Dropo, 1950; Jim Tabor, 1939; Ted Williams, 1939
MOST CONSECUTIVE GAMES WITH HR	
Goorge Scott 6/14 10/1077: Die	:k Stuart, 6/11-16/1963; Ted Williams, 7/12-16/1957; Jimmie Foxx, 8/13-17/1940
	5++, Mookie Betts, 5/31-6/1/2016;
	Nomar Garciaparra, 7/21-23 (G1)/2002; Carl Yastrzemski, 5/19-20/1976
	++Joe Cronin, 6/17/1943 vs. PHA
	Carl Yastrzemski, 44 years 19 days, 9/10/1983 at CLE
	e)2, Sam Horn, 7/25-26/1987
	16**, Ted Williams
MOST SEASONS, 30 or More	10, David Ortiz
MOST Season vs. Opponent at Fenway Pa	rk
MOST Season vs. Opponent on Road	
WOST, Scason vs. Opponent on Road	
Club	
MOST Sassan Openar	
MOST Cases Onener Both Clubs	7** 4/12/1905 VS. WAS
MOS1, Season Opener, Both Clubs	7**, 4/12/1965 vs. WAS
MOST leader by Occurrent	4, 10/1/2012 at NYY (2nd); 8/21/1997 at OAK (3rd); 5/17/1967 vs. BAL (7th)
WOST, Inning by Opponent	4, 10/1/2012 at NYY (2nd); 8/21/1997 at OAK (3rd); 5/1//1967 vs. BAL (/tn)
MOST WITH 2 OUTS, Inning	
MOST PLAYERS HOMERING IN GAME, Bot	th Clubs9, 6/13/21 vs. TOR; 9/15/2008 at TB; 5/22/1977 vs. MIL (G1);
	5/17/1967 vs. BAL; 5/25/1965 vs. MIN 3++, 7/4/2003 at NYY; 6/8/1950 vs. STL
MOST, To start game	
MOST PINCH-HIT, Game	2**, 6/7/2003 at MIL (Kevin Millar, Bill Mueller);
	9/19/1997 (10 inn.) vs. CWS (Scott Hatteberg, Curtis Pride) 2++, vs. CWS, 9/19/1997 (Hatteberg, Pride) (9th inn.)
MOST PINCH-HIT. Inning	2++, vs. CWS, 9/19/1997 (Hatteberg, Pride) (9th inn.)
MOST Season at Home	
MOST Season on Road	
	9, 2021
	on
	n27, 1906
MOST IN ONE MONTH	55, July 2003
MOST ALLOWED IN ONE MONTH	
MOST IN A SEASON, by teammates	
MOST GAMES, HR by Teammates, Season	
	R in One Game
	e HR
MOST IN BACK-TO-BACK GAMES	
EEWEST GAMES TO DEACH 100 HD	
IVIOST, Season vs. Une Opponent	
MUST, Season vs. One Opponent, Fenway	Park
MUSI, Season vs. One Opponent, Road	23, BAL, 2016 (10 games)
MOST, Season by One Opponent	
	Park25, CLE, 1954 (13 games)
MOST, Season by One Opponent, Road	

Club Pitching Records

+ML record (since 1900) ++tied for ML record *AL record **tied for AL record

Team Pitching	
FEWEST COMPLETE GAMES	
LOWEST ERA	
HIGHEST ERA	5.58 in 2020 (60 games); 5.02 in 1932
MOST HOME RUNS	
	118 in 2019 (81 games)
	8 in 1999
	7 in 1987; 1969
FEWEST HOME RUNS	
MOST SAVES	
	3++ in 1999
·	
MOST CONSECUTIVE SHUTOUTS	
MOST STRIKEOUTS	
TEWEST STRIKEOUTS	510 III 1323 (132 gaines)
MOST WALKS	
FEWEST WALKS	
Team Pitching, Game	
LARGEST LEAD RELINQUISHED IN LOSS	
MOST RUNS	
MOST RUNS, shutout	
MOST HOME RUNS	
	24, 5/14/2019 vs. COL (L, 5-4, 11 inn.); 9/15/2017 at TB (W, 13-6, 15 inn.)
MOST STRIKEOUTS. 9-inning game	24, 3/14/2013 vs. Cot (c, 3-4, 11 lill.), 3/13/2017 at 15 (W, 13-6, 13 lill.)
guines	
MOST WALKS, 9-inning game	18++, 5/20/1948 at CLE (L, 4-13), Harris 7 (1.1 IP), McDermott 11 (6.2 IP)



Individual Pitching Records

+ML record (since 1900) ++tied for ML record *AL record **tied for AL record

	Erccord
Single Season	
LOWEST OPPONENTS BATTING AVERAGE	
LOWEST OPPONENTS ON-BASE PERCENTAGE	
LOWEST WHIP	0.74+, Pedro Martinez, 2000
LOWEST EARNED RUN AVERAGE, left-handed	0.96+, Dutch Leonard (224.2 IP), 1914
LOWEST EARNED RUN AVERAGE, right-handed	1.26, Cy Young (299.0 IP), 1908
MOST EARNED RUNS	
MOST RUNS	172, Ted Lewis, 1901
MOST GAMES, left-handed	
MOST GAMES, right-handed	
MOST COMPLETE GAMES	
MOST GAMES FINISHED	
MOST CONSECUTIVE GAMES, scoreless	
MOST HITS	350. Cv Young, 1902
MOST CONSECUTIVE BATTERS RETIRED	
MOST CONSECUTIVE BATTERS RETIRED, without a hit	
WOST CONSECUTIVE BATTERS RETIRED, WIGHOUT & INC	701, Cy Tourig, 1304
MOST HIT BATSMEN	20 Bronson Arroyo 2004: Howard Fhmke 1923
HOUSE THE DATABLES.	20, Diolison Alloyo, 2004, Howard Ellinke, 1923
MOST HOME RUNS, left-handed	25 Rruce Hurst 1007
MOST HOME RUNS, right-handed	
MOST HOME RUNS, hases loaded	2. Clay Pushholz, 2016; Pamon Martinez, 2000
MOST HOME RUNS, bases loaded	E Dodro Martinez, 2004
MOST HOME KONS, leadoff	5, Pedro Martinez, 2004
MOST INNINGS, left-handed	226 1 Paha Puth 1017
MOST INNINGS, right-handed	304.2 C. Vours 1002
MOST CONSECUTIVE INVINCE history	
MOST CONSECUTIVE INNINGS, hitless	
MOST CONSECUTIVE INNINGS, scoreless	45.2, Cy Young, 1904
MOST LOSSES fel.	40 H IMEL 4027
MOST LOSSES, left-handed	
MOST LOSSES, right-handed	
MOST CONSECUTIVE LOSSES	14, Joe Harris, 1906
MOST SAVES, left-handed	
MOST SAVES, right-handed	
MOST SAVES, one month	
MOST CONSECUTIVE SAVES	
MOST CONSECUTIVE SAVES, spanning seasons	54, Tom Gordon, 4/19/1998-5/31/1999
MOST CONSECUTIVE SAVES, to start season	
MOST CONSECUTIVE SEASONS, 30 or more saves	6, Jonathan Papelbon, 2006-11
MOST SHUTOUT WINS, left-handed	
MOST SHUTOUT WINS, right-handed	10, Joe Wood, 1912; Cy Young, 1904
MOST SHUTOUT WINS, by score of 1-0	5**, Joe Bush, 1918
MOST SHUTOUT LOSSES	
MOST STARTS, left-handed	
MOST STARTS, right-handed	43, Cy Young, 1902
MOST STRIKEOUTS, left-handed	
MOST STRIKEOUTS, right-handed	
MOST GAMES, 10 or more strikeouts	
MOST CONSECUTIVE GAMES, 10 or more strikeouts	
MOST STRIKEOUTS PER 9.0 INNINGS	
	·
MOST WALKS, left-handed	
MOST WALKS, right-handed	
, ,	
MOST WILD PITCHES	21. Earl Wilson. 1963

Individual Pitching Records, Continued

+ML record (since 1900) ++tied for ML record *AL record **tied for AL record

MOST STRIKEOUTS MOST WALKS Longest Winning				6, Lefty O'Doul, 7/7	/1923 (6th) at CLE
		-		6, Lefty O'Doul, 7/7	/1923 (6th) at CLE
				6 Lefty O'Doul 7/7	/1923 (6th) at CI F
MOST STRIKEOUTS					
1110J1 NUINJ					
MOST RUNS					
MOST HITS			(0111) VS.	12+ Doc Adkins 7/8/1	1902 (6th) vs. PHA
WIGST DATTERSTACED.		то++, по		CLE; Doc Adkins, 7/8/1	
Single Inning MOST BATTERS FACED.		16 U	oward Ehmko 0/20/10	122 (6th) vc NVV: Laft	ι Ο'Doul 7/7/1023
Cinalo Innina					
MOST WILD PITCHES		4, Daisuke I	Matsuzaka, 5/27/2009	at MIN; Milt Gaston,	9/14/1929 vs. DE1
MOST WALKS, in relief.		.11, Mickey McD	ermott, 5/20/1948 at	CLE; Ken Chase, 6/13/1	1943 vs. WAS (G1)
MOST WALKS			1	12, Fritz Ostermueller,	7/30/1935 at WAS
MOST CONSECUTIVE ST					
MOST STRIKEOUTS, roo	kie			15, Roger Clemens	, 8/21/1984 vs. KO
MOST STRIKEOUTS, in r	elief		12,	, Diego Segui, 9/22/19	74 (7.2 IP) vs. BAI
MOST STRIKEOUTS, 9 in					
MOST CONSECUTIVE SO	ORELESS INNINGS.		20.0*, Joe	Harris, 9/1/1906 (4th	thru 23rd) vs. PHA
MOST INNINGS, in relie	f	11.0, Babe	Ruth, 5/15/1919 at CV	WS (W); Ted Lewis, 7/2	7/1901 at CWS (L
MOST INNINGS			24.0)**. Joe Harris. 9/1/190	06 vs. PHA (L. 4-1)
MOST HOME RUNS					
FEWEST HITS ALLOWED					
MOST EXTRA-BASE HIT	S				ı. 8/10/2006 at KO
MOST CONSECUTIVE BA	ATTERS RETIRED			vt. 9/24/1919 (G2) at	NYY (2nd to 13th
MOST BALKS				4**, John Dopson.	6/13/1989 vs. DET
Single Game					
INIO21 MIN2				Z1,	Dave remiss, 1945
MOST WALKS					
MOST RUNS MOST WALKS					
MOST STRIKEOUTS					
MOST STARTS					
MOST SHUTOUTS					
MOST SAVES					
MOST LOSSES					
MOST LOSSES					
MOST GAMES					
MOST COMPLETE GAM					
Single Season Re LOWEST EARNED RUN	ookie				
					•
MOST CONSECUTIVE W					
MOST CONSECUTIVE W					
MOST CONSECUTIVE W	INS. at home	,	13. Rick Porcello. 2016	: Dave Ferriss, 1946: T	ex Hughson, 1944
MOST CONSECUTIVE W	INS			16*	*. Ioe Wood, 1912
MOST WINS, at renway					
MOST WINS, at Fenway					
MOST WINS, at home					
MOST WINS, right-hand MOST WINS, as reliever					
Single Season (c HIGHEST WINNING PER MOST WINS, left-hande				882. Bob St	aniev (15-7), 1978

RA	NK/PITCHER	NO.	DATES	RANK/PITCHER	NO.	DATES
1.	J. Wood	16	7/8-9/15/1912	J. Kramer	11	6/3-8/3/1948
2.	Clemens	14	4/11-6/27/1986*	Hughson	11	6/30-8/23/1942
3.	Kinder	13	7/28-9/24/1949	12. Wakefield	10	6/29-8/13/1995
4.	Ferriss	12	7/12-9/2/1946	Boddicker	10	4/30-7/2/1990
	Leonard (L)	12	6/2-8/9/1914	Radatz	10	5/15-7/21/1963
	C. Young	12	6/2-7/16/1901	Delock	10	5/1-7/20/1958*
7.	Buchholz	11	4/3-9/15/2013*	Ferriss	10	4/26-6/9/1946*
	B. Stanley	11	5/6-8/28/1978	C. Young	10	5/3-6/8/1902
	Moret (L)	11	4/22-9/12/1973*		(L) left-hander	* from start of season

NOTE: Ellis Kinder defeated the Chicago White Sox in 18 straight decisions from 7/22/1948-5/12/1953. Mel Parnell beat the Washington Senators in 17 straight decisions from 7/8/1948-9/20/1952. Joe Wood defeated the St. Louis Browns in 15 straight decisions from 5/25/1911-9/26/1914. Tom Brewer defeated the Philadelphia/Kansas City Athletics in 14 straight decisions from 7/2/1954-7/24/1957. Jon Lester defeated the Orioles in his first 14 career decisions against the club from 8/13/2006-4/28/2011.

Career Pitching Records

Wir	ns	1	Los	ses		Win	ning Pct. (Min.	100 Decisions)
	Clemens				168	1.	P. Martinez	
1.	C. Young					2.	J. Wood	
2					112	l .		
	Wakefield			Clemens		3.	Ruth (L)	
	Parnell (L)		4.		97		Hughson	
	Tiant		_		97		Lester (L)	
	P. Martinez				96		Clemens	
7.	J. Wood	116	7.	Ja. Russell	94	7.	C. Young	
8.	B. Stanley	115	8.	Monbouquette.	91	8.	Grove (L)	.629 (105-62)
9.	Lester (L)	110	9.	Dinneen	85	9.	Kinder	623 (86-52)
10.	Dobson	106	10.	Brewer	82	10.	E. Rodriguez (L)	621 (64-39)
	Grove (L)		11.	Tiant	81	11.	Parnell (L)	
	Hughson				80	12.	Tannehill (L)	*
	Monbouquette		13.		78	l .	W. Ferrell	
14	B. Lee (L)		14.		75		Beckett	
	Brewer		15.		73	15.	Tiant	
	Leonard (L)			,	73	16.	Dobson	
10.			10.					
	F. Sullivan				72	17.	Mays	
18.	Beckett				72		Leonard (L)	
	Ruth (L)			Eckersley		19.	Lee (L)	
20.	2 players	88	20.	B. Lee (L)	68	20.	Collins (L)	575 (84-62)
ER/	\ (Min 1 000 IB)		Stri	keouts		Sav	,oe	
	1 (Min. 1,000 IP)				2 500	Sav		210
	J. Wood		1.		2,590	1.	Papelbon	
2.	5				2,046	2.	B. Stanley	
	Leonard (L)				1,683	3.	Kimbrel	
4.	Ruth (L)	2.19			1,386	4.	Radatz	104
5.	Mays	2.21	5.	C. Young	1,341	5.	Kinder	91
6.	R. Collins (L)	2.51	6.	Beckett	1,108	6.	Reardon	88
	P. Martinez		7.		1,075	7.		
	Dinneen				1,043		Uehara	
	Winter				986	9.		
					969			
	Hughson					10.	Gordon	
	Clemens		11.		899	l .	L. Smith	
	Kinder		12.		892		B. Campbell	
13.	Grove (L)	3.34	13.	Porcello	852	13.	Urbina	49
14.	Tiant	3.36	14.	F. Sullivan	821	14.	Fornieles	48
15.	S. Jones	3.39	15.	Sale (L)	815		Slocumb	48
	F. Sullivan				794	16.	Foulke	
	Culp				784		Je. Russell	
				Eckersley		18.	Drago	
	Parnell (L)		10.					
	Dobson		20		771	19.	Burgmeier (L)	
20.	B. Stanley	3.64	20.	Grove (L)	743	20.	Barnes	39
Gai	mes		Gan	nes Started		Inn	ings	
	B. Stanley				430	1.		3 006 0
	Wakefield				382	l .	Clemens	
	Papelbon			C. Young			C. Young	
				Lester (L)				
	Timlin					4.	Tiant	•
5.			5.		238	5.		
	Lowe		6.		232	6.	B. Stanley	
	Clemens		7.	Monbouquette.	228	7.	Monbouquette	
	Kinder		8.	Brewer		8.	Winter	1,599.2
9.	C. Young	327		Hurst (L)	217	9.	Dobson	1.544.0
	Delock		10.		202		Grove (L)	
	B. Lee (L)			P. Martinez				4.540.4
	Tazawa			F Sullivan	201		Lester (L)	
			12				Brewer	
13.					194		F. Sullivan	
	Parnell (L)			Eckersley			B. Lee (L)	
	G. Harris				190		Dinneen	
16.	Fornieles	286	16.	Buchholz	188	16.	Hurst (L)	1,459.0
	Radatz	286	17.	W. Nixon	177	17.	J. Wood	1,418.0
18.	Tiant				176		P. Martinez	
	Garces				174		Hughson	
	Okajima (L)				167		Eckersley	
	Okujima (L)	201	20.	D. LCC (L/	107	20.	Echcibicy	
								(L) left-hander

Career Pitching Records, Continued

Cor	nplete Games		Shi	ıtouts			Wa	lks	
1.	C. Young	275	1.	Clemens		38	1.	Wakefield	1 095
2.	Dinneen		٠	C. Young			2.	Clemens	
3.	Winter		3.	J. Wood			3.	Parnell (L)	
4.	J. Wood		4.	Tiant			4.	Brewer	
5.	Grove (L)		5.	Leonard (L)			5.	Dobson	
6.	Parnell (L)		6.	Parnell (L)			6.	J. Wilson	
0.	Tiant		7.	R. Collins (L)			7.	W. Nixon	
8.	Ruth (L)		/ .	Hughson			8.	Lester (L)	
9.	Clemens		9.	S. Jones			9.	Delock	
10.	Hughson		10.	Dobson			10.	McDermott (L)	
11.	Leonard (L)			Ruth (L)			11.	Tiant	
12.	R. Collins (L)		12.	Dinneen			12.	Ostermueller (L)	
12.	Dobson		12.	Monbouquette.			13.	E. Wilson	
14.	Mays		14.	Foster			14.	Hurst (L)	
15.	Tannehill (L)			Grove (L)			15.	F. Sullivan	
16.	Ehmke		16.	Mays			16.	B. Stanley	
10.	S. Jones		10.	F. Sullivan			17.	Ruffing	
18.	W. Ferrell			Tannehill (L)			18.	B. Lee (L)	
19.	Brewer		19.	3 players			19.	Grove (L)	
20.	Ruffing		15.	5 players		13	20.	MacFayden	
20.	runnig						20.	wacrayacri	430
Hoi	me Runs Allowed		SO	9.0 IP (Min. 1,	000 IP)		Rel	ief Wins	
1.	Wakefield		1.	P. Martinez			1.	B. Stanley	85
2.	Clemens		2.	Clemens		8.40	2.	Radatz	
3.	Monbouquette	180	3.	Lester (L)		8.21	3.	Kinder	40
4.	Hurst (L)	173	4.	Beckett		8.04	4.	Clear	
5.	Tiant	170	5.	Buchholz		6.93	5.	Delock	34
6.	Eckersley	167	6.	Culp		6.54	6.	Barnes	32
7.	Beckett	153	7.	Hurst (L)		6.43	7.	Fornieles	31
8.	Porcello	144	8.	Lonborg		6.42	8.	Timlin	30
9.	Lester (L)	138	9.	E. Wilson		6.27	9.	B. Campbell	28
10.	B. Lee (L)	136	10.	J. Wood		6.26	10.	Ryba	26
11.	Delock	134	11.	Wakefield		6.13		Ja. Wilson	
12.	Boyd	126	12.	Lowe		5.84			
	Brewer	126	13.	Tiant		5.45	10-	Strikeout Game	5
14.	F. Sullivan	123	14.	Monbouquette.		5.38	1.	P. Martinez	72
	E. Wilson	123	15.	Leonard (L)		5.10	2.	Clemens	
16.	Buchholz	116	16.	Eckersley		5.06	3.	Sale (L)	43
	B. Stanley	113	17.	Boyd		5.05	4.	Lester (L)	
18.	Eduardo Rodriguez (L)	107	18.	Delock		4.93	5.	J. Wood	
19.	Lonborg		19.	F. Sullivan			6.	Hurst (L)	
20.	Parnell (L)	104	20.	Ja. Wilson		4.75	7.	Price (L)	
							8.	Culp	
								Lonborg	
								Morehead	
20-	Game Winners								
	k/Player W-L	Year	Ran	k/Player	W-L	Year	Ran	k/Player W	-L Year
	J. Wood*34-5		17.	Porcello		2016		Dinneen 21-	
2.				Tiant		1974		Dinneen 21-	
3.		1902		Lonborg		1967	35.		
4.				Hughson		1942	55.	P. Martinez 20	
5.	C. Young 26-16			Mays		1917		Clemens †20	
6.				Tannehill (L)		1905		Eckersley 20	
υ.	Ferriss 25-6		23.			2004		Tiant20-	
	W. Ferrell*25-14		25.			2004		Monbouquette 20-	
9.	Clemens *24-4	1986		Lowe	71_6	1990		Hughson20-	
Э.				Tiant		1976		W. Ferrell20-	
11	Ruth (L) 24-13								
11.				Parnell (L)		1953		Grove (L) 20-	
	Kinder 23-6			Ferriss		1945		Ehmke 20-	
	S. Jones			Mays		1918		Ra. Collins (L) 20-	
	Ruth (L) 23-12			C. Young		1908		Bedient20	
	J. Wood 23-17			C. Young		1907		O'Brien20-	
	Dinneen 23-14		1	Tannehill (L)	21-11	1904		Hughes20	-7 1903
(L) let	ft-hander * led AL † tied	for AL lead							

Single-Season Pitching Leaders

Wins	Losses	Win Pct. (Min. 15 decisions)
1. J. Wood*34-5, 19	1. Ruffing*10-25, 192	8 1. B. Stanley882 (15-2), 1978
2. C. Young*33-10, 19	01 2. Ruffing*9-22, 192	9 2. J. Wood *.872 (34-5), 1912
3. C. Young*32-11, 19	02 3. S. Harriss*14-21, 192	
4. C. Young*28-9, 19		
5. C. Young26-16, 19		
6. Parnell (L)*25-7, 19		
Ferriss25-6, 19		
Ferrell*25-14, 19		
9. Clemens*24-4, 19		
Ruth (L)24-13, 19	17 S. Jones12-20, 191	9 10. Ferriss *.806 (25-6), 1946
Strikeouts	Earned Run Average	Saves
1. P. Martinez*313, 19	99 1. Leonard (L)*0.96, 191	
2. Sale (L)*308, 20		
3. Clemens*291, 19		
4. P. Martinez*284, 20		
5. J. Wood258, 19		
6. Clemens*257, 19	96 6. Shore1.64, 191	
7. Clemens256, 19	37 7. J. Wood1.68, 191	
8. P. Martinez251, 19		4 8. Papelbon
9. Lonborg*246, 19		
10. Clemens*241, 19	91 10. Mays1.74, 191	7 10. Papelbon
Camara Stantard	C	Kimbrel35, 2017
Games Started	Games *81 200	E
1. C. Young*43, 19		
2. Dinneen		.
3. Ruth (L)*41, 19		
C. Young		
6. Lonborg		, , , ,
Ehmke		
8. 7 players		
o. / p.a.ye.s	9. 6 players	
	1 1 1 1 1 1 1 1 1 1 1 1 1 1 1 1 1 1 1 1	
Shutouts		
Shutouts 1. J. Wood*10, 19	Complete Games	9. Ruth (L)326.1, 1917
1. J. Wood*10, 19 C. Young*10, 19	04 1. C. Young*41, 190	9. Ruth (L)326.1, 1917
1. J. Wood*10, 19	04 1. C. Young*41, 190	9. Ruth (L)326.1, 1917 10. Ruth (L)323.2, 1916
1. J. Wood*10, 19 C. Young*10, 19 3. Ruth (L)*9, 19 4. Clemens*8, 19	04	9. Ruth (L)
1. J. Wood	04 1. C. Young*41, 190 16 2. C. Young	9. Ruth (L)
1. J. Wood	04 1. C. Young	9. Ruth (L)
1. J. Wood	04 1. C. Young *41, 196 16 2. C. Young 40, 196 88 3. Dinneen 39, 196 18 4. C. Young 38, 196 87 5. Dinneen 37, 196 74 6. Ruth (L) *35, 191	9. Ruth (L)
1. J. Wood	04 1. C. Young *41, 190 16 2. C. Young 40, 190 88 3. Dinneen 39, 190 18 4. C. Young 38, 190 87 5. Dinneen 37, 190 74 6. Ruth (L) *35, 191 18 J. Wood *35, 191	9. Ruth (L)
1. J. Wood	04 1. C. Young *41, 196 16 2. C. Young 40, 196 188 3. Dinneen 39, 196 18 4. C. Young 38, 196 18 5. Dinneen 37, 196 6. Ruth (L) *35, 191 18 J. Wood *35, 191 14 8. C. Young 134, 196	9. Ruth (L)
1. J. Wood	04 1. C. Young *41, 196 16 2. C. Young 40, 190 38 3. Dinneen 39, 190 18 4. C. Young 38, 190 87 5. Dinneen 37, 190 74 6. Ruth (I) *35, 191 18 J. Wood *35, 191 14 8. C. Young 134, 190 03 9. C. Young 33, 190	9. Ruth (L)
1. J. Wood	04 1. C. Young *41, 196 16 2. C. Young 40, 196 188 3. Dinneen 39, 196 18 4. C. Young 38, 196 18 5. Dinneen 37, 196 6. Ruth (L) *35, 191 18 J. Wood *35, 191 14 8. C. Young 134, 196	9. Ruth (L)
1. J. Wood	04 1. C. Young *41, 196 16 2. C. Young 40, 196 38 3. Dinneen 39, 196 18 4. C. Young 38, 196 37 5. Dinneen 37, 196 74 6. Ruth (L) *35, 191 18 J. Wood *35, 191 14 8. C. Young 134, 196 33 9. C. Young 33, 190 10. Dinneen 32, 196	9. Ruth (L)
1. J. Wood	1. C. Young *41, 196 1. C. Young *41, 196 1. C. Young *40, 196 1. C. Young *39, 196 1. C. Young *38, 196 1. C. Young *38, 196 1. C. Young *38, 196 1. C. Young *37, 196 1. C. Young *37, 197 1. C. Young *37, 197 1. C. Young *33, 196 1. C. Young *33, 196 1. Dinneen *32, 196 1. Dinneen *32, 196 1. Dinneen *32, 196 1. Dinneen *34, 196 1. Dinneen *34, 196 1. Dinneen *35, 196 1. Dinneen *36, 196 1. Dinneen *36, 196 1. Dinneen *37, 196 1. Dinneen *37, 196 1. Dinneen *38, 196 1. Dinneen *39, 196 1. Dinneen *39	9. Ruth (L)
1. J. Wood	04 1. C. Young *41, 196 16 2. C. Young 40, 196 28 3. Dinneen 39, 196 18 4. C. Young 38, 196 5. Dinneen 37, 196 6. Ruth (l) *35, 191 18 J. Wood *35, 191 14 8. C. Young 134, 196 03 9. C. Young 33, 190 10. Dinneen 32, 196 Home Runs Allowed 1. Wakefield 38, 195	9. Ruth (L)
1. J. Wood	04 1. C. Young *41, 196 16 2. C. Young 40, 190 28 3. Dinneen 39, 190 18 4. C. Young 38, 190 5. Dinneen 37, 190 6. Ruth (L) *35, 191 18 J. Wood *35, 191 14 8. C. Young 134, 190 39 C. Young 33, 190 10. Dinneen 32, 190 Home Runs Allowed 1 17 Wakefield 38, 195 Porcello *38, 201	9. Ruth (L)
1. J. Wood	1. C. Young *41, 196 12. C. Young *40, 196 13. C. Young *40, 196 13. S. Dinneen *39, 196 14. C. Young *38, 196 15. Dinneen *37, 196 16. Ruth (L) *35, 191 18. J. Wood *35, 191 19. S. C. Young *33, 196 10. Dinneen *32, 196 10. Dinneen *32, 196 11. Wakefield *38, 196 12. Porcello *38, 296 13. E. Wilson *37, 196 13. E. Wilson *37, 196 13. E. Wilson *37, 196 14. Beckett *36, 206	9. Ruth (L)
1. J. Wood	1. C. Young *41, 196 2. C. Young *40, 196 3. Dinneen 38, 196 3. Dinneen 37, 196 5. Dinneen 37, 196 6. Ruth (I) *35, 191 14. 8. C. Young 134, 196 3. J. Wood 135, 196 3. J. Wood 136, 196 3. J. Wood 137, 196 3	9. Ruth (L)
1. J. Wood	04 1. C. Young *41, 196 16 2. C. Young 40, 196 28 3. Dinneen 39, 196 18 4. C. Young 38, 196 5. Dinneen 37, 196 6. Ruth (L) *35, 191 18 J. Wood *35, 191 14 8. C. Young 134, 196 03 9. C. Young 33, 190 10. Dinneen 32, 190 Home Runs Allowed 17 1. Wakefield 38, 193 Porcello *38, 201 19 3. E. Wilson 37, 196 4. Beckett 36, 200 88 4. Beckett 36, 200 18 5. Wakefield *35, 200 Hurst (L) 35, 198	9. Ruth (L)
1. J. Wood	04 1. C. Young *41, 196 16 2. C. Young 40, 190 2. C. Young 39, 190 38 3. Dinneen 39, 190 88 4. C. Young 38, 190 87 5. Dinneen 37, 190 6. Ruth (L) *35, 191 18 6. C. Young 134, 190 30 9. C. Young 33, 190 10. Dinneen 32, 190 4 Home Runs Allowed 17 1. Wakefield 38, 195 90 Porcello *38, 201 19 3. E. Wilson 37, 196 38 4. Beckett 36, 200 18 5. Wakefield *35, 200 18 5. Wakefield *35, 200 19 7. Wise 34, 197	9. Ruth (L)
1. J. Wood	04 1. C. Young *41, 196 16 2. C. Young 40, 196 188 3. Dinneen 39, 196 18 4. C. Young 38, 196 5. Dinneen 37, 196 18 J. Wood *35, 191 18 J. Wood *35, 191 14 8. C. Young 33, 196 10. Dinneen 32, 196 4. Wakefield 38, 199 17 1. Wakefield 38, 199 19 Porcello *38, 201 19 3. E. Wilson 37, 196 19 3. E. Wilson 37, 196 18 4. Beckett 36, 200 19 3. E. Wilson 37, 196 10 7. Wise 34, 196	9. Ruth (L)
1. J. Wood	1. C. Young *41, 196 2. C. Young *40, 196 3. Dinneen 39, 196 4. C. Young 38, 196 5. Dinneen 37, 196 6. Ruth (I) *35, 191 14. 8. C. Young 33, 196 10. Dinneen 32, 196 11. Wakefield 38, 196 12. Wakefield 38, 196 13. E. Wilson 37, 196 14. Wakefield 38, 196 15. Wakefield 38, 196 16. Wilson 37, 196 17. Wakefield 38, 196 18. S. Wakefield 35, 206 18. S. Wakefield 35, 206 18. Wakefield 35, 196 19. Wakefield 34, 196 19. Wakefield 36, 196 19. Wake	9. Ruth (L)
1. J. Wood	1. C. Young *41, 196 2. C. Young 40, 196 3. Dinneen 39, 196 4. C. Young 38, 196 5. Dinneen 37, 196 6. Ruth (I) *35, 191 14. S. C. Young 134, 196 39. C. Young 33, 196 10. Dinneen 32, 196 Home Runs Allowed 1. Wakefield 38, 196 10. Wakefield 38, 196 10. Wakefield 38, 196 10. Wakefield 38, 196 10. Wakefield 35, 206 11. Wakefield 35, 206 12. Wise 34, 196 13. E. Wilson 37, 196 14. Beckett 36, 206 15. Wakefield 35, 206 16. Wakefield 34, 196 17. Wise 34, 197 18. Wakefield 34, 196 18. S. Wakefield 34, 196 19. Gonley 33, 196 19. Gonley 33, 196 19. Boyd 31, 196 19. Boyd 32, 196	9. Ruth (L)
1. J. Wood	04 1. C. Young *41, 196 16 2. C. Young 40, 190 2. C. Young 39, 190 38 3. Dinneen 38, 190 87 5. Dinneen 37, 190 6. Ruth (L) *35, 191 18 J. Wood *35, 191 14 8. C. Young 134, 190 03 9. C. Young 33, 190 10. Dinneen 32, 190 4. Wakefield 38, 190 9. Crecllo *38, 201 17 1. Wakefield 38, 190 19 3. E. Wilson 37, 196 38 4. Beckett 36, 200 38 4. Beckett 36, 200 30 Hurst (L) 35, 198 30 7. Wise 34, 197 30 32, 196 30 38 9. Conley 33, 190 39 9. Conley 33, 190 30 32, 196 30 30 32, 196 32, 196 30 32, 196 32, 196 30 32, 196 32, 196	9. Ruth (L)
1. J. Wood	1. C. Young *41, 196 2. C. Young *40, 196 3. Dinneen *39, 196 4. C. Young *38, 196 5. Dinneen *37, 196 6. Ruth (L) *35, 191 18. J. Wood *35, 191 10. Dinneen *32, 196 10. Dinneen *32, 196 11. Wakefield *38, 196 12. Wakefield *38, 196 13. E. Wilson *37, 196 14. Beckett *36, 206 15. Wakefield *35, 206 16. Wakefield *35, 206 17. Wise *34, 197 18. Wakefield *35, 206 18. Wakefield *35, 206 19.	9. Ruth (L)
1. J. Wood	04 1. C. Young *41, 196 16 2. C. Young 40, 190 2. C. Young 39, 190 38 3. Dinneen 38, 190 87 5. Dinneen 37, 190 6. Ruth (L) *35, 191 18 J. Wood *35, 191 14 8. C. Young 134, 190 03 9. C. Young 33, 190 10. Dinneen 32, 190 4. Wakefield 38, 190 9. Crecllo *38, 201 17 1. Wakefield 38, 190 19 3. E. Wilson 37, 196 38 4. Beckett 36, 200 38 4. Beckett 36, 200 30 Hurst (L) 35, 198 30 7. Wise 34, 197 30 32, 196 30 38 9. Conley 33, 190 39 9. Conley 33, 190 30 32, 196 30 30 32, 196 32, 196 30 32, 196 32, 196 30 32, 196 32, 196	9. Ruth (L)
1. J. Wood	1. C. Young *41, 196 2. C. Young *40, 196 38 3. Dinneen *39, 196 4. C. Young *38, 196 5. Dinneen *37, 196 6. Ruth (L) *35, 191 18 J. Wood *35, 191 10 Dinneen *32, 196 10 Dinneen *34, 196 10 Dinneen *34, 196 10 Porcello *38, 196 11 Wakefield *38, 196 12 Porcello *38, 201 13 E. Wilson *37, 196 18 J. Wakefield *38, 196 19 Sekett *36, 206 19 Sekett *36, 206 10 Hurst (L) *35, 198 10 Home Runs Allowed *35, 206 10 Hurst (L) *35, 198 10 Home Runs *34, 196 10 Boyd *32, 196 10 Boyd *32, 196 10 Boyd *32, 196 11 Tudor (L) *32, 196 11 Tudor (L) *32, 196 11 Tudor (L) *32, 196 11 Tiant *32, 196 11 Tiant *32, 196 11 Tiant *32, 196 11 Monbouquette *32, 196 11 Tiant *32, 196 11 Monbouquette *32, 196 11 Tiant *32, 196	9. Ruth (L)
1. J. Wood	1. C. Young *41, 196 2. C. Young *40, 196 38 3. Dinneen *39, 196 4. C. Young *38, 196 5. Dinneen *37, 196 6. Ruth (L) *35, 191 18 J. Wood *35, 191 10. Dinneen *32, 196 10. Dinneen *32, 196 11. Wakefield *38, 196 12. Wilson *37, 196 13. E. Wilson *37, 196 14. Beckett *36, 206 15. Wakefield *35, 206 16. Wakefield *35, 206 17. Wakefield *35, 206 18. S. Wakefield *35, 206 18. S. Wakefield *35, 206 19. Wise *34, 197 10. Dinneen *34, 196 10. Boyd *34, 197 10. Boyd *34, 196 10. Boyd *34, 196 10. Boyd *32, 196 10. Boyd *32, 196 10. Boyd *32, 196 11. Tiant *32, 197 11. Monbouquette *32, 196 11. Mak/Player W-L Yea	9. Ruth (L)
1. J. Wood	1. C. Young *41, 196 2. C. Young *40, 196 3. Dinneen *39, 196 4. C. Young *38, 196 5. Dinneen *37, 196 6. Ruth (I) *35, 191 14. 8. C. Young *33, 196 10. Dinneen *32, 196 11. Wakefield *34, 196 12. Wakefield *38, 196 13. E. Wilson *37, 196 14. Wakefield *38, 196 15. Wakefield *38, 196 16. Wilson *37, 196 17. Wakefield *38, 196 18. S. Wakefield *35, 206 19. Wakefield *35, 196 10. Wakefield *35, 196 11. Wakefield *35, 206 12. Wakefield *35, 206 13. Wakefield *35, 206 14. Wakefield *35, 206 15. Wakefield *35, 206 16. Wakefield *35, 206 17. Wise *34, 196 18. Wakefield *35, 206 19. Wakefield *35, 206 10. Wakefield *35,	9. Ruth (L)
1. J. Wood	1. C. Young *41, 196 2. C. Young *40, 196 3. Dinneen 38, 196 3. Dinneen 37, 196 5. Dinneen 37, 196 6. Ruth (I) *35, 191 14. S. C. Young 134, 196 39. C. Young 33, 196 10. Dinneen 32, 196 11. Wakefield 38, 196 12. Wakefield 38, 196 13. E. Wilson 37, 196 14. Seckett 36, 206 15. Wakefield *35, 206 16. Wakefield 38, 196 17. Wise 34, 196 18. S. Wakefield 35, 196 18. S. Wakefield 35, 196 19. Gronley 34, 196 19. Gronley 34, 196 19. Gronley 33, 196 10. Boyd 32, 196 11. Wakefield 32, 196 12. Rank/Player W-L Yea 15. Mornis 19-10 194 12. E. Morris 19-15 192	9. Ruth (L)
1. J. Wood	1. C. Young *41, 196 2. C. Young *40, 196 3. Dinneen 38, 196 3. Dinneen 37, 196 5. Dinneen 37, 196 6. Ruth (I) *35, 191 14. S. C. Young 134, 196 39 C. Young 33, 196 10. Dinneen 32, 196 11. Wakefield 38, 196 12. Wakefield 38, 196 13. E. Wilson 37, 196 14. Beckett 36, 206 15. Wakefield *35, 206 16. Wakefield 35, 196 17. Wise 34, 197 18. S. Wakefield 35, 196 18. S. Wakefield 35, 196 19. G. Young 33, 196 10. Boyd 34, 196 10. Boyd 34, 196 10. Boyd 32, 196 11. Wakefield 32, 196 12. Rank/Player W-L Yea 14. D. Newsome 19-10 194 12. E. Morris 19-15 192	9. Ruth (L)

Annual Pitching Leaders

WINS

	Rodriguez13-8					1928	E. Morris19-15
2020	Eovaldi4-2	1989	Clemens17-11	1958	Delock14-8	1927	S. Harriss14-21
2019	Rodriguez19-6	1988	Clemens, Hurst18	1957	Brewer16-13		Wingfield11-16
2018	Porcello17-7	1987	Clemens **20-9		Brewer19-9	1925	Wingfield12-19
2017	Sale, Pomeranz17	1986	Clemens *24-4	1955	F. Sullivan **18-13	1924	Ehmke19-17
2016	Porcello *22-4	1985	Boyd15-13	1954	F. Sullivan15-12	1923	Ehmke20-17
2015	Miley11-11	1984	3 players12	1953	Parnell21-8	1922	Ri. Collins14-11
2014	Lackey11-7	1983	Tudor13-12	1952	Parnell12-12	1921	S. Jones23-16
2013	Lester15-8	1982	Clear14-9	1951	Parnell18-11	1920	Pennock16-13
2012	Buchholz, Doubront 11		B. Stanley, Torrez10		Parnell18-10	1919	Pennock16-8
2011	Lester15-9	1980	Eckersley12-14	1949	Parnell *25-7		Mays21-13
	Lester19-9		Eckersley17-10		Kramer18-5		Ruth24-13
	Beckett17-6		Eckersley20-8		Dobson18-8		Ruth23-12
2008	Matsuzaka18-3		Campbell13-9		Ferriss25-6		Foster, Shore19
2007			Tiant21-12		Ferriss21-10		Ra. Collins20-13
	Beckett16-11		Wise19-12		Hughson18-5		Ra. Collins19-8
	Wakefield16-12				Hughson12-15		J. Wood *34-5
	Schilling *21-6				Hughson *22-6		J. Wood23-17
	Lowe17-7		Pattin17-13		Newsome19-10		Cicotte15-11
			Siebert16-10		Heving, Ja. Wilson12		Arellanes16-12
	Nomo13-10		Culp17-14		Grove15-4		C. Young21-11
	P. Martinez18-6		Culp17-8		Bagby Jr., Ja. Wilson15		C. Young21-15
	P. Martinez *23-4		Culp, Ellsworth 16		Grove17-9		Tannehill, C. Young13
	P. Martinez19-7		Lonborg **22-9		W. Ferrell20-15		Tannehill22-9
	Sele13-12		Santiago12-13		W. Ferrell *25-14		C. Young26-16
	Wakefield14-13		E. Wilson13-14		W. Ferrell14-5		C. Young *28-9
	Wakefield16-8		Radatz16-9		Rhodes12-15		C. Young *32-11
	Clemens9-7		Monbouquette20-10		Kline11-13	1901	C. Young *33-10
	Darwin15-11		Conley, Monbouquette15		MacFayden16-12		
	Clemens18-11		Schwall15-7		Gaston13-20		
1991	Clemens18-10	1960	Monbouquette14-11	1929	E. Morris14-14	l	

EARNED RUN AVERAGE

			EARNED NO	NAVE	RAGE		
2021	Eovaldi3.75	1990	Clemens*1.93	1959	Brewer3.76	1928	E. Morris3.53
2020	Pérez4.50	1989	Clemens3.13	1958	Delock3.38	1927	S. Harriss4.18
2019	Rodriguez3.81	1988	Clemens2.93	1957	F. Sullivan2.73	1926	Wiltse4.22
2018	Price3.58	1987	Clemens2.97	1956	F. Sullivan3.42	1925	Ehmke3.73
2017	Sale2.90	1986	Clemens*2.48	1955	F. Sullivan2.91	1924	Quinn3.27
2016	Porcello3.15	1985	Boyd3.70	1954	F. Sullivan3.14	1923	Piercy3.41
2015	Miley4.46	1984	Nipper3.89	1953	McDermott3.01	1922	Quinn3.48
2014	Buchholz5.34	1983	Ojeda4.04	1952	Parnell3.62	1921	S. Jones3.22
2013	Lackey3.52	1982	B. Stanley3.10	1951	Parnell3.26	1920	H. Harper3.04
	Buchholz4.56	1981	Torrez3.68	1950	Parnell3.61	1919	Mays2.47
2011	Beckett2.89	1980	B. Stanley3.39	1949	Parnell*2.77	1918	Bush2.11
2010	Buchholz2.33	1979	Eckersley2.99	1948	Parnell3.14	1917	Mays1.74
2009	Lester3.41	1978	Eckersley2.99	1947	Dobson2.95	1916	Ruth*1.75
2008	Matsuzaka2.90	1977	Jenkins3.68	1946	Hughson2.75	1915	J. Wood*1.49
2007	Beckett3.27	1976	Tiant3.06	1945	Ferriss2.96	1914	Leonard*0.96
2006	Schilling3.97	1975	B. Lee3.95	1944	Hughson2.26	1913	Leonard2.39
2005	Wakefield4.15	1974	Tiant2.92	1943	Hughson2.64	1912	J. Wood1.91
2004	Schilling3.26	1973	B. Lee2.75	1942	Hughson2.59	1911	J. Wood2.02
2003	P. Martinez*2.22	1972	Tiant*1.91	1941	C. Wagner3.07	1910	Ra. Collins1.62
2002	P. Martinez*2.26	1971	Siebert2.91	1940	Bagby Jr4.73	1909	Cicotte1.97
2001	Wakefield3.90		Culp3.04		Grove*2.54	1908	C. Young1.26
2000	P. Martinez*1.74	1969	Nagy3.11	1938	Grove*3.08	1907	C. Young1.99
1999	P. Martinez*2.07	1968	Culp2.91	1937	Grove3.02	1906	Dinneen2.92
1998	P. Martinez2.89	1967	Stange2.77		Grove*2.81	1905	C. Young1.82
1997	Gordon3.74	1966	Santiago3.66	1935	Grove*2.70	1904	C. Young1.97
1996	Clemens3.63	1965	Monbouquette3.70	1934	Ostermueller3.49	1903	C. Young2.08
1995	Wakefield2.95	1964	Monbouquette4.04	1933	B. Weiland3.87	1902	C. Young2.15
1994	Clemens2.85		E. Wilson3.76	1932	Durham3.80	1901	C. Young*1.62
	Viola3.14		Monbouquette3.33		W. Moore3.88		
	Clemens*2.41		Schwall3.22		Gaston3.92		
1991	Clemens*2.62	1960	Monbouquette3.64	1929	MacFayden3.62		

* led AL ** tied for AL lead

Annual Pitching Leaders, Continued

GAMES

2021	Ottavino69	1990	R. Murphy68	1959	Fornieles46	1928	E. Morris47
2020	Brasier25	1989	R. Murphy74	1958	Wall52	1927	S. Harriss44
2019	Workman73	1988	L. Smith64	1957	Delock49	1926	Wingfield43
2018	Kelly73	1987	Schiraldi62	1956	Delock48	1925	Wingfield41
2017	Barnes70	1986	B. Stanley66	1955	Hurd, Kinder43	1924	Ehmke45
2016	Barnes62	1985	B. Stanley48	1954	Kinder48	1923	Ehmke43
2015	Layne, Ogando64	1984	B. Stanley57		Kinder*69	1922	Karr41
2014	Tazawa71	1983	B. Stanley64		Delock39		S. Jones40
2013	Uehara73	1982	Clear55	1951	Kinder*63		S. Jones, Pennock37
2012	Aceves69	1981	B. Stanley35	1950	Kinder48	1919	S. Jones35
2011	D. Bard70	1980	Burgmeier62		Kinder43		Bush36
	D. Bard73		Drago53		Dobson38		
2009	R. Ramirez70		B. Stanley52		E. Johnson45		Leonard48
	Delcarmen73		Campbell69		Ferriss40		Mays, Shore38
	Okajima66		Willoughby54		Barrett37		Bedient42
	Timlin68		B. Lee41		Ryba42		Bedient43
	Timlin*81		Segui58		M. Brown*49		
	Timlin76		Bolin39		Hughson38		J. Wood44
	Timlin72		B. Lee47		Ryba40		Cicotte36
	Urbina61		Bolin52		Ja. Wilson41		Arellanes45
	Beck68		Lyle63		Dickman48		Cicotte39
	Lowe74		Lyle71		Bagby Jr43		C. Young43
	Lowe74		Stange50		Ja. Wilson51		C. Young39
	Gordon73		Wyatt60		Ostermueller43		C. Young38
	Wasdin53		McMahon49		Walberg44		C. Young43
	Slocumb75		Radatz63		Rhodes44		C. Young40
	Belinda63		Radatz79		Welch47		C. Young*45
	Fossas44				Kline47	1901	C. Young43
	G. Harris*80		Radatz*62		W. Moore53		
	G. Harris70		Fornieles57		Gaston38		
1991	Fossas64	1960	Fornieles*70	1929	Gaston39	l	

	GAMES STARTED						
2021	Eovaldi32	1990	Boddicker34	1959	Brewer32	1928	Ruffing34
2020	Pérez12	1989	Clemens35	1958	Brewer32	1927	Wiltse29
2019	Rodriguez34	1988	Clemens35	1957	Brewer32	1926	Wiltse29
2018	Porcello33	1987	Clemens36	1956	F. Sullivan33	1925	Ehmke31
	Porcello33	1986	Clemens33	1955	F. Sullivan*35	1924	Ehmke36
2016	Price*35	1985	Boyd35	1954	W. Nixon30	1923	Ehmke39
2015	Miley32	1984	Hurst33	1953	Parnell34	1922	Quinn32
	Buchholz28		Tudor34		Parnell29	1921	S. Jones38
	Lester33		Eckersley33		Parnell29		S. Jones33
	Lester33		Eckersley, Tanana23		Parnell31		S. Jones31
2011	Lester31		Torrez32	1949	Parnell33	1918	Mays33
	Lackey33	1979	Torrez36	1948	Dobson32		Ruth38
2009	Beckett, Lester32	1978	Torrez36	1947	Dobson31	1916	Ruth*41
	Lester33		Tiant32		Ferriss, Hughson 35		Foster33
	Matsuzaka32		Tiant38	1945	Ferriss31	1914	Ra. Collins30
2006	Beckett33	1975	Tiant, Wise35	1944	Bowman24		Ra. Collins30
2005	Wakefield33		Tiant38	1943	Hughson32		J. Wood38
2004	Lowe, P. Martinez33	1973	Tiant35	1942	Hughson30		J. Wood33
2003	Lowe, Wakefield 33		Pattin35	1941	Newsome29	1910	Cicotte30
2002	Lowe32	1971	Culp35	1940	Bagby Jr., Grove21	1909	Arellanes28
	Nomo33		Peters34		Auker25		C. Young33
	P. Martinez29		Culp32		Ja. Wilson27		C. Young37
	P. Martinez29		Culp30		Grove32		C. Young34
	P. Martinez, Wakefield33		Lonborg**39		W. Ferrell38		C. Young33
1997	Sele33		Santiago28		W. Ferrell*38	1904	C. Young41
1996	Clemens, Gordon34		E. Wilson36	1934	Rhodes31		C. Young35
	Hanson29		Monbouquette35	1933	Rhodes29	1902	C. Young*43
1994	Clemens24	1963	Monbouquette36		B. Weiland27	1901	C. Young41
	Darwin34		Monbouquette35		MacFayden32		
	Viola35		Monbouquette32		Gaston34		
1991	Clemens**35	1960	Monbouquette30	1929	Ja. Russell32	1	

* led AL ** tied for AL lead

Annual Pitching Leaders, Continued

COMPLETE GAMES

2005 Foulke......15

2003 Kim.....16

2002 Urbina40

2001 Lowe24

2000 Lowe**42

1999 Lowe, Wakefield 15

1998 Gordon*46

1997 Slocumb17

1996 Slocumb31

1995 Aguilera.....20

1994 Ryan13

1993 Je. Russell......33 1992 Reardon.....27

2021	N/A	1990	Clemens7	1959	Brewer11	1928	Ruffing*25
2020			Clemens8	l .	Brewer, F. Sullivan 10		Wiltse13
	Sale1		Clemens**14		Brewer15		Wiltse, Wingfield9
	Porcello, Price1		Clemens*18		Brewer15		Ehmke**22
2017	Porcello2		Hurst11		F. Sullivan16		Ehmke26
2016	Wright4		Boyd13		F. Sullivan11		Ehmke28
	Buchholz, Hill, Miley 1		Boyd10		Parnell12		Quinn16
	Buchholz2		Tudor7		Parnell15		S. Jones25
2013	Lackey2		Eckersley11		Parnell11		S. Jones21
	Lester3		Eckersley8		Parnell21		S. Jones21
	Beckett, Wakefield1		Eckersley8		Parnell*27		Mays**30
	Lester2		Eckersley17		Dobson, Parnell16		Ruth*35
	Beckett4		Eckersley16		Dobson15	l	Ruth23
	Lester2		Jenkins11		Ferriss26		Foster21
	5 players1		Tiant19	l .	Ferriss26	l	Foster, Leonard17
	3 players1		Tiant18	1944	3		Ra. Collins19
	Wakefield3		Tiant25		Hughson**20		J. Wood*35
	Schilling3		Tiant23		Hughson**22		J. Wood25
	P. Martinez3		Pattin13	1941			Cicotte20
	P. Martinez2		Culp, Siebert12		Grove, Ja. Wilson9		Arellanes17
	Nomo2		Culp15		Grove17		C. Young30
	P. Martinez7		Culp9		Grove12		C. Young33
	P. Martinez5		Culp11		Grove21		C. Young28
	P. Martinez3		Lonborg15		W. Ferrell*28		C. Young31
	Wakefield4		Stange8		W. Ferrell*31		C. Young40
	Clemens, Wakefield6		Monbouquette10	1934	W. Ferrell17		C. Young**34
	Wakefield6		Monbouquette7	1933	Rhodes14		C. Young*41
	Clemens3		Monbouquette 13		Andrews8	1901	C. Young38
1993	3 players2		Monbouquette11		MacFayden17		
	Clemens11	1961			Gaston20		
1991	Clemens13	11960	Monbouquette12	1929	Gaston20	l	
			SAV	ES#			
	Barnes24		Reardon21	l .	Fornieles11	l	E. Morris5
	Barnes, Workman 9		L. Smith25		Kiely12		MacFayden, Ruffing 2
	Workman16		L. Smith29		Delock11	1926	Wingfield3
	Kimbrel42		Gardner10		Delock9		Wingfield2
	Kimbrel35		B. Stanley16		Kinder18		Quinn7
	Kimbrel31		Crawford12		Kinder15	1923	•
	Uehara25		B. Stanley22		Kinder*27	1922	
	Uehara26		B. Stanley33	l .	Benton6		A. Russell3
	Uehara21		Clear, B. Stanley14	1951			Pennock2
	Aceves25		Clear9		Kinder9		A. Russell4
2011	Papelbon31		Burgmeier24	1949			Bush2
	Papelbon37		Drago13		E. Johnson5	1917	Ruth2
	Papelbon38	1978	B. Stanley10		E. Johnson8		Leonard6
	Papelbon41		Campbell*31		Klinger*9		Mays*7
	Papelbon37		Willoughby10		Barrett3		Leonard3
	Papelbon35		Drago15		Barrett8		Bedient Hall 2
7005	Foulko 15	1 1 U //	Somi 10	1 1 1 1 1 2	N/I Krown Q	1 1U17	Regiont Hall 7

1974 Segui10

1972 Bolin, B. Lee5

1971 Lyle.....16

1970 Lyle.....20

1969 Lyle.....17

1968 Stange.....12

1966 McMahon.....9

1965 Radatz.....22

1964 Radatz.....*29

1963 Radatz.....25

1962 Radatz....*24

1961 Fornieles......15

1991 Reardon............40 | 1960 Fornieles........**14 | 1929 Gaston..................2

Wyatt20

2004 Foulke.......32 | 1973 Bolin...............15

1967

* led AL ** tied for AL lead # saves first became an official statistic in 1969

1942 M. Brown**4

1941 Ryba.....6

1940 Ja. Wilson5

1939 Heving......7

1938 McKain.....6

1937 Ja. Wilson7

1936 Ja. Wilson3

1935 Walberg.....3

1934 Ostermueller.....3

1933 Kline.....4

1932 W. Moore4

1931 W. Moore*10

1930 Gaston, MacFayden...2

1910 Hall.....2

1909 Arellanes*8

1908 3 players.....2

1907 Pruiett3

1906 3 players.....2

1905 Dinneen.....1

1904 C. Young......1 1903 Dinneen, Young ... ** 2

1902 Altrock......1

1901 T. Lewis......1

Annual Pitching Leaders, Continued

INNINGS

2021	Eovaldi182.1	1990	Clemens228.1	1959	Brewer215.1		
2020	Pérez62.0	1989	Clemens253.1	1958	Brewer227.1	1927	Wiltse219.0
2019	Rodriguez203.1	1988	Clemens264.0	1957	F. Sullivan240.2	1926	Wiltse196.1
	Porcello191.1		Clemens281.2	1956	Brewer244.1	1925	Ehmke260.2
2017	Sale*214.1	1986	Clemens254.0	1955	F. Sullivan*260.0	1924	Ehmke*315.0
2016	Price*230.0	1985	Boyd272.1	1954	F. Sullivan206.1	1923	Ehmke316.2
2015	Miley193.2	1984	Hurst218.0	1953	Parnell241.0	1922	Quinn256.0
2014	Buchholz170.1	1983	Tudor242.0	1952	Parnell214.0	1921	S. Jones298.2
2013	Lester213.1	1982	Eckersley224.1	1951	Parnell221.0	1920	S. Jones274.0
2012	Lester205.1	1981	Eckersley154.0	1950	Parnell249.0	1919	S. Jones245.0
2011	Beckett193.0	1980	Torrez207.1	1949	Parnell*295.1	1918	Mays293.1
2010	Lackey215.0	1979	Torrez252.1	1948	Dobson245.1	1917	Ruth326.1
2009	Beckett212.1	1978	Eckersley268.1	1947	Dobson228.2	1916	Ruth323.2
	Lester210.1		Jenkins193.0	1946	Hughson278.0	1915	Foster255.1
2007	Matsuzaka204.2	1976	Tiant279.0	1945	Ferriss264.2	1914	Ra. Collins272.1
2006	Beckett204.2	1975	B. Lee, Tiant 260.0	1944	Hughson203.1		Leonard259.1
	Wakefield225.1		Tiant311.1		Hughson266.0		J. Wood344.0
2004	Schilling226.2	1973	B. Lee284.2	1942	Hughson*281.0	1911	J. Wood275.2
	Lowe203.1		Pattin253.0	1941	Newsome213.2	1910	Cicotte250.0
2002	Lowe219.2	1971	Culp242.1		Bagby Jr182.2	1909	Arellanes230.2
2001	Nomo198.0	1970	Culp251.1	1939	Grove191.0	1908	C. Young299.0
	P. Martinez217.0		Culp227.0		Bagby Jr198.2		C. Young343.1
	P. Martinez213.1		Culp216.1		Grove262.0		C. Young287.2
	P. Martinez233.2		Lonborg273.1		W. Ferrell*301.0		C. Young320.2
	Wakefield201.1		Lonborg181.2		W. Ferrell*322.1		C. Young380.0
	Clemens242.2		E. Wilson230.2		Rhodes219.0		C. Young*341.2
	Wakefield195.1		Monbouquette234.0		Rhodes232.0		C. Young*384.2
	Clemens170.2		Monbouquette266.2		B. Weiland195.2	1901	C. Young371.1
	Darwin229.1		Conley241.2		Ja. Russell232.0		
	Clemens246.2		Monbouquette236.1		Gaston273.0		
1991	Clemens*271.1	1960	Monbouquette215.0	1929	Ruffing244.1	l	

STRIKEOUTS

			SIRIK	FOOIS			
2021	Eovaldi195	1990	Clemens209	1959	Brewer121	1928	Ruffing118
	Eovaldi52		Clemens230		Brewer124		S. Harriss, Ruffing 77
2019	Sale218	1988	Clemens*291	1957	Brewer128	1926	Wiltse59
2018	Sale237	1987	Clemens256	1956	Brewer127	1925	Ehmke95
2017	Sale*308	1986	Clemens238	1955	F. Sullivan129	1924	Ehmke119
2016	Price228	1985	Hurst189	1954	F. Sullivan124	1923	Ehmke121
2015	Porcello149	1984	Ojeda137	1953	Parnell136	1922	Ri. Collins69
2014	Lester149	1983	Tudor136	1952	McDermott117	1921	S. Jones98
2013	Lester177	1982	Tudor146	1951	McDermott127	1920	Bush88
2012	Doubront167	1981	Clear82	1950	McDermott96	1919	Pennock70
2011	Lester182	1980	Eckersley121	1949	Kinder138	1918	Bush125
2010	Lester225	1979	Eckersley150	1948	Dobson116	1917	Leonard144
2009	Lester225	1978	Eckersley162	1947	Hughson119	1916	Ruth170
2008	Beckett172	1977	Tiant124	1946	Hughson172	1915	Leonard116
2007	Matsuzaka201	1976	Jenkins142	1945	Ferriss94	1914	Leonard176
2006	Schilling183	1975	Tiant142	1944	Hughson112	1913	Leonard144
2005	Wakefield151	1974	Tiant176	1943	Hughson114	1912	J. Wood258
2004	P. Martinez227	1973	Tiant206	1942	Hughson**113	1911	J. Wood231
2003	P. Martinez206	1972	Pattin168	1941	M. Harris111	1910	J. Wood145
2002	P. Martinez*239	1971	Culp151	1940	Ja. Wilson102	1909	J. Wood88
2001	Nomo*220	1970	Culp197	1939	Grove81	1908	C. Young150
2000	P. Martinez*284	1969	Culp172	1938	Grove99	1907	C. Young147
1999	P. Martinez*313	1968	Culp190	1937	Grove153	1906	C. Young140
1998	P. Martinez251	1967	Lonborg*246	1936	Grove130	1905	C. Young210
1997	Gordon159	1966	Lonborg131	1935	Grove121	1904	C. Young200
1996	Clemens*257	1965	E. Wilson164	1934	Welch91	1903	C. Young176
1995	Hanson139	1964	Radatz181	1933	B. Weiland97	1902	C. Young160
1994	Clemens168	1963	Monbouquette 174	1932	B. Weiland63	1901	C. Young*158
1993	Clemens160	1962	Monbouquette 153	1931	MacFayden74		=
1992	Clemens208	1961	Monbouquette 161	1930	Gaston99		
1991	Clemens*241	1960	Monbouquette 134	1929	Ruffing109		

* led AL ** tied for AL lead

No-Hitters/1-Hitters

No-Hitters by Red Sox (18)

no mitters wy means.		
PITCHER	GAME	STATS
Jon Lester (L)	5/19/2008 vs. KC (W, 7-0)	9.0 IP, 2 BB, 9 SO
Clay Buchholz	9/1/2007 vs. BAL (W, 10-0)	9.0 IP, 3 BB, 9 SO
Derek Lowe	4/27/2002 vs. TB (W, 10-0)	9.0 IP, 1 BB, 6 SO
Hideo Nomo	4/4/2001 at BAL (W, 3-0)	9.0 IP, 3 BB, 11 SO
Dave Morehead	9/16/1965 vs. CLE (W, 2-0)	9.0 IP, 1 BB, 8 SO
Bill Monbouquette	8/1/1962 at CWS (W, 1-0)	9.0 IP, 1 BB, 7 SO
Earl Wilson	6/26/1962 vs. LAA (W, 2-0)	9.0 IP, 4 BB, 5 SO
Mel Parnell (L)	7/14/1956 vs. CWS (W, 4-0)	9.0 IP, 2 BB, 4 SO
Howard Ehmke	9/7/1923 at PHI (W, 4-0)	9.0 IP, 1 BB, 1 SO
Dutch Leonard (L)	6/3/1918 at DET (W, 5-0)	9.0 IP, 1 BB, 4 SO
*Babe Ruth (L), Ernie Shore	6/23/1917 vs. WSH-G1 (W, 4-0)	9.0 IP, 0 BB, 2 SO
Dutch Leonard (L)	8/30/1916 vs. STL (W, 4-0)	9.0 IP, 2 BB, 3 SO
Rube Foster	6/21/1916 vs. NYY (W, 2-0)	9.0 IP, 3 BB, 3 SO
Smoky Joe Wood	7/29/1911 vs. STL-G1 (W, 5-0)	9.0 IP, 2 BB, 12 SO
Cy Young	6/30/1908 at NYY (W, 8-0)	9.0 IP, 1 BB, 2 SO
Bill Dinneen	9/27/1905 vs. CWS-G1 (W, 2-0)	9.0 IP, 2 BB, 6 SO
Jesse Tannehill (L)	8/17/1904 at CWS (W, 6-0)	9.0 IP, 1 BB, 4 SO
Cy Young	5/5/1904 vs. PHI (W, 3-0)	9.0 IP, 0 BB, 8 SO

bold=perfect game

*Babe Ruth started the game but was ejected by home plate umpire Brick Owen after walking leadoff batter Eddie Foster. Ernie Shore relieved Ruth. Foster was thrown out stealing. and Shore retired the next 26 batters.

Other notable games:

On 10/1/2006, RHP Devern Hansack allowed 0 hits and threw all 5.0 innings in the Sox' 9-0, rain-shortened win vs. BAL (1 BB, 6 SO).

On 4/12/1992, LHP Matt Young threw an 8.0-inning complete game and allowed 0 hits in a 2-1 loss at CLE-G1 (7 BB, 6 SO).

No-Hitters Against Red Sox (12)

PITCHER	DATE	OPP.	IP	BB	K	SCORE	SOX W/L
Sean Manaea (L)	4/21/2018	at OAK	9.0	2	10	0-3	C. Sale
Chris Bosio	4/22/1993	at SEA	9.0	2	4	0-7	J. Hesketh
Dave Righetti (L)	7/4/1983	at NYY	9.0	4	9	0-4	J. Tudor
Tom Phoebus	4/27/1968	at BAL	9.0	3	9	0-6	G. Waslewski
Jim Bunning	7/20/1958 (G1)	vs. DET	9.0	2	12	0-3	F. Sullivan
Allie Reynolds	9/28/1951 (G1)	at NYY	9.0	4	9	0-8	M. Parnell
Bobby Burke (L)	8/8/1931	at WSH	9.0	5	8	0-5	W. Moore
Ted Lyons	8/21/1926	vs. CWS	9.0	1	2	0-6	S. Harriss
Walter Johnson	7/1/1920	vs. WSH	9.0	0	10	0-1	H. Harper
George Mogridge (L)	4/24/1917	vs. NYY	9.0	3	3	1-2	D. Leonard
Ed Walsh	8/27/1911	at CWS	9.0	1	8	0-5	R. Collins
Dusty Rhoads	9/18/1908	at CLE	9.0	2	2	1-2	F. Arellanes

NOTE: There has never been a perfect game thrown against the Red Sox.

On 9/18/1934 at STL, Bobo Newsom pitched 9.0 hitless innings against the Red Sox, then allowed a hit in the 10th inning (BOS won, 2-1) On 8/6/1967 at MIN, Dean Chance threw a complete game and allowed 0 hits in a 5.0-inning, rain-shortened win vs. BOS

Most Recent One-Hitters by Red Sox

PITCHER	DATE	OPP.	HITTER	HIT	INN.	OUT	SCORE
Porcello	8/3/2018	vs. NYY	Andújar	HR	3	0	4-1
Fister	8/22/2017	at CLE	F. Lindor	HR	1	0	9-1
Lester (L)	5/10/2013	TOR	M. Izturis	2B	6	2	5-0
Beckett	6/15/2011	at TB	R. Brignac	1B	3	2	3-0
Lester (L), Delcarmen, Bard, Papelbon	5/25/2010	at TB	W. Aybar	1B	4	1	2-0
Matsuzaka, Bard	5/22/2010	at PHI	J. Castro	1B	8	2	5-0
Schilling	6/7/2007	at OAK	S. Stewart	1B	9	2	1-0
Lester (L), Papelbon	7/18/2006	KC	M. Teahen	1B	2	1	1-0
Wells (L), Timlin, Foulke	6/14/2005	CIN	R. Freel	1B	6	2	7-0
H. Nomo	5/25/2001	TOR	S. Stewart	2B	4	0	4-0
P. Martinez	8/29/2000	at TB	J. Flaherty	1B	9	0	8-0
P. Martinez	9/10/1999	at NYY	C. Davis	HR	2	2	3-1
Sele, Gordon	9/3/1997	at MON	M. Lansing	HR	3	2	0-1
Darwin	8/18/1993	CWS	D. Pasqua	3B	8	1	5-0
Viola (L)	9/30/1992	at TOR	D. White	1B	9	0	1-0
Harris, Reardon	6/7/1990	NYY	J. Barfield	1B	5	2	3-0
Clemens	9/10/1988	CLE	D. Clark	1B	8	1	6-0
Nipper, Crawford	7/11/1985	at SEA	I. Calderon	1B	6	1	7-1
Tudor (L)	5/27/1983	at TOR	D. Collins	1B	4	1	2-0
Eckersley	9/26/1980	at TOR	J. Mayberry	HR	5	0	3-1

Notable Beginnings/Long Outings

Red Sox Who Pitched Shutouts in Their Major League Debut

PITCHER	DATE	OPPONENT	SCORE	HITS
Billy Rohr (L)	4/14/1967	at NYY	3-0	1
Dave Morehead	4/13/1963	at WAS	3-0	5
Dave Ferriss	4/29/1945 (G1)	at PHA	2-0	5
George Hockette	(L) 9/17/1934	at STL	3-0	2
Buck O'Brien	9/9/1911	at PHA	2-0	6
Larry Pape	7/6/1909 (G2)	vs. WAS	2-0	4
Rube Kroh (L)	9/30/1906 (G2)	at STL	2-0	2

Red Sox Who Pitched Shutouts in Their First Major League Start

(Had Previously Pitched In Relief)

PITCHER	DATE	OPPONENT	SCORE	HITS
Jim Wright	5/6/1978 (G2)	vs. CWS	3-0	7
Russ Kemmerer	7/18/1954 (G1)	vs. BAL	4-0	1
Ben Flowers	8/5/1953	vs. STL	5-0	8

Strikeout Records

Single-Game Strikeout Highs

RAN	K/PITCHER	SO	DATE/OPP	RANK/PITCHER	SO	DATE/OPP
1.	Clemens	20	9/18/1996 at DET	11. Sale (L)	15	5/11/2018 at TOR
	Clemens	20	4/29/1986 vs. SEA	Lester (L)	15	5/3/2014 vs. OAK
3.	P. Martinez	17	5/6/2000 vs. TB	P. Martinez	15	7/23/2000 vs. CWS
	P. Martinez	17	9/10/1999 at NYY	P. Martinez	15	5/12/2000 at BAL
	Monbouquette	17	5/12/1961 at WAS	P. Martinez	15	9/4/1999 at SEA
	Sale (L)	17	5/14/2019 vs. COL	P. Martinez	15	8/24/1999 at MIN
7.	P. Martinez	16	4/8/2001 vs. TB	P. Martinez	15	5/12/1999 vs. SEA
	P. Martinez	16	6/4/1999 vs. ATL	P. Martinez	15	5/7/1999 vs. ANA
	Clemens	16	7/15/1988 vs. KC (G1)	Clemens	15	7/9/1988 at CWS (G2, 10)
	Clemens	16	5/9/1988 at KC	Clemens	15	8/21/1984 vs. KC
				McDermott (L)	15	7/28/1951 vs. CLE (16)
				J. Wood	15	7/7/1911 at STL
				I Harris	15	9/1/1906 vs PHA

Single-Game Strikeout Highs by Opponent

	J		· · · · · · · · · · · · · · · · · · ·	<u> </u>		
RANK/PITCHER		RANK/PITCHER SO		RANK/PITCHER	SO	DATE/OPP
1.	N. Ryan	19	8/12/1974 at CAL	11. Mussina	15	9/24/2000 vs. BAL
	N. Ryan	19	6/14/1974 at CAL (15)	R. Johnson (L)	15	4/10/1998 vs. SEA
	J. Coombs	19	9/1/1906 vs. PHA	N. Ryan	15	5/6/1977 vs. CAL
4.	R. Waddell (L)	17	9/5/1905 vs. PHA	N. Ryan	15	6/19/1976 at CAL
5.	Clemens	16	7/12/1997 vs. TOR	N. Ryan	15	4/30/1974 vs. CAL
	N. Ryan	16	7/9/1972 at CAL	M. Lolich (L)	15	10/2/1972 at DET
	H. Score (L)	16	5/1/1955 at CLE (G2)	D. Chance	15	6/2/1964 at LAA
	J. Harshman (L)	16	7/25/1954 vs. CWS (G1)	C. Pascual	15	4/18/1960 at WAS
	B. Feller	16	8/25/1937 at CLE (G1)	E. Walsh	15	8/11/1910 at CWS
	R. Waddell (L)	16	7/9/1902 vs. PHA (17)	R. Waddell (L)	15	5/29/1907 at PHA (G2)

Club Fielding Records

+ML record (since 1900) ++tied for ML record *AL record **tied for AL record

Team Fielding, Season

MOST PUTOUTS	4,447 in 2017 (162 games)
FEWEST PUTOUTS (min. 150 games)	3,952 in 1938 (150 games)
MOST ASSISTS	
FEWEST ASSISTS (min. 150 games)	1,309 in 2017 (162 games)
MOST CHANCES ACCEPTED	
FEWEST CHANCES ACCEPTED (min. 150 games)	5,786 in 2021 (162 games)
MOST ERRORS	
FEWEST ERRORS	
MOST ERRORLESS GAMES	108 in 2006 (162 games)
MOST CONSECUTIVE GAMES, without an error	
MOST DOUBLE PLAYS	
FEWEST DOUBLE PLAYS	
MOST CONSECUTIVE GAMES, one or more double plays	25++ (38 double plays), 1951
MOST TRIPLE PLAYS	3++ in 1979 (160 games) and in 1924 (156 games)
MOST PASSED BALLSFEWEST PASSED BALLS	
FEWEST PASSED BALLS	3 in 1975 (160 G); 1933 (149 G)
HIGHEST FIELDING PERCENTAGE	
LOWEST FIELDING PERCENTAGE	

Triple Plays and Hidden Ball Plays

IICCCIIC I	icu sor		c i lays		
DATE	OPP.	INN.	BATTER	BASES	DETAILS
8/15/2017	vs. STL	4	Y. Molina	123	Grounder to 3B Devers, touches 3B, to 2B Núñez, to 1B Moreland
8/16/2011	vs. TB (G	2) 4	S. Rodríguez	12_	Grounder to 3B Lowrie, touches 3B, to 2B Pedroia, to 1B González
7/8/1994	vs. SEA	6	M. Newfield	12_	Liner caught by SS Valentin, touches 2B, tags runner*
7/28/1979	at TEX	1	A. Oliver	1_3	Pop fly to 2B Brohamer, to 1B Watson, to 3B Hobson
7/23/1979	vs. CAL	8	W. Aikens	123	Liner caught by SS Burleson, touches 2B, to 1B Yastrzemski
5/10/1979	vs. CAL	7	J. Rudi	12_	Pop fly to 2B Remy, to SS Burleson, to 1B Scott
5/25/1972	vs. BAL	4	E. Hendricks	12_	Liner to 1B Josephson, touches 1B, to SS Aparicio who tags runner
7/15/1967	vs. BAL	1	P. Blair	12_	Liner to 3B Foy, to 2B Andrews, to 1B Scott
4/23/1966	vs. CLE	9	M. Alvis	1_3	Grounder to 2B Smith, to SS Petrocelli, to 1B Scott, to C Tillman
8/18/1965	at BAL	1	B. Robinson	12_	Grounder to 3B Malzone, to 2B Mantilla, to 1B Horton, to 3B Malzone
9/28/1963	vs. LAA	7	F. Torres	12_	Bunt to P Smith, to 3B Malzone, to SS Bressoud, to 2B Mantilla (1B)
6/23/1954	at BAL	1	S. Mele	123	Grounder to SS Bolling, to 2B Consolo, to 1B Agganis, to C White
NOTE: The De	d Say have t	turned 20	triple playe in club	hictory	

NOTE: The Red Sox have turned 30 triple plays in club history.

Recent Triple Plays by Opponents

DATE	OPP.	INN.	BATTER	BASES	DETAILS
5/2/2017	vs. BAL	8	J. Bradley Jr.	12_	SS Hardy to 2B Schoop, tags runners, touches 2B, to 1B Davis
8/6/2001	vs. TEX	4	S. Hatteberg	12_	Liner to SS Rodriguez, to 2B Velarde, touches 2B, tags runner
6/6/1996	vs. CWS	1	T. Naehring	12_	Grounder to 3B Ventura, touches 3B, to 2B Durham, to 1B Thomas
7/17/1990*	vs. MIN	8	J. Reed	12_	Grounder to 3B Gaetti, touches 3B, to 2B Newman, to 1B Hrbek
7/17/1990*	vs. MIN	4	T. Brunansky	123	Grounder to 3B Gaetti, touches 3B, to 2B Newman, to 1B Hrbek
7/4/1988	at KC	4	J. Rice	12_	Pop fly to CF Wilson, to 2B White, to 1B Brett
4/28/1971	vs. MIL	3	B. Conigliaro	1_3	Grounder to SS Auerbach, to 2B Kubiak, to 1B Hegan, to C Rodriguez
9/4/1966 (G2)	at KCA	1	T. Conigliaro	123	Grounder to SS Campaneris, to 2B Green, to 1B Talton, to C Roof
9/4/1965 (G2)	at NYY	2	B. Tillman	12_	Grounder to 3B Boyer, to 2B Richardson, to 1B Pepitone, to 3B Boyer
4/24/1954	at WAS	3	K. Olson	12_	Bunt pop to P McDermott, to SS Hoderlein, to 1B Sievers
8/29/1953	at CWS	9	K. Olson	12_	Liner to 1B Fain, tags 1B, to SS Carrasquel (2B)
NOTE: The Red S	ov have hit i	nto 33 trin	a nlave in club hiete	nn/	

^{*} Red Sox became the first team in major league history to hit into 2 triple plays in the same game.

Recent Red Sox Hidden Ball Plays

PLAYER, POS	DATE	OPP.	INN.	BASE	DETAILS/BASE RUNNER
Julio Lugo, SS	6/8/2007	at ARI	3	2B	Lugo/A. Callaspo
Steve Lyons, 2B	5/13/1991	vs. CWS	4	2B	Lyons/O. Guillen
Marty Barrett, 2B	9/5/1988	at BAL	4	2B	Flip to J. Reed/J. Traber
Marty Barrett, 2B	7/21/1985	vs. CAL	6	2B	Flip to G. Hoffman/D. DeCinces
Marty Barrett, 2B	7/7/1985	at CAL	2	2B	Barrett/B. Grich
Jackie Gutierrez, SS	8/17/1984	vs. MIN	7	2B	Gutierrez/T. Teufel

NOTE: There have been 18 documented hidden ball plays by Red Sox players. Marty Barrett (see above) and SS Johnny Pesky are the only known Sox to do so more than once. Pesky had 3 hidden ball plays vs. Bill Zuber (1942, WAS), Tommy Henrich (1942, NYY), and Buddy Lewis (1947, WAS). Thanks to Bill Deane of SABR for his research.

^{*} Unassisted triple play, the 2nd in club history, also 1B George Burns on 9/14/23 vs. Cleveland.

Errorless Streaks

Consecutive Games	
FIRST BASE Season: *135 K. Youkilis	OUTFIELD Season: 154 J. Ellsbury
SECOND BASE Season: 73 B. Doerr	CATCHER Season: 90 T. Pena
SHORTSTOP Season: 57 Al. Gonzalez	PITCHER (STARTER) Season: 47 E. Morris
THIRD BASE Season: 77 R. Petrocelli	PITCHER (RELIEVER) Season: 76 M. Timlin (15 TC)
Consecutive Chances	
FIRST BASE Season: *1,300 S. McInnis5/31-10/2/1921 Career: *2,379 K. Youkilis7/4/2006-6/6/2008	OUTFIELD Season: 394 J. Ellsbury
SECOND BASE Season: 414 B. Doerr	CATCHER Season: 640 S. León
SHORTSTOP Season: 222 V. Stephens	PITCHER (STARTER) Season: 84 Ja. Russell
THIRD BASE Season: 232 R. Petrocelli	*AL Record

Career Fielding Leaders

THIRD BASE

1.

2.

3.

Games Played FIRST BASE

Vaughn......928

Todt 852

2.

3.

3.

5.	Yastrzemski/65	5.	J. Collins /35
SEC	OND BASE	SHO	RTSTOP
1.	Doerr 1,852	1.	E. Scott1,093
2.	Pedroia1,492	2.	Bogaerts
3.	H. Ferris983	3.	Burleson
4.	Barrett906	4.	Garciaparra956
5.	Remy685	5.	Parent909
٥.	Reilly 000	٥.	raieiit909
Fiel	ding Percentage		
FIRS	T BASE	SHO	RTSTOP
1.	Youkilis	1.	Bogaerts
2.	McInnis	2.	Valentin
3.	Runnels	3.	V. Stephens
4.	Yastrzemski994	4.	
5.	Todt	5	Petrocelli
٠.	1941	5.	1 00 00011 1111111111111111111111111111
SEC	OND BASE	CATO	CHER
1.	Pedroia	1.	Vázquez
2.	M. Barrett	2.	T. Pena
3.	Ch. Schilling	3.	Varitek
4.	Jo. Reed	4.	
5.	Remy	5.	
٥.	,] .	
THIR	D BASE	OUT	FIELD
		1	

НОЕ	RTSTOP	
	Bogaerts	.978
	Valentin	
3.	V. Stephens	.971
4.	Burleson	.970
5.	Petrocelli	.970
CATC	HER	
1.	Vázquez	.995
2.	T. Pena	.994

Boggs1,520

Malzone1,335

Gardner 929

3.	Varitek	.994
4.	Tillman	.988
5.	R. Ferrell	.987
	FIELD	
1.	Ellsbury	.995
2.	Ellsbury Da. Lewis	.992
3.	Betts	.992
4.	Damon	.991
E .	Dundley Iv	000

CAT	CHER	
1.	Varitek	1,488
2.	Fisk	990
		967
4.	Gedman	858
5.	Carrigan	649
	3	

OUTFIELD							
1.	T. Williams	2,151					
2.	Evans	2,079					
3.	Yastrzemski	2,076					
4.	Hooper	1,637					
5.	Rice	1,543					

ITCHER						
1.	Monbouquette	.985				
	Dobson					
	F. Sullivan					
	D. Ferriss					
5.	W. Nixon	.977				

NOTE: Min. 200 total chances for pitchers; min. 400 games for all other positions.

Career Fielding Leaders, Continued

Assists	Double Plays	Putouts
FIRST BASE	FIRST BASE	FIRST BASE
1. J. Foxx614	1. G. Scott815	1. Todt 8,676
2. Todt	2. Vaughn	2. G. Scott
3. G. Scott590	3. J. Foxx	3. Vaughn
4. Vaughn544	4. Todt	4. J. Foxx
5. Yastrzemski 512	5. Yastrzemski	5. Yastrzemski 6,459
5. fastrzeniski 512	5. fastrzeniski 610	5. fastrzeniski 6,459
SECOND BASE	SECOND BASE	SECOND BASE
1. Doerr 5,710	1. Doerr 1,507	1. Doerr 4,928
2. Pedroia4,004	2. Pedroia940	2. Pedroia2,574
3. H. Ferris	3. M. Barrett578	3. H. Ferris
4. M. Barrett2,627	4. Remy466	4. M. Barrett1,820
5. Remv	5. Goodman	5. Goodman
5,	3. 3334	3. Godanian illinininin 1,120
THIRD BASE	THIRD BASE	THIRD BASE
1. Boggs2,956	1. Boggs299	1. Malzone1,270
2. Malzone2,824	2. Malzone 286	2. Boggs1,165
3. L. Gardner1,821	3. Tabor 153	3. L. Gardner 1,008
4. Tabor 1,662	4. Petrocelli150	4. J. Collins968
5. J. Collins1,573	5. Pesky121	5. Tabor853
SHORTSTOP	SHORTSTOP	SHORTSTOP
1. E. Scott3,394	1. Burleson 698	1. E. Scott2,310
2. Burleson 3,240	2. Cronin565	2. He. Wagner1,923
3. Parent2,979	3. Bogaerts535	3. Parent1,856
4. Garciaparra	4. Garciaparra 534	4. Burleson1,826
5. Cronin	5. E. Scott	5. Cronin
CATCHER	CATCHER	CATCHER
CATCHER	CATCHER	CATCHER
1. Criger877	1. S. White	1. Varitek10,166
2. Carrigan 854	2. Varitek72	2. Fisk5,111
3. Varitek541	3. Carrigan66	3. Vázquez4,705
4. S. White 482	4. Criger62	4. Gedman4,675
5. Fisk480	5. Fisk61	5. S. White 4,458
OUTFIELD	OUTFIELD	OUTFIELD
1. Hooper260	1. Speaker64	1. D. Evans4.255
2. Speaker207	2. Hooper56	2. T. Williams
3. Yastrzemski	3. D. Evans	3. Yastrzemski
4. Du. Lewis180	4. Du. Lewis	4. DiMaggio3,859
5. D. Evans151	5. DiMaggio32	5. Rice
J. D. Evalis131	J. Dilviaggio32	5. Rice
PITCHER	PITCHER	PITCHER
1. C. Young689	1. B. Stanley38	1. Clemens214
2. Winter 466	2. F. Sullivan30	2. Wakefield213
3. Mays 450	3. W. Nixon27	3. Buchholz132
4. Dinneen405	Parnell27	4. Brewer125
5. J. Wood402	5. Wakefield26	5. B. Stanley122
		,

Opening Day Starts

Opcilling	Day Starts		
POS.	PLAYER	# OF LINEUPS	YEARS
RHP	Roger Clemens	8	1988-94, 96
LHP	Jon Lester	4	2011-14
	Mel Parnell	4	1950, 52-54
C	Jason Varitek	10	2000-09
1B	George Scott	7	1967-68, 70-71, 77-79
	Mo Vaughn	7	1992-98
2B	Bobby Doerr	13	1937-41, 43-44, 46-51
SS	Xander Bogaerts	8	2014-21
	Everett Scott	8	1914-21
3B	Wade Boggs	10	1983-92
LF	Carl Yastrzemski	15	1961-72, 74, 78-79
CF	Dom DiMaggio	9	1941-42, 46-52
RF	Dwight Evans	14	1973, 75-76, 78-87, 89
DH	David Ortiz	11	2004-12, 14, 16

NOTE: Carl Yastrzemski started a club-record 22 Opening Days (15 LF, 4 1B, 2 DH, 1 RF). Jack Rothrock had the most Opening Day positions played with 5 from 1928-32 (SS, 3B, LF, CF, RF). Billy Goodman (1B, 2B, LF, RF), Dwight Evans (1B, RF, CF, DH), and Carl Yastrzemski (1B, LF, RF, DH) started at 4 positions.

Single-Season Fielding Leaders

Puto	outs	Fiel	ding Percentage	Assi	sts
FIRST	T BASE		Γ BASE	FIRST	ΓBASE
1.	Todt*1,755, 1926	1.	Youkilis*1.000, 2007	1.	Buckner *184, 1985
2.	LaChance*1,691, 1904	2.	McInnis*.999, 1921	2.	Buckner *157, 1986
3.	McInnis1,586, 1920	3.	Ad. González	3.	Ouintana *137 1990
4.	McInnis	4.	Moreland	4.	Quintana*137, 1990 Stuart*134, 1963
5.	LaChance*1,544, 1902	5.	Ad. González997, 2011	5.	Todt*126, 1926
SECO	ND BASE	SECO	OND BASE	SECO	ND BASE
1.	Mambaganes *462 1024	1.	Pedroia*.997, 2014	1.	Wambsganss 494, 1924
2.	Doerr	2.	Loretta	2.	Doerr*490, 1943
3.	H Forric *424 1907	3.	Pedroia	3.	Pratt
4.	Doorr *420 1046	4.	Dears 002 1049	4.	Doerr*483, 1946
5.	Doerr*415, 1943	5.	Doerr	5.	Doerr
THIR	D BASE	TUID	D BASE	THIR	D BASE
1.	I Collins 203 1901	1.	Lowell 987 2006	1.	Malzone
2.	J. Collins203, 1901 J. Collins*191, 1904	2.	Lowell	2.	Malzone
3.	Gardner 187 1914	3.	Hatton	3.	Boggs368, 1983
4.	Pesky*184, 1949	4.	Pocky 974 1950	4.	Malzone 357, 1959
5.	Lord181, 1908		Pesky	5.	Tabor 338, 1939
Э.	LUIU101, 1900	5.	Mueller	٥.	IdDUI
	RTSTOP *200, 1021		RTSTOP		RTSTOP
1.	E. Scott*380, 1921 He. Wagner*373, 1908	1.	Al. Gonzalez *.985, 2006	1.	He. Wagner569, 1908 V. Stephens*540, 1948
2.	He. Wagner	2.	S. Drew984, 2013	2.	v. Stepnens540, 1948
3.	He. Wagner332, 1912 E. Scott*330, 1920	3.	Bogaerts	3.	Burleson 528, 1980
4.	E. Scott*330, 1920	4.	Bogaerts983, 2021		E. Scott528, 1921
5.	Parent327, 1904	5.	V. Štephens981, 1950	5.	Burleson 523, 1979
CATC		CATO	HER	CATC	HER
1.	Vázquez*1,136, 2021	1.	Cerone*1.000, 1988 Daley*1.000, 1957 Vázquez*.999, 2019	1.	Criger*156, 1903 Criger*147, 1905 Carrigan134, 1910
2.	Vázquez 994, 2019 Varitek *972, 1999 Varitek *937, 2007		Daley*1.000, 1957	2.	Criger *147, 1905
3.	Varitek*972, 1999	3.	Vázguez*.999, 2019	3.	Carrigan 134, 1910
4.	Varitek*937, 2007	4.	1eon 999 7018	4.	Schang 131, 1919
5.	Varitek912, 2002	5.	Varitek	5.	Carrigan127, 1913
OUTF	FIELD	оит	FIELD	OUTF	FIELD
1.	DiMaggio*503, 1948 T. Oliver*477, 1930 Piersall*455, 1956	1.	Bradley Jr *1.000, 2020	1.	Speaker *35, 1912 Speaker *35, 1909 Flagstead *33, 1923 Speaker *30, 1913 Hooper *30, 1910
2.	T. Oliver*477, 1930	l	Fllshury *1 000 2011		Speaker*35, 1909
3.	Piersall *455, 1956		Ray *1 000 2009	3.	Flagstead *33, 1923
4.	Cramer *443, 1936		Fllshury *1 000, 2008	4.	Speaker *30, 1913
5.	Cramer *443, 1936 DiMaggio*439, 1942		Vastrzemski *1 000, 2000		Hooper *30, 1910
			Bradley Jr. *1.000, 2020 Ellsbury. *1.000, 2011 Bay. *1.000, 2009 Ellsbury. *1.000, 2008 Ellsbury. *1.000, 1977 Harrelson. *1.000, 1968		
PITCI	HER			PITCI	HER
1.	Boyd*42, 1985 J. Wood*41, 1912 Clemens*31, 1991 Monbouquette*31, 1963 Wakefield30, 2005	PITC	HER	1.	Mays*122, 1918 Mays*118, 1917 Mays117, 1916 J. Wood110, 1912
2.	J. Wood*41, 1912	1.	Eovaldi*1.000. 2021	2.	Mays*118, 1917
3.	Clemens*31, 1991		Pérez*1.000, 2020	3.	Mays 117, 1916
	Monbouguette *31, 1963		Lowe*1.000, 2003	4.	J. Wood110, 1912
5.	Wakefield30, 2005		Monbouquette *1,000, 1963	5.	Tannehill107, 1904
			Eovaldi		,
Dou	ble Plays				
	T RASE	SHO	RTSTOP	OUTF	FIELD
	T RASE	1.	RTSTOP Burleson*147, 1980	OUTF 1.	FIELD Speaker*12, 1914
FIRST	T RASE		RTSTOP Burleson*147, 1980 V. Stephens*128, 1949		-TELD Speaker*12, 1914 Speaker*12. 1909
FIRS 1	Foxx*154, 1946	1.	Burleson*147, 1980 V. Stephens*128, 1949 V. Stephens115, 1950	1.	Speaker*12, 1914 Speaker*12, 1909 Leibold*9, 1921
FIRS1 1. 2.	T BASE York*154, 1946 Foxx	1. 2. 3.	Burleson*147, 1980 V. Stephens*128, 1949 V. Stephens115, 1950		FIELD Speaker
1. 2. 3.	T BASE York*154, 1946 Foxx	1. 2.	Burleson*147, 1980 V. Stephens*128, 1949 V. Stephens115, 1950	1.	Speaker *12, 1914 Speaker *12, 1909 Leibold *9, 1921 Speaker *9, 1912
FIRS1 1. 2. 3.	F BASE York *154, 1946 Foxx 153, 1938 T. Perez 150, 1980 G. Scott 150, 1977 Lupien *149, 1943	1. 2. 3. 4.	Burleson*147, 1980 V. Stephens*128, 1949 V. Stephens	1.	Tell Speaker *12, 1914
FIRST 1. 2. 3. 5.	F BASE York	1. 2. 3. 4.	Burleson*147, 1980 V. Stephens*128, 1949 V. Stephens115, 1950 Garciaparra*113, 1997 V. Stephens113, 1948	1.	Speaker *12, 1914 Speaker *12, 1905 Leibold *9, 1921 Speaker *9, 1912 Du. Lewis 9, 1916 C. Stahl *9, 1906
5. SECO	FBASE York *154, 1946 Foxx 153, 1938 T. Perez 150, 1980 G. Scott 150, 1977 Lupien *149, 1943 ND BASE Doerr 134, 1949	1. 2. 3. 4. CATO 1.	Burleson*147, 1980 V. Stephens*128, 1949 V. Stephens	1. 3.	Speaker *12, 1914 Speaker *12, 1905 Leibold *9, 1921 Speaker *9, 1912 Du. Lewis 9, 1916 C. Stahl *9, 1906 HER
5. 5. 5. 5. 5.	F BASE *154, 1946 York *154, 1946 Foxx 153, 1938 T. Perez 150, 1980 G. Scott 150, 1977 Lupien *149, 1943 ND BASE Doerr 134, 1949 Doerr *132, 1943	1. 2. 3. 4.	Burleson*147, 1980 V. Stephens*128, 1949 V. Stephens115, 1950 Garciaparra*113, 1997 V. Stephens113, 1948 **HER Ruel*17, 1922 Pena*15, 1991	1. 3. PITCI 1.	Speaker *12, 1914 Speaker *12, 1905 Leibold *9, 1921 Speaker *9, 1912 Du. Lewis 9, 1916 C. Stahl *9, 1906 HER
5. SECO 1. 2. 3.	F BASE York	1. 2. 3. 4. CATO 1.	Burleson*147, 1980 V. Stephens*128, 1949 V. Stephens	1. 3.	Speaker *12, 1914 Speaker *12, 1905 Leibold *9, 1921 Speaker *9, 1912 Du. Lewis 9, 1916 C. Stahl *9, 1906 HER Ferriss *10, 1945 B. Stanley *8, 1980
5. SECO 1. 2. 3. 4.	FBASE York *154, 1946 Foxx 153, 1938 T. Perez 150, 1980 G. Scott 150, 1977 Lupien *149, 1943 ND BASE Doerr 134, 1949 Doerr *32, 1943 Doerr 130, 1950 Doerr *129, 1946 Toerr *129, 1946	1. 2. 3. 4. CATO 1. 2.	Burleson	1. 3. PITCI 1. 2.	Speaker *12, 1914 Speaker *12, 1905 Leibold *9, 1921 Speaker *9, 1912 Du. Lewis 9, 1916 C. Stahl *9, 1906 HER Ferriss *10, 1945 B. Stanley *8, 1980 Ehmke 8, 1923
5. SECO 1. 2. 3.	F BASE York	1. 2. 3. 4. CATO 1.	Burleson	1. 3. PITCI 1.	Speaker *12, 1914 Speaker *12, 1905 Leibold *9, 1921 Speaker *9, 1912 Du. Lewis 9, 1916 C. Stahl *9, 1906 HER Ferriss *10, 1945 B. Stanley *8, 1982 Ehmke 8, 1923 Brewer 7, 1958
5. SECO 1. 2. 3. 5.	F BASE York *154, 1946 Foxx 153, 1938 T. Perez 150, 1980 G. Scott. 150, 1977 Lupien *149, 1943 ND BASE Doerr 134, 1949 Doerr *132, 1943 Doerr 130, 1950 Doerr *129, 1946 Ch. Schilling 121, 1961	1. 2. 3. 4. CATO 1. 2.	Burleson*147, 1980 V. Stephens*128, 1949 V. Stephens	1. 3. PITCI 1. 2.	Speaker *12, 1914 Speaker *12, 1905 Leibold *9, 1921 Speaker *9, 1912 Du. Lewis 9, 1916 C. Stahl *9, 1906 HER *10, 1945 Ferriss *10, 1945 B. Stanley *8, 1988 Ehmke 8, 1923 Brewer 7, 1958 Hughson 7, 1947
5. SECO 1. 2. 3. 4. 5.	F BASE York	1. 2. 3. 4. CATO 1. 2.	Burleson*147, 1980 V. Stephens*128, 1949 V. Stephens	1. 3. PITCI 1. 2.	Speaker *12, 1914 Speaker *12, 1905 Leibold *9, 1921 Speaker *9, 1912 Du. Lewis 9, 1916 C. Stahl *9, 1906 HER *10, 1945 B. Stanley *8, 1988 Ehmke 8, 1923 Brewer 7, 1958 Hughson 7, 1942 B. Weiland 7, 1932
5. SECO 1. 2. 3. 5.	F BASE York *154, 1946 Foxx 153, 1938 T. Perez 150, 1980 G. Scott 150, 1977 Lupien *149, 1943 ND BASE Doerr 134, 1949 Doerr 130, 1950 Doerr *129, 1946 Ch. Schilling 121, 1961 D BASE Pesky *48, 1949	1. 2. 3. 4. CATO 1. 2.	Burleson*147, 1980 V. Stephens*128, 1949 V. Stephens	1. 3. PITCI 1. 2.	Speaker *12, 1914 Speaker *12, 1905 Leibold *9, 1921 Speaker *9, 1912 Du. Lewis 9, 1916 C. Stahl *9, 1906 HER Ferriss *10, 1945 B. Stanley *8, 1982 Ehmke 8, 1923 Brewer 7, 1958
5. SECO 1. 2. 3. 4. 5.	F BASE York	1. 2. 3. 4. CATO 1. 2.	Burleson*147, 1980 V. Stephens*128, 1949 V. Stephens	1. 3. PITCI 1. 2.	Speaker *12, 1914 Speaker *12, 1905 Leibold *9, 1921 Speaker *9, 1912 Du. Lewis 9, 1916 C. Stahl *9, 1906 HER *10, 1945 B. Stanley *8, 1988 Ehmke 8, 1923 Brewer 7, 1958 Hughson 7, 1942 B. Weiland 7, 1932
5. SECO 1. 2. 3. 5. SECO 1. 2. 3. 4. 5. THIRI 1.	F BASE York	1. 2. 3. 4. CATO 1. 2.	Burleson*147, 1980 V. Stephens*128, 1949 V. Stephens	1. 3. PITCI 1. 2.	Speaker *12, 1914 Speaker *12, 1905 Leibold *9, 1921 Speaker *9, 1912 Du. Lewis 9, 1916 C. Stahl *9, 1906 HER *10, 1945 B. Stanley *8, 1988 Ehmke 8, 1923 Brewer 7, 1958 Hughson 7, 1942 B. Weiland 7, 1932
FIRS1 1. 2. 3. 5. SECO 1. 2. 3. 4. 5. THIRI 1. 2.	F BASE York *154, 1946 Foxx 153, 1938 T. Perez 150, 1980 G. Scott 150, 1977 Lupien *149, 1943 ND BASE Doerr 134, 1949 Doerr 130, 1950 Doerr *129, 1946 Ch. Schilling 121, 1961 D BASE Pesky *48, 1949	1. 2. 3. 4. CATO 1. 2.	Burleson*147, 1980 V. Stephens*128, 1949 V. Stephens	1. 3. PITCI 1. 2.	Speaker *12, 1914 Speaker *12, 1905 Leibold *9, 1921 Speaker *9, 1912 Du. Lewis 9, 1916 C. Stahl *9, 1906 HER *10, 1945 B. Stanley *8, 1988 Ehmke 8, 1923 Brewer 7, 1958 Hughson 7, 1942 B. Weiland 7, 1932

^{*} led AL

NOTE: Min. 60 total chances for pitchers; min. 0.5 G/Team G for catchers; min. 0.67 G/Team G for all other positions.

Single-Game Fielding Records

+ML record (since 1900) ++tied for ML record *AL record **tied for AL record

First Base

Putouts (9 inn.) - 21

Bill Sweeney (6/24/1931), Stuffy McInnis (7/19/1918)

Putouts (extra inn.) - 31

Bob Unglaub (20 inn., 7/4/1905-G2)

Assists (9 inn.) - 6

Bill Buckner (6/14/1986), Stuffy McInnis (8/22/1918)

Assists (extra inn.) - 5

Bill Buckner (12 inn., 7/10/1986; 10 inn., 5/10/1985)

Chances accepted (9 inn.) - 22++

Stuffy McInnis (7/19/1918)

Chances accepted (extra inn.) - 32

Bob Unglaub (20 inn., 7/14/1905-G2)

Double plays (9 inn.) - 5

Many players, last: Shaw (4/18/2016)

Double plays (extra inn.) - 6**

Adrian González (17 inn., 5/6/2012)

Second Base

Putouts (9 inn.) - 10

Max Bishop (4/30/1934), Hobe Ferris (5/13/1901)

Putouts (extra inn.) - 11

Hobe Ferris (15 inn., 6/21/1902)

Assists (9 inn.) - 11

Hobe Ferris (9/23/1905-G1)

Assists (extra inn.) - 12

Hobe Ferris (20 inn., 7/4/1905-G2)

Chances accepted (9 inn.) - 16 Bobby Doerr (5/30/1946-G2), Hobe Ferris (5/13/1901)

Chances accepted (extra inn.) - 19

Dustin Pedroia (17 inn., 5/6/2012)

Double plays (9 inn.) - 5

Dustin Pedroia (4/18/2016), Bobby Doerr (8/8/1946-G2)

Double plays (extra inn.) - 5

Dustin Pedroia (17 inn., 5/6/2012)

Third Base

Putouts (9 inn.) - 6

Many players, last: Wade Boggs (5/2/1988)

Putouts (extra inn.) - 6

Harry Lord (11 inn., 7/20/1910)

Assists (9 inn.) - 10

Freddy Sanchez (6/14/2003), Frank Malzone (9/24/1957), Vern Stephens (5/23/1951)

Assists (extra inn.) - 10

Eddie Foster (13 inn., 5/5/1920)

Chances accepted (9 inn.) - 14**

Rafael Devers (9/8/2019)

Chances accepted (extra inn.) - 14

Jimmy Collins (15 inn., 6/21/1902)

Double plays (9 inn.) - 4++

Wade Boggs (8/9/1985)

Double plays (extra inn.) - 3

Frank Malzone (15 inn., 7/3/1958),

Johnny Tobin (13 inn., 4/29/1945-G2)

Shortstop

Putouts (9 inn.) - 10

Vern Stephens (6/25/1950-G1), Heinie Wagner (7/27/1907)

Putouts (extra inn.) - 8 Rabbit Warstler (15 inn., 7/23/1932-G1), Buddy Myer (12 inn., 6/10/1927), Heinie Wagner (15 inn., 7/3/1913)

Assists (9 inn.) - 11

Rick Burleson (5/7/1977), Eddie Bressoud (9/18/1962),

Topper Rigney (7/15/1926-G2)

Assists (extra inn.) - 13

Everett Scott (14 inn., 9/13/1920)

Outfield

Putouts (9 inn.) - 12++

Jacoby Ellsbury, CF (5/20/2009)

Putouts (extra inn.) - 11

Gary Geiger, CF (13 inn., 7/4/1963-G1),

Lu Clinton (15 inn., 7/13/1962)

Assists (9 inn.) - 3

Many players, last: Reggie Smith, RF (9/23/1972)

Assists (extra inn.) - 3

Ted Williams, LF (11 inn., 5/5/1948)

Chances accepted (9 inn.) - 12**

Jacoby Ellsbury, CF (5/20/2009)

Chances accepted (extra inn.) - 11

Gary Geiger, CF (13 inn., 7/4/1963-G1)

Double plays (9 inn.) - 3++

Ira Flagstead, CF (4/19/1926-G2)

Double plays (extra inn.) - 2

Many players, last: Johnny Damon (13 inn., 4/8/2004)

Catchers

Putouts (9 inn.) - 20++

Rich Gedman (4/29/1986)

Putouts (extra inn.) - 23

Christian Vázquez (10 inn., 9/25/2016)

Assists (9 inn.) - 8+

Wally Schang (5/12/1920)

Assists (extra inn.) - 6

Lou Criger (15 inn., 6/21/1902)

Chances accepted (9 inn.) - 20

Bill Haselman (9/18/1996), Rich Gedman (4/29/1986)

Chances accepted (extra inn.) - 23

Christian Vázguez (10 inn., 9/25/2016) Double plays (9 inn.) - 3

George Bischoff (4/19/1926-G2)

Double plays (extra inn.) - 2

Many players, last: Rich Gedman (14 inn., 6/20/1982)

Pitchers

Putouts (9 inn.) - 5

Al Nipper (9/18/1985), Al Nipper (7/15/1984),

Bill Butland (8/30/1942-G2), Elmer Steele (9/14/1908)

Putouts (extra inn.) - 4

Rob Woodward (12 inn., 10/4/1985), Jim Lonborg (10 inn.,

9/7/1969), Tom Brewer (10 inn., 9/13/1956)

Assists (9 inn.) - 10

Carl Mays (8/26/1916), Jesse Tannehill (4/27/1905)

Assists (extra inn.) - 11

Jack Quinn (14 inn., 4/29/1922) Chances accepted (9 inn.) - 11

Lloyd Brown (9/13/1933), Jack Russell (5/17/1928),

Babe Ruth (5/4/1918)

Chances accepted (extra inn.) - 12

Carl Mays (17 inn., 7/14/1916)

Double plays (9 inn.) - 3

Walt Masterson (6/25/1950-G2), Joe Heving (8/17/1938-G2)

Double plays (extra inn.) - 2

Many players, last: Jeff Suppan (11 inn., 5/29/1997)

Chances accepted (9 inn.) - 15

Many players, last: Rick Burleson (7/7/1977)

Chances accepted (extra inn.) - 18

Fred Parent (17 inn., 7/9/1902)

Double plays (9 inn.) - 5

Many players, last: Rick Burleson (7/22/1980)

Double plays (extra inn.) - 5 Vern Stephens (11 inn., 5/5/1948)

Miscellaneous Fielding

Position Players Who Have Caught (Since 1972)

PLAYERGAMEDETAILSTzu-Wei Lin8/13/2020 vs. TBWas SS; caught 9thSteve Lyons9/8/1993 at CWSPH; caught last of 8th, no chancesRandy Kutcher6/8/1989 at NYYPH; (hit 2-out, 2-R 2B in 9th to tie score 7-7); caught 9th, 10th, 11th (1 PO)Mike Greenwell7/17/1987 vs. OAKWas DH; Sox scored 3 R in last of 9th to tie 4-4; caught 10th (3 PO and 1 E)

Pitchers Who Have Played Other Positions

YEAR	PITCHER	POSITIONS	YEAR	PITCHER	POSITIONS
2009	Javier Lopez	P-14, RF-1	1916	Sam Jones	P-12, OF-1
1980	Tom Burgmeier	P-62, LF-1	1913	Charles Hall	P-35, 3B-1
1942	Mike Ryba	P-18, C-3	1910	Charles Hall	P-35, OF-3
1940	Jim Bagby, Jr	P-36, OF-1		Chris Mahoney	P-2, OF-1
1929	Red Ruffing	P-35, OF-2	1906	Ralph Glaze	P-13, 3B-1
1928	D. MacFayden	P-33, OF-1	1904	Jesse Tannehill	P-32, OF-5
1925	Joe Lucey	P-7, SS-3	1902	Tom Hughes	P-9, OF-3
1921	Joe Bush	P-37, OF-4	1901	Fred Mitchell	P-17, INF-3
1920	Joe Bush	P-35, OF-2		George Cuppy	P-13, OF-4
1919	Babe Ruth	P-17, OF-111, 1B-4		Charles Beville	P-2, 1B-1
1918	Babe Ruth	P-20, OF-59, 1B-13			
	Walt Kinney	P-5, OF-1			

Position Players Who Have Pitched

PITCHER	GAME	SEASON POSITIONS	PITCHING LINE
Jonathan Araúz	8/6/2021 at TOR	SS-13, 2B-12, 3B-2	1.0 IP, 2 H, 1 R, 1 ER, 0 BB, 0 SO
Kevin Plawecki	7/29/2021 vs. TOR	C-53, DH-5, 1B-2	1.0 IP, 0 H, 0 R, 0 ER, 0 BB, 0 SO
Christian Arroyo	6/13/2021 vs. TOR	2B-51, DH-2, SS-2, 1B-1	1.0 IP, 1 H, 2 R, 0 ER, 1 BB, 0 SO
Marwin Gonzalez	6/13/2021 vs. TOR	2B-39, 1B-17, 3B-11, LF-12, SS-12, RF-2	
Tzu-Wei Lin	9/4/2020 vs. BAL	SS-12, 2B-6, LF-4, RF-3, CF-2, C-1, DH-1	
José Peraza	8/13/2020 vs. TB	2B-27, LF-5, SS-3, 3B-1	0.1 IP, 2 H, 1 R, 1 ER, 0 BB, 0 SO
Kevin Plawecki	8/13/2020 vs. TB	C-20, 1B-2, DH-2	0.2 IP, 0 H, 0 R, 0 ER, 1 BB, 0 SO
Eduardo Núñez	4/5/2019 at ARI	2B-31, 3B-8, SS-6	1.0 IP, 1 H, 1 R, 1 ER, 0 BB, 0 SO
Mitch Moreland	8/25/2017 vs. BAL	1B-138, DH-9	1.0 IP, 2 H, 0 R, 0 ER, 0 BB, 1 SO
Ryan LaMarre	7/2/2016 vs. LAA	LF-2, RF-1	1.0 IP, 2 H, 0 R, 0 ER, 0 BB, 0 SO
Mike Carp			
Darnell McDonald	4/24/2014 vs. NYY	1B-20, OF-12, 3B-1	1.0 IP, 0 H, 1 R, 1 ER, 5 BB, 0 SO
	5/6/2012 vs. BAL	OF-31, DH-3	1.0 IP, 2 H, 3 R, 3 ER, 2 BB, 0 SO (L)
Darnell McDonald	8/26/2011 vs. OAK	OF-67, DH-8	1.0 IP, 1 H, 2 R, 2 ER, 2 BB, 0 SO
Bill Hall	5/28/2010 vs. KC	OF-65, 2B-51, SS-6, 3B-5	1.0 IP, 0 H, 0 R, 0 ER, 0 BB, 0 SO
Jonathan Van Every	5/8/2010 vs. NYY	0F-21	1.0 IP, 2 H, 2 R, 2 ER, 0 BB, 1 SO
Dusty Brown	9/30/2009 vs. TOR	C-6	1.0 IP, 2 H, 1 R, 1 ER, 0 BB, 1 SO
Nick Green	8/27/2009 vs. CWS	SS-81, 3B-9, 2B-7, OF-3	2.0 IP, 0 H, 0 R, 0 ER, 3 BB, 0 SO
Jonathan Van Every	4/30/2009 at TB	OF-6	0.2 IP, 1 H, 0 R, 0 ER, 1 BB, 0 SO
David McCarty	10/3/2004 at BAL		2.0 IP, 1 H, 0 R, 0 ER, 0 BB, 3 SO
David McCarty	6/12/2004 vs. LA		1.0 IP, 0 H, 0 R, 0 ER, 0 BB, 1 SO
David McCarty	4/9/2004 vs. TOR	1B-67, OF-17	0.2 IP, 1 H, 1 R, 1 ER, 1 BB, 0 SO
Mike Benjamin	6/21/1997 at DET	1B-4, 2B-5, 3B-19, SS-19	1.0 IP, 0 H, 0 R, 0 ER, 0 BB, 0 SO
Andy Tomberlin	5/20/1994 at MIN	OF-11, DH-1	2.0 IP, 1 H, 0 R, 0 ER, 1 BB, 1 SO
Steve Lyons	7/21/1991 vs. MIN	OF-47, INF-31	1.0 IP, 2 H, 0 R, 0 ER, 0 BB, 1 SO
Danny Heep	5/25/1990 at MIN	OF-14, 1B-5	1.0 IP, 4 H, 1 R, 1 ER, 0 BB, 0 SO
George Schmees	9/17/1952 at STL		2.0 IP, 4 H, 2 R, 2 ER, 0 BB, 0 SO
George Schmees	9/20/1952 at WAS	OF-38, 1B-2	4.0 IP, 5 H, 0 R, 0 ER, 2 BB, 2 SO
Eddie Lake	7/16/1944 at NYY	INF-45	2.0 IP, 2 H, 3 R, 1 ER, 1 BB, 0 SO, 2 HB
Eddie Lake	7/9/1944 vs. CLE-G1		3.0 IP, 5 H, 3 R, 3 ER, 2 BB, 3 SO
Eddie Lake	7/5/1944 vs. DET		6.0 IP, 6 H, 3 R, 3 ER, 2 BB, 1 SO
Eddie Lake	6/23/1944 vs. WAS		4.0 IP, 3 H, 1 R, 1 ER, 3 BB, 1 SO, 1 HB
Eddie Lake	6/2/1944 at DET		2.0 IP, 0 H, 0 R, 0 ER, 1 BB, 1 SO
Eddie Lake	5/17/1944 vs. STL-G2		2.1 IP, 4 H, 3 R, 1 ER, 2 BB, 1 SO
Ted Williams	8/24/1940 vs. DET-G1	OF-143	2.0 IP, 3 H, 1 R, 1 ER, 0 BB, 1 SO
Jimmie Foxx	8/6/1939 vs. DET	1B-123	1.0 IP, 0 H, 0 R, 0 ER, 0 BB, 1 SO
Doc Cramer	8/30/1938 vs. STL	OF-140	4.0 IP, 3 H, 2 R, 2 ER, 3 BB, 1SO
Robert Reeves	9/7/1931 vs. WAS	2B-29	7.1 IP, 6 H, 3 R, 3 ER, 1 BB, 0 SO
Jack Rothrock	9/24/1928 at DET	OF-53, INF-49	1.0 IP, O H, O R, O ER, O BB, O SO
Doug Taitt	7/25/1928 at CLE	OF-139	1.0 IP, 2 H, 3 R, 3 ER, 2 BB, 1 SO
Henry Eibel	7/7/1920 at PHA-G1	OF-5, 1B-1	4.2 IP, 5 H, 2 R, 2 ER, 1 BB, 1 SO
Henry Eibel	7/2/1920 vs. WAS	01-5, 10-1	2.0 IP, 1 H, 0 R, 0 ER, 1 BB, 1 SO
Henry Eibel	6/22/1920 vs. WAS		3.1 IP, 4 H, 2 R, 2 ER, 1 BB, 3 SO
Tris Speaker	10/7/1914 vs. WAS	OE 156 1D 1	1.0 IP, 2 H, 1 R, 1 ER, 0 BB, 0 SO
Duffy Lewis		OF-156, 1B-1	
	10/3/1913 at WAS-G2 10/3/1913 at WAS-G2	OF-142 OF-147	1.0 IP, 3 H, 2 R, 2 ER, 0 BB, 1 SO
Harry Hooper	101311313 dt WA3-UZ	01-14/	2.0 IP, 2 H, 0 R, 0 ER, 1 BB, 0 SO



POSTSEASON

Christian Vázquez hit a 13th-inning, walk-off home run in Game 3 of the 2021 ALDS, as the Red Sox went on to advance to the Championship Series.

2004

2007

2013

2018

Red Sox Postseason History

The Red Sox have won 4 of the last 18 World Series titles (2004, 2007, 2013, 2018), Major League Baseball's most since 2000. The Sox' 9 World Series titles are tied with the Athletics for 3rd all-time behind the Yankees (27) and Cardinals (11).

The Red Sox are 108-91-1 all-time in postseason play, having advanced to the postseason 25 times in 121 American League seasons (1901-2021), including 17 times in the last 36 years and 11 times in the last 19 years. Boston is 24-16 in 40 postseason series, including winning their only Wild Card Game. The Red Sox have gone 8-6 in 14 trips to the AL Division Series (26-26 in Division Series play), 6-6 in 12 trips to the AL Championship Series (32-36 in Championship Series play), and 9-4 in 13 trips to the World Series (49-29-1 in World Series games). Each of the Red Sox' 4 series losses in the Fall Classic was a 7-game set (1946, 67, 75, 86).

The Boston Americans, who became the Red Sox in 1908, won the 1st World Series ever held (1903), 1 of only 4 best-of-9 Series to be played (again in 1919-21). By beating the Pittsburg Pirates of the more established National League, they caused such an embarrassment that the NL refused to participate the following year when the Red Sox repeated as AL Champions.

Boston set a major league record with an 8-game winning streak to close out its run to the World Championship in 2004 (matched in 2005 by the Chicago White Sox, who won their final 8 games en route to the Championship). The Red Sox also had a 7-game winning streak starting from Game 5 of the 2007 ALCS through their World Series win in 2007.

The Red Sox are 58-39-1 in postseason home games, including 51-37-1 at Fenway Park. They also hosted World Series games at the Huntington Avenue Grounds in 1903 and at Braves Field in 1915 and 1916. The Sox clinched World Series titles at home in 1903 at the Huntington Avenue Grounds, in 1912 during Fenway Park's inaugural season, in 1916 at Braves Field, and in 1918 and 2013 at Fenway Park.

YEAR	OPPONENT	WINNER	GAMES	RED SOX LEADIN	G HITTE	
2021	New York Yankees	RED SOX	1-0	Alex Verdugo	.500	(2-for-4
Red S	ox in the Division S	eries				
YEAR	OPPONENT	WINNER	GAMES	RED SOX LEADIN	G HITTE	R
1995	Cleveland Indians	Indians	0-3	Luis Alicea	.600	(6-for-10
1998	Cleveland Indians	Indians	1-3	John Valentin	.467	(7-for-15
1999	Cleveland Indians	RED SOX	3-2	Mike Stanley	.500	(10-for-20
2003	Oakland Athletics	RED SOX	3-2	Johnny Damon	.316	(6-for-19
2004	Anaheim Angels	RED SOX	3-0	David Ortiz	.545	(6-for-11
2005	Chicago White Sox	White Sox	0-3	David Ortiz	.333	(4-for-12
2007	Los Angeles Angels	RED SOX	3-0	David Ortiz	.714	(5-for-7
2008	Los Angeles Angels	RED SOX	3-1	Jason Bay	.412	(7-for-17
2009	Los Angeles Angels	Angels	0-3	Jacoby Ellsbury	.250	(3-for-12
2013	Tampa Bay Rays	RED SOX	3-1	Jacoby Ellsbury	.500	(9-for-18
2016	Cleveland Indians	Indians	0-3	Brock Holt	.400	(4-for-10
2017	Houston Astros	Astros	1-3	Hanley Ramirez	.571	(8-for-14
2018	New York Yankees	RED SOX	3-1	J.D. Martinez	.357	(5-for-14
2021	Tampa Bay Rays	RED SOX	3-1	J.D. Martinez	.467	(7-for-15
	. , ,					•
Red S	ox in the ALCS					
YEAR	OPPONENT	WINNER	GAMES	RED SOX LEADIN	G HITTE	R
1975	Oakland Athletics	RED SOX	3-0	Carl Yastrzemski	.455	(5-for-11
1986	California Angels	RED SOX	4-3	Spike Owen	.429	(9-for-21
1988	Oakland Athletics	Athletics	0-4	Wade Boggs	.385	(5-for-13
1990	Oakland Athletics	Athletics	0-4	Wade Boggs	.438	(7-for-16
1999	New York Yankees	Yankees	1-4	Jose Offerman	.458	(11-for-24
2003	New York Yankees	Yankees	3-4	Todd Walker	.370	(10-for-27
2004	New York Yankees	RED SOX	4-3	David Ortiz	.387	(12-for-31
2007	Cleveland Indians	RED SOX	4-3	Kevin Youkilis	.500	(14-for-28
2008	Tampa Bay Rays	Rays	3-4	Coco Crisp	.450	(9-for-20
2013	Detroit Tigers	RED SOX	4-2	Jacoby Ellsbury	.318	(7-for-22
2018	Houston Astros	RED SOX	4-1	Rafael Devers	.385	(5-for-13
2021	Houston Astros	Astros	2-4	Kiké Hernández	.385	(10-for-26
D. I.C	d w Ll.c	•				
Kea S YEAR	ox in the World Ser	ies Winner	GAMES	RED SOX LEADIN	CHITTE	n
1903	Pittsburg Pirates		5-3	Chick Stahl	.303	n (10-for-33
1903		BOSTON (AL)	5-3	CHICK Starii	.303	(10-101-33
	NO SERIES HELD	DED COV	424	Tale Consultan	200	/0 f 20
1912	New York Giants	RED SOX	4-3-1	Tris Speaker	.300	(9-for-30
1915	Philadelphia Phillies	RED SOX	4-1	Duffy Lewis	.444	(8-for-18
1916	Brooklyn Dodgers	RED SOX	4-1	Duffy Lewis	.353	(6-for-17
1918	Chicago Cubs	RED SOX	4-2	Wally Schang	.444	(4-for-9
1946	St. Louis Cardinals	Cardinals	3-4	Wally Moses	.417	(5-for-12
1967	St. Louis Cardinals	Cardinals	3-4	Carl Yastrzemski	.400	(10-for-25
1975 1986	Cincinnati Reds	Reds	3-4	Carl Yastrzemski	.310	(9-for-29
	New York Mets	Mets	3-4	Marty Barrett	.433	(13-for-30
1980	Ct. Levie Cendinale	DED COV		Dill Manallan	420	/C f- 1

*min. 10 PA on hitting leaders

4-0

4-0

4-2

4-1

Bill Mueller

David Ortiz

Steve Pearce

Jacoby Ellsbury

Andrew Benintendi

429

.438

.688

.333

333

(6-for-14)

(7-for-16)

(11-for-16)

(6-for-18)

(4-for-12)

RED SOX

RED SOX

RED SOX

RED SOX

St. Louis Cardinals

Colorado Rockies

St. Louis Cardinals

Los Angeles Dodgers

Red Sox Postseason Record by Opponent

(Series records in parentheses)

Franchise	ALWC	ALDS	ALCS	WS	Total
Chicago (AL)		0-3 (0-1)			0-3 (0-1)
Chicago (NL)				4-2 (1-0)	4-2 (1-0)
Cincinnati				3-4 (0-1)	3-4 (0-1)
Cleveland		4-11 (1-3)	4-3 (1-0)		8-14 (2-3)
Colorado				4-0 (1-0)	4-0 (1-0)
Detroit			4-2 (1-0)		4-2 (1-0)
Houston		1-3 (0-1)	6-5 (1-1)		7-8 (1-2)
Los Angeles (AL)		9-4 (3-1)	4-3 (1-0)		13-7 (4-1)
Los Angeles (NL)				8-2 (2-0)	8-2 (2-0)
New York (AL)	1-0	3-1 (1-0)	8-11 (1-2)		12-12 (3-2)
New York (NL)				3-4 (0-1)	3-4 (0-1)
Oakland		3-2 (1-0)	3-8 (1-2)		6-10 (2-2)
Philadelphia				4-1 (1-0)	4-1 (1-0)
Pittsburgh				5-3 (1-0)	5-3 (1-0)
St. Louis				14-10 (2-2)	14-10 (2-2)
San Francisco				4-3-1 (1-0)	4-3-1 (1-0)
Tampa Bay		6-2 (2-0)	3-4 (0-1)		9-6 (2-1)
Totals	1-0	26-26 (8-6)	32-36 (6-6)	49-29-1 (9-4)	108-91-1 (24-16)

Most World Series Titles (1903-2021)

Franchise (Current Name)	Titles	Years
New York Yankees	27	1923, '27-28, '32, '36-39, '41, '43, '47, '49-53, '56, '58, '61-62, '77-78, '96, '98-99, 2000, '09
St. Louis Cardinals	11	1926, '31, '34, '42, '44, '46, '64, '67, '82, 2006, '11
Boston Red Sox	9	1903, '12, '15-16, '18, 2004, '07, '13, '18
Oakland Athletics	9	1910-11, '13, '29-30, '72-74, '89
San Francisco Giants	8	1905, '21-22, '33, '54, 2010, '12, '14
Los Angeles Dodgers	7	1955, '59, '63, '65, '81, '88, 2020
Cincinnati Reds	5	1919, '40, '75-76, '90
Pittsburgh Pirates	5	1909, '25, '60, '71, '79
Atlanta Braves	4	1914, '57, '95, 2021
Detroit Tigers	4	1935, '45, '68, '84
Baltimore Orioles	3	1966, '70, '83
Chicago Cubs	3	1907, '08, 2016
Chicago White Sox	3	1906, '17, 2005
Minnesota Twins	3	1924, '87, '91
Cleveland Guardians	2	1920, '48
Kansas City Royals	2	1985, 2015
Miami Marlins	2	1997, 2003
New York Mets	2	1969, '86
Philadelphia Phillies	2	1980, 2008
Toronto Blue Jays	2	1992, '93
Arizona Diamondbacks	1	2001
Houston Astros	1	2017
Los Angeles Angels	1	2002
Washington Nationals	1	2019
Colorado Rockies	0	
Milwaukee Brewers	0	
San Diego Padres	0	
Seattle Mariners	0	
Tampa Bay Rays	0	
Texas Rangers	0	

Red Sox Postseason Statistical Leaders

Career Batting Leaders

		•								
Series Played		Games Played		Plate Appearance	ces	At-Bats				
David Ortiz	14	David Ortiz	76	David Ortiz	340	David Ortiz	275			
Jason Varitek	14	Jason Varitek	63	Jason Varitek	252	Jason Varitek	228			
Xander Bogaerts	11	Dustin Pedroia	51	Dustin Pedroia	234	Dustin Pedroia	206			
Dustin Pedroia	11	Xander Bogaerts	44	Manny Ramirez	199	Manny Ramirez	165			
3 players tied	9	Manny Ramirez	43	Xander Bogaerts	181	Xander Bogaerts	160			
Runs Scored		RBI		Hits		Singles				
David Ortiz	51	David Ortiz	57	David Ortiz	80	David Ortiz	42			
Jason Varitek	37	Manny Ramirez	38	Jason Varitek	54	Manny Ramirez	36			
Dustin Pedroia	32	Jason Varitek	33	Manny Ramirez	53	Dustin Pedroia	29			
Manny Ramirez	29	Rafael Devers	26	Dustin Pedroia	48	Jason Varitek	29			
	29	Dustin Pedroia	26 25		40		29			
Jacoby Ellsbury	20	Dustin Pedrola	25	Jacoby Ellsbury	40	Jacoby Ellsbury	21			
Doubles		Triples		Home Runs		Extra-Base Hits				
David Ortiz	19	Buck Freeman	3	David Ortiz	17	David Ortiz	38			
Dustin Pedroia	14	Freddy Parent	3	Manny Ramirez	11	Jason Varitek	25			
Jason Varitek	12	Tris Speaker	3	Jason Varitek	11	Dustin Pedroia	19			
Jacoby Ellsbury	11	Chick Stahl	3	Rafael Devers	8	Manny Ramirez	17			
Trot Nixon	10	8 players tied	2	Nomar Garciaparra	a 7	Kevin Youkilis	16			
Walks		Stolen Bases		Potting Average	*	On Page Borgon	taga*			
David Ortiz	59		11	Batting Average Jose Offerman	.429	On-Base Percent Jose Offerman	.520			
	31	Jacoby Ellsbury		Kiké Hernández						
Manny Ramirez		Johnny Damon	8 3		.408	Spike Owen	.460			
Dustin Pedroia	23	5 players tied	5	Carl Yastrzemski	.369	Jason Bay	.452			
Xander Bogaerts	19			Spike Owen	.366	Carl Yastrzemski	.447			
J.D. Martinez	15			John Valentin	.347	Kiké Hernández	.423			
Slugging Percent	tage*	OPS*		Total Bases		Times on Base				
Kiké Hernández	.837	Kiké Hernández	1.260	David Ortiz	154	David Ortiz	141			
John Valentin	.639	Jose Offerman	1.091	Jason Varitek	103	Manny Ramirez	84			
Nomar Garciaparra	.625	Carl Yastrzemski	1.047	Manny Ramirez	92	Dustin Pedroia	73			
Carl Yastrzemski	.600	John Valentin	1.046	Dustin Pedroia	77	Jason Varitek	73			
J.D. Martinez	.585	Nomar Garciaparr	a 1.016	Kevin Youkilis	63	Xander Bogaerts	56			
	*Min. 50 PA									

				*Min	. 50 PA						
	Career Pi	tchiı	ng Leaders	5							
ĺ	Series Played		Appearances		Games Started		Relief Appearances				
	Tim Wakefield	10	Mike Timlin	28	Jon Lester	11	Mike Timlin	28			
	Mike Timlin	9	Alan Embree	19	Pedro Martinez	11	Alan Embree	19			
	Jon Lester	8	Jonathan Papelbon	18	Roger Clemens	9	Jonathan Papelbon	18			
	Derek Lowe	8	Derek Lowe	17	Tim Wakefield	9	Hideki Okajima	17			
	Pedro Martinez	8	Hideki Okajima	17	Josh Beckett	8	Ryan Brasier	16			
			•		Curt Schilling	8	•				
	Earned Run Ave	rage*	Wins		Losses		Saves				
	Joe Dobson	0.00	Jon Lester	6	Tim Wakefield	7	Jonathan Papelbon	7			
	Hugh Bedient	0.50	Pedro Martinez	6	Jon Lester	4	Koji Uehara	7			
	Joe Kelly	0.51	Curt Schilling	6	Derek Lowe	4	Craig Kimbrel	6			
	Koji Ueĥara	0.57	Josh Beckett	5	4 players tied	3	Keith Foulke	3			
	Keith Foulke	0.64	Nathan Eovaldi	4			Scott Williamson	3			
			Derek Lowe	4							
	Strikeouts		Innings Pitched		Opponent AVG*		WHIP*				
	Pedro Martinez	80	Pedro Martinez	79.1	Joe Dobson	.091	Koji Uehara	0.51			
	Jon Lester	68	Jon Lester	76.2	Dutch Leonard	.133	Joe Dobson	0.55			
	Josh Beckett	52	Derek Lowe	62.0	Keith Foulke	.140	Dutch Leonard	0.67			
	Chris Sale	47	Roger Clemens	55.2	Jonathan Papelbon	.154	Jim Lonborg	0.67			
	Tim Wakefield	47	Tim Wakefield	54.0	Koji Uehara	.154	Joe Kelly	0.68			
		'		*Min	10 0 IP		Tanner Houck	0.68			

*Min. 10.0 IP

Red Sox Postseason Recaps

1903 World Series

1903 World	Serie	S										
(Boston American	ns 5, Pi	rate	es 3	3)								
Game 1 at BOSTON, Hunti Thursday, Octobe		Ave	e. G	round	ls (D	ay)					Game 5 at PITTSBURG (Day) Wednesday, October 7	E
Pittsburg 4 0 Boston 0 0	1	1	0	0	1 2		0	R 7 3	H 12 6	E 4 2	Boston 0 0 0 0 0 0 6 4 1 0 11 14 Pittsburg 0 0 0 0 0 0 0 0 2 0 2 6	2 4
PHILLIPPE (W) and Phelp YOUNG (L) and Criger HR—Sebring (1) T—1:55; A—16,242	·	·		Ü	_	•		,		-	YOUNG (W) and Criger KENNEDY (L), Thompson (8) and Phelps HR—Mone T—2:00; A—12,322	
Game 2											Game 6 at PITTSBURG (Day) Thursday, October 8	
at BOSTON, Hunti Friday, October 2		Ave	e. G	round	ls (D	ay)					R H	E 1
•		•	•	0	•	^	0	R	H	E		3
Pittsburg 0 0 Boston 2 0		0	0	0 1	0		0 x	0 3	3 9	2 0	DINNEEN (W) and Criger	
LEEVER (L), Veil (2) and S Dinneen (W) and Criger	Smith										LEEVER (L) and Phelps HR—None T—2:02; A—11,556	
HR—Dougherty 2 (2) T—1:47; A—9,415											Game 7	
Game 3 at BOSTON, Hunti Saturday, Octobe		Ave	e. G	round	ls (D	ay)		_		_	Boston 2 0 0 2 0 2 0 1 0 7 10	E 4 3
Pittsburg 0 1 Boston 0 0			0	0	0		0	R 4 2	H 7 4	E 0 2	PHILLIPPE (L) and Phelps YOUNG (W) and Criger HR—None	
PHILLIPPE (W) and Phelp											T—1:45; A—17,038	
HUGHES (L), Young (3) at HR—None T—1:50; A—18,801	nd Criger										Game 8 at BOSTON, Huntington Ave. Grounds (Day) Tuesday, October 13	
Game 4	1 7.		al a	. 0-4-	h	_					R H	E
at PITTSBURG (Da		ieso	aay					R	н	Ε	Pittsburg 0 0 0 0 0 0 0 0 0 0 4 Boston 0 0 0 2 0 1 0 0 x 3 8	3
Boston 0 0 Pittsburg 1 0	0		1	0			3 x	4 5	9 12	1	PHILLIPPE (L) and Phelps Dinneen (W) and Criger	
Dinneen (L) and Criger PHILLIPPE (W) and Phelp	ıs										HR—None T—1:35; A—7,455	

rnittirre (vv) allu rileips	
HR—None	
T—1:30; A—7,600	

1-	1:30;	A	7,600)

1903 World Series Statistics																		
Batter	AVG	G	AB	R	Н	2B	3B	HR	RBI	GW	l S	H SI	НЕ	ВВ	SO	SB	CS	Е
Collins	.250	8	36	5	9	1	2	0	1	1	(0 (0	1	1	3	0	1
Criger	.231	8	26	1	6	0	0	0	4	0	1	0	0	2	3	0	0	3
Dinneen	.182	4	11	1	2	0	0	0	0	0	1	0	0	2	2	0	0	0
Dougherty	.235	8	34	3	8	0	2	2	5	1	(0 (1	2	6	0	0	1
Farrell	.000	2	2	0	0	0	0	0	1	0	(0 (0	0	0	0	0	0
Ferris	.290	8	31	3	9	0	1	0	5	1	1	0	1	0	6	0	0	2
Freeman	.281	8	32	6	9	0	3	0	4	0	(0 (0	2	2	0	1	0
LaChance	.222	8	27	5	6	2	1	0	4	1	3	0	0	3	2	0	0	3
O'Brien	.000	2	2	0	0	0	0	0	0	0	(0 (0	0	1	0	0	0
Parent	.281	8	32	8	9	0	3	0	4	0	(0 (1	1	1	0	0	3
Stahl	.303	8	33	6	10	1	3	0	3	1	(0 (0	1	2	2	1	0
Young	.133	4	15	1	2	0	1	0	3	0	(0 (0	0	3	0	0	1
Red Sox	.249	8	281	39	70	4	16	2	34	5	6	6 0	3	14	29	5	2	14
Pirates	.237	8	270	24	64	7	9	1	22	3	3	0	1	14	45	9	4	19
Pitcher	w	L	ERA	G	GS	CG	SH	10 9	sv	IP	н	R	ER	HR	НВ	ВВ	so	WP
Dinneen	3	1	2.06	4	4	4	2		0	35.0	29	8	8	0	0	8	28	0
Hughes	0	1	9.00	1	1	0	0)	0	2.0	4	2	2	0	0	2	0	0
Young	2	1	1.85	4	3	3	0)	0	34.0	31	14	7	1	1	4	17	0
Red Sox	5	3	2.15	8	8	7	2		0	71.0	64	24	17	1	1	14	45	0
Pirates	3	5	3.34	8	8	6	0)	0	70.0	70	39	26	2	3	14	29	1

Red Sox Postseason Recaps, Continued

1912 World Series

(Red Sox 4. New York Giants 3)

Ga	me	<u>1</u>

at NEW YORK (Day) | Tuesday, October 8

R Ε Boston 0 0 0 0 3 0 0 4 6 n New York 0 0 2 0 0 Λ Λ 8

WOOD (W) and Cady

TESREAU (L), Crandall (8) and Meyers

HR-None

T-2:10: A-35.730

at BOSTON, Fenway Park (Day) | Wednesday, October 9 Ε 0 1 0 1 0 0 5 Boston 3 0 0 0 1 0 0 1 0 0 10

Mathewson and Meyers, Wilson (10)

Collins, Hall (8), Bedient (11) and Carrigan

HR-None

T-2:38; A-30,148 (Game called at end of 11th inning due to darkness)

at BOSTON, Fenway Park (Day) | Thursday, October 10 н **E** 7 0 1 0 0 0 2 0 0 0 0 0 0 0 Boston

MARQUARD (W) and Meyers

O'BRIEN (L), Bedient (9) and Carrigan, Cady (9)

HR-None

T-2:16; A-34,624

Game 4

at NEW YORK (Day) | Friday, October 11

Н Ε Boston 0 1 0 1 0 0 0 0 8 New York 0 0 0 0 0 0 1 0 0

WOOD (W) and Cady

TESREAU (L), Ames (8) and Meyers HR-None

Red Sox

Giants

T-2:06: A-36.502

Game 5

н

at BOSTON, Fenway Park (Day) | Saturday, October 12 Ε New York 0 0 0 0 0 n Λ n 3 Boston 0 0 2 0 0 n 0 х

MATHEWSON (L) and Meyers BEDIENT (W) and Cady

HR-None T—1:43; A—34,683

Game 6

at NEW YORK (Day) | Monday, October 14

0 0 0 New York 5 0 0 0 0 0 0 0

O'BRIEN (L), Collins (2) and Cady

MARQUARD (W) and Meyers HR-None

T-1:58; A-30,622

Game 7

Game 8

at BOSTON, Fenway Park (Day) | Tuesday, October 15 **E** 4 3 0 11 16 New York 6 1 0 0 1 0 0 0 0 Boston

TESREAU (W) and Meyers, Wilson (7) WOOD (L), Hall (2) and Cady HR-Doyle (1), Gardner (1)

T-2:21; A-32,694

at BOSTON, Fenway Park (Day) | Wednesday, October 16 Ε R Н New York 0 0 1 0 0 0 0 0 0 2 9 2 5 **Boston** 0 0 0 0 0 0 1 0 0 8

> 36 3

MATHEWSON (L) and Meyers Bedient, WOOD (8-W) and Cady HR-None

T-2:39; A-17,034

73.2 60 25

1912 World Series Statistics

Batter	AVG	G	AB	R	Н	2B	3B	HR	RBI	GW	/ S	H S	F HE	BB	SO	SB	CS	Е
Ball	.000	1	1	0	0	0	0	0	0	0		0 0	0	0	1	0	0	0
Bedient	.000	4	6	0	0	0	0	0	0	0		0 0	0	0	0	0	0	0
Cady	.136	7	22	1	3	0	0	0	1	0		1 0	0	0	3	0	0	1
Carrigan	.000	2	7	0	0	0	0	0	0	0		0 0	0	0	0	0	0	0
Collins	.000	2	5	0	0	0	0	0	0	0		0 0	0	0	2	0	0	0
Engle	.333	3	3	1	1	1	0	0	2	0		0 0	0	0	0	0	0	0
Gardner	.179	8	28	4	5	2	1	1	5	1		2 1	1	2	5	0	0	4
Hall	.750	2	4	0	3	1	0	0	0	0		0 0	0	1	0	0	0	1
Henriksen	1.000	2	1	0	1	1	0	0	1	0		0 0	0	0	0	0	0	0
Hooper	.290	8	31	3	9	2	1	0	2	0		1 1	0	4	4	2	1	0
Lewis	.188	8	32	4	6	3	0	0	1	0		0 0	0	2	2	0	0	1
O'Brien	.000	2	2	0	0	0	0	0	0	0		0 0	0	0	2	0	0	0
Speaker	.300	8	30	4	9	1	2	0	2	0		0 0	0	4	2	1	1	2
Stahl	.250	8	32	3	8	2	0	0	2	0		1 0	0	0	6	2	2	1
Wagner	.167	8	30	1	5	1	0	0	0	0		0 0	0	3	6	1	0	3
Wood	.286	4	7	1	2	0	0	0	1	0		0 0	0	1	0	0	0	0
Yerkes	.250	8	32	3	8	0	2	0	4	2		1 0	0	2	3	0	0	1
Red Sox	.220	8	273	25	60	14	6	1	21	3	(5 2	1	19	36	6	4	14
Giants	.270	8	274	31	74	14	4	1	25	2		4 3	3	22	39	12	10	16
Pitcher	w	L	ERA	G	GS	CG	SH	o s	v	IP	н	R	ER	HR	НВ	ВВ	so	WP
Bedient	1	0	0.50	4	2	1	0	() 1	8.0	10	2	1	0	2	7	7	0
Collins	0	0	1.88	2	1	0	0	() 1	4.1	14	5	3	0	0	0	6	0
Hall	0	0	3.38	2	0	0	0	() 1	0.2	11	6	4	1	0	9	1	0
O'Brien	0	2	5.00	2	2	0	0	() !	9.0	12	7	5	0	0	3	4	0
Wood	3	1	3.68	4	3	2	0	() 2	2.0	27	11	9	0	1	3	21	0

4 3 2.68 8 8 3 0 0 74.0 74 31 22 1 3 22 39 0

1.71

Red Sox Postseason Recaps, Continued

1915 World Series

(Red Sox 4. Phillies 1)

Game 1	
at PHILADELPHIA (Day)	Friday, October 8

R Н Ε Boston 0 0 0 Philadelphia 0 0 0 0 0 0 0 1 0 8 5 1 0 0 0 2 x

SHORE (L) and Cady ALEXANDER (W) and Burns HR-None T—1:58; A—19,343

at PHILADELPHIA (Day) | Saturday, October 9

10 0 Philadelphia 0 0 0 0 1 0 0 0 0

FOSTER (W) and Thomas, Cady (7) MAYER (L) and Burns HR-None T-2:05; A-20,306

Game 3

Boston '

at BOSTON, Braves Field (Day) | Monday, October 11 Philadelphia 0 0 1 0 0 0 1 0 0

ALEXANDER (L) and Burns LEONARD (W) and Carrigan HR-None T—1:48; A—42,300

Game 4

at BOSTON, Braves Field (Day) | Tuesday, October 12 Philadelphia 0 0 0 Boston 0 0 1 0 0 00 1 0 0 0 1

0 0 x

0

CHALMERS (L) and Burns SHORE (W) and Cady HR-None T—2:05; A—41,096

at PHILADELPHIA (Day) | Wednesday, October 13

Philadelphia 2 0 0 0 0 0

FOSTER (W) and Thomas, Cady (6) Mayer, RIXEY (3-L) and Burns HR-Hooper 2 (2), Lewis (1), Luderus (1) T-2:15; A-20,306

1915 World Series Statistics

0 0 0

Batter	AVG	G	AB	R	н	2B	3B	HR	RBI	G۱	N	SH	SF	НВ	ВВ	SO	SB	CS	Е
Barry	.176	5	17	1	3	0	0	0	1	0		0	0	0	1	2	0	0	1
Cady	.333	4	6	ò	2	0	0	Ô	ò	0		1	0	0	1	2	0	0	0
Carrigan	.000	1	2	0	0	0	0	Ô	0	0		ò	0	0	1	1	0	0	0
Foster	.500	2	8	0	4	1	0	0	1	1		0	0	0	0	2	0	0	0
Gainer	.333	1	3	1	1	0	0	0	0	0		0	0	0	0	0	0	0	0
Gardner	.235	5	17	2	4	0	1	0	0	0		1	0	0	1	0	0	0	0
Henriksen	.000	2	2	0	0	0	0	0	0	0		0	0	0	0	0	ō	Ō	0
Hoblitzell	.313	5	16	1	5	0	0	0	1	0		0	1	0	0	1	1	1	1
Hooper	.350	5	20	4	7	0	0	2	3	2		0	0	1	2	4	0	0	1
Janvrin	.000	1	1	0	0	0	0	0	0	0		0	0	0	0	0	0	0	0
Leonard	.000	1	3	0	0	0	0	0	0	0		0	0	0	0	2	0	0	0
Lewis	.444	5	18	1	8	1	0	1	5	1		1	0	0	1	4	0	1	0
Ruth	.000	1	1	0	0	0	0	0	0	0		0	0	0	0	0	0	0	0
Scott	.056	5	18	0	1	0	0	0	0	0		2	0	0	0	3	0	0	0
Shore	.200	2	5	0	1	0	0	0	0	0		1	0	0	0	3	0	0	1
Speaker	.294	5	17	2	5	0	1	0	0	0		0	0	0	4	1	0	3	0
Thomas	.200	2	5	0	1	0	0	0	0	0		0	0	0	0	0	0	0	0
Red Sox	.264	5	159	12	42	2	2	3	11	4	ļ	6	1	1	11	25	1	5	4
Phillies	.182	5	148	10	27	4	1	1	9	1		5	0	2	10	25	2	6	3
Pitcher	w	L	ERA	G	GS	CG	SHO	o s	v	IP	н	F	R	ER	HR	НВ	ВВ	so	WP
Foster	2	0	2.00	2	2	2	0	(0	18.0	12		5	4	1	2	2	13	0
Leonard	1	0	1.00	1	1	1	0	(0	9.0	3	1	1	1	0	0	0	6	0
Shore	1	1	2.12	2	2	2	0	(0	17.0	12	4	4	4	0	0	8	6	0
Red Sox	4	1	1.84	5	5	5	0	(0	44.0	27	1	0	9	1	2	10	25	0
Phillies	1	4	2.27	5	5	4	0	(0	43.2	42	1	2	11	3	1	11	25	0

E

Red Sox Postseason Recaps, Continued

1916 World Series

(Red Sox 4. Brooklyn Robins 1)

at BOSTON, Braves Field (Day) | Saturday, October 7 Н

R 5 **E** 0 0 0 0 0 1 1 0 0 0 4 Brooklyn 10 Boston 0 1 0 8

MARQUARD (L), Pfeffer (8) and Meyers SHORE (W), Mays (9) and Cady, Thomas (9) HR-None

T-2:16; A-36,117 Game 2

at BOSTON, Braves Field (Day) | Monday, October 9

1 6 7 0 1

S. SMITH (L) and Meyers RUTH (W) and Thomas HR-Myers (1) T-2:32; A-41,373

Game 3

at BROOKLYN (Day) | Tuesday, October 10

0 0 0 0 0 2 1 0 0 Boston 0 0 1 10 Brooklyn

MAYS (L), Foster (6) and Thomas COOMBS (W), Pfeffer (7) and Miller HR—Gardner (1)

T—2:01; A—21,087

Game 4 at BROOKLYN (Day) | Wednesday, October 11

6 Boston 0 3 1 0 0 10 2 0 0 0 0 0 0 0 0 Brooklyn

LEONARD (W) and Carrigan

MARQUARD (L), Cheney (5), Rucker (8) and Meyers

HR-Gardner (2)

T-2:30; A-21,662

Game 5 at BOSTON, Braves Field (Day) | Thursday, October 12

0 0 0 0 1 2 0 1 0 0 0 x

PFEFFER (L), Dell (8) and Meyers SHORE (W) and Cady HR-None

T-1:43; A-42,620

1916 World	Series Statistics								
Batter	AVG	G	AB						
Cadu	250	2	4						

AVG	G	A D	D	ш	2 D	2 D	ШΒ	DDI	G	M	СП	CE	шр	DD	sn.	CD	cs	Е
																		0
	1				-	-	-	1	-		1	-	_	_	1		_	0
	1	1	-	_	-	-	-	'n	-		'n	-			1			0
	1	1	-	1	-		-	1	1		-	-		-	'n	-	-	0
	5	17		3	•	-	•	6	1		1	1	_		•		_	2
	1			_	-	-	_	-	'n		ò	ò	_	1	0		-	0
235	5			4	1	1	0	2	n		-	-	_	6	0	0	-	Õ
	-			7	1	1	0	1	n		0	-		3	1	1	-	Õ
	5		2	5	3	0	0	1	0		1	0	0	0	6	0	1	2
.000	1	3	0	0	0	Ō	0	0	0		0	0	0	1	3	0	0	0
.353	5	17	3	6	2	1	0	1	0		4	0	0	2	1	0	0	0
.000	2	1	0	0	0	0	0	0	0		0	0	0	0	1	0	0	0
_	1	0	1	0	0	0	0	0	0		0	0	0	0	0	0	0	0
.000	1	5	0	0	0	0	0	1	0		0	0	0	0	2	0	0	0
.125	5	16	1	2	0	1	0	1	0		1	1	0	1	1	0	0	2
.000	2	7	0	0	0	0	0	0	0		0	0	0	0	2	0	0	0
.571	2	7	0	4	0	0	0	2	0		1	0	0	0	1	0	2	0
.143	3	7	0	1	0	1	0	0	0		1	0	0	0	1	0	0	0
.273	3	11	1	3	0	1	0	1	1		0	0	0	1	2	0	1	0
	1		0	0	0	0	0	0	0		0	0	0	0	0	0	0	0
	5						2		3		10		0			1		6
.200	5	170	13	34	2	5	1	11	1		6	0	2	14	19	1	3	13
w	L	ERA	G	GS	CG	SHO	S	V	IP	н		R	ER	HR	НВ	ВВ	so	WP
0	0	0.00	1	0	0	0	() :	3.0	3	(0	0	0	0	0	1	0
1	0	1.00	1	1	1	0	(5		2	1	0	0	4	3	1
0	1		2	1	0	0	1			8	-	4	3	0	1	3	2	0
1	0		1	1	1	0				6		1	1	1	0	3	4	0
2	0		2	2	1	0	(3	0	1	4	_	0
4	1		5	5	3	0	1			34			8	1	2	14	19	1
1	4	2.85	5	5	1	0	1	1 4	7.1	39	2	21	15	2	0	18	25	2
	AVG .250 .667 .000 1.000 .176235 .333 .217 .000000000125 .000000273 .000 .238 .200	AVG	AVG G AB 250 2 4 .667 1 3 .000 1 1 1.000 1 1 .176 5 17 — 1 0 .235 5 17 .333 5 27 .333 5 17 .333 5 17 .000 2 1 — 1 0 .000 1 5 .125 5 16 .000 2 7 .7143 3 7 .7273 3 11 .000 1 3 .238 5 164 .200 5 170 W L ERA 0 0 0 0.00 1 0 1.00 0 1 5.06 1 0 1.00 1 0 1.00 0 1 5.00 1 0 1.00 1 0 1.00 1 0 1.00 1 0 1.00 1 0 1.00 1 0 1.00 1 0 1.00 1 0 1.00 1 0 1.00 1 0 1.00 1 0 1.00 1 0 1.00 1 0 1.00 1 0 1.00 1 0 1.00 1 0 1.00 1 0 1.00 1 0 1.00 1 0 1.00 1 1 0 1.00 1 1 0 1.00 1 1 0 1.00 1 1 0 1.00 1 1 0 1.00 1 1 0 1.00 1 1 0 1.00 1 1 0 1.00 1 1 0 1.00 1 1 0 1.00 1 1 0 1.00 1 1 0 1.00 1 1 0 1.00 1 1 0 1.00 1 1 0 1.00 1 1 0 1.00 1 1 0 1.00 1 1 0 1.00 1 1 0 1.00	AVG G AB R .250 2 4 1 .667 1 3 0 .000 1 1 0 1.000 1 1 0 .176 5 17 2 1 0 1 .235 5 17 3 .333 5 21 6 .217 5 23 2 .000 1 3 0 .353 5 17 3 .300 2 1 0 1 0 1 .000 2 7 .000 1 5 0 .125 5 16 1 .000 2 7 .000 1 3 0 .217 5 10 .125 5 16 1 .000 2 7 .143 3 7 .000 2 7 .143 3 7 .273 3 11 1 .000 2 7 .143 3 7 .273 3 11 1 .000 1 3 .238 5 164 21 .200 5 170 13 W L ERA G 0 0 0 0.00 1 1 0 1.00 1 0 1 5.06 2 1 0 0.664 1 2 0 1.536 2 4 1 1.47 5	AVG G AB R H 250 2 4 1 1 1 .667 1 3 0 2 .000 1 1 0 0 1.000 1 1 0 0 1.76 5 17 2 3 1 0 1 0 .235 5 17 3 4 .333 5 21 6 7 .217 5 23 2 5 .000 1 3 0 0 .353 5 17 3 6 .000 2 1 0 0 1 0 1 .000 1 5 0 0 .125 5 16 1 2 .000 2 7 0 0 .125 5 16 1 2 .000 2 7 0 0 .125 5 16 1 2 .000 2 7 0 0 .125 5 16 1 2 .000 2 7 0 0 .125 5 16 1 2 .000 1 3 0 0 .238 5 164 21 39 .200 5 170 13 34 W L ERA G GS 0 0 0 0.00 1 0 1 0 1.00 1 0 1 0 1.00 1 1 0 1 5.06 2 1 1 0 1.00 1 1 0 1 5.06 2 1 1 0 1.53 2 2 4 1 1.47 5 5	AVG G AB R H 2B .250 2 4 1 1 1 0 .667 1 3 0 2 0 .000 1 1 0 0 0 1.000 1 1 0 1 0 .77 2 3 0 4 1 .78 3 0 2 0 .78 4 1 0 0 0 .78 5 17 2 3 4 1 .78 3 4 1 .78 3 5 17 3 4 1 .78 3 5 17 3 4 1 .78 3 5 17 3 4 1 .78 3 5 17 3 4 1 .78 3 5 17 3 4 1 .78 3 5 17 3 4 1 .78 3 6 2 .78 3 6 2 .78 5 10 0 0 0 .78 6 2 .78 7 6 4 0 .78 7 7 0 .78 7 7 0 4 0 .78 7 7 7 0 .78 7 7 7 0 .78 7 7 7 7 7 7 7 7 7 7 7 7 7 7 7 7 7 7	AVG G AB R H 2B 3B 250 2 4 1 1 0 0 0 667 1 3 0 2 0 0 .000 1 1 0 0 0 0 1.000 1 1 0 0 0 .176 5 17 2 3 0 0 .235 5 17 3 4 1 1 .217 5 23 2 5 3 0 .000 1 3 0 0 0 0 .235 5 17 3 4 1 1 .217 5 23 2 5 3 0 .000 1 3 0 0 0 0 .353 5 17 3 6 2 1 .000 2 1 0 0 0 0 1 0 0 0 0 1 0 1 0 0 0 1 0 1 0 0 0 1 0 1 0 0 0 1 0 1 0 0 0 1 0 1 0 0 0 1 0 1 0 0 0 1 0 1 0 0 0 0 1 0 0 0 0 0 1 0 0 0 0 0 1 0 0 0 0 0 1 0 0 0 0 0 1 0 0 0 0 0 2 0 0 0 0 0 2 0 0 0 0 0 2 0 0 0 0 0 2 0 0 0 0 0 2 0 0 0 0 0 2 0 0 0 0 0 2 0 0 0 0 0 2 0 0 0 0 0 2 0 0 0 0 0 2 0 0 0 0 0 2 0 0 0 0 0 2 0 0 0 0 0 2 0 0 0 0 0 2 0 0 0 0 0 2 0 0 0 0 0 2 0 0 0 0 0 2 0 0 0 0 0 2 0 0 0 0 0 0	AVG G AB R H 2B 3B HR 250 2 4 1 1 1 0 0 0 .667 1 3 0 2 0 0 0 .000 1 1 0 0 0 0 .176 5 17 2 3 0 0 2 1 0 1 0 0 0 .235 5 17 3 4 1 1 0 .217 5 23 2 5 3 0 0 .237 5 17 3 4 1 1 0 .217 5 23 2 5 3 0 0 .200 1 3 0 0 0 0 0 .218 5 17 3 6 2 1 0 .000 2 1 0 0 0 0 0 1 0 0 0 0 1 0 0 0 0 0 2 0 0 0 0 0 0 2 0 0 0 0 0 0 2 0 0 0 0 0 0 2 0 0 0 0 0 0 2 0 0 0 0 0 0 2 0 0 0 0 0 0 2 0 0 0 0 0 0 2 0 0 0 0 0 0 2 0 0 0 0 0 0 2 0 0 0 0 0 0 2 0 0 0 0 0 0 0 0 2 0 0 0 0 0 0 0 2 0 0 0 0 0 0 0 2 0 0 0 0 0 0 0 2 0 0 0 0 0 0 0 2 0 0 0 0 0	AVG G AB R H 2B 3B HR RBI .250 2 4 1 1 1 0 0 0 0 0 .667 1 3 0 2 2 0 0 0 1 .000 1 1 0 0 0 0 0 0 1.000 1 1 0 0 0 0 0 0 .77 2 3 0 0 0 0 0 .78 3 4 1 1 0 0 2 .78 4 1 1 0 0 0 .78 5 17 3 4 1 1 0 2 .78 3 5 17 3 4 1 1 0 2 .78 3 5 17 3 4 1 1 0 2 .78 3 5 17 3 4 1 1 0 2 .78 3 5 17 3 4 1 1 0 2 .78 3 5 17 3 4 1 1 0 1 .78 5 23 2 5 3 0 0 1 .78 5 23 2 5 3 0 0 1 .78 5 23 2 5 3 0 0 1 .78 5 23 2 5 3 0 0 1 .78 5 23 2 5 3 0 0 1 .78 5 20 0 0 0 0 0 0 0 .78 5 1 0 0 0 0 0 0 0 .78 5 1 0 0 0 0 0 0 0 .78 5 1 0 0 0 0 0 0 0 .78 5 1 0 0 0 0 0 0 0 .78 5 1 0 0 0 0 0 0 0 .78 5 1 0 0 0 0 0 0 0 .78 5 1 0 0 0 0 0 0 0 .78 5 1 0 0 0 0 0 0 0 .78 5 1 0 0 0 0 0 0 0 .78 5 1 0 0 0 0 0 0 0 .78 5 1 0 0 0 0 0 0 0 .78 5 1 0 0 0 0 0 0 0 .78 5 1 0 0 0 0 0 0 0 .78 5 1 0 0 0 0 0 0 0 .78 5 1 0 0 0 0 0 0 0 .78 5 1 0 0 0 0 0 0 0 .78 5 1 0 0 0 0 0 0 0 0 .78 5 1 0 0 0 0 0 0 0 0 .78 5 1 0 0 0 0 0 0 0 0 .78 5 1 0 0 0 0 0 0 0 .78 5 1 0 0 0 0 0 0 0 .78 5 1 0 0 0 0 0 0 0 .78 5 1 0 0 0 0 0 0 0 0 .78 5 1 0 0 0 0 0 0 0 .78 5 1 0 0 0 0 0 0 0 0 .78 5 1 0 0 0 0 0 0 0 .78 5 1 0 0 0 0 0 0 0 .78 5 1 0 0 0 0 0 0 0 .78 5 1 0 0 0 0 0 0 0 .78 5 1 0 0 0 0 0 0 0 .78 5 1 0 0 0 0 0 0 0 .78 5 1 0 0 0 0 0 0 0 .78 5 1 0 0 0 0 0 0 0 .78 5 1 0 0 0 0 0 0 0 .78 5 1 0 0 0 0 0 0 0 .78 5 1 0 0 0 0 0 0 0 .78 5 1 0 0 0 0 0 0 0 .78 5 1 0 0 0 0 0 0 0 .88 5 164 21 39 7 6 2 18 .78 5 164 21 39 7 6 2 18 .78 5 164 21 39 7 6 2 18 .78 5 164 21 39 7 6 2 18 .78 5 164 21 39 7 6 2 18 .78 5 164 21 39 7 6 2 18 .78 5 164 21 39 7 6 2 18 .78 5 164 21 39 7 6 2 18 .78 5 164 21 39 7 6 2 18 .78 5 164 21 39 7 6 2 18 .78 5 164 21 39 7 6 2 18 .78 5 164 21 39 7 6 2 18 .78 5 164 21 39 7 6 2 18 .78 5 164 21 39 7 6 2 18 .78 5 164 21 39 7 6 2 18 .78 5 164 21 39 7 6 2 18 .78 5 164 21 39 7 6 2 18 .78 5 164 21 39 7 6 2 2 18 .78 5 164 21 39 7 6 2 2 18 .78 5 164 21 39 7 6 2 2 18 .78 5 164 21 39 7 6 2 2 18 .78 5 164 21 39 7 6 2 2 18 .78 5 164 21 39 7 6 2 2 18 .78 5 164 21 39 7 6 2 2 18 .78 5 164 21 39 7 6 2 2 18 .78 5 164 21 39 7 6 2 2 18 .78 5 164 21 39	AVG G AB R H 2B 3B HR RBI GV .250 2 4 1 1 1 0 0 0 0 0 0 0 0 .667 1 3 0 2 2 0 0 0 0 1 0 .607 1 3 0 2 2 0 0 0 0 1 0 .000 1 1 0 0 0 0 0 0 0 0 0 1.000 1 1 0 0 0 0 0 0 0 0 1 .776 5 17 2 3 0 0 2 2 6 1 .776 5 17 3 4 1 1 0 2 2 .235 5 17 3 4 1 1 0 2 2 .235 5 17 3 4 1 1 0 2 2 .235 5 17 3 4 1 1 0 2 2 .237 5 23 2 5 3 0 0 1 0 .217 5 23 2 5 3 0 0 1 0 .217 5 23 2 5 3 0 0 1 0 .217 5 23 2 5 3 0 0 1 0 .000 1 3 0 0 0 0 0 0 0 0 .000 1 3 0 0 0 0 0 0 0 0 .000 1 5 0 0 0 0 0 0 0 .125 5 16 1 2 0 1 0 1 0 .000 2 7 0 0 0 0 0 0 0 0 .125 5 16 1 2 0 1 0 1 0 .125 5 16 1 2 0 1 0 1 0 .125 5 16 1 2 0 1 0 1 0 .125 5 16 1 2 0 1 0 1 0 .273 3 11 1 3 0 1 0 1 0 0 .238 5 164 21 39 7 6 2 18 3 .200 5 170 13 34 2 5 1 11 1 W L ERA G GS CG SHO SV IP 0 0 0 0.00 1 3 0 0 0 0 0 0 0 0 .238 5 164 21 39 7 6 2 18 3 .200 5 170 13 34 2 5 1 11 1 W L ERA G GS CG SHO SV IP 0 0 0 0.00 1 1 0 0 0 0 0 0 0 .238 5 164 21 39 7 6 2 18 3 .200 5 170 13 34 2 5 1 11 1 UV L ERA G GS CG SHO SV IP 0 0 0 0.00 1 1 0 0 0 0 0 0 0 0 .15 1 0 1.00 1 1 0 0 0 0 0 0 15 .10 1 5.06 2 1 0 0 0 1 5.1 1 0 0.64 1 1 1 0 0 0 17.2 2 0 1.53 2 2 1 0 0 0 17.2 4 1 1.47 5 5 5 3 0 0 1 49.0	AVG G AB R H 2B 3B HR RBI GW 250 2 4 1 1 1 0 0 0 0 0 0 0 .667 1 3 0 2 0 0 0 0 1 0 .000 1 1 0 0 0 0 0 0 0 0 1.000 1 1 0 0 0 0 0 0 0 1 1 .776 5 17 2 3 0 0 2 6 1 .776 5 17 3 4 1 1 0 2 0 .235 5 17 3 4 1 1 0 2 0 .235 5 17 3 4 1 1 0 2 0 .235 5 17 3 4 1 1 0 2 0 .237 5 23 2 5 3 0 0 1 0 .217 5 23 2 5 3 0 0 1 0 .217 5 23 2 5 3 0 0 1 0 .000 1 3 0 0 0 0 0 0 0 0 .000 1 3 0 0 0 0 0 0 0 .353 5 17 3 6 2 1 0 1 0 .000 2 1 0 0 0 0 0 0 0 .353 5 17 3 6 2 1 0 1 0 .000 1 3 0 0 0 0 0 0 0 0 .353 5 17 3 6 2 1 0 1 0 1 .000 2 1 0 0 0 0 0 0 0 0 .353 5 17 3 6 2 1 0 1 0 1 0 .000 1 5 0 0 0 0 0 0 0 0 .125 5 16 1 2 0 1 0 1 0 1 0 .125 5 16 1 2 0 1 0 1 0 1 0 .000 2 7 0 0 0 0 0 0 0 0 0 .143 3 7 0 1 0 1 0 1 0 0 0 .273 3 11 1 3 0 1 0 1 0 0 0 .238 5 164 21 39 7 6 2 18 3 .200 5 170 13 34 2 5 1 11 1 W L ERA G GS CG SHO SV IP H 0 0 0 0.00 1 1 0 0 0 0 0 0 0 0 .238 5 164 21 39 7 6 2 18 3 .200 5 170 13 34 2 5 1 11 1	AVG G AB R H 2B 3B HR RBI GW SH 250 2 4 1 1 1 0 0 0 0 0 0 0 0 6667 1 3 0 2 0 0 0 0 1 0 1 0 1.000 1 1 0 0 0 0 0 0 0 0 0 1.000 1 1 0 0 0 0 0 0 0 0 0 1.76 5 17 2 3 0 0 2 6 1 1	AVG G AB R H 2B 3B HR RBI GW SH SF .250 2 4 1 1 1 0 0 0 0 0 0 0 0 0 0 0 0 0 0 0 0	AVG G AB R H 2B 3B HR RBI GW SH SF HB 250 2 4 1 1 1 0 0 0 0 0 0 0 0 0 0 0 .667 1 3 0 2 2 0 0 0 1 1 0 1 0 1 0 0 .000 1 1 0 0 0 0 0 0 0 0 0 0 0 1.000 1 1 0 0 1 0 0 0 1 1 0 0 0 .776 5 17 2 3 0 0 2 6 1 1 1 0 0 0 .235 5 17 3 4 1 1 0 2 2 0 0 0 0 0 .235 5 17 3 4 1 1 0 0 2 0 0 0 0 0 .217 5 23 2 5 3 0 0 1 0 1 0 1 0 0 0 0 .217 5 23 2 5 3 0 0 1 0 1 0 1 0 0 .000 1 3 0 0 0 0 0 0 0 0 0 0 0 0 .217 5 5 10 0 0 0 0 0 0 0 0 0 0 0 0 .217 5 23 2 5 3 0 0 1 0 1 0 1 0 0 .000 1 3 0 0 0 0 0 0 0 0 0 0 0 0 0 .217 5 10 0 0 0 0 0 0 0 0 0 0 0 0 0 .227 5 10 0 0 0 0 0 0 0 0 0 0 0 0 0 .238 5 164 21 39 7 6 2 18 3 10 2 0 .238 5 164 21 39 7 6 2 18 3 10 2 0 .238 5 164 21 39 7 6 2 18 3 10 2 0 .238 5 164 21 39 7 6 2 18 3 10 2 0 .238 5 164 21 39 7 6 2 18 3 10 2 0 .238 5 164 21 39 7 6 2 18 3 10 2 0 .238 5 164 21 39 7 6 2 18 3 10 2 0 .238 5 164 21 39 7 6 2 18 3 10 2 0 .238 5 164 21 39 7 6 2 18 3 10 2 0 .238 5 164 21 39 7 6 2 18 3 10 2 0 .238 5 164 21 39 7 6 2 18 3 10 2 0 .238 5 164 21 39 7 6 2 18 3 10 2 0 .200 5 170 13 34 2 5 1 11 1 6 6 0 2	AVG G AB R H 2B 3B HR RBI GW SH SF HB BB .250 2 4 1 1 1 0 0 0 0 0 0 0 0 0 0 0 3 .667 1 3 0 2 0 0 0 0 1 0 1 0 1 0 0 0 .000 1 1 0 0 0 0 0 0 0 0 0 0 0 0 0 0 .000 1 1 0 0 1 0 0 0 0 1 1 0 0 0 0 .176 5 17 2 3 0 0 2 6 1 1 1 0 0 0 0 .176 5 17 2 3 0 0 2 6 1 1 1 0 0 0 .235 5 17 3 4 1 1 0 2 0 0 0 0 0 0 0 0 0 0 0 .236 6 7 1 3 0 0 0 0 0 0 0 0 0 0 0 0 0 0 .237 7 0 4 0 0 0 0 0 0 0 0 0 0 0 0 0 0 .125 5 16 1 2 0 1 0 1 0 1 0 1 0 0 0 0 0 0 .125 5 16 1 2 0 1 0 1 0 1 0 1 0 1 0 0 0 .238 5 164 21 39 7 6 2 18 3 10 2 0 18 .200 5 170 13 34 2 5 1 11 1 1 6 0 2 0 18 .200 5 170 13 34 2 5 1 11 1 1 6 0 2 0 18 .200 5 170 13 34 2 5 1 11 1 1 6 0 2 0 1 10 .238 5 164 21 39 7 6 2 18 3 10 2 0 14 W L ERA G GS CG SHO SV IP H R ER HR 0 0 0 0.00 1 3 30 0 0 0 0 0 0 0 0 0 0 0 0 0 0 0	AVG G AB R H 2B 3B HR RBI GW SH SF HB BB SO 250 2 4 1 1 1 0 0 0 0 0 0 0 0 0 0 0 3 0 .667 1 3 0 2 2 0 0 0 1 0 1 0 1 0 0 0 0 .671 1 0 0 0 0 0 0 0 0 0 0 0 0 0 0 .776 5 17 2 3 0 0 2 6 1 1 1 0 0 0 0 0 .776 5 17 2 3 0 0 2 6 1 1 1 1 0 0 0 2 .777 1 1 0 1 0 1 0 0 0 0 0 0 0 0 0 0 0 0	AVG G AB R H 2B 3B HR RBI GW SH SF HB BB SO SB 250 2 4 1 1 1 0 0 0 0 0 0 0 0 0 0 0 3 0 0 0 0 0	AVG G AB R H 2B 3B HR RBI GW SH SF HB BB SO SB CS 250 2 4 1 1 1 0 0 0 0 0 0 0 0 0 0 0 3 0 0 0 0 .667 1 3 0 2 0 0 0 0 1 0 1 0 1 0 0 0 1 0 1 .000 1 1 0 0 1 0 0 0 0 0 0 0 0 0 0 0 0 0

Red Sox Postseason Recaps, Continued

1918 World Series

	n 1	_		_		21
1	Red	SOX	4	(11	nς	71

(Red Sox 4, Cubs 2)													
Game 1 at CHICAGO (Day) Thursday, September 5	RН	E	Game 4 at BOSTO	N (Day) N	/londa	y, Sep	tembe	er 9		R	н	E
Boston 0 0 0 1 0 0 0 0 0 0 0 0 0 0 0 0 0 0 0	1 5	0	Chicago Boston	0	0 0	0 2	0 0	0		0 x	2	7 4	1
RUTH (W) and Agnew VAUGHN (L) and Killefer HR—None T—1:50; A—19,274			Tyler, DOUGL RUTH (W), Bu HR—None T—1:50; A—	ısh (9-SV)			hang (8)						
Game 2 at CHICAGO (Day) Friday, September 6	R H	_	Game 5 at BOSTO	N (Day) T	uesda	y, Sep	tembe	er 10)	R		_
Boston 0 0 0 0 0 0 0 0 1 Chicago 0 3 0 0 0 0 0 0 0 0	1 6	1 0	Chicago Boston	0	0 1	0	0 0	0		0	K 3 0	H 7 5	E 0 0
BUSH (L) and Agnew, Schang (8) TYLER (W) and Killefer HR—None T—1:58; A—20,040			VAUGHN (W) JONES (L) and HR—None T—1:42; A—	d Agnew,		J (9)							
Game 3 at CHICAGO (Day) Saturday, September 7			Game 6 at BOSTO	N (Day) V	Vedne	sday,	Septei	nbe	r 11			_
Boston 0 0 0 2 0 0 0 0 0 Chicago 0 0 0 0 0 1 0 0 0 0	2 7	E 0 1	Chicago Boston	0	0 0	1	0 0	0		0 x	R 1 2	H 3 5	E 2 0
MAYS (W) and Schang VAUGHN (I) and Killefer HR—None T—1:57; A—27,054			TYLER (L), He MAYS (W) and HR—None T—1:46; A—	d Schang	and Kil	lefer, O'Fa	arrell (8)						
1918 World Series Statistics													
Batter AVG G AB R H	2B 3B	HR		GW	SH	SF	НВ	BB	SO			CS	Е
Agnew .000 4 9 0 0	0 0	0	-	0	0	0	0	0	0	0		0	0
Bush .000 2 2 0 0 Dubuc .000 1 1 0 0	0 0	0	0	0	0	0	0	1 0	0	0		0	0
Hooper .200 6 20 0 4	0 0	0	0	0	2	0	0	2	2	0		2	0
Jones .000 1 1 0 0	0 0	0	0	0	0	0	0	1	0	0		0	0
Mays .200 2 5 1 1	0 0	0	0	0	0	0	0	i	0	0		0	0
McInnis .250 6 20 2 5	0 0	0	1	1	1	0	0	1	1	0		0	Ö
Miller .000 1 1 0 0	0 0	0	0	0	0	0	0	0	0	0		0	0
Ruth .200 3 5 0 1	0 1	0	2	0	1	0	0	0	2	0		0	0
Schang .444 5 9 1 4	0 0	0	1	1	0	0	0	2	3	1		1	0
Scott .100 6 20 0 2	0 0	0	1	0	1	0	0	1	1	0		0	0
Shean .211 6 19 2 4	1 0	0	0	0	1	0	0	4	3	1		0	0
Strunk .174 6 23 1 4	1 1	0	0	0	1	0	0	0	5	0		1	0
Thomas .118 6 17 0 2	0 0	0	0	0	1	0	0	1	2	0		0	0
Whiteman .250 6 20 2 5 Red Sox .186 6 172 9 32	0 1 2 3	0		0 2	0 8	0	1	2 16	1 21	1		0 4	1
Cubs .210 6 176 10 37		0	10	2	4	0	2	18	14	3		5	5

1916 WOITU	1918 WORIG SERIES STATISTICS Batter AVG G AB R H 2B 3B HR RBI GW SH SF HB BB SO SB CS E																		
Batter	AVG	G	AB	R	н	2B	3B	HR	RBI	G۱	N	SH	SF	HB	BB	SO	SB	CS	E
Agnew	.000	4	9	0	0	0	0	0	0	0		0	0	0	0	0	0	0	0
Bush	.000	2	2	0	0	0	0	0	0	0		0	0	0	1	0	0	0	0
Dubuc	.000	1	1	0	0	0	0	0	0	0		0	0	0	0	1	0	0	0
Hooper	.200	6	20	0	4	0	0	0	0	0		2	0	0	2	2	0	2	0
Jones	.000	1	1	0	0	0	0	0	0	0		0	0	0	1	0	0	0	0
Mays	.200	2	5	1	1	0	0	0	0	0		0	0	0	1	0	0	0	0
McInnis	.250	6	20	2	5	0	0	0	1	1		1	0	0	1	1	0	0	0
Miller	.000	1	1	0	0	0	0	0	0	0		0	0	0	0	0	0	0	0
Ruth	.200	3	5	0	1	0	1	0	2	0		1	0	0	0	2	0	0	0
Schang	.444	5	9	1	4	0	0	0	1	1		0	0	0	2	3	1	1	0
Scott	.100	6	20	0	2	0	0	0	1	0		1	0	0	1	1	0	0	0
Shean	.211	6	19	2	4	1	0	0	0	0		1	0	0	4	3	1	0	0
Strunk	.174	6	23	1	4	1	1	0	0	0		1	0	0	0	5	0	1	0
Thomas	.118	6	17	0	2	0	0	0	0	0		1	0	0	1	2	0	0	0
Whiteman	.250	6	20	2	5	0	1	0	1	0		0	0	1	2	1	1	0	1
Red Sox	.186	6	172	9	32	2	3	0	6	2		8	0	1	16	21	3	4	1
Cubs	.210	6	176	10	37	5	1	0	10	2		4	0	2	18	14	3	5	5
Pitcher	w	L	ERA	G	GS	CG	SHO) 5	v	IP	н		R	ER	HR	НВ	ВВ	so	WP
Bush	0	1	3.00	2	1	1	0		1	9.0	7		3	3	0	0	3	0	0
Jones	0	1	3.00	1	1	1	0		0	9.0	7		3	3	0	0	5	5	0
Mays	2	0	1.00	2	2	2	0		0 '	18.0	10		2	2	0	1	3	5	0
Ruth	2	0	1.06	2	2	1	1		0 '	17.0	13		2	2	0	1	7	4	1
Red Sox	4	2	1.70	6	6	5	1		1 !	53.0	37	1	0	10	0	2	18	14	1
Cubs	2	4	1.04	6	6	4	1			52.0	32		9	6	0	1	16	21	0

Bush	0	1	3.00	2	1	1	0	1	9.0	7	3	3	0	0	3	0
Jones	0	1	3.00	1	1	1	0	0	9.0	7	3	3	0	0	5	5
Mays	2	0	1.00	2	2	2	0	0	18.0	10	2	2	0	1	3	5
Ruth	2	0	1.06	2	2	1	1	0	17.0	13	2	2	0	1	7	4
Red Sox	4	2	1.70	6	6	5	1	1	53.0	37	10	10	0	2	18	14
Cubs	2	4	1.04	6	6	4	1	0	52.0	32	9	6	0	1	16	21

Red Sox Postseason Recaps, Continued

1946 World Series

(Cardinals 4. Red Sox 3)

Gam	e	1

at ST. LOUIS (Day) | Sunday, October 6

R Н Ε 0 0 0 0 0 1 Boston 0 1 0 0 0 1 3 9 2 0 0 0 0 1 0 St. Louis

Hughson, JOHNSON (9-W) and H. Wagner, Partee (9)

POLLET (L) and Garagiola HR-York (1) T-2:39; A-36,218

at ST. LOUIS (Day) | Monday, October 7 0 0 0 St. Louis 0 0 1 0 2 0

HARRIS (L), Dobson (8) and Partee, H. Wagner (6)

BRECHEEN (W) and Rice HR-None

T-1:56; A-35,815

Game 3 at BOSTON (Day) | Wednesday, October 9

Н Ε 0 0 0 0 0 0 0 0 0 0 6 3 0 0 8 Boston

DICKSON (L), Wilks (8) and Garagiola FERRISS (W) and H. Wagner HR-York (2) T—1:54; A—34,500

Game 4 at BOSTON (Day) | Thursday, October 10

1 0 12 20 Boston 0 0 0 1 0 0 0 2 0

MUNGER (W) and Garagiola

HUGHSON (L), Bagby (3), Zuber (6), Brown (8), Ryba (9), Dreisewerd (9) and H. Wagner HR-Slaughter (1), Doerr (1)

T-2:31; A-35,645

Game 5 at BOSTON (Day) | Friday, October 11

0 0 0 0 0 2 St. Louis Boston 1 1 0 0 0 3 N x

Pollet, BRAZLE (L), Beazley (8) and Garagiola

DOBSON (W) and Partee HR-Culberson (1) T—2:23; A—35,982

6 0

> at ST. LOUIS (Day) | Sunday, October 13 1 0 0 St. Louis 0 0 3 0 0 0 0

HARRIS (L), Hughson (3), Johnson (8) and Partee BRECHEEN (W) and Rice

HR-None

T-1:56; A-35,768

Game 7

at ST. LOUIS (Day) | Tuesday, October 15 Boston 0 0 0 0 2 0 1 0 0

St. Louis 0 2 0 0 1 x

Ferriss, Dobson (5), KLINGER (8-L), Johnson (8) and H. Wagner, Partee (8)

Dickson, BRECHEEN (8-W) and Garagiola, Rice (8) HR-None

T-2:17; A-36,143

1946 World Series Statistics

Batter	AVG	G	AB	R	н	2B	3B	HR	RBI	G۱	N	SH	SF	HB	BB	SO	SB	CS	E
Bagby Jr.	.000	1	1	0	0	0	0	0	0	0)	0	0	0	0	0	0	0	0
Campbell	_	1	0	0	0	0	0	0	0	0)	0	0	0	0	0	0	0	0
Culberson	.222	5	9	1	2	0	0	1	1	0)	0	0	0	1	2	1	0	0
DiMaggio	.259	7	27	2	7	3	0	0	3	0)	1	0	0	2	2	0	0	0
Dobson	.000	3	3	0	0	0	0	0	0	0)	1	0	0	0	2	0	0	0
Doerr	.409	6	22	1	9	1	0	1	3	0)	0	0	0	2	2	0	0	0
Ferriss	.000	2	6	0	0	0	0	0	0	0)	0	0	0	0	1	0	0	0
Gutteridge	.400	3	5	1	2	0	0	0	1	1		0	0	0	0	0	0	0	0
Harris	.333	2	3	0	1	0	0	0	0	0)	0	0	0	0	1	0	0	0
Higgins	.208	7	24	1	5	1	0	0	2	0	1	0	0	0	2	0	0	0	2
Hughson	.333	3	3	0	1	0	0	0	0	0	1	0	0	0	1	0	0	0	1
Johnson	.000	3	1	0	0	0	0	0	0	0	1	0	0	0	0	0	0	0	0
McBride	.167	5	12	0	2	0	0	0	1	0	1	0	0	0	0	1	0	0	1
Metkovich	.500	2	2	1	1	1	0	0	0	0	1	0	0	0	0	0	0	0	0
Moses	.417	4	12	1	5	0	0	0	0	0	1	0	0	0	1	2	0	0	0
Partee	.100	5	10	1	1	0	0	0	1	0)	0	0	0	1	2	0	0	0
Pesky	.233	7	30	2	7	0	0	0	0	0)	0	0	0	1	3	1	1	4
Russell	1.000	2	2	1	2	0	0	0	0	0)	0	0	0	0	0	0	0	0
Wagner	.000	5	13	0	0	0	0	0	0	0)	1	0	0	0	1	0	0	0
Williams	.200	7	25	2	5	0	0	0	1	0	1	0	0	0	5	5	0	0	0
York	.261	7	23	6	6	1	1	2	5	2		0	0	1	6	4	0	0	1
Red Sox	.240	7	233	20	56	7	1	4	18	3		3	0	1	22	28	2	1	10
Cardinals	.259	7	232	28	60	19	2	1	27	4	ļ	8	0	2	19	30	3	3	4
Pitcher	w	L	ERA	G	GS	CG	SH	10	sv	IP	н		R	ER	HR	НВ	ВВ	so	WP
Bagby Jr.	0	0	3.00	1	0	0	C)		3.0	6		1	1	0	0	1	1	0
Brown	0	0	27.00	1	0	0	0)	0	1.0	4		3	3	0	0	1	0	0

Pitcher	W	L	ERA	G	GS	CG	SHO	SV	IP	н	R	ER	HR	HB	BB	SO	WP
Bagby Jr.	0	0	3.00	1	0	0	0	0	3.0	6	1	1	0	0	1	1	0
Brown	0	0	27.00	1	0	0	0	0	1.0	4	3	3	0	0	1	0	0
Dobson	1	0	0.00	3	1	1	0	0	12.2	4	3	0	0	1	3	10	0
Dreisewerd	0	0	0.00	1	0	0	0	0	0.1	0	0	0	0	0	0	0	0
Ferriss	1	0	2.03	2	2	1	1	0	13.1	13	3	3	0	0	2	4	0
Harris	0	2	3.72	2	2	0	0	0	9.2	11	6	4	0	0	4	5	0
Hughson	0	1	3.14	3	2	0	0	0	14.1	14	8	5	1	1	3	8	0
Johnson	1	0	2.70	3	0	0	0	0	3.1	1	1	1	0	0	2	1	0
Klinger	0	1	13.50	1	0	0	0	0	0.2	2	1	1	0	0	1	0	0
Ryba	0	0	13.50	1	0	0	0	0	0.2	2	1	1	0	0	1	0	0
Zuber	0	0	4.50	1	0	0	0	0	2.0	3	1	1	0	0	1	1	0
Red Sox	3	4	2.95	7	7	2	1	0	61.0	60	28	20	1	2	19	30	0
Cardinals	4	3	2.32	7	7	4	1	0	62.0	56	20	16	4	1	22	28	1

1967 World Series

(Cardinals 4, Red Sox 3)

Game 1 at BOSTO	N (Da	ıy)	W	edne	sda	y, Oc	tobe	r 4	
St. Louis Boston		0	1	0	0	0	1	0	0
B. GIBSON (W) and N	ЛсСа	irver						

SANTIAGO (L), Wyatt (8) and R. Gibson, Howard (9) HR—Santiago (1)

T-2:22: A-34.796

at BOSTON (Day) | Thursday, October 5

		•			•					R	н	E
St. Louis	0	0	0	0	0	0	0	0	0	0	1	1
Boston	0	0	0	1	0	1	3	0	Х	5	9	(

HUGHES (L), Willis (6), Hoerner (7), Lamabe (7) and McCarver LONBORG (W) and Howard HR-Yastrzemski 2 (2)

T-2:24; A-35,188

Game 3

at ST. LOUIS (Day) | Saturday, October 7

										ĸ	н	E
Boston	0	0	0	0	0	1	1	0	0	2	7	1
St. Louis	1	2	0	0	0	1	0	1	Х	5	10	0

BELL (L), Waslewski (3), Stange (6), Osinski (8) and Howard BRILES (W) and McCarver

HR-Shannon (1), Smith (1)

T—2:15; A—54,575

Game 4 at ST. LOUIS (Day) | Sunday, October 8

	•	.,			•					R	н	Ε
Boston	0	0	0	0	0	0	0	0	0	0	5	0
St. Louis	4	0	2	0	0	0	0	0	Х	6	9	0

SANTIAGO (L), Bell (1), Stephenson (3), Morehead (5), Brett (8) and Howard, Ryan (5)

B. GIBSON (W) and McCarver HR-None

T—2:05; A—54,575

Game 5

н Ε

10 0 at ST. LOUIS (Day) | Monday, October 9 Boston 0 0 0 0 Λ 0 0

2 St. Louis 0 0 0 0 0 n 0 0

LONBORG (W) and Howard

CARLTON (L), Washburn (7), Willis (9), Lamabe (9) and McCarver HR-Maris (1)

T-2:20; A-54,575

Game 6

at BOSTON (Day) | Wednesday, October 11 0 0 0 1 0 3 0 0 4 0 x

Hughes, Willis (4), Briles (5), LAMABE (7-L), Hoerner (7), Jaster (7), Washburn (7), Woodeshick (8) and McCarver Waslewski, WYATT (6-W), Bell (8-SV) and Howard HR-Petrocelli 2 (2), Yastrzemski (3), Smith (2), Brock (1)

T-2:48; A-35,188 Game 7

T-2:23; A-35,188

at BOSTON (Day) | Thursday, October 12

0 0 2 0 0 10 St. Louis Boston 0 0

B. GIBSON (W) and McCarver LONBORG (L), Santiago (7), Morehead (9), Osinski (9), Brett (9) and Howard, R. Gibson (9) HR-B. Gibson (1), Javier (1)

1967 World Series Statistics

Batter	AVG	G	AB	R	Н	2B	3B	HR	RBI	GW	S	H SI	HB	BB	SO	SB	CS	E
Adair	.125	5	16	0	2	0	0	0	1	0	() 1	0	0	3	1	0	0
Andrews	.308	5	13	2	4	0	0	0	1	0	2	2 0	0	0	1	0	0	0
Foy	.133	6	15	2	2	1	0	0	1	1	1	1 0	0	1	5	0	0	1
Gibson	.000	2	2	0	0	0	0	0	0	0	(0 (0	0	2	0	0	0
Harrelson	.077	4	13	0	1	0	0	0	1	1	(0 (0	1	3	0	0	0
Howard	.111	7	18	0	2	0	0	0	1	0	1	l 0	0	1	2	0	0	0
Jones	.389	6	18	2	7	0	0	0	1	0	(0 (0	1	3	0	0	0
Lonborg	.000	3	9	0	0	0	0	0	0	0	(0 (0	0	7	0	0	0
Petrocelli	.200	7	20	3	4	1	0	2	3	0	() 1	0	3	8	0	1	2
Ryan	.000	1	2	0	0	0	0	0	0	0	(0 (0	0	1	0	0	0
Santiago	.500	3	2	1	1	0	0	1	1	0	(0 (0	0	1	0	0	0
Scott	.231	7	26	3	6	1	1	0	0	0	(0 (0	3	6	0	0	0
Siebern	.333	3	3	0	1	0	0	0	1	0	(0 (0	0	0	0	0	0
Smith	.250	7	24	3	6	1	0	2	3	0	(0 (0	2	2	0	1	0
Tartabull	.154	7	13	1	2	0	0	0	0	0	(0	1	2	0	0	0
Thomas	.000	2	2	0	0	0	0	0	0	0	(0 (0	0	1	0	0	0
Waslewski	.000	2	1	0	0	0	0	0	0	0	(1	0	1	0	0	0
Yastrzemski	.400	7	25	4	10	2	0	3	5	1	(0 (1	4	1	0	1	0
Red Sox	.216	7	222	21	48	6	1	8	19	3	4		2	17	49	1	3	4
Cardinals	.223	7	229	25	51	11	2	5	24	4	() 2	0	17	30	7	1	4
Pitcher	w	L	ERA	G	GS	CG	SHO	S۱		IP	н	R	ER	HR	НВ	ВВ	SO	WP
Bell	0	1	5.06	3	1	0	0	1		5.1	8	3	3	1	0	1	1	0
Brett	0	0	0.00	2	0	0	0	0		1.1	0	0	0	0	0	1	1	0
Lonborg	2	1	2.63	3	3	2	1	0		4.0	14	8	7	3	0	2	11	1
Morehead	0	0	0.00	2	0	0	0	0		3.1	0	0	0	0	0	4	3	0
Osinski	0	0	6.75	2	0	0	0	0		1.1	2	1	1	0	0	0	0	0
Santiago	0	2	5.59	3	2	0	0	0		9.2	16	6	6	0	0	3	6	0
Stange	0	0	0.00	1	0	0	0	0		2.0	3	1	0	0	0	0	0	0
Stephenson	0	0	9.00	1	0	0	0	0		2.0	3	2	2	0	0	1	0	1
Waslewski	0	0	2.16	2	1	0	0	0		3.1	4	2	2	0	0	2	7	0
Wyatt	1	0	4.91	2	0	0	0	0		3.2	1	2	2	1	0	3	1	0
Red Sox	3	4	3.39	7	7	2	1	1		1.0	51	25	23	5	0	17	30	2
Cardinals	4	3	2.66	7	7	4	1	0	6	1.0	48	21	18	8	2	17	49	2

1975 American League Championship Series

(Red Sox 3, Athletics 0)

Game 1

at BOSTON (Day) | Saturday, October 4

Oakland 0 0 0 0 0 0 0 0 1 0 1 3 4 Boston 2 0 0 0 0 0 5 0 x 7 8 3

HOLTZMAN (L), Todd (7), Lindblad (7), Bosman (7), Abbott (8) and Tenace TIANT (W) and Fisk

HR—None T—2:40; A—35,578

Game 2

at BOSTON (Day) | Sunday, October 5

Oakland 2 0 0 1 0 0 0 0 0 3 10 Boston 0 0 0 3 0 1 1 1 1 x 6 12

Blue, Todd (4), FINGERS (5-L) and Fosse, Tenace (7) Cleveland, MORET (6-W), Drago (7-SV) and Fisk HR—Jackson (1), Yastrzemski (1), Petrocelli (1) T—2:27; A—35,578 Game 3 at OAKLAND (Night) | Tuesday, October 7

Boston 0 0 0 1 3 0 0 1 0 5 11 Oakland 0 0 0 0 0 1 0 2 0 3 6

WISE (W), Drago (8-SV) and Fisk HOLTZMAN (L), Todd (5), Lindblad (5) and Tenace HR—None T—2:30; A—49,358

1975 ALCS Statistics

Batter	AVG	G	AB	R	Н	2B	3B	HR	RBI	GV	/ :	SH	SF	НВ	BB	SO	SB	CS	E
Beniquez	.250	3	12	2	3	0	0	0	1	0		1	0	0	0	1	2	0	0
Burleson	.444	3	9	2	4	2	0	0	1	0		1	0	0	1	0	0	0	1
Cooper	.400	3	10	0	4	2	0	0	1	0		1	0	0	0	2	0	0	1
Doyle	.273	3	11	3	3	0	0	0	2	0		1	1	0	0	1	0	0	1
Evans	.100	3	10	1	1	1	0	0	0	0		0	0	0	1	2	0	0	0
Fisk	.417	3	12	4	5	1	0	0	2	1		0	0	0	0	2	1	0	0
Lynn	.364	3	11	1	4	1	0	0	3	0		1	0	0	0	0	0	0	1
Petrocelli	.167	3	12	1	2	0	0	1	2	1		0	0	0	0	3	0	0	0
Yastrzemski	.455	3	11	4	5	1	0	1	2	0		0	0	0	1	1	0	0	0
Red Sox	.316	3	98	18	31	8	0	2	14	2		5	1	0	3	12	3	0	4
Athletics	.194	3	98	7	19	6	0	1	7	0		0	0	0	9	14	0	0	6
Pitcher	w	L	ERA	G	GS	CG	SHO) S	V	IP	н		R	ER	HR	НВ	ВВ	so	WP
Cleveland	0	0	5.40	1	1	0	0	0)	5.0	7		3	3	1	0	1	2	0
Drago	0	0	0.00	2	0	0	0	2	2	4.2	2		0	0	0	0	1	2	1
Moret	1	0	0.00	1	0	0	0	0)	1.0	1		0	0	0	0	1	0	0
Tiant	1	0	0.00	1	1	1	0	0)	9.0	3		1	0	0	0	3	8	0
Wise	1	0	2.45	1	1	0	0	C)	7.1	6		3	2	0	0	3	2	0
Red Sox	3	0	1.67	3	3	1	0	2		27.0	19		7	5	1	0	9	14	0
Athletics	0	3	4.32	3	3	0	0	0) 2	25.0	31	1	8	12	2	0	3	12	1

1975 World Series

(Reds 4, Red Sox 3)

-	_		_	
u	а	m	е	-1

at BOSTON (Day) | Saturday, October 11

R 0 Н Ε Cincinnati 0 0 0 0 0 0 0 5 12 0 0 0 0 n Boston 0 0 n 6 0

GULLETT (L), Carroll (7), McEnaney (7) and Bench TIANT (W) and Fisk

HR-None T-2:27: A-35.205

Game 2 at BOSTON (Day) | Sunday, October 12

Ε 0 0 0 1 0 0 0 0 1 0 0 0 0

Billingham, Borbon (6), McEnaney (7), EASTWICK (9-W) and Bench Lee, DRAGO (9-L) and Fisk

HR-None T-2:38; A-35,205

Game 3

at CINCINNATI (Night) | Tuesday, October 14

H E 10 2 **R** 5 0 1 0 0 0 Boston 0 0 0 2 3 0 0 0 0 Cincinnati

Wise, Burton (5), Cleveland (5), WILLOUGHBY (7-L), Moret (10) and Fisk Nolan, Darcy (5), Carroll (7), McEnaney (7), EASTWICK (9-W) and Bench HR-Fisk (1), Carbo (1), Evans (1), Bench (1), Concepcion (1), Geronimo (1) T-3:03; A-55,392

Game 4

at	CINCINNA	ΙTI	(Nig	ıht)	We	dne	esday,	0c	tob	er 15		
							-				R	

Boston 11 Cincinnati 2 0 0 2 0 0 0 0 0

TIANT (W) and Fisk

NORMAN (L), Borbon (4), Carroll (5), Eastwick (7) and Bench

HR-None

T-2:52; A-55,667

Game 5

at CINCINNATI (Night) | Thursday, October 16 Ε Boston 1 Λ 0 0 n 0 0 1 Cincinnati 0 0 0 1 1 3 0 1

CLEVELAND (L), Willoughby (6), Pole (8), Segui (8) and Fisk GULLETT (W), Eastwick (9-SV) and Bench HR-Perez 2 (2)

T-2:23; A-56,393

Game 6 at BOSTON (Night) | Tuesday, October 21

0 3 0 2 1 0 0 0 0 3 0 0 0 0 0 0 3 0 0 0 1 10

Nolan, Norman (3), Billingham (3), Carroll (5), Borbon (6), Eastwick (8), McEnaney (9), DARCY (10-L) and Bench Tiant, Moret (8), Drago (9), WISE (12-W) and Fisk HR-Lynn (1), Geronimo (2), Carbo (2), Fisk (2) T-4:01; A-35,205

Game 7

at BOSTON	I (Ni	ght) [Wedn	esc	lay, (Octob	oer	22			
						•				R	н	Ε
Cincinnati	0	0	0	0	0	2	1	0	1	4	9	0
Boston	0	0	3	0	0	0	0	0	0	3	5	2

Gullett, Billingham (5), CARROLL (7-W), McEnaney (9-SV) and Bench Lee, Moret (7), Willoughby (7), BURTON (9-L), Cleveland (9) and Fisk HR—Perez (3) T-2:52; A-35,205

1975 World Series Statistics

Batter	AVG	G	AB	R	Н	2B	3B	HR	RBI	GV	/ !	SH	SF	HB	BB	SO	SB	CS	E
Beniquez	.125	3	8	0	1	0	0	0	1	0		0	0	0	1	1	0	0	0
Burleson	.292	7	24	1	7	1	0	0	2	1		0	0	0	4	2	0	1	1
Carbo	.429	4	7	3	3	1	0	2	4	0		0	0	0	1	1	0	0	0
Cleveland	.000	3	2	0	0	0	0	0	0	0		0	0	0	0	2	0	0	0
Cooper	.053	5	19	0	1	1	0	0	1	0		0	1	0	0	3	0	0	0
Doyle	.267	7	30	3	8	1	1	0	0	0		1	0	0	2	1	0	0	3
Evans	.292	7	24	3	7	1	1	1	5	0		1	0	1	3	4	0	1	0
Fisk	.240	7	25	5	6	0	0	2	4	1		0	0	0	7	7	0	0	2
Griffin	.000	1	1	0	0	0	0	0	0	0		0	0	0	0	0	0	0	0
Lee	.167	2	6	0	1	0	0	0	0	0		0	0	0	0	3	0	0	0
Lynn	.280	7	25	3	7	1	0	1	5	0		0	1	0	3	5	0	0	0
Miller	.000	3	2	0	0	0	0	0	0	0		0	0	0	0	0	0	0	0
Montgomery	.000	1	1	0	0	0	0	0	0	0		0	0	0	0	0	0	0	0
Petrocelli	.308	7	26	3	8	1	0	0	4	0		0	0	0	3	6	0	0	0
Tiant	.250	3	8	2	2	0	0	0	0	0		1	0	0	2	4	0	0	0
Willoughby	_	3	0	0	0	0	0	0	0	0		1	0	0	0	0	0	0	0
Wise	.000	2	2	0	0	0	0	0	0	0		0	0	0	0	0	0	0	0
Yastrzemski	.310	7	29	7	9	0	0	0	4	1		0	1	0	4	1	0	0	0
Red Sox	.251	7	239	30	60	7	2	6	30	3		4	3	1	30	40	0	2	6
Reds	.242	7	244	29	59	9	3	7	29	4		2	2	2	25	30	9	2	2
Pitcher	w	L	ERA	G	GS	CG	SHO) S		IP	н	R		ER	HR	НВ	BB	SO	WP
Burton	0	1	9.00	2	0	0	0	(1.0	1	1		1	0	0	3	0	0
Cleveland	0	1	6.75	3	1	0	0	(6.2	7	5		5	2	0	3	5	0
Drago	0	1	2.25	2	0	0	0	(4.0	3	1		1	0	1	1	1	0
Lee	0	0	3.14	2	2	0	0	(4.1	12	5		5	1	0	3	7	0
Moret	0	0	0.00	3	0	0	0	(1.2	2	0		0	0	0	3	1	0
Pole	0	0	_	1	0	0	0	(0.0	0	1		1	0	0	2	0	0
Segui	0	0	0.00	1	0	0	0	(1.0	0	0		0	0	0	0	0	0
Tiant	2	0	3.60	3	3	2	1	(25.0	25	10)	10	1	0	8	12	0
Willoughby	0	1	0.00	3	0	0	0	(6.1	3	1		0	0	1	0	2	0
Wise	1	0	8.44	2	1	0	0	(5.1	6	5		5	3	0	2	2	0
Red Sox	3	4	3.86	7	7	2	1	(5.1	59	29		28	7	2	25	30	0
Reds	4	3	3.88	7	7	0	0	2	2 6	5.0	60	30)	28	6	1	30	40	3

1986 American League Championship Series

(Red Sox 4, Angels 3)

Game 1 at BOSTON	(Ni	ght) T	uesd	lay,	Octo	ber	7				_
California Boston	0	4 0	1	0	0	0	0	3	0	R 8 1	H 11 5	0 1
WITT (W) and B CLEMENS (L), So HR—None T—2:52; A—32	ambit	o (8)	, Stanl	ey (8)	and	Gedma	an					
Game 2 at BOSTON	(Da	ıy)	We	dne	sda	y, Oc	tobe	er 8				_

at BOSTON (Day) | Wednesday, October
California 0 0 0 1 1 0 0 0

California 0 0 0 1 1 0 0 0 0 2 1 1 Boston 1 1 0 0 0 3 3 3 x 9 13 McCASKILL (L), Lucas (8), Corbett (8) and Boone HURST (W) and Gedman

T—2:47; A—32,786

Game 3

HR-Joyner (1), Rice (1)

dame 3 at CALIFORNIA (Night) | Friday, October 10

Boston 0 1 0 0 0 0 0 2 0 3 9 1 California 0 0 0 0 0 1 3 1 x 5 8 0

BOYD (L), Sambito (7), Schiraldi (8) and Gedman CANDELARIA (W), Moore (8-SV) and Boone HR—Schofield (1), Pettis (1) T—2:48; A—64,206

Game 4 at CALIFORNIA (Night) | Saturday, October 11

Boston 0 0 0 0 0 0 1 0 2 0 0 0 3 6 1 California 0 0 0 0 0 0 0 0 3 0 1 4 11 2

Clemens, SCHIRALDI (9-L) and Gedman

Sutton, Lucas (7), Ruhle (7), Finley (8), CORBETT (8-W) and Boone, Narron (10) HR—DeCinces (1) T—3:50: A—64.223

Game 5 at CALIFORNIA (Day) | Sunday, October 12

Boston 0 2 0 0 0 0 0 0 4 0 1 7 12 0 California 0 0 1 0 0 2 2 0 1 0 0 6 13 0

Hurst, Stanley (7), Sambito (9), CRAWFORD (9-W), Schiraldi (11-SV) and Gedman Witt, Lucas (9), MOORE (9-L), Finley (11) and Boone HR—Baylor (1), Gedman (1), Henderson (1), Boone (1), Grich (1)

T-3:54; A-64,223

Game 6 at BOSTON (Night) | Tuesday, October 14

R H E California 2 0 0 0 0 0 1 1 0 4 11 1 Boston 2 0 5 0 1 0 2 0 x 10 16 1

McCASKILL (L), Lucas (3), Corbett (4), Finley (7) and Boone, Narron (8) BOYD (W), Stanley (8) and Gedman

HR—Downing (1) T—3:23; A—32,998

Game 7 at BOSTON (Night) | Wednesday, October 15

R H E
California 0 0 0 0 0 0 0 1 0 1 6 2
Boston 0 3 0 4 0 0 1 0 x 8 8 1

CANDELARIA (L), Sutton (4), Moore (8) and Boone CLEMENS (W), Schiraldi (8) and Gedman HR—Rice (2), Evans (1) T—2:39; A—33,001

1986 ALCS Sta	itistics																		
Batter	AVG	G	AB	R	Н	2B	3B	HR	RBI	GW	/ 5	H	SF	НВ	BB	SO	SB	CS	Е
Armas	.125	5	16	1	2	1	0	0	0	0		0	0	0	0	2	0	0	0
Barrett	.367	7	30	4	11	2	0	0	5	1		1	0	0	2	2	0	0	0
Baylor	.346	7	26	6	9	3	0	1	2	0		0	0	2	4	5	0	0	0
Boggs	.233	7	30	3	7	1	1	0	2	0		1	0	0	4	1	0	0	2
Buckner	.214	7	28	3	6	1	0	0	3	0		0	1	0	0	2	0	0	0
Evans	.214	7	28	2	6	1	0	1	4	1		0	0	0	3	3	0	0	0
Gedman	.357	7	28	4	10	1	0	1	6	1		0	0	1	0	4	0	0	0
Greenwell	.500	2	2	0	1	0	0	0	0	0		0	0	0	0	0	0	0	0
Henderson	.111	5	9	3	1	0	0	1	4	1		0	1	0	2	2	0	0	0
Owen	.429	7	21	5	9	0	1	0	3	0		1	0	0	2	2	1	0	5
Rice	.161	7	31	8	5	1	0	2	6	0		0	0	0	1	8	0	0	0
Romero	.000	1	2	0	0	0	0	0	0	0		0	0	0	0	0	0	0	0
Stapleton	.667	4	3	2	2	0	0	0	0	0		0	0	0	1	0	0	0	0
Red Sox	.272	7	254	41	69	11	2	6	35	4		3	2	3	19	31	1	0	7
Angels	.277	7	256	30	71	11	0	7	29	3		4	2	4	20	44	1	4	8
Pitcher	W	L	ERA	G	GS	CG	SH	0 9	V	IP	н	R		ER	HR	НВ	ВВ	so	WP
Boyd	1	1	4.61	2	2	0	0		0	13.2	17	7		7	3	1	3	8	0
Clemens	1	1	4.37	3	3	0	0		0	22.2	22	12		11	1	2	7	17	0
Crawford	1	0	0.00	1	0	0	0		0	1.2	1	0		0	0	0	2	1	0
Hurst	1	0	2.40	2	2	1	0		0	15.0	18	5		4	3	0	1	8	0
Sambito	0	0	13.50	3	0	0	0		0	0.2	1	1		1	0	0	1	0	0
Schiraldi	0	1	1.50	4	0	0	0		1	6.0	5	2		1	0	1	3	9	0
Stanley	0	0	3.18	3	0	0	0		0	5.2	7	3		2	0	0	3	1	0
Red Sox	4	3	3.58	18	7	1	0		1 (65.1	71	30		26	7	4	20	44	0
Angels	3	4	3.94	22	7	1	0		1	64.0	69	41		28	6	3	19	31	1

1986 World Series

(Mets 4, Red Sox 3)

Ga	m	e	1

at NEW YORK (Night) | Saturday, October 18

Н Ε **Boston** 0 0 0 0 Λ n 5 0 New York 0 0 0 0 0 n 0 n

HURST (W), Schiraldi (9-SV) and Gedman DARLING (L), McDowell (8) and Carter HR-None

T-2:59: A-55.076

Game 2 at NEW YORK (Night) | Sunday, October 19

										F	3	Н	Е
Boston	0	0	3	1	2	0	2	0	1	9	9	18	0
New York	0	0	2	0	1	0	0	0	0		3	8	1

Clemens, CRAWFORD (5-W), Stanley (S-7) and Gedman GOODEN (L), Aguilera (6), Orosco (7), Fernandez (9), Sisk (9) and Carter HR—Henderson (2), Evans (2) T-3:36; A-55,063

Game 3

at BOSTON (Night) | Tuesday, October 21

										K	н	E
New York	4	0	0	0	0	0	2	1	0	7	13	0
Boston	0	0	1	0	0	0	0	0	0	1	5	0

OJEDA (W), McDowell (2) and Carter BOYD (L), Sambito (8), Stanley (8) and Gedman HR-Dykstra (2) T—2:58; A—33,595

Game 4

at BOSTO	u (Ni	ght)	Wedn	esc	lay, ()ctol	oer	22			
						•				R	н	Е
New York	0	0	0	3	0	0	2	1	0	6	12	0
Dastan	0	^	^	0	^	0	0	2	0	2	7	4

DARLING (W), McDowell (8), Orosco (S-8) and Carter NIPPER (L), Crawford (7), Stanley (9) and Gedman HR-Dykstra (3), Carter 2 (2) T-3:22: A-33.902

> 0 0 0.00 5 0

3 4 4.31

Stanley

Mets

Red Sox

Game 5

at BOSTON (Night) | Thursday, October 23

New York 0 0 0 n 0 1 10 12 Boston 0 1 0 2 0 0 0

Ε

GOODEN (L), Fernandez (5) and Carter HURST (W) and Gedman HR-Teufel (1)

T-3:09; A-34,010

Game 6 at NEW YORK (Night) | Saturday, October 25

				-							R	Н	Ε
Boston	1	1	0	0	0	0	1	0	0	2	5	13	3
New York	0	0	0	0	2	0	0	1	0	3	6	8	2

Clemens, SCHIRALDI (L-8), Stanley (10) and Gedman Ojeda, McDowell (7), Orosco (8), AGUILERA (W-9) and Carter HR-Henderson (3) T-4:02; A-55,078

Game 7 at NEW YORK (Night) | Monday, October 27

T-3:11; A-55,032

										R	н	Е
Boston	0	3	0	0	0	0	0	2	0	5	9	0
New York	0	0	0	0	0	3	3	2	x	8	10	0

Hurst, SCHIRALDI (L-7), Sambito (7), Stanley (7), Nipper (8), Crawford (8) and Gedman Darling, Fernandez (4), MCDOWELL (W-7), Orosco (8-SV) and Carter HR-Gedman (2), Evans (3), Knight (1), Strawberry (3)

1986 World Series Statistics

Jenes J	tutis	tits																
AVG	G	AB	R	Н	2B	3B	HR	RBI	GW	S	Н	SF	HB	BB	50	SB	CS	E
.000	1	1	0	0	0	0	0	0	0	(0	0	0	0	1	0	0	0
	7		1	13	2	0	0	4	0		0	0	0	5	2	0	0	0
.182	4		1	2	1	0	0	1	0		0	0	1	1	3	0	0	0
.290	7			9	3	0	0	3	1		0	0	0	4	2	0	0	0
.188	7	32	2	6	0	0	0	1	0		0	0	- 1	0	3	0	0	1
.308	7		4	8	2	0	2	9	0		0	0	0	4	3	0	0	1
.200			1	6	1	0	1	1	0		0	0	0	0	10	0	0	2
.000	4	3	0	0	0	0	0	0	0	(0	0	0	1	2	0	0	0
.400	7	25	6	10	1	1	2	5	0	(0	1	1	2	6	0	0	0
.300	7	20	2	6	0	0	0	2	1		1	1	0	5	6	0	0	0
.333	7	27	6	9	1	1	0	0	0	(0	0	0	6	9	0	0	0
.000	3	1	0	0	0	0	0	0	0	(0	0	0	0	0	0	0	0
.000	3	1	0	0	0	0	0	0	0	(0	0	0	0	0	0	0	0
_	1	0	0	0	0	0	0	0	0	(0	0	0	0	0	0	0	0
.000	2	4	1	0	0	0	0	0	0		1	0	0	0	1	0	0	0
.000	3	1	0	0	0	0	0	0	0	(0	0	0	0	0	0	0	0
.000	3	3	0	0	0	0	0	0	0		2	0	0	0	3	0	0	0
_	2	0	0	0	0	0	0	0	0	(0	0	0	0	0	0	0	0
_	2	0	0	0	0	0	0	0	0	(0	0	0	0	0	0	0	0
.000	3	1	0	0	0	0	0	0	0	(0	0	0	0	1	0	0	0
.000	5	1	0	0	0	0	0	0	0	(0	0	0	0	1	0	0	0
.278	7	248	27	69	11	2	5	26	2		4	2	3	28	53	0	0	4
.271	7	240	32	65	6	0	7	29	3	(6	2	1	21	43	7	2	5
w	L	ERA	G	GS	CG	SHO	o s	v	IP	н	R	E	R	HR	НВ	ВВ	so	WP
0	1	7.71	1	1	0	0	0) 7	7.0	9	6		6	1	0	1	3	0
0	0	3.18	2	2	0	0	0) 1	1.1	9	5		4	0	0	6	11	0
1	0	6.23	3	0	0	0	0) 4	l.1	5	3		3	2	1	0	4	0
2	0	1.96	3	3	1	0	0) 2	3.0	18	5		5	1	0	6	17	0
0	1	7.11	2	1	0	0	0) 6	5.1	10	5		5	2	0	2	2	0
0	0	27.00	2	0	0	0	0) ().1	2	1		1	0	0	2	0	1
0	2	13.50	3	0	0	0	1	4	1.0	7	7		6	1	0	3	2	1
		AVG 0.000 1	AVG G AB .000 1 1 .433 7 30 .182 4 11 .290 7 31 .188 7 26 .200 7 30 .000 4 3 .400 7 25 .300 7 20 .333 7 27 .000 3 1 .000 3 1 .000 2 4 .000 3 1 .000 3 3 2 0 .000 3 1 .000 5 1 .000 3 1 .000 5 1 .000 3 1 .000 5 1 .000 5 1 .000 5 1 .000 6 20 .000 6 1 .000 7 .00	AVG G AB R .000 1 1 0 .433 7 30 1 .182 4 111 1 .290 7 31 3 .188 7 32 2 .308 7 26 4 .200 7 30 1 .000 4 3 0 .400 7 25 6 .300 7 20 2 .333 7 27 6 .000 3 1 0 .000 3 1 0 .000 3 1 0 .000 2 4 1 .000 3 1 0 .	AVG G AB R H .000 1 1 0 0 .433 7 30 1 13 .182 4 111 1 2 .290 7 31 3 9 .188 7 32 2 6 .308 7 26 4 8 .200 7 30 1 6 .000 4 3 0 0 .400 7 25 6 10 .300 7 20 2 6 .333 7 27 6 9 .000 3 1 0 0 .000 3 1 0 0 .000 3 1 0 0 .000 2 4 1 0 .000 2 4 1 0 .000 2 4 1 0 .000 3 1 0 0 .000 3 1 0 0 .000 3 1 0 0 .000 3 1 0 0 .000 3 1 0 0 .000 3 1 0 0 .000 3 1 0 0 .000 2 4 1 0 .000 3 1 0 0 .000 3 1 0 0 .000 2 6 5 W L ERA G GS 0 1 7.71 1 1 0 0 3.18 2 2 1 0 6.23 3 0 2 0 1.96 3 3 0 1 7.11 2 1 0 6.23 3 0 1 7.11 2 1	AVG G AB R H 2B .000 1 1 0 0 0 .433 7 30 1 13 2 .182 4 111 1 2 1 .290 7 31 3 9 3 .188 7 32 2 6 0 .308 7 26 4 8 2 .200 7 30 1 1 6 1 .000 4 3 0 0 0 .400 7 25 6 10 1 .300 7 20 2 6 0 .333 7 27 6 9 1 .300 3 1 0 0 0 .000 3 1 0 0 0 .000 3 1 0 0 0 .000 3 1 0 0 0 .000 2 4 1 0 0 0 .000 3 1 0 0 0 .000 3 1 0 0 0 .000 3 1 0 0 0 .000 3 1 0 0 0 .000 3 1 0 0 0 .000 3 1 0 0 0 .000 3 1 0 0 0 .000 3 1 0 0 0 .000 2 4 1 0 0 0 .000 3 1 0 0 0 .000 3 1 0 0 0 .000 5 1 0 0 0 .000 3 1 0 0 0 .000 3 1 0 0 0 .000 3 1 0 0 0 .000 3 1 0 0 0 .000 5 1 0 0 0 0 .000 5 1 0 0 0 .000 5 1 0 0 0 0 0 .000 5 1 0 0 0 0 .000 5 1 0 0 0 0 .000 5 1 0 0 0 0 .000 5 1 0 0 0 0 0 .000 5 1 0 0 0 0 0 .000 5 1 0 0 0 0 0 .000 5 1 0 0 0 0 0 .000 5 1 0 0 0 0 0 .000 5 1 0 0 0 0 0 .000 5 1 0 0 0 0 0 .000 5 0 0 0 0 0 0 .000 5 0 0 0 0 0 0 .000 5 0 0 0 0 0 0 0 .000 5 0 0 0 0 0 0 0 .000 5	AVG G AB R H 2B 3B .000 1 1 0 0 0 0 0 .433 7 30 1 13 2 0 .182 4 11 1 1 2 1 0 .290 7 31 3 9 3 0 .188 7 32 2 6 0 0 .308 7 26 4 8 2 0 .200 7 30 1 6 1 0 .000 4 3 0 0 0 0 0 .400 7 25 6 10 1 1 .300 7 20 2 6 0 0 .303 7 27 6 9 1 1 .300 7 20 2 6 0 0 .333 7 27 6 9 1 1 .300 3 1 0 0 0 0 .000 3 1 0 0 0 0 .000 3 1 0 0 0 0 .000 3 1 0 0 0 0 .000 3 1 0 0 0 0 .000 3 1 0 0 0 0 .000 3 1 0 0 0 0 .000 3 1 0 0 0 0 .000 3 1 0 0 0 0 .000 3 1 0 0 0 0 0 .000 3 1 0 0 0 0 0 .000 3 1 0 0 0 0 0 .000 3 1 0 0 0 0 0 .000 3 1 0 0 0 0 0 .000 3 1 0 0 0 0 0 .000 3 1 0 0 0 0 0 .000 3 1 0 0 0 0 0 .000 3 1 0 0 0 0 0 .000 5 1 0 0 0 0 0 .000 3 1 0 0 0 0 0 .000 3 1 0 0 0 0 0 .000 3 1 0 0 0 0 0 .000 3 1 0 0 0 0 0 .000 3 1 0 0 0 0 0 .000 5 1 0 0 0 0 0 0 .000 5 1 0 0 0 0 0 .000 5 1 0 0 0 0 0 .000 5 1 0 0 0 0 0 .000 5 1 0 0 0 0 0 0 .000 5 1 0 0 0 0 0 0 .000 5 1 0 0 0 0 0 0 0 .000 5 1 0 0 0 0 0 0 0 .000 5 1 0 0 0 0 0 0 0 0 .000 5 1 0 0 0 0 0 0 0 0 0 0 0 0 0 0 0 0	AVG G AB R H 2B 3B HR .000 1 1 0 0 0 0 0 0 .433 7 30 1 13 2 0 0 .182 4 11 1 2 1 0 0 .290 7 31 3 9 3 0 0 .308 7 26 4 8 2 0 2 .200 7 30 1 6 1 0 1 .000 4 3 0 0 0 0 0 0 .400 7 25 6 10 1 1 2 .300 7 20 2 6 0 0 0 0 .400 7 25 6 10 1 1 2 .300 7 20 2 6 0 0 0 0 .000 3 1 0 0 0 0 0 0 .000 5 1 0 0 0 0 0 0 .000 5 1 0 0 0 0 0 0 .000 5 1 0 0 0 0 0 0 .278 7 248 27 69 11 2 5 .271 7 240 32 65 6 0 7	AVG G AB R H 2B 3B HR RBI .000 1 1 0 0 0 0 0 0 0 0 .433 7 30 1 13 2 0 0 4 .182 4 11 1 2 1 0 0 1 .290 7 31 3 9 3 0 0 3 .188 7 32 2 6 0 0 0 0 1 .308 7 26 4 8 2 0 2 9 .200 7 30 1 6 1 0 1 1 1 .000 4 3 0 0 0 0 0 0 0 0 .400 7 25 6 10 1 1 2 5 .300 7 20 2 6 0 0 0 0 2 .333 7 27 6 9 1 1 2 5 .300 3 1 0 0 0 0 0 0 0 .000 3 1 0 0 0 0 0 0 0 .000 3 1 0 0 0 0 0 0 0 .000 3 1 0 0 0 0 0 0 0 .000 3 1 0 0 0 0 0 0 0 .000 3 1 0 0 0 0 0 0 0 .000 3 1 0 0 0 0 0 0 0 .000 3 1 0 0 0 0 0 0 0 .000 3 1 0 0 0 0 0 0 0 0 .000 3 1 0 0 0 0 0 0 0 0 .000 3 1 0 0 0 0 0 0 0 0 .000 3 1 0 0 0 0 0 0 0 0 .000 3 1 0 0 0 0 0 0 0 0 .000 3 1 0 0 0 0 0 0 0 0 .000 3 1 0 0 0 0 0 0 0 0 .000 3 1 0 0 0 0 0 0 0 0 .000 3 1 0 0 0 0 0 0 0 0 .000 3 1 0 0 0 0 0 0 0 0 .000 3 1 0 0 0 0 0 0 0 0 .000 3 1 0 0 0 0 0 0 0 0 .000 3 1 0 0 0 0 0 0 0 0 .000 3 1 0 0 0 0 0 0 0 0 .000 3 1 0 0 0 0 0 0 0 0 .000 3 1 0 0 0 0 0 0 0 0 .000 3 1 0 0 0 0 0 0 0 0 .000 3 1 0 0 0 0 0 0 0 0 .000 5 1 0 0 0 0 0 0 0 0 .000 5 1 0 0 0 0 0 0 0 0 .278 7 248 27 69 11 2 5 26 .271 7 240 32 65 6 0 7 29	AVG G AB R H 2B 3B HR RBI GW .000 1 1 0 0 0 0 0 0 0 0 0 .3433 7 300 1 13 2 0 0 0 4 .182 4 111 1 2 1 0 0 0 1 0 0 .183 7 32 6 0 0 0 0 1 0 .308 7 26 4 8 2 0 2 9 0 .200 7 30 1 6 1 0 1 1 1 .000 4 3 0 0 0 0 0 0 0 0 .400 7 25 6 10 1 1 2 5 0 .300 7 20 2 6 0 0 0 0 2 1 .300 7 20 2 6 0 0 0 0 2 1 .300 7 20 2 6 0 0 0 0 0 0 .400 7 25 6 10 1 1 2 5 0 .300 7 20 2 6 0 0 0 0 0 0 .400 7 25 6 10 1 1 2 5 0 .300 7 20 2 6 0 0 0 0 0 0 .000 3 1 0 0 0 0 0 0 0 0 .000 3 1 0 0 0 0 0 0 0 0 .000 3 1 0 0 0 0 0 0 0 0 .000 3 1 0 0 0 0 0 0 0 0 .000 3 1 0 0 0 0 0 0 0 0 .000 3 1 0 0 0 0 0 0 0 0 .000 3 1 0 0 0 0 0 0 0 0 0 .000 3 1 0 0 0 0 0 0 0 0 0 .000 3 1 0 0 0 0 0 0 0 0 0 .000 3 1 0 0 0 0 0 0 0 0 0 .000 3 1 0 0 0 0 0 0 0 0 0 .000 3 1 0 0 0 0 0 0 0 0 0 .000 3 1 0 0 0 0 0 0 0 0 0 0 .000 3 1 0 0 0 0 0 0 0 0 0 0 .000 3 1 0 0 0 0 0 0 0 0 0 0 .000 3 1 0 0 0 0 0 0 0 0 0 0 .000 3 1 0 0 0 0 0 0 0 0 0 0 .000 3 1 0 0 0 0 0 0 0 0 0 0 .000 3 1 0 0 0 0 0 0 0 0 0 0 .000 3 1 0 0 0 0 0 0 0 0 0 0 .000 5 1 0 0 0 0 0 0 0 0 0 0 .000 5 1 0 0 0 0 0 0 0 0 0 0 .000 5 1 0 0 0 0 0 0 0 0 0 0 .278 7 248 27 69 11 2 5 266 2 .271 7 240 32 65 6 0 7 29 3 W L ERA G GS CG SHO SV IP 0 1 7.711 1 1 0 0 0 0 7.0 0 0 3.18 2 2 0 0 0 0 11.1 1 0 6.23 3 0 0 0 0 0 0 4.1 2 0 1.96 3 3 1 0 0 0 0 0 4.1 2 0 1.96 3 3 1 0 0 0 0 0 0 4.1	AVG G AB R H 2B 3B HR RBI GW 5 .000 1 1 0 0 0 0 0 0 0 0 0 0 0 .333 7 30 1 13 2 0 0 0 4 0 0 .182 4 111 1 2 1 0 0 0 1 0 0 1 .290 7 31 3 9 3 0 0 3 1 1 .388 7 32 2 6 0 0 0 0 1 0 0 .308 7 26 4 8 2 0 2 9 0 0 .200 7 30 1 6 1 0 1 1 1 0 .000 4 3 0 0 0 0 0 0 0 0 0 .400 7 25 6 100 1 1 2 5 0 .300 7 20 2 6 0 0 0 0 2 1 .300 7 20 2 6 0 0 0 0 0 2 .300 7 20 2 6 0 0 0 0 0 0 .400 7 25 6 100 1 1 2 5 0 .300 7 20 2 6 0 0 0 0 0 0 .000 3 1 0 0 0 0 0 0 0 0 .000 3 1 0 0 0 0 0 0 0 0 .000 3 1 0 0 0 0 0 0 0 0 .000 3 1 0 0 0 0 0 0 0 0 .000 3 1 0 0 0 0 0 0 0 0 0 .000 3 1 0 0 0 0 0 0 0 0 0 .000 3 1 0 0 0 0 0 0 0 0 0 .000 3 1 0 0 0 0 0 0 0 0 0 .000 3 1 0 0 0 0 0 0 0 0 0 .000 3 1 0 0 0 0 0 0 0 0 0 0 .000 3 1 0 0 0 0 0 0 0 0 0 0 .000 3 1 0 0 0 0 0 0 0 0 0 0 .000 3 1 0 0 0 0 0 0 0 0 0 0 .000 3 1 0 0 0 0 0 0 0 0 0 0 .000 3 1 0 0 0 0 0 0 0 0 0 0 .000 3 1 0 0 0 0 0 0 0 0 0 0 .000 3 1 0 0 0 0 0 0 0 0 0 0 .000 3 1 0 0 0 0 0 0 0 0 0 0 .000 3 1 0 0 0 0 0 0 0 0 0 0 .000 3 1 0 0 0 0 0 0 0 0 0 0 .000 3 1 0 0 0 0 0 0 0 0 0 0 0 .000 3 1 0 0 0 0 0 0 0 0 0 0 0 .000 3 1 0 0 0 0 0 0 0 0 0 0 0 .000 3 1 0 0 0 0 0 0 0 0 0 0 0 .000 3 1 0 0 0 0 0 0 0 0 0 0 0 0 .000 3 1 0 0 0 0 0 0 0 0 0 0 0 0 .000 3 1 0 0 0 0 0 0 0 0 0 0 0 0 .000 3 1 0 0 0 0 0 0 0 0 0 0 0 0 .000 3 1 0 0 0 0 0 0 0 0 0 0 0 0 0 .000 3 1 0 0 0 0 0 0 0 0 0 0 0 0 0 .000 3 1 0 0 0 0 0 0 0 0 0 0 0 0 0 .000 3 1 0 0 0 0 0 0 0 0 0 0 0 0 0 .000 3 1 0 0 0 0 0 0 0 0 0 0 0 0 0 0 .000 3 1 0 0 0 0 0 0 0 0 0 0 0 0 0 0 .000 5 1 0 0 0 0 0 0 0 0 0 0 0 0 0 0 0 .000 5 1 0 0 0 0 0 0 0 0 0 0 0 0 0 0 0 .000 5 1 0 0 0 0 0 0 0 0 0 0 0 0 0 0 0 0	AVG G AB R H 2B 3B HR RBI GW SH .000 1 1 1 0 0 0 0 0 0 0 0 0 0 0 .343 7 30 1 13 2 0 0 0 4 0 0 .182 4 111 1 2 1 0 0 0 1 0 0 1 0 .290 7 31 3 9 3 0 0 3 1 1 0 0 .290 7 31 3 9 9 3 0 0 3 1 1 0 0 .308 7 26 4 8 2 0 2 9 9 0 0 .200 7 30 1 6 1 0 1 1 1 0 0 .200 7 30 1 6 1 0 1 1 1 0 0 .200 7 30 1 6 1 0 1 1 1 0 0 .308 7 26 6 4 8 2 0 2 9 0 0 0 .200 7 30 1 6 1 0 1 1 1 2 5 0 0 .300 7 25 6 10 1 1 2 5 0 0 .300 7 20 2 6 0 0 0 0 2 1 1 .300 7 20 2 6 0 0 0 0 0 0 0 0 .300 7 20 2 6 0 0 0 0 0 0 0 0 .300 7 20 2 6 0 0 0 0 0 2 1 1 .333 7 277 6 9 1 1 0 0 0 0 2 1 1 .300 3 1 0 0 0 0 0 0 0 0 0 0 .000 3 1 0 0 0 0 0 0 0 0 0 0 .000 3 1 0 0 0 0 0 0 0 0 0 0 .000 3 1 0 0 0 0 0 0 0 0 0 0 .000 3 1 0 0 0 0 0 0 0 0 0 0 .000 3 1 0 0 0 0 0 0 0 0 0 0 .000 3 1 0 0 0 0 0 0 0 0 0 0 .000 3 1 0 0 0 0 0 0 0 0 0 0 .000 3 1 0 0 0 0 0 0 0 0 0 0 0 .000 3 1 0 0 0 0 0 0 0 0 0 0 0 .000 3 1 0 0 0 0 0 0 0 0 0 0 0 .000 3 1 0 0 0 0 0 0 0 0 0 0 0 .000 3 1 0 0 0 0 0 0 0 0 0 0 0 .000 5 1 0 0 0 0 0 0 0 0 0 0 0 0 .000 5 1 0 0 0 0 0 0 0 0 0 0 0 .000 5 1 0 0 0 0 0 0 0 0 0 0 0 .278 7 248 27 69 11 2 5 26 2 4 .271 7 240 32 65 6 0 7 29 3 6	AVG G AB R H 2B 3B HR RBI GW SH SF	AVG G AB R H 2B 3B HR RBI GW SH SF HB .000 1 1 1 0 0 0 0 0 0 0 0 0 0 0 0 0 0 .182 4 11 1 2 1 0 0 0 1 0 0 1 0 0 0 1 .182 4 11 1 2 1 0 0 0 1 0 0 0 0 0 .183 7 30 1 13 2 9 0 0 4 0 0 0 0 1 .290 7 31 3 9 3 0 0 3 1 0 0 0 1 .308 7 26 4 8 2 0 2 9 0 0 0 0 0 0 .200 7 30 1 6 1 0 1 1 0 0 0 0 0 .200 7 30 1 6 1 0 1 1 0 0 0 0 0 .200 7 30 1 6 1 0 1 1 0 0 0 0 0 .400 7 25 6 10 1 1 2 5 5 0 0 1 1 1 .300 7 20 2 6 0 0 0 0 2 1 1 1 0 0 0 .303 7 27 6 9 1 1 0 0 0 2 1 1 1 0 .300 3 1 0 0 0 0 0 0 0 0 0 0 0 .000 3 1 0 0 0 0 0 0 0 0 0 0 0 0 .000 3 1 0 0 0 0 0 0 0 0 0 0 0 0 .000 3 1 0 0 0 0 0 0 0 0 0 0 0 0 .000 3 1 0 0 0 0 0 0 0 0 0 0 0 0 0 .000 3 1 0 0 0 0 0 0 0 0 0 0 0 0 .000 3 1 0 0 0 0 0 0 0 0 0 0 0 0 0 .000 3 1 0 0 0 0 0 0 0 0 0 0 0 0 0 .000 3 1 0 0 0 0 0 0 0 0 0 0 0 0 0 .000 3 1 0 0 0 0 0 0 0 0 0 0 0 0 0 .000 3 1 0 0 0 0 0 0 0 0 0 0 0 0 0 0 .000 3 1 0 0 0 0 0 0 0 0 0 0 0 0 0 0 .000 3 1 0 0 0 0 0 0 0 0 0 0 0 0 0 0 .000 3 1 0 0 0 0 0 0 0 0 0 0 0 0 0 0 .000 3 1 0 0 0 0 0 0 0 0 0 0 0 0 0 0 .000 3 1 0 0 0 0 0 0 0 0 0 0 0 0 0 0 .000 5 1 0 0 0 0 0 0 0 0 0 0 0 0 0 0 .000 5 1 0 0 0 0 0 0 0 0 0 0 0 0 0 0 .000 3 1 0 0 0 0 0 0 0 0 0 0 0 0 0 0 0 .000 3 1 0 0 0 0 0 0 0 0 0 0 0 0 0 0 0 .000 3 1 0 0 0 0 0 0 0 0 0 0 0 0 0 0 0 .000 3 1 0 0 0 0 0 0 0 0 0 0 0 0 0 0 0 .000 3 1 0 0 0 0 0 0 0 0 0 0 0 0 0 0 0 .000 3 1 0 0 0 0 0 0 0 0 0 0 0 0 0 0 0 .000 5 1 0 0 0 0 0 0 0 0 0 0 0 0 0 0 0 .000 5 1 0 0 0 0 0 0 0 0 0 0 0 0 0 0 0 .278 7 248 27 69 11 2 5 26 2 4 2 3 .271 7 240 32 65 6 0 0 7 29 3 6 2 1	AVG G AB R H 2B 3B HR RBI GW SH SF HB BB .000 1 1 1 0 0 0 0 0 0 0 0 0 0 0 0 0 0 0		AVG G AB R H 2B 3B HR RBI GW SH SF HB BB SO SB	AVG G AB R H 2B 3B HR RBI GW SH SF HB BB SO SB CS

0

0

7

3.29

7

5 Λ 0 0 0 1 Δ

27

6.1

63.0

2 62.2 65 32 30 7 21 43 3

53 3

1988 American League Championship Series

(Athletics 4, Red Sox 0)

Game 1	
at BOSTON (Day)	Wednesday, October 5

R Н Ε 0 0 0 Oakland 0 n 0 1 n 6 0 6 0 Boston 0 0 0 0 0 0 0

Stewart, HONEYCUTT (7-W), Eckersley (8-SV) and Steinbach, Hassey (8) HURST (L) and Gedman

HR—Canseco (1) T—2:44; A—34,101

Game 2 at BOSTON (Night) | Thursday, October 6

Oakland 0 0 0 0 0 0 0 3 0 1 4 10 1 Boston 0 0 0 0 0 2 1 0 0 3 4 1

Davis, Cadaret (7), NELSON (7-W), Eckersley (9-SV) and Hassey Clemens, Stanley (8), SMITH (8-L) and Gedman HR—Canseco (2), Gedman (1) T—3:14; A—32,786

Game 3 at OAKLAND (Day) | Saturday, October 8

Boston 3 2 0 0 0 0 1 0 0 6 12 Oakland 0 4 2 0 1 0 1 2 x 10 15

BODDICKER (L), Gardner (3), Stanley (8) and Gedman

0

Welch, NELSON (2-W), Young (6), Plunk (7), Honeycutt (7), Eckersley (8-SV) and Hassey HR—Greenwell (1), McGwire (1), Lansford (1), Hassey (1), Henderson (1) T—3:14; A—49,261

Game 4

 at OAKLAND (Day)
 Sunday, October 9

 Boston
 0
 0
 0
 1
 0
 0
 0
 1
 4
 E

 Oakland
 1
 0
 0
 0
 0
 2
 x
 4
 10
 1

HURST (L), Smithson (5) and Gedman STEWART (W), Honeycutt (8), Eckersley (9-SV) and Steinbach, Hassey (9) HR—Canseco (3) T—2:55; A—49,406

1988 ALCS Sta	tistics
---------------	---------

1988 ALCS S	tatistics																		
Batter	AVG	G	AB	R	Н	2B	3B	HR	RBI	GV	V :	SH	SF	HB	BB	SO	SB	CS	Е
Barrett	.067	4	15	2	1	0	0	0	0	0		1	0	0	1	0	0	0	0
Benzinger	.091	4	11	0	1	0	0	0	0	0		0	0	0	1	3	0	0	0
Boggs	.385	4	13	2	5	0	0	0	3	0		0	2	0	3	4	0	0	0
Burks	.235	4	17	2	4	1	0	0	1	0		0	0	0	0	3	0	0	0
Evans	.167	4	12	1	2	1	0	0	1	0		0	0	0	3	5	0	0	0
Gedman	.357	4	14	1	5	0	0	1	1	0		0	0	0	2	1	0	0	0
Greenwell	.214	4	14	2	3	1	0	1	3	0		0	0	0	3	0	0	0	0
Owen	.000	1	0	0	0	0	0	0	0	0		0	0	0	1	0	0	0	0
Parrish	.000	4	6	0	0	0	0	0	0	0		0	0	0	0	2	0	0	0
Reed	.273	4	11	0	3	1	0	0	0	0		1	0	1	2	1	0	0	0
Rice	.154	4	13	0	2	0	0	0	1	0		0	0	0	2	4	0	0	0
Romero	.000	1	0	0	0	0	0	0	0	0		0	0	0	0	0	0	0	0
Romine	.000	2	0	1	0	0	0	0	0	0		0	0	0	0	0	0	0	0
Red Sox	.206	4	126	11	26	4	0	2	10	0		2	2	1	18	23	0	0	1
Athletics	.299	4	137	20	41	8	0	7	20	4		0	1	0	10	35	1	3	3
Pitcher	w	L	ERA	G	GS	CG	SHC) S1	v	IP	н	R		ER	HR	НВ	ВВ	so	WP
Boddicker	0	1	20.25	1	1	0	0	0)	2.2	8	6		6	3	0	1	2	0
Clemens	0	0	3.86	1	1	0	0	0)	7.0	6	3		3	1	0	0	8	1
Gardner	0	0	5.79	1	0	0	0	0) .	4.2	6	3		3	0	0	2	8	0
Hurst	0	2	2.77	2	2	1	0	0) 1	3.0	10	4		4	2	0	5	12	0
Smith	0	1	8.10	2	0	0	0	0)	3.1	6	3		3	0	0	1	4	0
Smithson	0	0	0.00	1	0	0	0	0)	2.1	3	0		0	0	0	0	1	0
Stanley	0	0	9.00	2	0	0	0	0)	1.0	2	1		1	1	0	1	0	0
Red Sox	0	4	5.29	4	4	1	0	0) 3	4.0	41	20)	20	7	0	10	35	1
Athletics	4	0	2.00	4	4	0	0	4	1 3	6.0	26	11	ı	8	2	1	18	23	1

1990 American League Championship Series

(Athletics 4, Red Sox 0)

Ga	am	e	1		
-4	DO	e.	TΛ	ы	/BI

at BOSTON (Night) | Saturday, October 6

R 9 H E Oakland 0 0 0 0 0 0 0 Boston 0 0 0 1 0 0 1 1 7 13 0 0 0 0 5

STEWART (W), Eckersley (9) and Steinbach

Clemens, ANDERSEN (7-L), Bolton (8), Gray (8), Lamp (9), Murphy (9) and Pena HR—Boggs (1)

T-3:26; A-35,192

Game 2 at BOSTON (Night) | Sunday, October 7

RHE 0 0 0 0 0 1 13 Oakland Boston

WELCH (W), Honeycutt (8), Eckersley (8-SV) and Hassey Kiecker, HARRIS (6-L), Andersen (7), Reardon (8) and Pena HR-None

T-3:42; A-35,070

Game 3 at OAKLAND (Day) | Tuesday, October 9

0 0 0 0 1 0 0 0 0 Boston 0 0 0 2 0 2 Oakland 0 0 x

BODDICKER (L) and Pena

MOORE (W), Nelson (7), Honeycutt (8), Eckersley (9-SV) and Steinbach HR-None

T—2:47; A—49,026

Game 4 at OAKLAND (Day) | Wednesday, October 10

0 3 0 0 0 0 0 0 x

CLEMENS (L), Bolton (2), Gray (5), Andersen (8) and Pena STEWART (W), Honeycutt (9-SV) and Steinbach HR—None T-3:02; A-49,052

1990 ALCS Statistics

1990 ALCS S	tatistics																	
Batter	AVG	G	AB	R	Н	2B	3B	HR	RBI	GW	SI	H SF	HB	BB	SO	SB	CS	E
Barrett	.000	3	0	0	0	0	0	0	0	0	0	0	0	0	0	0	0	0
Boggs	.438	4	16	1	7	1	0	1	1	0	0	0	0	0	3	0	0	0
Brunansky	.083	4	12	0	1	0	0	0	1	0	0	1	0	1	3	0	0	0
Burks	.267	4	15	1	4	2	0	0	0	0	0	_	0	1	1	1	0	0
Evans	.231	4	13	0	3	1	0	0	0	0	0	_	0	1	3	0	0	0
Greenwell	.000	4	14	1	0	0	0	0	0	0	0		0	2	2	0	0	1
Heep	.000	2	2	0	0	0	0	0	0	0	0	_	0	0	0	0	0	0
Kutcher	.000	2	0	0	0	0	0	0	0	0	0	_	0	0	0	0	0	0
Marshall	.333	3	3	0	1	0	0	0	0	0	0		0	0	0	0	0	0
Marzano	.000	0	0	0	0	0	0	0	0	0	0		0	0	0	0	0	0
Pena	.214	4	14	0	3	0	0	0	0	0	0	_	0	0	0	0	0	1
Quintana	.000	4	13	0	0	0	0	0	1	0	0		0	1	0	0	0	0
Reed	.133	4	15	0	2	0	0	0	1	0	1	0	0	0	2	0	0	0
Rivera	.222	4	9	1	2	1	0	0	0	0	0	0	0	0	2	0	0	1
Romine	.000	0	0	0	0	0	0	0	0	0	0		0	0	0	0	0	0
Red Sox	.183	4	126	4	23	5	0	1	4	0	1		0	6	16	1	0	5
Athletics	.299	4	127	20	38	4	0	0	18	4	4	3	4	19	2	1	3	1
Pitcher	w	L	ERA	G	GS	CG	SHO) S	v i	IP	н	R	ER	HR	НВ	ВВ	so	WP
Andersen	0	1	6.00	3	0	0	0	0) 3	3.0	3	2	2	0	0	3	3	0
Boddicker	0	1	2.25	1	1	1	0	0		3.0	6	4	2	0	2	3	7	0
Bolton	0	0	0.00	2	0	0	0	C		3.0	2	0	0	0	0	2	3	0
Clemens	0	1	3.52	2	2	0	0	C		7.2	7	3	3	0	0	5	4	1
Gray	0	0	2.70	2	0	0	0	C) 3	3.1	4	2	1	0	0	1	2	0
Harris	0	1	27.00	1	0	0	0	C).1	3	1	1	0	0	0	0	0
Kiecker	0	0	1.59	1	1	0	0	C		5.2	6	1	1	0	1	1	2	0
Lamp	0	0	108.00	- 1	0	0	0	C) ().1	2	4	4	0	0	2	0	0
Murphy	0	0	13.50	1	0	0	0	C).2	2	1	1	0	0	1	0	0
Reardon	0	0	9.00	1	0	0	0	C		2.0	3	2	2	0	1	1	0	0
Red Sox	0	4	4.50	4	4	1	0	0		4.0	38	20	17	0	4	19	21	1
Athletics	4	0	1.00	4	4	0	0	3	3 (6.0	23	4	4	1	0	6	16	0

1995 American League Division Series

(Indians 3, Red Sox 0)

Game 1

at CLEVELAND (Night) | Tuesday, October 3

RHE Boston 0 0 2 0 0 0 0 1 0 0 1 0 Cleveland 0 0 0 0 0 0 3 0 0 0 0 1 0 4 11 2 10 2 0

Clemens, Cormier (8), Belinda (8), Stanton (8), Aguilera (11), Maddux (11), SMITH (12-L) and Macfarlane, Haselman (9) D. Martinez, Tavarez (7), Assenmacher (8), Plunk (8), Mesa (10), Poole (11),

HILL (12-W) and S. Alomar, Pena (11)

HR—Valentin (1), Naehring (1), Alicea (1), Belle (1), Pena (1)

T-5:01; A-44,218

at CLEVELAND (Night) | Wednesday, October 4

Cleveland 0 0 0 0 0 2 0 2

HANSON (L) and Macfarlane

HERSHISER (W), Tavarez (8), Assenmacher (8), Mesa (9) and S. Alomar HR—Murray (1)

T-2:33; A-44,264

Game 3 at BOSTON (Night) | Friday, October 6

0 0 5 0 0 0 11 Cleveland 0 2 1 0 0 0 0 1 0 1 0 0 Boston

NAGY (W), Tavarez (8), Assenmacher (9) and S. Alomar, Pena (9) WAKEFIELD (L), Cormier (6), Maddux (6), Hudson (9) and Macfarlane HR-Thome (1)

T-3:18; A-34,211

1995 ALDS Statistics

Batter	AVG	G	AB	R	н	2B	3B	HR	RBI	GW	SH	SF	НВ	ВВ	SO	SB	CS	Е
Alicea	.600	3	10	1	6	1	0	1	1	0	0	0	0	2	2	1	0	1
Canseco	.000	3	13	0	0	0	0	0	0	0	0	0	0	2	2	0	0	0
Greenwell	.200	3	15	0	3	0	0	0	0	0	0	0	0	0	1	0	0	0
Haselman	.000	1	2	0	0	0	0	0	0	0	0	0	0	0	0	0	0	0
Hosey	.000	3	12	1	0	0	0	0	0	0	0	0	0	2	3	1	0	0
Jefferson	.250	1	4	1	1	0	0	0	0	0	0	0	0	0	1	0	0	0
Macfarlane	.333	3	9	0	3	0	0	0	1	0	0	1	0	0	3	0	0	2
McGee	.250	2	4	0	1	0	0	0	1	0	0	0	0	0	2	0	0	0
Naehring	.308	3	13	2	4	0	0	1	1	0	1	0	0	0	1	0	0	0
Stairs	.000	1	1	0	0	0	0	0	0	0	0	0	0	0	1	0	0	0
Tinsley	.000	1	5	0	0	0	0	0	0	0	0	0	0	1	2	0	0	0
Valentin	.250	3	12	1	3	1	0	1	2	0	0	0	0	3	1	0	1	1
Vaughn	.000	3	14	0	0	0	0	0	0	0	0	0	0	1	7	0	0	0
Red Sox	.184	3	114	6	21	2	0	3	6	0	1	1	0	11	26	2	1	4
Indians	.219	3	114	17	25	4	1	4	17	3	2	0	4	13	22	1	0	6
Pitcher	w	L	ERA	G	GS	CG	SHO	sv	IP		Н	R	ER	HR	НВ	ВВ	so	WP
Aguilera	0	0	13.50	1	0	0	0	0	0.2		3	1	1	1	0	0	1	0
Belinda	0	0	0.00	1	0	0	0	0	0.1		0	0	0	0	0	0	0	0
Clemens	0	0	3.86	1	1	0	0	0	7.0)	5	3	3	0	0	1	5	0
Cormier	0	0	13.50	2	0	0	0	0	0.2		2	1	1	0	1	1	2	0
Hanson	0	1	4.50	1	1	1	0	0	8.0)	4	4	4	1	1	4	5	0
Hudson	0	0	0.00	1	0	0	0	0	1.0)	2	0	0	0	0	1	0	1
Maddux	0	0	0.00	2	0	0	0	0	3.0)	2	0	0	0	1	1	1	0
Smith	0	1	6.75	1	0	0	0	0	1.1		1	1	1	1	0	0	0	0
Stanton	0	0	0.00	1	0	0	0	0	2.1		1	0	0	0	0	0	4	0
Wakefield	0	1	11.81	1	1	0	0	0	5.1		5	7	7	1	1	5	4	0
Red Sox	0	3	5.16	3	3	1	0	0	29.		25	17	17	4	4	13	22	1
Indians	3	0	1.74	3	3	0	1	0	31.	0 2	21	6	6	3	0	11	26	1

1998 American League Division Series

(Indians 3, Red Sox 1)

Game i	G	a	m	e	1	
--------	---	---	---	---	---	--

at CLEVELAND (Day) | Tuesday, September 29

3 0 Λ 11 12 **Boston** 0 3 0 3 0 Cleveland 0 0 1 0 0 0 0

P. MARTINEZ (W), Corsi (8) and Hatteberg

WRIGHT (L), D. Jones (5), S. Reed (8), Poole (8), Shuey (8), Assenmacher (9) and S. Alomar

HR—Vaughn 2 (2), Garciaparra (1), Lofton (1), Thome (1) T—3:16; A—45,185

Game 2

at CLEVELAND (Day) | Wednesday, September 30

2 0 1 1 5 1 0 0 10 0 0 0

WAKEFIELD (L), Wasdin (2), Lowe (4), Swindell (6), Gordon (8) and Varitek Gooden, BURBA (1-W), Shuey (7), Assenmacher (8), M. Jackson (8-SV) and S. Alomar HR—Justice (1)

T-3:25; A-45,229

Game 3 at BOSTON (Day) | Friday, October 2

0 0 01 0 1 Cleveland 1 0 0 0 0 2 Boston 0 0 0

NAGY (W), M. Jackson (9-SV) and S. Alomar SABERHAGEN (L), Corsi (8), Eckersley (9) and Hatteberg HR-Thome (2), Lofton (2), Ramirez 2 (2), Garciaparra (2) T-2:27; A-33,114

Game 4

Н Ε

at BOSTON (Day) | Saturday, October 3

0 0 0 1 0 0

Colon, Poole (6), S. REED (7-W), Assenmacher (8), Shuey (8), Jackson (9-SV) and S. Alomar Schourek, Lowe (6), GORDON (8-L) and Hatteberg HR-Garciaparra (3) T-3:00; A-33,537

1998 ALDS S	tati	sti	C
-------------	------	-----	---

1996 ALDS STATISTICS																		
Batter	AVG	G	AB	R	Н	2B	3B	HR I	RBI	GW	SH	SF	HB	BB	SO	SB	CS	E
Benjamin	.091	4	11	1	1	0	0	0	0	0	1	0	0	1	3	0	0	0
Bragg	.083	3	12	0	1	0	0	0	0	0	0	0	0	0	5	0	0	0
Buford	.000	3	1	2	0	0	0	0	0	0	0	0	1	0	0	0	0	0
Cummings	.000	3	3	0	0	0	0	0	0	0	0	0	0	0	0	0	0	0
Garciaparra	.333	4	15	4	5	1	0	3	11	0	0	2	0	1	0	0	0	0
Hatteberg	.111	3	9	0	1	0	0	0	0	0	0	0	0	3	1	0	0	0
Lewis	.357	4	14	4	5	2	0	0	0	0	0	0	1	1	3	1	0	0
Nixon	.333	2	3	0	1	0	0	0	0	0	0	0	0	1	0	0	0	0
O'Leary	.063	4	16	0	1	0	0	0	0	0	0	0	0	1	4	0	0	0
Sadler	.000	3	0	0	0	0	0	0	0	0	0	0	0	0	0	0	0	0
Stanley	.267	4	15	1	4	0	0	0	0	0	0	0	0	2	5	0	0	0
Valentin	.467	4	15	5	7	1	0	0	0	0	0	0	0	3	1	0	0	0
Varitek	.250	1	4	0	1	0	0	0	1	0	0	0	0	0	1	0	0	0
Vaughn	.412	4	17	3	7	2	0	2	7	1	0	0	0	1	5	0	0	0
Red Sox	.252	4	135	20	34	6	0	5	19	1	1	2	2	14	28	1	0	0
Indians	.206	4	126	18	26	12	0	7	17	3	0	1	3	15	26	3	1	1
Pitcher	w	L	ERA	G	GS	CG	SHO	sv	IP		н	R	ER	HR	НВ	ВВ	so	WP
Corsi	0	0	0.00	2	0	0	0	0	3.0		1	0	0	0	0	1	2	0
Eckersley	0	0	9.00	1	0	0	0	0	1.0		1	1	1	1	0	0	1	0
Gordon	0	1	9.00	2	0	0	0	0	3.0		4	3	3	0	0	4	1	1
Lowe	0	0	2.08	2	0	0	0	0	4.1		3	1	1	0	1	1	2	0
Martinez	1	0	3.86	1	1	0	0	0	7.0		6	3	3	2	0	0	8	1
Saberhagen	0	1	3.86	1	1	0	0	0	7.0		4	3	3	3	0	1	7	0
Schourek	0	0	0.00	1	1	0	0	0	5.1		2	0	0	0	0	4	1	0
Swindell	0	0	0.00	1	0	0	0	0	1.1		0	0	0	0	0	1	1	0
Wakefield	0	1	33.75	1	1	0	0	0	1.1		3	5	5	0	1	2	1	0
Wasdin	0	0	10.80	1	0	0	0	0	1.2		2	2	2	1	1	1	2	0
Deal Com		-	4.00		4	•	•	_				40	18	7	3	45	20	2
Red Sox	1	3	4.62	4	4	0	0	0	35.0	U 2	26	18	10	,	3	15	26	
Indians	3	1	5.00	4	4	0	0	3	36.			18 20	20	5	2	14	26 28	0

1999 American League Division Series

(Red Sox 3, Indians 2)

Game 1

at CLEVELAND (Night) | Wednesday, October 6

Boston 0 1 0 1 0 0 0 0 0 2 5 1 Cleveland 0 0 0 0 0 2 0 0 1 3 6 1

P. Martinez, LOWE (5-L), Cormier (9), Garces (9) and Varitek Colon, SHUEY (9-W) and S. Alomar HR—Garciaparra (1), Thome (1)

T—2:53; A—45,182

Game 2

at CLEVELAND (Day) | Thursday, October 7

Boston 0 0 1 0 0 0 0 0 0 1 6 0 0 Cleveland 0 0 6 5 0 0 0 0 0 x 11 8 0

SABERHAGEN (L), Wasdin (3), Wakefield (5), Gordon (7), Beck (8) and Varitek NAGY (W), Karsay (8), Jackson (9) and S. Alomar HR—Baines (1), Thome (2)

T-2:47; A-45,184

Game 3

at BOSTON (Day) | Saturday, October 9

Cleveland 0 0 0 1 0 1 1 0 0 3 9 1 Boston 0 0 0 0 2 1 6 0 x 9 11 2

Burba, WRIGHT (5-L), Rincon (7), DePaula (7), S. Reed (8) and S. Alomar R. Martinez, LOWE (6-W), Beck (9) and Varitek HR—Valentin (1), Daubach (1)

T-3:08; A-33,539

1999 ALDS Statistics

Game 4 at BOSTON (Night) | Sunday, October 10

Cleveland 1 1 0 0 4 0 0 0 1 7 8 0 Boston 2 5 3 5 3 0 3 2 x 23 24 0

COLON (L), Karsay (2), S. Reed (4), DePaula (5), Assenmacher (7), Shuey (8) and S. Alomar, Diaz (7)

Mercker, GARCES (2-W), Wakefield (5), Wasdin (5), Cormier (5), Gordon (9) and Varitek. Hatteberg (8)

HR—Valentin 2 (3), Offerman (1), Varitek (1), Cordero (1) T—3:49; A—33,898

Game 5 at CLEVELAND (Night) | Monday, October 11

Boston 2 0 5 1 0 0 3 0 1 12 10 0 Cleveland 3 2 3 0 0 0 0 0 8 7 1

Saberhagen, Lowe (2), P. MARTINEZ (4-W) and Varitek Nagy, De Paula (4), SHUEY (7-1), Jackson (9) and S. Alomar HR—O'Leary 2 (2), Thome 2 (4), Garciaparra (2), Fryman (1) T—3:12; A—45,114

Batter	AVG	G	AB	R	Н	2B	3B	HR R	BI G	W	SH	SF	HB	BB	SO	SB	CS	E
Buford	.000	1	3	0	0	0	0	0	0	0	0	0	0	0	1	0	0	0
Daubach	.250	4	16	3	4	2	0	1	3	0	0	0	0	0	7	0	0	0
Garciaparra	.417	4	12	6	5	2	0	2	4	0	0	0	1	3	3	0	0	0
Hatteberg	1.000	1	1	1	1	0	0	0	0	0	0	0	0	1	0	0	0	0
Huskey	.200	2	5	0	1	0	0	0	0	0	0	0	0	0	1	0	0	0
Lewis	.375	4	16	5	6	1	0	0	2	1	0	0	1	0	2	1	0	0
Merloni	.333	3	6	1	2	0	0	0	1	0	0	0	0	1	1	0	0	1
Nixon	.214	5	14	5	3	3	0	0	6	0	0	0	0	4	5	0	0	0
Offerman	.389	5	18	4	7	1	0	1	6	0	0	0	0	7	0	0	1	0
O'Leary	.200	5	20	4	4	0	0	2	7	1	0	0	0	2	3	0	0	0
Sadler	.500	2	2	1	1	1	0	0	•	0	0	0	0	0	1	0	0	0
Stanley	.500	5	20	4	10	2	1	0		0	0	0	0	2	3	0	0	0
Valentin	.318	5	22	6	7	2	0		12	1	0	1	0	0	4	0	0	2
Varitek	.238	5	21	7	5	3	0		_	0	0	0	1	0	4	0	0	0
Red Sox	.318	5	176	47	56	17				3	0	3	3	19	35	1	1	3
Indians	.233	5	163	32	38	7	1	7	31	2	1	4	2	28	43	5	0	3
																		WP
Pitcher	w	L	ERA	G	GS	CG	SHO	SV	IP	Н	R		ER	HR	HB	BB	SO	***
Pitcher Beck	W 0	L 0	0.00	G 2	GS 2	CG	SHO	SV 0	2.0	H 2	R 0		E R 0	HR 0	HB 0	BB 0	2	0
		_	0.00	_					2.0									
Beck Cormier Garces		0	0.00 0.00 3.86	2 2 2	2 0 0	0 0 0	0	0	2.0 4.0 2.1	2	0		0	0	0		2 4 2	
Beck Cormier		0	0.00 0.00 3.86 4.50	2 2 2 2	2 0 0 0	0 0 0	0 0 0 0	0 0 0 0	2.0 4.0 2.1 2.0	2	0		0	0 0 0 1	0	0	2	0
Beck Cormier Garces Gordon Lowe		0 0 0 0 0	0.00 0.00 3.86 4.50 4.32	2 2 2 2 2 3	2 0 0	0 0 0 0	0 0 0 0	0 0 0 0	2.0 4.0 2.1 2.0 8.1	2 2 2 1 6	0 0 1 1 7		0 0 1 1	0 0 0 1 2	0 0 0 1 1	0	2 4 2 3 7	0 0 0 0
Beck Cormier Garces Gordon Lowe Martinez, P.		0 0 0 0 0 1	0.00 0.00 3.86 4.50 4.32 0.00	2 2 2 2	2 0 0 0	0 0 0 0 0	0 0 0 0 0	0 0 0 0 0	2.0 4.0 2.1 2.0 8.1 10.0	2 2 2 1 6 3	0 0 1 1 7 0		0 0 1 1 4 0	0 0 0 1 2	0 0 0 1 1	0 1 3 1 1 4	2 4 2 3 7 11	0 0 0 0 0
Beck Cormier Garces Gordon Lowe Martinez, P. Martinez, R.		0 0 0 0 1 0	0.00 0.00 3.86 4.50 4.32 0.00 3.18	2 2 2 2 2 3	2 0 0 0	0 0 0 0 0 0	0 0 0 0 0 0	0 0 0 0 0 0	2.0 4.0 2.1 2.0 8.1 10.0 5.2	2 2 2 1 6 3 5	0 0 1 1 7 0 2		0 0 1 1 4 0	0 0 0 1 2 0	0 0 0 1 1 0	0 1 3 1 1 4 3	2 4 2 3 7	0 0 0 0
Beck Cormier Garces Gordon Lowe Martinez, P. Martinez, R. Mercker		0 0 0 0 1 0 0	0.00 0.00 3.86 4.50 4.32 0.00 3.18 10.80	2 2 2 2 2 3 2 1	2 0 0 0 0 1 1	0 0 0 0 0 0	0 0 0 0 0 0	0 0 0 0 0 0 0	2.0 4.0 2.1 2.0 8.1 10.0 5.2 1.2	2 2 2 1 6 3 5 3	0 0 1 1 7 0 2 2		0 0 1 1 4 0 2	0 0 0 1 2 0 0	0 0 0 1 1 0 0	0 1 3 1 1 4 3 3	2 4 2 3 7 11 6	0 0 0 0 0 0
Beck Cormier Garces Gordon Lowe Martinez, P. Martinez, R. Mercker Saberhagen		0 0 0 0 1 0 0	0.00 0.00 3.86 4.50 4.32 0.00 3.18 10.80 27.00	2 2 2 2 2 3 2 1 1 2	2 0 0 0 0 1 1 1 2	0 0 0 0 0 0 0	0 0 0 0 0 0 0	0 0 0 0 0 0 0	2.0 4.0 2.1 2.0 8.1 10.0 5.2 1.2 3.2	2 2 2 1 6 3 5 3	0 0 1 1 7 0 2 2 11		0 0 1 1 4 0 2 2	0 0 0 1 2 0 0 0 3	0 0 0 1 1 0 0 0	0 1 3 1 1 4 3	2 4 2 3 7 11	0 0 0 0 0
Beck Cormier Garces Gordon Lowe Martinez, P. Martinez, R. Mercker Saberhagen Wakefield	0 0 1 0 1 1 0 0	0 0 0 0 1 0 0 0	0.00 0.00 3.86 4.50 4.32 0.00 3.18 10.80 27.00 13.50	2 2 2 2 2 3 2 1 1 1 2 2	2 0 0 0 0 1 1 1 1 2	0 0 0 0 0 0 0 0	0 0 0 0 0 0 0	0 0 0 0 0 0 0 0	2.0 4.0 2.1 2.0 8.1 10.0 5.2 1.2 3.2 2.0	2 2 2 1 6 3 5 3 9	0 0 1 1 7 0 2 2 11 3		0 0 1 1 4 0 2 2 11 3	0 0 0 1 2 0 0	0 0 0 1 1 0 0 0 0	0 1 3 1 1 4 3 3 4 4	2 4 2 3 7 11 6	0 0 0 0 0 0
Beck Cormier Garces Gordon Lowe Martinez, P. Martinez, R. Mercker Saberhagen Wakefield Wasdiin	0 0 1 0 1 1 0 0	0 0 0 0 1 0 0 0	0.00 0.00 3.86 4.50 4.32 0.00 3.18 10.80 27.00 13.50 27.00	2 2 2 2 3 2 1 1 2 2 2	2 0 0 0 0 1 1 1 1 2 0	0 0 0 0 0 0 0 0	0 0 0 0 0 0 0 0	0 0 0 0 0 0 0 0	2.0 4.0 2.1 2.0 8.1 10.0 5.2 1.2 3.2 2.0	2 2 2 1 6 3 5 3 9 3 2	0 0 1 1 7 0 2 2 11 3 5		0 0 1 1 4 0 2 2 11 3	0 0 1 2 0 0 0 3 0	0 0 0 1 1 0 0 0 0	0 1 3 1 1 4 3 3 4 4 4	2 4 2 3 7 11 6 1 2 4 1	0 0 0 0 0 0
Beck Cormier Garces Gordon Lowe Martinez, P. Martinez, R. Mercker Saberhagen Wakefield	0 0 1 0 1 1 0 0	0 0 0 0 1 0 0 0	0.00 0.00 3.86 4.50 4.32 0.00 3.18 10.80 27.00 13.50	2 2 2 2 2 3 2 1 1 1 2 2	2 0 0 0 0 1 1 1 1 2	0 0 0 0 0 0 0 0	0 0 0 0 0 0 0	0 0 0 0 0 0 0 0	2.0 4.0 2.1 2.0 8.1 10.0 5.2 1.2 3.2 2.0	2 2 2 1 6 3 5 3 9	0 0 1 1 7 0 2 2 11 3 5		0 0 1 1 4 0 2 2 11 3	0 0 0 1 2 0 0 0 3	0 0 0 1 1 0 0 0 0	0 1 3 1 1 4 3 3 4 4	2 4 2 3 7 11 6	0 0 0 0 0 0

1999 American League Championship Series

(Yankees 4. Red Sox 1)

Game 1

at NEW YORK (Night) | Wednesday, October 13

R 3 4 Н Ε 2 1 0 3 Boston 0 0 0 0 0 00 8 1 0 0 10 New York 0 2 0 0 0 0

Mercker, Garces (5), Lowe (7), Cormier (9), BECK (10-L) and Varitek Hernandez, RIVERA (9-W) and Posada

HR-Brosius (1), Williams (1)

T-3:39: A-57.181

at NEW YORK (Night) | Thursday, October 14

10 0 New York 0 0 0 1 0 2 0 0

R. MARTINEZ (L), Gordon (7), Cormier (7) and Varitek

CONE (W), Stanton (8), Nelson (8), Watson (8), Mendoza (8), Rivera (9-SV)

HR-T. Martinez (1), Garciaparra (1)

T-3:46; A-57,180

Game 3

at BOSTON (Day) | Saturday, October 16

Ε New York 0 0 0 0 0 1 0 Boston 2 2 2 0 2 4 0 13

CLEMENS (L), Irabu (3), Stanton (7), Watson (8) and Girardi, Posada (4) P. MARTINEZ (W), Gordon (8), Rapp (9) and Varitek, Hatteberg (9) HR—Valentin (1), Daubach (1), Garciaparra (1), Brosius (2) T-3:14; A-33,190

Game 4

at BOSTON (Night) | Sunday, October 17

New York 0 0 Λ Λ n 11 0 Boston 0 0 0 n 0 0

PETTITTE (W), Rivera (8-SV) and Girardi

SABERHAGEN (L), Lowe (7), Cormier (8), Garces (8), Beck (9) and Varitek

HR-Strawberry (1), Ledee (1) T-3:39; A-33,586

Game 5

at BOSTON (Night) | Monday, October 18

2 0 6 0 0 0 0 0 0

HERNANDEZ (W), Stanton (8), Nelson (8), Watson (8), Mendoza (8-SV) and Posada MERCKER (L), Lowe (4), Cormier (7), Gordon (9) and Varitek HR-Jeter (1), Varitek (1), Posada (1)

T-4:09; A-33,589

1999	ALCS	Statistics
Datta	_	AVC

Batter	AVG	G	AB	R	Н	2B	3B	HR	RBI	GW	SH	SF	НВ	BB	SO	SB	CS	Е
Buford	.400	4	5	1	2	0	0	0	0	0	0	0	0	0	2	1	0	0
Daubach	.176	5	17	2	3	1	0	1	3	0	0	0	0	1	4	0	0	0
Garciaparra	.400	5	20	2	8	2	0	2	5	0	0	0	0	2	2	1	0	4
Hatteberg	.000	3	1	1	1	0	0	0	0	0	0	0	0	0	1	0	0	0
Huskey	.200	4	5	1	1	1	0	0	0	0	0	0	0	1	1	0	0	0
Lewis	.118	5	17	2	2	1	0	0	1	0	0	0	0	1	3	1	1	1
Merloni	_	0	0	0	0	0	0	0	0	0	0	0	0	1	0	0	0	0
Nixon	.286	4	14	2	4	2	0	0	0	0	0	0	0	1	5	0	0	0
Offerman	.458	5	24	4	11	0	1	0	2	0	0	0	0	1	3	1	0	2
O'Leary	.350	5	20	2	7	3	0	0	1	0	0	0	0	2	5	0	0	0
Sadler	_	2	0	0	0	0	0	0	0	0	0	0	0	0	0	0	0	0
Stanley	.222	5	18	1	4	0	0	0	1	0	0	0	1	2	4	0	0	1
Valentin	.348	5	23	3	8	2	0	1	5	1	0	0	0	2	4	0	0	0
Varitek	.200	5	20	1	4	1	1	1	1	0	1	0	0	1	4	0	0	1
Red Sox	.293	5	184	21	54	13	2	5	19	1	1	0	1	15	38	4	1	10
Yankees	.239	5	176	23	42	4	1	8	21	3	2	0	1	18	44	3	1	5
Pitcher	w	L	ERA	G	GS	CG	SHO	sv	IP		н	R	ER	HR	НВ	ВВ	so	WP
Beck	0	1	27.00	2	0	0	0	0	0.2	2	2	2	2	2	0	0	1	0
Cormier	0	0	0.00	4	0	0	0	0	3.2	2	3	0	0	0	0	3	4	0
Garces	0	0	12.00	2	0	0	0	0	3.0)	3	5	4	0	0	1	2	0
Gordon	0	0	13.50	3	0	0	0	0	2.0)	3	3	3	2	0	1	3	0
Lowe	0	0	1.42	3	0	0	0	0	6.1		6	3	1	0	0	2	7	0
Martinez, P.	1	0	0.00	1	1	0	0	0	7.0		2	0	0	0	0	2	12	0
Martinez, R.	0	0	4.05	1	1	0	0	0	6.2		6	3	3	1	0	3	5	0
Mercker	0	1	4.70	2	2	0	0	0	7.2	2	12	4	4	4	1	4	5	0
Rapp	0	0	0.00	1	0	0	0	0	1.0		0	0	0	0	0	1	0	0
Saberhagen	0	1	1.50	1	1	0	0	0	6.0		5	3	1	1	0	1	5	0
																		•
Red Sox Yankees	1	4	3.68 3.80	5 5	5 5	0	0	0	44. 45.		42 54	23 21	18 19	8 5	1	18 15	44 38	0

Athletics

Red Sox Postseason Recaps, Continued

2003 American League Division Series

(Red Sox 3. Athletics 2)

Game 1	
at OAKLAND (Night)	Wednesday, October 1

											R	н	Е	
Boston	1 0	0	0 1	0	2	0	0	0	0	0	4	12	2	
∩akland	0.0	3	0.0	0 (Ω	Λ	1	Ω	Λ	1	5	8	Λ	

Martinez, Timlin (8), Kim (9), Embree (9), Williamson (10), LOWE (11-L) and Varitek Hudson, Rincon (7), Bradford (8), Foulke (9), HARDEN (12-W) and R. Hernandez HR—Walker 2 (2), Varitek (1)

T-4:37: A-50.606

Game 2 at OAKLAND (Day) | Thursday, October 2

										n	п	_
Boston	0	0	1	0	0	0	0	0	0	1	6	1
Oakland	0	5	0	0	0	0	0	0	Х	5	6	0

WAKEFIELD (L), Embree (7), Williamson (8) and Mirabelli ZITO (W), Bradford (8), Foulke (9) and R. Hernandez HR-None T-2:37; A-36,305

Game 3

at BOSTON (Night) | Saturday, October 4

												ĸ	п	_	
Oakland	0	0	0	0	0	1	0	0	0	0	0	1	6	3	
Boston	0	1	0	0	0	0	0	0	0	0	2	3	7	2	

2.98

5

Lowe, Timlin (8), WILLIAMSON (11-W) and Varitek, Mirabelli (10) Lilly, Bradford (8), Rincon (9), Mecir (10), HARDEN (11-L) and R. Hernandez HR—Nixon (1)

T—3:42; A—35,460

Game 4 at BOSTON (Day) | Sunday, October 5

										K	н	E
Oakland	0	1	0	0	0	3	0	0	0	4	11	1
Boston	0	0	2	0	0	1	0	2	Х	5	7	0

Hudson, Sparks (2), Rincon (6), FOULKE (8-L) and Melhuse Burkett, Wakefield (6), WILLIAMSON (8-W) and Varitek HR—Damon (1), Dye (1), Walker (3) T-3:02; A-35,048

38 17 16

Game 5 at OAKLA	ND (I	Nigl	ht)	Мо	nda	ıy, Oc	tobe	r 6		В		_
Boston	0	0	0	0	0	4	0	0	0	4	6	0
Oakland	Λ	Ω	Λ	1	Ω	1	Λ	1	Λ	3	7	Ω

MARTINEZ (W), Embree (8), Timlin (8), Williamson (9), Lowe (9-SV) and Varitek ZITO (L), Lilly (7), Bradford (9), Rincon (9) and R. Hernandez HR-Varitek (2), M. Ramirez (1) T-3:05; A-49,397

> > 2 18 39

2003 ALDS Statistics

Batter	AVG	G	AB	R	Н	2B	3B	HR	RBI	G۱	N	SH	SF	НВ	ВВ	SO	SB	CS	E
Brown	.000	4	2	0	0	0	0	0	0	0)	0	0	0	0	1	0	0	0
Damon	.316	5	19	2	6	2	0	1	3	0)	0	0	1	2	1	2	0	0
Garciaparra	.300	5	20	2	6	1	0	0	0	0)	0	0	0	3	3	0	0	1
Jackson .	.000	4	5	0	0	0	0	0	0	0)	0	0	0	0	2	0	0	0
Kapler	.000	4	9	0	0	0	0	0	0	0)	0	0	0	0	3	0	0	0
McCarty	_	1	0	0	0	0	0	0	0	0)	0	0	0	0	0	0	0	0
Millar	.238	5	21	0	5	0	0	0	0	0)	0	0	0	2	4	0	0	0
Mirabelli	.500	2	4	2	2	1	0	0	0	0)	0	0	0	0	1	0	0	0
Mueller	.105	5	19	0	2	1	0	0	0	0)	0	0	0	3	4	0	0	0
Nixon	.200	4	10	1	2	0	0	1	2	1		0	0	0	1	3	0	0	0
Ortiz	.095	5	21	0	2	1	0	0	2	1		0	0	0	2	7	0	0	0
Ramirez	.200	5	20	2	4	0	0	1	3	1		0	0	0	3	7	0	0	0
Varitek	.286	5	14	4	4	0	0	2	2	0)	0	0	0	2	2	0	0	0
Walker	.313	5	16	4	5	0	0	3	4	0)	0	0	1	0	1	0	0	2
Red Sox	.211	5	180	17	38	6	0	8	16	3	;	0	0	2	18	39	3	0	5
Athletics	.213	5	178	18	38	8	1	1	15	2	!	1	0	4	21	37	3	0	5
Pitcher	w	L	ERA	G	GS	CG	SH	0 9	SV	IP	н	-	R	ER	HR	НВ	ВВ	so	WP
Burkett	0	0	6.75	1	1	0	0		0	5.1	9		4	4	1	0	2	1	0
Embree	0	0	0.00	3	0	0	0		0	2.0	1	()	0	0	0	0	0	0
Kim	0	0	13.50	1	0	0	0		0	0.2	0		1	1	0	1	1	1	0
Lowe	0	1	0.93	3	1	0	0		1	9.2	7	- 1	2	1	0	0	7	6	0
Martinez, P.	1	0	3.86	2	2	0	0		0	14.0	13	(5	6	0	1	5	9	0
Timlin	0	0	0.00	3	0	0	0		0	4.1	0	()	0	0	0	0	5	0
Wakefield	0	1	3.52	2	1	0	0		0	7.2	6		5	3	0	2	3	7	0
Williamson	2	0	0.00	5	0	0	0		0	5.0	2	()	0	0	0	3	8	0
Red Sox	3	2	2.77	5	5	0	0		1 4	48.2	38	1	8	15	1	4	21	37	0

2003 American League Championship Series

(Yankees 4. Red Sox 3)

Game 1	
at NEW YORK (Night)	Wednesday, October 8

										K	н	ь
Boston	0	0	0	2	2	0	1	0	0	5	13	0
New York	0	0	0	0	0	0	2	Λ	0	2	3	Λ

WAKFFIFLD (W), Embree (7), Timlin (8), Williamson (9-SV) and Mirabelli MUSSINA (L), Heredia (6), Nelson (7), White (7), Contreras (9) and Posada HR—Ortiz (1), Walker (1), Ramirez (1) T-3:20: A-56.281

Game 2

at NEW	YORK	(Nigh	rt)	Thursd	lay,	Octo	ber 9

Boston	0	1	0	0	0	1	0	0	0	2	10	- 1
New York	0	2	1	0	1	0	2	0	Х	6	8	0

LOWE (L), Sauerbeck (7), Arroyo (8) and Varitek PETTITTE (W), Contreras (7), Rivera (9) and Posada HR-N. Johnson (1), Varitek (1) T-3:05; A-56,295

Game 3

at BOSTON (Day) | Saturday, October 11

										n	п	_
New York	0	1	1	2	0	0	0	0	0	4	7	0
Boston	2	0	0	0	0	0	1	0	0	3	6	0

CLEMENS (W), Heredia (7), Contreras (7), Rivera (8-SV) and Posada P. MARTINEZ (L), Timlin (8), Embree (9) and Varitek HR-Jeter (1)

T-3:14; A-34,209

Game 4

at BOSTON	l (Ni	ght) [Mond	lay	, Octo	ober	13				
					•					R	н	Е
New York	0	0	0	0	1	0	0	0	1	2	6	1
Rocton	Λ	Λ	Λ	1	1	Λ	1	Λ	v	3	6	Λ

MUSSINA (L), Heredia (7), Nelson (8) and Posada WAKEFIELD (W), Timlin (8), Williamson (9-SV) and Mirabelli, Varitek (8) HR-Walker (2), Nixon (1), Sierra (1) T-2:49: A-34.599

Game 5

at BOSTON	l (Da	ıy)	Tu	esda	y, C	ctob	er 14	1		D	н	
New York	0	3	0	0	0	0	0	1	0	4	7	1
Boston	0	0	0	1	0	0	0	1	0	2	6	- 1

WELLS (W), Rivera (8-SV) and Posada LOWE (L), Embree (8), Arroyo (9) and Varitek HR-Ramirez (2) T-3:04: A-34.619

Game 6 VORK (Day) | Wednesday October 15

R Н

at NEW IC	ו אחי	υa	Y) I	AACO	1162	uay,	υιιυ	nci	1.3			
						•				R	н	Е
Boston	0	0	4	0	0	0	3	0	2	9	16	1
New York	- 1	Λ	Ω	4	1	Λ	Ω	Λ	Λ	6	12	2

Burkett, Arroyo (4), T. Jones (6), EMBREE (6-W), Timlin (8), Williamson (9-SV)

Pettitte, CONTRERAS (6-L), Heredia (7), Nelson (8), White (9) and Posada HR-Ja. Giambi (1), Varitek (2), Posada (1), Nixon (2) T-4:09; A-56,277

Game 7

at NEW YO	KK	(NI	Ignt)	ınι	ursc	ıaγ, ι	ιτ	ope	r 16					
			-				•					R	Н	Ε	
Boston	0	3	0	- 1	0	0	0	1	0	0	0	5	11	0	
New York	0	0	0	0	1	0	1	3	0	0	1	6	11	1	

P. Martinez, Embree (8), Timlin (8), WAKEFIELD (10-L) and Varitek, Mirabelli (9) Clemens, Mussina (4), Heredia (7), Nelson (7), Wells (8), RIVERA (9-W) and Posada HR—Nixon (3), Millar (1), Ja. Giambi 2 (3), Ortiz (2), A. Boone (1) T-3:56; A-56,279

2003 ALCS Statistics

Batter	AVG	G	AB	R	Н	2B	3B	HR	RBI	GW	SH	SF	HB	BB	SO	SB	CS	Е
Damon	.200	5	20	1	4	1	0	0	1	1	0	0	0	3	3	1	0	0
Garciaparra	.241	7	29	2	7	0	1	0	1	0	0	0	0	2	8	0	0	1
Jackson	.333	5	3	0	1	0	0	0	1	0	0	0	0	0	1	0	1	1
Kapler	.125	3	8	0	1	0	0	0	0	0	0	0	0	0	3	0	1	0
McCarty	.000	1	1	0	0	0	0	0	0	0	0	0	0	0	1	0	0	0
Millar	.241	7	29	3	7	0	0	1	3	0	0	0	0	1	9	0	0	1
Mirabelli	.286	3	7	0	2	0	0	0	0	0	0	0	0	0	2	0	0	0
Mueller	.222	7	27	1	6	2	0	0	0	0	0	0	0	2	7	0	0	0
Nixon	.333	7	24	3	8	1	0	3	5	0	0	0	1	3	7	1	2	0
Ortiz	.269	7	26	4	7	1	0	2	6	0	0	0	1	3	8	0	0	0
Ramirez	.310	7	29	6	9	1	0	2	4	0	0	0	0	1	4	0	1	0
Varitek	.300	6	20	4	6	2	0	2	3	1	0	0	0	1	5	0	0	0
Walker	.370	7	27	5	10	1	1	2	2	1	0	0	1	1	2	0	0	0
Red Sox	.272	7	250	29	68	9	2	12	26	3	0	0	3	17	60	2	5	3
Yankees	.227	7	238	30	54	12	0	8	29	4	0	1	4	21	49	5	1	5
												_					so	WP
Pitcher	w	L	ERA	G	GS	CG	SHO) SI	/ IP		Н	R	ER	HR	HB	BB	50	
Pitcher Arroyo	W 0	L 0	ERA 2.70	G 3	GS 0	CG 0	SHO) S\ 0			H 2	R	ER 1	HR 1	HB 1	BB 2	5	0
		L 0 0		_					3.1			R 1 5		HR 1 1	HB 1 0			
Arroyo		•	2.70	_		0	0	0	3.1 3.2			1	1	1 1 0	1	2		0
Arroyo Burkett		0	2.70 7.36	_	0 1	0	0	0	3.1 3.2 4.2		2 7	1	1	1	1 0	2		0
Arroyo Burkett Embree		0	2.70 7.36 0.00	_	0 1 0	0 0 0	0 0 0	0 0 0	3.1 3.2 4.2 0.1	2	2 7 3 1	1 5 0	1 3 0	1 1 0	1 0 0	2		0 0 0
Arroyo Burkett Embree Jones, T.		0 0	2.70 7.36 0.00 0.00	_	0 1 0 0	0 0 0	0 0 0 0	0 0 0	3.1 3.2 4.2 0.1 14.	0 1	2 7 3 1	1 5 0	1 3 0 0	1 1 0 0	1 0 0	2	5 1 1 1	0 0 0
Arroyo Burkett Embree Jones, T. Lowe		0 0	2.70 7.36 0.00 0.00 6.43	_	0 1 0 0 2	0 0 0 0	0 0 0 0	0 0 0 0	3.1 3.2 4.2 0.1 14.	0 1 1 1	2 7 3 1	1 5 0 0	1 3 0 0 10	1 1 0 0	1 0 0	2 0 0 1 7	5 1 1 1 5	0 0 0 0
Arroyo Burkett Embree Jones, T. Lowe Martinez, P.		0 0 0 2 1	2.70 7.36 0.00 0.00 6.43 5.65	_	0 1 0 0 2 2	0 0 0 0 0	0 0 0 0 0	0 0 0 0 0	3.1 3.2 4.2 0.1 14. 14. 0.1	0 1	2 7 3 1	1 5 0 0 10	1 3 0 0 10 9	1 1 0 0 3 1	1 0 0 0 1 1	2 0 0 1 7	5 1 1 1 5	0 0 0 0 0
Arroyo Burkett Embree Jones, T. Lowe Martinez, P. Sauerbeck		0 0 0 2 1	2.70 7.36 0.00 0.00 6.43 5.65 0.00	_	0 1 0 0 2 2 0	0 0 0 0 0 0	0 0 0 0 0 0	0 0 0 0 0	3.1 3.2 4.2 0.1 14. 14. 0.1 5.1	0 1	2 7 3 1	1 5 0 0 10 9	1 3 0 0 10 9	1 1 0 0 3 1	1 0 0 0 1 1	2 0 0 1 7 2	5 1 1 1 5 14 0	0 0 0 0 0
Arroyo Burkett Embree Jones, T. Lowe Martinez, P. Sauerbeck Timlin Wakefield Williamson		0 0 0 2 1	2.70 7.36 0.00 0.00 6.43 5.65 0.00 0.00 2.57 3.00	_	0 1 0 0 2 2 2 0	0 0 0 0 0 0	0 0 0 0 0 0	0 0 0 0 0 0	3.1 3.2 4.2 0.1 14. 14. 0.1 5.1 14.	0 1 1 1 0 0	2 7 3 1	1 5 0 0 10 9	1 3 0 0 10 9 0 0 4 1	1 1 0 0 3 1	1 0 0 0 1 1	2 0 0 1 7 2 1 2 6 0	5 1 1 1 5 14 0 6 10 6	0 0 0 0 0 0
Arroyo Burkett Embree Jones, T. Lowe Martinez, P. Sauerbeck Timlin Wakefield	0 0 1 0 0 0 0 0	0 0 0 2 1 0 0	2.70 7.36 0.00 0.00 6.43 5.65 0.00 0.00 2.57	_	0 1 0 0 2 2 2 0 0	0 0 0 0 0 0 0	0 0 0 0 0 0 0	0 0 0 0 0 0 0 0	3.1 3.2 4.2 0.1 14. 14. 0.1 5.1 14. 3.0	0 1 1 1 0 5 0 5	2 7 3 1 14 16 1 1 1 8 1	1 5 0 0 10 9	1 3 0 0 10 9	1 1 0 0 3 1	1 0 0 0 1 1 0 0	2 0 0 1 7 2 1 2 6	5 1 1 1 5 14 0 6	0 0 0 0 0 0 0

2004 American League Division Series

(Red Sox 3, Angels 0)

Game 1

at ANAHEIIV	I (L	ay)		ruesa	ay,	υςτ	oper 5				
			•		-					R	н
Boston	1	0	0	7	0	0	0	1	0	9	11
Anaheim	0	0	0	1	0	0	2	0	0	3	9

SCHILLING (W), Embree (7), Timlin (8) and Varitek WASHBURN (L), Shields (4), Gregg (6), Ortiz (8) and B. Molina HR—Millar (1), Ramirez (1), Glaus (1)

T-3:04; A-44,608

Game 2 at ANAHEIM (Night) | Wednesday, October 6

Boston 0 1 0 0 0 2 1 0 4 8 12 0 Anaheim 0 1 0 0 2 0 0 0 x 3 7 0

MARTINEZ (W), Timlin (8), Myers (8), Foulke (8-SV) and Varitek Colon, RODRIGUEZ (7-L), Donnelly (9) and J. Molina, B. Molina (8) HR—Varitek (1)

T-3:48; A-45,118

Game 3 at BOSTON (Day) | Friday, October 8

Anaheim 0 0 0 1 0 0 5 0 0 0 6 8 2
Boston 0 0 2 3 1 0 0 0 0 2 8 12 0

Escobas, Shields. (4), Donnelly (5), RODRIGUEZ (8-L), Washburn (10) and B. Molina, J. Molina (7) Arroyo, Myers (7), Timilin (7), Embree (7), Foulke (8), LOWE (10-W) and Varitek HR—Glaus (2), Guerreo (1), Ortiz (1) 1—4-11; A—35,547

2004 ALDS Statistics

2004 ALDS 5	tatistics	•																	
Batter	AVG	G	AB	R	Н	2B	3B	HR	RBI	G۷	V 9	SH	SF	НВ	BB	SO	SB	CS	E
Bellhorn	.091	3	11	2	1	0	0	0	0	0		0	0	0	5	4	0	0	0
Cabrera	.154	3	13	1	2	1	0	0	3	0		0	0	0	2	2	0	0	0
Damon	.467	3	15	4	7	1	0	0	0	0		0	0	0	1	2	3	0	0
Kapler	.200	2	5	2	1	0	0	0	0	0		0	0	0	0	0	0	0	0
Mientkiewicz	.500	3	4	0	2	0	0	0	1	0		0	0	0	0	0	0	0	0
Millar	.300	3	10	2	3	0	0	1	4	0		0	0	0	1	1	0	0	0
Mirabelli	_	0	0	0	0	0	0	0	0	0		0	0	0	0	0	0	0	0
Mueller	.333	3	12	3	4	0	0	0	0	0		0	0	0	1	1	0	0	0
Nixon	.250	2	8	0	2	0	0	0	2	0		0	0	0	2	1	0	0	0
Ortiz	.545	3	11	4	6	2	0	1	4	1		0	0	0	5	2	0	0	0
Ramirez	.385	3	13	3	5	2	0	1	7	2		0	2	0	1	4	0	0	0
Reese	.000	3	0	1	0	0	0	0	0	0		0	0	0	0	0	0	0	0
Roberts	.000	1	0	0	0	0	0	0	0	0		0	0	0	0	0	0	0	0
Varitek	.167	3	12	3	2	0	0	1	2	0		0	0	1	2	5	0	0	0
Youkilis	.000	1	2	0	0	0	0	0	0	0		0	0	0	0	1	0	0	0
Red Sox	.302	3	116	25	35	6	0	4	23	3		0	2	1	20	23	3	0	1
Angels	.226	3	106	12	24	3	0	4	12	0		1	0	2	11	28	1	1	3
Pitcher	w	L	ERA	G	GS	CG	SHO	o s	v	IP	н	R		ER	HR	НВ	ВВ	so	WP
Arroyo	0	0	3.00	1	1	0	0	(0	6.0	3	2		2	1	1	2	7	0
Embree	0	0	0.00	2	0	0	0	(0	1.0	0	0		0	0	0	1	0	0
Foulke	0	0	0.00	2	0	0	0		1	3.0	2	0		0	0	0	1	5	0
Leskanic	0	0	_	0	0	0	0	(0	0.0	0	0		0	0	0	0	0	0
Lowe	1	0	0.00	1	0	0	0	(0	1.0	1	0		0	0	0	1	0	0
Martinez	1	0	3.86	1	1	0	0	(0	7.0	6	3		3	0	1	2	6	0
Myers	0	0	27.00	2	0	0	0	(0	0.1	0	1		1	0	0	1	1	0
Schilling	1	0	2.70	1	1	0	0	(0	6.2	9	3		2	2	0	2	4	0
Timlin	0	0	9.00	3	0	0	0	(0	3.0	3	3		3	1	0	1	5	0
Wakefield	0	0	_	0	0	0	0	(0	0.0	0	0		0	0	0	0	0	0
Red Sox	3	0	3.54	3	3	0	0		1	28.0	24	12	2	11	4	2	11	28	0
Angels	0	3	5.86	3	3	0	0	(0	27.2	35	25	5	18	4	1	20	23	4

2004 American League Championship Series

(Red Sox 4, Yankees 3)

Game	1
------	---

duille i				
at NEW YORK	(Niaht)	Tuesday.	October	12

E 0 0 0 0 0 10 0 Boston 10 New York 2 0 4 0 0 2 0 14 0

SCHILLING (L), Leskanic (4), Mendoza (5), Wakefield (6), Embree (7), Timlin (8), Foulke

MUSSINA (W), Sturtze (7), Gordon (8), Rivera (8-SV) and Posada HR-Lofton (1), Varitek (1)

at NEW YORK (Night) | Wednesday, October 13

T-3:20; A-56,135 Game 2

										ĸ	н	ь
Boston	0	0	0	0	0	0	0	1	0	1	5	0
New York	1	0	0	0	0	2	0	0	Х	3	7	0

MARTINEZ (L), Timlin (7), Embree (7), Foulke (8) and Varitek LIEBER (W), Gordon (8), Rivera (8-SV) and Posada HR-Olerud (1)

T-3:15; A-56,136

Game 3 at BOSTON (Night) | Saturday, October 16

										R	н	Ε
New York	3	0	3	5	2	0	4	0	2	19	22	1
Boston	0	4	2	0	0	0	2	0	0	8	15	0

Brown, VAZQUEZ (3-W), Quantrill (7), Gordon (9) and Posada Arroyo, MENDOZA (3-L), Leskanic (4), Wakefield (4), Embree (7), Myers (8) and Varitek, Mirabelli (8)

HR-Matsui 2 (2), Nixon (1), Rodriguez (1), Sheffield (1), Varitek (2) T-4:20: A-35.126

at BOSTON (Night) | Sunday, October 17

				-								R	Н	Ε
New York	0	0	2		0	0	2	0	0	0	0 0 0	4	12	1
Boston	0	0	0		0	3	0	0	0	1	0 0 2	6	8	0

Hernandez, Sturtze (6), Rivera (8), Gordon (10), QUANTRILL (12-L) and Posada Lowe, Timlin (6), Foulke (7), Embree (10), Myers (11), LESKANIC (11-W) and Varitek HR-Rodriguez (2), Ortiz (1) T-5:02; A-34,826

Game 5

at BOSTO	N (Night) Mon	day, Oct	ober 18		R	н	F
New York		0 0 3			0 0	4	12	1
Roston	2 0 0	0 0 0	020	0.00	0 1	- 5	13	- 1

Mussina, Sturtze (7), Gordon (7), Rivera (8), Heredia (10), Quantrill (10), LOAIZA (11-L) and Posada

Martinez, Timlin (7), Foulke (8), Arroyo (10), Myers (11), Embree (11), WAKEFIELD (12-W) and Varitek HR-Williams (1), Ortiz (2)

T-5:49; A-35,120

Game 6

at NEW YORK (Night) | Tuesday, October 19

										ĸ	п	_
Boston	0	0	0	4	0	0	0	0	0	4	11	0
New York	0	0	0	0	0	0	1	1	0	2	6	0

SCHILLING (W), Arroyo (8), Foulke (9-SV) and Varitek LIEBER (L), Heredia (8), Quantrill (8), Sturtze (9) and Posada HR-Bellhorn (1), Williams (2) T-3:50; A-56,128

Game 7

at NEW YC	KK (NIG	Int)	VV 6	ean	esaa	y, uc	aoı	er 21	,		
		•					•				Н	Ε
Boston	2	4	0	2	0	0	0	1	1	10	13	0
Mour Vork	Λ	Λ	1	Λ	Λ	Λ	2	Λ	Λ	2	5	- 1

LOWE (W). Martinez (7). Timlin (8). Embree (9) and Varitek BROWN (L), Vazquez (2), Loaiza (4), Heredia (7), Gordon (8), Rivera (9) and Posada

HR-Ortiz (3), Damon 2 (2), Bellhorn (2) T-3:31: A-56.129

2004 ALCS Statistics

Batter	AVG	G	AB	R	Н	2B	3B	HR	RBI	GW	SH	SF	НВ	BB	SO	SB	CS	Е
Bellhorn	.192	7	26	3	5	2	0	2	4	1	0	0	0	5	11	0	0	0
Cabrera	.379	7	29	5	11	2	0	0	5	0	0	1	0	3	5	1	0	0
Damon	.171	7	35	5	6	0	0	2	7	1	0	0	0	2	8	2	1	0
Kapler	.333	2	3	0	1	0	0	0	0	0	0	0	0	0	0	0	0	0
Mientkiewicz	.500	4	4	0	2	1	0	0	0	0	1	0	0	0	1	0	0	0
Millar	.250	7	24	4	6	3	0	0	2	0	0	0	0	5	4	0	0	0
Mirabelli	.000	1	1	0	0	0	0	0	0	0	0	0	0	0	0	0	0	0
Mueller	.267	7	30	4	8	1	0	0	1	0	0	0	1	2	1	0	0	0
Nixon	.207	7	29	4	6	1	0	1	3	0	0	0	0	0	5	0	0	0
Ortiz	.387	7	31	6	12	0	1	3	11	2	0	0	0	4	7	0	1	0
Ramirez	.300	7	30	3	9	1	0	0	0	0	0	0	0	5	4	0	0	1
Reese	.000	3	1	0	0	0	0	0	0	0	0	0	0	0	1	0	0	0
Roberts	.000	2	0	2	0	0	0	0	0	0	0	0	0	0	0	1	0	0
Varitek	.321	7	28	5	9	1	0	2	7	0	0	1	0	2	6	0	0	0
Red Sox	.277	7	271	41	75	12	1	10	40	4	1	2	1	28	53	4	2	1
Yankees	.282	7	277	45	78	21	2	9	44	3	3	1	7	33	51	3	0	4

WHO SAID IT CAN'T BE DONE?

The 2004 Red Sox became the 1st team in baseball history and just the 3rd team in the history of Major League Baseball, the NBA, and the NHL, to overcome a 3-0 deficit to win a best-of-7 postseason series when they beat the Yankees in a 7-game ALCS. Both previous instances had come in hockey; Toronto rallied past Detroit in the 1942 Stanley Cup Finals, and the Islanders turned the trick against Pittsburgh in the 2nd round of the 1975 playoffs.

2004 ALCS Statistics, (Cont.)

Pitcher	W	L	ERA	G	GS	CG	SHO	sv	IP	Н	R	ER	HR	НВ	BB	so	WP
Arroyo	0	0	15.75	3	1	0	0	0	4.0	8	7	7	2	0	2	3	0
Embree	0	0	3.86	6	0	0	0	0	4.2	9	2	2	0	0	1	2	0
Foulke	0	0	0.00	5	0	0	0	1	6.0	1	0	0	0	1	6	6	0
Leskanic	1	0	10.13	3	0	0	0	0	2.2	3	3	3	1	0	3	2	0
Lowe	1	0	3.18	2	2	0	0	0	11.1	7	4	4	1	1	1	6	0
Martinez	0	1	6.23	3	2	0	0	0	13.0	14	9	9	2	3	9	14	0
Mendoza	0	1	4.50	2	0	0	0	0	2.0	2	1	1	0	2	0	1	0
Myers	0	0	7.71	3	0	0	0	0	2.1	5	2	2	1	0	1	4	0
Schilling	1	1	6.30	2	2	0	0	0	10.0	10	7	7	1	0	2	5	0
Timlin	0	0	4.76	5	0	0	0	0	5.2	10	3	3	0	0	5	2	1
Wakefield	1	0	8.59	3	0	0	0	0	7.1	9	7	7	1	0	3	6	0
Red Sox	4	3	5.87	7	7	0	0	1	69.0	78	45	45	9	7	33	51	1
Yankees	3	4	5.17	7	7	0	0	2	69.2	75	41	40	10	1	28	53	3

RED SOX FACTS - WALKING AWAY A WINNER

The Red Sox have 14 walk-off wins overall in their postseason annals, including 10 in their last 11 appearances...Here's the complete list:

Game 8, 1912 World Series: Larry Gardner's sac fly with 1 out in the bottom of the 10th scored Steve Yerkes and capped a 2-run rally that gave the Red Sox a 3-2 win over the New York Giants and the World Series championship in their 1st season at Fenway Park...The Sox won the Series 4 games to 3 with 1 tie.

Game 3, 1915 World Series: Duffy Lewis delivered an RBI single with 1 out in the bottom of the 9th, bringing Harry Hooper home with the game-winner as the Red Sox edged the Phillies, 2-1, at Braves Field.

Game 2, 1916 World Series: Pinch-hitter Del Gainer singled home Mike McNally with 1 out in the bottom of the 14th to give the Red Sox a 2-1 win over Brooklyn at Braves Field.

Game 6, 1975 World Series: Carlton Fisk led off the bottom of the 12th with a homer off Cincinnati's Pat Darcy, giving Boston a 7-6 victory and forcing a decisive Game 7.

Game 3, 2003 ALDS: A loss from elimination, the Red Sox lived to fight another day after pinch-hitter Trot Nixon drilled a 2-run homer off Rich Harden with 1 out in the bottom of the 11th.

Game 3, 2004 ALDS: David Ortiz gave the Red Sox a 3-game sweep of the Angels with a 2-run homer into the Green Monster Seats with 2 outs in the bottom of the 10th, lifting the Sox into the ALCS with an 8-6 win.

Game 4, 2004 ALCS: Down 3 games to none, the Red Sox stayed alive when David Ortiz crushed a 2-run blast to right field off the Yankees' Paul Quantrill.

Game 5, 2004 ALCS: The Red Sox continued their quest toward the greatest comeback in baseball history when, for the 2nd night in a row, David Ortiz delivered the game-winning run in walk-off fashion...This time, facing Esteban Loaiza, Ortiz singled Johnny Damon home from 2nd with 2 outs in the bottom of the 14th for a 5-4 win.

Game 2, 2007 ALDS: Manny Ramirez belted a 3-run, walk-off homer over the Green Monster and into the Boston night off Francisco Rodriguez in the bottom of the 9th inning to give the Red Sox a 6-3 win over the Angels.

Game 4, 2008 ALDS: Jed Lowrie drove in Jason Bay with a 2-out, walk-off single in the bottom of the 9th inning, giving the Red Sox their 5th Division Series win in club history...It was the 23rd time in postseason history that a series was decided by a walk-off hit, the 4th time that a rookie had done so.

Game 5, 2008 ALCS: J.D. Drew drove in Kevin Youkilis from 2nd base with a 9th-inning, walk-off single to cap a 7-run comeback...It was the largest postseason comeback since Game 4 of the 1929 World Series, the 2nd largest in playoff history, and the largest ever for a team facing elimination.

Game 2, 2013 ALCS: After David Ortiz's 1st career postseason grand slam tied the game in the 8th, Jarrod Saltalamacchia drove in the game-winner with a walk-off single in the 9th, scoring Jonny Gomes for a 6-5 victory to tie the series with the Tigers 1-1. It was the 6th time in postseason history that a team came back to win after trailing by at least 4 runs in the 8th inning or later, 1st for the Red Sox, and the 2nd such postseason win to end in a walk-off.

Game 3, 2021 ALDS: Christian Vázquez hit a walk-off 2-run homer in the 13th inning, marking the franchise's third walk-off win that came in the 13th inning or later...It was the latest walk-off home run in Red Sox Postseason history.

Game 4, 2021 ALDS: Kiké Hernández clinched a series win for the Red Sox with a walk-off sacrifice fly to left field in the 9th inning, scoring pinch-runner Danny Santana from third base...It was the Sox' second consecutive walk-off win and their fourth in a potential Postseason clinch game in franchise history.

2004 World Series

(Red Sox 4, Cardinals 0)

at BOSTON (Night) | Saturday, October 23

Ε St. Louis 11 Boston 4 0 3 0 0 13 4

Williams, Haren (3), Calero (7), King (7), Eldred (7), TAVAREZ (8-L) and Matheny, Molina (8) Wakefield, Arroyo (4), Timlin (7), Embree (8), FOULKE (8-BSV, W)

and Mirabelli, Varitek (7) HR-Ortiz (1), Bellhorn (1), Walker (1)

T-4:00; A-35,035

Game 2 at BOSTON (Night) | Sunday, October 24

Ε St. Louis 0 0 0 1 0 0 2 0 0 Boston 2 0 2 0 0 x

MORRIS (L), Eldred (5), King (6), Marguis (7), Reyes (8) and Matheny SCHILLING (W), Embree (7), Timlin (8), Foulke (8) and Varitek HR-None

T-3:20; A-35,001

Game 3

at ST. LOUIS (Night) | Tuesday, October 26

0 0 0 St. Louis 0 0 0 0 0 1

MARTINEZ (W), Timlin (8), Foulke (9) and Varitek SUPPAN (L), Reyes (5), Calero (6), King (7), Tavarez (9) and Matheny, Molina (9) HR-Ramirez (1), Walker (2) T-2:58; A-52,015

Game 4

at ST. LOUIS (Night) | Wednesday, October 27 Ε Boston 0 0 0 0 0 0 0 0 0 0 Ō 0 0 St. Louis

LOWE (W), Arroyo (8), Embree (8), Foulke (9-SV) and Varitek MARQUIS (L), Haren (7), Isringhausen (8) and Molina, Matheny (9) HR—Damon (1)

T-3:14; A-52,037

2004 World Sorios Statisti

2004 World	Series S	tatis	tics																
Batter	AVG	G	AB	R	Н	2B	3B	HR	RE	I (SW	SH	SF	НВ	BB	SO	SB	CS	Е
Bellhorn	.300	4	10	3	3	1	0	1	4		2	0	0	1	5	2	0	0	1
Cabrera	.235	4	17	3	4	1	0	0	3		0	0	0	1	3	1	0	0	0
Damon	.286	4	21	4	6	2	1	1	2		0	0	0	0	0	1	0	0	0
Kapler	.000	4	2	0	0	0	0	0	0		0	0	0	0	0	1	0	0	0
Lowe	.000	1	2	0	0	0	0	0	0		0	1	0	0	0	1	0	0	0
Martinez	.000	1	2	0	0	0	0	0	0		0	0	0	0	1	2	0	0	0
Mientkiewicz	.000	4	1	0	0	0	0	0	0		0	0	0	0	0	0	0	0	0
Millar	.125	4	8	2	1	1	0	0	0		0	0	0	1	2	2	0	0	1
Mirabelli	.333	1	3	1	1	0	0	0	0		0	0	0	0	0	1	0	0	0
Mueller	.429	4	14	3	6	2	0	0	2		0	0	0	0	4	0	0	0	3
Nixon	.357	4	14	1	5	3	0	0	3		1	0	0	0	1	1	0	0	0
Ortiz	.308	4	13	3	4	1	0	1	4		0	0	0	0	4	1	0	0	0
Ramirez	.412	4	17	2	7	0	0	1	4		1	0	0	0	3	3	0	0	2
Reese	.000	4	1	0	0	0	0	0	0		0	0	0	0	0	0	0	0	0
Roberts	_	0	0	0	0	0	0	0	0		0	0	0	0	0	0	0	0	0
Varitek	.154	4	13	2	2	0	1	0	2		0	0	0	1	1	4	0	0	0
Youkilis	_	0	0	0	0	0	0	0	0		0	0	0	0	0	0	0	0	0
Red Sox	.283	4	138	24	39	11	2	4	24		4	1	0	4	24	20	0	0	8
Cardinals	.190	4	126	12	24	8	0	2	8		0	2	3	1	12	32	1	0	1
Pitcher	w	L	ERA	G	GS	CG	SH	ю	sv	IP	н	1	R	ER	HR	НВ	ВВ	so	WP
Arroyo	0	0	6.75	2	0	0	0		0	2.2	4	1	2	2	0	0	1	4	0
Embree	0	0	0.00	3	0	0	0		0	1.2	1		1	0	0	0	0	4	0
Foulke	1	0	1.80	4	0	0	0		1	5.0	4	1	1	1	1	0	1	8	0
Leskanic	0	0	_	0	0	0	0		0	0.0	0)	0	0	0	0	0	0	0
Lowe	1	0	0.00	1	1	0	0		0	7.0	3	3	0	0	0	0	1	4	1
Martinez	1	0	0.00	1	1	0	0		0	7.0	3	3	0	0	0	0	2	6	0
Myers	0	0	_	0	0	0	0		0	0.0	0)	0	0	0	0	0	0	0
Schilling	1	0	0.00	1	1	0	0		0	6.0	4	1	1	0	0	0	1	4	0
Timlin	0	0	6.00	3	0	0	0		0	3.0	2	2	2	2	0	0	1	0	0
Wakefield	0	0	12.27	1	1	0	0		0	3.2	3	3	5	5	1	1	5	2	0
Red Sox	4	0	2.50	4	4	0	1		1	36.0	2	4	12	10	2	1	12	32	1
Cardinals	0	4	6.09	4	4	0	0		0	34.0	3	9	24	23	4	4	24	20	0

2005 American League Division Series

(White Sox 3, Red Sox 0)

Game 1

at CHICAGO (Day) | Tuesday, October 4

R 2 14 н Ε 0 0 0 0 0 0 Chicago 5 0 1 2 0 4 0 2 x 10

CLEMENT (L), Bradford (4), Gonzalez (5), Arroyo (8) and Varitek CONTRERAS (W), Cotts (8), Politte (9) and Pierzynski HR-Pierzynski 2 (2), Konerko (1), Uribe (1), Podsednik (1) T-2:56; A-40,717

Game 2

at CHICAGO (Night) | Wednesday, October 5

2 0 2 0 0 0 0 0 0 Boston 0 0 0 0 5 0 Chicago

WELLS (L), Papelbon (7) and Varitek BUEHRLE (W), Jenks (8-SV) and Pierzynski HR-Iguchi (1) T—2:29; A—40,799

Game 3 at BOSTON (Day) | Friday, October 7

Chicago 0 0 1 Boston 0 0 0 2 0 1 0 0 0

GARCIA (W), Marte (6), Hernandez (6), Jenks (9-SV), Foulke (8), WAKEFIELD (L), Bradford (6), Myers (6), Papelbon (6), Timlin (9) and Mirabelli, Varitek (7)

HR-Ortiz (1), Ramirez 2 (2), Konerko (2)

T-3:28; A-35,496

200E ALDS Statistics

2005 ALDS St	atistics	i																
Batter	AVG	G	AB	R	Н	2B	3B	HR	RBI	GW	S	H S	F HE	B BB	SO	SB	CS	Е
Damon	.231	3	13	2	3	1	0	0	0	0	0) 0	0	1	4	0	0	0
Graffanino	.250	3	12	0	3	2	0	0	0	0	0) 0	0	0	0	0	0	1
Millar	.333	2	3	0	1	1	0	0	0	0	0) 0	0	0	1	0	0	0
Mirabelli	.000	1	2	0	0	0	0	0	0	0	0) 0	0	0	0	0	0	0
Mueller	.000	3	11	0	0	0	0	0	0	0	0) 0	0	1	2	0	0	0
Nixon	.273	3	11	1	3	0	0	0	1	0	0) 0	0	1	1	0	0	0
Olerud	.286	3	7	0	2	1	0	0	0	0	0) 0	0	2	0	0	0	0
Ortiz	.333	3	12	2	4	2	0	1	1	0	0) 0	0	0	3	0	0	0
Ramirez	.300	3	10	2	3	0	0	2	4	0	0) 0	0	2	0	0	0	0
Renteria	.231	3	13	1	3	2	0	0	0	0	0) 0	0	1	1	0	0	0
Varitek	.300	3	10	1	3	0	0	0	1	0	0) 0	0	0	2	0	0	0
Red Sox	.240	3	104	9	25	9	0	3	8	0	0			8	14	0	0	2
White Sox	.289	3	97	24	28	6	0	7	24	3	3	0	5	5	11	3	2	1
Pitcher	w	L	ERA	G	GS	CG	SHO	O 51	v i	P	н	R	ER	HR	НВ	ВВ	SO	WP
Arroyo	0	0	18.00	1	0	0	0	0) 1	.0	2	2	2	1	0	2	1	0
Bradford	0	0	0.00	2	0	0	0	0) 1	.1	1	0	0	0	0	0	1	0
Clement	0	1	21.60	1	1	0	0	0) 3	.1	7	8	8	3	2	0	0	0
Gonzalez	0	0	15.43	1	0	0	0	0) 2	.1	2	4	4	1	1	1	0	0
Myers	0	0		1	0	0	0	0	0 (.0	0	0	0	0	0	1	0	0
Papelbon	0	0	0.00	2	0	0	0	0) 4	.0	2	0	0	0	0	0	2	0
Timlin	0	0	9.00	1	0	0	0	0) 1	.0	1	1	1	0	0	0	1	0
Wakefield	0	1	6.75	1	1	0	0	0) 5	.1	6	4	4	1	2	1	1	0
Wells	0	1	2.70	1	1	0	0	0) 6	.2	7	5	2	1	0	0	2	0
Red Sox	0	3	7.56	3	3	0	0	0		5.0	28	24	21	7	5	5	11	0
White Sox	3	0	3.00	3	3	0	0	0) 27	7.0	25	9	9	3	0	8	14	1

2007 American League Division Series

(Red Sox 3, Angels 0)

Game 1

T-2:27; A-37,597

at BOSTON (Night) | Wednesday, October 3 н Ε Los Angeles 0 0 0 0 0 0 0 0 x 9 1 0 3 0 0 0 0

LACKEY (L), Santana (7) and Napoli, Mathis (8) BECKETT (W) and Varitek HR-Youkilis (1), Ortiz (1)

Game 2 at BOSTON (Night) | Friday, October 5

Los Angeles 0 3 0 0 0 0 0 0 2 0 0 0 1 0 0 0 3

Escobar, Shields (6), SPEIER (8-L), Rodriguez (9) and Mathis, Napoli (8) Matsuzaka, Lopez (5), Delcarmen (6), Okajima (7), PAPELBON (8-W) and Varitek HR-Ramirez (1) T—4:05; A—37,706

2007 ALDS Statistics

Batter	AVG	G	AB	R	Н	2B	3B	HR	RBI	G۷			SF	HB	BB	SO		CS	
Cash	.000	0	0	0	0	0	0	0	0	0		0	0	0	0	0	0	0	0
Cora	.000	0	0	0	0	0	0	0	0	0		0	0	0	0	0	0	0	0
Crisp	.200	3	10	0	2	0	0	0	2	0		0	0	0	1	3	1	0	0
Drew	.182	3	11	1	2	0	0	0	3	0		0	0	0	0	1	0	0	0
Ellsbury	.000	2	1	1	0	0	0	0	0	0		0	0	0	0	0	0	0	0
Hinske	.000	1	1	0	0	0	0	0	0	0		0	0	0	0	1	0	0	0
Kielty	.000	0	0	0	0	0	0	0	0	0		0	0	0	0	0	0	0	0
Lowell	.333	3	9	1	3	2	0	0	3	0		0	1	0	1	0	0	0	1
Lugo	.300	3	10	2	3	0	0	0	0	0		0	0	0	1	4	1	1	0
Mirabelli	.000	0	0	0	0	0	0	0	0	0		0	0	0	0	0	0	0	0
Ortiz	.714	3	7	5	5	0	0	2	3	1		0	0	0	6	1	0	0	0
Pedroia	.154	3	13	2	2	2	0	0	1	0		0	0	0	1	2	0	0	0
Ramirez	.375	3	8	3	3	0	0	2	4	1		0	0	0	5	2	0	0	0
Varitek	.182	3	11	1	2	1	0	0	1	0		0	0	0	0	4	0	0	0
Youkilis	.250	3	12	3	3	1	0	1	2	1		0	1	0	1	4	0	0	0
Red Sox	.269	3	93	19	25	6	0	5	19	3		0	2	0	16	22	2	1	1
Angels	.192	3	99	4	19	6	0	0	4	0		0	1	1	7	20	5	0	0
Pitcher	w	L	ERA	G	GS	CG	SH	0 5	v	IP	н	R		ER	HR	НВ	ВВ	so	WP
Beckett	1	0	0.00	1	1	1	1		0	9.0	4	0		0	0	0	0	8	1
Delcarmen	0	0	0.00	1	0	0	0		0	1.1	0	0		0	0	1	0	1	0
Gagne	0	0	9.00	1	0	0	0		0	1.0	1	1		1	0	0	0	1	1
Lester	0	0	_	0	0	0	0		0	0.0	0	0		0	0	0	0	0	0
Lopez	0	0	0.00	1	0	0	0		0	0.1	0	0		0	0	0	0	0	0
Matsuzaka	0	0	5.79	1	1	0	0		0	4.2	7	3		3	0	0	3	3	1
Okajima	0	0	0.00	2	0	0	0		0	2.1	1	0		0	0	0	1	2	0
Papelbon	1	0	0.00	1	0	0	0		0	1.1	0	0		0	0	0	2	1	0
Schilling	1	0	0.00	1	1	0	0		0	7.0	6	0		0	0	0	1	4	0
Timlin	0	0	_	0	0	0	0		0	0.0	0	0		0	0	0	0	0	0
Red Sox	3	0	1.33	3	3	1	1		0 2	27.0	19	4		4	0	1	7	20	3
Angels	0	3	6.66	3	3	0	0	(0 2	25.2	25	19		19	5	0	16	22	1

Los Angeles 0 0 0 0 0 0 0 0 1

SCHILLING (W), Okajima (8), Gagne (9) and Varitek WEAVER (L), Shields (6), Speier (8), Oliver (8), Moseley (9) and Napoli HR-Ortiz (2), Ramirez (2) T-3:29; A-45,262

2007 American League Championship Series

(Red Sox 4, Indians 3)

Game 1		
at BOSTON (Night)	1	Friday, October 12

										R	Н	Е
Cleveland	1	0	0	0	0	1	0	1	0	3	8	0
Boston	1	0	4	0	3	2	0	0	Х	10	12	0

SABATHIA (L), Lewis (5), Fultz (6), Mastny (6), Borowski (8) and Martinez BECKETT (W), Timlin (7), Lopez (8), Gagne (9) and Varitek HR—Hafner (1)

T-3:35; A-36,986

Game 2 at BOSTON (Night) | Saturday, October 13

				-									R	н	Ε	
Cleveland	1	0	0		3	1	1	0	0	0	0	7	13	17	0	
Boston	0	0	3		0	3	0	0	0	0	0	0	6	10	0	

Carmona, Perez (5), Lewis (5), Betancourt (7), MASTNY (10-W), Borowski (11) and Martinez

Schilling, Delcarmen (5), Okajima (6), Timlin (8), Papelbon (9), GAGNE (11-L), Lopez, Lester and Varitek

HR—Peralta (1), Sizemore (1), Ramirez (1), Lowell (1), Gutierrez (1) T—5:14; A—37,051

Game 3

CLEVELAND	(Night)	Ī	Monday,	October	15

											•••	_
Boston	0	0	0	0	0	0	2	0	0	2	7	0
Cleveland	0	2	0	0	2	0	0	0	Х	4	6	1

AB

Λ

H 2B 3B HR RBI GW SH SF HB BB SO SB CS E

MATSUZAKA (L), Timlin (5), Okajima (7), Delcarmen (8) and Varitek WESTBROOK (W), Lewis (7), Betancourt (8), Borowski (9-SV) and Martinez HR—Lofton (1), Varitek (1)

T-3:28; A-44,402

Game 4 at CLEVELAND (Night) | Tuesday October 16

			•	•			•				R	н	Е
Boston	0	0	0		0	0	3	0	0	0	3	8	1
Cleveland	0	0	0		0	7	0	0	0	x	7	9	0

WAKEFIELD (L), Delcarmen (5), Lester (6) and Mirabelli, Varitek (6) BYRD (W), Lewis (6), Betancourt (8) and Shoppach HR—Blake (1), Peralta (2), Youkilis (1), Ortiz (1), Ramirez (2)

Game 5

Cleveland

T-3:12; A-44,008

at CLEVELAND (Night) | Thursday, October 18 R H Boston 1 0 1 0 0 0 2 3 0 7 12

BECKETT (W), Papelbon (9) and Varitek
SABATHIA (L), Betancourt (7), Perez (8), Mastny (8) and Martinez
HR—Youkilis (2)

T—3:46; A—44,588 Game 6

Game 6 at BOSTON	t BOSTON (Night) Saturday, October 20													
Cleveland	0	1	0	0	0	0	1	0	0	2	6	E		
Boston	4	0	6	0	0	0	0	2	x	12	13	0		

CARMONA (L), Perez (3), Laffey (3), Borowski (8) and Martinez SCHILLING (W), Lopez (8), Gagne (9) and Varitek HR—Drew (1) T—3:09: A—37.163

Game 7

at BOSTON	l (Ni	ght)	Sund	ay,	0cto	ber 2	21		_		_	
Cleveland	0	0	0	1	1	0	0	0	0	K 2	H 10	1	
Boston	1	1	1	0	0	0	2	6	x	11	15	1	

WESTBROOK (L), Betancourt (7), Lewis (8) and Martinez MATSUZAKA (W), Okajima (6), Papelbon (8) and Varitek HR—Pedroia (1), Youkilis (3) T—3:33; A—37,165

2007 ALCS Statistics

AVG

Batter

Cach

Casn	_	U	U	U	U	U	U	U	0 (,	U U	U	U	U	U	U	U
Cora	_	2	0	0	0	0	0	0	0 0		0 0	0	0	0	0	0	0
Crisp	.143	7	21	2	3	1	0	0	0 0		0 0	0	0	6	1	0	0
Drew	.360	7	25	5	9	1	0	1	6 1		0 0	0	1	0	0	0	0
Ellsbury	.250	5	8	3	2	0	0	0	1 ()	0 0	0	1	1	1	0	0
Hinske	_	1	0	1	0	0	0	0	0 0)	0 0	0	0	0	0	0	0
Kielty	.400	2	5	1	2	0	0	0	2 ()	0 0	0	1	2	0	0	0
Lowell	.333	7	27	3	9	2	0	1	8 0)	0 2	1	2	3	0	0	0
Lugo	.200	7	25	3	5	2	0	0	2 ()	1 0	0	1	5	0	0	1
Mirabelli	.000	1	2	0	0	0	0	0	0 0)	0 0	0	0	1	0	0	0
Ortiz	.292	7	24	7	7	3	0	1	3 ()	0 2	1	6	5	0	0	0
Pedroia	.345	7	29	8	10	3	0	1	5 0		1 0	0	3	5	0	0	0
Ramirez	.409	7	22	5	9	1	0	2	10 3	3	0 1	0	9	5	0	0	0
Varitek	.269	7	26	3	7	3	0	1	4 0		0 0	1	2	5	0	0	0
Youkilis	.500	7	28	10	14	1	1	3	7 (0 0	0	5	3	0	0	1
Red Sox	.318	7	242	51	77	17	1		48 4		25	3	31	43	2	14	3
Indians	.254	7	244	32	62	12	1	8	30 3	3	0 3	2	16	63	3	0	4
		7 L	244 ERA	32 G	62 GS	12 CG	1 SHO		30 3 IP	н	0 3 R	2 ER	16 HR	63 HB	BB	0 SO	4 WP
Indians	.254	-					-					_			_	-	-
Indians Pitcher	.254 W	L	ERA	G	GS	CG	SHO	o sv	IP	н	R	ER	HR	НВ	ВВ	so	-
Indians Pitcher Beckett Delcarmen	.254 W 2	L	ERA 1.93	G 2	GS 2	CG	SH 0	o sv	IP 14.0	H 9	R 3	ER 3	HR 1	HB	BB	SO 18	WP
Indians Pitcher Beckett	.254 W 2 0	L 0 0	ERA 1.93 16.20	G 2 3	GS 2 0	CG 0 0	SHO 0 0	o sv	IP 14.0 1.2	H 9 4	R 3 3	ER 3 3	HR 1	HB 1 0	BB 1 2	SO 18 3	WP 1 0
Pitcher Beckett Delcarmen Gagne	.254 W 2 0 0	L 0 0	ERA 1.93 16.20 7.71	G 2 3 3	GS 2 0 0	CG 0 0	SHO 0 0 0	0 SV 0 0 0 0	IP 14.0 1.2 2.1	H 9 4 3	R 3 3 2	ER 3 3 2	HR 1 1 0	HB 1 0 0	BB 1 2	SO 18 3 4	WP 1 0 0
Pitcher Beckett Delcarmen Gagne Lester	.254 W 2 0 0	L 0 0 1	ERA 1.93 16.20 7.71 4.91	G 2 3 3 2	GS 2 0 0 0	CG 0 0 0 0	SHC 0 0 0	0 SV 0 0 0 0 0 0	IP 14.0 1.2 2.1 3.2	H 9 4 3 3	R 3 3 2 2 2	ER 3 3 2 2 2	HR 1 1 0 1	HB 1 0 0 0	BB 1 2 2 1	SO 18 3 4 5	WP 1 0 0
Indians Pitcher Beckett Delcarmen Gagne Lester Lopez	.254 W 2 0 0	L 0 0 1 0	ERA 1.93 16.20 7.71 4.91 18.00	G 2 3 3 2 3	GS 2 0 0 0 0	CG 0 0 0 0 0	SHC 0 0 0 0	0 SV 0 0 0 0 0 0 0 0 0	IP 14.0 1.2 2.1 3.2 2.0	H 9 4 3 3	R 3 3 2 2 4	ER 3 3 2 2 4	HR 1 1 0 1 0	HB 1 0 0 0 0	BB 1 2 2 1 1 2	\$0 18 3 4 5	WP 1 0 0 1 1
Indians Pitcher Beckett Delcarmen Gagne Lester Lopez Matsuzaka Okajima Papelbon	.254 W 2 0 0 0 0 1	L 0 0 1 0 0	1.93 16.20 7.71 4.91 18.00 5.59 0.00 0.00	G 2 3 3 2 3 2	GS 2 0 0 0 0 2 0 0 0	0 0 0 0 0	SHO 0 0 0 0 0	0 SV 0 0 0 0 0 0	1P 14.0 1.2 2.1 3.2 2.0 9.2 5.0 5.0	H 9 4 3 3 12 4 3	R 3 3 2 2 4 6	ER 3 3 2 2 4 6 0 0	HR 1 1 0 1 0 1 0 0 0	HB 1 0 0 0 0	BB 1 2 2 1 1 2 2 2	SO 18 3 4 5 0 9	WP 1 0 0 1 1 2
Indians Pitcher Beckett Delcarmen Gagne Lester Lopez Matsuzaka Okajima	.254 W 2 0 0 0 0 1	L 0 0 1 0 0 1 0	ERA 1.93 16.20 7.71 4.91 18.00 5.59 0.00	G 2 3 3 2 3 2 3	GS 2 0 0 0 0 2 0	CG 0 0 0 0 0 0 0	SHC 0 0 0 0 0	0 SV 0 0 0 0 0 0 0 0 0 0 0 0 0 0 0 0 0 0	1P 14.0 1.2 2.1 3.2 2.0 9.2 5.0	H 9 4 3 3 12 4	R 3 3 2 2 4 6 0	ER 3 3 2 2 4 6 0	HR 1 1 0 1 0 1 0 0	HB 1 0 0 0 0 0 0	BB 1 2 2 1 1 2 2 2 2 2	\$0 18 3 4 5 0 9	WP 1 0 0 0 1 2 0
Indians Pitcher Beckett Delcarmen Gagne Lester Lopez Matsuzaka Okajima Papelbon Schilling Timlin	.254 W 2 0 0 0 0 1	L 0 0 1 0 0 1 0 0	ERA 1.93 16.20 7.71 4.91 18.00 5.59 0.00 0.00 5.40 0.00	G 2 3 3 2 3 2 3 3 3	GS 2 0 0 0 0 2 0 0 0	CG 0 0 0 0 0 0	SHC 0 0 0 0 0 0	0 SV 0 0 0 0 0 0 0 0 0 1	IP 14.0 1.2 2.1 3.2 2.0 9.2 5.0 5.0 11.2 3.1	H 9 4 3 3 12 4 3 15 1	R 3 3 2 2 4 6 0 0 7 0	ER 3 3 2 2 4 6 0 0 7 0	HR 1 1 0 1 0 1 0 0 0	HB 1 0 0 0 0 0 0 0 0	BB 1 2 2 1 2 2 2 2 0 0 0	SO 18 3 4 5 0 9 3 3 8 3	WP 1 0 0 0 1 2 0 0 0
Indians Pitcher Beckett Delcarmen Gagne Lester Lopez Matsuzaka Okajima Papelbon Schilling	.254 W 2 0 0 0 0 1 0 0 1	L 0 0 1 0 0 1 0 0	1.93 16.20 7.71 4.91 18.00 5.59 0.00 0.00 5.40	G 2 3 3 2 3 2 3 2 3 2 3 2	GS 2 0 0 0 0 2 0 0 2 2 0 2 2	CG 0 0 0 0 0 0	SHO 0 0 0 0 0 0 0	O SV 0 0 0 0 0 0 0 0 0 0 1 0 0 0	1P 14.0 1.2 2.1 3.2 2.0 9.2 5.0 5.0 11.2	H 9 4 3 3 12 4 3 15	R 3 3 2 2 4 6 0 0 7 7	ER 3 3 2 2 4 6 0 0 7	HR 1 1 0 1 0 1 0 0 0 3	HB 1 0 0 0 0 0 0 0 0 0 0 0 0 0 0 0 0 0 0	BB 1 2 2 1 2 2 2 2 2 0 0	SO 18 3 4 5 0 9 3 3 8	WP 1 0 0 0 1 2 0 0 0 0 0 0 0 0 0 0 0 0 0 0
Indians Pitcher Beckett Delcarmen Gagne Lester Lopez Matsuzaka Okajima Papelbon Schilling Timlin Wakefield Red Sox	.254 W 2 0 0 0 0 0 1 0 0 0 1 0 0 0 1 0 0 0 1 0 0 0 0 1 0	L 0 0 1 0 0 0 1 0 0 0 1 3	1.93 16.20 7.71 4.91 18.00 5.59 0.00 0.00 5.40 0.00 9.64 4.57	G 2 3 3 2 3 3 2 3 1 7	GS 2 0 0 0 0 2 0 0 1 7	CG 0 0 0 0 0 0 0	SHO 0 0 0 0 0 0 0 0	0 SV 0 0 0 0 0 0 0 0 0 0 0 0 0 0 0 0 0 0	IP 14.0 1.2 2.1 3.2 2.0 9.2 5.0 5.0 11.2 3.1 4.2 63.0	H 9 4 3 3 12 4 3 15 1 5 62	R 3 3 2 2 4 6 0 0 7 0 5 32	ER 3 3 2 2 4 6 0 0 7 0 5 32	HR 1 1 0 1 0 1 0 1 0 1 8	HB 1 0 0 0 0 0 0 0 0 0 0 1 2	BB 1 2 2 1 2 2 2 2 2 0 0 2 2 16	SO 18 3 4 5 0 9 3 3 8 7 63	WP 1 0 0 1 2 0 0 0 4
Indians Pitcher Beckett Delcarmen Gagne Lester Lopez Matsuzaka Okajima Papelbon Schilling Timlin Wakefield	.254 W 2 0 0 0 0 1 0 0 1	L 0 0 1 0 0 1 0 0 0 1 0 0	1.93 16.20 7.71 4.91 18.00 5.59 0.00 0.00 5.40 0.00 9.64	G 2 3 3 2 3 2 3 1	GS 2 0 0 0 0 2 0 0 1	CG 0 0 0 0 0 0 0 0	SHC 0 0 0 0 0 0 0 0 0	0 SV 0 0 0 0 0 0 0 0 0 0 0 0 0 0 0 0 0 0	IP 14.0 1.2 2.1 3.2 2.0 9.2 5.0 5.0 11.2 3.1 4.2	H 9 4 3 3 12 4 3 15 1 5	R 3 3 2 2 4 6 0 0 7 0 5	ER 3 3 2 2 4 6 0 0 7 0 5	HR 1 1 0 1 0 1 0 0 3 0 1 1	HB 1 0 0 0 0 0 0 0 0 0 0 0 1	BB 1 2 2 1 2 2 2 2 2 0 0 0 2	SO 18 3 4 5 0 9 3 8 3 7	WP 1 0 0 0 1 2 0 0 0 0 0 0 0 0 0 0 0 0 0 0

2007 World Series

(Red Sox 4, Rockies 0)

Guille 1			
at BOSTON	(Niaht)	Wednesday,	October 24

E Colorado 0 0 0 0 0 6 Boston 3 1 0 2 7 0 0 0

FRANCIS (L), Morales (5), Speier (5), Herges (5), Affeldt (7), Hawkins (8)

BECKETT (W), Timlin (8), Gagne (9) and Varitek

HR—Pedroia (1) T-3:30; A-36,733

Game 2

at BOSTON (Night) | Thursday, October 25

H 5 Ε Colorado 1 0 0 0 0 0 0 0 0 0 0 0 0 1 1 Ō 0 0 Boston

JIMENEZ (L), Affeldt (5), Herges (5), Fuentes (6), Corpas (8) and Torrealba SCHILLING (W), Okajima (6), Papelbon (8-SV) and Varitek HR-None

T-3:39; A-36,730

Game 3

at COLORADO (Night) | Saturday, October 27 10 15 Colorado 0 0 0 3 0

MATSUZAKA (W), Lopez (6), Timlin (6), Okajima (7), Delcarmen (8), Papelbon (8-SV)

FOGG (L), Morales (3), Affeldt (6), Herges (7), Fuentes (8), Hawkins (9) and Torrealba HR—Holliday (1) T-4:19; A-49,983

Game 4

at COLORADO (Night) | Sunday, October 28 н Ε Boston 0 0 0 0 0 0 0 2 Colorado 1

LESTER (W), Delcarmen (6), Timlin (7), Okajima (8), Papelbon (8-SV) and Varitek COOK (L), Affeldt (7), Fuentes (8), Corpas (8) and Torrealba HR—Lowell (1), Kielty (1), Hawpe (1), Atkins (1) T-3:35; A-50,041

2007 Wa	orld S	Series	Si	tat	ist	ics
---------	--------	--------	----	-----	-----	-----

2007 World																		
Batter	AVG	G	AB	R	Н	2B		HR	RBI	GW	SH	SF			so	SB	CS	Е
Cash	.000	0	0	0	0	0	0	0	0	0	0	0	0	0	0	0	0	0
Cora	.000	2	0	0	0	0	0	0	0	0	1	0	0	0	0	0	0	0
Crisp	.500	3	2	1	1	0	0	0	0	0	0	0	0	0	0	0	0	0
Drew	.333	4	15	1	5	2	0	0	2	0	0	0	1	1	3	0	0	1
Ellsbury	.438	4	16	4	7	4	0	0	3	0	0	0	0	2	2	1	0	0
Hinske	.000	1	1	0	0	0	0	0	0	0	0	0	0	0	1	0	0	0
Kielty	1.000	1	1	1	1	0	0	1	1	0	0	0	0	0	0	0	0	0
Lowell	.400	4	15	6	6	3	0	1	4	1	0	0	0	3	1	1	0	1
Lugo	.385	4	13	2	5	1	0	0	1	0	1	0	0	3	0	0	0	0
Mirabelli	.000	0	0	0	0	0	0	0	0	0	0	0	0	0	0	0	0	0
Ortiz	.333	4	15	4	5	3	0	0	4	2	0	0	0	2	3	0	0	0
Pedroia	.278	4	18	2	5	1	0	1	4	1	0	0	0	2	0	0	0	0
Ramirez	.250	4	16	3	4	1	0	0	2	0	0	0	0	2	2	0	0	0
Varitek	.333	4	15	2	5	1	0	0	5	0	0	2	0	1	5	0	0	0
Youkilis	.222	4	9	3	2	2	0	0	1	0	0	0	0	3	1	0	0	0
Lester	.000	1	2	0	0	0	0	0	0	0	0	0	0	0	1	0	0	0
Matsuzaka	.333	1	3	0	1	0	0	0	20	0	0	0	0	0	1	0	0	0
Red Sox	.333	4	141	29	47	18	0	3	29	4	2	2	1	19	20	2	0	2
Rockies	.218	4	133	10	29	6	1	3	10	0	1	0	2	10	36	1	0	0
Pitcher	w	L	ERA	G	GS	CG	SHO) S	v II	P	н	R	ER	HR	НВ	ВВ	SO	WP
Beckett	1	0	1.29	1	1	0	0	0) 7.	.0	6	1	1	0	0	1	9	0
Delcarmen	0	0	6.75	2	0	0	0	0) 1.	.1	3	1	1	1	0	1	1	0
Gagne	0	0	0.00	1	0	0	0	0			0	0	0	0	0	0	1	0
Lester	1	0	0.00	1	1	0	0	0) 5.	.2	3	0	0	0	0	3	3	0
Lopez	0	0	_	1	0	0	0	C			2	0	0	0	0	0	0	0
Matsuzaka	1	0	3.38	1	1	0	0	C			3	2	2	0	1	3	5	0
Okajima	0	0	7.36	3	0	0	0	C			4	3	3	2	0	0	6	0
Papelbon	0	0	0.00	3	0	0	0	3			2	0	0	0	0	0	3	0
Schilling	1	0	1.69	1	1	0	0	C			4	1	1	0	1	2	4	0
Snyder	0	0	_	0	0	0	0	C			0	0	0	0	0	0	0	0
Timlin	0	0	7.71	3	0	0	0	C			2	2	2	0	0	0	4	0
Red Sox	4	0	2.50	4	4	0	0	3			29	10	10	3	2	10	36	0
Rockies	0	4	7.68	4	4	0	0	0	34	.0	47	29	29	3	1	19	20	0

2008 American League Division Series

(Red Sox 3, Angels 1)

Game 1

at ANAHEIM (Night) | Wednesday, October 1

Boston 0 0 0 0 0 0 2 0 0 2 4 8 1 Los Angeles 0 0 1 0 0 0 0 0 0 1 9 1

LESTER (W), Masterson (8), Papelbon (9-SV) and Varitek LACKEY (L), Oliver (7), Shields (8), Arredondo (9) and Napoli HR—Bay (1) T—3:14; A—44,996

. 5.1.1,11. 1.1,551

Game 2 at ANAHEIM (Night) | Friday, October 3

Boston 4 0 0 1 0 0 0 0 2 7 14 0 Los Angeles 1 0 0 1 1 0 1 1 0 5 11 2

Matsuzaka, Okajima (6), Masterson (7), PAPELBON (8-W) and Varitek Santana, Arredondo (6), Shields (8), RODRIGUEZ (8-L) and Mathis, Napoli (6) HR—Bay (2), Drew (1)

T—3:51; A—45,354

Game 3 at BOSTON (Night) | Sunday, October 5

Los Angeles 1 0 2 0 1 0 0 0 0 0 0 1 5 16 0 Boston 0 3 0 0 1 0 0 0 0 0 0 0 4 7 0

Saunders, Arredondo (5), Oliver (7), Shields (7), Rodriguez (10), WEAVER (11-W) and Napoli

Beckett, Delcarmen (6), Okajima (7), Masterson (8), Papelbon (10), LOPEZ (12-L) and Varitek, Cash (10), Ross (12)

HR—Napoli 2 (2)

T-5:19; A-39,067

Game 4 at BOSTON (Night) | Monday, October 6

Los Angeles 0 0 0 0 0 0 0 0 2 0 2 6 1 Boston 0 0 0 0 2 0 0 1 3 9 0

Lackey, SHIELDS (8-L) and Napoli

Lester, Okajima (8), Masterson (8), DELCARMEN (9-W) and Varitek

T-2:50; A-38,785

2003	2 A I	nc	C+2	tistic	•

Batter	AVG	G	AB	R	Н	2B	3B	HR	RBI	GW	SI	H SF	НВ	ВВ	SO	SB	CS	E
Bay	.412	4	17	3	7	2	0	2	5	1	0	0	0	2	4	0	0	0
Casey	_	0	0	0	0	0	0	0	0	0	0	0	0	0	0	0	0	0
Cash	_	1	0	0	0	0	0	0	0	0	0	0	0	0	0	0	0	0
Cora	.250	2	4	1	1	1	0	0	0	0	0	0	0	1	1	0	0	0
Crisp	.250	2	4	2	1	0	0	0	0	0	0	0	0	1	0	1	0	0
Drew	.286	4	14	2	4	1	0	1	3	1	0	0	0	0	4	0	0	0
Ellsbury	.333	4	18	2	6	3	0	0	6	0	0	0	0	2	2	3	1	0
Kotsay	.300	3	10	1	3	0	0	0	0	0	0	0	0	0	1	0	0	0
Lowell	.000	2	8	0	0	0	0	0	0	0	0	0	0	1	3	0	0	0
Lowrie	.364	3	11	2	4	0	0	0	1	1	0	0	1	1	3	0	0	1
Ortiz	.235	4	17	1	4	1	0	0	1	0	0	0	0	3	4	0	0	0
Pedroia	.059	4	17	0	1	1	0	0	1	0	0	0	1	2	2	0	0	0
Ross	_	1	0	0	0	0	0	0	0	0	0	0	0	0	0	0	0	0
Varitek	.214	4	14	2	3	0	0	0	0	0	1	0	0	0	1	0	0	0
Velazquez	_	0	0	0	0	0	0	0	0	0	0	0	0	0	0	0	0	0
Youkilis	.222	4	18	2	4	1	0	0	1	0	0	0	0	2	3	0	0	0
Red Sox	.250	4	152	18	38	10	0	3	18	3	1	0	2	15	28	4	1	1
Angels	.273	4	154	13	42	3	1	2	13	1	2	1	1	15	34	2	1	4
Pitcher	w	L	ERA	G	GS	CG	SHO) SV	<i>,</i> ,	P	н	R	ER	HR	НВ	ВВ	so	WP
Beckett	0	0	7.20	1	1	0	0	0	5	.0	9	4	4	2	0	4	6	0
Byrd	0	0	_	0	0	0	0	0	0	0.0	0	0	0	0	0	0	0	0
Delcarmen	1	0	0.00	2	0	0	0	0	2	.1	1	0	0	0	1	0	1	0
Lester	1	0	0.00	2	2	0	0	0	14	4.0	10	1	0	0	0	3	11	0
Lopez	0	1	9.00	1	0	0	0	0	1	.0	3	1	1	0	0	0	1	0
Masterson	0	0	2.25	4	0	0	0	0	4	.0	6	2	1	0	0	3	3	0
Matsuzaka	0	0	5.40	1	1	0	0	0	5	.0	8	3	3	0	0	3	5	0
Okajima	0	0	6.75	3	0	0	0	0	2	.2	3	2	2	0	0	1	0	0
Papelbon	1	0	0.00	3	0	0	0	1	5	.0	2	0	0	0	0	1	7	0
Wakefield	0	0	_	0	0	0	0	0	0	0.0	0	0	0	0	0	0	0	0
Red Sox	3	1	2.54	4	4	0	0	1	39	9.0	42	13	11	2	1	15	34	0
Angels	1	3	4.19	4	4	0	0	0	3	B.2	38	18	18	3	2	15	28	0

2008 American League Championship Series

(Rays 4, Red Sox 3)

Game 1 at TAMPA BAY (Night) | Friday, October 10

						-				R	н	Ε
Boston	0	0	0	0	1	0	0	1	0	2	7	0
Tampa Bay	0	0	0	0	0	0	0	0	0	0	4	0

MATSUZAKA (W), Okajima (8), Masterson (8), Papelbon (9-SV) and Varitek SHIELDS (L), Howell (8), Balfour (8), Price (9) and Navarro HR-None

T-3:25; A-35,001

Game 2 at TAMPA BAY (Night) | Saturday, October 11

												R	н	Е	
Boston	2	0	1	0	3	1	0	1	0	0	0	8	12	0	
Tampa Bay	2	0	2	1	3	0	0	0	0	0	1	9	12	0	

Beckett, Lopez (5), Delcarmen (5), Okajima (7), Masterson (9), Papelbon (9), TIMLIN (11-L) and Varitek, Cash (9)

Kazmir, Balfour (5), Howell (5), Bradford (6), Miller (8), Wheeler (8), PRICE (11-W) and Navarro

HR-Longoria (1), Pedroia 2 (2), Upton (1), Floyd (1), Youkilis (1), Bay (1)

T-5:27; A-34,904

Game 3 at BOSTON (Day) | Monday, October 13

										ĸ	н	E
Tampa Bay	0	1	4	0	0	0	0	3	1	9	13	0
Boston												

GARZA (W), Howell (7), Jackson (9) and Navarro LESTER (L). Byrd (6) and Varitek HR-Upton (2), Longoria (2), Baldelli (1), Pena (1) T-3:23; A-38,031

Game 4 at BOSTON (Night) | Tuesday, October 14

		_								R	н	Е
Tampa Bay	3	0	2	0	1	5	0	2	0			
Porton												

SONNANSTINE (W), Miller (8), Jackson (8) and Navarro WAKEFIELD (L), Masterson (3), Delcarmen (6), Lopez (6), Timlin (8) and Cash HR-Pena (2), Longoria (3), Aybar (1), Cash (1) T-3:07; A-38,133

Game 5

at BOSTON (Night) | Thursday, October 16 Ε 0 0 0 0 Boston

Kazmir, Balfour (7), Wheeler (7), HOWELL (9-L) and Navarro Matsuzaka, Okajima (5), Delcarmen (7), Papelbon (7), MASTERSON (9-W) and Varitek, Cash (9) HR—Upton (3), Pena (3), Longoria (4), Ortiz (1), Drew (1) T-4:08; A-38,437

Game 6

at IAMPA I	3AY	(Ni	ght)	1 5	atui	rday,	r 18					
			•	•		•				R	Н	Ε
Boston	0	1	1	0	0	2	0	0	0	4	10	0
Tamna Ray	1	Λ	Λ	Λ	1	Λ	Λ	Λ	Λ	2	1	1

BECKETT (W), Okajima (6), Masterson (8), Papelbon (9-SV) and Varitek SHIELDS (L), Howell (6), Balfour (7), Bradford (8), Miller (9) and Navarro HR-Upton (4), Youkilis (2), Bartlett (1), Varitek (1) T-3:48: A-40.947

Game 7 at TAMPA	зач	(Ni	ght)	Sı	ınd	ay, O	ctob	er 1	19	P	ш	F
Boston	1	0	0	0	0	0	0	0	0	1	3	ō
Tamna Bay	0	0	0	1	1	0	1	0	x	3	6	1

LESTER (L), Okajima (8) and Varitek GARZA (W), Wheeler (8), Howell (8), Bradford (8), Price (8-SV) and Navarro HR-Pedroia (3), Aybar (2) T-3:31; A-40,473

2008 ALCS Statistics

Batter	AVG	G	AB	R	н	2B	3B	HR	RBI	GW	SH	SF	HB	BB	SO	SB	CS	E
Bay	.292	7	24	3	7	1	0	1	4	0	0	0	1	7	8	0	0	0
Casey	.000	2	2	0	0	0	0	0	0	0	0	0	0	0	2	0	0	0
Cash	.333	3	3	1	1	0	0	1	1	0	0	0	0	0	1	0	0	0
Cora	.143	2	7	0	1	0	0	0	0	0	0	0	0	0	1	0	0	0
Crisp	.450	5	20	2	9	2	0	0	1	0	0	0	0	4	3	0	0	0
Drew	.250	7	24	1	6	1	0	1	3	1	0	0	1	4	6	0	0	0
Ellsbury	.000	4	14	0	0	0	0	0	1	0	0	1	0	1	3	0	0	0
Kotsay	.233	7	30	1	7	3	0	0	0	0	0	0	0	0	4	0	0	0
Lowrie	.111	6	18	2	2	1	0	0	1	1	0	1	0	4	4	0	0	0
Ortiz	.154	7	26	3	4	1	1	1	4	0	0	0	0	6	9	0	0	0
Pedroia	.346	7	26	9	9	1	0	3	5	0	0	0	1	5	3	2	1	0
Ross	_	0	0	0	0	0	0	0	0	0	0	0	0	0	0	0	0	0
Varitek	.050	6	20	2	1	0	0	1	1	1	0	0	1	2	8	0	0	0
Youkilis	.333	7	30	4	10	3	0	2	6	0	0	0	0	2	4	0	0	0
Red Sox	.234	7	244	28	57	13	1	10	27	3	0	2	4	35	56	2	1	0
Rays	.252	7	242	43	61	10	2	16	43	4	0	1	2	25	57	10	1	6
Rays Pitcher	.252 W	7 L	242 ERA	43 G	61 GS	10 CG	2 SH			-	-	1 R	2 ER	25 HR	57 HB	10 BB	50	6 WP
Pitcher Beckett		-	ERA 9.64						/ IF 9.	• 1 1	Н	-	_				-	-
Pitcher Beckett Byrd		L	ERA 9.64 10.80	G	GS	CG	SH	o s\	/ IF 9. 3.) 1 1	Н	R 10 4	ER 10 4	HR	НВ	BB 2 0	SO 8 2	WP
Pitcher Beckett	W 1	L	ERA 9.64 10.80 31.50	G 2	GS 2	CG	SH 0	o s \	9. 3. 2.	1 1 1 1 0	H 3 5	R 10 4 7	ER 10 4 7	HR 5 2 0	HB	BB 2 0 5	SO 8 2 2	WP 0
Pitcher Beckett Byrd	W 1 0	L 0 0 0 2	ERA 9.64 10.80 31.50 4.97	G 2 1 3 2	GS 2 0 0 2	CG 0 0 0 0	SH 0 0 0 0	o sv	9. 3. 2. 12	0 1 1 1 1 1 0 1	H 3 5 3 4	R 10 4 7	ER 10 4 7	HR 5 2 0 3	HB 1 0 0 0	BB 2 0 5 2	SO 8 2 2 15	WP 0 0
Pitcher Beckett Byrd Delcarmen Lester Lopez	W 1 0 0	L 0 0 0 2 0	ERA 9.64 10.80 31.50 4.97 0.00	G 2 1 3 2 2	GS 2 0 0 2 0	CG 0 0 0 0 0	SH 0 0 0 0	O S\ 0 0 0 0	9. 3. 2. 12. 1	0 1 0 2 12	H 3 5 3 4	R 10 4 7	ER 10 4 7 7	HR 5 2 0 3 0	HB 1 0 0	BB 2 0 5 2 0	80 8 2 2 15 0	WP 0 0 0
Pitcher Beckett Byrd Delcarmen Lester Lopez Masterson	W 1 0 0 0	L 0 0 0 2 0	9.64 10.80 31.50 4.97 0.00 1.59	G 2 1 3 2 2 5	GS 2 0 0 2 0 0 2	0 0 0 0 0	SH 0 0 0 0 0	O SN 0 0 0 0 0	9. 3. 2. 12. 1 5	0 1 1 2 2 4	H 3 5 3 4 3 4	R 10 4 7 8 0	ER 10 4 7 7 0	HR 5 2 0 3 0 0	HB 1 0 0 0 0	BB 2 0 5 2 0 2	8 2 2 15 0 6	WP 0 0 0 0 0
Pitcher Beckett Byrd Delcarmen Lester Lopez Masterson Matsuzaka	W 1 0 0 0	L 0 0 0 2 0 0	9.64 10.80 31.50 4.97 0.00 1.59 4.09	G 2 1 3 2 2 5 2	GS 2 0 0 2 0 0 2 2 0 2	CG 0 0 0 0 0	SH 0 0 0 0 0 0 0 0 0 0 0 0	O S\ 0 0 0 0 0 0 0 0 0 0 0	9. 3. 2. 12. 1. 5.	0 1 1 1 0 .2 1 2 2	H 3 5 3 4	R 10 4 7 8 0 1	ER 10 4 7 7 0 1 5	HR 5 2 0 3 0 0 3	HB 1 0 0 0 1 0	BB 2 0 5 2 0	80 8 2 2 15 0 6 11	WP 0 0 0 0 0 0
Pitcher Beckett Byrd Delcarmen Lester Lopez Masterson Matsuzaka Okajima	W 1 0 0 0 0 1 1	L 0 0 0 2 0 0 0	9.64 10.80 31.50 4.97 0.00 1.59 4.09 0.00	G 2 1 3 2 5 2 5	GS 2 0 0 2 0 0 2 0 0 2 0 0	CG 0 0 0 0 0 0	SH 0 0 0 0 0 0	O S\ 0 0 0 0 0 0 0 0 0 0 0 0	9. 3. 2. 12 1. 5. 11 7.	1 1 1 1 1 1 1 1 1 1 1 1 1 1 1 1 1 1 1	H 3 5 3 4 3 4	R 10 4 7 8 0 1 5	FR 10 4 7 7 0 1 5 0	HR 5 2 0 3 0 0 3 0 0	HB 1 0 0 0 1 0 0 0	BB 2 0 5 2 0 2	8 2 2 15 0 6 11 5	WP 0 0 0 0 0 0 0 0 1 0
Pitcher Beckett Byrd Delcarmen Lester Lopez Masterson Matsuzaka Odsuzaka Papelbon	W 1 0 0 0 1 1 0 0	L 0 0 0 2 0 0 0 0	9.64 10.80 31.50 4.97 0.00 1.59 4.09 0.00 0.00	G 2 1 3 2 2 5 4	GS 2 0 0 2 0 0 2 0 0 0 0	CG 0 0 0 0 0 0	SH 0 0 0 0 0 0 0	O SN 0 0 0 0 0 0 0 0 0 0 0 0 0 0 2	9. 3. 2.1 12. 1 5 11. 7. 5	1 1 1 1 1 1 1 1 1 1 1 1 1 1 1 1 1 1 1	H 3 5 3 4 3 4 1 1	R 10 4 7 8 0 1 5 0	FR 10 4 7 7 0 1 5 0 0 0	HR 5 2 0 3 0 0 3 0 0 0 0	HB 1 0 0 0 1 0 0 0 0 0	BB 2 0 5 2 0 2 6 1 1	8 2 2 15 0 6 11 5 6	WP 0 0 0 0 0 0 0 1 1 0 0 0
Pitcher Beckett Byrd Delcarmen Lester Lopez Masterson Matsuzaka Okajima Papelbon Timlin	W 1 0 0 0 1 1 0 0 0 0 0 0 0 0 0 0 0 0 0	L 0 0 0 2 0 0 0 0 0	ERA 9.64 10.80 31.50 4.97 0.00 1.59 4.09 0.00 0.00 10.13	G 2 1 3 2 5 2 5	GS 2 0 0 2 0 0 2 0 0 2 0 0	CG 0 0 0 0 0 0 0	SH 0 0 0 0 0 0 0 0 0 0 0 0 0 0 0 0 0 0 0	0 SN 0 0 0 0 0 0 0 0 0 0 0 0 2 0	9. 3. 2. 12. 1. 5. 11. 7. 5.	1 1 1 1 1 1 1 1 1 1 1 1 1 1 1 1 1 1 1	H 3 5 3 4 3 4 9 1 1 1	R 10 4 7 8 0 1 5 0 0 3	ER 10 4 7 7 0 1 5 0 0 3	HR 5 2 0 3 0 0 0 3 0 0 0 0 0	HB 1 0 0 0 0 0 1 0 0 0 0 0 0 0 0 0 0 0 0	BB 2 0 5 2 0 2 6 1 1 4	80 8 2 2 15 0 6 11 5 6	WP 0 0 0 0 0 0 0 0 1 0 0 0 0 0 0 0 0 0 0
Pitcher Beckett Byrd Delcarmen Lester Lopez Masterson Matsuzaka Okajima Papelbon Timlin Wakefield	W 1 0 0 0 0 1 1 1 0 0	L 0 0 0 2 0 0 0 0 0 0	9.64 10.80 31.50 4.97 0.00 1.59 4.09 0.00 0.00 10.13 16.88	G 2 1 3 2 2 5 4 2 1	GS 2 0 0 2 0 0 0 0 1	CG 0 0 0 0 0 0 0 0	SH 0 0 0 0 0 0 0 0 0	0 SN 0 0 0 0 0 0 0 0 0 0 0 0 2 0	9. 3. 2.1 12. 1 5 11. 7. 5. 2 2	1 1 1 1 1 1 1 1 1 1 1 1 1 1 1 1 1 1 1	H 3 5 3 4 3 4 9 1 1 1 2	R 10 4 7 8 0 1 5 0 0 3 5	ER 10 4 7 7 0 1 5 0 0 3 5	HR 5 2 0 3 0 0 0 3 0 0 0 3 3	HB 1 0 0 0 0 0 1 0 0 0 0 0 0 0 0 0 0 0 0	BB 2 0 5 2 0 2 6 1 1 4 2 2	\$0 8 2 2 15 0 6 11 5 6 0 2	WP 0 0 0 0 0 0 0 1 1 0 0 0
Pitcher Beckett Byrd Delcarmen Lester Lopez Masterson Matsuzaka Okajima Papelbon Timlin	W 1 0 0 0 1 1 0 0 0 0 0 0 0 0 0 0 0 0 0	L 0 0 0 2 0 0 0 0 0	ERA 9.64 10.80 31.50 4.97 0.00 1.59 4.09 0.00 0.00 10.13	G 2 1 3 2 2 5 4	GS 2 0 0 2 0 0 2 0 0 0 0	CG 0 0 0 0 0 0 0	SH 0 0 0 0 0 0 0 0 0 0 0 0 0 0 0 0 0 0 0	0 SN 0 0 0 0 0 0 0 0 0 0 0 0 2 0	9. 3. 2.1 12. 1 5 11. 7. 5. 2 2 63	1 1 1 1 1 1 1 1 1 1 1 1 1 1 1 1 1 1 1	H 3 5 3 4 3 4 9 1 1 1 2 6	R 10 4 7 8 0 1 5 0 0 3	ER 10 4 7 7 0 1 5 0 0 3	HR 5 2 0 3 0 0 0 3 0 0 0 0 0	HB 1 0 0 0 0 0 1 0 0 0 0 0 0 0 0 0 0 0 0	BB 2 0 5 2 0 2 6 1 1 4	80 8 2 2 15 0 6 11 5 6	WP 0 0 0 0 0 0 0 0 1 0 0 0 0 0 0 0 0 0 0

2009 American League Division Series

(Angels 3, Red Sox 0)

Game 1

at ANAHEIM (Night) | Thursday, October 8

Boston 0 0 0 0 0 0 0 0 0 0 0 0 0 4 3 Los Angeles 0 0 0 0 0 3 0 2 0 x 5 7 1

LESTER (L), Ramirez (7), Saito (7), Bard (8) and Martinez LACKEY (W), Oliver (8), and Napoli HR—Hunter (1)

T-3:09; A-45,070

Game 2 at ANAHEIM (Night) | Friday, October 9

Boston 0 0 0 1 0 0 0 0 0 1 4 Los Angeles 0 0 0 1 0 0 3 0 x 4 6

BECKETT (L), Wagner (7), Papelbon (8), and Martinez WEAVER (W), Oliver (8), Jepsen (8), Fuentes (9-SV) and Napoli HR—None

T-3:11; A-45,223

Game 3 at BOSTON (Day) | Sunday, October 11

Los Angeles 0 0 0 1 0 1 0 2 3 7 11 0 Boston 0 0 3 2 0 0 0 1 0 6 7 1

Kazmir, Bulger (7), Jepsen (8), OLIVER (8-W), Fuentes (9-SV) and Napoli, Mathis (9) Buchholz, Bard (6), Wagner (8), PAPELBON (8-L), Okajima (9) and Martinez HR—Morales (1), Drew (1)

T-3:49; A-38,704

2009 ALDS Statistics

Batter	AVG	G	AB	R	н	2B	3B	HR	RBI	GW	SH	SF	НВ	ВВ	SO	SB	CS	E
Anderson	AVG	1	0	0	0	0	0	0	()	0	ЭП	ЭГ	0	0	0	ЭБ	0	0
Bay	.125	3	8	0	1	0	0	0	0	0	0	0	0	3	3	0	0	1
Drew	.222	3	9	1	2	0	0	1	2	0	0	0	0	1	1	0	0	0
Ellsbury	.250	3	12	2	3	0	1	0	0	0	0	0	0	0	2	0	0	0
Gathright	.230	1	0	1	0	0	0	0	0	0	0	0	0	0	0	1	0	0
Gonzalez	.167	3	6	1	1	0	0	0	0	0	0	0	0	1	1	0	0	1
Kotchman	.000	3	1	Ó	'n	0	0	0	0	0	0	0	0	0	0	0	0	Ö
Lowell	.200	3	10	1	2	0	0	0	1	0	0	0	0	1	0	0	0	1
Lowrie	.000	3	2	ò	n n	0	0	0	ò	0	0	0	n	0	1	0	0	0
Martinez	.182	3	11	0	2	0	0	0	2	0	0	0	n	1	2	0	0	0
Ortiz	.083	3	12	0	1	0	0	0	0	0	0	0	0	Ö	4	0	0	0
Pedroia	.167	3	12	1	2	1	0	0	2	0	0	0	n	1	0	0	0	0
Varitek	.107	0	0	ò	n n	'n	0	0	0	0	0	0	n	Ö	0	0	0	0
Youkilis	.083	3	12	0	1	1	0	0	0	0	0	0	0	Ô	2	0	0	1
Red Sox	.158	3	95	7	15	2	1	1	7	Ŏ	Ŏ	Ŏ	Ŏ	8	16	1	ŏ	4
Angels	.258	3	93	16	24	6	1	2	14	3	2	1	3	10	18	3	1	1
Pitcher	w	L	ERA	G	GS	CG	SHO	sv sv	IP		н	R	ER	HR	НВ	ВВ	so	WP
Bard	0	0	0.00	2	0	0	0	0	3.0		0	0	0	0	0	0	4	0
Beckett	0	1	5.40	1	1	Ô	0	0	6.2		5	4	4	0	1	1	3	0
Buchholz	0	0	3.60	1	1	0	0	0	5.0		6	2	2	1	1	1	3	0
Byrd	0	0	_	0	0	0	0	0	0.0)	0	0	0	0	0	0	0	0
Lester	0	1	4.50	1	1	0	0	0	6.0)	4	3	3	1	0	4	5	0
Matsuzaka	0	0	_	0	0	0	0	0	0.0)	0	0	0	0	0	0	0	0
Okajima	0	0	0.00	1	0	0	0	0	0.1		0	0	0	0	0	0	0	0
Papelbon	0	1	13.50	2	0	0	0	0	2.0)	4	3	3	0	0	2	1	0
Ramirez	0	0	_	1	0	0	0	0	0.0)	1	2	2	0	1	1	0	0
Saito	0	0	0.00	1	0	0	0	0	1.0)	2	0	0	0	0	0	0	0
Wagner	0	0	18.00	2	0	0	0	0	1.0)	2	2	2	0	0	1	2	0
Red Sox	0	3	5.76	3	3	0	0	0	25.	0 2	24	16	16	2	3	10	18	0
Angels	3	0	2.33	3	3	0	1	2	27.	0 1	15	7	7	1	0	8	16	1

2013 American League Division Series

(Red Sox 3, Rays 1)

Game 1 at ROSTON (Day) | Friday October 4

				-						R	н	Ε
Tampa Bay	0	1	0	1	0	0	0	0	0	2	4	0

5 3 0 0 4 x Boston 0 0 0 12 14 0

MOORE (L), W. Wright (5), Archer (5), Torres (7), J. Wright (8) and Lobaton LESTER (W), Tazawa (8), Dempster (9) and Saltalamacchia HR—Rodriguez (1), Zobrist (1) T-3:33; A-38,177

Game 2			
at BOSTON	(Night)	l	Saturday, October 5

Tampa Bay 0 0 0 8 Boston 2 0 0

PRICE (L), McGee (8) and Molina, Lobaton (6) LACKEY (W), Breslow (6), Tazawa (8), Uehara (9-SV) and Ross HR—Ortiz 2 (2) T-3:14; A-38,705

Game 3	
at TAMPA BAY (Night)	Monday, October 7

Ε 0 2 0 0 3 0 0 0 1 **Boston** 1 0 0 7 11 0 Tampa Bay 0 0 0 0 1

Buchholz, Breslow (7), Tazawa (7), Morales (8), Workman (8), UEHARA (9-L) and Saltalamacchia

Cobb, Torres (6), Peralta (7), McGee (8), RODNEY (9-W) and Molina, Lobaton (9) HR—Longoria (1), Lobaton (1) T—4:19; A—33,675

Game 4 at TAMPA	lay,	Octob	er	8								
Boston	0	0	0	0	0	0	2	0	1	3	6	0
Tampa Bay	0	0	0	0	0	1	0	0	0	1	6	0

Peavy, BRESLOW (6-W), Tazawa (8), Uehara (8-SV) and Saltalamacchia, Ross (7) Hellickson, J. Wright (2), Moore (3), Torres (5), McGEE (7-L), Peralta (7), Rodney (9), Archer (9), W. Wright (9) and Lobaton, Molina (9) HR-None

T-3:49; A-32,807

	_					
201	3	ΑI	LDS	Sta	itisi	tıcs

2013 ALDS S1	tatistics	i																
Batter	AVG	G	AB	R	н	2B	3B I	HR	RBI	GW	SI	H SF	HB	BB	so	SB	CS	E
Berry	.000	1	0	0	0	0	0	0	0	0	0	0	0	0	0	1	0	0
Bogaerts	.000	2	0	3	0	0	0	0	0	0	0	0	0	2	0	0	0	0
Carp	.000	1	1	0	0	0	0	0	0	0	0	0	0	0	1	0	0	0
Drew	.133	4	15	1	2	0	1	0	2	1	0	0	0	0	2	0	0	0
Ellsbury	.500	4	18	7	9	2	0	0	2	0	0	0	0	1	2	4	0	0
Gomes	.222	4	9	3	2	1	0	0	2	0	0	0	0	2	1	0	0	0
Middlebrooks	.231	4	13	1	3	1	0	0	1	0	0	0	0	3	4	0	0	0
Napoli	.154	4	13	1	2	1	0	0	1	0	0	0	0	4	4	0	0	0
Nava	.200	2	5	0	1	0	0	0	0	0	0	0	0	2	2	0	1	0
Ortiz	.385	4	13	4	5	1	0	2	3	0	0		0	5	2	0	0	0
Pedroia	.235	4	17	2	4	1	0	0	5	1	0	2	0	0	3	0	0	0
Ross	.200	2	5	1	1	1	0	0	0	0	0	0	0	0	2	0	0	0
Saltalamacchia	.300	3	10	1	3	1	0	0	3	0	0	0	0	1	7	0	0	0
Victorino	.429	4	14	2	6	0	0	0	3	1	1	0	4	0	3	1	0	0
Red Sox	.286	4	133	26	38	9	1	2	22	3	1	_	4	20	33	6	1	0
Rays	.225	4	129	12	29	5	1	4	12	1	0	1	2	11	33	1	0	3
Pitcher	w	L	ERA	G	GS	CG	SHO	S۱	/ I	P	н	R	ER	HR	НВ	ВВ	so	WP
Breslow	1	0	0.00	3	0	0	0	0	3	.2	2	0	0	0	1	1	4	0
Buchholz	0	0	4.50	1	1	0	0	0	6	.0	7	3	3	1	0	3	5	0
Dempster	0	0	0.00	1	0	0	0	0	1	.0	1	0	0	0	0	0	2	0
Lackey	1	0	6.75	1	1	0	0	0	5	.1	7	4	4	0	1	3	6	0
Lester	1	0	2.35	1	1	0	0	0		.2	3	2	2	2	0	3	7	0
Morales	0	0	27.00	1	0	0	0	0).1	1	1	1	0	0	1	0	0
Peavy	0	0	1.59	1	1	0	0	0	5	.2	5	1	1	0	0	0	3	0
Tazawa	0	0	0.00	4	0	0	0	0		.1	1	0	0	0	0	0	2	1
Uehara	0	1	3.00	3	0	0	0	2		.0	1	1	1	1	0	0	4	0
Workman	0	0	0.00	1	0	0	0	0		1.2	1	0	0	0	0	0	0	0
Red Sox	3	1	3.03	4	4	0	0	2			29	12	12	4	2	11	33	1
Rays	1	3	6.35	4	4	0	0	0	34	4.0	38	26	24	2	4	20	33	4

2013 American League Championship Series

(Red Sox 4, Tigers 2)

Game 1			
at BOSTON (N	liaht) S	aturday,	October 12

			-							R	Н	Е
Detroit	0	0	0	0	0	1	0	0	0	1	9	0
Boston	0	0	0	0	0	0	0	0	0	0	1	1

SANCHEZ (W), Alburquerque (7), Veras (8), Smyly (8), Benoit (9-SV) and Avila LESTER (L), Tazawa (7), Breslow (8), Uehara (9) and Ross, Saltalamacchia (8) HR—None

T-3:56; A-38,210

Game 2 at BOSTON (Night) Sunday, October 13												_
Detroit	0	1	0	0	0	4	0	0	0	K 5	8	1 1
Boston	0	0	0	0	0	1	0	4	1	6	7	1

Scherzer, Veras (8), Smyly (8), Alburquerque (8), Benoit (8), PORCELLO (9-L) and Avila

Buchholz, Workman (6), Doubront (7), UEHARA (9-W) and Saltalamacchia HR-Cabrera (1), Avila (1), Ortiz (1)

T-3:28; A-38,029

Game 3

Detroit

at DETROIT	(Da	ay)	Tu	esda	y, C	ctob	er 1	5		
Roston	0	0	0	0	0	0	1	0	0	

0 0 LACKEY (W), Breslow (7), Tazawa (8), Uehara (8-SV) and Saltalamacchia VERLANDER (L), Veras (9), Coke (9), Alburquerque (9) and Avila

0

n 0

HR-Napoli (1) T-3:20 (0:17 delay); A-42,327

0 0 0

Game 4 DETPOIT (Night) | Wadnasday October 16

at DEINO												
	- 1					•				R	Н	Ε
Boston	0	0	0	0	0	1	1	0	1	3	12	0
Detroit	Λ	5	Ω	2	Λ	Ω	Ω	Λ	Y	7	q	Λ

PEAVY (L), Workman (4), Dempster (6), Morales (7), Doubront (8) and Saltalamacchia

FISTER (W), Coke (7), Alburquerque (7), Smyly (7), Benoit (9) and Avila HR-None

T-3:27; A-42,765

Game 5

at DETROIT	Γ (Ni	ght	t) '	Thurs	da	y, Oc	tobe	r 17	7	R	н	F
Boston	0	3	1	0	0	0	0	0	0	4	10	0
Detroit	Ω	Λ	Λ	Ω	1	1	1	0	Λ	3	10	1

LESTER (W), Tazawa (6), Breslow (7), Uehara (8-SV) and Ross SANCHEZ (L), Coke (7), Veras (7), Alburquerque (9) and Avila, Pena (5) HR-Napoli (2) T-3:47; A-42,669

Game 6

Н Ε

6

0

at BOSTON (Night) | Saturday, October 19

н Ε Detroit 0 0 Boston 0 0 0 0 1 0 4 0 Х 5

SCHERZER (L), Smyly (7), Veras (7), Coke (7), Alburquerque (8) and Avila Buchholz, Morales (6), Workman (6), TAZAWA (7-W), Breslow (8), Uehara (9-SV) and Saltalamacchia HR-Victorino (1)

T—3:52; A—38,823

2013 ALCS Statistics

Batter	AVG	G	AB	R	Н	2B	3B	HR	RBI	G۷	٧	SH	SF	НВ	BB	50	SB	CS	Е
Berry	.000	1	0	0	0	0	0	0	0	0		0	0	0	0	0	1	0	0
Bogaerts	.500	4	6	4	3	3	0	0	0	0		0	0	0	3	1	0	0	0
Carp	.000	3	5	0	0	0	0	0	0	0		0	0	0	0	2	0	0	0
Drew	.050	6	20	0	1	0	0	0	0	0		0	0	0	1	10	0	0	1
Ellsbury	.318	6	22	3	7	1	1	0	3	0		0	0	0	4	6	2	1	0
Gomes	.188	5	16	3	3	1	0	0	0	0		0	0	0	0	7	0	0	0
Middlebrooks	.100	5	10	1	1	1	0	0	0	0		0	0	0	0	5	0	0	0
Napoli	.300	6	20	4	6	2	0	2	2	2		0	0	0	1	11	0	0	0
Nava	.333	2	6	0	2	0	0	0	0	0		0	0	0	1	3	0	0	0
Ortiz	.091	6	22	1	2	0	0	1	4	0		0	0	0	3	4	0	0	0
Pedroia	.273	6	22	1	6	1	0	0	1	0		0	0	0	4	6	1	0	0
Ross	.500	2	4	0	2	1	0	0	1	0		1	0	0	1	1	0	0	0
Saltalamacchia	.188	5	16	0	3	0	0	0	2	1		0	0	0	0	8	0	0	0
Victorino	.125	6	24	2	3	1	0	1	5	1		0	0	2	0	9	1	0	1
Red Sox	.202	6	193	19	39	11	1	4	18	4		1	0	2	18	73	5	1	3
Tigers	.254	6	197	18	50	9	0	2	17	2		2	0	4	18	42	2	0	4
Pitcher	w	L	ERA	G	GS	CG	SH	10 9	SV.	IP	н		R	ER	HR	НВ	ВВ	so	WP
Breslow	0	0	0.00	4	0	0	0		0 3	3.1	1		0	0	0	0	4	2	0

Pitcher	w	L	ERA	G	GS	CG	SHO	sv	IP	н	R	ER	HR	НВ	ВВ	so	WP
Breslow	0	0	0.00	4	0	0	0	0	3.1	1	0	0	0	0	4	2	0
Buchholz	0	0	5.91	2	2	0	0	0	10.2	12	7	7	2	1	2	10	1
Dempster	0	0	0.00	1	0	0	0	0	1.0	1	0	0	0	0	0	0	0
Doubront	0	0	0.00	2	0	0	0	0	2.1	1	0	0	0	1	2	1	0
Lackey	1	0	0.00	1	1	0	0	0	6.2	4	0	0	0	0	0	8	0
Lester	1	1	2.31	2	2	0	0	0	11.2	13	3	3	0	2	4	7	0
Morales	0	0	0.00	2	0	0	0	0	1.0	2	0	0	0	0	1	0	0
Peavy	0	1	21.00	1	1	0	0	0	3.0	5	7	7	0	0	3	1	0
Tazawa	1	0	3.38	4	0	0	0	0	2.2	4	1	1	0	0	0	1	0
Uehara	1	0	0.00	5	0	0	0	3	6.0	4	0	0	0	0	0	9	0
Workman	0	0	0.00	3	0	0	0	0	4.2	3	0	0	0	0	2	3	0
Red Sox	4	2	3.06	6	6	0	1	3	53.0	50	18	18	2	4	18	42	1
Tigers	2	4	2.77	6	6	0	1	1	52.0	39	19	16	4	2	18	73	6

2013 World Series

(Red Sox 4, Cardinals 2)

_		
Ga	me	1

at BOSTON	(Night)	Wednesday.	October 23

E 0 0 0 0 0 0 0 3 St. Louis Boston 3 2 0 0 0 0

WAINWRIGHT (L), Axford (6), Choate (7), Maness (7), Siegrist (7), Martínez (8)

LESTER (W), Tazawa (8), Dempster (9) and Ross HR-Ortiz (1), Holliday (1)

T-3:17; A-38,345

Game 2

		9	, ,			,,				D	н	
St. Louis	0	0	0	1	0	0	3	0	0	4	7	1
Boston	0	0	0	0	0	2	0	0	0	2	4	2

WACHA (W), Martínez (7), Rosenthal (9-SV) and Molina LACKEY (L), Breslow (7), Tazawa (7), Workman (8), Uehara (9) and Saltalamacchia

HR-Ortiz (2) T-3:05; A-38,436

Game 3

at ST. LOUIS (Night) | Saturday, October 26

at BOSTON (Night) | Thursday, October 24

R Н Ε 0 1 2 0 5 12 0 St. Louis 2 0 0 0 0 0 2

Peavy, Doubront (5), Breslow (7), Tazawa (7), WORKMAN (8-L), Uehara (9) and Saltalamacchia

Kelly, Choate (6), Maness (6), Siegrist (7), Martínez (8), ROSENTHAL (8-W) and Molina HR-None

T-3:54; A-47,432

Game 4

at ST. LOUIS (Night) | Sunday, October 27

St. Louis 0 0 0 0

Buchholz, DOUBRONT (5-W), Breslow (7), Tazawa (7), Lackey (8), Uehara (9-SV)

LYNN (L), Maness (6), Choate (7), Siegrist (8), Axford (8) and Molina HR—Gomes (1)

T-3:34; A-47,469

Game 5 at ST. LOU	IS (N	igh	t)	Mon	ıda	y, Oct	tobe	r 2 8	;			
Boston	1	0	٥	٥	0	٥	2	0	0	R	Н	0
Ct Louic		0	0		0	0	_	0	0	1	9	0

LESTER (W), Uehara (8-SV) and Ross

WAINWRIGHT (L), Martínez (8), Rosenthal (9) and Molina

HR—Holliday (2) T-2:52; A-47,436

Game 6

at BOSTON (Night) | Wednesday, October 30

Ε St. Louis R Boston 0 0 3 3 0 0 0 0 6

WACHA (L), Lynn (4), Maness (4), Siegrist (5), Martínez (6), Choate (8), Rosenthal (8) and Molina

LACKEY (W), Tazawa (7), Workman (8), Uehara (9) and Ross HR-Drew (1)

T-3:15: A-38.447

2013 World Series Statistics

Batter	AVG	G	AB	R	н	2B	3B	HR	RBI	G۷	V	SH	SF	HB	BB	SO	SB	CS	E
Berry	.000	1	0	0	0	0	0	0	0	0		0	0	0	0	0	1	0	0
Bogaerts	.238	6	21	2	5	0	1	0	2	0		0	1	0	1	8	0	0	1
Carp	.000	2	2	0	0	0	0	0	1	0		0	0	0	0	0	0	0	0
Drew	.158	6	19	3	3	0	0	1	2	0		0	1	0	1	7	0	0	0
Ellsbury	.250	6	24	4	6	1	0	0	1	0		0	0	0	2	6	0	0	2
Gomes	.118	6	17	2	2	0	0	1	3	1		0	0	1	3	4	0	0	1
Middlebrooks	.000	1	2	0	0	0	0	0	0	0		0	0	0	0	1	0	0	1
Napoli	.154	5	13	0	2	1	0	0	4	1		0	0	0	1	6	0	0	0
Nava	.143	5	14	1	2	1	0	0	2	0		0	0	0	0	4	0	0	0
Ortiz	.688	6	16	7	11	2	0	2	6	0		0	1	0	8	1	0	0	0
Pedroia	.208	6	24	5	5	2	0	0	1	0		0	0	0	1	4	0	0	1
Ross	.188	4	16	1	3	1	0	0	1	1		0	0	0	0	8	0	0	0
Saltalamacchia	.000	2	6	0	0	0	0	0	0	0		0	0	0	2	4	0	0	1
Victorino	.154	4	13	2	2	1	0	0	4	1		0	0	1	2	2	0	0	0
Buchholz	.000	1	1	0	0	0	0	0	0	0		0	0	0	0	1	0	0	0
Doubront	.000	2	1	0	0	0	0	0	0	0		0	0	0	0	1	0	0	0
Lester	.000	2	3	0	0	0	0	0	0	0		0	0	0	0	1	0	0	0
Peavy	.000	1	1	0	0	0	0	0	0	0		0	0	0	0	0	0	0	0
Workman	.000	3	1	0	0	0	0	0	0	0		0	0	0	0	1	0	0	0
Red Sox	.211	6	194	27	41	9	1	4	27	4		0	3	2	21	59	1	0	8
Cardinals	.224	6	201	14	45	7	1	2	12	0		2	1	1	13	43	3	0	5
Pitcher	w	L	ERA	G	GS	CG	SH		sv	IP	н	R		ER	HR	НВ	ВВ	so	WP
Breslow	0	0	54.00	3	0	0	0		0	0.1	3	3		2	0	1	2	0	0
Buchholz	0	0	0.00	1	1	0	0		0	4.0	3	1		0	0	0	3	2	1
Dempster	0	0	9.00	1	0	0	0		0	1.0	2	1		1	1	0	0	1	0
Doubront	1	0	1.93	2	0	0	0		0	4.2	2	1		1	0	0	1	3	0
Lackey	1	1	2.57	3	2	0	0			14.0	14	4		4	0	0	3	11	3
Lester	2	0	0.59	2	2	0	0		0	15.1	9	1		1	1	0	1	15	0
Peavy	0	0	4.50	1	1	0	0		0	4.0	6	2		2	0	0	1	4	0
Tazawa	0	0	0.00	5	0	0	0		0	2.1	1	0		0	0	0	1	3	0
Uehara	0	0	0.00	5	0	0	0		2	4.2	2	0		0	0	0	0	3	0
Workman	0	1	0.00	3	0	0	0		0	3.1	3	1		0	0	0	1	1	0
Red Sox	4	2	1.84	6	6	0	0			53.2	45	14		11	2	1	13	43	4
Cardinals	2	4	3.98	6	6	0	0		1 !	52.0	41	27	7	23	4	2	21	59	1

2016 American League Division Series

(Indians 3, Red Sox 0)

Game 1

at CLEVELAND (Night) | Thursday, October 6 **R** 4 5 **H E** 10 0 0 1 0 1 0 1 0 1 0 0 1 3 0 1 0 Cleveland

PORCELLO (L), Pomeranz (5), Kelly (7), Uehara (8) and León Bauer, MILLER (5-W), Shaw (7), Allen (8-SV) and Pérez HR—Benintendi (1), León (1), Holt (1), Pérez (1), Kipnis (1), Lindor (1) T-3:33; A-37,762

Game 2

at CLEVELAND (Day) | Friday, October 7

0 0 0 0 0 0 0 0 0 Boston 0 Cleveland 0 4 0 1 0 1 0 0 x

PRICE (L), Barnes (4), Ross (6), Ziegler (6), Kelly (7), Kimbrel (8) and León KLUBER (W), Otero (8), Shaw (9) and Pérez HR-Chisenhall (1)

T-3:19: A-37.842

Game 3

at BOSTON (Night) | Monday, October 10

Cleveland 0 0 0 2 0 2 0 0 0 0 0 0 0 1 0 **Boston**

TOMLIN (W), Miller (6), Shaw (8), Allen (8-SV) and Pérez BUCHHOLZ (L), Pomeranz (5), Kelly (6), Uehara (8), Kimbrel (9) and León HR-Crisp (1) T—3:41; A—39,530

2016 ALDS Statistics

EUTO ALDO D	caciscics																	
Batter	AVG	G	AB	R	Н	2B	3B	HR	RBI	GW	SH	SF	HB	BB	SO	SB	CS	E
Benintendi	.333	3	9	1	3	1	0	1	2	0	0	0	0	0	1	0	0	0
Betts	.200	3	10	1	2	1	0	0	0	0	0	0	0	2	1	0	0	0
Bogaerts	.250	3	12	1	3	0	0	0	0	0	0	0	0	0	4	0	0	0
Bradley Jr.	.100	3	10	0	1	0	0	0	0	0	0	0	1	0	7	0	0	0
Hernandez	-	2	0	0	0	0	0	0	0	0	0	0	0	0	0	0	0	0
Hill	.000	1	1	0	0	0	0	0	0	0	0	0	0	0	1	0	0	0
Holt	.400	3	10	1	4	1	0	1	1	0	0	0	0	0	2	0	0	0
León	.100	3	10	1	1	0	0	1	1	0	0	0	0	1	5	0	0	0
Ortiz	.111	3	9	0	1	1	0	0	1	0	0	1	0	2	1	0	0	0
Pedroia	.167	3	12	2	2	1	0	0	0	0	0	0	0	2	5	0	0	1
Ramirez	.250	3	12	0	3	2	0	0	2	0	0	0	0	0	4	0	0	0
Shaw	.500	1	2	0	1	0	0	0	0	0	0	0	0	0	0	0	0	0
Young	.000	1	1	0	0	0	0	0	0	0	0	0	0	1	0	0	0	0
Red Sox	.214	3	98	7	21	7	0	3	7	0	0	1	1	8	31	0	0	1
Indians	.271	3	96	15	26	3	0	5	15	3	2	1	1	6	30	1	1	0
Pitcher	w	L	ERA	G	GS	CG	SH	o s	v	IP	н	R	ER	HR	НВ	ВВ	so	WP
Barnes	0	0	0.00	1	0	0	0	()	1.2	3	1	0	0	0	0	1	0
Buchholz	0	1	4.50	1	1	0	0	() (4.0	6	2	2	0	0	1	4	0
Kelly	0	0	0.00	3	0	0	0	() :	3.2	0	0	0	0	0	0	3	0
Kimbrel	0	0	0.00	2	0	0	0	() .	1.1	0	0	0	0	0	0	3	0
Pomeranz	0	0	4.91	2	0	0	0	() :	3.2	4	2	2	1	0	2	7	0
Porcello	0	1	10.38	1	1	0	0	() (4.1	6	5	5	3	1	0	6	0
Price	0	1	13.50	1	1	0	0	() :	3.1	6	5	5	1	0	2	3	0
Ross Jr.	0	0	0.00	1	0	0	0	() (0.1	0	0	0	0	0	0	1	0
Uehara	0	0	0.00	2	0	0	0	() :	2.0	1	0	0	0	0	0	1	0
Ziegler	0	0	0.00	1	0	0	0	() (0.2	0	0	0	0	0	1	1	0
Red Sox	0	3	5.04	3	3	0	0	(0 2	5.0	26	15	14	5	1	6	30	0
Indians	3	0	2.33	3	3	0	1	- 2	2 2	7.0	21	7	7	3	1	8	31	0

2017 American League Division Series

(Astros 3, Red Sox 1)

Game 1

at	HOUSTON	(Day) I	Thursd	lay,	Octo	ber	5		
			•		-				R	Н

0 **Roston** 0 1 1 0 0 0 0 0 8 2 0 0 1 0 x 8 12 0 Houston

SALE (L), Kelly (6), Maddox (7), Porcello (8) and León VERLANDER (M), Devenski (7), Harris (8), Liriano (8), Musgrove (9) and McCann HR—Bregman (1), Altuve 3 (3) T-3:26; A-43,102

Game 2 at HOUSTON (Day) | Friday, October 6

H E 0 0 0 0 0 - 1 2 0 2 0 0 4 0 0 x 12 0

POMERANZ (L), Smith (3), Price (3), Rodriguez (6), Reed (6), Maddox (7), Kimbrel (8) and Vázquez KEUCHEL (W), Devenski (6), Gregerson (8), Giles (9) and McCann HR-Springer (1), Correa (1)

T-4:00: A-43.410

Game 3

Ε

at BOSTON (Day) | Sunday, October 8 Ε 3 0 0 0 0 0 0 0 0 3 13 0 0 0 6 0 x Boston

Peacock, LIRIANO (3-L), McCullers (4), Devenski (7), Musgrove (7), Gregerson (8) and McCann, Centeno (8) Fister, KELLY (2-W), Price (4), Reed (8), Smith (9) and León

HR—Correa (2), Devers (1), Bradley Jr. (1) T-3:38; A-38,010

Game 4

at BOSTON (Day) | Monday, October 9

0 2 0 **Boston** 1 0 0 0 2 0 0 0

Morton, VERLANDER (5-W), Giles (8-SV) and McCann Porcello, SALE (4-L), Kimbrel (8), Maddox (9) and Vázquez HR-Bregman (2), Bogaerts (1), Benintendi (1), Devers (2) T-4:07; A-37,305

2017 ALDS Statistics

2017 ALD3 3																		
Batter	AVG	G	AB	R	Н	2B	3B	HR	RBI	GW				BB	SO		CS	
Benintendi	.250	4	16	2	4	0	0	1	2	0	0	0	0	1	3	0	0	0
Betts	.313	4	16	2	5	2	0	0	0	0	0	0	0	1	4	1	0	1
Bogaerts	.059	4	17	2	1	0	0	1	1	0	0	0	0	1	4	0	0	0
Bradley	.200	4	15	1	3	0	0	1	5	0	0	0	0	0	6	0	0	0
Davis	-	1	0	0	0	0	0	0	0	0	0	0	0	0	0	0	0	0
Devers	.364	4	11	3	4	0	0	2	5	1	0	1	0	2	4	0	0	1
Holt	-	1	0	0	0	0	0	0	0	0	0	0	0	0	0	0	0	0
León	.500	2	8	0	4	0	0	0	2	0	0	0	0	0	2	0	0	0
Marrero	.000	1	2	0	0	0	0	0	0	0	0	0	0	0	2	0	0	0
Moreland	.385	4	13	4	5	2	0	0	0	0	0	0	0	2	2	0	0	0
Núñez	.000	1	1	0	0	0	0	0	0	0	0	0	0	0	0	0	0	0
Pedroia	.125	4	16	0	2	0	0	0	0	0	0	0	0	2	2	0	0	0
Ramirez	.571	4	14	2	8	2	0	0	3	0	0	0	0	1	2	0	0	0
Vázquez	.333	2	6	1	2	0	0	0	0	0	0	0	0	2	2	0	0	0
Young	.500	1	2	1	1	1	0	0	0	0	0	0	0	0	0	1	0	0
Red Sox	.285	4	137	18	39	7	0	5	18	1	0	1	0	12	33	2	0	2
Astros	.333	4	147	24	49	9	1	8	22	3	0	0	3	14	30	0	1	2
Pitcher	w	L	ERA	G	GS	CG	SH	o s1	v II	•	н	R	ER	HR	НВ	ВВ	so	WP
Fister	0	0	20.25	1	1	0	0	0) 1.	1	4	3	3	1	0	1	1	1
Kelly	1	0	0.00	2	0	0	0	0	2.	2	4	0	0	0	0	0	1	1
Kimbrel	0	0	4.50	2	0	0	0	0	2.	0	4	1	1	0	1	1	2	1
Maddox	0	0	4.50	2	0	0	0	0	2.	0	3	1	1	1	0	2	2	0
Pomeranz	0	1	18.00	1	1	0	0	0	2.	0	5	4	4	2	0	1	1	0
Porcello	0	0	4.50	2	1	0	0	0) 4.	0	5	2	2	0	1	3	4	1
Price	0	0	0.00	2	0	0	0	0	6.	2	5	0	0	0	0	2	6	0
Reed	0	0	7.71	3	0	0	0	0	2.	1	3	2	2	0	0	1	0	0
Rodriguez	0	0	-	1	0	0	0	0	0.	0	1	2	2	0	1	0	0	0
Sale	0	2	8.38	2	1	0	0	0	9.	2	13	9	9	4	0	1	12	0
Smith	0	0	0.00	2	0	0	0	0	1.	1	2	0	0	0	0	2	1	0
Red Sox	1	3	6.35	4	4	0	0	0	34	.0	49	24	24	8	3	14	30	4
Astros	3	1	4.63	4	4	0	0	1	35	.0	39	18	18	5	0	12	33	1

2018 American League Division Series

(Red Sox 3, Yankees 1)

Game 1

at BOSTON (Night) | Friday, October 5

E 0 0 0 3 0 2 0 0 1 0 1 4 5 10 0 0 0 Boston

HAPP (L), Green (3), Lynn (5), Britton (7), Robertson (8) and Sánchez SALE (W), Brasier (6), Workman (6), Barnes (7), Porcello (8), Kimbrel (8-SV) and León

HR-Judge (1), Martinez (1)

T-3:41; A-39,059

Game 2 at BOSTON (Night) | Saturday, October 6

R Н Ε 0 0 0 3 0 0 0 0 0 Boston 1 0 0 1 0 0 5

TANAKA (W), Betances (6), Britton (8), Chapman (9) and Sánchez PRICE (L), Kelly (2), Brasier (5), Workman (6), Rodriguez (6), Hembree (8) and León, Vázquez (8)

HR—Judge (2), Sánchez 2 (2), Bogaerts (1)

T-3:31: A-39.151

Game 3

R н at NEW YORK (Night) | Monday, October 8

Boston 1 3 2 16 18 0 0 0 0 1 0 0 0 0 0 New York

EOVALDI (W), Hembree (8), Rodriguez (9) and Vázquez SEVERINO (L), Lynn (4), Green (4), Holder (6), Tarpley (8), Romine (9) and Sánchez HR-Holt (1)

T-3:41; A-49,657

Game 4

at NEW YORK (Night) | Tuesday, October 9

0 0 4 0 0 0 0 New York 0 1 0 0 0 2

PORCELLO (W), Barnes (6), Brasier (7), Sale (8), Kimbrel (9-SV) and Vázquez SABATHIA (L), Britton (4), Robertson (6), Betances (7), Chapman (9) and Sánchez HR—Vázquez (1) T—3:28; A—49,641

2018	ALDS	Statistics
------	------	-------------------

Batter	AVG	G	AB	R	Н	2B	3B I	HR	RBI	GW	SH	SF	НВ	BB	SO	SB	CS	Е
Benintendi	.286	4	14	5	4	1	0	0	3	0	0	0	1	3	3	2	0	0
Betts	.188	4	16	3	3	1	0	0	2	0	0	0	0	3	4	0	0	0
Bogaerts	.294	4	17	2	5	0	0	1	2	0	0	1	0	1	1	0	0	0
Bradley Jr.	.167	4	12	2	2	1	0	0	0	0	0	0	0	3	3	1	0	0
Devers	.286	2	7	2	2	0	0	0	1	0	0	0	0	0	1	1	0	0
Holt	.667	1	6	3	4	1	1	1	5	0	0	0	0	0	0	0	0	0
Kinsler	.308	4	13	3	4	2	0	0	2	0	0	0	0	1	7	1	0	0
León	.000	2	5	0	0	0	0	0	0	0	1	0	0	0	0	0	0	0
Martinez	.357	4	14	1	5	0	0	1	6	2	0	2	0	3	0	0	0	0
Moreland	.333	2	3	1	1	0	0	0	0	0	0	0	0	0	1	0	0	0
Núñez	.182	3	11	0	2	1	0	0	1	0	0	0	0	1	2	0	0	1
Pearce	.333	4	12	3	4	0	0	0	2	0	0	0	0	2	4	0	0	0
Swihart	.000	1	1	0	0	0	0	0	0	0	0	0	0	0	1	0	0	0
Vázquez	.333	3	9	2	3	0	0	1	2	1	0	0	0	1	2	0	0	0
Red Sox	.279	4	140	27	39	7	1	4	26	3	1	3	1	18	29	5	0	1
Yankees	.214	4	131	14	28	2	0	4	14	1	1	2	1	15	31	0	0	1
Pitcher	w	L	ERA	G	GS	CG	SHO	sv sv	IP		4	R	ER	HR	нв	ВВ	so	WP
Barnes	0	0	0.00	2	0	0	0	0	2.0	()	0	0	0	0	1	1	1
Brasier	0	0	0.00	3	0	0	0	0	2.1	1	1	0	0	0	0	2	4	1
Eovaldi	1	0	1.29	1	1	0	0	0	7.0		5	1	1	0	0	0	5	0
Hembree	0	0	0.00	2	0	0	0	0	3.0	()	0	0	0	0	3	2	0
Kelly	0	0	0.00	1	0	0	0	0	2.1	1	1	0	0	0	0	0	1	0
Kimbrel	0	0	11.57	2	0	0	0	2	2.1	- 2	2	3	3	1	1	2	4	0
Porcello	1	0	1.59	2	1	0	0	0	5.2		5	1	1	0	0	0	1	0
Price	0	1	16.20	1	1	0	0	0	1.2	3	3	3	3	2	0	2	0	0
Rodriguez	0	0	10.12	2	0	0	0	0	2.2	- 2	2	3	3	1	0	2	2	0
Sale	1	0	2.84	2	1	0	0	0	6.1		5	2	2	0	0	2	9	0
Workman	0	0	13.50	2	0	0	0	0	0.2	4	1	1	1	0	0	1	2	0
Red Sox	3	1	3.50	4	4	0	0	2	36.0) 2	8	14	14	4	1	15	31	2
		3																

2018 American League Championship Series

(Red Sox 4, Astros 1)

Game 1

at BOSTON (Night) | Saturday, October 13

Н Ε 0 0 0 0 0 5 0 0 0 0 2 0 0 ó Boston

VERLANDER (W), Pressly (7), McCullers Jr. (8), McHugh (9) and Maldonado Sale, KELLY (5-L), Barnes (6), Brasier (8), Workman (9), Hembree (9) and León, Vázquez (5)

HR-Reddick (1), Gurriel (1)

T-4:03; A-38,007

Game 2 at BOSTON (Night) | Sunday, October 14

R Н Ε 0 0 0 0 Boston 2 0 3 0 0 0 1 1 9 n

COLE (L), McCullers Jr. (7), James (7), Rondon (8), Sipp (8) and Maldonado Price, BARNES (5-W), Brasier (7), Porcello (8), Kimbrel (9-SV) and Vázquez, León (8) HR-Gonzalez (1)

T-3:45: A-37.960

Game 3

at HOUSTON (Night) | Tuesday, October 16

R Н Ε Boston 0 0 8 9 Houston 1 0 0 1 0 0 0 0 7

EOVALDI (W), Brasier (7), Barnes (8), Kelly (8), Rodriguez (9) and Vázquez, León (8) Keuchel, SMITH (6-L), Sipp (6), Pressly (7), Osuna (8), McHugh (8), Rondon (9)

HR-Pearce (1), Bradley Jr. (1)

T-3:52; A-43,102

Game 4

at HOUSTON (Night) | Wednesday, October 17

Roston 8 Houston

н F

CD

Porcello, KELLY (5-W), Rodriguez (6), Brasier (6), Barnes (7), Kimbrel (8-SV) and Vázquez, León (7) Morton, JAMES (3-L), Pressly (7), McCullers Jr. (7), Sipp (9), McHugh (9) and

Maldonado, McCann (8) HR—Bradley Jr. (2), Springer (4), Kemp (1) T—4:33; A—43,277

Game 5

at HOUSTON (Night) | Thursday, October 18

СП CE ЦΒ DD

E Boston 0 0 0 n 0 4 8 0 Houston 0 0 0 0 0 0 0 0

PRICE (W), Barnes (7), Eovaldi (7), Kimbrel (9-SV) and Vázquez, León (8) VERLANDER (L), Osuna (7) and Maldonado, McCann (8) HR-J.D. Martinez (2), Devers (1), Gonzalez (2)

T-3:32: A-43.210

2018	ALCS	Sta	tistics
Datta	_		AVC

Batter	AVG	G	AB	ĸ	н	2B	3B	HK	KBI	GW	SH	I SF	HR	BB	50	SB	CS	E
Benintendi	.208	5	24	4	5	2	0	0	1	0	0	0	0	0	7	0	0	0
Betts	.217	5	23	5	5	2	0	0	1	0	0	0	1	1	2	0	0	0
Bogaerts	.263	5	19	1	5	1	0	0	3	0	0	0	0	3	1	0	0	0
Bradley Jr.	.200	5	15	3	3	1	0	2	9	2	0	0	1	4	3	0	1	0
Devers	.385	4	13	4	5	0	0	1	6	0	0	0	0	2	5	0	0	0
Holt	.111	4	9	1	1	0	0	0	1	0	0	0	1	1	3	0	0	0
Kinsler	.182	4	11	1	2	1	0	0	0	0	0	0	0	0	4	0	0	0
León	.000	5	2	1	0	0	0	0	0	0	0	0	0	0	1	0	0	0
Martinez	.278	5	18	3	5	1	0	1	3	1	0	0	0	4	4	0	0	0
Moreland	.500	5	6	1	3	1	0	0	2	0	0	0	1	1	1	0	0	0
Núñez	.200	2	5	0	1	0	0	0	0	0	0	0	0	1	0	0	0	1
Pearce	.214	4	14	4	3	1	0	1	1	1	0	0	0	3	4	0	0	0
Vázquez	.154	5	13	1	2	1	0	0	0	0	0	0	0	0	3	0	0	0
Red Sox	.233	5	172	29	40	11	0	5	27	4	0	0	4	20	38	0	1	2
Astros	.219	5	169	21	37	10	0	6	21	1	0	0	5	25	43	2	2	3
Pitcher	w	L	ERA	G	GS	CG	SHO) SI	v i	P	н	R	ER	HR	НВ	ВВ	so	WP
Barnes	1	0	2.08	5	0	0	0	0) 4	.1	1	1	1	1	0	4	4	0
Brasier	0	0	0.00	4	0	0	0	0) 4	.2	3	0	0	0	1	2	2	0
Eovaldi	1	0	2.45	2	1	0	0	0	7	.1	7	2	2	0	0	2	5	0
Hembree	0	0	0.00	1	0	0	0	0	0 (.2	0	0	0	0	0	1	0	0
Kelly	1	1	3.00	3	0	0	0	0) 3	.0	3	2	1	0	1	0	2	2
Kimbrel	0	0	4.50	3	0	0	0	3	3 4	.0	4	2	2	0	1	4	4	1
Porcello	0	0	7.20	2	1	0	0	0) 5	.0	7	4	4	2	1	1	5	0
Price	1	0	3.38	2	2	0	0	0) 10).2	8	4	4	1	0	4	13	0
Rodriguez	0	0	0.00	2	0	0	0	0) 1.	.0	0	0	0	0	0	1	2	0
Sale	0	0	4.50	1	1	0	0	0) 4	.0	1	2	2	0	1	4	5	0
Workman	0	0	108.00	1	0	0	0	0	0 (.1	3	4	4	2	0	2	1	0
Red Sox	4	1	4.00	5	5	0	0	3			37	21	20	6	5	25	43	3
Astros	1	4	5.52	5	5	0	0	0) 44	1.0	40	29	27	5	4	20	38	7

20 HD DDI

2018 World Series

(Red Sox 4, Dodgers 1)

G	a	m	Δ	1

at BOSTON (Night)	Tuesday, October 23
-------------------	---------------------

н Ε Los Angeles 0 1 1 Boston 2 0 1 0 1 0 0 0 8 n 0 2

KERSHAW (L), Madson (5), Urías (6), Báez (7), Wood (7) and Barnes, Grandal (7) Sale, BARNES (5-W), Kelly (6), Brasier (7), Rodriguez (7), Eovaldi (8), Kimbrel (9) and León

HR-Kemp (1), Núñez (1)

T-3:52; A-38,454

Game 2 at BOSTON (Night) | Wednesday. October 24

		9	, ,			,				 2	н	F
Los Angeles	0	0	0	2	0	0	0	0	0			
Boston												

RYU (L), Madson (5), Urías (6), Maeda (7), Alexander (7), Báez (8) and Barnes, Grandal (7)

PRICE (W), Kelly (7), Eovaldi (8), Kimbrel (9-SV) and Vázquez HR-None

T-3:12; A-38,644

Game 4

at LOS ANGELES (Night) | Saturday, October 27

R н Ε Roston 0 0 0 0 n 3 8 Los Angeles 0 0 0 0 0 4 0 0

Rodriguez, Barnes (6), KELLY (7-W), Kimbrel (9) and Vázquez, León (7), Swihart (9) Hill, Alexander (7), Madson (7), Jansen (8), FLORO (9-L), Wood (9), Maeda (9) and Barnes, Grandal (8)

HR-Moreland (1), Pearce (2), Puig (2), Hernández (2) T-3:57; A-54,400

Game 5

ELE	:5 (1	Night)	Sur	ıday,	Octo	obe	r 28			
		-			•				R	н	Е
2	0	0	0	0	1	1	1	0	5	8	0
1	0	0	0	0	0	0	0	0	1	3	0
	2	2 0		2 0 0 0	2 0 0 0 0	2 0 0 0 0 1	2 0 0 0 0 1 1	2 0 0 0 0 1 1 1		2 0 0 0 0 1 1 1 0 5	2 0 0 0 0 1 1 1 0 5 8

PRICE (W), Kelly (8), Sale (9) and Vázquez KERSHAW (L), Báez (8), Jansen (9) and Barnes, Grandal (9) HR-Pearce 2 (4), Betts (1), Martinez (3), Freese (2) T—3:00; A—54,367

Game 3 at LOS ANGELES (Night) | Friday, October 26

R H E

Porcello, Rodriguez (5), Kelly (6), Brasier (7), Barnes (8), Price (9), Kimbrel (9), Hembree (11), EOVALDI (12-L) and Vázquez, León (12) Buehler, Jansen (8), Báez (10), Madson (12), Alexander (12), Floro (13), Maeda (15), Urías (17), WOOD (18-W) and Grandal, Barnes (9) HR—Bradley Jr. (3), Pederson (2), Muncy (3) T—7:20: A—53.114

2018 World Series Statistics

Batter	AVG	G	AB	R	н	2B	3B	HR	RBI	GW	l S	H SI	F HB	BB	SO	SB	CS	E
Benintendi	.333	5	18	6	6	1	0	0	1	0	(0 0	0	1	3	0	0	0
Betts	.217	5	23	5	5	1	0	1	1	0	(0 0	0	3	6	1	0	0
Bogaerts	.136	5	22	2	3	1	0	0	2	1	(0 0	0	3	6	0	0	0
Bradley Jr.	.231	5	13	1	3	0	0	1	1	0	(0 0	0	2	3	0	1	0
Devers	.214	5	14	1	3	0	0	0	2	1	(0 0	0	1	7	0	0	0
Eovaldi	.000	1	2	0	0	0	0	0	0	0	(0 0	0	0	2	0	0	0
Holt	.167	3	12	3	2	1	0	0	0	0	(0 0	0	3	1	1	0	0
Kinsler	.100	3	10	0	1	0	0	0	1	0	(0 0	0	0	3	0	0	2
León	.500	3	6	0	3	1	0	0	0	0		0 0		1	3	0	0	0
Martinez	.278	5	18	2	5	1	0	1	5	1		0 0		3	7	0	1	0
Moreland	.125	4	8	1	1	0	0	1	3	0		0 0		0	4	0	0	0
Núñez	.300	3	10	1	3	0	0	1	3	0		0 0		0	3	0	0	0
Pearce	.333	5	12	5	4	1	0	3	8	1		0 0		4	0	0	0	0
Price	.000	2	3	0	0	0	0	0	0	0		0 0		0	1	0	0	0
Rodriguez	.000	2	1	0	0	0	0	0	0	0		0 0		0	1	0	0	0
Swihart	.000	2	2	0	0	0	0	0	0	0		0 0		0	0	0	0	0
Vázquez	.200	4	15	1	3	0	0	0	0	0		0 0		0	3	0	0	1
Red Sox	.222	5	189	28	42	7	0	8	27	4		10		21	53	2	2	2
Dodgers	.180	5	189	16	34	3	1	6	14	1	() 2	1	17	56	0	1	1
Pitcher	w	L	ERA	G	GS	CG	SHO	0 S		IP	н	R	ER	HR	НВ	BB	SO	WP
Barnes	1	0	0.00	3	0	0	0	(2.1	2	0	0	0	0	1	4	1
Brasier	0	0	5.40	2	0	0	0	,		1.2	3	1	1	0	0	1	1	0
Eovaldi	0	1	1.13	3	0	0	0	(8.0	3	2	1	1	0	1	6	0
Hembree	0	0	0.00	1	0	0	0	(1.0	0	0	0	0	0	1	1	0
Kelly	1	0	0.00	5	0	0	0	(6.0	4	0	0	0	0	0	10	0
Kimbrel	0	0	4.15	4	0	0	0	1		4.1	3	2	2	1	0	2	2	0
Porcello	0	0	1.93	1	1	0	0	(4.2	3	1	1	1	0	1	5	0
Price	2	0	1.98	3	2	0	0			3.2	7	3	3	1	0	6	10	0
Rodriguez	0	0	5.68	3	1	0	0	(6.1	4	4	4	1	1	2	7	0
Sale	0	0	5.40	2	1	0	0	(5.0	5	3	3	1	0	2	10	0
Red Sox	4	1	2.55	5	5	0	0			3.0	34	16	15	6	1	17	56	1
Dodgers	1	4	4.85	5	5	0	0	(5 0	2.0	42	28	28	8	1	21	53	2

2021 Wild Card Game

(Red Sox 1, Yankees 0)

Wild Card Game

at BOSTON (Night) | Tuesday, October 5

H 6 7 **E** 0 0 0 0 1 2 0 x 0 0 0 2 0 1 0 0 1 0 0 1 Boston

COLE (L), Holmes (3), Severino (5), Loaisiga (6), Green (7), and Higashioka, Sánchez (8) EOWALDI (W), Brasier (6), Houck (7), Robles (8), Whitlock (9), and Plawecki, Vázquez (7) HR—Rizzo (1), Stanton (1), Bogaerts (1), Schwarber (1) T—3:13; A—38,324

2021 Wild Card Game Statistics

Batter	AVG	G	AB	R	н	2B	3B	HR	RBI	GW	SH	SF	НВ	BB	SO	SB	CS	Е
Arroyo	.000	1	3	0	0	0	0	0	0	0	0	0	0	0	1	0	0	0
Bogaerts	.500	1	2	2	1	0	0	1	2	1	0	0	0	2	1	0	0	0
Dalbec	.000	1	4	0	0	0	0	0	0	0	0	0	0	0	2	0	0	0
Devers	.000	1	2	1	0	0	0	0	0	0	0	0	0	2	1	0	0	0
Hernández	.333	1	3	1	1	0	0	0	0	0	0	0	0	1	0	0	0	0
Plawecki	.500	1	2	0	1	1	0	0	0	0	0	0	0	0	0	0	0	0
Renfroe	.333	1	3	0	1	0	0	0	0	0	0	0	0	1	2	0	0	0
Schwarber	.333	1	3	2	1	0	0	1	1	0	0	0	0	1	0	0	0	0
Shaw	.000	1	1	0	0	0	0	0	0	0	0	0	0	0	1	0	0	0
Vázguez	.000	1	1	0	0	0	0	0	0	0	0	0	0	0	1	0	0	0
Verdugo	.500	1	4	0	2	1	0	0	3	0	0	0	0	0	0	0	0	0
Red Sox	.250	1	28	6	7	2	0	2	6	1	0	0	0	7	9	0	0	0
Yankees	.188	1	32	2	6	0	0	2	2	0	0	0	0	0	11	0	0	0
Pitcher	w	L	ERA	G	GS	CG	SH	o s	v i	IP	н	R	ER	HR	НВ	ВВ	so	WP
Brasier	0	0	0.00	1	0	0	0	() ().2	1	0	0	0	0	0	0	0
Eovaldi	1	0	1.69	1	1	0	0	() 5	5.1	4	1	1	1	0	0	8	0
Houck	0	0	0.00	1	0	0	0	(0 1	.0	0	0	0	0	0	0	2	0
Robles	0	0	0.00	1	0	0	0	(0 1	.0	0	0	0	0	0	0	1	0
Whitlock	0	0	9.00	1	0	0	0	() 1	.0	1	1	1	1	0	0	0	0
Red Sox	1	0	2.00	1	1	0	0	(9	0.0	6	2	2	2	0	0	11	0
Yankees	0	1	6.75	1	1	0	0	(0 8	.0	7	6	6	2	0	7	9	0

2021 American League Division Series

(Red Sox 3, Rays 1)

Game 1

Gaille I				
at TAMPA	BAY	(Night)	Thursday,	October 7

R **H** 9 Ε 0 Roston 0 0 0 0 0 0 0 0 0 0 2 0 1 0 1 Õ 1 0 Tampa Bay

RODRIGUEZ (L), Richards (2), Pivetta (3), Taylor (7), Ottavino (8) and Vázquez MCCLANAHAN (W), Chargois (6), Robertson (7), Feyereisen (8) and Zunino HR—Cruz (1), Arozarena (1) T—3-06; A—27,419

Game 2 at TAMPA BAY (Night) | Friday, October 8

Boston 2 0 2 0 4 0 1 2 3 14 20 0 Tampa Bay 5 0 0 0 0 1 0 0 0 6 8 0

Sale, HOUCK (2-W), Brasier (7), Robles (8), Barnes (9) and Vázquez Baz, McHUGH (3-1), Wisler (5), Robertson (6), Wacha (7), Chargois (9) and Zunino HR—Bogaerts (1), Verdugo (1), Hernández (1), Martinez (1), Devers (1), Luplow (1), Choi (1)

T-3:56; A-37,616

Game 3

at BOSTON (Day) | Sunday, October 10

Tampa Bay 2 0 0 0 0 0 0 2 0 0 0 0 0 4 10 0 Boston 1 0 2 0 1 0 0 0 0 0 2 6 15 1

н

Rasmussen, Fleming (3), Kittredge (3), Fairbanks (5), Feyereisen (6), Wisler (7), Chargois (8), Robertson (10), PATINO (12-L) and Zunino Evoladi, Taylor (6), Brasier (6), Davis (7), Robles (8), Whitlock (8), PIVETTA (10-W) and Plawecki, Vázquez (7)

HR—Meadows (1), Franco (1), Schwarber (1), Hernández (2), Vázquez (1) T—5:14; A—37,224

Game 4

at BOSTON (Night) | Monday, October 11

R H E
Tampa Bay 0 0 0 0 1 2 0 2 0 5 7 1
Boston 0 0 5 0 0 0 0 1 6 12 0

McHugh, McClanahan (3), Chargois (3), Kittredge (4), Patiño (6), Fleming (7), Fairbanks (7), FEYEREISEN (9-L) and Zunino Rodriguez, Houck (6), Taylor (7), Brasier (8), WHITLOCK (8-W) and Vázquez

HR—Franco (2), Devers (2)

T—3:25; A—38,447

2021 American League Division Series Statistics

2021 Americ																		
Batter	AVG	G	AB	R	н	2B	3B	HR I	RBI (GW	SH	SF	HB	BB	so	SB	CS	E
Arroyo	.313	4	16	1	5	1	0	0	0	0	1	0	0	0	2	0	0	0
Bogaerts	.333	4	18	3	6	0	0	1	2	0	0	0	0	1	3	0	0	0
Dalbec	.000	4	6	0	0	0	0	0	0	0	0	0	0	0	2	0	0	0
Devers	.333	4	18	3	6	0	0	2	6	0	0	0	0	2	5	0	0	0
Hernández	.450	4	20	4	9	3	0	2	6	1	0	1	0	0	2	0	0	0
Martinez	.467	3	15	1	7	1	0	1	4	1	0	0	0	0	1	0	0	0
Plawecki	.000	1	2	0	0	0	0	0	0	0	0	0	0	0	0	0	0	0
Renfroe	.294	4	17	2	5	1	0	0	0	0	0	0	0	2	2	0	0	0
Santana	.000	2	0	2	0	0	0	0	0	0	0	0	0	0	0	0	0	0
Schwarber	.313	4	16	4	5	0	0	1	1	0	0	0	0	2	4	1	0	1
Shaw	1.000	1	1	0	1	0	0	0	0	0	0	0	0	0	0	0	0	0
Vázquez	.375	4	16	3	6	0	0	1	4	1	1	0	0	0	3	0	0	0
Verdugo	.316	4	19	3	6	1	0	1	3	0	0	0	0	0	2	0	0	0
Red Sox	.341	4	164	26	56	7	0	9	26	3	2	1	0	7	26	1	0	1
Rays	.211	4	147	20	31	10	0	7	19	1	0	0	0	11	46	2	1	2
Pitcher	w	L	ERA	G	GS	CG	SHO	o sv	IP	н		R	ER	HR	НВ	ВВ	so	WP
Pitcher Barnes	W 0	L 0	0.00	G 1	GS 0	CG	SH 0	sv 0	1.0	H 1	()	0	HR 0	HB 0	BB 2	SO	WP 0
		_	0.00 9.00								(
Barnes Brasier Davis	0	0	0.00 9.00 0.00	1	0	0	0	0	1.0 2.0 0.1	1 3) 2)	0 2 0	0 0 0	0	2	1	0
Barnes Brasier Davis Eovaldi	0	0	0.00 9.00 0.00 3.60	1	0 0 0 1	0	0	0	1.0 2.0 0.1 5.0	1 3 0 3		0 2 0 2	0 2 0 2	0 0 0 1	0	2	1 4	0
Barnes Brasier Davis Eovaldi Houck	0 0 0	0 0	0.00 9.00 0.00 3.60 3.00	1	0 0 0	0 0 0	0 0 0	0 0 0	1.0 2.0 0.1	1 3) 2)	0 2 0 2 2	0 0 0 1 2	0 0 0	2	1 4 0	0 0 0
Barnes Brasier Davis Eovaldi	0 0 0	0 0 0	0.00 9.00 0.00 3.60 3.00 0.00	1 3 1 1	0 0 0 1	0 0 0 0	0 0 0 0	0 0 0 0	1.0 2.0 0.1 5.0 6.0 1.0	1 3 0 3		0 2 0 2	0 2 0 2 2 0	0 0 0 1 2	0 0 0	2 0 1	1 4 0 8 6	0 0 0
Barnes Brasier Davis Eovaldi Houck Ottavino Pivetta	0 0 0 0	0 0 0 0	0.00 9.00 0.00 3.60 3.00 0.00 3.12	1 3 1 1 2	0 0 0 1 0	0 0 0 0	0 0 0 0	0 0 0 0	1.0 2.0 0.1 5.0 6.0	1 3 0 3 3		0 2 0 2 2	0 2 0 2 2 0 3	0 0 0 1 2	0 0 0 0	2 0 1 1 0	1 4 0 8 6	0 0 0 0
Barnes Brasier Davis Eovaldi Houck Ottavino Pivetta Richards	0 0 0 0	0 0 0 0 0	0.00 9.00 0.00 3.60 3.00 0.00 3.12 0.00	1 3 1 1 2 1	0 0 0 1 0	0 0 0 0 0	0 0 0 0 0	0 0 0 0 0	1.0 2.0 0.1 5.0 6.0 1.0 8.2 0.1	1 3 0 3 3 0		0 2 0 2 2 2	0 2 0 2 2 0 3 0	0 0 0 1 2	0 0 0 0 0	2 0 1 1 0 0	1 4 0 8 6	0 0 0 0 0
Barnes Brasier Davis Eovaldi Houck Ottavino Pivetta Richards Robles	0 0 0 0 1 0	0 0 0 0 0 0 0	0.00 9.00 0.00 3.60 3.00 0.00 3.12 0.00 10.80	1 3 1 1 2 1	0 0 0 1 0 0 0	0 0 0 0 0 0	0 0 0 0 0 0	0 0 0 0 0 0	1.0 2.0 0.1 5.0 6.0 1.0 8.2 0.1	1 3 0 3 3 0 7 0 4) 2 2 2 2 3 3 0	0 2 0 2 2 2 0 3 0 2	0 0 0 1 2 0 2 0	0 0 0 0 0 0	2 0 1 1 0 0 3	1 4 0 8 6 0 11 0 3	0 0 0 0 0 0
Barnes Brasier Davis Eovaldi Houck Ottavino Pivetta Richards Robles Rodriguez	0 0 0 0 1 0 1	0 0 0 0 0 0	0.00 9.00 0.00 3.60 3.00 0.00 3.12 0.00 10.80 5.40	1 3 1 1 2 1 2	0 0 0 1 0 0 0	0 0 0 0 0 0	0 0 0 0 0 0	0 0 0 0 0 0	1.0 2.0 0.1 5.0 6.0 1.0 8.2 0.1 1.2 6.2	1 3 0 3 3 3 0 7		0 2 0 2 2 2 0 3 3 0	0 2 0 2 2 0 3 0 2 4	0 0 1 2 0 2	0 0 0 0 0 0	2 0 1 1 0 0 3 0	1 4 0 8 6 0 11	0 0 0 0 0 0
Barnes Brasier Davis Eovaldi Houck Ottavino Pivetta Richards Robles Rodriguez Sale	0 0 0 0 1 0 1 0	0 0 0 0 0 0	0.00 9.00 0.00 3.60 3.00 0.00 3.12 0.00 10.80 5.40 45.00	1 3 1 1 2 1 2 1 2	0 0 0 1 0 0 0 0 0 0 2 1	0 0 0 0 0 0 0	0 0 0 0 0 0 0	0 0 0 0 0 0 0	1.0 2.0 0.1 5.0 6.0 1.0 8.2 0.1 1.2 6.2	1 3 0 3 3 0 7 0 4) 2 2 2 2 3 3 0	0 2 0 2 2 0 3 0 2 4 5	0 0 0 1 2 0 2 0	0 0 0 0 0 0 0	2 0 1 1 0 0 0 3 0	1 4 0 8 6 0 11 0 3	0 0 0 0 0 0 0
Barnes Brasier Davis Eovaldi Houck Ottavino Pivetta Richards Robles Rodriguez Sale Taylor	0 0 0 0 1 0 1 0	0 0 0 0 0 0 0 0	0.00 9.00 0.00 3.60 3.00 0.00 3.12 0.00 10.80 5.40	1 3 1 1 2 1 2 1 2 2 2	0 0 0 1 0 0 0 0 0	0 0 0 0 0 0 0 0	0 0 0 0 0 0 0 0	0 0 0 0 0 0 0	1.0 2.0 0.1 5.0 6.0 1.0 8.2 0.1 1.2 6.2 1.0 2.0	1 3 0 3 3 0 7 0 4 5		0 2 0 2 2 2 0 3 3 0	0 2 0 2 2 0 3 0 2 4	0 0 1 2 0 2 0 1 0	0 0 0 0 0 0 0 0	2 0 1 1 0 0 0 3 0	1 4 0 8 6 0 11 0 3 7	0 0 0 0 0 0 0
Barnes Brasier Davis Eovaldi Houck Ottavino Pivetta Richards Robles Rodriguez Sale Taylor Whitlock	0 0 0 0 1 0 1 0 0 0	0 0 0 0 0 0 0 0 0	0.00 9.00 0.00 3.60 3.00 0.00 3.12 0.00 10.80 5.40 45.00 0.00	1 3 1 1 2 1 2 1 2 2 1 2	0 0 0 1 0 0 0 0 0 0 2 1	0 0 0 0 0 0 0 0	0 0 0 0 0 0 0 0	0 0 0 0 0 0 0 0	1.0 2.0 0.1 5.0 6.0 1.0 8.2 0.1 1.2 6.2 1.0 2.0 3.1	1 3 0 3 3 0 7 0 4 5 4 1 0		0 2 2 2 2 2 3 3 0 2 4 5 0	0 2 0 2 2 0 3 0 2 4 5 0	0 0 1 2 0 2 0 1 0	0 0 0 0 0 0 0 0 0	2 0 1 1 0 0 0 3 0 0 2 1	1 4 0 8 6 0 11 0 3 7 2	0 0 0 0 0 0 0 0
Barnes Brasier Davis Eovaldi Houck Ottavino Pivetta Richards Robles Rodriguez Sale Taylor	0 0 0 0 1 0 1 0 0 0	0 0 0 0 0 0 0 0 0	0.00 9.00 0.00 3.60 3.00 0.00 3.12 0.00 10.80 5.40 45.00 0.00	1 3 1 1 2 1 2 1 2 2 1 2 1 3	0 0 0 1 0 0 0 0 0 0 2 1 0	0 0 0 0 0 0 0 0 0	0 0 0 0 0 0 0 0 0	0 0 0 0 0 0 0 0 0	1.0 2.0 0.1 5.0 6.0 1.0 8.2 0.1 1.2 6.2 1.0 2.0	1 3 0 3 3 0 7 0 4 5 4	(; ; ; ; ;	0 2 2 2 2 3 3 0 2 4 5 0	0 2 0 2 2 0 3 0 2 4 5	0 0 0 1 2 0 2 0 1 0 1	0 0 0 0 0 0 0 0 0	2 0 1 1 0 0 0 3 0 0 2 1	1 4 0 8 6 0 11 0 3 7 2	0 0 0 0 0 0 0 0

Red Sox Postseason Recaps, Continued

2021 American League Championship Series

(Astros 4, Red Sox 2)

Game 1

at HOUSTON	(Night)	Friday,	October	15

н 0 0 3 0 0 0 0 0 1 4 10 0 **Roston** 1 0 0 0 0 Houston 1 1

Sale, Ottavino (3), Taylor (5), Brasier (5), Houck (6), ROBLES (7-L), Sawamura (8), Pérez (8) and Vazquez, Plawecki (8)

Valdez, Y. García (3), Javier (4), Maton (6), Raley (7), STANEK (7-W), Graveman (8), Pressly (9-SV) and Maldonado

HR-Hernández 2 (2), Altuve (1), Correa (1)

T-4:07; A-40,534

at HOUSTON (Day) | Saturday, October 16

Ε Boston 1 1 0 0 0 0 11 n 0 0 0 Houston 3 0 0 0 0 0

EOVALDI (W), Ottavino (6), Whitlock (7), Hernandez (9), Brasier (9) and Plawecki,

L. GARCÍA (L), Odorizzi (2), Taylor (6), Y. García (7), Stanek (9) and Maldonado, Castro (8)

HR-Martinez (1), Devers (1), Hernández (3), Gurriel (1), Castro (1) T-4:08: A-41.476

Game 3

at BOSTO	N (Ni	aht)	Mond	lav.								
	•		•							R	Н	Ε	
Houston	0	0	0	3	0	0	0	0	0	3	5	2	
Boston	0	6	3	0	0	2	0	1	х	12	11	0	

URQUIDY (L), Y. García (2), Taylor (4), Raley (5), Maton (6), Stanek (8) and Maldonado, Castro (7)

RODRIGUEZ (W), Robles (7), Pérez (8), Sawamura (9) and Vázquez HR-Tucker (1), Schwarber (1), Arroyo (1), Martinez (2), Devers (2) T-3:16; A-37,603

Game 4

F

at BOSTON (Night) | Tuesday, October 19 Ε 0 0 n 7 12

9 2 0 0 0 0 0 0 0 0 Boston

Maldonado, Castro (7) Pivetta, Taylor (6), Ottavino (6), Whitlock (7), EOVALDI (9-L), Pérez (9) and Vázquez HR—Bregman (1), Altuve (2), Bogaerts (1) T-4:04; A-38,010

Greinke, Raley (2), Javier (3), Maton (6), GRAVEMAN (7-W), Pressly (9) and

Game 5

at BOSTO	N (Ni	ght) \	Nedn	iesc	day, (Octol	ber	20			
						•				R	н	Ε
Houston	0	1	0	0	0	5	1	0	2	9	11	0
Dastan	0	^	^		^	0	- 1	^	0	- 1	2	2

VALDEZ (W), Stanek (9) and Maldonado

SALE (L), Brasier (6), Robles (7), Hernandez (7), Sawamura (8), Pérez (9) and Vázquez HR-Alvarez (1), Devers (3)

T-3:32: A-37.599

Game 6

at HOUSTON (Night) | Friday, October 22

										ĸ	п	_
Boston	0	0	0	0	0	0	0	0	0	0	2	0
Houston	1	0	0	0	0	1	0	3	Х	5	10	0

EOVALDI (L), Taylor (5), Houck (6), Ottavino (8) and Plawecki, Vázquez (6) L. GARCÍA (W), Maton (6), Graveman (7), Stanek (8), Pressly (9) and Maldonado HR—Tucker (2)

T-3:28; A-42,718

2021 American League Championship Series Statistics

Batter	AVG	G	AB	R	н	2B	3B	HR	RBI	GW	SH	SF	HB	BB	SO	SB	CS	E
Arroyo	.211	6	19	3	4	0	1	1	3	0	1	0	0	0	4	0	0	0
Bogaerts	.192	6	26	2	5	2	0	1	2	0	0	0	0	2	10	0	0	0
Dalbec	.000	3	2	0	0	0	0	0	0	0	0	0	0	0	1	0	0	0
Devers	.292	6	24	7	7	0	0	3	6	0	0	0	0	3	2	0	0	1
Hernández	.385	6	26	4	10	1	1	3	3	0	0	0	1	0	4	0	0	0
Martinez	.235	6	17	3	4	1	0	2	6	1	0	0	1	5	9	0	0	0
Plawecki	.000	3	3	1	0	0	0	0	0	0	0	0	0	1	0	0	0	0
Renfroe	.063	6	16	2	1	1	0	0	1	0	0	0	0	4	8	1	0	0
Santana	.000	3	3	0	0	0	0	0	0	0	0	0	0	0	3	0	0	0
Schwarber	.120	6	25	2	3	1	0	1	4	0	0	0	0	2	7	0	0	1
Shaw	.000	3	3	0	0	0	0	0	0	0	0	0	0	0	2	0	0	0
Vázquez	.200	6	15	2	3	1	0	0	2	1	0	0	0	1	3	0	0	0
Verdugo	.263	6	19	2	5	1	0	0	0	0	0	0	0	5	1	1	1	0
Red Sox	.212	6	198	28	42	8		11	27	2	1	0	2	23	54	2	1	4
Astros	.277	6	206	36	57	7	1	9	34	4	0	2	3	18	43	2	0	4
Player	W	L	ERA	G	GS	CG	SHO	SV	IP	- 1	Н	R	ER	HR	HB	BB	SO	WP
Brasier	W 0	L 0	ERA 13.50	G 3	GS 0	CG	SHO 0	SV 0	IP 1.1			R 2	ER 2	HR 0	HB 0	BB 0	SO	WP 0
Brasier Eovaldi			13.50 6.97						1.1 10.	1 1	4	2 8	2	0			1 9	
Brasier Eovaldi Hernandez		0	13.50 6.97 13.50	3	0	0	0	0	1.1 10. 1.1	1 1 1 :	4	2	2	0	0	0	1 9 3	0
Brasier Eovaldi Hernandez Houck	0 1	0 2	13.50 6.97 13.50 10.80	3	0	0	0	0	1.1 10. 1.1 3.1	1 1 1 :	4 2	2 8	2	0	0	0	1 9 3 2	0
Brasier Eovaldi Hernandez Houck Ottavino	0 1 0	0 2 0	13.50 6.97 13.50 10.80 3.00	3 3 2	0 2 0	0 0 0	0 0 0	0 0 0	1.1 10. 1.1 3.1 3.0	1 1	4 2 2 4 3	2 8 2 4 1	2 8 2	0 0 2 1	0	0 4 1	1 9 3	0 0 0
Brasier Eovaldi Hernandez Houck Ottavino Pérez	0 1 0 0	0 2 0 0 0	13.50 6.97 13.50 10.80 3.00 12.00	3 3 2 2	0 2 0 0 0	0 0 0 0 0	0 0 0 0	0 0 0 0 0	1.1 10. 1.1 3.1 3.0 3.0	1 1	4 2 2 4 3 6	2 8 2	2 8 2	0 0 2 1	0 0 0 1 0	0 4 1 0 0 4	1 9 3 2 3 0	0 0 0
Brasier Eovaldi Hernandez Houck Ottavino Pérez Pivetta	0 1 0 0	0 2 0 0	13.50 6.97 13.50 10.80 3.00 12.00 1.80	3 2 2 4 4	0 2 0 0 0 0	0 0 0 0 0 0	0 0 0 0 0 0	0 0 0 0 0	1.1 10.1 1.1 3.1 3.0 3.0 5.0	1 1 1	4 2 2 4 3 6 2	2 8 2 4 1 5	2 8 2 4 1	0 0 2 1	0 0 0 1 0 0	0 4 1 0 0	1 9 3 2 3	0 0 0 0
Brasier Eovaldi Hernandez Houck Ottavino Pérez Pivetta Robles	0 1 0 0	0 2 0 0 0	13.50 6.97 13.50 10.80 3.00 12.00 1.80 3.38	3 3 2 2 4	0 2 0 0 0	0 0 0 0 0 0	0 0 0 0 0	0 0 0 0 0	1.1 10. 1.1 3.1 3.0 3.0 5.0 2.2	1 1	4 2 2 4 3 6 2 3	2 8 2 4 1 5 1	2 8 2 4 1 4 1	0 0 2 1	0 0 0 1 0	0 4 1 0 0 4	1 9 3 2 3 0 3 1	0 0 0 0
Brasier Eovaldi Hernandez Houck Ottavino Pérez Pivetta Robles Rodriguez	0 1 0 0	0 2 0 0 0 0 0 0	13.50 6.97 13.50 10.80 3.00 12.00 1.80 3.38 4.50	3 3 2 2 4 4 1 3	0 2 0 0 0 0 1 0	0 0 0 0 0 0 0	0 0 0 0 0 0 0	0 0 0 0 0 0 0	1.1 10. 1.1 3.1 3.0 3.0 5.0 2.2 6.0	11 11 11 11 11 11 11 11 11 11 11 11 11	4 2 2 4 3 6 2 3 5	2 8 2 4 1 5 1 2 3	2 8 2 4 1 4 1 1 3	0 0 2 1 1 0 1 1	0 0 0 1 0 0	0 4 1 0 0 4 2 1	1 9 3 2 3 0 3 1 7	0 0 0 0 0 0
Brasier Eovaldi Hernandez Houck Ottavino Pérez Pivetta Robles Rodriguez Sale	0 1 0 0	0 2 0 0 0 0 0 1	13.50 6.97 13.50 10.80 3.00 12.00 1.80 3.38 4.50 3.38	3 3 2 2 4 4 1 3 1 2	0 2 0 0 0 0 1 0 1 2	0 0 0 0 0 0 0 0	0 0 0 0 0 0	0 0 0 0 0 0	1.1 10. 1.1 3.1 3.0 3.0 5.0 2.2 6.0		4 2 2 4 3 6 2 3 5	2 8 2 4 1 5 1	2 8 2 4 1 4 1	0 0 2 1 1 0 1 1 1	0 0 0 1 0 0 0	0 4 1 0 0 4 2 1 0 3	1 9 3 2 3 0 3 1 7	0 0 0 0 0 0 1
Brasier Eovaldi Hernandez Houck Ottavino Pérez Pivetta Robles Rodriguez Sale Sawamura	0 1 0 0 0 0 0 0 0	0 2 0 0 0 0 0 1 0	13.50 6.97 13.50 10.80 3.00 12.00 1.80 3.38 4.50 3.38 4.50	3 3 2 2 4 4 1 3 1 2 3	0 2 0 0 0 0 1 0 1 2	0 0 0 0 0 0 0 0	0 0 0 0 0 0 0 0	0 0 0 0 0 0 0	1.1 10. 1.1 3.1 3.0 5.0 2.2 6.0 2.0		4 2 2 4 3 6 6 2 3 5 8	2 8 2 4 1 5 1 2 3	2 8 2 4 1 4 1 1 3	0 0 2 1 1 0 1 1 1 1	0 0 0 1 0 0 0 0 0	0 4 1 0 0 4 2 1 0 3 2	1 9 3 2 3 0 3 1 7 9 2	0 0 0 0 0 0 1 0 0
Brasier Eovaldi Hernandez Houck Ottavino Pérez Pivetta Robles Rodriguez Sale Sawamura Taylor	0 1 0 0 0 0 0 0 0	0 2 0 0 0 0 0 1 0 1	13.50 6.97 13.50 10.80 3.00 12.00 1.80 3.38 4.50 3.38 4.50 4.50	3 3 2 2 4 4 1 3 1 2 3 3	0 2 0 0 0 0 1 0 1 2 0	0 0 0 0 0 0 0 0 0	0 0 0 0 0 0 0 0 0	0 0 0 0 0 0 0 0	1.1 10. 1.1 3.1 3.0 5.0 2.2 6.0 8.0 2.0		4 2 2 4 3 6 6 2 3 5 8 8 2	2 8 2 4 1 5 1 2 3 5 1	2 8 2 4 1 4 1 1 3 3 1	0 0 2 1 1 0 1 1 1 1 0 0	0 0 0 1 0 0 0 0 0 0	0 4 1 0 0 4 2 1 0 3 2	1 9 3 2 3 0 3 1 7 9 2	0 0 0 0 0 0 1 0 0 1 1
Brasier Eovaldi Hernandez Houck Ottavino Pérez Pivetta Robles Rodriguez Sale Sawamura Taylor Whitlock	0 1 0 0 0 0 0 0 0 0 0	0 2 0 0 0 0 0 1 0 1 0	13.50 6.97 13.50 10.80 3.00 12.00 1.80 3.38 4.50 3.38 4.50 4.50 2.25	3 3 2 2 4 4 1 3 1 2 3 3	0 2 0 0 0 0 1 0 1 2 0 0	0 0 0 0 0 0 0 0 0 0	0 0 0 0 0 0 0 0 0	0 0 0 0 0 0 0 0	1.1 10. 1.1 3.1 3.0 5.0 2.2 6.0 8.0 2.0 4.0		4 2 2 4 3 6 2 3 5 8 8 2 3 3	2 8 2 4 1 5 1 2 3 5 1 1	2 8 2 4 1 4 1 1 3 3 1 1	0 0 2 1 1 0 1 1 1 1 0 0 1	0 0 0 1 0 0 0 0 0 0 1 1 0	0 4 1 0 0 4 2 1 0 3 2 0	1 9 3 2 3 0 3 1 7 9 2 1 2	0 0 0 0 0 0 1 0 0 1 1 0
Brasier Eovaldi Hernandez Houck Ottavino Pérez Pivetta Robles Rodriguez Sale Sawamura Taylor	0 1 0 0 0 0 0 0 0	0 2 0 0 0 0 0 1 0 1	13.50 6.97 13.50 10.80 3.00 12.00 1.80 3.38 4.50 3.38 4.50 4.50	3 3 2 2 4 4 1 3 1 2 3 3	0 2 0 0 0 0 1 0 1 2 0	0 0 0 0 0 0 0 0 0	0 0 0 0 0 0 0 0 0	0 0 0 0 0 0 0 0	1.1 10. 1.1 3.1 3.0 5.0 2.2 6.0 8.0 2.0		4 2 2 4 4 3 6 6 2 3 5 5 8 8 2 2 3 3 3 3 3 3 3 5 7	2 8 2 4 1 5 1 2 3 5 1	2 8 2 4 1 4 1 1 3 3 1	0 0 2 1 1 0 1 1 1 1 0 0	0 0 0 1 0 0 0 0 0 0	0 4 1 0 0 4 2 1 0 3 2	1 9 3 2 3 0 3 1 7 9 2	0 0 0 0 0 0 1 0 0 1 1

MAJOR LEAGUE BASEBALL 2022 IMPORTANT DATES CALENDAR

JANUARY

Beginning of the 2021 - 2022 International Signing Period

MARCH

- Ratification of new Collective Bargaining Agreement Transaction Freeze Lifted
- The voluntary date on which all players on a Major League roster may be invited to Spring Training workouts
 - First date Clubs may ask for waivers
 - First date players maybe placed on the 60-day Injured List
 - First date weekend waivers will be processed; continues through end of season
- Mandatory date all players must report to report to Spring Training
- First date Clubs may ask waivers on selected Rule 5 or draft-excluded players First date to renew Major League contracts (through March 23)
- Anticipated start of spring training games among Major League Clubs
- First date Clubs may assign draft-excluded players
- Opening of the 2022 2023 International Player Registration Period
- Salary arbitration exchange date Last date to renew Major League contracts
- Last date to request UR Waivers to owe 30 days' termination pay (before 2 pm ET)
- 27 UR Waivers requested today thru 4/4, Club will owe player 45 days' termination pay
- Last date to assign an injured player to a Minor League club, if applicable Last date a XX(B) player signed to a Minor League UPC qualifies for opt-outs

APRIL

- XX(B) player may require release if not agreement to add to 26-man roster
- The earliest date that a Club may backdate a placement on the 7-day Injured List
 - The earliest date that a Club may backdate a placement on the 10-day Injured List Last date to request UR Waivers to owe 45 days' termination pay (before 2 pm ET)
- Official opening of 2022 Season rosters reduced to 28 by 12:00 pm ET Noon
- 10 First date 7-day Injured List players may be reinstated, if applicable
 - First date 10-day Injured List players may be reinstated, if applicable
- First date optioned position players (or pitchers, if applicable) may be recalled
- First date 15-day Injured List players may be reinstated, if applicable
- First date optioned pitchers may be recalled, if applicable

MAY

- XX(B) player may require release if not added to Active roster
- Rosters reduced to 26 / 13 pitchers by 12:00 pm ET Noon
- Pitchers now placed on 15-day Injured List and if optioned, require 15 days before a recall Begin counting optional assignments toward limit of 5
- Earliest date Clubs may re-sign Major League players they released after August 31, 2021

- XX(B) player may require release if not added to 26-man roster
- First date that players on the 60-day Injured List may be reinstated, if permissible
- First date Clubs may trade a XX(B) player without his consent

JULY

- Start of the Closed Period First-Year Player Draft
- Rule 4 Draft, Los Angeles, CA
- All-Start Game Dodger Stadium, Los Angeles, CA

AUGUST

- Signing deadline for Rule 4 drafted players 5:00 pm ET
- Trade Deadline 6:00 nm FT
- Last date to select player to avoid draft-excluded status
- Unconditional Release waivers must be requested by 2:00 pm ET to avoid May 15, 2023 signing restriction
- Post-season eligibility lists are established at 11:59 pm ET

SEPTEMBER

- Active Major League player limit increased from 26 to 28 and 14 pitchers
- Players optioned today through end of season accrue MLS while optioned
- Last date to trade any Minor League UPC until end of championship season at 12pm ET - Noon

OCTOBER

- Last weekend date waivers will be processed until next spring training
- Last day of the 2022 championship season
- All players on optional assignment must be recalled All players on the 7-day, 10-day and 15-day Injured Lists must be reinstated Minor Leggue UPC's may now be traded between Major Leggue Clubs Injured players now may be assigned to the Minor Leagues until November 15,
- 6-15+ Article XX(D) Free Agency period. 48 hours following last game for post-season teams

TBD DATES (Based on the end of the World Series)

Eligible XX(B) players become free agents (start of the Quiet Period) First date players may be traded between Major League Clubs

4th Day After Last date to request waivers on draft-excluded players until next spring

5th Day After Last date to outright potential Minor League free agent without Major Leggue contract, if applicable Last date for former Club to tender qualifying offer to XX(B) players, if applicable

Domestic Minor League Player Limit Increases to 190 Players Minor League players become free agents at 5:00 pm ET, if applicable

End of the Quiet Period (XX(B) player can negotiate and sign with any Club)

NOVEMBER

- Deadline for the 2022-2023 International Player Registration Period Last date to ask Outright Waivers on an injured player, if permissible
- Last date to outright an injured player to the Minor Leagues, if applicable XX(B) players decide to accept qualifying offer from former Club by 4:00 pm ET, if applicable
 - Reserve lists for all Major and Minor League levels filed by 6:00 pm ET
- Tender deadline
- 30 Last date to request outright waivers to assign player prior to Rule 5 Draft

DECEMBER

- Release of the 2022 2023 Registered Players List
- Last date to outright a player prior to the Rule 5 Draft
- Major Legaue Rule 5 Draft Winter Meetings, San Diego, CA
- End of 2021 2022 International Signing Period

THESE DATES WILL BE USED UNLESS OTHERWISE NOTIFIED



PLAYER DEVELOPMENT

Triston Casas split the 2021 season between Double-A Portland and Triple-A Worcester, recording a .394 on-base percentage with 14 home runs in 86 games.

Player Development Staff

Raquel Ferreira, Executive Vice President/Assistant General Manager - See Page 27



Brian Abraham, Director, Player Development

Brian begins his 2nd season as Director, Player Development after 2 seasons as Director, Minor League Operations (2019-20) and 4 seasons as Assistant Director, Player Development (2015-18). A native of Worcester, MA, he also spent 2013-14 with the Red Sox as a Major League Staff Assistant and bullpen catcher. Prior to joining the organization, the Holy Cross graduate and baseball player spent 6 years with the Toronto Blue Jays (2007-12), primarily working in advance scouting and video operations while traveling with the Major League team.

Brian and his wife, Natalie, live in Framingham, MA with their son, Logan, and daughter,



Chris Stasio Assistant Director, Baseball Development



Patrick McLaughlin Manager, Minor League Operations



Harry Roberson Coordinator, Player Development



Stephen Aluko Assistant, Florida Baseball Operations



Sam Denomme Minor League Assistant, Baseball Systems



Jordan Elkary Coordinator, Baseball Development



Mike Stelmach Minor League Equipment Manager



RJ Warner Minor League Assistant Equipment Manager

Scouting Staff

Eddie Romero, Executive Vice President/Assistant General Manager - See Page 28



Gus Ouattlebaum, Vice President, Scouting Development & Integration

Gus begins his 1st season as Vice President, Scouting Development & Integration after 5 seasons as Vice President, Professional Scouting (2017-21). He previously served as Director, Professional Scouting in 2016, and in 2015 he held the role of Assistant Director, Professional and International Scouting. An Andover, MA native, Gus originally joined the club in 2006 as a professional scout, and then spent 5 years as Assistant Director, Amateur Scouting from 2010-14. The Davidson College graduate began his baseball career as a player development intern for the Montreal Expos in 1998. Before coming to the Red Sox, Quattlebaum served as

a scout in the New York Yankees (1999-2003) and Baltimore Orioles (2004-06) organizations.



Mike Rikard, Vice President, Scouting

Mike was named Vice President, Scouting in September 2019 and plays a key role across all scouting departments in the organization. Prior to that promotion, he spent 3 seasons as Vice President, Amateur Scouting (2017-19) and 2 seasons as Scouting Director (2015-16). During that time, he led a staff that drafted Andrew Benintendi, Bobby Dalbec, Tanner Houck, Jarren Duran, and Triston Casas, amongst others. He previously served as a Regional and National Crosschecker (2004-12) and Scouting Coordinator (2013-14). During that time, he played a key role in the drafting of current MLB stars including Mookie Betts, Jackie Bradley Jr., Christian Vázquez, Anthony Rizzo, and Josh Reddick. Prior to that, he worked as an assistant baseball coach at Wake Forest University (1995-99) and also served

as manager of the Cape Cod League Bourne Braves in the summers of 1999 and 2000.

Mike and his wife, Amber, reside in Raleigh, NC with their children, Keaton, Emery and Culley.



Harrison Slutsky, Director, Professional Scouting

Harrison begins his 4th season as Director, Professional Scouting after 2 years as an assistant director in the same department. The Canton, MA native began his Red Sox career as a Baseball Operations intern in 2012 before spending the next 4 seasons working in Advance Scouting. He was the Advance Scouting intern in 2013; Assistant, Advance Scouting in 2014-15; and Coordinator, Advance Scouting in 2016. Prior to joining the organization, Harrison graduated from Columbia University, where he pitched on the baseball team.



Paul Toboni, Director, Amateur Scouting

Paul begins his 3rd season as Director, Amateur Scouting in 2022 after 3 seasons as Assistant Director, Amateur Scouting (2017-19). A graduate of the University of California, Berkeley, where he played baseball, he earned his MBA from the University of Notre Dame. Paul was hired by the Red Sox as an intern in baseball operations in 2015 before moving into an amateur scouting role in 2016 with the club with coverage in Texas and northern Louisiana.

Jake Bruml Coordinator, Amateur Scouting



Marcus Cuellar Manager, International Scouting



Andrew Mack Assistant Director, Professional Scouting



Alberto Mejia Assistant Director, Latin American Operations



Devin Pearson Assistant Director, Amateur Scouting



Mark Sulys Assistant, Amateur Scouting

Special Assignment Scouts



Steve Peck, Special Assignment Scout

Steve begins his 10th season as Special Assignment Scout after being named to the position in December 2012. He joined the Red Sox organization as a professional scout in 2009 after 13 years as a member of the Seattle Mariners coaching and scouting staff, including serving as an advance scout from 2004-08. He also worked with the Mariners as a minor league pitching coach (1996-2001) and as an amateur scout (2002-03).

A former right-handed pitcher, Steve spent 7 seasons in the Athletics (1988-90), Angels (1991-93), and Brewers (1994) systems.



Mark Wasinger, Special Assistant, Player Personnel

Mark enters his 8th season as Special Assistant, Player Personnel after serving as a Special Assignment Scout for the Red Sox from 2011-14. He was the club's West Crosschecker in 2009 and spent 6 years overall as a regional crosschecker and 1 year as a professional scout with Boston. He came to the Red Sox in November of 2002 after 1 year as a pro scout and 5 years as an area scout with San Diego.

Wasinger was Old Dominion University's first Division I All-American in baseball. A former Major League infielder, he played parts of 3 seasons with the Padres (1986) and Giants (1987-88).

Amateur Scouts & Territories



Paul Fryer Hitting Crosschecker



John Booher Hitting Crosschecker



Jim Robinson **National Scouting** Supervisor



Fred Petersen **National Scouting** Supervisor



Ray Fagnant Northeast



Chris Becerra Special Assistant, Amateur & International Scouting



Justin Horowitz Special Assistant, Amateur Scouting



Stephen Hargett Crosschecker



Tom Kotchman Florida Crosschecker



Dan Madsen National Crosschecker



JJ Altobelli S. California



Spencer Brown Associate Scout, N. Carolina



Lee Brvant S. Texas, S. Louisiana



Matt Davis Ohio Valley



Lane Decker AK, OK, KS, NE, SD. ND



Kirk Fredriksson N. Carolina, E. Tennessee



Todd Gold S. California



Jade Gortarez Associate Scout, S. Carolina



Josh Labandeira N. California



Brian Moehler Georgia, S. Carolina



Carl Moesche Northwest



Greg Morhardt Amateur Scout



Chris Reilly N. Texas. N. Louisiana



N. Florida



Mid Atlantic



Willie Romay S. Florida



Danny Watkins AL, MS, TN



Vaughn Williams AZ, CO, NM, UT



Alonzo Wright Upper Midwest

Player evelopmen

Part-Time Amateur Scouts & Territories



Rob English Georgia



Tim Martin Ohio Valley



Terry Sullivan Illinois

Professional Scouts



Chris Calciano Professional Scout



Jim Cuthbert Professional/Advance Scout



Nate Field Professional Scout



Blair Henry Professional Scout



Mark Kiefer Professional Scout



Steve Langone Professional Scout



Dana LeVangie Professional Scout



Matt Mahoney Professional Scout



Donovan May Professional Scout



Josh Tobias Professional Scout



Anthony Turco
Professional Scout



Kyri Washington Professional Scout



JT Watkins Professional Scout



Joseph Curtis Associate Professional Scout



Hannah Russell Associate Professional Scout

Not Pictured: **David Scrivines**, Part-time Professional Scout



Todd Claus, Co-Director, International Scouting

Todd begins his 18th season in the Red Sox organization in 2022, his 4th as Co-Director, International Scouting. He began his tenure as a manager with Single-A Sarasota in 2004 and Double-A Portland from 2005-06 before entering scouting as a major league advance scout in 2007. He also served as Latin American Coordinator and International Crosschecker from 2010-16 before being promoted to Global Scouting Supervisor in December 2016. A graduate of the University of North Florida with a degree in management, Todd spent 12 seasons in the Angels organization before joining Boston, including 3 seasons as an infielder in the club's minor league system.



Rolando Pino, Co-Director, International Scouting

Rolando was promoted to Co-Director, International Scouting in November 2018 after serving as Latin American Scouting Coordinator for 2 years and as an International Crosschecker for the previous 5 years. Prior to joining Boston, he spent 9 seasons as a scout for the Cubs (2003-09) and Pirates (2010-11). The Cuban-born Pino played parts of 9 minor league seasons with CWS (1982-87), TOR (1988), MIN (1989), ATL (1990), and MIL (1990), earning recognition by Baseball America as the best fielding shortstop in the Midwest League in 1983. He finished his playing career in the inaugural season of professional baseball in Taiwan in 1990. Pino then spent 12 years as a coach and manager for the Blue Jays, earning Manager of the Year honors with Medicine Hat in the Rookie-level Pioneer League in 1998 and with Hagerstown in the Single-A South Atlantic League in 1999.

International Scouts & Territories



Jason Karegeannes International Crosschecker



Greg Schilz International Crosschecker



Hector Rincones Venezuela Scouting Coordinator



Brett Ward Coordinator, Pacific **Rim Operations**



Manny Nanita Dominican Republic Supervisor



Jonathan Cruz Dominican Republic Asst. Supervisor



Fesar Affanis Scouting Assistant, Venezuela



Juan Carlos Calderon Dominican Republic



Alfredo Castellon Colombia



Cristobal Garibaldo Panama



Ernesto Gomez Venezuela



John Kim South Korea



Matias Laureano Dominican Republic



Won-Sang Lee South Korea



Louie Lin Taiwan



Wilder Lobo Venezuela



Kento Matsumoto Japan



Esau Medina Dominican Republic



Rafael Mendoza Nicaragua



Ramon Mora Venezuela



Jorge Moreno Venezuela



Cesar Morillo Venezuela



Rafael Motooka Brazil



Dennis Neuman Aruba/Curacao



Carlos Ocando Venezuela



Alex Requena Venezuela



Rene Saggiadi Europe



Luis Sosa Scouting Assistant, Dominican Republic



Sotero Torres Mexico



Cesar Zamora Scouting Assistant, Venezuela

Minor League Coordinators



Ryan Jackson, Field Coordinator

Ryan begins his 4th season in the Red Sox system as Minor League Field Coordinator. He played parts of 11 professional seasons in the United States from 1994-2004, reaching the majors with the Marlins (1998), Mariners (1999), and Tigers (2001-02) before finishing his playing career in the Korea Baseball Organization 12005. The Florida native served as a hitting coach with Cincinnati Reds affiliates from 2007-12 before a stint as the organization's minor league hitting coordinator from 2012-16. Ryan and his wife, Arin, have 2 sons, Jakob (19) and Luke (16).



Shawn Haviland, Senior Coordinator, Pitching

Shawn begins his 2nd season as Senior Coordinator, Pitching after serving as Pitching Coordinator, Performance in 2020 and Pitching Performance Coach in 2019. A former right-handed pitcher, the Farmington, CT native and graduate of Harvard University played 9 minor league seasons after being selected by Oakland in the 2008 June Draft, including 2 stints in the Red Sox organization with Triple-A Pawtucket in 2015 and 2017.



Anthony Iapoce, Senior Coordinator, Hitting

Anthony joins the Red Sox organization as Senior Hitting Coordinator in 2022, after spending the last 6 seasons as a Major League hitting coach with the Chicago Cubs (2019-21) and Texas Rangers (2016-18). He previously served as Special Assistant to the General Manager with the Cubs (2013-15), where he oversaw the club's minor league hitting program, after he was the Toronto Blue Jays hitting coordinator (2010-12).



Kevin Avilla, Minor League Rehab Coordinator

Kevin begins his 1st season as Minor League Rehab Coordinator after 4 seasons with the Red Sox as Minor League Physical Therapist. Prior to 2018, he served as a physical therapist and clinic director at Advance Rehabilitation and Physical Therapy in Georgia. Kevin completed both his bachelor's degree in athletic training and his doctorate in physical therapy at Northeastern University. He also completed his master's degree in exercise science at the University of Massachusetts, and has worked in athletic training and physical therapy since 2000.



Jeffrey Dolan, Minor League Strength and Conditioning Rehab Coordinator

Jeffrey begins his 1st season as Minor League Strength and Conditioning Rehab Coordinator after serving as strength and conditioning coach with Portland in 2021, his 1st season in the Red Sox organization. He previously served in a similar role with the Phoenix Suns during the 2019-2020 season. Prior to that, he worked with the baseball and women's soccer teams at the University of Illinois from 2017-19, and in the New York Yankees organization during the 2016 and 2017 seasons. He is a native of Rochester, NY and holds a master's degree in exercise science from the University of South Florida.



Darren Fenster, Infield Coordinator

Darren begins his 1st season as Infield Coordinator after 3 seasons as Outfield and Baserunning Coordinator (2019-21). Last summer at the Tokyo 2020 Olympics, Fenster served as third base coach for the Silver Medal-winning U.S. Team. Prior to his coordinating roles, he spent six years managing Portland (2018), Greenville (2014-17), and the GCL Red Sox (2013). In 2017, he led the Drive to their 1st South Atlantic League Championship and was named the league's Manager of the Year, then served on the coaching staff for the Arizona Fall League Champion Peoria Javelinas.

Darren began his affiliated coaching career as hitting coach for Greenville in 2012 following six years on the Rutgers University baseball staff as Director of Operations, assistant coach, and recruiting coordinator. He also served as an assistant for the Cape Cod Baseball League's Orleans Cardinals in 2008, helping guide the club to a league-best 25-17-2 record. As a player, Fenster was a two-time All-American shortstop for Rutgers before being selected by the Royals in the 12th round of the 2000 First-Year Player Draft.

Minor League Coordinators, Continued



Reed Gragnani, Hitting Coordinator

Reed begins his 1st season as Hitting Coordinator after 2 seasons as Assistant Hitting Coordinator, where he assisted with data and technology implementation throughout the Red Sox system. The Richmond, VA native previously served as the Red Sox' Mid-Atlantic Area Scout in 2018 and 2019, after spending the 2017 season with High-A Salem as an assistant coach. Gragnani played 4 seasons in the Red Sox minor league system (2013-16) after being selected in the 21st round of the 2013 June Draft, advancing as high as Triple-A Pawtucket in 2015.



Glenn (Goose) Gregson, Player Development Pitching Advisor

Goose begins his 21st season in the Red Sox organization and 1st as Player Development Pitching Advisor, with 2022 marking his 50th Spring Training. He spent 15 season as Boston's Latin American Pitching Advisor (2005, 2008-21), and 16 straight seasons as a pitching coach for the Gulf Coast League Red Sox. In 2019, Goose was named the Mike Coolbaugh Award recipient for longtime service in minor league baseball.

Goose also served as the Red Sox pitching coordinator (2002-04, 2006) and acted as Boston's Major League pitching coach for 6 weeks in 2003. Gregson has also worked for the Phillies (1979-81, 1999-2001), Dodgers (1988-98), and Cubs (1982-84, 1987), serving

as the Dodgers' big league pitching coach in 1998.

The Appalachian State graduate played 7 minor league seasons for the White Sox (1972-73) and Phillies (1974-78), throwing 2 no-hitters in 1972 for the Mountaineers against the Virginia Military Institute and Campbell College. He has a master's degree in sport science and administration. He and his wife, Jan, have 3 children and 8 grandchildren.



Joel Harris, Minor League Athletic Training Coordinator

Joel enters his 1st season as Minor League Athletic Training Coordinator after 3 seasons as Assistant Minor League Athletic Training Coordinator. He served as GCL Red Sox athletic trainer in 2019 and 2020, and in the fall of 2019 Joel worked with the Peoria Javelinas of the Arizona Fall League. He previously spent 2 seasons as the head athletic trainer for the Lowell Spinners after serving as an assistant athletic trainer for the club in 2016. Prior to joining the Red Sox, he was a graduate assistant athletic trainer at the University of Kentucky and has worked with both the Cape Cod Baseball League and Villanova University.

A South Strafford, VT native, Joel received his B.S. in Athletic Training from Endicott College in Beverly, MA in 2013 and his M.S. with a specialty in Athletic Training from the University of Kentucky in 2016. He currently resides in Fort Myers, FL.



Chris Mears, Pitching Coordinator

Chris begins his 3rd season as Pitching Coordinator after previously serving as a pitching crosschecker for the Red Sox from 2015-19 and as an amateur scout for the organization from 2008-15. He was selected by Seattle in the fifth round of the 1996 June Draft and made each of his 29 Major League appearances (3 starts) for Detroit in 2003.



Phil Milan, Assistant Minor League Athletic Training Coordinator

Phil returns to the Red Sox in 2022 in his 1st season as Assistant Minor League Athletic Training Coordinator after spending time in a similar capacity with the United States Air Force. He previously served as athletic trainer for the Greenville Drive (2017-18) after assisting with the Gulf Coast League Red Sox (2016). He previously served as a graduate athletic training student at Texas Tech University. During his time at Texas Tech, he worked as an athletic training intern for the Oakland Raiders (2015). Phil also served as an intern for the Kansas City Chiefs (2013) as an undergraduate while at the University of Missouri.

Minor League Coordinators, Continued



Walter Miranda, Latin American Pitching and Rehab Coordinator

Walter begins his 24th season in the Red Sox organization, his 5th as Latin American Pitching Coordinator. He previously served as pitching coach for Greenville (2007, '15-17), Lowell (2005-06, '08, '13-14), and the Gulf Coast League Red Sox (2000-04, '09-12).

Miranda joined the organization in 1999 after a 6-year playing career in the Florida Marlins system, over which he went 21-19 in 68 games (60 starts). He played baseball and basketball in his native Colombia and became the 2nd player to sign with the expansion Marlins on 1/15/92.

Walter and his wife, Nicole, live in Cape Coral, FL with their daughter, Miel.



Andrew Rigney, Minor League Physical Therapist

Andrew enters his first season as Minor League Physical Therapist, his 1st season in the Red Sox Organization. He previously served as the lead Physical Therapist and Clinic Director at the Atlanta Rehab & Performance Center.



Julio Rangel, Pitching Coordinator

Julio begins his 2nd season as Pitching Coordinator. The Panama native served as the Major League pitching coach for the Texas Rangers in 2019 and 2020 and was hired as bullpen coach for the Cincinnati Reds for the 2019 season prior to his selection by the Rangers. Following a 7-year playing career in the New York Yankees minor league system (1994-2000), Julio began his coaching career with the Tampa Yankees in 2001. He spent 11 years in the Cleveland system as a Cultural Development Coordinator (2007-08), Mental Skills Coordinator (2009-10), Lower Level Pitching Coordinator (2011-15), and Assistant Field Coordinator (2016-17). In 2018, Julio served as the San Francisco Giants'

Minor League Pitching Coordinator.

Julio and his wife, Vanessa, live in Clearwater, FL with their daughter, Alexa, and son, JC.



Kirby Retzer, Strength and Conditioning Coordinator

Kirby begins his 1st season as Strength and Conditioning Coordinator after serving as Assistant Strength and Conditioning Coordinator in 2021 and Minor League Rehab Strength and Conditioning Coach in 2020. He previously spent 6 seasons as strength and conditioning coach with the GCL Red Sox (2019), Triple-A Pawtucket (2016-18), and the Minnesota Twins' Rookie-level Gulf Coast League affiliate (2014-15). Prior to his time with the GCL Twins, Kirby completed internship programs with both current Red Sox minor league strength and conditioning coordinator Mike Roose and former Red Sox strength and conditioning consultant Mike Boyle. From 2014-15, he was an assistant on the strength and conditioning staff at his alma mater, Florida Gulf Coast

University, where he was responsible for their baseball and men's golf teams. In 2018, Kirby graduated with his MS in Kinesiology.



Ralph Treuel, Player Development Pitching Advisor

Ralph enters his 1st season as Player Development Pitching Advisor after serving as Pitching Coordinator, Logistics from 2019-2021. He spent 12 seasons as Boston's Minor League Pitching Coordinator (2007-2018), following a stint as the Major League bullpen coach in 2006. The Ohio native has 48 years of professional baseball experience, previously coaching in the Red Sox system from 1996-2005, including a brief stint as Major League pitching coach in September 2001. In 2004, Treuel managed the Gulf Coast League Red Sox to the league championship series.

Treuel was the 1999 and 2003 recipient of the Red Sox Edward F. Kenney Player Development Award. He attended Lorain County Community College. He has a daughter, Erika (37), and a son, Derik (34). Ralph and his wife, Donna, reside in Wolfeboro, NH with their son, William Henry (22).

Minor League Coordinators, Continued



Corey Wimberly, Outfield and Baserunning Coordinator

Corey enters his 1st season as Outfield and Baserunning Coordinator after serving as manager for the Portland Sea Dogs (2021), Salem Red Sox (2019-20), and Lowell Spinners (2018). He joined the Greenville Drive coaching staff in 2017, following a 12-year professional playing career (2005-16). Wimberly reached the Triple-A level from 2010-13 with the Oakland Athletics, Pittsburgh Pirates, and New York Mets affiliates.



Jose Zapata, Latin American Field Coordinator

Jose begins his 16th season as the Red Sox Latin American Field Coordinator. He doubled as manager of the Dominican Summer League Red Sox from 2007-16, leading the team to its first-ever championship in 2016. He was selected as manager of the American League DSL All-Star Team in 2009 and led the DSL Red Sox to a 44-25 mark that summer, breaking the club record for wins in a season for the 2nd straight year (43 wins in 2008). He managed the Marlins' DSL club from 2003-06.

Zapata played professionally in the Expos minor league system from 1991-93. He served as the hitting coach for the Dominican Summer League Expos from 1994-2000 and for Short-A

Vermont in 2001. He coached the Marlins' Short-A Jamestown affiliate and worked as an infield instructor in the DSL in 2002.



Lance Zawadzki, Hitting Coordinator

Lance begins his 1st season as Hitting Coordinator after serving as hitting coach for the Portland Sea Dogs (2020-21) and the Salem Red Sox (2019). The Framingham, MA native made his coaching debut with Lowell in 2018 after playing 11 professional seasons as an infielder, reaching the majors with the Padres in 2010. He was selected by San Diego in the 4th round of the 2007 June Draft out of Lee University in Cleveland, TN.

Sports Medicine and Performance



Dr. Brian Busconi, Head Minor League Physician

Dr. Brian Busconi begins his 9th season as Head Minor League Physician. An orthopedic surgeon affiliated with the UMass Memorial Medical Center, he has been involved in the care of Red Sox minor league players since 1992.



Gabriela Alfonso Minor League Sports Dietician



Jonathan Jenkins Mental Skills Coordinator



Daniel Abroms Mental Skills Coordinator



Michael Persichilli Minor League Sports Dietician Assistant



Jake Chaplin Mental Skills Coordinator



Adan Severino Latin American Mental Skills Coordinator

Player Development Consultants

Dick Berardino



Dick enters his 55th year in the Red Sox organization (1968-2022), his 19th as a player development consultant. After 8 seasons as a minor league outfielder (1958-65), he began a managerial career that spanned 21 seasons, including 2 in the Yankees organization (1966-67) and 19 in the Red Sox system (1971-85, '87-88, '97-98). He joined Boston as a coach in 1989 and served the Major League club as bullpen and 3rd base coach (1989-91), roving outfield/baserunning instructor (1992-96), assistant field coordinator (1999-2001), and spring training coordinator (2002) before assuming his current role.

A 1955 graduate of Watertown (MA) High School and a 1959 graduate of Holy Cross, Dick received the Red Sox Edward F. Kenney Player Development Award in 1998. In 2008, he was given the Judge Emil Fuchs Memorial Award by the Boston Baseball Writers for long and meritorious service to baseball.

Dwight Evans

A 3-time All-Star, 8-time Gold Glove Award-winning right fielder, and Red Sox Hall of Famer, Dwight will serve as a Red Sox player development consultant for a 19th straight year. Dwight was Boston's Major League hitting coach in 2002 after rejoining the organization as a player development consultant in 2001, specializing in minor league outfield and hitting instruction. Evans played 19 years and 2,505 games in a Sox uniform, 2nd-most in club history. He was a member of 4 AL East Championship squads (1975, 1986, 1988, 1990) and 2 AL Championship teams (1975, 1986). From 1981-90, he hit 251 homers, most in the AL, and his 605 extra-base hits in the 1980s were the most in the majors. He retired in 1991 and served as a roving minor

league instructor with the White Sox in 1993 and as the Major League hitting coach with the Rockies in 1994.



Tommy Harper

Tommy enters his 20th season as a player development consultant with the Red Sox after 3 years as the club's Major League first base, outfield, and baserunning coach. A member of the 2010 Red Sox Hall of Fame class, Harper spent 3 seasons in a Red Sox uniform (1972-74) and held the club single-season record for stolen bases in a season (54 in 1973) until 2009. He enjoyed a 15-year big league career with 8 teams, hitting .257 with 146 homers, 567 RBI and 408 stolen bases. In 1970 with Milwaukee, Harper became only the 5th player (and 1st infielder) to eclipse both 30 homers and 30 steals in the same season (31 HR, 38 SB), joining Bobby Bonds (1969), Hank Aaron (1963), Willie Mays (1956-57), and Ken Williams (1922).

Following his playing career, Tommy worked in the Yankees system before returning to Boston in the public relations department in 1979 and as the Major League first base coach and baserunning instructor from 1980-84. Before rejoining the Red Sox in 2000, he coached 10 years with the Expos, his final 7 as the hitting, baserunning, and outfield coach.



Carl Yastrzemski

Carl succeeded Ted Williams in left field as a rookie in 1961 and today still follows in his footsteps instructing young Red Sox hitters. A 3-time batting champion and 18-time All-Star, the Hall of Fame outfielder won the Triple Crown in 1967 when he led the AL in batting average (.326), home runs (44, tied), and RBI (121). He was the 1st AL player to collect 400 home runs and 3,000 hits in a career.

In 23 years with the Red Sox, Yaz earned 7 Gold Gloves and the 1967 AL MVP Award. When he retired, he ranked 1st on the all-time list for career games (3,308) and was 3rd in at-bats (11,988) and walks (1,845), 6th in total bases (5,539) and doubles (646), 7th in hits (3,419),

and 10th in RBI (1,844). In September 2013, the Red Sox erected a statue in his likeness outside Fenway Park, the 3rd statue created by the club.

Special Assignment Instructors



Jim Rice

Jim returns as a special assignment instructor in 2022, his 50th season with the Red Sox. He spent 6 years as Boston's big league hitting coach from 1995-2000 after 3 seasons as a roving minor league hitting instructor. He also appears as an analyst on NESN's broadcast team. Rice was elected to the National Baseball Hall of Fame in 2009 and was part of the Red Sox Hall of Fame's inaugural 1995 class.

The 8-time All-Star hit .298 with 382 homers, 2,452 hits, 373 doubles, and 79 triples in 2,089 games, all for the Red Sox from 1974-89. He is the only player ever to have 3 straight 35-homer, 200-hit years (1977-79). The club's No. 1 draft pick in 1971, Rice helped Boston

to the 1975 AL pennant as a rookie. In 1978, he was the American League MVP, leading the majors with 213 hits, 46 homers, 139 RBI, 15 triples, 406 total bases, and a .600 slugging percentage. He helped Boston to the AL pennant and finished 3rd in MVP voting in 1986.

Rice is the only AL player since 1937 with 400 total bases in a single season and the only player ever to lead either league outright in homers, triples and RBI. He led the AL in total bases 3 straight years (1977-79), tying for the AL record. Jim and his wife, Corine, are the parents of Chauncy Brandon and Carissa Jacinda.



Luis Tiant

Luis is a special assignment instructor once again in 2022. He rejoined the Red Sox organization in 2002 as pitching coach for Short-A Lowell. A clutch performer in 8 seasons in Boston from 1971-78, "El Tiante" compiled a 122-81 record and a 3.36 ERA for the club and was inducted into the Red Sox Hall of Fame in 1997. During Boston's 1975 pennant run, he beat Oakland with a 3-hitter in the first game of the ALCS, shut out Cincinnati in the first game of the World Series, and defeated the Reds again in Game 4 with a 163-pitch complete game. His final Red Sox outing, a 2-hitter on October 1, 1978, set up a 1-game playoff vs. the Yankees.

The Cuban-born Tiant went 229-172 with a 3.30 ERA and 2,416 strikeouts in 19 Major League seasons with the Indians (1964-69), Twins (1970), Red Sox (1971-78), Yankees (1979-80), Pirates (1981), and Angels (1982). The 3-time All-Star had 4 seasons with 20+ wins, 3 years with 200+ strikeouts, and led the AL in ERA twice and in shutouts 3 times. He served as pitching coach in the Dodgers (1992-95) and White Sox (1997) systems and was Nicaragua's pitching coach in the 1996 Olympics in Atlanta. He spent 1998-2001 as head coach for Division III Savannah (GA) College of Art and Design. Luis and his wife, Maria, have 3 children: Luis Jr., Isabel, and Daniel.

2021 MLB First-Year Player Draft

			•	
Rd.	Name	Pos.	School	Hometown
1	Marcelo Mayer	SS	Eastlake High School (CA)	Chula Vista, CA
2	Jud Fabian	CF	University of Florida	Ocala, FL
3	Tyler McDonough	2B	North Carolina State University L	iberty Township, OH
4	Elmer Rodriguez-Cruz	RHP	Leadership Christian Academy (PR)) Trujillo Alto, PR
5	Nathan Hickey	C	University of Florida	Jacksonville, FL
6	Daniel McElveny	UT	Bonita Vista High School (CA)	Chula Vista, CA
7	Wyatt Olds	RHP	University of Oklahoma	McLoud, OK
8	Hunter Dobbins	RHP	Texas Tech University	Bryan, TX
9	Tyler Miller	3B	Auburn University	Spanish Fort, AL
10	Matt Litwicki	RHP	Indiana University	Dyer, IN
11	Niko Kavadas	1B	University of Notre Dame	Granger, IN
12	Christopher Troye	RHP	University of California, Santa Barbara	Brentwood, CA
13	Zach Ehrhard	SS	Wharton High School (FL)	Thonotasassa, FL
14	Jacob Webb	RHP	Miami University (OH)	Fairborn, OH
15	Payton Green	SS	Green Hope High School (NC)	Cary, NC
16	BJ Vela	2B	Reedley College (CA)	Chico, CA
17	Luis Guerrero	RHP	Chipola College (FL)	Miami, FL
18	Phillip Sikes	OF	Texas Christian University	Paris, TX
19	Tyler Uberstine	RHP	Northwestern University M	anhattan Beach, CA
20	Josh Hood	SS	University of Pennsylvania	Vineland, NJ

Bold=signed with the club

WORCESTER RED SOX

Triple-A International League (Northeast Division) Polar Park, 122 Madison Street, Worcester, MA 01610

Red Sox Affiliate: 2021-present | Stadium (Debut / Capacity): Polar Park (2021 / 9,508) President: Dr. Charles A. Steinberg | Executive Vice President and General Manager: Dan Rea Senior Vice President of Public Relations: Bill Wanless



Chad Tracy, Manager

Chad enters his 1st season in the Red Sox organization as Worcester's manager after spending the last 7 seasons (2015-21) in the Los Angeles Angels system, including 3 as a minor league manager with Low-A Burlington (2015) and High-A Inland Empire (2016-17). He served as the Angels' minor league field coordinator from 2018-21.

Tracy's Career Managerial Record

YEAR	CLUB	LEAGUE	W	L	PCT.	DIV.	PLAYOFFS
2015	Burlington	Midwest (A)	63	76	.453	5th	
2016	Inland Empire	California (High-A)	48	92	.343	5th	
2017	Inland Empire	California (High-A)	65	75	.464	3rd	
Career	Totals (3 years)		176	243	.420		



José David Flores, Bench Coach

José enters his 1st season in the Red Sox organization with more than 20 years of experience as a coach and manager. Most recently, he spent 1 season as a first base coach for the Philadelphia Phillies (2018) and 2 as a third base coach for the Baltimore Orioles (2019-20), also serving as the infield coach for both Major League clubs. He was the infield coordinator for the Chicago Cubs from 2012-17, and currently serves as third base coach for Caguas of the Puerto Rican Winter League.



Paul Abbott, Pitching Coach

Paul enters his 3rd season as pitching coach for the Red Sox' Triple-A affiliate after serving in the same capacity for Portland (2018-19), Salem (2015-17), Greenville (2013-14), and Lowell (2011-12). He previously spent 2 seasons with the independent Golden League's Orange County Flyers, serving as manager in 2010 and as pitching coach in 2009.

A former right-handed pitcher, Abbott played 20 professional seasons from 1985-2005 and spent parts of 11 seasons in the Major Leagues with the Twins (1990-92), Indians (1993),

Mariners (1998-2002), Royals (2003), Devil Rays (2004), and Phillies (2004). He was selected by Minnesota in the 3rd round of the 1985 June Draft.

Paul lives in Fullerton, CA and has 4 children: Lance (35), Trent (34), Chloe (24), and Reese (21).



Rich Gedman, Hitting Coach

Rich enters his 8th season as the Red Sox' Triple-A hitting coach after serving in the same capacity with the Portland Sea Dogs (2013-14), Salem Red Sox (2012), and Lowell Spinners (2011). He served as manager of the independent Can-Am League's Worcester Tornadoes for 6 seasons from 2005-10, and prior to that acted as bench coach for the Can-Am League's North Shore Spirit.

A member of the Red Sox Hall of Fame Class of 2020, the former catcher signed with Boston as a non-drafted free agent in 1977 and played 13 Major League seasons with the Red Sox (1980-90), Astros (1990). and Cardinals (1991-92). He served as catcher during Boston's AL pennant run in 1986 and caught Roger Clemens' 20-strikeout game on 4/29 of that season.

Rich and his wife, Sherry, have three children: Michael, Marissa, and Matthew.



Michael Montville, Assistant Hitting Coach

Michael enters his 1st season as assistant hitting coach for Worcester after serving as a coach with the Woosox in 2021 and the Gulf Coast League Red Sox in 2020, his 1st season in the organization. A native of Portsmouth, NH, he played 3 seasons of independent league baseball from 2016-18. He also played for the Orleans Firebirds of the Cape Cod Baseball League in 2012. Michael owns PowerHouse Sports in Seabrook NH, an indoor baseball facility geared towards high school and college players from the Seacoast area.



Brendan Connolly, Development Coach

Brendan enters his 1st season in the Red Sox organization as Worcester's Development Coach. A Massachusetts native and Harvard University alum, he most recently served in a similar developmental role with Tampa Bay's Triple-A Durham affiliate in 2021.



David Herrera, Athletic Training Coordinator

David enters his 15th season in the Red Sox organization and his 4th as head athletic trainer with the Triple-A club. He previously served in the same capacity for the Gulf Coast League Red Sox (2008, 2016-18) and as the Red Sox Minor League Latin American Medical Coordinator (2016-18). He was also athletic trainer for the Salem Red Sox (2012-15), the Greenville Drive (2010-11) and the Lowell Spinners (2009).

David graduated from Graceland University with a B.A. in athletic training and a minor in health. He and his wife, Jazmin, have 3 children, Valeria, Josue and Joshua.



Scott Gallon, Athletic Trainer

Scott enters his 7th season as an Athletic Trainer for the organization, his 1st with Worcester after 6 seasons with the Portland Sea Dogs (2017-21) and Lowell Spinners (2016). He previously served as an Athletic Trainer at Boston College from 2012-16, spent 7 years as an Associate Head Athletic Trainer at The College of the Holy Cross, and was a Graduate Assistant Athletic Trainer at the University of Massachusetts-Amherst. Scott also served as a seasonal intern with the Red Sox and the Super Bowl Champion New England Patriots in 2001.

An Ashburnham, MA native, Scott received his B.S. in Athletic Training from Springfield College and his M.S. in Exercise Science from the University of Massachusetts-Amherst. He resides in North Andover, MA with his wife, Nancy, and son, Charlie (3).



Ben Chadwick, Strength and Conditioning Coach

Ben enters his 2nd season as Strength and Conditioning Coach for Worcester and his 8th season with the organization after splitting the previous 6 years between Portland, Salem, and the GCL Red Sox. In 2015, he served as the strength and conditioning coach for Leones del Caracas of the Venezuelan Professional Baseball League. Prior to his work in the Red Sox organization, he interned under former Red Sox strength and conditioning consultant Mike Boyle as well as with the University of South Carolina Gamecocks football team during the 2014 season. In 2013, he

graduated from the University of Massachusetts with a degree in Kinesiology.



Edwin Rodriguez, Massage Therapist

Edwin will serve as Massage Therapist for Worcester in 2022. It is his 1st season with the club and his 1st in the Red Sox organization.



PORTLAND SEA DOGS

Double-A Eastern League (Northeast Division)
Hadlock Field, 271 Park Avenue, Portland, ME 04102

Red Sox Affiliate: 2003-present | Stadium (Debut / Capacity): Hadlock Field (1994 / 7,368)

President/General Manager: Geoff lacuessa | VP/Communications & Fan Experience: Chris Cameron



Chad Epperson, Manager

Chad begins his 1st season at the helm for the Portland Sea Dogs after 12 seasons as Catching Coordinator for the Red Sox. Prior to that, he spent 8 years as a manager or coach in the Red Sox farm system. Managing from 2004-09, he led his club to the playoffs in 4 straight campaigns beginning in 2006, including Single-A Salem in 2009. A back-to-back California League Manager of the Year with Lancaster from 2007-08, he also led Wilmington to the playoffs in 2006. The Kentucky native managed Capital City in 2005 and Augusta in 2004 after spending 2 seasons

(2002-03) as Sarasota's hitting coach. He also managed Cook County of the independent Frontier League in 2001.

Epperson played 9 years in the minor leagues in the Mets (1992-95), Red Sox (1997-99), and Orioles (2000) systems prior to his coaching career. He and his wife, Anne, reside in Andover, MA with their son, Andrew (23), and daughter, Alexandra (19).

Epperson's Career Managerial Record

YEAR	CLUB	LEAGUE	W	L	PCT.	DIV.	PLAYOFFS
2004	Augusta	South Atlantic (A)	66	73	.475	12th	
2005	Greenville	South Atlantic (A)	72	66	.522	6th	
2006	Wilmington	Carolina (High-A)	67	71	.486	4th	Lost in 1st round
2007	Lancaster	California (High-A)	83	57	.593	1st	Lost in 1st round
2008	Lancaster	California (High-A)	76	64	.543	T-2nd	Lost League Finals
2009	Salem	Carolina (High-A)	67	72	.482	5th	Lost League Finals
Career 7	Totals (6 years	s)	431	403	.517		-



Lance Carter, Pitching Coach

Lance enters his 8th season in the Red Sox organization, his 3rd as pitching coach for Portland. He previously served in the same capacity for Salem (2018-19) and Lowell (2015-17). Prior to joining the Red Sox, he worked as a pitching coach in the Phillies minor league system from 2010-11 and as an assistant coach at the University of South Florida.

A right-handed pitcher, Lance was selected as a 2003 All-Star while with the Tampa Bay Devil Rays. He played with Kansas City (1999), Tampa Bay (2002-05), and the Los Angeles Dodgers

(2006) before spending the 2007 season with the Orix Buffaloes in Japan. Lance and his wife, Maeve, reside in Bradenton, FL with their daughters, Langley and Aelish, and son, Ronan.



Doug Clark, Hitting Coach

Doug begins his 1st season as hitting coach for the Sea Dogs after 7 seasons as a hitting coach in the San Francisco Giants organization (2015-21), which followed a 17-year professional playing career. A Massachusetts native and University of Massachusetts-Amherst alumnus, he spent the last 2 seasons as Hitting Coach for Double-A Richmond.



Chris Hess, Coach

Chris begins his 1st year as an additional coach with Portland and 2nd with the Red Sox, filling the same role in Fort Myers in 2021. He was previously an Assistant Coach at the University of Rhode Island, his alma mater, after 3 seasons playing in the New York Yankees organization (2017-19). Chris also played for Hyannis of the Cape Cod Baseball League in 2016.

Portland Sea Dogs, Continued



Katie Krall, Development Coach

Katie enters her 1st season with the organization as a development coach for Portland. She previously spent time as Baseball Operations Analyst with the Cincinnati Reds (2020-21), League Economics & Operations Coordinator with Major League Baseball (2018-20), and Assistant General Manager with the Cape Cod Baseball League (2016-17). Katie graduated from Northwestern University in 3 years (2015-18) and plans to receive her MBA from the University of Chicago in June 2022.



Nick Kuchwara, Athletic Trainer

Nick begins his 1st season with the Portland Sea Dogs after 1 season with the Greenville Drive and 5 seasons as Athletic Trainer for the Salem Red Sox. He also spent time with the organization's Major League team in 2020 and 2021. Nick served as athletic trainer for Lowell in 2015, as well as for Portland and Pawtucket. A Colorado resident, Nick received his B.S. in Athletic Training from Metropolitan State University of Denver in 2012 and went on to receive his M.S. in Exercise Science and Health Promotion with a concentration in Rehabilitation

Sciences from California University of Pennsylvania in 2013.



Joe Hudson, Strength and Conditioning Coach

Joe begins his 5th season as Strength and Conditioning Coach in the Red Sox organization, his 1st with Double-A Portland. Previously, he spent 3 seasons with the Salem Red Sox (2018-20) and 1 with High-A Greenville (2021).



Red Sox Affiliate: 2005-present | Stadium (Debut / Capacity): Fluor Field at the West End (2006 / 5,700)

Owner/President: Craig Brown | General Manager: Eric Jarinko

Director of Media and Creative Services: Joanne Bethea



Iggy Suarez, Manager

The 2022 season will mark Iggy's 5th at the helm for Greenville after previously serving in the same capacity for Lowell (2016-17). He made his managerial debut in 2016 after serving as hitting coach for the Spinners in 2015.

A former infielder selected by Boston in the 2003 June Draft, Iggy spent 7 seasons playing in the Red Sox system from 2003-09 and 4 years in independent leagues from 2010-13.

Suarez's Career Managerial Record

YEAR	CLUB	LEAGUE	W	L	PCT.	DIV.	PLAYOFFS
2016	Lowell	New York-Penn (Short-A)	47	29	.618	1st	lost to Hudson Valley, 2-0 in semi-finals
2017	Lowell	New York-Penn (Short-A)	33	42	.440	4th	•
2018	Greenville	South Atlantic (Low-A)	64	75	.460	7th	
2019	Greenville	South Atlantic (Low-A)	56	82	.406	6th	
2020	Greenville	South Atlantic (Low-A)	-	-	-	-	
2021	Greenville	High-A East (South)	67	53	.558	3rd	
Career	Totals (6 ye	ears)	267	281	.487		



Bob Kipper, Pitching Coach

Bob enters his 9th season as Greenville's pitching coach (2005-06, '08-09, '18-present) after serving in the same capacity for Pawtucket (2015-17), Portland (2003-04, '10-14), Augusta (2000-01), and Lowell (1999). In 2009, he joined the Drive's coaching staff on the South Atlantic League All-Star Game roster and was named to the league's year-end All-Star team.

Previously, Kipper served as Boston's bullpen coach in 2002 and interim bullpen coach at the end of 2015. He spent 3 years from 1996-98 as the pitching coach for Winnipeg of the

independent Northern League after beginning his coaching career with the Evansville Otters of the independent Frontier League in 1995. Bob and his wife. Kristin, have 2 daudhters. Kaylyn (28) and Kendal (24).



Nate Spears, Hitting Coach

Nate enters his 2nd season as hitting coach for Greenville. He previously spent 4 seasons as hitting coach for Lowell after spending 2016 as a coaching assistant with Greenville. He played 12 seasons as an infielder from 2003-14, including 2010-12 in the Red Sox organization. He also played in the Orioles, Cubs, Indians, and Phillies systems, but his lone MLB appearances came with the Sox from 2011-12. After a 2011 conversation with Terry Francona about becoming a utility player, Nate finished his career playing at all infield positions.



Matt Wheeler, Coach

Matt enters his 1st season as a coach for for Greenville in 2022. He spent the 2021 season with the Worcester Red Sox as the club's video intern.



Mickey Jiang, Coach

Mickey will serves as a coach for the Greenville Drive in 2022 after holding in the same role in Fort Myers (2012, '18-21) and with the Portland Sea Dogs (2016-17). The 2022 season marks his 16th with the Red Sox organization, where he has held a number of different roles, including work as a consultant with International Scouting (2007-12). He has been coaching in the Red Sox minor league system since 2009.

A native of Taiwan, Mickey received his B.A. in International Trade from Tung-Hai University in Taichung, Taiwan. He and his wife, Wendy, reside in Fremont, CA.

Greenville Drive, Continued



Joe Cronin, Development Coach

Joe begins his 1st season with Greenville as the club's development coach. He spent the 2021 season with the Red Sox as a baseball operations intern based in Fort Myers.



Bobby Stachura, Athletic Trainer

Bobby begins his 4th season as Greenville's athletic trainer. He previously served as Lowell's assistant athletic trainer in 2017 and spent 4 years prior to that as an athletic trainer at the University of Rhode Island.

In 2013, Bobby graduated with a B.S. in Athletic Training from Lasell College. He received his M.S. from the University of Rhode Island's Department of Kinesiology in 2015.



Donny Gress, Strength and Conditioning Coach

Donny joins Greenville as the team's Strength and Conditioning Coach in 2022. He most recently served as a coaching assistant at the University of Kentucky for various sports, including baseball.



SALEM RED SOX

Low-A Carolina League (North Division) Salem Memorial Ballpark, 1004 Texas Street, Salem, VA 24153

Red Sox Affiliate: 2009-present

Stadium (Debut / Capacity): LewisGale Field at Salem Memorial Ballpark (1995 / 5,503) General Manager: Allen Lawrence



Luke Montz, Manager

Luke enters his 2nd season at the helm for Salem after 2 seasons as manager for the Lowell Spinners. He led Salem to a Low-A North Division title in 2021 after leading the 2019 Spinners to a 1st-place finish in the Stedler Division. Montz played 13 professional seasons as a catcher, first baseman, and outfielder, reaching the majors with Washington in 2008 and Oakland in 2013 before finishing his playing career with Pawtucket in 2015.

Montz's Career Managerial Record

YEAR	CLUB	LEAGUE	W	L	PCT.	DIV.	PLAYOFFS
2019	Lowell	New York-Penn (Short-A)	42	34	.553	1st	lost to Brooklyn, 1-2 in championship game
2020	Lowell	New York-Penn (Short-A)	-	-	-	-	
2021	Salem	Low-A East (North)	71	49	.592	1st	
Career	Totals (3	years)	113	83	.577		



Nick Green, Pitching Coach

Nick enters his 8th season in the Red Sox organization, his 2nd as pitching coach for the Salem Red Sox. He previously spent 3 seasons as pitching coach for Lowell. The right-handed pitcher played 11 professional seasons with the Angels (2004-08) and Brewers (2009-10) affiliates, as well as stints in the Venezuelan Winter League, independent leagues, and a season playing for the EDA Rhinos in Taiwan. A 35th-round draft pick in 2004, he advanced as high as Triple-A, with 2 seasons on the 40-man roster. Nick and his wife, Hilary, reside in Tifton, GA with their

twin boys, Taj and Eli, and daughter, Ivy.



Nelson Paulino, Hitting Coach

Nelson returns for his 7th season as Salem's hitting coach (also 2013, '16-18, '20-21) after 3 seasons with Greenville (2014-15, '19) and 1 season with the Lowell Spinners (2012). It marks his 25th consecutive year with the Red Sox after joining the organization in 1998. He previously served as hitting coach for Boston's Dominican Summer League club from 2008-11 and from 2001-02. Nelson was the DSL club's bench coach in 2007 and manager from 2003-06.

A former switch-hitting infielder, Nelson played 4 years in the Braves farm system from 1991-

94. He and his wife, Neltkis Pequero, have 3 children: Angelina, Chrisberlin, and Nelson, Jr.



Ako Thomas, Coach

Ako begins his 1st season as an additional coach with Salem after spending last year in the same role with Portland, his 1st season in the Red Sox organization. Prior to joining the Sox, he spent time on the University of Michigan's staff as Volunteer Assistant Coach (2020) following a 4-year playing career with the Wolverines (2016-19).



Juan Rivera, Development Coach

Juan enters his 1st season as Salem's development coach. He previously worked at St. John's Prep in Danvers, MA along with supporting the Antonelli Baseball Facility and AAU program.



Jacob Loughman, Athletic Trainer

Jacob enters his 1st season as Salem's athletic trainer in 2022. A graduate of Salem State University in Salem, MA, he most recently served as an assistant athletic trainer in the White Sox organization with the High-A Winston-Salem Dash.



Omar Porras, Strength and Conditioning Coach

Omar joins the Red Sox organization as Salem's Strength and Conditioning Coach after spending the 2021 season in that same role for the Angels' Low-A Inland Empire affiliate.





Fort Myers (Complex)

jetBlue Park, 11500 Fenway South Drive, Fort Myers, FL 33913

Red Sox Affiliate: 1989-present | Stadium (Debut / Capacity): jetBlue Park (2012 / 9,500) Minor League Equipment and Clubhouse Manager: Mike Stelmach



Tom Kotchman, Manager

Tom will serve as a manager at the Fort Myers complex for the 2nd straight season. His managing career has spanned parts of 6 decades and includes 42 seasons, including 7 at the helm for the GCL Red Sox (2014-20), following 1 season as a GCL coach in 2013. In addition to winning 10 championships as a manager, Tom was inducted into the Florida Diamond Club's Scouts Hall of Fame in 2019. He continues his work as a scout, serving as a crosschecker for the state of Florida.

Named the 2017 Baseball America Tony Gwynn Award winner for his lifetime contributions to the game, this is his 2nd stint with the organization, having previously managed at the Single-A level in Winter Haven from 1982-83. Kotchman led the GCL team to back-to-back championship titles in 2014 and 2015, earning GCL Manager of the Year honors in 2014 along with the East Coast Scout of the Year honor by the Baseball Scout of the Year Program. Prior to coaching, Kotchman played 2 professional seasons in the Cincinnati system (1977-78).

Tom and his wife, Susan, have 2 children, Casey and Christal. Casey, a former 1st baseman, spent part of the 2009 season with Boston.

Kotc	hman's Ca	reer Manage	rial	Rec	ord		
YEAR	CLUB	LEAGUE	W	L	PCT.	DIV.	PLAYOFFS
1979	Auburn	New York-Penn (A)	22	45	.328	(5th)	
1980	Bristol	Appalachian (R)	36	33	.522	(2nd)	
1981	Macon	South Atlantic (A)	62	79	.440	(3rd/5th)	lost to Modesto, 2-1 in semi-finals
1982	Winter Haven	Florida State (A)	59	74	.444	(5th/5th)	
1983	Winter Haven	Florida State (A)	49	84	.368	(5th/5th)	lost to Visalia, 3-1 in semi-finals
1984	Redwood	California (A)	91	48	.655	(2nd/1st)	
1985	Redwood	California (A)	70	76	.479	(4th/2nd)	
1986	Palm Springs	California (A)	87	55	.613	(1st/2nd)	
1987	Edmonton	Pacific Coast (AAA)	69	74	.483	(4th/4th)	
1988	Edmonton	Pacific Coast (AAA)	61	80	.433	(5th/4th)	
1989	Edmonton	Pacific Coast (AAA)	65	76	.461	(4th/4th)	
1990	Boise	Northwest (A)	53	23	.697	(1st)	lost to Spokane, 2-1 in finals
1991	Boise	Northwest (A)	50	26	.658	(1st)	def. Yakima, 2-0 in finals
1992	Boise	Northwest (A)	40	36	.526	(2nd)	
1993	Boise	Northwest (A)	41	35	.539	(1st)	def. Bellingham, 2-1 in finals
1994	Boise	Northwest (A)	44	32	.579	(1st)	def. Yakima, 2-1 in finals
1995	Boise	Northwest (A)	48	27	.640	(1st)	def. Bellingham, 2-1 in finals
1996	Boise	Northwest (A)	43	33	.566	(2nd)	
1997	Boise	Northwest (A)	51	25	.671	(1st)	lost to Portland, 3-2 in finals
1998	Boise	Northwest (A)	47	29	.618	(T-1st)	def. Spokane in 1-game playoff; lost to Salem-Keizer, 2-0 in finals
1999	Boise	Northwest (A)	43	33	.566	(2nd)	
2000	Boise	Northwest (A)	41	35	.539	(T-1st)	
2001	Provo	Pioneer (R)	53	23	.697	(1st/1st)	def. Casper, 2-0 in semi-finals; lost to Billings, 2-0 in finals
2002	Provo	Pioneer (R)	38	38	.500	(1st/2nd)	def. Ogden, 2-1 in semi-finals; lost to Great Falls, 2-1 in finals
2003	Provo	Pioneer (R)	54	22	.711	(1st/1st)	def. Ogden, 2-1 in semi-finals; lost to Billings, 2-0 in finals
2004	Provo	Pioneer (R)	44	32	.579	(1st/1st)	def. Idaho Falls, 2-1 in semi-finals; def. Billings, 2-0 in finals
2005	Orem	Pioneer (R)	38	38	.500	(2nd/1st)	def. Ogden, 2-1 in semi-finals; def. Helena 2-0 in finals
2006	Orem	Pioneer (R)	45	31	.592	(1st/1st)	lost to Idaho Falls, 2-0 in semi-finals
2007	Orem	Pioneer (R)	37	39	.487	(3rd/2nd)	def. Idaho Falls, 2-0 in semi-finals; def. Great Falls, 2-0 in finals
2008	Orem	Pioneer (R)	52	23	.693	(1st/1st)	def. Ogden, 2-1 in semi-finals; lost to Great Falls, 2-1 in finals
2009	Orem	Pioneer (R)	51	25	.671	(3rd/1st)	def. Ogden, 2-0 in semi-finals; def. Missoula, 2-1 in finals
2010	Orem	Pioneer (R)	39	36	.520	(2nd/2nd)	lost to Ogden, 2-1 in semi-finals
2011	Orem	Pioneer (R)	46	30	.605	(1st/1st)	lost to Ogden, 2-1 in semi-finals
2012	Orem	Pioneer (R)	35	41	.461	(3rd/3rd)	
2014	Red Sox	Gulf Coast (R)	36	24	.600	(1st)	def. GCL Cardinals, 1-0 in semi-finals; def. GCL Yankees, 2-1 in finals
2015	Red Sox	Gulf Coast (R)	41	17	.707	(1st)	def. GCL Cardinals, 1-0 in semi-finals; def. GCL Jays, 2-0 in finals
2016	Red Sox	Gulf Coast (R)	33	28	.569	(1st)	lost to GCL Cardinals, 1-0 in semi-finals
2017	Red Sox	Gulf Coast (R)	27	31	.466	(4th)	
2018	Red Sox	Gulf Coast (R)	33	22	.600	(1st)	lost to GCL Tigers, 2-3 in semi-finals
2019	Red Sox	Gulf Coast (R)	27	25	.519	(3rd)	
2020	Red Sox	Gulf Coast (R)	-			-	
2021	Red Sox	Florida Complex (R)	37	20	.649	(2nd)	
Career	Totals (42 year	irs) 1,	,938 1	,603	.547		

Fort Myers (Complex), Continued



Jimmy Gonzalez, Manager

Jimmy enters his 2nd year in the Red Sox system as a manager at the Fort Myers complex after serving in the same capacity for the Chicago Cubs from 2014-20. He was named Midwest League Manager of the Year in 2016 after leading South Bend to an 84-55 (.604) record. Selected in the 1st round of the 1991 June Draft by the Houston Astros, he spent 14 years in the Astros, San Diego Padres, Montreal Expos and New York Mets systems.

Gonzalez's Career Managerial Record

YEAR	CLUB	LEAGUE	W	L	PCT.	DIV.	PLAYOFFS
2014	Mesa	Arizona (R)	22	34	.393	4th/5th	
2015	South Bend	Midwest (Low-A)	65	72	.474	8th/3rd	
2016	South Bend	Midwest (Low-A)	84	55	.604	1st/2nd	lost to West Michigan, 1-2 in 1st round
2017	South Bend	Midwest (Low-A)	75	64	.540	3rd/4th	
2018	South Bend	Midwest (Low-A)	64	74	.464	4th/7th	
2019	Tennessee	Southern (AA)	58	81	.417	4th/5th	
2020	Tennessee	Southern (AA)	-	-	-	-	
2021	37	20	.649	2nd			
Career	2021 Red Sox Florida Complex (R) Career Totals (8 years)				.503		



Jason Blanton, Pitching Coach

Jason enters his 2nd season as a pitching coach in Fort Myers after joining the Red Sox organization in 2021. The right-handed pitcher played 9 seasons of professional baseball from 2001-09 before serving as a pitching coach in the Cleveland Indians (2017-20) organization. He served in the same capacity in the Seattle Mariners system from 2014-15 after working as a scout for the Mariners in 2013.



Brett Merritt, Pitching Coach

Brett enters his 2nd season as a pitching coach at the Fort Myers complex after serving in the same capacity for the Salem Red Sox in 2020. Prior to joining the Red Sox organization, he was a pitching coach for the College of Central Florida in 2019.



Josh Prince, Hitting Coach

Josh enters his 2nd season as a hitting coach at the Fort Myers complex. He previously served in the same capacity for the Greenville Drive after spending the 2019 season as a player/coach for the Sugar Land Skeeters in the independent Atlantic League. Prince was selected by the Milwaukee Brewers in the third round of the 2009 June Draft and reached the Major Leagues in 2013.



Junior Zamora, Hitting Coach

Junior will serve as a hitting coach at the Fort Myers complex for the 2nd straight year after 6 seasons as hitting coach for the GCL Red Sox and 7 seasons as bench coach for the DSL Red Sox. He made his professional coaching debut with the DSL Red Sox in 2008, following a 13year minor league playing career in the Mets, Angels, and Astros systems.

The former 3rd baseman signed with the Mets as a non-drafted free agent on 9/30/93 and advanced as high as Triple-A, appearing in 6 games for the Angels' Salt Lake affiliate in

2001. He spent his last professional season with the New Haven County Cutters of the independent Can-Am League in 2007 and recorded a .255 lifetime average with 87 homers and 445 RBI.

Fort Myers (Complex), Continued



Bianca Smith, Coach

Bianca enters her 2nd season as a coach at the Fort Myers complex after most recently serving as Assistant Athletic Director, Assistant Coach, and Hitting Coordinator at Carroll University (WI). In 2021, Bianca, who has also spent time with the Cincinnati Reds and Texas Rangers organizations, became the first African-American woman to coach in professional baseball history.



Richard De Luna, Strength and Conditioning Coach

Richard enters his 2nd season as Strength and Conditioning Coach in Fort Myers after serving in the same capacity for the GCL Red Sox and Greenville Drive. Prior to joining the Red Sox organization in 2018, he served in the United States Marine Corps from 2012-17, and was also one of their strength and conditioning coaches during that time. A graduate of the University of Texas at San Antonio, he worked at the Olympic Training Center in Colorado Springs, CO in 2017.



Red Sox Affiliate: 1989-present



Ozzie Chavez, Manager

Ozzie returns for his 4th season as manager for the Dominican Republic Academy, having made his managerial debut for the DSL Red Sox in 2019. He previously spent 3 seasons as hitting coach with the DSL Red Sox (2015-16. '18) and served as a coach with the Lowell Spinners in 2017. A former infielder, Ozzie spent his minor league career with the Milwaukee Brewers (2001-08,

'13), Philadelphia Phillies (2009-11), and Chicago White Sox (2011) organizations.



Sandy Madera, Manager

Sandy made his managerial debut for the DSL Red Sox in 2019 and returns for his 4th season as manager for the academy. A native of Santo Domingo, Dominican Republic, he played 18 seasons of professional baseball between affiliated minor leagues, independent leagues, and the Mexican League. Primarily a first baseman and catcher, he began his career in the A's system (2000-02) before spending time with the Yankees (2003-04), Rockies (2004), Orioles (2006-07), and Red Sox (2008-09), reaching as high as Triple-A Pawtucket with Boston. He

spent 2009 with Newark of the independent Atlantic League before beginning a 7-year Mexican League career. Sandy earned league MVP honors in 2014 with Puebla by hitting .403 with 26 HR and a 1.173 OPS, and later earned a mid-season All-Star nod in his final campaign in 2017 with Tabasco.



Oscar Lira, Pitching Coach

Oscar enters his 11th season as pitching coach for the academy after serving as the club's assistant pitching coach in 2011.

Oscar was signed by the Montreal Expos in 2001 and pitched in 97 minor league games (28 starts) over 6 seasons in the Montreal/Washington organization from 2001-06. He also pitched professionally in Italy, Venezuela, and Curacao.



Humberto Sanchez, Pitching Coach

Humberto begins his 5th season as pitching coach for the Dominican Republic Academy after beginning with the organization in 2018. He pitched professionally from 2002-12, reaching the majors with the Yankees in 2008. The Dominican-born right-hander was drafted by the Detroit Tigers in 2001.



Danny Ortega, Hitting Coach

Danny enters his 2nd season as a hitting coach for the Dominican Republic Academy. He previously coached for the Los Angeles Angels (2018-19) and Houston Astros (2010-17) organizations, including a stint managing the Greenville Astros in 2017.



Eider Torres, Hitting Coach

Eider begins his 4th season as hitting coach with the academy in 2022. A native of Venezuela, he played 9 minor league seasons with Cleveland (2002-06), Baltimore (2007-08), the Chicago White Sox (2009), and Colorado (2010). He made his Major League debut in 2008, appearing in 8 games for the Baltimore Orioles.

Dominican Republic Academy, Continued



Amaury Garcia, International Instructor

Amaury begins his 2nd season with the Red Sox' Dominican Republic Academy. Prior to joining the organization, he spent 12 years in the Washington Nationals system, most recently as hitting coach for the Single-A Hagerstown Suns (2016-20). He played in the Florida Marlins (1994-2000) and Chicago White Sox (2001) organizations, appearing in 10 Major League games for the Marlins in 1999.



Manny Alvarez, Development Coach

Manny joins the academy staff as a Development Coach in 2022. A Holy Cross graduate, he served as an intern with the Greenville Drive in 2021.



Carlos Vasquez, Development Coach

Carlos enters his 1st season as a Development Coach for the academy in 2022. He spent 2021 as an international scout for the club, serving the Dominican Republic.



Christian Vogler, Development Coach

Christian enters his 2nd season with the Dominican Republic Academy working as a Development Coach for the club. He joined the organization in 2021.



Guillermo Hinojosa, Athletic Trainer

Guillermo returns for his 13th season as athletic trainer for the Dominican Republic Academy. He served as an athletic trainer with Caracas of the Venezuelan Baseball League from 2008-09 and has worked with national amateur teams in Venezuela since 2000.

Born in Los Tegues, Venezuela, he attended Instituto Pedagogico de Caracas with a specialization in physical education and sport and completed studies in the prevention and treatment of sports injuries in 2015 at CAECE University.



Jharvyn Velasquez, Athletic Trainer

Jharvyn returns to the Dominican Republic Academy as an athletic trainer in 2022, his 3rd season in the Red Sox system. He previously worked as an athletic trainer in the DSL for the Los Angeles Dodgers (2018) and New York Mets (2008-17). After graduating as a physical therapist from Arturo Michelena University in 2008, he served as an athletic trainer and rehab coordinator with Navegantes del Magallanes of the Venezuelan Winter League from 2008-14. He and his wife, Mariley Cruz, have 2 children, Joshua and Chelsea.

Dominican Republic Academy, Continued



Antonio Diaz, Strength and Conditioning Coach

Antonio enters his 27th consecutive season in the Red Sox organization, his 14th as strength and conditioning coach for the club's academy. He served the previous 12 years as athletic trainer for all Red Sox Dominican Summer League and assorted Winter League clubs.

The Dominican resident annually attends spring training to assist with the medical needs for the Red Sox Latin program.



Danny Gutierrez, Strength and Conditioning Coach

Danny returns as a strength and conditioning coach for the Dominican Republic Academy. He has served in the same capacity since 2019.



Rafael Rivera, Strength and Conditioning Coach

Rafael begins his 1st season at the Dominican Republic Academy as strength and conditioning coach. He previously worked in the Dominican Summer League as an athletic trainer in the Cardinals and Pirates organizations, also serving as an assistant strength and conditioning coach for los Toros del Este in the winter.



Javier Hernandez Manager, **Dominican Academy**



Juan Hernandez Coach



Sara Franco Dominican Academy Administrator



Martin Rodriguez Coordinator, Dominican Academy



Claudio Sanchez Coach



Carlos Vallejo Coach



Leonel Vasquez Coach

2022 Minor League Players

ANDREW-MARMOLEJOS, Merfy

RHP

HT: 6-1; WT: 200; BATS: Right; THROWS: Right; BORN: 11/12/1996 in Bonao, DR; RESIDES: Hialeah, FL; SIGNED BY: Willie Romay; ACQUIRED: Signed as a non-drafted free agent, 6/24/2020.

2021: Made his professional debut, splitting the season between the FCL Red Sox (18 G) and Low-A Salem (2 G)... PERSONAL: Pitched for ASA College-Miami (2018-19) and St. Thomas University (2020).

YEAR	CLUB	W-L	ERA	G-GS O	G-SHO	SV	IP	н	R	ER	HR	HB	BB	SO	SO/9	WHIP	AVG
2020							Did N	lot Play	,								
2021	FCL Red Sox	4-1	7.41	18-0	0-0	5	17.0	19	15	14	1	0	7	15	7.94	1.53	.275
	Salem	0-0	31.50	2-0	0-0	0	2.0	6	8	7	1	0	3	2	9.00	4.50	.462
Minor	League Totals	4-1	9.95	20-0	0-0	0	19.0	25	23	21	2	0	10	17	8.05	1.84	.305

ARREDONDO III, Jacinto

RHP

HT: 5-9; WT: 170; BATS: Right; THROWS: Right; BORN: 12/7/1997 in Center Hill, FL; RESIDES: Center Hill, FL; SIGNED BY: Dante Ricciardi; ACQUIRED: Signed as a non-drafted free agent, 6/16/2020.

2021: Made his professional debut with Low-A Salem...Ranked 2nd on the team in appearances (34)...PERSONAL: Pitched for Wallace-Dothan Community College (2018-19) and the University of Tampa (2020).

YEAR	CLUB	W-L	ERA	G-GS CG	-SHO	SV	IP	Н	R	ER	HR	HB	BB	SO	SO/9	WHIP	AVG
2020							Did N	ot Play									
2021	Salem	2-2	4.09	34-0	0-0	4	50.2	53	31	23	4	5	27	45	7.99	1.58	.265

BASTARDO, Angel Jose

RHP

HT: 6-1; WT: 175; BATS: Right; THROWS: Right; BORN: 6/18/2002 in Moron, VZ; RESIDES: Moron, VZ; SIGNED BY: Lenin Rodriquez and Eddie Romero; ACQUIRED: Signed as an international free agent, 7/2/2018.

2021: Tossed multiple innings in each of his 10 appearances, including 3.0+ innings in 6 of them.

YEAR	CLUB	W-L	ERA	G-GS C	G-SHO	SV	IP	н	R	ER	HR	HB	BB	SO	SO/9	WHIP	AVG
2019	DSL Red Sox1	3-1	3.71	12-12	0-0	0	51.0	39	24	21	1	3	22	37	6.53	1.00	.210
2020																	
2021	FCL Red Sox	1-3	6.67	10-6	0-0	0	29.2	45	29	22	1	0	12	33	10.01	1.92	.338
Minor League Totals		4-4	4.80	22-18	0-0	0	80.2	84	53	43	2	3	24	70	7.81	1.34	.319

BAUTISTA, Adenys

RHP

HT: 6-3; WT: 170; BATS: Right; THROWS: Right; BORN: 8/6/1998 in Bonao, DR; RESIDES: Monsenor Nouel, DR; SIGNED BY: Amiro Santana (Cleveland); ACQUIRED: From Cleveland in exchange for C Sandy León, 12/2/2019.

CAREER: Spent his first 2 seasons in the CLE organization, signing as an international free agent on 11/9/17...**2021:** Made his Red Sox organization debut, appearing in 3 games for the FCL Red Sox.

YEAR	CLUB	W-L	ERA	G-GS	CG-SHO	SV	IP	Н	R	ER	HR	HB	BB	SO	SO/9	WHIP	AVG
2018	DSL Indians	0-5	4.78	13-1	0-0	0	26.1	24	22	14	2	4	16	22	7.52	1.52	.242
2019	DSL Indians	1-1	6.75	7-0	0-0	0	12.0	9	13	9	3	0	10	6	4.50	1.58	.200
	AZL Indians	0-0	10.13	7-0	0-0	0	5.1	7	7	6	2	0	5	4	6.75	2.25	.318
2020	2020 Did Not Play																
2021	FCL Red Sox	0-1	10.80	3-0	0-0	0	3.1	5	4	4	1	0	3	4	10.80	2.40	.333
Minor	League Totals	1-7	6.32	30-1	0-0	0	47.0	45	46	33	8	4	34	36	6.89	1.68	.249

BELEN, Darel Rafael

OF

HT: 6-4; WT: 194; BATS: Right; THROWS: Right; BORN: 5/21/2000 in Santo Domingo, DR; RESIDES: Santo Domingo, DR; SIGNED BY: Manny Nanita and Rolando Pino; ACQUIRED: Signed as an international free agent, 2/4/2019.

CAREER: Has appeared at 1B (32 games), RF (28), LF (9), and CF (2)...In 2019, led the DSL Red Sox1 in hits (68) and runs (51) and ranked 2nd in triples (5), HR (5), and RBI (39).

YEAR	CLUB	AVG	G	AB	R	Н	2B	3B	HR	RBI	SH	SF	HB	BB	SO	SB	CS	OBP	SLG	OPS
2019	DSL Red Sox1	.281	64	242	51	68	11	5	5	39	0	3	7	29	53	14	5	.370	.430	.800
2020									D	id Not	Play									
2021	FCL Red Sox	.208	25	77	11	16	6	0	0	8	0	1	2	15	34	4	2	.347	.286	.633
	Salem	.158	8	19	4	3	0	0	1	2	0	0	0	5	12	0	0	.333	.316	.649
Minor	League Totals	.257	97	338	66	87	17	5	6	49	0	4	9	49	99	18	7	.363	.391	.753

BELL, Brock Fortress

HI

HT: 6-4; WT: 215; BATS: Right; THROWS: Right; BORN: 3/18/1998 in Tampa, FL; RESIDES: Phoenix, AZ; SIGNED BY: Stephen Hargett; ACQUIRED: Red Sox 7th pick (7th round, 227th overall) in the 2019 June Draft. 2021: Missed all of 2021 after undergoing surgery on his right UCL in May...PERSONAL: Is the son of Jay Bell, who played 18 seasons in the majors (1986-2003)...Pitched at State College of Florida from 2017-19...Graduated from Mountain Pointe High School.

YEAR	CLUB	W-L	ERA	G-GS C	G-SHO	SV	IP	н	R	ER	HR	HB	BB	SO	SO/9	WHIP	AVG
2019	GCL Red Sox	0-1	2.77	8-8	0-0	0	13.0	10	4	4	0	2	4	11	7.62	1.08	.222
	Lowell	0-1	0.00	1-1	0-0	0	1.2	3	2	0	0	0	2	1	5.4	3.00	.333
2020								Did No	ot Play								
2021								Did No	ot Play	- Inju	red						
Minor	League Totals	0-2	2.45	9-9	0-0	0	14.2	13	6	4	0	2	6	12	7.36	1.30	.241

BINELAS, Alexander James (Alex)

HT: 6-3; WT: 225; BATS: Left; THROWS: Right; BORN: 5/26/2000 in Oak Creek, WI; RESIDES: Oak Creek, WI; SIGNED BY: Jeff Simpson (Brewers); ACQUIRED: From Milwaukee with OF Jackie Bradley Jr. and INF David Hamilton in exchange for OF Hunter Renfroe, 12/1/21.

CAREER: Enters 2022 ranked by *Baseball America* as the Red Sox' No. 17 prospect...**2021:** Split his professional debut between the Rookie-level ACL Brewers and Low-A Carolina...Hit .309 (43-for-139) with 33 runs, 11 2B, 9 HR, 29 RBI, and a .973 OPS in 36 games...Made 20 starts at 3B and 4 at 1B...Named Low-A East Offensive Player of the Week for 9/6-12 after batting .458 (11-for-24) with 3 HR and 6 RBI...Hit 2 HR on 9/11 vs. Delmarva (Game 1)...Had 6 HR and 11 RBI in his final 11 games, all with Carolina...**PERSONAL:** Selected by MIL in the 3rd round (86th overall) of the 2021 MLB Draft and by WSH in the 35th round (1,061st overall) of the 2018 June Draft...Ranked by *Baseball America* as the No. 77 prospect in the 2021 MLB Draft...Played 3 seasons at the University of Louisville (2019-21)... In 2021, selected to the All-ACC Third Team, All-ACC Tournament Team, and All-ACC Academic Team...In 2019, named a Freshman All-American by *Baseball America* and selected to the All-ACC Second Team, ACC All-Freshman Team, and NCAA All-Louisville Regional Team...Father, Pete, played professional basketball in Greece (1999-2000) and is a member of the University of Wisconsin-Stout Athletic Hall of Fame (Class of 2005).

YEAR	CLUB	AVG	G	AB	R	н	2B	3B	HR	RBI	SH	SF	HB	BB	SO	SB	CS	OBP	SLG	OPS
2021	ACL Brewers	.286	7	21	4	6	0	0	0	2	0	0	1	5	6	1	1	.444	.286	.730
	Carolina	.314	29	118	29	37	11	0	9	27	0	1	1	12	33	0	0	.379	.636	1.014
Minor	League Totals	.309	36	139	33	43	11	0	9	29	0	1	2	17	39	1	1	.390	.583	.973

BLALOCK, Bradley Christopher

RHP

HT: 6-2; WT: 200; BATS: Right; THROWS: Right; BORN: 12/25/2000 in Conyers, GA; RESIDES: Lawrenceville, GA; SIGNED BY: Brian Moehler; ACQUIRED: Red Sox 32nd pick (32nd round, 977th overall) in the 2019 June Draft.

2021: Spent the entire season with Low-A Salem...Tied for the team lead in starts (23)...Ranked 2nd in innings pitched (86.1) and strikeouts (85)...**PERSONAL:** Graduated in 2019 from Grayson High School.

YEAR	CLUB	W-L	ERA	G-GS C	G-SHO	SV	IP	н	R	ER	HR	HB	BB	SO	SO/9	WHIP	AVG
2019	GCL Red Sox	0-2	6.75	4-3	0-0	0	6.2	5	6	5	0	0	4	4	5.40	1.35	.208
2020							D	id Not	Play								
2021	Salem	3-6	4.27	23-23	0-0	0	86.1	96	49	41	5	5	36	85	8.86	1.53	.277
Minor	League Totals	3-8	4.45	27-27	0-0	0	93.0	101	55	46	5	5	40	89	8.61	1.52	.272

BLEIS, Miguel

OF

HT: 6-3; WT: 170; BATS: Right; THROWS: Right; BORN: 3/1/2004 in San Pedro de Macoris, DR; RESIDES: San Pedro de Macoris, DR; SIGNED BY: Jonathan Cruz and Eddie Romero; ACQUIRED: Signed as an international free agent, 1/15/2021.

CAREER: Enters 2022 ranked by *Baseball America* as the Red Sox' No. 20 prospect...**2021:** Led the DSL Red Sox Red in HR (4)...Made 34 starts in CF and 2 at DH...Recorded 7 OF assists.

VFΔR AVG Н 2B 3B HR RBI SH SF HB BB SO SB CS OBP OPS ΔR DSL Red Sox Red .252 119 .420 2021 17 30 6 Δ 17 0 2 3 12 25 4 .331 .751

BONACI, Brainer Alfredo

SS

HT: 5-10; WT: 165; BATS: Switch; THROWS: Right; BORN: 7/9/2002 in Catia La Mar, VZ; RESIDES: Catia La Mar, Vargas, VZ; SIGNED BY: Manny Padron and Eddie Romero; ACQUIRED: Signed as an international free agent, 7/9/2018.

CAREER: Enters 2022 ranked by *Baseball America* as the Red Sox' No. 18 prospect...Has made 71 starts at SS, 14 at 2B, and 6 at 3B...In 2019, tied for the DSL Red Sox1 lead in steals (18)...2021: Entered the season ranked by *Baseball America* as the Red Sox' No. 18 prospect...Named the Red Sox Minor League Base Stealer of the Month in August...Split the season between the Rookie-level FCL Red Sox and Low-A Salem.

YEAR	CLUB	AVG	G	AB	R	н	2B	3B	HR	RBI	SH	SF	HB	BB	SO	SB	CS	OBP	SLG	OPS
2019	DSL Red Sox1	.279	61	229	34	64	14	2	3	37	0	3	6	23	40	18	10	.356	.397	.754
2020									D	id Not	Play									
2021	FCL Red Sox	.252	36	139	27	35	13	1	2	17	Ó	0	2	21	37	12	0	.358	.403	.761
	Salem	.224	13	49	5	11	3	1	0	8	0	0	0	3	8	0	0	.269	.327	.596
Minor	League Totals	.264	110	417	66	110	30	4	5	62	0	3	8	47	85	30	10	347	.391	.738

BRYANT, Zachery Dennis (Zach)

RHP

HT: 6-1; WT: 210; BATS: Right; THROWS: Right; BORN: 6/5/1998 in Port Orange, FL; RESIDES: Port Orange, FL; SIGNED BY: Tom Clark (Cubs); ACQUIRED: From the Chicago Cubs on 2/27/2021, completing the 8/31/2020 trade for LHP Josh Osich.

CAREER: Selected by the Cubs in the 15th round of the 2019 June Draft...2021: Made his Red Sox organization debut, spending the entire season with High-A Greenville...Ranked T-2nd on the team in appearances (37)...Named Red Sox Minor League Relief Pitcher of the Month for July...Posted a 6.98 ERA (15 ER/19.1 IP) through his first 16 outings before posting a 1.24 ERA (4 ER/29.0 IP) in his final 21 (0.62 WHIP. 1.122 opponent AVG, 40 SO, 6 BB)...PERSONAL: Attended Davtona State College (2017-18) and Jacksonville University (2019)...Graduated from Spruce Creek High School.

YEAR	CLUB	W-L	ERA	G-GS C	G-SHO	SV	IP	н	R	ER	HR	НВ	BB	SO	SO/9	WHIP	AVG
2019	AZL Cubs 2	1-0	1.13	5-0	0-0	1	8.0	4	2	1	0	0	4	11	12.38	1.00	.148
	Eugene	0-1	1.35	7-0	0-0	1	13.1	13	3	2	0	2	4	13	8.78	1.28	.255
2020	-						Di	id Not	Play								
2021	Greenville	3-3	3.54	37-0	0-0	6	48.1	31	25	19	6	1	18	65	12.10	1.01	.177
Minor	League Totals	4-4	2.84	49-0	0-0	8	69.2	48	30	22	6	3	26	89	11.50	1.06	.190

Minor League Players, Continued

CAMPBELL, Maceo Stephen

RHP

HT: 6-1; WT: 215; BATS: Right; THROWS: Right; BORN: 6/17/1999 in Washington, DC; RESIDES: Upper Marlboro, MD; SIGNED BY: Kirk Fredriksson; ACQUIRED: Signed as a non-drafted free agent, 6/24/2020.

2021: Made his professional debut...Did not allow a run in his final 5 appearances (7.1 IP, 3 H, 4 BB, 8 SO)... **PERSONAL:** Pitched for Longwood University (VA) from 2018-20...Graduated from Bishop McNamara High School (MD)...Ranked by Perfect Game as the No. 1 player in the Washington, DC area as a senior in 2017.

YEAR	CLUB	W-L	ERA	G-GS CG	-SHO	SV	IP	н	R	ER	HR	HB	BB	SO	SO/9	WHIP	AVG
2020							Di	d Not I	Play								
2021	FCL Red Sox	1-0	2.19	11-0	0-0	1	12.1	7	3	3	0	2	8	16	11.68	1.22	.167

CANNON, Cameron Charles (Cam)

SS

HT: 5-10; WT: 205; BATS: Right; THROWS: Right; BORN: 10/16/1997 in Glendale, AZ; RESIDES: Phoenix, AZ; SIGNED BY: Vaughn Williams; ACQUIRED: Red Sox 1st pick (2nd round, 43rd overall) in the 2019 June Draft.

CAREER: Finished 2021 ranked by MLB.com as the Sox' No. 25 prospect...Ranked by *BA* as the Sox' No. 22 prospect entering 2020...Has made 87 starts at 2B and 39 at SS...**2021:** Made his High-A and Double-A debuts, making 88 starts at 2B and 19 at SS...Ranked among Sox organization leaders in hits (3rd, 115), doubles (4th, 30), and XBH (9th, 41)...Named High-A East Player of the Week for 7/26-8/1 with Greenville...Hit. 333 with an .854 OPS in 48 games with Greenville from 6/6-8/7 before being promoted to Portland on 8/10...**PERSONAL:** Played at the University of Arizona...In 2019, led Division 1 players with 29 2B while batting .397 (92-for-232)...Was named a 2019 First-Team All-American by *Baseball America*, and was selected as Pac-12 All-Conference...Selected as a Cape Cod Baseball League All-Star in 2018 while playing for Falmouth...Selected by the Diamondbacks in the 2016 June Draft (21st round) but did not sign...His brother, Tanner Murphy, played 6 seasons in BAL's system.

YEA	R CLUB	AVG	G	AB	R	н	2B	3B	HR	RBI	SH	SF	HB	BB	SO	SB	CS	OBP	SLG	OPS	
2019	GCL Red Sox	.111	3	9	0	1	0	0	0	0	0	0	1	0	5	0	0	.200	.111	.311	
	Lowell	.205	42	161	17	33	12	0	3	21	0	0	7	12	37	1	0	.289	.335	.624	
2020									D	id Not	Play										
2021	Greenville	.302	74	311	46	94	24	0	8	39	0	1	7	17	34	9	4	.351	.457	.808	
	Portland	.223	24	94	15	21	6	0	3	14	0	0	0	5	18	0	2	.263	.383	.646	
Min	or League Totals	.259	143	575	78	149	42	0	14	74	0	1	15	34	94	10	6	.317	.405	.722	

CASTELLANOS, Pedro Fernando

1B/OF

HT: 6-3; WT: 195; BATS: Right; THROWS: Right; BORN: 12/11/1997 in Carora, Lara, VZ; RESIDES: Carora, Lara, VZ; SIGNED BY: Rolando Pino and Ernesto Gomez; ACQUIRED: Signed as an international free agent, 7/2/2015.

CAREER: Entered the 2019 season ranked by Baseball America as the Red Sox' No. 27 prospect...Named a 2019 Carolina League mid-season All-Star, leading High-A Salem in RBI (71) and HR (tied, 9)...In 2018, hit .330 (75-for-227) over 58 games in the season's 2nd half...In 2017, led the GCL Red Sox in AVG (.339), SLG (.457), OPS (.842), and RBI (30)...Named 2016 Red Sox Minor League Latin Program Player of the Year, leading the Dominican Summer League in doubles (23) and pacing the DSL Red Sox2 in AVG (.326), HR (3), RBI (47), SLG (.496), and OPS (.890)...2021: Spent the entire season with Portland, his Double-A debut...Ranked among Sox organization leaders in AVG (7th, .289), OBP (10th, .364), SLG (8th, .471), and OPS (8th, .835)...Made 61 starts in LF, 19 in RF, and 1 in CF.

YEAR	CLUB	AVG	G	AB	R	н	2B	3B	HR	RBI	SH	SF	HB	BB	SO	SB	CS	OBP	SLG	OPS
2016	DSL Red Sox2	.326	62	236	28	77	23	4	3	47	0	1	7	20	25	2	5	.394	.496	.890
2017	GCL Red Sox	.339	52	186	27	63	14	1	2	30	0	5	7	10	15	0	0	.385	.457	.842
	Greenville	.333	2	9	1	3	1	0	0	1	0	0	0	0	2	0	0	.333	.444	.777
2018	Greenville	.302	88	344	39	104	20	3	1	34	0	3	6	12	50	- 1	3	.334	.387	.721
2019	Salem	.276	117	446	61	123	23	2	9	71	0	7	11	22	71	10	7	.321	.397	.718
2020									D	id Not	Play									
2021	Portland	.289	87	325	66	94	14	3	13	44	Ó	3	8	32	63	2	4	.364	.471	.835
Minor	League Totals	.300	408	1546	222	464	95	13	28	227	0	19	39	96	226	15	19	.352	.433	.785

CELLUCCI. Brendan Michael

LHP

HT: 6-4; WT: 210; BATS: Left; THROWS: Left; BORN: 6/30/1998 in Philadelphia, PA; RESIDES: Wyncote, PA; SIGNED BY: Tim Collinsworth; ACQUIRED: Red Sox 12th pick (12th round, 377th overall) in the 2019 June Draft.

CAREER: Ranked by *Baseball America* as the Sox' No. 28 prospect in their 2021 midseason rankings...**2021:** Spent the entire season with Greenville, his High-A debut...Posted a 2.00 ERA (2 ER/9.0 IP) over his final 7 appearances... Made 10 appearances for the Scottsdale Scorpions in the Arizona Fall League...**PERSONAL:** Played at Tulane University...Attended William Penn Charter School in Philadelphia.

YEAR	CLUB	W-L	ERA	G-GS C	G-SHO	sv	IP	н	R	ER	HR	HB	BB	SO	SO/9	WHIP	AVG
2019	Lowell	1-0	5.25	8-0	0-0	0	12.0	14	7	7	1	1	7	17	12.75	1.75	.292
2020							Di	d Not	Play								
2021	Greenville	2-3	5.30	36-0	0-0	0	37.1	36	24	22	3	1	28	59	14.22	1.71	.252
Minor	League Totals	3-3	5.29	44-0	0-0	0	49.1	50	31	29	4	2	35	76	13.86	1.72	.262

Minor League Players, Continued

CEPEDA, Felix Manuel

HT: 6-	3; WT: 170; BA	TS: Ri	ght; T	IROWS	: Right;	BOF	RN: Bor	nao, N	/lonse	enor l	Voue	l, DR;	RESI	DES:	Bonac	o, Mon	senor
Nouel	, DR; Signed E	BY: Dor	ningo I	Brito an	d Eddie	Rome	ero; AC	QUIR	ED:	Signe	d as i	ntern	ationa	al free	agent	, 7/11/2	2017.
YEAR	CLUB	W-L	ERA	G-GS	CG-SHO	SV	IP	н	R	ER	HR	HB	BB	SO	SO/9	WHIP	AVG
2018	DSL Red Sox1	0-1	1.50	4-4	0-0	0	6.0	4	4	1	0	0	7	10	15.00	1.83	.174
2019	GCL Red Sox	2-4	6.16	10-8	0-0	0	38.0	39	30	26	4	1	20	29	6.87	1.55	.265
2020							Di	id Not	Play								
2021	FCL Red Sox	1-2	4.64	6-5	0-0	0	21.1	18	15	11	2	2	18	26	10.97	1.69	.214
Minor	League Totals	3-7	5.23	20-17	0-0	0	65.1	61	49	38	6	3	45	65	8.95	1.62	.240

CHACON, Juan Camilo

OF

HT: 6-2; WT: 170; BATS: Right; THROWS: Right; BORN: 12/4/2002 in Valera, VZ; RESIDES: Valera, VZ; **ACQUIRED:** Signed as an international free agent, 7/2/2019.

2021: Made his professional debut...Led DSL Red Sox Blue in runs (45), hits (51), and stolen bases (11)...Recorded a 15-game hitting streak from 9/2-21 (.346 AVG, 18-for-52), tied for the 2nd-longest in the Dominican Summer League in 2021...Made 27 starts in CF and 16 in RF...Recorded 2 assists at each position.

AVG G AB R H 2B 3B HR RBI SH SF HB BB SO SB CS OBP SLG OPS DSL Red Sox Blue .311 47 164 2021 45 51 5 2 1 8 0 0 7 26 26 11 7 .426 .384 .810

COBB, Casey Carlton

RHP

HT: 5-10; WT: 200; BATS: Right; THROWS: Right; BORN: 6/27/1996 in Hamilton, GA; RESIDES: Hamilton, GA; SIGNED BY: Danny Watkins; ACQUIRED: Signed as a non-drafted free agent, 6/29/2020.

2021: Split the season between Low-A Salem and High-A Greenville, his professional debut...Tossed 2.0+ innings in 23 of 30 outings, 3.0+ IP in 14, and a season-high 4.0 IP in 3...18 of his appearances were scoreless...**PERSONAL:** Attended the University of Alabama (2019-20) and Chattahoochee Valley Community College (2017-18)...Made 5 relief appearances for the Crimson Tide as a senior in 2020, going 2-0 with a 0.73 ERA (1 ER/12.1 IP).

YEAR	CLUB	W-L	ERA	G-GS C	G-SHO	sv	IP	н	R	ER	HR	HB	BB	SO	SO/9	WHIP	AVG
2020							Di	id Not	Play								
2021	Salem	2-0	2.18	24-1	0-0	3	53.2	38	17	13	3	2	13	58	9.73	0.95	.200
	Greenville	2-0	1.35	6-0	0-0	0	20.0	14	3	3	2	1	3	24	10.80	0.85	.194
Minor	League Totals	4-0	1.95	30-1	0-0	3	73.2	52	20	16	5	3	16	82	10.02	0.92	.198

CRUZ, Nathanael **RHP**

HT: 6-2; WT: 175; BATS: Right; THROWS: Right; BORN: 2/4/2003 in Santo Domingo, DR; RESIDES: Santo Domingo, DR; **ACQUIRED:** Signed as an international free agent, 7/2/2019.

YEAR CLUB W-L ERA G-GS CG-SHO SV IP H R ER HR HB RR SO SO/9 WHIP AVG Did Not Play 2020 FCL Red Sox 0-0 0 2021 5.2 4 2

CUBILLAN, Ricardo Higinio Hilario

HT: 6-0; WT: 155; BATS: Right; THROWS: Right; BORN: 2/1/1998 in Turmero, Aragua, VZ; RESIDES: Turmero, Aragua, VZ; SIGNED BY: Rolando Pino and Alex Requena; ACQUIRED: Signed as an international free agent, 8/29/2014.

CAREER: Has appeared defensively at SS (114 G), 2B (37 G), 1B (36 G), 3B (16 G), and LF (1 G).

YEAR	CLUB	AVG	G	AB	R	н	2B	3B	HR	RBI	SH	SF	НВ	BB	so	SB	CS	OBP	SLG	OPS
2016	GCL Red Sox	.000	2	6	2	0	0	0	0	1	0	0	0	2	2	0	0	.250	.000	.250
	DSL Red Sox1	.231	50	160	40	37	6	2	0	17	3	3	2	38	21	13	3	.379	.294	.673
2017	GCL Red Sox	.271	34	96	21	26	0	0	0	11	4	0	0	30	20	6	1	.444	.271	.715
2018	Greenville	.214	27	84	10	18	1	1	0	6	2	0	2	12	22	3	4	.327	.250	.577
	GCL Red Sox	.218	46	147	18	32	3	1	0	16	7	1	3	29	25	3	1	.356	.252	.607
2019	Portland	.286	5	14	1	4	0	0	0	0	0	0	0	3	6	0	0	.412	.286	.697
	Lowell	.288	27	73	17	21	3	2	0	10	2	2	2	17	11	4	3	.426	.384	.809
	Greenville	.100	3	10	1	1	0	0	0	0	0	0	0	1	3	0	0	.182	.100	.282
2020									D	id Not	Play									
2021	Portland	.125	10	16	0	2	0	0	0	0	0	0	0	0	1	0	0	.176	.125	.302
	Greenville	.313	4	16	3	5	1	0	0	3	0	0	0	2	4	0	0	.389	.375	.764
	FCL Red Sox	.462	4	13	3	6	0	0	0	3	0	0	0	1	3	1	0	.500	.462	.962
	Worcester	.000	1	1	0	0	0	0	0	0	0	0	0	0	1	0	0	.000	.000	.000
Minor	League Totals	.239	213	636	116	152	14	6	0	67	18	6	9	136	126	30	13	.377	.280	.657

OF

HT: 6-0; WT: 190; BATS: Right; THROWS: Right; BORN: 8/27/1997 in Mount Juliet, TN; RESIDES: Mount Juliet, TN; SIGNED BY: Stephen Hargett; ACQUIRED: Red Sox 8th pick (8th round, 257th overall) in the 2019 June Draft.

CAREER: Has appeared defensively in LF (52 G), CF (51 G), and RF (37 G)...2021: Split his first full professional season between Low-A Salem, High-A Greenville, and Double-A Portland...PERSONAL: Played 2 seasons at the University of Florida following his freshman year at Columbia State Community College in 2017...Named to the 2019 NCAA Lubbock All-Regional Team...In 2018, named to the All-Southeastern Conference Second Team and Gainesville Regional All-Tournament Team...Participated in the 2018 College Home Run Derby...Graduated from Summit High School.

YEAR	CLUB	AVG	G	AB	R	н	2B	3B	HR	RBI	SH	SF	HB	BB	SO	SB	CS	OBP	SLG	OPS
2019	Lowell	.203	37	118	19	24	3	3	2	15	1	1	5	14	43	2	1	.312	.331	.642
2020									D	id Not	Play									
2021	Salem	.265	31	98	14	26	6	0	4	17	0	1	1	13	31	4	1	.354	.449	.803
	Greenville	.182	60	214	30	39	11	1	7	29	1	1	1	23	67	1	2	.264	.341	.240
	Portland	.240	8	25	3	6	4	0	0	3	0	0	2	0	3	0	0	.296	.400	.696
Minor	League Totals	.209	136	455	66	95	24	4	13	64	2	3	9	50	144	7	4	.298	.365	.663

DAVIS, Joseph Erwin (Joe)

1B

HT: 6-0; WT: 230; BATS: Right; THROWS: Right; BORN: 10/31/1996 in Austin, TX; RESIDES: Austin, TX; SIGNED BY: Tim Collinsworth, ACQUIRED: Red Sox 19th pick (19th round, 587th overall) in the 2019 June Draft. **CAREER:** The Greenville Drive plan to give away a Joe Davis bobblehead in 2022, depicting Joe sitting outside his

camper and cooking sausages on an open fire...Named a 2019 New York-Penn League mid-season All-Star, starting the game at 1B...Led Short-A Lowell with 28 RBI in 2019...Hit a walk-off solo HR in the 9th inning of Game 2 of the NYPL Semi-Final Series vs. Batavia in 2019...2021: Split the season between Low-A Salem (48 G) and High-A Greenville (47 G)...Made 79 starts at 1B...Ranked 2nd among Sox farmhands in RBI (78) and HR (tied, 19)...Also ranked among the top 10 in hits (6th, 112), doubles (T-8th, 23), XBH (T-7th, 42), and total bases (3rd, 192)...Hit 2 HR twice, both with Salem, the first multi-HR games of his career: 6/6 at Lynchburg and 6/27 vs. Lynchburg... PERSONAL: Played 4 seasons at the University of Houston...Holds the program records for HR (53), RBI (223), XBH (107), and total bases (503), as well as the American Athletic Conference's records in hits (288), HR, RBI, doubles (53), and total bases...Named to the 2019 AAC Second Team as a 1B...Selected by the Rays in the 16th round of the 2015 June Draft (did not sign)...Graduated from Austin Bowie High School.

YEAR	CLUB	AVG	G	AB	R	н	2B	3B	HR	RBI	SH	SF	HB	BB	SO	SB	CS	OBP	SLG	OPS
2019	Lowell	.281	40	146	18	41	9	0	5	28	0	4	4	6	25	0	0	.319	.445	.764
2020								D	id No	Play										
2021	Salem	.333	48	189	32	63	16	0	10	49	0	4	1	17	41	0	1	.384	.577	.961
	Greenville	.261	47	188	24	49	7	0	9	29	0	1	4	8	33	0	0	.303	.441	.745
Minor	League Totals	.293	135	523	74	153	32	0	24	106	0	9	9	31	99	0	1	.337	.491	.829

DE LA ROSA, Luis Jose

RHP

HT: 6-1; WT: 170; BATS: Right; THROWS: Right; BORN: 7/6/2002 in Santo Domingo, DR; RESIDES: Santo Domingo, DR; SIGNED BY: Rafael Vasquez; ACQUIRED: From the Kansas City Royals with RHP Grant Gambrell to complete a 3-team trade, 6/4/2021.

CAREER: Named a Baseball America DSL All-Star in 2019...2021: Made his Red Sox organization debut...Allowed 6 runs in 0.2 IP on 7/20 vs. FCL Pirates Black; in his other 7 outings, posted a 1.04 ERA (3 ER/26.0 IP)...Tossed a season-high 5.0 innings twice: 8/30 vs. FCL Pirates Gold and 9/6 vs. FCL Rays.

YEAR	CLUB	W-L	ERA	G-GS (CG-SHO	SV	IP	Н	R	ER	HR	НВ	BB	SO	SO/9	WHIP	AVG
2019	DSL Royals1	2-1	2.33	12-11	0-0	0	38.2	28	10	10	0	0	7	52	12.10	0.91	.197
2020		Did Not Play															
2021	FCL Red Sox	1-0	3.04	8-5	0-0	1	26.2	19	9	9	1	4	9	21	7.09	1.05	.207
Minor	League Totals	3-1	2.62	20-16	0-0	1	65.1	47	19	19	1	4	16	73	10.06	0.96	.201

DE LA ROSA, Osvaldo Valentin

RHP

HT: 6-4: WT: 210: BATS: Right: THROWS: Right: BORN: 10/28/1997 in Banica. Elias Piña. DR: RESIDES: Banica. Elias Piña, DR: SIGNED BY: Manny Nanita and Rolando Pino: ACOUIRED: Signed as international free agent, 3/26/2018.

CAREER: Each of his 44 appearances has come in relief, 30 of which were scoreless.

TEAK	CLUB	VV-L	EKA	G-G5	CG-SHO	3 V	IP	п	ĸ	EK	пк	пв	ВВ	30	30/9	WHIP	AVG
2018	DSL Red Sox1	1-2	1.63	19-0	0-0	4	27.2	20	7	5	0	4	8	36	11.71	1.01	.204
2019	Lowell	5-1	1.75	17-0	0-0	3	25.2	16	5	5	2	2	12	27	9.47	1.09	.180
2020							Di	id Not	Play								
2021	FCL Red Sox	0-0	6.94	8-0	0-0	0	11.2	14	13	9	5	0	4	8	6.17	1.54	.292
Minor	League Totals	6-3	2.63	44-0	0-0	7	65.0	50	25	19	7	6	24	71	9.83	1.14	.213

HT: 6-2; WT: 185; BATS: Left; THROWS: Right; BORN: 7/6/1998 in Willingboro, NJ; RESIDES: Lumberton, NJ; SIGNED BY: Ray Fagnant; ACQUIRED: Red Sox 29th pick (29th round, 881st overall) in the 2017 June Draft.

CAREER: Has played LF (70 GS) and RF (36 GS) during his professional career...In 2021, named High-A Offensive Player of the Week for 5/17-23...Named a 2018 New York-Penn League mid-season All-Star...2021: Led Red Sox minor leaguers in HR (24), RBI (80), and SLG (.523), also ranking among the top 10 in OBP (9th, .368), OPS (3rd, .891), walks (4th, 55), XBH (6th, 44), total bases (T-5th, 184), and runs (T-2nd, 73)...Led High-A East in RBI and ranked among the top 5 in HR (T-1st), OBP (5th), SLG (5th), OPS (4th), walks (T-2nd), and runs (3rd)...PERSONAL: Attended Rancocas Valley Regional (NJ) High School.

YEAR	CLUB	AVG	G	AB	R	Н	2B	3B	HR	RBI	SH	SF	HB	BB	SO	SB	CS	OBP	SLG	OPS
2017	GCL Red Sox	.257	28	74	9	19	5	0	2	15	1	0	5	14	28	1	1	.409	.405	.814
2018	Lowell	.306	47	170	30	52	12	1	4	23	0	1	4	12	60	0	1	.364	.459	.822
2019	Greenville	.202	60	208	18	42	7	2	4	21	5	0	3	16	80	0	0	.269	.313	.581
2020								0	old No	t Play										
2021	Greenville	.261	97	352	73	92	20	0	24	80	0	4	7	55	114	1	0	.368	.523	.891
Minor	League Totals	.255	232	804	130	205	44	3	34	139	6	5	19	97	282	2	2	.347	.444	.791

DECKER, Nicholas David (Nick)

OF

HT: 6-0; WT: 210; BATS: Left; THROWS: Left; BORN: 10/2/1999 in Philadelphia, PA; RESIDES: Southampton, NJ; **SIGNED BY:** Ray Fagnant; **ACQUIRED:** Red Sox 2nd pick (2nd round, 64th overall) in the 2018 June Draft.

CAREER: Entered the 2021 season ranked by Baseball America as the Red Sox' No. 29 prospect...Finished 2021 ranked by MLB.com as the Sox' No. 21 prospect...Has appeared defensively in RF (78 GS), LF (50 GS), and CF (4 GS)...2021: Spent the majority of the season with Low-A Salem (64 G), also appearing for the Rookie-level FCL Red Sox during a rehab assignment (8 G)...Set career highs in games, hits, runs, AVG, 2B, HR, XBH, and RBI...PERSONAL: Named the 2018 Gatorade New Jersey Baseball Player of the Year, Seneca High School's 1st player to receive the honor... Batted .492 (29-for-59) with 7 HR as a senior in 2018...Logged 6.0 scoreless IP in the 2018 South Jersey Group 3 championship, his 1st start of the season...Played in the 2017 Perfect Game All-American Classic in Petco Park.

YEAR	CLUB	AVG	G	AB	R	н	2B	3B	HR	RBI	SH	SF	HB	BB	SO	SB	CS	OBP	SLG	OPS
2018	GCL Red Sox	.250	2	4	1	1	1	0	0	0	0	0	0	1	1	0	0	.400	.500	.900
2019	Lowell	.247	53	170	23	42	10	5	6	25	0	3	1	21	59	4	5	.328	.471	.799
2020	Did Not Play																			
2021	Salem	.276	68	250	55	69	18	1	8	39	0	1	4	37	83	4	2	.377	.452	.829
	FCL Red Sox	.154	5	13	1	2	0	0	0	1	0	0	0	4	4	0	0	.353	.154	.507
Minor	League Totals	.261	128	437	80	114	29	6	14	65	0	4	5	63	147	8	7	.358	.451	.808

DIAZ, Jonathan Merced

HT: 5-11; WT: 170; BATS: Left; THROWS: Right; BORN: 7/7/1999 in Santo Domingo Centro, Santo Domingo, DR; RESIDES: Santo Domingo Centre, Santo Domingo, DR; SIGNED BY: Eddie Romero and Manny Nanita; **ACQUIRED:** Signed as an international free agent, 7/2/2017.

CAREER: Has thrown out 29 of 81 (35.8%) attempted base stealers over 58 games at catcher.

YEAR	CLUB	AVG	G	AB	R	Н	2B	3B	HR	RBI	SH	SF	HB	BB	SO	SB	CS	OBP	SLG	OPS
2017	DSL Red Sox	.270	19	63	8	17	4	0	2	10	0	0	0	6	13	1	2	.333	.429	.762
2018	GCL Red Sox	.261	27	92	6	24	4	3	1	14	0	1	0	8	23	0	0	.317	.402	.719
2019	Lowell	.243	29	103	15	25	8	3	1	7	0	0	1	9	32	2	1	.310	.408	.718
2020	2019 Lowell .243 29 103 15 25 8 3 1 7 0 0 1 9 32 2 1 .310 .408 .718 2020 Did Not Play																			
2021	FCL Red Sox	.250	6	16	0	4	4	0	0	8	1	0	0	3	4	0	1	.368	.500	.868
	Salem	.282	11	39	5	11	1	0	2	12	0	0	0	3	11	0	0	.333	.462	.795
Minor	League Totals	.259	92	313	34	81	21	6	6	51	1	1	1	29	83	3	4	.323	.422	.744

DIVALERIO, Jordan Drew

RHP

HT: 6-1; WT: 200; BATS: Right; THROWS: Right; BORN: 10/9/1997 in Berwick, PA; RESIDES: Philadelphia, PA; **SIGNED BY**: Ray Fagnant; **ACQUIRED**: Signed as a non-drafted free agent, 6/16/2020.

2021: Led Low-A Salem in wins (9) and ranked 3rd in appearances (tied, 31) and innings (72.1)...PERSONAL: Pitched at St. Joseph's University (PA)...In 2020, was tied for the Atlantic 10 lead with 33 SO and 3 wins when the season was stopped...Named to the 2019 Philadelphia Big 5 Baseball All-Big 5 Team...Attended Berwick (PA) High School.

					. 9									,	9		
YEAR	CLUB	W-L	ERA	G-GS CG	-SHO	SV	IP	Н	R	ER	HR	HB	BB	SO	SO/9	WHIP	AVG
2020							Di	d Not	Play								
2021	Salom	0.4	5 72	21.1	0.0	Λ	72.1	02	50	16	0	2	16	72	9.06	1 27	297

DOBBINS, Hunter

2021

RHP

HT: 6-2; WT: 185; BATS: Right; THROWS: Right; BORN: 8/30/1999 in Bryan, TX; RESIDES: Bryan, TX; SIGNED BY: Chris Reilly; ACQUIRED: Red Sox 8th pick (8th round, 226th overall) in the 2021 MLB Draft.

PERSONAL: Pitched at Texas Tech University (2019-20) but missed his junior season after undergoing Tommy John surgery in March 2021...His father, Lance, pitched for 2 seasons (1996-97) in the Diamondbacks organization. YEAR CLUB W-L ERA G-GS CG-SHO SV н ER HR HB BB

Did Not Play

Minor League Players, Continued

DROHAN, Shane Liam LHP

HT: 6-3; WT: 195; BATS: Left; THROWS: Left; BORN: 1/7/1999 in Fort Lauderdale, FL; RESIDES: West Palm Beach, FL; SIGNED BY: Dante Ricciardi; ACQUIRED: Red Sox 4th pick (5th round, 148th overall) in the 2020 June Draft.

2021: Made 23 starts for Low-A Salem, his professional debut...Tied for the Red Sox organization lead in starts and ranked T-6th in wins (7)...Named Low-A East Pitcher of the Week for 7/26-8/1...Posted a 3.60 ERA (6 ER/15.0 IP) with 20 SO over 4 starts in September...Recorded a season-high 9 SO on 9/2 vs. Fredericksburg (5.0 IP)... **PERSONAL:** Pitched at Florida State University from 2018-20...Selected by the Phillies in the 23rd round of the 2017 June Draft (did not sign)...Pitched for Falmouth of the Cape Cod Baseball League in 2019...Attended Cardinal Newman High School in West Palm Beach, FL...His father, Bill Drohan, pitched in the Royals system from 1987-90.

BB W-L ERA G-GS CG-SHO SV н R ER HR HB SO SO/9 WHIP AVG 2020 Did Not Play 3.96 2021 Salem 23-23 0-0 88 2 81 44 39 86 8.73 1.42 .245

ENCARNACIÓN, Juan Daniel

RHP

HT: 6-2; WT: 175; BATS: Right; THROWS: Right; BORN: 3/30/2001 in San Pedro de Macoris, DR; RESIDES: San Pedro de Macoris, DR; SIGNED BY: Manny Nanita and Todd Claus; ACQUIRED: Signed as international free agent, 9/3/2018.

CAREER: Made a team-high 14 starts for the DSL Red Sox2 during his 1st season in 2019, allowing 2 ER or fewer in 10 of his outings...**2021:** Led the FCL Red Sox in starts (10), innings (45.2), and strikeouts (56)...Named FCL Pitcher of the Month for July...Tossed 4.0+ innings in 9 of his starts, and a season-high 5.0 innings in 3 of them.

W-I ERA G-GS CG-SHO SV ΙP н R FR HR 2019 DSL Red Sox2 0-5 3.86 14-14 0-0 0 56.0 52 29 24 24 7.86 1.36 .257 49 2020 Did Not Play FCI Red Sox 2 96 12-10 0-0 n 45.2 15 7 3 0 99 201 2021 2-1 34 17 11 56 11 04 Minor League Totals 2-6 3.45 26-24 0-0 101.2 86 46 10 35 105 9.30 1.19 .232

ERRO, Alex Lee C

HT: 5-10; WT: 180; BATS: Switch; THROWS: Right; BORN: 12/5/1997 in Evanston, IL; RESIDES: Miami, FL; SIGNED BY: Todd Gold; ACQUIRED: Red Sox 17th pick (17th round, 527th overall) in the 2019 June Draft.

CAREER: Has appeared defensively at C (57 GS), 3B (38 G, 35 GS), 2B (19 GS), and 1B (8 G, 6 GS)...**PERSONAL:** Played at Northwestern University (2017-19)...Named First-Team All-Big Ten as a junior...Led the team with 68 hits and 96 total bases while batting .322 (68-for-211)...Graduated from Gulliver Preparatory School.

CLUB AVG G R н 2B 3B HR RBI SH SF HB BB SO CS **OBP** SLG OPS 2019 Lowell .277 43 141 16 39 5 0 0 17 2 18 1 1 .320 .312 .632 2020 Did Not Play 2021 242 90 327 50 79 16 2 2 33 3 41 75 .331 321 652 Salem 6 Minor League Totals .252 133 468 66 118 21 2 2 50 2 50 93 7 5 .328 .318 .646 3

ESPLIN, Tyler Daniel

OF

HT: 6-3; WT: 230; BATS: Left; THROWS: Right; BORN: 7/6/1999 in Lake Forest, IL; RESIDES: Lake Bluff, IL; SIGNED BY: Stephen Hargett; ACQUIRED: Red Sox 7th pick (7th round, 221st overall) in the 2017 June Draft.

CAREER: Has appeared in RF (156 GS), CF (56 GS), and LF (22 GS)...Entered 2020 ranked by *Baseball America* as the Red Sox' No. 28 prospect...In 2019, led High-A Salem in doubles (26)...**PERSONAL:** Attended IMG Academy.

YEAR CLUB AVG G ΑB R н 2B 3B HR RBI SH SF HB BB SO SB CS OBP SLG OPS 2017 GCL Red Sox .271 22 85 16 23 4 0 2 11 0 0 2 26 1 0 .340 .388 .728 2018 Lowell .217 52 184 18 40 7 4 3 24 0 1 0 23 53 5 2 303 348 .651 2019 Greenville .253 100 387 52 98 26 3 43 40 107 .326 .375 .701 5 0 0 0 0 0 0 0 0 2 0 0 .333 .200 .533 Salem .2002020 Did Not Play 78 42 60 2021 Greenville .202 297 14 30 0 2 38 90 0 .296 .276 .572 **Minor League Totals** .232 254 958 128 222 51 12 108 8 109 278 16 .314 .339 .653 8 6 5

FELIZ, Albert 1B/OF

HT: 6-2; WT: 200; BATS: Right; THROWS: Right; BORN: 4/13/2002 in Santo Domingo, DR; RESIDES: San Jose de Las Matas, Santiago, DR; SIGNED BY: Manny Nanita and Todd Claus; ACQUIRED: Signed as international free agent, 7/2/2018.

CAREER: Has appeared in LF (32 G, 31 GS), 1B (30 G, 29 GS), RF (6 G, 4 GS), and CF (1 G)...Has also made 1 pitching appearance...In 2019, led the DSL Red Sox1 in doubles (15), HR (9), RBI (47), and games (66)...Hit 3 HR and had 6 RBI on 6/6 vs. the DSL Rays1...Was 1 of only 3 players in the DSL to hit 3 HR in a game in 2019, and was the Red Sox' 1st DSL player with a 3-HR game since at least 2006.

YEAR	CLUB	AVG	G	AB	R	н	2B	3B	HR	RBI	SH	SF	НВ	BB	so	SB	CS	OBP	SLG	OPS	
2019	DSL Red Sox1	.250	66	236	29	59	15	0	9	47	0	4	3	23	76	3	3	.320	.428	.748	
2020	Did Not Play																				
2021	FCL Red Sox	.180	20	50	4	9	5	0	0	5	0	0	0	10	22	0	1	.317	.280	.597	
Minor	League Totals	.238	86	286	33	68	20	0	9	52	0	4	3	33	98	3	4	.319	.402	.721	

FELIX, Jhonny David

HT: 6-0; WT: 180; BATS: Switch; THROWS: Right; BORN: 9/4/1998 in San Francisco de Macoris, DR; RESIDES: Brighton, MA; SIGNED BY: Lane Decker; ACQUIRED: Signed as a non-drafted free agent, 7/24/2021.

PERSONAL: Played 2 seasons at Western Oklahoma State College (2020-21)...Attended Brighton High School (MA)... Selected by MIA in the 21st round of the 2019 June Draft but did not sign...Played for Purcelville in the Valley Baseball League in the summer of 2019...Father, Julian, played 13 ML seasons as an infielder for STL (1960-71) and CIN (1972), and was a member of STL's 1967 World Series champion team that defeated the Impossible Dream Red Sox.

G-GS CG-SHO SV ΙP YEAR CLUB W-I FRA н R FR HR HR SO SO/9 WHIP AVG FCL Red Sox 0-1 30.00 2021 5-0 0-0 0 10 4.33 .467

FERNANDEZ, Ryan Austin

RHP

HT: 6-0; WT: 170; BATS: Right; THROWS: Right; BORN: 6/11/1998 in Tampa, FL; RESIDES: Tampa, FL; SIGNED BY: Stephen Hargett; ACQUIRED: Red Sox 23rd pick (23rd round, 700th overall) in the 2018 June Draft.

2021: Posted a 1.50 ERA in 17 appearances for Low-A Salem... Promoted to High-A Greenville on 8/14... PERSONAL: Pitched at Hillsborough Community College (Tampa, FL) in 2018...Attended Alonso High School in Tampa.

YEAR	CLUB	W-L	ERA	G-GS C	G-SHO	sv	IP	Н	R	ER	HR	HB	BB	SO	SO/9	WHIP	AVG
2018	GCL Red Sox	1-1	3.46	10-7	0-0	0	26.0	28	10	10	3	0	6	31	10.73	1.31	.269
2019	Lowell	4-1	2.49	17-1	0-0	4	43.1	30	15	12	2	0	11	38	7.89	0.95	.188
2020							D	id Not	Play								
2021	Salem	3-1	1.50	17-0	0-0	2	36.0	33	10	6	0	0	9	42	10.50	1.17	.239
	Greenville	1-0	4.32	7-0	0-0	0	16.2	13	8	8	3	2	5	18	9.72	1.08	.213
Minor	League Totals	9-3	2.66	51-8	0-0	6	122.0	104	43	36	8	2	31	129	9.52	1.11	.225

FLORES, Antoni Daniel

SS

HT: 6-1; WT: 207; BATS: Right; THROWS: Right; BORN: Valenica, Carabobo, VZ; RESIDES: Valencia, Carabobo, VZ; SIGNED BY: Angel Escobar and Eddie Romero; ACQUIRED: Signed as international free agent, 7/2/2017.

CAREER: Entered the 2019 season ranked by *Baseball America* as the Red Sox' No. 9 prospect.

YEAR	CLUB	AVG	G	AB	R	Н	2B	3B	HR	RBI	SH	SF	HB	BB	SO	SB	CS	OBP	SLG	OPS
2018	DSL Red Sox2	.347	13	49	10	17	3	1	1	14	0	0	0	8	7	0	1	.439	.510	.949
	GCL Red Sox	.250	2	4	0	1	0	1	0	0	0	0	0	1	1	0	0	.400	.750	1.150
2019	Lowell	.193	55	181	14	35	4	1	0	12	0	1	1	25	59	- 1	3	.293	.227	.520
2020	2019 Lowell .193 55 181 14 35 4 1 0 12 0 1 1 25 59 1 3 .293 .227 .520 2020 Did Not Play																			
2021	FCL Red Sox	.230	8	27	4	6	0	0	0	2	0	0	0	6	9	0	0	.364	.222	.586
	Salem	.232	45	151	23	35	12	0	1	22	0	3	4	21	38	2	1	.335	.331	.666
Minor	League Totals	.228	123	412	51	94	19	3	2	50	0	4	5	61	114	3	5	.332	.303	.635

GAMBRELL, Grant

RHP

HT: 6-4; WT: 225; BATS: Left; THROWS: Right; BORN: 11/21/1997 in Clovis, CA; RESIDES: Corvallis, OR; SIGNED BY: Joe Ross; ACQUIRED: From the Kansas City Royals with RHP Luis De La Rosa to complete a 3-team trade, 6/4/2021. CAREER: Selected by KC in the 3rd round of the 2019 June Draft...2021: Split the season between High-A Quad Cities (KC) and High-A Greenville (BOS)...Tossed at least 5.0 innings in 7 starts, including a season-high 6.0 IP on 7/3 with Greenville vs. Winston-Salem...PERSONAL: In 2020, made 1 start for the Sugar Land Lightning Sloths of the independent Constellation Energy League...Played 3 seasons at Oregon State University (2017-19), where he helped win the 2018 College World Series...Named All-Pac-12 Conference Honorable Mention in 2018 and '19... Graduated from Buchanan High School (CA).

YEAR	CLUB	W-L	ERA	G-GS	CG-SHO	SV	IP	н	R	ER	HR	HB	BB	SO	SO/9	WHIP	AVG
2019	Idaho Falls	1-6	6.67	11-10	0-0	0	27.0	41	25	20	5	2	11	28	9.33	1.93	.347
2020	Sugar Land (Ind.)	0-0	9.00	1-1	0-0	0	1.0	2	1	1	0	5	5	1	9.00	7.00	.500
2021	Quad Cities	2-1	4.37	5-5	0-0	0	22.2	16	12	11	5	0	7	18	7.15	1.01	.190
	Greenville	1-6	7.16	8-8	0-0	0	32.2	44	29	26	8	5	14	38	10.47	1.78	.314
Minor	League Totals	4-13	6.23	24-23	0-0	0	82.1	101	66	57	18	7	32	84	9.18	1.62	.295
Indepe	ndent La. Totals	0-0	9.00	1-1	0-0	0	1.0	2	1	1	0	5	5	1	9.00	7.00	.500

GARCIA, Jose Armando

C

HT: 5-11; WT: 225; BATS: Right; THROWS: Right; BORN: 5/3/1998 in Miami, FL; RESIDES: Miami, FL; **SIGNED BY:** Willie Romay; **ACQUIRED:** Signed as a non-drafted free agent, 6/24/2020.

2021: Appeared in 19 games (17 GS) at catcher...Threw out 10 of 36 attempted base stealers (27.8%)... PERSONAL: Attended Florida International University (20018-20)...Named 2018 Conference USA Freshman of the Year...Graduated in 2017 from Doral Academy.

YEAR	CLUB	AVG	G	AB	R	Н	2B	3B	HR	RBI	SH	SF	HB	BB	SO	SB	CS	OBP	SLG	OPS
2020		Did Not Play																		
2021	FCL Red Sox	.264	19	53	9	14	4	1	1	12	0	1	3	9	17	0	0	.394	.434	.828
	Salem	.000	2	7	0	0	0	0	0	0	0	0	0	0	3	0	0	.000	.000	.000
Minor	League Totals	.233	21	60	9	14	4	1	1	12	0	1	3	9	17	0	0	.356	.383	.740

Minor League Players, Continued

GERMAN, Franklin (Frank)

RHP

HT: 6-2; WT: 195; BATS: Right; THROWS: Right; BORN: 9/22/2017 in Queens, NY; RESIDES: Tampa, FL; ACQUIRED: From the New York Yankees with RHP Adam Ottavino, 1/25/2021.

CAREER: Ranked by *Baseball America* as the Yankees' No. 23 prospect in 2019...Originally signed by NYY as a 4th-round selection in the 2018 June Draft...**2021:** Attended ML Spring Training camp with the Sox as a non-roster invitee, his first big league camp...Ranked 2nd among Double-A Portland pitchers in starts (18) and innings (84.1)... Tossed 5.0+ innings 7 times...**PERSONAL:** Last name is pronounced JUR-min...Pitched for Wareham in the Cape Cod Baseball League in 2017...Made 11 starts for Mallard in the Northwoods League in the summer of 2016...Pitched 3 seasons at the University of North Florida (2016-18)...Named a Golden Spikes semifinalist as a junior...Earned ASUN All-Conference First Team honors as a sophomore and junior...Graduated from Bishop McLaughlin High School (FL).

YEAR	CLUB	W-L	ERA	G-GS	CG-SHO	sv	IP	н	R	ER	HR	НВ	BB	SO	SO/9	WHIP	AVG	
2018	GCL Yankees West	0-0	0.00	1-1	0-0	0	2.0	0	0	0	0	0	0	3	13.50	0.00	.000	
	Staten Island	1-3	2.22	10-4	0-0	1	28.1	22	9	7	0	0	6	38	12.07	0.99	.206	
2019	Tampa	4-4	3.79	16-15	0-0	0	76.0	70	35	32	9	3	35	82	9.71	1.38	.248	
	GCL Yankees East	0-1	6.75	2-2	0-0	0	4.0	3	3	3	1	2	1	5	11.25	1.00	.214	
	GCL Yankees West	0-0	18.00	1-1	0-0	0	1.0	2	2	2	0	0	2	0	0.00	4.00	.500	
2020							D	Did Not Play										
2021	Portland	3-9	5.12	24-18	0-0	2	84.1	99	61	48	12	2	30	72	7.68	1.53	.285	
Minor League Totals		8-17	4.23	54-41	0-0	3	195.2	196	110	92	22	7	74	200	9.20	1.38	.258	

GETTYS, Michael Edward

RHP

LHP

HT: 6-1; WT: 217; BATS: Right; THROWS: Right; BORN: 10/22/1995 in Gainesville, GA; RESIDES: Flowery Branch, GA; SIGNED BY: Andrew Salvo; ACQUIRED: Signed as a minor league free agent, 11/10/2020.

CAREER: Is entering his 1st full season as a pitcher, converting from an outfielder during the 2021 season...Has made 474 starts in CF, 45 in RF, and 2 in LF...Has recorded 84 OF assists...Recorded 10+ assists in a season 4 times, including 21 in 2015 for Single-A Fort Wayne and 16 in 2018 for Double-A San Antonio...Spent his first 7 seasons in the SD system after being selected by the club in the 2nd round of the 2014 June Draft...Named a mid-season All Star twice (2016, Single-A Midwest League; 2018, Double-A Texas League) and post-season All Star once (Rookie-level Arizona League)...In 2019, his 1st season at the Triple-A level, led Padres minor leaguers in HR (31), RBI (91), XBH (65), total bases (262), and runs (97) in 128 games for El Paso...Also led the club in 2019 in doubles (29), triples (5), and stolen bases (16)...**2021**: Attended ML Spring Training camp with BOS as a non-roster invitee, his 2nd consecutive big league camp (also 2020 with SD)...Began the season with Triple-A Worcester...Made 15 starts in CF, 15 in RF, and 2 in LF...Transferred to Rookie-level FCL Red Sox on 8/31...Made 5 relief appearances, going 1-0 with a 3.60 ERA (2 ER/S.O IP)...**PERSONAL**: Last name is pronounced GET-eez...Participated in the 2013 Perfect Game All-American Classis at PETCO Park in San Diego...Graduated from Gainesville High School (GA), where he was named the *Gainesville Times* Player of the Year in 2012 as a sophomore and again in 2014 as a senior.

YEAR	CLUB	AVG	G	AB	R	н	2B	3B	HR	RBI	SH	SF	HB	BB	SO	SB	cs	OBP	SLG	OPS	
2014	AZL Padres	.310	52	213	29	66	8	5	3	38	3	1	1	15	66	14	2	.353	.437	.790	
2015	Fort Wayne	.231	122	494	62	114	27	6	6	44	5	1	1	28	162	20	10	.271	.346	.617	
2016	Fort Wayne	.304	68	257	37	78	10	5	3	27	2	2	10	18	69	24	10	.369	.416	.786	
	Lake Elsinore	.306	60	248	40	76	13	0	9	33	2	2	3	17	77	9	6	.356	.468	.823	
2017	Lake Elsinore	.254	116	457	84	116	22	4	17	51	2	2	6	46	191	22	8	.329	.431	.760	
2018	San Antonio	.230	125	431	51	99	22	3	15	53	1	4	6	31	160	17	6	.290	.399	.689	
2019	El Paso	.256	128	507	97	130	29	5	31	91	6	0	5	33	168	14	6	.305	.517	.822	
2020								D	id No	Play											
2021	Worcester	.201	46	149	24	30	7	0	5	14	0	2	3	12	60	7	1	.271	.349	.620	
Minor	League Totals	.257	717	2756	424	709	138	28	89	351	21	14	35	200	953	127	49	.313	.425	.738	
				_											_						
YEAR	CLUB	W-L	. ER	A G	-GS (CG-SHO	SV		IP	Н	R	ER	HR	HB	BI	В 🤋	50	SO/9	WHIP	AVG	

2021 FCL Red Sox 1-0 3.60 5-0 0-0 0 5.0 5 2 2 1 0 4 5 9.00 1.80 .263

HT: 6-0; WT: 190; BATS: Left; THROWS: Left; BORN: 10/20/1994 in Miami, FL; RESIDES: Phoenix, AZ; SIGNED BY: Vaughn Williams; ACQUIRED: Red Sox 36th pick (36th round, 1,091st overall) in the 2017 June Draft. CAREER: Has posted season ERAs of 3.06 (2017), 2.02 (2018), 2.20 (2019), and 3.64 (2021)...Allowed 0 HR in 32.1 IP in his pro debut in 2017...2021: His first 3 appearances came with High-A Greenville...Posted a 3.43 ERA (15 ER/39.1 IP) over 26 appearances for Portland, his Double-A debut...Made 16 consecutive scoreless appearances from 7/8-9/16 (24.0 IP)...PERSONAL: Pitched for the University of Arizona from 2015-17 and for Cotuit of the Cape Cod Baseball

League in 2016...Graduated from Desert Vista (AZ) High School...Is the son of the late ESPN reporter Pedro Gomez.

YEAR	CLUB	W-L	ERA	G-GS	CG-SHO	SV	IP	Н	R	ER	HR	HB	BB	SO	SO/9	WHIP	AVG
2017	GCL Red Sox	2-1	1.98	13-1	0-0	2	27.1	27	11	6	0	0	7	25	8.23	1.24	.252
	Lowell	0-1	9.00	3-0	0-0	0	5.0	8	6	5	0	0	3	6	10.80	2.20	.364
2018	Lowell	2-0	1.65	11-1	0-0	0	27.1	19	6	5	1	0	4	24	7.90	0.84	.188
	Greenville	0-1	3.24	7-0	0-0	1	8.1	10	4	3	2	0	2	10	10.80	1.44	.303
2019	Greenville	2-0	1.09	14-0	0-0	5	24.2	13	4	3	2	1	4	37	13.5	0.69	.149
	Salem	1-2	2.80	25-0	0-0	2	45.0	42	18	14	6	0	20	38	7.60	1.38	.255
2020							0	id Not	Play								
2021	Greenville	0-0	4.70	3-0	0-0	0	7.2	10	4	4	1	0	1	10	11.74	1.43	.313
	Portland	1-1	3.43	26-0	0-0	0	39.1	37	16	15	3	1	12	50	11.44	1.25	.252
Minor League Totals		8-6	2.68	102-2	0-0	10	184.2	166	69	55	15	2	53	200	9.75	1.19	.239

GOMEZ, Rio Andres

GONZALEZ, Bryan Antonio

HT: 6-2; WT: 220; BATS: Right; THROWS: Right; BORN: 9/18/2001 in Villa Mella, DR; RESIDES: Villa Mella, Santo Domingo, DR; SIGNED BY: Domingo Brito and Todd Claus; ACQUIRED: Signed as an international free agent, 7/2/2018.

CAREER: Has made 37 starts in RF. 20 in LF. and 3 in CF...In 2019. led the DSL Red Sox2 in runs (43). triples (4). HR (9), and RBI (41)...Recorded 10 OF assists and 1 DP...Hit 3 HR in his first 2 games of the season...2021: Led the FCL Red Sox in HR (5), RBI (27), and runs scored (28), also ranking 2nd in stolen bases (8-for-8).

HR RBI SH SF HB BB SO SB YEAR CLUB AVG G AB R н 2B 3B CS OBP DSL Red Sox2 2019 .251 67 255 41 0 3 .341 .435 .777 2020 Did Not Play 2021 FCL Red Sox .230 39 139 5 27 0 2 19 .323 .712 Minor League Totals .244 106 394 17 5 14 27 49 131 15 3 .335 .419 .754 96 7

GONZALEZ, Wilkelman David

RHP

HT: 6-0; WT: 170; BATS: Right; THROWS: Right; BORN: 3/25/2002 in Maracay, Aragua, VZ; RESIDES: Maracay, Aragua, VZ; SIGNED BY: Wilder Lobo and Rolando Pino; ACQUIRED: Signed as an international free agent, 7/2/2018.

CAREER: Enters 2022 ranked by Baseball America as the Red Sox' No. 13 prospect...2021: Ranked 2nd on the FCL Red Sox in starts (7), innings (35.1), and strikeouts (tied, 46)...Struck out 9 batters with 0 BB over 5.0 IP in back-toback starts on 7/12 vs. FCL Rays and 7/19 vs. FCL Orioles...Tossed a season-high 5.0 innings in 5 of his final 6 starts.

YEAR	CLUB	W-L	ERA	G-GS	CG-SHO	SV	IP	н	R	ER	HR	HB	BB	SO	SO/9	WHIP	AVG
2019	DSL Red Sox1	0-3	3.30	14-14	0-0	0	46.1	34	22	17	3	3	24	44	8.55	1.25	.209
2020							Di	d Not	Play								
2021	FCL Red Sox	4-2	3.60	8-7	1-0	0	35.0	29	16	14	1	3	8	46	11.83	1.06	.223
	Salem	0-0	1.53	4-4	0-0	0	17.2	13	5	3	1	1	8	20	10.19	1.19	.206
Minor	League Totals	4-5	3.09	26-25	1-0	0	99.0	76	43	34	5	7	40	110	10.00	1.17	.213

GRANBERG, Devlin Carter

1B/OF

HT: 6-2; WT: 225; BATS: Right; THROWS: Right; BORN: 9/8/1995 in Englewood, CO; RESIDES: Hudson, CO; **SIGNED BY:** Brandon Agamennone: **ACOUIRED:** Red Sox 6th pick (6th round, 190th overall) in the 2018 June Draft. CAREER: Named a mid-season All-Star in 2018 (New York-Penn League) and 2019 (South Atlantic League)...In 2018, led Short-A Lowell in hits (67), runs (40), doubles (18), and RBI (29)...Has made 78 starts at 1B and 30 in the OF...2021: Split the season between High-A Greenville and Double-A Portland, his Double-A debut...Ranked among Red Sox organization leaders in HR (T-4th, 17), RBI (4th, 74), hits (8th, 106), doubles (T-8th, 23), XBH (T-7th, 42), total bases (T-5th, 184), and runs scored (T-5th, 69)...From the time of his assignment to Portland (6/16) through the end of the season, led the Sea Dogs in runs (48) and hits (75), also ranking T-2nd in RBI (45) and T-3rd in HR (10)... PERSONAL: Played baseball at Creighton University (2015), Cisco College (2016), and Dallas Baptist University (2017-18)...Hit a school-record .408 over 2 seasons at DBU...Named Missouri Valley Conference Player of the Year in 2018 following a senior season in which he set a program record with a .443 AVG and won his 2nd consecutive MVC batting title...Ranked in the top 10 nationally in hits (1st, 112), AVG (2nd), OBP (3rd, .541), runs (5th, 72), OPS (5th, 1.221), and RBI (10th, 70)...In 2018, earned First Team All-MVC honors and 3 MVC Player of the Week honors and was selected as the Most Outstanding Player of in the Fayetteville Regional...Named 2016 North Texas Junior College Athletic Conference Player of the Year and was a First Team All-Conference selection...Named the Marucci Elite Hitter of the Junior College World Series and selected to the All-Tournament team as a sophomore in 2016 after hitting .688, a mark tied by 3 others for the highest AVG in JUCO World Series history, including Hall of Famer Kirby Puckett...Graduated from Holy Family High School, where he won 2 state titles in baseball and 1 in basketball.

YEAR	CLUB	AVG	G	AB	R	н	2B	3B	HR	RBI	SH	SF	HB	BB	so	SB	cs	OBP	SLG	OPS
2018	Lowell	.300	61	223	40	67	18	0	4	29	0	2	6	25	49	8	1	.383	.435	.818
2019	Greenville	.286	99	357	57	102	19	5	8	45	0	3	15	45	79	6	4	.386	.434	.820
	Salem	.222	25	90	9	20	6	0	0	11	0	2	3	4	16	1	1	.273	.289	.562
2020									0	oid Not	Play									
2021	Greenville	.326	27	95	21	31	7	1	7	29	Ó	2	4	12	16	1	0	.416	.642	1.058
	Portland	.286	69	262	48	75	16	1	10	45	0	1	7	11	54	4	1	.331	.469	.800
Minor	League Totals	.287	281	1027	175	295	66	7	29	159	0	10	35	97	214	20	7	.365	.450	.815

GROSHANS, Jaxx

C

HT: 6-0; WT: 200; BATS: Right; THROWS: Right; BORN: 7/20/1998 in Lafayette, LA; RESIDES: Magnolia, TX; SIGNED BY: Lane Decker; ACQUIRED: Red Sox 5th pick (5th round, 167th overall) in the 2019 June Draft.

CAREER: Has appeared in 81 games at catcher, all starts, and 1 game at 3B...Has thrown out 26 of 78 attempted base stealers (33.3%)...2021: Split the season between Low-A Salem and High-A Greenville, his debut at each level...Posted a .281/.373/.456/.830 batting line between the clubs.

YEAR	CLUB	AVG	G	AB	R	Н	2B	3B	HR	RBI	SH	SF	HB	BB	SO	SB	CS	OBP	SLG	OPS
2019	Lowell	.216	44	148	15	32	5	1	4	23	0	4	0	23	34	1	1	.314	.345	.659
2020									D	id Not	Play									
2021	Salem	.298	40	141	26	42	7	0	5	21	0	3	0	31	35	- 1	1	.417	.454	.871
	Greenville	.262	34	122	13	32	6	3	4	16	0	1	1	9	28	0	0	.316	.459	.775
Minor	l eanue Totals	258	118	411	54	106	12	4	13	60	0	8	1	63	97	2	2	352	416	768

GUERRERO, Luis RHP

HT: 6-0; WT: 215; BATS: Right; THROWS: Right; BORN: 8/5/2000 in Bani, Dominican Republic; RESIDES: Boston, MA; SIGNED BY: Dante Ricciardi; ACQUIRED: Red Sox 17th pick (17th round, 496th overall) in the 2021 MLB Draft. PERSONAL: Pitched 1 season for Chipola College (FL). striking out 95 batters in 58.0 IP (14.74 SO/9.0 IP).

YEAR CLUB W-L ERA G-GS CG-SHO SV IP H R ER HR HB BB SO SO/9 WHIP AVG 2021 Did Not Play

HART, Kyle Patrick LHP

HT: 6-5; WT: 200; BATS: Left; THROWS: Left; BORN: 11/23/1992 in Cincinnati, OH; RESIDES: Cincinnati, OH; SIGNED BY: Blair Henry; ACQUIRED: Red Sox 19th pick (19th round, 568th overall) in the 2016 June Draft.

CAREER: Made his ML debut in 2020 with BOS (4 G, 3 GS)...Was part of a no-hitter on 4/25/19 with Double-A Portland, starting and throwing 6.2 innings as 3 pitchers combined for the 4th no-hitter in team history...Selected as an Eastern League mid-season All-Star in 2018 with Portland...Has twice earned Pitcher of the Week honors: 7/30-8/5/18 (Double-A Eastern League) and 5/27-6/2/19 (Triple-A International League)...Has allowed 0.80 HR/9.0 IP in his minor league career, including a 0.94 mark between the Double-A and Triple-A levels...2021: Attended ML Spring Training camp with Boston, his 2nd big league camp (also 2020)...Spent the entire season with Triple-A Worcester...Ranked 3rd among Sox minor leaguers in innings (106.2)...Made 20+ starts for the 3rd time in his career...After posting a 6.68 ERA (23 ER/31.0 IP) through his first 6 starts, recorded a 3.21 ERA (27 ER/75.2 IP) over his final 17 appearances (14 starts)... Threw 5.0+ innings in 14 of his starts, at least 6.0 in 7, and a season-high 7.0 in 4...Tossed a 7.0-inning complete game on 7/14 vs. Scranton/Wilkes-Barre...PERSONAL: Pitched at Indiana University (2012-16) and left ranking 2nd in program history in wins (31) and Big Ten wins (17)...Graduated from Sycamore High School (OH)...As part of the Red Sox Rookie Development Program, visited patients at Boston Children's Hospital on 1/15/20...Pitched for Newport in the New England Collegiate Baseball League in 2013...Enters 2022 as 1 of 24 former Newport Gulls to appear in the majors and 1 of 2 to do so for the Red Sox (also Pat Light, 2016).

YEAR	CLUB	W-L	ERA	G-GS	CG-SHO	sv	IP	н	R	ER	HR	НВ	BB	SO	SO/9	WHIP	AVG
2016	GCL Red Sox	0-2	2.31	4-4	0-0	0	11.2	12	5	3	0	0	2	19	14.66	1.20	.261
2017	Greenville	4-2	1.90	13-10	0-0	0	66.1	50	15	14	0	2	17	57	7.73	1.01	.211
	Salem	2-3	2.49	9-9	0-0	0	50.2	45	15	14	5	1	23	52	9.24	1.34	.241
2018	Portland	7-9	3.57	24-24	1-1	0	138.2	139	68	55	12	6	49	100	6.49	1.36	.258
2019	Portland	3-6	2.91	9-9	1-0	0	55.2	39	19	18	3	7	17	60	9.70	1.01	.199
	Pawtucket	9-7	3.86	18-15	1-1	0	100.1	91	44	43	8	6	36	80	7.18	1.27	.251
2020	BOSTON	0-1	15.55	4-3	0-0	0	11.0	24	21	19	4	0	10	13	10.64	3.09	.429
2021	Worcester	6-9	4.22	23-20	1-0	0	106.2	100	58	50	19	8	47	90	7.59	1.38	.246
Major	League Totals	0-1	15.55	4-3	0-0	0	11.0	24	21	19	4	0	10	13	10.64	3.09	.429
Minor	League Totals	31-38	3.35	100-91	4-2	0	530.0	476	224	197	47	30	191	458	7.78	1.26	.241

HICKEY, Nathaniel Thomas (Nate)

HT: 6-0; WT: 210; BATS: Left; THROWS: Right; BORN: 11/23/1999 in Jacksonville, FL; RESIDES: Jacksonville, FL; SIGNED BY: Dante Ricciardi; ACQUIRED: Red Sox 5th pick (5th round, 136th overall) in the 2021 MLB Draft.

CAREER: Enters 2022 ranked by *Baseball America* as the Sox' No. 24 prospect, the club's top catching prospect...2021: Made 6 starts at DH and 5 at C...Threw out 2 of 6 attempted base stealers (33.3%)...PERSONAL: Played for the University of Florida (2020-21), where he hit .316 (85-for-269) with a .975 OPS, 17 2B, 2 3B, 13 HR, and 57 RBI in 75 games...In 2021, named to the Newcomer All-Southeastern Conference Team and Southeastern Conference All-Tournament Team (third base)...Graduated from Providence School in Jacksonville, FL.

CLUB 2B 3B HR RBI SH SF HB VFΔR AVG G AB R н BB SO SB CS OBP SLG OPS 8 4 5 0 2021 FCL Red Sox .250 20 2 0 0 1 1 1 6 8 0 0 .429 .350 .779 Salem .125 3 8 1 1 0 0 0 1 0 1 0 3 2 0 0 .333 .125 458 Minor League Totals .214 2 10 .400 .686

HOFFMAN, Graham Jonathon

RHP

HT: 6-3; WT: 210; BATS: Right; THROWS: Right; BORN: 12/26/1998 in Tampa, FL; RESIDES: Tampa, FL; SIGNED BY: Dante Ricciardi; ACQUIRED: Signed as a non-drafted free agent, 6/24/2020.

PERSONAL: Pitched for 3 seasons at the University of South Florida...Selected to the 2018-19 AAC All-Academic Team...Made 18 relief appearances in his college career...Missed the bulk of 2019 recovering from Tommy John surgery...Graduated from Calvary Christian High School.

YEAR CLUB W-L ERA G-GS CG-SHO SV IP H R ER HR HB BB SO SO/9 WHIP AVG 2020 Did Not Play 2021 Did Not Play - Injured

HOWLETT, Brandon Taylor

HT: 6-1; WT: 205; BATS: Right; THROWS: Right; BORN: 9/12/1999 in Lakeland, FL; RESIDES: Lakeland, FL; SIGNED BY: Stephen Hargett; ACQUIRED: Red Sox 21st pick (21st round, 640th overall) in the 2018 June Draft.

CAREER: Has appeared defensively exclusively at 3B (222 G. 221 GS)...Entered 2020 ranked by Baseball America as the Red Sox' No. 20 prospect...Regarded by Baseball America as having had the best pro debut of any Red Sox prospect in 2018...2021: Spent the entire season with Greenville, his High-A debut...Was 1 of 3 Drive players to appear in at least 90 games...Ranked 2nd on the team in RBI (57) and walks (44)...PERSONAL: Named Lakeland Ledger Hitter of the Year following his senior season at George Jenkins High School in Lakeland, FL.

YEAR	CLUB	AVG	G	AB	R	Н	2B	3B	HR	RBI	SH	SF	HB	BB	SO	SB	CS	OBP	SLG	OPS
2018	GCL Red Sox	.307	39	137	24	42	15	0	5	25	0	2	2	22	38	0	1	.405	.526	.930
	Lowell	.133	5	15	5	2	1	0	1	2	0	0	0	6	3	1	0	.381	.400	.781
2019	Greenville	.231	113	390	48	90	23	1	8	35	2	5	12	56	144	1	5	.341	.356	.698
2020									D	id Not	Play									
2021	Greenville	.253	96	360	62	91	19	4	17	57	0	2	8	44	136	2	0	.345	.469	.815
Minor	League Totals	.249	253	902	139	225	58	5	31	119	2	9	22	128	321	4	6	.353	.428	.781

JACKSON, Gabriel

RHP

HT: 6-2; WT: 205; BATS: Right; THROWS: Right; BORN: 9/7/2001 in Samana, DR; RESIDES: Samana, DR; SIGNED BY: Esau Media and Eddie Romero; ACQUIRED: Signed as an international free agent, 7/2/2018.

2021: 7 of his 10 outings were scoreless, including 4.0 IP on 8/19 vs. FCL Pirates Black.

YEAR	CLUB	W-L	ERA	G-GS C	G-SHO	SV	IP	Н	R	ER	HR	HB	BB	SO	SO/9	WHIP	AVG
2019	DSL Red Sox1	4-3	3.49	14-14	0-0	0	59.1	58	32	23	0	5	27	38	5.76	1.43	.256
2020			Did Not Play														
2021	FCL Red Sox	2-0	3.57	10-2	0-0	0	17.2	15	9	7	1	0	11	17	8.66	1.47	.217
Minor	League Totals	6-3	3.51	24-16	0-0	0	77.0	73	41	30	1	5	38	55	6.43	1.44	.247

JIMENEZ, Gilberto

OF

HT: 5-11; WT: 215; BATS: Switch; THROWS: Right; BORN: 7/8/2000 in San Cristobal, DR; RESIDES: San Gregorio de Nagua, San Cristobal, DR; SIGNED BY: Manny Nanita and Eddie Romera; ACQUIRED: Signed as an international free agent, 8/2/2017.

CAREER: Ranked by Baseball America as one of the Sox' top prospects in 2019 (No. 20), '20 (No. 9), '21 (No. 7), and '22 (No. 23)...Rated by Baseball America as the best athlete (2020-22), fastest baserunner (2020), and as having the best outfield arm (2019-22) in the Sox system...Named a New York-Penn League All-Star and Baseball America Short-Season All-Star in 2019 with Short-A Lowell, when he led the NYPL in AVG (.359) and hits (84) and ranked among league leaders in OPS (4th, .863), OBP (5th, .393), SLG (5th, .470), and stolen bases (T-9th, 14)...Also ranked among Sox minor leaguers in 2019 in AVG (1st), OBP (3rd), SLG (3rd), and OPS (2nd)...Hit safely in 50 of his 59 games in 2019...Named 2018 Red Sox Latin Program Position Player of the Year...2021: Attended his 1st ML Spring Training camp as a non-roster invitee before spending all of 2021 with Low-A Salem...Made 44 starts in CF, 30 in RF, and 14 in LF...Led Low-A East in hits (114) and ranked among league leaders in AVG (4th, .306) and triples (T-4th, 6)...Ranked among Sox minor leaguers in AVG (5th), hits (4th), triples (4th), runs (9th, 64), and stolen bases (T-8th, 13)...Reached base safely in 21 consecutive games from 7/4-30, batting .317 with a .372 OBP during the streak (26-for-82, 6 BB)...Recorded 2 hitting streaks of at least 10 games: 12 games from 5/8-21 (.447 AVG, 21-for-47) and 11 games from 8/22-9/7 (.341 AVG, 15-for-44)...PERSONAL: Name is pronounced "gil-BAIR-toh he-MEN-ehz"... Is a natural right-handed hitter...Did not become a switch hitter until after he signed with the Red Sox in 2017.

	_																			
YEAR	CLUB	AVG	G	AB	R	н	2B	3B	HR	RBI	SH	SF	HB	BB	SO	SB	cs	OBP	SLG	OPS
2018	DSL Red Sox1	.319	67	257	42	82	10	8	0	22	0	0	8	19	40	16	14	.384	.420	.804
2019	Lowell	.359	59	234	35	84	11	3	3	19	- 1	3	2	13	38	14	6	.393	.470	.863
2020								D	id Not	Play										
2021	Salem	.306	94	373	64	114	16	6	3	56	- 1	7	8	19	86	13	8	.346	.405	.751
Minor	League Totals	.324	220	864	141	280	37	17	6	97	2	10	18	51	164	43	28	.370	.427	.797

JORDAN, Blaze Christopher

3B

HT: 6-2; WT: 220; BATS: Right; THROWS: Right; BORN: 12/19/2002 in Southhaven, MS; RESIDES: Southhaven, MS; SIGNED BY: Danny Watkins; ACQUIRED: Red Sox 2nd pick (3rd round, 89th overall) in 2020 June Draft.

CAREER: Enters 2022 ranked by Baseball America as the Red Sox' No. 7 prospect...Entered 2021 ranked by Baseball America as the Red Sox' No. 16 prospect...2021: Hit .324 with 6 HR, 26 RBI, and a .959 OPS in 28 games between Rookie-level FCL Red Sox and Low-A Salem during his professional debut...Made 18 starts at 3B and 5 at 1B...Recorded 6 RBI on 7/23 at FCL Twins...Hit 6 HR with 23 RBI in 14 games from 7/12-8/22...Finished 2021 ranked by MLB.com as the Sox' No. 9 prospect, as well as the No. 9 third base prospect in baseball...PERSONAL: Ranked by Baseball America as the No. 90 prospect in the 2020 June Draft...Graduated from DeSoto Central High School (MS)...Named 2019-20 Gatorade Mississippi Baseball Player of the Year...Was a 2-time First Team All-State selection...Won the 2019 High School Home Run Derby at Progressive Field in Cleveland during MLB All-Star Week.

YEAR	CLUB	AVG	G	AB	R	Н	2B	3B	HR	RBI	SH	SF	HB	BB	SO	SB	CS	OBP	SLG	OPS
2020									D	id Not	Play									
2021	FCL Red Sox	.362	19	69	12	25	7	1	4	19	0	1	0	6	13	- 1	0	.408	.667	1.075
	Salem	.250	9	36	7	9	1	0	2	7	0	0	0	2	8	0	0	.289	.444	.734
Minor	League Totals	.324	28	105	19	34	8	1	6	26	0	1	0	8	21	1	0	.368	.590	.959

KAVADAS, Nikolos Siade (Niko)

HT: 6-1; WT: 235; BATS: Left; THROWS: Right; BORN: 10/27/1998 in South Bend, IN; RESIDES: Granger, IN; SIGNED BY: Danny Watkins; ACQUIRED: Red Sox 11th pick (11th round, 316th overall) in the 2021 MLB Draft.

2021: Made 14 starts at 1B...Recorded a season-high 4 RBI on 8/29 with Salem vs. Delmarva...**PERSONAL:** Played 4 seasons at the University of Notre Dame (2018-21)...Was named a Golden Spikes Award and Dick Howser Award semifinalist in 2021...Also named a *Baseball America* First Team All-American and First Team All-ACC in 2021... Played for Harwich in the Cape Cod Baseball League in 2019...Named a CCBL All-Star, batting .274 (33-for-131) with 9 HR and 33 RBI in 40 games...Graduated from Penn High School (IN)...Attended Indiana University baseball games and grew up a Chicago Cubs fan.

YEAR CLUB AVG RBI SH SF HB G AB 2B 3B HR BB SO SB CS OBP OPS FCL Red Sox 227 8 22 4 5 2 n 2 0 0 0 7 6 0 0 .414 455 .868 2021 1 7 6 2 0 4 7 Salem .286 21 6 1 n 0 0 8 0 0 .483 .524 1.007 Minor League Totals .256 15 43 10 11 4 0 2 6 0 0 0 15 13 0 0 .448 .488 .937

KWIATKOWSKI, Robert Julian

RHP

HT: 6-1; WT: 190; BATS: Right; THROWS: Right; BORN: 6/8/97 in Flowery Branch, GA; RESIDES: Flowery Branch, GA; SIGNED BY: Matt Davis; ACQUIRED: Signed as a non-drafted free agent, 6/24/2020.

2021: Was 1 of 4 Red Sox minor leaguers to make 30+ appearances...**PERSONAL:** Attended Marshall University (2019-20) and Spartanburg Methodist College (2016-18)...Did not allow a hit over his final 4 appearances of 2020 (8.0 IP, 0 ER, 0 BB, 11 SO)...Attended Mountain View High School.

YEAR	CLUB	W-L	ERA	G-GS CG	-SHO	SV	IP	Н	R	ER	HR	HB	BB	SO	SO/9	WHIP	AVG
2020							Di	d Not	Play								
2021	Salem	6-0	3.58	31-1	0-0	1	70.1	69	40	28	3	5	20	39	4.99	1.27	.255

LAMBRIGHT, Austin Neil

LHP

HT: 6-3; WT: 205; BATS: Left; THROWS: Left; BORN: 8/26/1994 in Anacortes, WA; RESIDES: Friday Harbor, WA; SIGNED BY: Chad Lee; ACQUIRED: Selected in the Triple-A phase of the 2021 Rule 5 Draft.

CAREER: Originally selected by KC in the 10th round of the 2018 June Draft...2021: Missed the entire season due to injury...PERSONAL: Pitched at Abilene Christian University (2014-17) and the University of Central Oklahoma (2018)...Underwent Tommy John surgery in 2015...Graduated from Friday Harbor High School (WA)...Twin brother, Brandon, also pitched at Abilene Christian University (2014-17) and spent time in the COL organization (2017-20).

YE/	AR CLUB	W-L	ERA	G-GS (CG-SHO	sv	IP	н	R	ER	HR	НВ	BB	so	SO/9	WHIP	AVG	
201	8 Burlington	0-3	4.84	16-0	0-0	1	22.1	21	16	12	0	0	27	31	12.49	2.15	.233	
201	9 Lexington	2-0	2.43	17-0	0-0	1	29.1	15	9	8	1	1	16	45	13.81	1.04	.149	
	Wilmington	0-2	3.57	16-0	0-0	0	17.2	19	15	8	7	2	9	29	14.77	1.58	.257	
202	0						D	id Not	Play									
202	1						D	id Not	Play - I	Injured	ŀ							
Mii	or League Totals	2-5	3.49	49-0	0-0	2	69.2	55	33	27	1	3	52	105	13.56	1.54	.208	

LITWICKI, Matthew James

RHP

HT: 6-2; WT: 220; BATS: Right; THROWS: Right; BORN: 8/3/1998 in Dyer, IN; RESIDES: Dyer, IN; SIGNED BY: Alonzo Wright; ACQUIRED: Red Sox 10th pick (10th round, 286th overall) in the 2021 MLB Draft.

PERSONAL: Played baseball for 4 seasons at Indiana University (2018-21)...Missed the 2018 season due to Tommy John surgery...Named to the Academic All-Big Ten Team in 2020 and '21...Graduated from Lake Central High School (IN)...Named a 2017 Perfect Game All-American Honorable Mention.

 YEAR
 CLUB
 W-L
 ERA
 G-GS CG-SHO
 SV
 IP
 H
 R
 ER
 HR
 HB
 BB
 SO
 SO/9
 WHIP
 AVG

 2021
 Did Not Play

LIU, Chih-Jung

RHP

HT: 6-0; WT: 182; BATS: Switch; THROWS: Right; BORN: 4/7/1999 in Tainan City, Taiwan; RESIDES: Tainan City Taiwan; SIGNED BY: Louie Lin, Brett Ward, Chris Becerra, and Eddie Romero; ACQUIRED: Signed as an international free agent, 10/22/2019.

CAREER: Ranked by *Baseball America* as one of the Sox' top prospects in 2020 (No. 26) and '21 (No. 26)...Finished 2021 ranked by MLB.com as the Sox' No. 25 prospect...**2021:** Began the season with Rookie-level FCL Red Sox, making 1 start before being promoted on 7/6 to Low-A Salem, where he spent the remainder of the campaign... Tossed at least 5.0 innings in 7 of his starts...Recorded a season-high 10 SO over 5.0 IP on 8/11 at Fredericksburg, with his only hit allowed being a solo HR...In his final 8 starts, beginning 7/30, went 3-0 with a 2.21 ERA (36.2 IP, 28 H, 9 ER, 13 BB, 46 SO)...**PERSONAL:** Pitched for Taiwan in the 2017 U-18 World Cup...Attended Culture University in Taiwan...Named MVP of the 2019 Asian Baseball Championship, during which he was teammates with former Red Sox player Tzu-Wei Lin.

YEAR	CLUB	W-L	ERA	G-GS C	G-SHO	SV	IP	н	R	ER	HR	HB	BB	SO	SO/9	WHIP	AVG
2021	FCL Red Sox	0-0	3.60	1-1	0-0	0	5.0	3	2	2	0	0	0	6	10.80	0.60	.167
	Salem	5-1	4.29	12-12	0-0	0	50.1	49	26	24	4	2	19	54	9.65	1.35	.257
Minor	League Totals	5-1	4.23	13-13	0-0	0	55.1	52	28	26	6	2	19	60	9.76	1.28	.249

LOBRUTTO, Dominic Christopher

HT: 6-1; WT: 185; BATS: Left; THROWS: Left; BORN: 5/31/1996 in Red Bank, NJ; RESIDES: Sebastian, FL; SIGNED BY: Willie Romay; ACQUIRED: Red Sox 18th pick (18th round, 551st overall) in the 2017 June Draft.

CAREER: 110 of his 111 appearances have been in relief...In 2018, did not allow an ER in 12 consecutive appearances from 7/25 through the end of the season (21.0 IP)...PERSONAL: Played baseball for 3 seasons at Florida International University (2015-17)...Attended Winter Springs (FL) High School.

YEAR	CLUB	W-L	ERA	G-GS C	G-SHO	SV	IP	н	R	ER	HR	HB	BB	SO	SO/9	WHIP	AVG
2017	Lowell	1-1	3.28	15-0	0-0	5	24.2	20	10	9	2	2	18	30	10.95	1.54	.215
2018	Greenville	3-0	3.73	31-0	0-0	2	50.2	50	27	21	3	4	13	64	11.37	1.24	.251
2019	Salem	2-1	2.04	23-0	0-0	3	35.1	30	10	8	1	0	5	36	9.17	0.99	.231
	Portland	0-2	8.71	7-0	0-0	1	10.1	19	11	10	1	2	6	9	7.84	2.42	.396
	GCL Red Sox	0-0	0.00	2-1	0-0	0	2.2	1	0	0	0	1	0	4	13.50	0.37	.111
2020							0	id Not	Play								
2021	Portland	2-2	5.35	33-0	0-0	4	38.2	49	26	23	3	3	14	38	8.84	1.63	.306
Minor	League Totals	8-6	3.94	111-1	0-0	15	162.0	169	84	71	10	12	56	181	10.06	1.39	.264

LOPEZ. Eduardo Elias OF

HT: 6-0; WT: 185; BATS: Switch; THROWS: Right; BORN: 5/8/2002 in Tamboril, Santiago, DR; RESIDES: Tamboril, Santiago, DR; SIGNED BY: Esau Medina and Eddie Romero; ACQUIRED: Signed as an international free agent, 7/2/2018. CAREER: Has made 51 starts in CF. 7 in RF. and 2 in LF...Has recorded 4 outfield assists.

YEAR	CLUB	AVG	G	AB	R	Н	2B	3B	HR	RBI	SH	SF	HB	BB	SO	SB	CS	OBP	SLG	OPS
2019	DSL Red Sox1	.255	60	212	39	54	7	8	0	25	0	1	2	38	38	18	7	.372	.363	.735
2020									D	id Not	Play									
2021	Salem	.206	9	34	5	7	1	0	0	5	Ó	0	1	8	15	0	0	.372	.235	.607
	FCL Red Sox	.333	2	6	1	2	0	0	0	3	0	0	0	0	0	0	0	.333	.333	.667
Minor	League Totals	.250	71	252	45	63	8	8	9	33	0	1	3	46	53	18	7	.371	.345	.716

LOUBIER, Blake **RHP**

HT: 6-5: WT: 190; BATS: Right; THROWS: Right; BORN: 10/13/2000 in Orlando, FL; RESIDES: Winter Springs, FL; SIGNED BY: Stephen Hargett; ACQUIRED: Red Sox 13th pick (13th round, 407th overall) in the 2019 June Draft. PERSONAL: Graduated in 2019 from Oviedo (FL) High School.

YEAR	CLUB	W-L	ERA	G-GS O	G-SHO	SV	IP	Н	R	ER	HR	HB	BB	SO	SO/9	WHIP	AVG
2019	GCL Red Sox	0-1	5.54	6-6	0-0	0	13.0	14	8	8	1	1	7	15	10.38	1.62	.286
2020		Did Not Play															
2021	FCL Red Sox	2-4	9.00	8-1	0-0	0	14.0	21	14	14	3	1	7	16	10.29	2.00	.339
Minor	League Totals	2-5	7.33	14-7	0-0	0	27.0	35	22	22	4	2	14	31	10.33	1.81	.315

RHP LUCAS, Bryan

HT: 6-2; WT: 160; BATS: Right; THROWS: Right; BORN: 12/13/1997 in Santo Domingo, DR; RESIDES: Santo Domingo, DR; SIGNED BY: Manny Nanita and Junior Vizcaino; ACQUIRED: Signed as an international free agent, 7/2/2017.

YEAR	CLUB	W-L	ERA	G-GS C	G-SHO	SV	IP	Н	R	ER	HR	HB	BB	SO	SO/9	WHIP	AVG	
2018	DSL Red Sox2	0-2	4.08	7-7	0-0	0	17.2	17	10	8	0	1	9	28	14.26	1.47	.246	
2019	Lowell	5-6	5.47	13-10	0-0	0	54.1	66	43	33	4	3	19	44	7.29	1.56	.296	
2020					13-10 0-0 0 54.1 66 43 33 4 3 19 44 7.29 1.56 .29													
2021	FCL Red Sox	1-0	2.92	7-0	0-0	1	12.1	14	8	4	2	1	2	15	10.95	1.30	.275	
Minor	League Totals	6-8	4.80	27-17	0-0	1	84.1	97	61	45	6	5	30	87	9.28	1.51	.283	

LUGO, Matthew Jabel SS

HT: 6-1; WT: 185; BATS: Right; THROWS: Right; BORN: 5/9/2001 in Manati, PR; RESIDES: Barceloneta, PR; SIGNED BY: Edgar Perez; ACQUIRED: Red Sox 2nd pick (2nd round, 69th overall) in the 2019 June Draft.

CAREER: Enters 2022 ranked by Baseball America as the Red Sox' No. 14 prospect...Entered 2021 ranked by Baseball America as the Sox' No. 14 prospect and best defensive infielder...Finished 2021 ranked by MLB.com as the Sox' No. 12 prospect...2021: Spent the entire season with Low-A Salem...Ranked among team leaders in games played (1st, 105), hits (2nd, 113), doubles (2nd, 21), and stolen bases (2nd, 15)...Named to MLB Pipeline's Prospect Team of the Week for 9/6-12 (6 G, 10-for-23, .435 AVG, 3 2B, 1 3B, 5 RBI, 4 BB)...PERSONAL: Is the nephew of former All-Star Carlos Beltrán... Played at Carlos Beltrán Baseball Academy in Puerto Rico.

YEAR	CLUB	AVG	G	AB	R	Н	2B	3B	HR	RBI	SH	SF	НВ	BB	SO	SB	CS	OBP	SLG	OPS
2019	GCL Red Sox	.257	39	136	19	35	5	1	1	12	2	1	3	15	36	3	0	.342	.331	.673
	Lowell	.250	2	8	0	2	0	0	0	1	0	0	0	0	2	0	0	.250	.250	.500
2020			0																	
2021	Salem	.270	105	418	61	113	21	3	4	50	- 1	5	7	38	94	15	4	.338	.364	.701
Minor	League Totals	.267	146	562	80	150	26	4	5	63	3	6	10	53	132	18	4	.338	.354	.692

MARCANO, Naysbel Jesus

HT: 6-0; WT: 175; BATS: Right; THROWS: Right; BORN: 5/23/2002 in Ocumare del Tuy, VZ; RESIDES: Ocumare del Tuy, VZ; SIGNED BY: Alex Requena and Eddie Romero; ACQUIRED: Signed as an international free agent, 7/2/2018.

CAREER: Appeared in 44 games at catcher from 2019-21...Threw out 39 of 110 (35.5%) attempted base stealers.

YEAR	CLUB	AVG	G	AB	R	н	2B	3B	HR	RBI	SH	SF	HB	BB	SO	SB	CS	OBP	SLG	OPS
2019	DSL Red Sox2	.257	49	175	22	45	11	1	2	28	0	2	4	13	46	1	1	.320	.366	.686
2020									D	id Not	Play									
2021	FCL Red Sox	.296	13	27	4	8	2	0	0	2	0	0	1	1	9	0	0	.345	.370	.715
Minor	League Totals	.262	62	202	26	53	13	1	2	30	0	2	5	14	55	1	1	.323	.366	.689

MARRERO, Elih C

HT: 5-9; WT: 185; BATS: Switch; THROWS: Right; BORN: 6/21/1997 in Miami, FL; RESIDES: Miami, FL; SIGNED BY: Willie Romay; ACQUIRED: Red Sox 8th pick (8th round, 250th overall) in the 2018 June Draft.

CAREER: Has thrown out 39 of 111 (35.1%) runners attempting to steal...Entered 2019 ranked by *Baseball America* as the best defensive player in the Red Sox' system...**2021**: Set career highs in games, hits, doubles, XBH, RBI, BB, and stolen bases...Led High-A Greenville in stolen bases (14-for-17)...**PERSONAL**: Is the son of former major league catcher Eli Marrero, who appeared in 724 games over 10 seasons from 1997-2006...Played at Mississippi State University (2016-17) and St. Thomas University in Miami Gardens, FL (2018)...Attended Coral Gables Senior High School.

YEAR	CLUB	AVG	G	AB	R	Н	2B	3B	HR	RBI	SH	SF	НВ	BB	SO	SB	CS	OBP	SLG	OPS
2018	GCL Red Sox	.289	26	83	14	24	3	1	0	9	0	2	1	14	14	0	0	.390	.349	.739
	Lowell	.353	4	17	2	6	3	1	0	4	0	0	0	0	5	0	0	.353	.647	1.000
2019	Lowell	.213	20	75	8	16	6	1	0	15	0	2	1	7	14	1	0	.282	.320	.602
	Salem	.191	15	47	3	9	2	0	1	3	0	0	0	3	8	0	0	.240	.298	.538
2020									D	id Not	Play									
2021	Greenville	.287	57	174	32	50	14	1	1	23	1	4	2	25	38	14	3	.376	.397	.772
Minor	League Totals	.265	122	396	59	105	28	4	2	54	1	8	4	49	79	15	3	.346	.371	.717

MARTINEZ, Joan Manuel

RHP

HT: 6-3; WT: 195; BATS: Right; THROWS: Right; BORN: 8/29/1996 in Santo Domingo Centro, Santo Domingo, DR; RESIDES: Santo Domingo Centro, Santo Domingo, DR; SIGNED BY: Todd Claus and Michel DeJesus; ACQUIRED: Signed as an international free agent, 1/23/2016.

CAREER: In 2019, posted a 2.08 ERA (5 ER/21.2 IP) through 11 games before being placed on the injured list on 5/19 with a left hand fracture...Allowed 0 HR and posted a 0.87 WHIP in 2017 (32.1 IP)...Named Red Sox Minor League Relief Pitcher of the Month for August/September 2017...In 2016, led the DSL Red Sox2 in saves (9)...**2021:** Spent the entire season with Portland, his Double-A debut...Tied for the team lead in appearances (33)...Led the club (min. 30.0 IP) in ERA (2.48) and opponent AVG (.180)...Posted a 0.43 ERA in 19 appearances from 7/6 through the end of the season (21.0 IP, 9 H, 1 R, 2 HBP, 6 BB, 28 SO)...Did not allow a HR.

YEAR	CLUB	W-L	ERA	G-GS	CG-SHO	SV	IP	Н	R	ER	HR	HB	BB	SO	SO/9	WHIP	AVG
2016	DSL Red Sox2	1-2	1.88	18-0	0-0	9	28.2	17	7	6	1	5	8	26	8.16	0.87	.175
2017	Lowell	0-2	1.56	11-0	0-0	1	17.1	12	5	3	0	1	4	13	6.75	0.92	.197
	Greenville	1-0	0.60	8-0	0-0	1	15.0	7	1	1	0	1	5	18	10.80	0.80	.137
2018	Salem	2-2	5.19	28-0	0-0	2	50.1	47	29	29	6	6	36	54	9.66	1.65	.254
2019	Salem	4-4	3.88	29-0	0-0	1	48.2	42	28	21	4	8	28	58	10.73	1.44	.232
	Lowell	0-0	6.75	2-0	0-0	0	2.2	0	2	2	0	0	3	4	13.50	1.13	.000
2020							0	id Not	Play								
2021	Portland	0-1	2.48	33-0	0-0	5	36.1	23	12	10	0	4	20	51	12.63	1.18	.180
Minor	League Totals	8-11	3.26	129-0	0-0	19	199.0	148	84	72	11	25	104	224	10.13	1.27	.208

MAYER, Marcelo SS

HT: 6-3; WT: 190; BATS: Left; THROWS: Right; BORN: 12/12/2002 in Chula Vista, CA; RESIDES: Chula Vista, CA; SIGNED BY: JJ Altobelli; ACQUIRED: Red Sox 1st pick (1st round, 4th overall) in the 2021 MLB Draft.

CAREER: Enters 2022 ranked by *Baseball America* as the Red Sox' No. 1 prospect, the No. 15 prospect in baseball, and the No. 5 shortstop prospect...Finished 2021 ranked as one of the Red Sox' top 3 prospects and Top 100 prospects in baseball by both *Baseball America* (No. 3, No. 29) and MLB.com (No. 1, No. 9)...Ranked by MLB.com in 2021 as the No. 4 shortstop prospect in baseball...Ranked as one of the top 2 prospects available in the 2021 MLB Draft by *Baseball America* (No. 2) and MLB.com (No. 1)...Ranked by *Baseball America* as the top prospect in the Florida Complex League in 2021...2021: Played 26 games for Rookie-level FCL Red Sox in his professional debut...Made 24 starts at SS...PERSONAL: Graduated from Eastlake High School (CA)...Named to the *Baseball America* High School All-American First Team in 2021...Played in the 2020 Perfect Game All-American Classic...Was a member of USA Baseball's 2019 17U National Team Development Program...Prior to being selected by the Red Sox in 2021, had committed to play baseball at the University of Southern California.

 YEAR
 CLUB
 AVG
 G
 AB
 R
 H
 2B
 BB
 FF
 HB
 BB
 CS
 OBP
 SLG
 OPS

 2021
 FCL Red Sox
 .275
 26
 91
 25
 25
 4
 1
 3
 17
 0
 0
 0
 15
 27
 7
 1
 .377
 .440
 .817

MCDONOUGH, Tyler Scott

HT: 5-10; WT: 180; BATS: Switch; THROWS: Right; BORN: 4/2/1999 in Cincinnati, OH; RESIDES: Liberty Township, OH; SIGNED BY: Kirk Fredriksson; ACQUIRED: Red Sox 3rd pick (3rd round, 112th overall) in the 2021 MLB Draft.

CAREER: Enters 2022 ranked by Baseball America as the Red Sox' No. 16 prospect...Ranked by MLB.com as the Sox' No. 16 prospect at the end of 2021...2021: Made 17 starts in CF and 10 at 2B...Hit .400 (8-for-20) with 5 XBH vs. LHP...Hit .338 (24-for-71) with 13 RBI and 1.053 OPS in 18 games during September...PERSONAL: Played at North Carolina State University (2019-21)...In 2021, was named to the Second Team All-ACC and a D1 Baseball Third Team All-American...In 2019, named a Baseball America Freshman All-American and selected to the Second Team All-ACC and All-Freshman ACC...Reached base in 53 consecutive games from the start of the 2020 season through 5/11/21... Hit .297 (11-for-37) during the 2021 NCAA Tournament (5 XBH, 6 RBI, 6 R)...Graduated from Moeller High School (OH), which also producted Hall of Famers Ken Griffey Jr. and Barry Larkin...Met Griffey, his favorite childhood player, through his uncle...As a freshman in high school, played basketball with current NBA player Jaxson Hayes.

YEAR	CLUB	AVG	G	AB	R	н	2B	3B	HR	RBI	SH	SF	HB	BB	SO	SB	CS	OBP	SLG	OPS
2021	FCL Red Sox	.308	4	13	2	4	3	0	0	1	0	0	0	1	4	0	0	.308	.538	.846
	Salem	.296	27	108	23	32	4	4	3	14	0	0	1	17	24	3	1	.397	.491	.888
Minor	League Totals	.298	31	121	25	36	7	4	3	15	0	0	1	17	28	3	1	.388	.496	.884

MCELVENY, Daniel Joseph

HT: 6-1; WT: 190; BATS: Right; THROWS: Right; BORN: 4/21/2003 in Chula Vista, CA; RESIDES: Chula Vista, CA; SIGNED BY: JJ Altobelli; ACQUIRED: Red Sox 6th pick (6th round, 166th overall) in the 2021 MLB Draft.

2021: Made his professional debut with the Rookie-level FCL Red Sox...Appeared at 2B (5 G) and in LF (1 G)... **PERSONAL:** Graduated from Bonita Vista High School (CA).

YEAR CLUB AVG ΑB 2B 3B HR RBI SH SF HB BB SO SB CS OBP G OPS FCL Red Sox 2021 23 0 0 1 1 0 4 3 10 0 0 .367 .584

MEJICANO, Yorberto Rafael

C

HT: 5-11; WT: 185; BATS: Right; THROWS: Right; BORN: 11/21/2000 in Caracas, VZ; RESIDES: Los Teques, Miranda, VZ; SIGNED BY: Esau Medina and Todd Claus; ACQUIRED: Signed as an international free agent, 1/10/2019.

CAREER: Has appeared in 45 games (31 starts) at catcher...From 2019-21, threw out 25 of 81 (30.9%) attempted hase stealers. 2021: Among FCI Red Sox players (min. 50 PA), ranked 1st in AVG (.415), SLG (.683), and OPS (1.143).

			9			,			,,				,		,,	- (,,		(, .
YEAR	CLUB	AVG	G	AB	R	Н	2B	3B	HR	RBI	SH	SF	HB	BB	SO	SB	CS	OBP	SLG	OPS
2019	DSL Red Sox 1	.274	29	73	11	20	1	1	0	14	0	2	0	12	13	5	0	.368	.315	.683
2020																				
2021	FCL Red Sox	.415	18	41	11	17	2	0	3	13	0	3	0	6	10	0	1	.460	.683	1.143
Minor	League Totals	.325	47	114	22	37	3	1	3	27	0	5	0	18	23	5	1	.401	.447	.848

MEREDITH, Kier Markel

OF

HT: 5-10; WT: 200; BATS: Left; THROWS: Left; BORN: 9/12/1999 in Winston-Salem, NC; RESIDES: Winston-Salem, NC; SIGNED BY: Brian Moehler; ACQUIRED: Signed as a non-drafted free agent, 7/24/2021.

PERSONAL: Played baseball at Clemson University (2018-21)...Named co-winner of the Mitchell Award in 2020, given to the team's most valuable player...Was an ACC Academic Honor Roll member in all 4 years in college... Graduated from Robert B. Glenn High School (NC)...Selected by CHC in the 28th round of the 2017 June Draft but did not sign...Member of the 40-man roster for USA Baseball's 18U team as a junior in high school (2016)...Father, Tracey, played baseball at Pfeiffer University...Brother, Kion, played football at Fayetteville State University...Uncle, Dedrick Muhammad, played football at Morehouse College.

OPS YEAR CLUB AVG AB 2B 3B HR RBI SH SF HB BB SO SB CS OBP SLG FCL Red Sox .156 0 0 0 1 .452

MIESES, Johan **OF**

HT: 6-2; WT: 185; BATS: Right; THROWS: Right; BORN: 7/13/1995 in Santo Domingo Este, DR; RESIDES: Santo Domingo Este, DR; **ACQUIRED:** Signed as minor league free agent, 11/13/2019.

CAREER: Originally signed by LAD as an international free agent on 5/31/13...Played in the Dodgers (2013-17) and Cardinals (2018-19) systems before signing with the Red Sox...In his first 7 seasons, played 264 games in CF, 236 in RF, and 94 in LF, recording 68 OF assists and 10 DP...Hit 19+ HR in 4 straight seasons from 2016-19 (28, 24, 19, 22)... Named a 2016 Florida State League mid-season All-Star and 2016 California League post-season All-Star...Played for Toros in the Dominican Winter League following the 2019 and '20 seasons...In 2021, played for the Dominican Republic in the WBSC Americas Olympic Baseball Qualifier and 2020 Tokyo Olympics, earning a Bronze Medal at the Games...2021: Ranked T-2nd among Red Sox minor leaguers in HR (19)...Named Double-A Northeast Player of the Week for 5/24-30 after batting .391 (9-for-23) with 2 2B, 4 HR, and 10 RBI in 6 games.

YEAR	CLUB	AVG	G	AB	R	н	2B	3B	HR	RBI	SH	SF	HB	BB	SO	SB	CS	OBP	SLG	OPS
2013	DSL Dodgers	.222	16	54	8	12	2	0	0	3	0	0	1	7	13	3	3	.323	.259	.582
2014	DSL Dodgers	.299	59	204	31	61	11	8	5	24	- 1	1	3	21	40	29	3	.371	.505	.876
2015	Great Lakes	.277	45	166	16	46	10	1	5	20	0	3	1	11	31	7	4	.320	.440	.760
	R. Cucamonga	.245	51	196	35	48	18	1	6	19	3	0	2	13	57	3	1	.299	.439	.737
2016	R. Cucamonga	.247	122	461	72	114	31	3	28	78	- 1	4	11	36	147	3	7	.314	.510	.824
2017	Tulsa	.160	90	294	34	47	7	0	16	36	0	1	7	27	116	0	0	.246	.347	.593
	R. Cucamonga	.353	28	116	25	41	17	0	8	27	0	1	2	10	38	0	0	.411	.707	1.118
2018	Palm Beach	.251	65	243	33	61	8	2	10	40	0	4	4	19	53	3	0	.311	.424	.735
	Springfield	.205	57	219	26	45	8	1	9	31	1	0	2	11	62	0	0	.250	.374	.624
2019	Memphis	.339	22	62	12	21	1	1	6	17	0	0	0	8	11	0	1	.414	.677	1.092
	Springfield	.213	96	324	41	69	11	0	16	49	- 1	1	11	30	86	6	0	.301	.395	.696
2020	-									id Not	Play									
2021	Portland	.286	23	84	19	24	3	0	11	22	0	0	2	9	19	0	0	.368	.715	1.082
	Worcester	.211	59	199	28	42	9	1	8	26	0	3	6	22	64	3	1	.304	.387	.691
Minor	League Totals	.241	733	2622	380	631	136	18	128	392	7	18	52	224	737	57	20	.311	.453	.764

MILLER, Christopher Tyler (Tyler)

INF

HT: 6-2; WT: 193; BATS: Left; THROWS: Right; BORN: 12/17/1999 in Spanish Fort, AL; RESIDES: Spanish Fort, AL; SIGNED BY: Danny Watkins; ACQUIRED: Red Sox 9th pick (9th round, 256th overall) in the 2021 MLB Draft.

2021: Played for the Rookie-level FCL Red Sox and Low-A Salem during his professional debut...Between the two levels, hit .327 (33-for-101) with a .933 OPS, 12 XBH, and 20 RBI in 27 games...Appeared defensively at 3B (17 G) and 1B (5 G)...**PERSONAL:** Played at East Mississippi Community College (2019) and Auburn University (2020-21)...Led the Southeastern Conference in 2021 with 61 RBI during the regular season...Named to the 2021 Spring SEC Academic Honor Roll.

YEAR	CLUB	AVG	G	AB	R	н	2B	3B	HR	RBI	SH	SF	HB	BB	SO	SB	cs	OBP	SLG	OPS
2021	FCL Red Sox	.306	18	62	9	19	5	1	1	12	0	0	3	7	16	2	0	.403	.468	.870
	Salem	.359	9	39	9	14	2	1	2	8	0	0	0	4	10	1	1	.419	.615	1.034
Minor	League Totals	.327	27	101	18	33	7	2	3	20	0	0	3	11	26	3	1	.409	.525	.933

MONTERO, Alexander

RHP

HT: 6-3; WT: 180; BATS: Right; THROWS: Right; BORN: 9/21/1997 in Yaguate, San Cristobal, DR; RESIDES: Yaguate, San Cristobal, DR; SIGNED BY: Eddie Romero and Jonathan Cruz; ACQUIRED: Signed as an international free agent, 7/2/2017. CAREER: Has allowed only 4 HR in 93.0 IP (0.39 HR/9.0 IP).

YEAR	CLUB	W-L	ERA	G-GS	CG-SHO	SV	IP	Н	R	ER	HR	HB	BB	SO	SO/9	WHIP	AVG
2017	DSL Red Sox	0-0	4.11	5-4	0-0	0	15.1	15	7	7	0	2	6	15	8.80	1.37	.263
2018	Lowell	0-1	1.86	4-4	0-0	0	19.1	12	5	4	0	1	4	21	9.78	0.83	.179
2019	GCL Red Sox	0-2	5.75	10-5	0-0	0	20.1	25	17	13	1	3	12	22	9.74	1.82	.305
2020							D	id Not	Play								
2021	Salem	4-2	5.68	20-1	0-0	0	38.0	33	26	24	3	3	26	50	11.84	1.55	.226
Minor	League Totals	4-5	4.65	39-14	0-0	0	93.0	85	55	48	4	9	48	108	10.45	1.43	.241

MONTERO, Juan Eduardo

C

HT: 5-11; WT: 180; BATS: Right; THROWS: Right; BORN: 6/10/02 in Ponce, PR; RESIDES: Ponce, PR; SIGNED BY: Edgar Perez; ACQUIRED: Signed as a non-drafted free agent, 6/29/2020.

PERSONAL: Attended Puerto Rico Baseball Academy.

YEAR CLUB 2B 3B HR RBI SH SF HB BB SO SB CS OBP AVG G AB SLG OPS 2020 Did Not Play 2021 FCL Red Sox .179 16 11 13 1 360 693

MOSQUEDA, Oddanier Eduardo

LHP

HT: 5-10; WT: 155; BATS: Left; THROWS: Left; BORN: 5/6/1999 in Caracas, Distrito Capital, VZ; RESIDES: Caracas, Distrito Capital, VZ; SIGNED BY: Rolando Pino and Manuel Padron; ACQUIRED: Signed as an international free agent, 7/2/2015.

CAREER: Has averaged more than 11.00 SO/9.0 IP in 4 of his 5 seasons...In 2018, ranked 3rd among New York Penn-League relievers with a .171 opponent AVG and 11.37 SO/9.0 IP...Pitched for Anzoategui of the Venezuelan Winter League following the 2018, '20, and '21 seasons...Pitched for Venezuela in the WBSC Americas Olympic Baseball Qualifier in 2021...2021: Made a career-high 32 appearances with 3 saves...Did not allow a run in 23 of his outings...Ended the season with a 15.0-inning scoreless streak beginning 8/14 (10 G, 2 SV, 4 H, 1 HBP, 4 BB, 21 SO).

YEAR	CLUB	W-L	ERA	G-GS	CG-SHO	S۷	IP	н	R	ER	HR	HB	BB	SO	SO/9	WHIP	AVG	
2016	DSL Red Sox	2-2	2.36	16-0	0-0	1	42.0	26	15	11	0	3	19	54	11.57	1.07	.183	
2017	GCL Red Sox	0-5	7.38	11-10	0-0	0	39.0	48	34	32	3	3	22	31	7.15	1.79	.310	
2018	Lowell	3-1	2.84	17-0	0-0	1	31.2	19	13	10	0	1	21	40	11.37	1.26	.171	
2019	Greenville	2-2	3.29	27-0	0-0	2	52.0	44	23	19	4	5	21	69	11.94	1.25	.228	
2020							0	id Not	Play									
2021	Greenville	2-1	3.61	32-0	0-0	3	47.1	30	21	19	2	5	25	66	12.55	1.16	.182	
Minor	League Totals	9-11	3.86	103-10	0-0	7	212.0	167	106	91	9	17	108	260	11.04	1.30	.218	
Minor	League Totals	9-11	3.86	103-10	0-0	7	212.0	167	106	91	9	17	108	260	11.04	1.30	.218	

NAIL, Brendan

HT: 6-0; WT: 190; BATS: Right; THROWS: Left; BORN: 10/18/1995 in Greensboro, NC; RESIDES: Greensboro, NC; **SIGNED BY:** Pat Portugal; **ACQUIRED:** Signed as a non-drafted free agent, 8/16/2017.

CAREER: Has averaged 14.09 SO/9.0 IP and held opponents to a .197 AVG in his career...2021: Made 31 appearances for High-A Greenville and 1 for Low-A Salem...Held LHH to a .183 AVG/.635 OPS...Posted a 0.30 ERA (1 ER/29.2 IP) over his final 18 appearances, beginning 7/10...PERSONAL: Played baseball at Western Carolina University from 2015-17...Graduated from Page (NC) High School.

YEAR	CLUB	W-L	ERA	G-GS	CG-SHO	sv	IP	н	R	ER	HR	НВ	BB	SO	SO/9	WHIP	AVG
2017	Lowell	1-0	0.00	2-0	0-0	0	4.0	4	0	0	0	0	1	5	11.25	1.25	.250
	Greenville	1-0	0.00	1-0	0-0	0	1.0	0	0	0	0	0	0	0	0.00	0.00	.000
2018	Greenville	0-1	3.52	5-0	0-0	0	7.2	6	9	3	0	1	6	13	15.26	1.57	.214
2019	Greenville	0-1	3.96	15-0	0-0	0	25.0	21	12	11	3	3	16	37	13.32	1.48	.223
	Lowell	0-0	1.23	8-0	0-0	4	14.2	6	4	2	0	1	6	27	16.57	0.82	.122
2020							D	id Not	Play								
2021	Greenville	6-0	3.69	31-0	0-0	3	46.1	34	23	19	4	4	16	73	14.18	1.08	.199
	Salem	0-0	0.00	1-0	0-0	0	1.0	1	0	0	0	0	1	1	9.00	2.00	.250
Minor	League Totals	8-2	3.16	63-0	0-0	7	99 2	72	48	35	7	9	46	156	14 09	1 18	197

NORTHCUT, Nicholas Tyler

3B

HT: 6-1; WT: 205; BATS: Right; THROWS: Right; BORN: 6/13/1999 in Cincinnati, OH; RESIDES: Mason, OH; SIGNED BY: John Pyle; ACQUIRED: Red Sox 11th pick (11th round, 340th overall) in the 2018 June Draft.

CAREER: Has appeared defensively at 3B (127 G, 125 GS) and 1B (38 G, 37 GS)...Entered 2019 ranked by Baseball America as the Red Sox' No. 19 prospect...2021: Spent the entire season with Low-A Salem...Led Low-A East in SLG (.513), doubles (32), and XBH (51)...Ranked 2nd in RBI (77), T-3rd in HR (17), and 4th in OPS (.865)...PERSONAL: Graduated in 2018 from William Mason High School (OH)...Named Ohio Gatorade Player of the Year in 2018... Selected as the Greater Miami Conference Player of the Year following his junior season...Played at Fenway Park and Yankee Stadium in 2017 while participating in the Summer Rivalry Classic, hitting 3 HR during the game at Yankee Stadium...Also played in the 2017 Perfect Game All-American Classic at Petco Park.

YEAR	CLUB	AVG	G	AB	R	н	2B	3B	HR	RBI	SH	SF	HB	BB	SO	SB	CS	OBP	SLG	OPS
2018	GCL Red Sox	.232	41	142	13	33	9	0	1	20	0	2	4	15	45	0	0	.319	.317	.636
	Lowell	.167	6	24	3	4	1	0	1	5	0	0	0	1	10	0	0	.200	.333	.533
2019	Lowell	.211	54	194	20	41	10	2	1	22	1	1	1	20	60	- 1	1	.287	.299	.586
2020									D	id Not	Play									
2021	Salem	.261	96	345	68	90	32	2	17	77	1	5	5	46	91	0	0	.352	.513	.865
Minor	League Totals	.238	197	705	104	168	52	4	20	124	2	8	10	82	206	1	1	.323	.409	.732

NUNEZ, Henry

RHP

HT: 6-4; WT: 212; BATS: Right; THROWS: Right; BORN: 4/30/01 in Bayamon, PR; RESIDES: Isla Verde, PR; **SIGNED BY:** Edgar Perez; **ACQUIRED:** Signed as an international free agent, 6/29/2020.

CAREER: Pitched for RA12 in the Puerto Rican Winter League in 2020 and '21, the team's first 2 seasons.

YEAR	CLUB	W-L	ERA	G-GS CG-SI	Ю	SV	IP	Н	R	ER	HR	HB	BB	SO	SO/9	WHIP	AVG
2020							D	id Not	Play								
2021	FCL Red Sox	2-2	6.23	9-4 0	1-0	0	30.1	26	23	21	5	5	20	46	13.65	1.52	.236

OLDS, Christopher Wyatt (Wyatt)

RHP

HT: 6-0; WT: 185; BATS: Right; THROWS: Right; BORN: 8/5/1999 in Oklahoma City, OK; RESIDES: Newalla, OK; SIGNED BY: Lane Decker; ACQUIRED: Red Sox 7th pick (7th round, 196th overall) in the 2021 MLB Draft.

2021: Allowed 1 or 0 runs in each of his outings...PERSONAL: Pitched at the University of Oklahoma (2019-21)... Selected to the Big-12 All-Freshman Team in 2019.

YEAR	CLUB	W-L	ERA	G-GS C	G-SHO	SV	IP	н	R	ER	HR	HB	BB	SO	SO/9	WHIP	AVG
2021	FCL Red Sox	0-0	0.00	1-0	0-0	0	1.0	1	0	0	0	0	1	1	9.00	2.00	.250
	Salem	0-0	2.45	5-3	0-0	0	11.0	11	3	3	0	2	6	20	16.36	1.55	.268
Minor	League Totals	0-0	2.45	6-3	0-0	0	12.0	12	3	3	0	2	7	21	15.75	1.58	.267

PADRON-ARTILLES, Yusniel

RHP

HT: 6-0; WT: 215; BATS: Right; THROWS: Right; BORN: 11/27/1997 in Havana, Cuba; RESIDES: Miami Springs, FL; SIGNED BY: Willie Romay; ACQUIRED: Red Sox 22nd pick (22nd round, 670th overall) in the 2018 June Draft.

CAREER: In Game 2 of the 2019 New York-Penn League semifinals, threw 6.0 scoreless innings of relief with 14 SO, 0 BB, and 1 hit allowed; struck out 12 straight batters faced in that game, believed to be tied for the longest streak ever in a major or minor league game (also Luis Ramirez for Short-A Aberdeen vs. Jamestown on 6/23/2004)... In 2019, led Short-A pitchers in strikeouts (84), tied for the NYPL lead in wins (7), and led Lowell in innings (64.0)...2021: Spent the entire season with Greenville, his High-A debut...PERSONAL: As a freshman at Miami Dade College, was named 2018 Southern Conference Pitcher of the Year and 1st Team All-Southern Conference.

YEAR	CLUB	W-L	ERA	G-GS C	G-SHO	SV	IP	Н	R	ER	HR	HB	BB	SO	SO/9	WHIP	AVG
2018	GCL Red Sox	3-1	3.74	11-2	0-0	0	21.2	23	9	9	1	0	3	19	7.89	1.20	.271
2019	Lowell	7-1	2.67	13-9	0-0	0	64.0	55	22	19	6	2	14	84	11.81	1.08	.227
	Greenville	0-2	5.25	6-3	0-0	0	24.0	27	14	14	3	0	7	25	9.38	1.42	.281
2020							0	id Not	Play								
2021	Greenville	3-7	5.60	25-13	0-0	0	90.0	101	57	56	20	6	26	104	10.40	1.41	.277
Minor	League Totals	13-11	4.42	55-27	0-0	0	199.2	206	102	98	30	8	50	232	10.46	1.28	.261

PAULINO, Eddinson Antonio

.312 71 221

2021

Minor League Totals

INF

2

8

.415 466 .881

HT: 5-10; WT: 155; BATS: Left; THROWS: Right; BORN: 7/2/2002 in Santiago, DR; RESIDES: Santiago, DR; SIGNED BY: Essau Medina and Eddie Romero; ACQUIRED: Signed as an international free agent, 7/2/2018.

CAREER: Enters 2022 ranked by Baseball America as the Red Sox' No. 28 prospect...Made 20 starts at 2B, 19 at 3B, and 16 at SS from 2019-21...2021: Led the Rookie-level FCL Red Sox in doubles (16), triples (4), and XBH (20). YEAR CLUB 3B HR RBI AVG G AB 2B SH SF HB BB SO SB CS SLG 2019 DSL Red Sox1 287 108 17 0 10 35 31 2 4 0 18 23 .394 .380 .774 2020 Did Not Play 38 4 0 .549 .985 FCL Red Sox .336 36 113 25 16 0 0 5 15 21 5 .436

13

6 33 44

42 PERRY, Aaron

69 18 8 0 23

RHP HT: 5-11; WT: 175; BATS: Right; THROWS: Right; BORN: 6/7/1999 in Charleston, WV; RESIDES: Hurricane, WV; SIGNED BY: John Pyle; ACQUIRED: Red Sox 14th pick (14th round, 431st overall) in the 2017 June Draft.

CAREER: Missed the 2017 and 2018 seasons due to a right elbow injury...Underwent Tommy John surgery in May 2018...PERSONAL: Attended Hurricane (WV) High School, where he posted a 0.33 ERA as a senior.

YEAR	CLUB	W-L	ERA	G-GS C	G-SHO	sv	IP	н	R	ER	HR	НВ	BB	SO	SO/9	WHIP	AVG
2017								d Not									
2018							Di	d Not	Play								
2019	GCL Red Sox	0-2	3.00	9-5	0-0	0	21.0	11	9	7	0	2	19	18	7.71	1.43	.155
2020							Di	d Not	Play								
2021	Salem	3-2	6.26	13-1	0-0	0	23.0	28	17	16	2	3	8	33	12.91	1.57	.292
Minor	League Totals	3-4	4.70	22-6	0-0	0	44.0	39	26	23	2	5	27	51	10.43	1.50	.234

POLITI, Andrew Joseph (AJ)

RHP

HT: 6-0: WT: 195: BATS: Right: THROWS: Right: BORN: 6/4/1996 in Long Valley. NJ: RESIDES: Long Valley. NJ: SIGNED BY: Ray Fagnant; ACQUIRED: Red Sox 15th pick (15th round, 460th overall) in the 2018 June Draft.

CAREER: Ranked by Baseball America as one of the Sox' top prospects in 2020 (No. 23) and '21 (No. 30)...2021: Attended ML Spring Training camp with BOS as a non-roster invitee, his 1st big league camp...Spent the entire season with Double-A Portland, his most advanced level...Made a career-high 15 starts...Following the season, made 11 relief appearances for Scottsdale in the Arizona Fall League...PERSONAL: Pitched at Seton Hall University (2015-18)...Earned the school's Academic Merit Award for graduating with a 3.2 or better cumulative GPA...Selected to the 2018 Big East Championship All-Tournament Team after allowing 1 run over 9.0 IP with a tournament-high 15 SO...Graduated from West Morries Central High School (NJ)...Spent 2 summers in the New England Collegiate Baseball League: 2016 with Winnipesaukee and 2017 with Ocean State.

YEAR	CLUB	W-L	ERA	G-GS	CG-SHO	sv	IP	н	R	ER	HR	HB	BB	SO	SO/9	WHIP	AVG
2018	Lowell	1-1	4.34	21-0	0-0	7	29.0	30	15	14	2	2	10	43	13.34	1.38	.270
2019	Salem	5-2	3.55	33-5	0-0	1	78.2	56	37	31	4	2	37	96	10.98	1.18	.196
2020		lem 5-2 3.55 33-5 0-0 1 78.2 56 37 31 4 2 37 96 10.98 1.18 Did Not Play															
2021	Portland	6-9	6.36	21-15	0-0	0	75.0	77	59	53	11	4	38	89	10.68	1.53	.258
Minor	League Totals	12-12	4.83	75-20	0-0	8	182.2	163	111	98	17	8	85	228	11.23	1.36	.235

POTTS, Hudson James

3B

HT: 6-3; WT: 229; BATS: Right; THROWS: Right; BORN: 10/28/1998 in Southlake, TX; RESIDES: Grapevine, TX; **ACQUIRED:** From the San Diego Padres with OF Jeisson Rosario in exchange for 1B Mitch Moreland, 8/30/2020.

CAREER: Selected by the Padres in the 1st round of the 2016 June Draft...Has made 436 starts at 3B. 25 at 2B. 25 at SS, and 5 at 1B...Added to the Sox' 40-man roster on 11/20/20 and outrighted to the minor leagues on 3/25/22... Entered the season ranked by Baseball America as one of the Padres' top 20 prospects in 2017 (No. 14), 2018 (No. 17), 2019 (No. 15), and 2020 (No. 16)...Ranked by BA as the Sox' No. 27 prospect entering 2021...Earned 2018 California League mid- and post-season All-Star honors with High-A Lake Elsinore... Tabbed MiLB.com Midwest League Player of the Month for August 2017...Named Midwest League Player of the Week for 8/14-20/17...Attended spring training in 2020 as a non-roster invitee with the Padres and spent the entire 2020 season between the SD and BOS Alternate Training Sites...Helped Double-A Amarillo win the 2019 Texas League championship...Played for Peoria in the Arizona Fall League after the 2018 and 2019 seasons, helping the Javelinas win the 2018 league title...2021: Started 73 games at 3B and 4 at DH...On the injured list from 5/4-6/9 with a left oblique strain...With RISP, hit .272 with an .872 OPS (22-for-81, 5 HR)...Recorded a season-high 5 RBI on 7/18 at Reading...Went 3-for-5 with 1 HR and 2 runs scored...In 27 games from 8/13 through the end of the season, batted .264 and slugged .481 (28-for-106, 14 2B, 3 HR)...PERSONAL: Graduated in 2016 from Carroll Senior High School in Southlake, TX...Ranked by Baseball America as the No. 108 prospect available in the 2016 June Draft.

YEAR	CLUB	AVG	G	AB	R	Н	2B	3B	HR	RBI	SH	SF	HB	BB	SO	SB	CS	OBP	SLG	OPS
2016	AZL Padres	.295	43	183	35	54	12	2	1	21	0	1	2	9	34	8	4	.333	.399	.732
	Tri-City	.233	16	60	7	14	0	1	0	6	- 1	0	2	9	13	2	1	.352	.267	.619
2017	Fort Wayne	.253	125	491	67	124	23	4	20	69	0	2	6	23	140	0	1	.293	.438	.731
2018	Lake Elsinore	.281	106	406	66	114	35	1	17	58	- 1	2	7	37	112	3	1	.350	.498	.847
	San Antonio	.154	22	78	5	12	0	0	2	5	0	0	1	10	33	1	0	.258	.231	.489
2019	Amarillo	.227	107	409	56	93	23	1	16	59	0	2	5	32	128	3	1	.290	.406	.696
	AZL Padres1	.667	4	12	3	8	1	0	1	6	0	0	1	0	3	0	0	.692	1.000	1.692
2020								D	id No	t Play										
2021	Portland	.217	78	281	33	61	18	0	11	47	0	6	4	16	100	0	0	.264	.399	.663
Minor	League Totals	.250	501	1920	272	480	112	9	68	271	2	13	28	136	563	17	8	.307	.424	.731

RAFAELA, Ceddanne Chipper Nicasio Maria

HT: 5-8; WT: 150; BATS: Right; THROWS: Right; BORN: 9/18/2000 in Willemstad, Curacao; RESIDES: Willemstad, Curacao; SIGNED BY: Dennis Neuman, Rolando Pino and Todd Claus; ACQUIRED: Signed as an international free agent, 7/2/2017.

CAREER: Enters 2022 ranked by Baseball America as the Red Sox' No. 22 prospect...Ranked by BA in 2021 as the Red Sox' No. 26 prospect (pre-season) and No. 25 prospect (mid-season)...Has made 75 starts at 3B, 51 in CF, 36 at SS, 21 at 2B, 9 in LF, and 1 in RF...Is 51-for-63 (81%) in stolen bases attempts...Named a 2018 Dominican Summer League mid-season All-Star... Tabbed Red Sox Minor League Defensive Player of the Month for July 2018... In 2018, led the DSL Red Sox1 in HR (3), RBI (28), and SB (19)...In 2019, led the GCL Red Sox in HR (6), triples (tied, 4), hits (tied, 38), runs (30), games (tied, 41), and total bases (tied, 65)...2021: Named Red Sox Minor League Defensive Player of the Year... Made 51 starts in CF, 17 at 3B, 15 at SS, 9 in LF, 6 at 2B, and 1 in RF...Made his 1st career appearances at each OF position, recording 9 OF assists and posting a .992 fielding percentage (1 E/132 TC)...Named Red Sox Minor League Base Stealer of the Month for May and Red Sox Minor League Defensive Player of the Month for July...Led Sox minor leaguers in triples (9) and stolen bases (23-for-26), also ranking T-2nd in runs scored (73)...Ranked among Low-A East leaders in triples (1st), runs (5th), XBH (7th, 39), total bases (T-7th, 167), and hits (9th, 99)...In 47 games from 7/24 through the end of the season, hit .285 with an .849 OPS (55-for-193, 37 R, 12 2B, 5 3B, 8 HR, 37 RBI, 9 BB, 4 HBP).

YEAR	CLUB	AVG	G	AB	R	н	2B	3B	HR	RBI	SH	SF	HB	BB	so	SB	CS	OBP	SLG	OPS
2018	DSL Red Sox1	.271	54	203	31	55	9	2	3	28	1	3	4	14	39	19	7	.326	.379	.705
2019	GCL Red Sox	.248	41	153	30	38	1	4	6	17	3	1	5	14	28	9	2	.329	.425	.754
	Lowell	.182	3	11	0	2	0	0	0	1	0	1	0	0	3	0	0	.167	.182	.348
2020										id Not	Play									
2021	Salem	.251	102	394	73	99	20	9	10	53	2	4	7	25	79	23	3	.305	.424	.728
Minor	League Totals	.255	200	761	134	194	30	15	19	99	6	9	16	53	149	51	12	.313	.409	.722

RANGEL, Oscar Eduardo

HT: 5-11; WT: 184; BATS: Left; THROWS: Right; BORN: 5/27/1998 in Maracay, Aragua, VZ; RESIDES: San Francisco de Asis, Aragua, VZ; SIGNED BY: Jonathan Cruz and Rolando Pino; ACQUIRED: Signed as an international free agent, 2/9/2018.

CAREER: Has thrown out 34 of 83 (41.0%) runners attempting to steal...In 2018, led the DSL Red Sox2 in RBI (33) and HR (tied, 3)...In a 6-game span from 7/15-31 in 2019, went 12-for-20 (.600) with 13 RBI.

YEAR	CLUB	AVG	G	AB	R	Н	2B	3B	HR	RBI	SH	SF	HB	BB	SO	SB	CS	OBP	SLG	OPS
2018	DSL Red Sox2	.247	45	154	29	38	8	4	1	33	0	5	2	24	22	3	3	.346	.370	.716
2019	GCL Red Sox	.295	21	61	8	18	4	1	0	16	0	1	2	11	15	1	0	.413	.393	.807
	Greenville	.167	2	6	0	1	0	0	0	0	0	0	0	0	2	0	0	.167	.167	.333
2020									D	id Not	Play									
2021	Portland	.154	7	13	0	2	0	0	0	0	0	0	0	1	3	0	0	.214	.154	.368
Minor	League Totals	.252	75	234	37	59	12	5	1	49	0	6	4	36	42	4	3	.354	.359	.712

RAUDES, Roniel Antonio

RHP

HT: 6-1; WT: 160; BATS: Right; THROWS: Right; BORN: 1/16/1998 in Granada, Nicaragua; RESIDES: Granada, Nicaragua; SIGNED BY: Rafael Mendoza and Eddle Romero; ACQUIRED: Signed as an international free agent, 7/2/2014.

CAREER: Underwent Tommy John Surgery on 1/31/19 and missed the entire 2019 season...Entered the 2017 season ranked by Baseball America as having the best control among BOS minor leaguers...Named 2016 Red Sox Minor League Pitcher of the Year and a 2016 South Atlantic League mid-season All-Star...Named Red Sox Minor League Starting Pitcher of the Month for June 2016 and August/September 2016...Started and earned the win in Game 2 of the 2015 Gulf Coast League Finals, pitching 5.0 scoreless innings to help the Sox win the title...Following the 2015 season, ranked by Baseball America as the No. 24 prospect in the Sox organization.

YEAR	CLUB	W-L	ERA	G-GS	CG-SHO	SV	IP	Н	R	ER	HR	HB	BB	SO	SO/9	WHIP	AVG
2015	DSL Red Sox	4-3	3.52	11-10	0-0	0	53.2	46	21	21	3	3	3	63	10.57	0.91	.228
	GCL Red Sox	3-0	0.90	4-4	0-0	0	20.0	13	2	2	0	0	6	16	7.20	0.95	.191
2016	Greenville	11-6	3.65	24-24	0-0	0	113.1	112	60	46	8	1	23	104	8.26	1.19	.260
2017	Salem	4-7	4.50	23-23	0-0	0	116.0	134	66	58	14	6	44	95	7.37	1.53	.296
2018	Salem	2-5	3.67	11-11	0-0	0	54.0	58	24	22	2	5	19	35	5.83	1.43	.276
2019						D	id Not P	lay									
2020						D	id Not P	lay									
2021						D	id Not P	lay									
Minor	League Totals	0-0	0	357.0	363	173	149	27	15	95	313	7.89	1.28	.266			

REED, Tyreque 1B

HT: 6-1; WT: 250; BATS: Right; THROWS: Right; BORN: June 6, 1997 in Houlka, MS; RESIDES: Houlka, MS; SIGNED BY: Brian Morrison (Rangers); ACQUIRED: Selected in the Triple-A phase of the 2020 Rule 5 Draft.

CAREER: Spent 2017-20 in the Rangers system after being selected by the club in the 8th round of the 2017 June Draft...Ranked T-3rd among Rangers minor leaguers in 2018 with 18 HR, also ranking 3rd in the South Atlantic League in OPS (.846) and SLG (.503)...Named SAL Player of the Week for 7/30-8/5/18...Named an AZL post-season All-Star in 2017...2021: Split his 1st season in the Red Sox organization between High-A Greenville (48 G) and Double-A Portland (44 G), his Double-A debut...Combined to hit .271 with an .867 OPS...Ranked among Sox minor leaguers in HR (T-4th, 17), RBI (T-5th, 71), and walks (7th, 48)...Made 59 starts at 1B and 18 in LF...PERSONAL: Attended Itawama Junior College (MS)...Graduated from Houlka High School (MS)...Hometown of Houlka hosted a parade in his honor following the signing of his 1st professional contract.

YEAR	CLUB	AVG	G	AB	R	н	2B	3B	HR	RBI	SH	SF	HB	BB	SO	SB	CS	OBP	SLG	OPS	
2017	AZL Rangers	.350	35	120	35	42	13	2	5	29	0	1	2	22	26	3	1	.455	.617	1.072	
2018	Hickory	.267	97	344	48	92	27	0	18	53	0	1	8	32	102	- 1	0	.343	.503	.846	
2019	AZL Rangers	.600	4	10	7	6	1	0	1	2	0	0	0	6	1	0	0	.750	1.000	1.750	
	Down East	.216	32	111	13	24	6	0	4	17	0	2	5	8	36	0	2	.294	.378	.672	
	Hickory	.282	64	238	37	67	17	0	13	48	0	4	4	34	60	4	2	.375	.517	.892	
2020									0	id Not	Play										
2021	Greenville	.296	48	179	40	53	8	1	14	50	0	2	4	30	55	4	2	.405	.587	.991	
	Portland	.239	44	138	20	33	9	0	3	21	0	2	3	18	54	0	0	.335	.370	.705	
Minor	League Totals	.278	324	1140	200	317	81	3	58	220	0	12	26	150	334	12	7	.371	.507	.878	

RODRIGUEZ, Jorge LHP

HT: 5-11; WT: 175; BATS: Left; THROWS: Left; BORN: 8/25/2000 in Juarez, Chihuahua, MX; RESIDES: Tijuana, Baja California, MX; SIGNED BY: Sotero Torres and James Kang; ACQUIRED: Signed as an international free agent, 11/19/2017.

CAREER: Named a *Baseball America* Rookie All-Star and a Gulf Coast League post-season All-Star in 2019...Has allowed 8 HR in 183.0 IP (0.39 HR/9.0 IP)...Tossed a 9.0-inning complete game in a 3-2 win vs. the DSL Dodgers on 7/23/18...**2021:** Following the season, made 11 relief appearances for Naranjeros de Hermosillo in the Mexican Pacific League.

YEAR	CLUB	W-L	ERA	G-GS	CG-SHO	sv	IP	н	R	ER	HR	НВ	BB	SO	SO/9	WHIP	AVG	
2018	DSL Red Sox2	3-1	3.41	13-13	1-0	0	63.1	66	28	24	1	5	14	56	7.96	1.26	.273	
2019	GCL Red Sox	6-2	1.91	11-6	0-0	0	47.0	35	13	10	2	1	9	58	11.11	0.94	.202	
	Lowell	1-0	3.86	1-0	0-0	0	4.2	4	2	2	0	1	0	4	7.71	0.86	.211	
2020							D	id Not	Play									
2021	Salem	5-6	5.56	18-8	0-0	0	68.0	95	49	42	5	1	19	54	7.15	1.68	.326	
Minor	League Totals	15-9	3.84	43-27	1-0	0	183.0	200	92	78	8	8	42	172	8.46	1.32	.276	

RODRIGUEZ-CRUZ, Elmer

RHP

HT: 6-3; WT: 160; BATS: Left; THROWS: Right; BORN: Trujilo Alto, PR; RESIDES: Trujilo Alto, PR; SIGNED BY: Edgar Perez; ACQUIRED: Red Sox 4th pick (4th round, 105th overall) in the 2021 MLB Draft.

PERSONAL: Attended Leadership Christian Academy in Guaynabo, Puerto Rico.

 YEAR
 CLUB
 W-L
 ERA
 G-GSCG-SHO
 SV
 IP
 H
 R
 ER
 HR
 HB
 BB
 SO
 SO/9
 WHIP
 AVG

 2021
 Did Not Play

ROEDAHL, Devon Thomas

RHP

HT: 6-2; WT: 225; BATS: Right; THROWS: Right; BORN: 11/29/1996 in Beaumont, TX; RESIDES: Beaumont, TX; SIGNED BY: Tim Collinsworth; ACQUIRED: Red Sox 27th pick (27th round, 827th overall) in the 2019 June Draft.

CAREER: Each of his 53 appearances has come in relief...Is 14-for-16 (87.5%) in save opportunities...**2021:** Led Low-A Salem in appearances (37) and saves (11-for-12)...Ranked 2nd in Low-A East in saves...Ranked among Sox minor leaguers in saves (2nd), appearances (T-4th), and wins (T-6th, 7)...**PERSONAL:** Pitched at Texas Christian University (2016), San Jacinto College (2017-18), and the University of Houston (2019)...In 2019, named American Athletic Conference Newcomer Pitcher of the Year and was selected to the AAC 2nd Team and All-Silver Glove Series Team...Graduated from West Brook High School.

YEAR	CLUB	W-L	ERA	G-GS C	G-SHO	SV	IP	н	R	ER	HR	НВ	BB	SO	SO/9	WHIP	AVG
2019	GCL Red Sox	0-2	4.09	16-0	0-0	3	22.0	20	11	10	2	0	5	27	11.05	1.14	.227
2020		Did Not Play															
2021	Salem	7-5	2.52	37-0	0-0	11	60.2	48	26	17	7	0	12	62	9.20	0.99	.211
Minor	League Totals	7-7	2.94	53-0	0-0	14	82.2	68	37	27	9	0	17	89	9.68	1.03	.215

Player evelopmen

SANTOS, Victor Manuel

HT: 6-1; WT: 190; BATS: Right; THROWS: Right; BORN: 7/12/2000 in Villa Tapia, DR; RESIDES: Salcedo, DR; SIGNED BY: Carlos Salas; ACQUIRED: From the Philadelphia Phillies in exchange for INF C.J. Chatham, 7/17/2021.

CAREER: Originally signed by PHI as an amateur free agent on 11/18/2016...Recorded 6.60 SO/BB and only 1.26 BB/9.0 IP from 2017-21...Named South Atlantic League Pitcher of the Week for 6/17-23/19 with Single-A Lakewood... Named Phillies Minor League Co-Pitcher of the Month for July 2018...2021: Split the season between the PHI and BOS systems...Acquired by BOS on 7/17 and spent the remainder of the season with Double-A Portland...Tossed at least 5.0 innings in 7 of his 8 starts, at least 6.0 in 3, and a season-high 7.0 in a complete-game effort on 7/31 vs. New Hampshire...Recorded a season-high 9 SO over 6.0 IP on 8/7 at Binghamton...Named Red Sox Minor League Pitcher of the Month for August after going 2-0 with a 1.71 ERA in 4 starts (21.0 IP, 17 H, 4 R, 4 BB, 24 SO)...Following the season, went 4-0 with a 2.45 ERA (5 ER/18.1 IP) in 14 relief appearances for Escogido in the Dominican Winter League.

YEAR	CLUB	W-L	ERA	G-GS	CG-SHO	SV	IP	н	R	ER	HR	HB	BB	SO	SO/9	WHIP	AVG	
2017	DSL Phillies Red	4-2	2.57	12-9	0-0	0	49.0	52	16	14	1	0	5	38	6.98	1.16	.268	
2018	GCL Phillies East	6-1	3.03	11-11	0-0	0	59.1	63	21	20	4	1	4	65	9.86	1.13	.268	
2019	Lakewood	5-10	4.02	27-13	0-0	0	105.1	106	54	47	11	9	18	89	7.60	1.18	.264	
2020					27-13													
2021	Jersey Shore	2-1	1.33	9-1	0-0	1	20.1	17	7	3	2	1	5	25	11.07	1.08	.221	
	Reading	1-1	3.05	4-4	0-0	0	20.2	17	7	7	2	0	4	15	6.53	1.02	.227	
	Portland	4-2	2.58	10-8	1-0	0	45.1	43	15	13	5	2	6	45	8.93	1.08	.240	
Minor	League Totals	22-17	3.12	73-46	1-0	1	300.0	298	120	104	25	13	42	277	8.31	1.13	.257	

SCOTT, Stephen Garrett

C/1B/OF

HT: 5-11; WT: 210; BATS: Left; THROWS: Right; BORN: 5/23/1997 in Cary, NC; RESIDES: Cary, NC; SIGNED BY: Danny Watkins; ACQUIRED: Red Sox 10th pick (10th round, 317th overall) in the 2019 June Draft.

CAREER: Has appeared defensively at 1B (39 GS), LF (19 GS), RF (17 GS), and C (18 GS)...2021: Ranked among Sox minor leaguers in RBI (T-5th, 71), doubles (T-5th, 29), hits (T-9th, 103), XBH (T-4th, 46), runs (T-2nd, 73), walks (T-1st, 62), and total bases (T-7th, 182)...Assigned to High-A Greenville on 7/29, where he spent the remainder of the season, batting .338 with a 1.036 OPS, 21 XBH, 29 RBI, and 23 BB in 39 games...PERSONAL: Played at Vanderbilt University (2015-18), where he recorded a .405 OBP and hit 31 HR in 176 games and was a freshman on the 2015 College World Series champion team...Selected by MIA in the 31st round of the 2018 June Draft (did not sign)...Graduated in 2014 from Cardinal Gibbons High School (NC), where he played baseball and was captain of the football team...His parents, Curtis and Dawnette, met as students at Vanderbilt in the 1980s...Curtis was a walk-on linebacker for the football team, participating on the scout team.

YEAR	CLUB	AVG	G	AB	R	н	2B	3B	HR	RBI	SH	SF	HB	BB	SO	SB	CS	OBP	SLG	OPS
2019	Lowell	.248	39	125	21	31	10	0	3	12	0	2	1	23	40	3	0	.364	.400	.764
2020									D	id Not	Play									
2021	Salem	.259	61	212	49	55	17	0	8	42	Ó	2	4	39	46	2	1	.381	.453	.834
	Greenville	.338	39	142	24	48	12	1	8	29	0	0	0	23	32	1	0	.430	.606	1.036
Minor	League Totals	.280	139	479	94	134	39	1	19	83	0	4	5	85	118	6	1	.391	.484	.875

SCROGGINS, Cody Ray

RHP

HT: 6-0; WT: 195; BATS: Right; THROWS: Right; BORN: 5/17/1996 in Edmond, OK; RESIDES: Bentonville, AR; SIGNED BY: Lane Decker; ACQUIRED: Red Sox 9th pick (9th round, 287th overall) in the 2019 June Draft.

2021: Ranked 5th among Sox minor leaguers in saves (8-for-10)... PERSONAL: Pitched at the University of Arkansas from 2016-18...As a sophomore in 2017, required Tommy John surgery after making 3 appearances...Returned as a redshirt sophomore in 2018 and made 16 appearances...Graduated from Bentonville (AR) High School.

YEAR	CLUB	W-L	ERA	G-GS C	G-SHO	SV	IP	Н	R	ER	HR	HB	BB	SO	SO/9	WHIP	AVG
2019	Lowell	0-0	7.30	9-0	0-0	0	12.1	8	11	10	1	2	10	15	10.95	1.46	.186
2020							Di	d Not	Play								
2021	Salem	3-2	1.33	19-0	0-0	6	27.0	22	12	4	1	3	12	30	10.00	1.26	.224
	Greenville	1-0	5.82	18-0	0-0	2	21.2	18	15	14	4	2	17	20	8.31	1.62	.228
Minor	League Totals	4-2	4.13	46-0	0-0	8	61.0	48	38	28	6	7	39	65	9.59	1.43	.218

SEGOVIA, Gregori Jose

RHP

HT: 6-1; WT: 175; BATS: Right; THROWS: Right; BORN: 6/27/2000; RESIDES: Carora, VZ; SIGNED BY: Ernesto Gomez and Eddie Romero; **ACQUIRED:** Signed as an international free agent, 7/2/2017.

2021: Spent the entire season with Rookie-level FCL Red Sox...Made the 2nd-most appearances on the team (13). YEAR CLUB W-L ERA G-GS CG-SHO SV ΙP н R ER HR ΗВ BB SO SO/9 WHIP AVG 2018 DSL Red Sox2 2-3 4.88 18-0 0-0 3 31.1 39 17 17 0 0 9 33 9.48 1.53 .312 2019 DSL Red Sox2 3-0 2.78 36 18-0 0-0 0 35.2 12 2 2 10 39 9.84 1.29 .255 2020 **Did Not Play** 2021 FCI Red Sox 3-0 3.86 13-0 0-0 0 14 0 9 6 15 9 64 1 21 173 Minor League Totals 8-3 3.78 49-0 0-0 3 81.0 84 37 34 3 2 27 87 9.67 1.37 .264

SENA, Reidis Alfredo RHP

HT: 5-10; WT: 160; BATS: Right; THROWS: Right; BORN: 4/7/2001 in Neiba, DR; RESIDES: Neiba, DR; SIGNED BY: Jonathan Cruz and Todd Claus; ACQUIRED: Signed as an international free agent, 12/15/2018.

2021: Tossed multiple innings in 7 of his 9 outings, including 3.0+ innings in 5 of them.

42-42

1-0 0 203.0 215

YEAR	CLUB	W-L	ERA	G-GS (CG-SHO	SV	IP	Н	R	ER	HR	HB	BB	SO	SO/9	WHIP	AVG
2019	DSL Red Sox2	1-6	4.05	10-10	0-0	0	40.0	35	22	18	2	4	13	32	7.20	1.20	.241
2020		Did Not Play															
2021	FCL Red Sox	1-0	3.22	9-3	0-0	0	22.1	22	8	8	1	1	13	31	12.49	1.57	.268
Minor	League Totals	2-6	3.75	19-13	0-0	0	62.1	57	30	26	3	5	26	63	9.10	1.33	.251

SHUGART, Chase Colton RHP

HT: 5-10; WT: 200; BATS: Left; THROWS: Right; BORN: 10/24/1996 in Nederland, TX; RESIDES: Bridge City, TX; SIGNED BY: Brandon Agamennone; ACQUIRED: Red Sox 12th pick (12th round, 370th overall) in the 2018 June Draft. CAREER: Has been ranked by Baseball America as a top 30 prospect in the Red Sox system twice: No. 24 in 2019 and No. 30 in 2020...His 2.81 ERA in 2019 led Single-A Greenville pitchers (min. 75.0 IP)...Allowed 3 hits in 8.0 scoreless innings on 8/10/19 at Columbia...2021: Spent the entire season with High-A Greenville...Led the Drive in starts (22), IP (105.1), and wins (tied, 6)...Posted a 3.31 ERA (19 ER/51.2 IP) in 10 starts from 7/23 through the end

of the season...PERSONAL: Pitched at the University of Texas at Austin (2016-18)...Pitched for Cotuit in the Cape

Cod Baseball League in 2017...Graduated in 2015 from Bridge City (TX) High School. CLUB W-L ERA G-GS CG-SHO SV Н FR HR BB 50 SO/9 WHIP AVG 2018 GCL Red Sox 0-1 1.80 3-3 0-0 0 5.0 4 3 1 0 0 1 6 10.80 1.00 .211 Lowell 0-0 0.00 1-1 0-0 3.0 n n 0 n 9.00 0.00 .000 2019 89 7 2 81 1-0 28 4 23 73 Greenville 6-4 16-16 0 89 2 36 7 33 1 25 253 2020 Did Not Play 6-6 478 22-22 0-0 105 1 12 93 7 95 292 2021 Greenville 0 122 58 56 6 1 39

97 85 16 13 48 175 7.76 1.30

SIKES, Phillip Kade

Minor League Totals 12-11 3.77

.269 OF

HT: 6-2; WT: 190; BATS: Right; THROWS: Right; BORN: 4/27/1999 in Paris, TX; RESIDES: Paris, TX; SIGNED BY: Reid Reilly; ACQUIRED: Red Sox 18th pick (18th round, 526th overall) in the 2021 MLB Draft.

2021: Hit .392 (29-for-74) with a 1.086 OPS, 8 2B, 3 HR, and 18 RBI in 24 games for Rookie-level FCL Red Sox during his professional debut...Led FCL Red Sox players (min. 80 PA) in AVG, OBP (.464), SLG (.622), and OPS... Made 21 starts in CF, 1 in LF, and 1 in RF...Recorded 2 OF assists...**PERSONAL:** Played 2 seasons for Texas Christian University (2020-21), 1 for Pima Community College (2019), and 1 for the University of New Mexico (2018)... Selected by the Arizona Diamondbacks in the 33rd round of the 2019 June Draft by did not sign...Named to the 2021 First Team All-Big 12.

YEAR CLUB AVG 2B 3B HR RBI SH SF HB BB SO SB CS OBP G AR R н 2021 FCL Red Sox .392 24 74 18 29 0 3 18 0 0 2 8 24 5 1 .464 .622 1.086

SIMAS, Karson William

INF

HT: 6-0; WT: 175; BATS: Right; THROWS: Right; BORN: 6/1/2001 in Fresno, CA; RESIDES: Fresno, CA; SIGNED BY: Josh Labandeira; ACQUIRED: Red Sox 25th pick (25th round, 767th overall) in the 2019 June Draft. CAREER: Has appeared defensively at 2B (22 G), SS (15 G), 3B (2 G), and LF (1 G)...2021: Hit .368 (14-for-38) with a 1.047 OPS with RISP...Named Red Sox Minor League Baserunner of the Month for July...PERSONAL: Graduated from Clovis West High School (CA).

YEAR CLUB AVG G AB HR RBI SH SF HB BB SO SB CS OBP 2B 3B SLG OPS 2019 4 GCL Red Sox .211 11 38 2 8 0 0 0 0 0 2 4 8 0 0 .318 .211 .529 Did Not Play 2021 FCL Red Sox .310 30 87 17 27 6 2 18 0 2 8 22 0 .381 .460 .841 1 Minor League Totals .280 41 125 19 35 6 2 1 22 1 0 4 12 30 4 0 .362 .384 .746

SIMPSON, William Caleb (Caleb)

RHP

HT: 6-4; WT: 230; BATS: Right; THROWS: Right; BORN: 9/5/1991 in Norman, OK; RESIDES: Norman, OK; SIGNED BY: Daniel Murray; ACQUIRED: Signed as a minor league free agent, 7/3/2020.

CAREER: Originally selected by SF in the 21st round of the 2013 June Draft...Has spent time in the SF (2013-19), CHC (2020), and BOS (2021) systems...Named an Eastern League mid-season All-Star in 2018 with Double-A Richmond...2021: Attended ML Spring Training camp with BOS as a non-roster invitee, his 2nd big league camp (also 2020 with CHC)... Spent the entire season with Triple-A Worcester, making 13 relief appearances in his first Triple-A experience...Placed on the IL on 7/7 and missed the remainder of the season (right forearm strain)...9 of his appearances were scoreless... PERSONAL: Played 2 seasons at Seminole State College (OK) as a catcher, but was drafted by SF in 2013 as a pitcher despite not pitching a single inning in college...Graduated from Norman High School (OK).

YEAR	CLUB	W-L	ERA	G-GS	CG-SHO	sv	IP	н	R	ER	HR	НВ	ВВ	so	SO/9	WHIP	AVG
2013	AZL Giants	1-0	2.35	8-0	0-0	0	7.2	5	3	2	0	0	5	9	10.57	1.30	.179
2014							D	id Not	Play								
2015							D	id Not	Play								
2016	Salem-Keizer	1-0	4.05	6-0	0-0	2	6.2	3	3	3	0	4	6	8	10.80	1.35	.125
2017	San Jose	1-5	4.68	44-0	0-0	0	59.2	43	34	31	8	4	39	80	12.07	1.37	.199
2018	Richmond	4-3	1.53	29-0	0-0	10	29.1	22	10	5	0	2	29	37	11.35	1.74	.210
2019	San Jose	1-2	4.26	11-0	0-0	1	12.2	6	7	6	1	4	12	15	10.66	1.42	.140
	Richmond	1-3	2.45	23-0	0-0	0	29.1	14	10	8	1	2	18	41	12.58	1.09	.140
2020							[Did Not	Play								
2021	Worcester	1-0	3.86	13-0	0-0	0	14.0	9	6	6	2	3	8	21	13.50	1.21	.180
Minor	League Totals	10-13	3.45	134-0	0-0	13	159.1	102	73	61	12	19	117	211	11.92	1.37	.180

SOGARD, Nicholas John (Nick)

INF

HT: 6-1; WT: 180; BATS: Switch; THROWS: Right; BORN: 9/9/1997 in Los Angeles, CA; RESIDES: Fair Oaks, CA; SIGNED BY: Greg Whitworth (Rays); ACQUIRED: From the Tampa Bay Rays with C Ronaldo Hernández in exchange for RHP Chris Mazza, LHP Jeffrey Springs, and cash considerations, 2/17/2021.

CAREER: Has appeared defensively at SS (56 G), 3B (43 G), and 2B (39 G)...Selected by TB in the 12th round of the 2019 June Draft...**2021:** Split the season between High-A Greenville (62 G) and Double-A Portland (18 G), his Double-A debut...Hit 2 HR on 9/19 with Greenville at Aberdeen, his 1st career multi-HR game...Recorded a season-high 4 RBI 3 times, all with Greenville: 8/13 at Bowling Green, 8/18 at Rome, and 9/19 at Aberdeen...Combined to hit .373 (19-for-51) with a 1.031 OPS vs. LHP...**PERSONAL:** Played 3 seasons at Loyola Marymount University...Named West Coast Conference Defensive Player of the Year and led the conference in stolen bases (30) as a junior...His cousin, Eric, has had an 11-year MLB career with OAK (2010-15), MIL (2017-18, '20), TOR (2019), TB (2019), and CHC (2021)... His uncles, Steve Sax and Dave Sax, played 14 and 5 years in MLB, respectively...Dave played for BOS from 1985-87.

YEAR	CLUB	AVG	G	AB	R	н	2B	3B	HR	RBI	SH	SF	HB	BB	SO	SB	CS	OBP	SLG	OPS
2019	Hudson Valley	.290	63	214	36	62	5	0	0	21	0	4	5	39	43	20	6	.405	.313	.718
2020	•								D	id Not	Play									
2021	Greenville	.279	62	240	44	67	12	1	13	40	0	6	2	27	48	7	3	.349	.500	.849
	Portland	.263	18	57	8	15	0	1	0	2	0	0	1	5	11	1	1	.333	.298	.632
Minor	League Totals	.282	143	511	88	144	17	2	13	63	0	10	8	71	102	28	10	.372	.399	.771

SONG, Noah Benjamin

RHP

HT: 6-4; WT: 200; BATS: Right; THROWS: Right; BORN: 5/28/1997 in Pomona, CA; RESIDES: Claremont, CA; SIGNED BY: Reed Gragnani; ACQUIRED: Red Sox 4th pick (4th round, 137th overall) in the 2019 June Draft.

CAREER: Enters 2022 ranked by Baseball America as the Red Sox' No. 30 prospect...Entered 2021 ranked by Baseball America as the Red Sox' No. 12 prospect...Rated by BA as having the best control among pitchers in the organization entering 2020...In his pro debut, allowed 0 runs in his first 5 outings (11.0 IP)...Helped Short-A Lowell win the New York-Penn League Stedler Division and made 2 postseason starts...Following the season, pitched for Team USA in the Premier12 Tournament...PERSONAL: Began flight school at Naval Air Station Pensacola in June 2020...Graduated in 2019 from the United States Naval Academy, where he went 32-13 with a 2.37 ERA in 58 career appearances (54 starts)...Graduated as the program's all-time leader in wins, strikeouts (428), and innings pitched (334.1), while his 9 shutouts are tied for the most in school history... Earned the 2019 NAAA Sword for Men, presented to the midshipman of the graduating class declared by the Association's Athletic Committee to have personally excelled in athletics during his years of varsity competition...Posted a 1.92 ERA as a junior and a 1.44 ERA as a senior...In 2019, led Division I with a program-record 15.41 SO/9.0 IP and set the Navy record for strikeouts in a season (161)...Following his senior season, was named the Perfect Game Pitcher of the Year...Was the 1st Navy player selected as a First-Team All-American, honored by Baseball America among others...Was a Patriot League Pitcher of the Week 6 times in 2019 and a record 10 times in his career...Named 2016 Patriot League Rookie of the Year, 2019 Pitcher of the Year, and was a 2-time All-League First Team honoree (2018-19)...In 2017 became the first Navy player since Mitch Harris in 2007 to play in the Cape Cod Baseball League (Harwich)...Also played for Orleans in the CCBL in 2018...Graduated from Claremont (CA) High School.

YEAR	CLUB	W-L	ERA	G-GS O	G-SHO	SV	IP	Н	R	ER	HR	HB	BB	SO	SO/9	WHIP	AVG	
2019	Lowell	0-0	1.06	7-7	0-0	0	17.0	10	2	2	0	0	5	19	10.06	0.88	.167	
2020							Di	d Not I	Play									
2021							Di	d Not F	Play									

SPACKE, Dylan James

RHP

HT: 6-1; WT: 195; BATS: Switch; THROWS: Right; BORN: 3/11/1998 in San Diego, CA; RESIDES: Ramona, CA; SIGNED BY: JJ Altobelli; ACQUIRED: Red Sox 21st pick (21st round, 647th overall) in the 2019 June Draft.

2021: Led High-A Greenville with a 3.07 ERA (min. 50.0 IP)...Posted a 2.98 ERA (18 ER/54.1 IP) in 25 relief appearances...Threw more than 1.0 inning in 28 of his 29 appearances, 2.0+ in 23, 3.0+ in 9, and a season-high 4.0 twice...**PERSONAL:** Made 51 appearances at Long Beach State University, all in relief (2017-19)...Graduated from Ramona (CA) High School...Was a member of USA Baseball's 14U National Team in 2012.

YEAR	CLUB	W-L	ERA	G-GS	CG-SHO	SV	IP	н	R	ER	HR	НВ	BB	SO	SO/9	WHIP	AVG
2019	GCL Red Sox	2-1	3.10	12-0	0-0	0	20.1	20	10	7	0	1	3	23	10.18	1.13	.256
	Lowell	0-0	3.86	7-0	0-0	1	11.2	10	5	5	1	1	3	16	12.34	1.11	.233
2020	Lowell 0-0 3.86 7-0 0-0 1 11.2 10 5 5 1 1 3 16 12.34 1.11 .25 Did Not Play																
2021	Greenville	4-2	3.07	29-4	0-0	0	67.1	63	24	23	7	4	22	83	11.09	1.26	.250
Minor	League Totals	6-3	3.17	48-4	0-0	1	99.1	93	39	35	8	6	28	122	11.05	1.22	.249

STOCK, Joseph Richard (Joey)

RHP

HT: 6-5; WT: 210; BATS: Right; THROWS: Right; BORN: 9/8/1997 in Cold Spring, MN; RESIDES: Cold Spring, MN; SIGNED BY: Todd Gold; ACQUIRED: Signed as a minor league free agent, 8/28/2020.

2021: Posted a 1.64 ERA (2 ER/11.0 IP) in his final 8 appearances, all with Low-A Salem...**PERSONAL:** Was a two-way player at St. John's University (MN)...Recorded 64 SO over 63.2 IP during his career, also leaving the program ranked T-3rd with 17 HR while batting .325 with a .650 SLG and 66 RBI...Graduated from Saint John's Prep (MN).

YEAR	CLUB	W-L	ERA	G-GS C	G-SHO	SV	IP	Н	R	ER	HR	HB	BB	SO	SO/9	WHIP	AVG
2020							Di	id Not I	Play								
2021	FCL Red Sox	1-0	2.70	9-0	0-0	1	13.1	8	5	4	1	0	3	17	11.48	0.83	.163
	Salem	1-0	2.08	9-0	0-0	0	13.0	12	4	3	1	1	6	15	10.38	1.38	.235
Minor	League Totals	2-0	2.39	18-0	0-0	1	26.1	20	9	7	1	1	9	32	10.94	1.10	.200

SUERO, Miguel Angel

RHP

HT: 6-1; WT: 185; BATS: Right; THROWS: Right; BORN: 1/4/1997 in San Juan De La Maguana, DR; RESIDES: Santo Domingo, DR; SIGNED BY: Manny Nanita and Rolando Pino; ACQUIRED: Signed as an international free agent, 9/25/2017.

CAREER: Owns a 1.70 ERA in 10 career starts (8 ER/42.1 IP) and a 4.34 ERA in 42 relief appearances (46 ER/95.1 IP)...Named 2018 Red Sox Minor League Latin Program Pitcher of the Year after posting a 1.56 ERA (9 ER/52.0 IP).

YEAR	CLUB	W-L	ERA	G-GS	CG-SHO	SV	IP	Н	R	ER	HR	HB	BB	SO	SO/9	WHIP	AVG
2018	DSL Red Sox2	2-0	1.08	5-2	0-0	1	16.2	12	3	2	1	1	2	19	10.26	0.84	.203
	DSL Red Sox1	1-2	1.80	7-7	0-0	0	30.0	17	11	6	0	2	6	26	7.80	0.77	.165
	GCL Red Sox	0-0	1.69	2-1	0-0	0	5.1	3	1	1	0	0	0	4	6.75	0.56	.158
2019	Lowell	2-3	2.86	15-0	0-0	1	44.0	39	18	14	6	4	16	36	7.36	1.25	.245
	Greenville	0-2	6.97	4-0	0-0	0	10.1	13	8	8	2	0	5	10	8.71	1.74	.333
2020							D	id Not	Play								
2021	FCL Red Sox	0-0	0.00	3-0	0-0	1	4.2	3	1	0	0	0	0	4	7.71	0.64	.176
	Salem	1-2	7.76	16-0	0-0	0	26.2	43	27	23	3	1	10	26	8.77	1.99	.347
Minor	League Totals	6-9	3.53	52-10	0-0	3	137.2	130	69	54	12	8	39	125	8.17	1.23	.250

TELLIER, Nathan Patrick (Nate)

RHP

HT: 5-9; WT: 180; BATS: Right; THROWS: Right; BORN: 6/5/1998 in Boston, MA; RESIDES: Attleboro, MA; SIGNED BY: Ray Fagnant; ACQUIRED: Signed as a minor league free agent, 9/1/2020.

2021: Split his professional debut between Rookie-level FCL Red Sox (6 G) and Low-A Salem (9 G)...10 of his 15 appearances were scoreless...Tossed more than 1.0 IP in 9 of his outings, including 2.0+ IP in 6...**PERSONAL:** Played 4 seasons at and graduated from the University of Massachusetts-Dartmouth (2017-20)...Went 4-4 with a 2.73 ERA (17 ER/56.0 IP) in 30 appearances (3 starts) during his collegiate career...Also played outfield for UMass Dartmouth, earning All-Little East Conference honors at both positions and batting .342 (187-for-546) with and .897 OPS in 134 games (111 R, 39 2B, 7 3B, 9 HR, 91 RBI, 65 SB)...Spent 4 summers in the New England-based Futures Collegiate Baseball League playing for Martha's Vineyard (2017-19) and Brockton (2020)...Named an FCBL All-Star in 2019...Graduated from Attleboro High School (MA) where he was a 2-time Hockomock League and 1-time Massachusetts All-Star.

YEAR	CLUB	W-L	ERA	G-GS C	G-SHO	sv	IP	н	R	ER	HR	НВ	BB	SO	SO/9	WHIP	AVG
2021	FCL Red Sox	1-1	2.00	6-0	0-0	1	9.0	3	2	2	0	1	5	14	14.00	0.89	.107
	Salem	2-0	2.51	9-0	0-0	0	14.1	7	6	4	0	1	20	16	10.05	1.88	.156
Minor	l eague Totals	3-1	2 31	15-0	0-0	1	23.1	10	8	6	0	2	25	30	11 57	1 50	137

THOMPSON, Jacob Nels (Jake)

RHP

HT: 6-1; WT: 215; BATS: Right; THROWS: Right; BORN: 9/22/1994 in Florence, OR; RESIDES: Florence, OR; SIGNED BY: Justin Horowitz; ACQUIRED: Red Sox 4th pick (4th round, 131st overall) in the 2017 June Draft.

CAREER: Has allowed only 3 HR to his 434 RHH faced...In 2018, led High-A Salem with 125.2 IP and tied for the Carolina League lead in starts (26)...Missed most of the 2019 season (right elbow strain)...**2021:** Posted a 2.50 ERA (5 ER/18.0 IP) in 16 appearances from 7/1 through the end of the season...**PERSONAL:** Played at Oregon State University (2014-17)... As a senior, was named to the *Baseball America* All-American First Team, as well as the All-Pac-12 Conference First Team and Pac-12 All-Academic First Team...Awarded District Player of the Year honors by the National Collegiate Baseball Writers Association...Made 20 appearances (19 GS) as a senior, going 14-1 with a 1.96 ERA and 119 SO...Graduated from Siuslaw (OR) High School...Selected by CHC in the 34th round of the 2013 June Draft, but did not sign.

YEAR	CLUB	W-L	ERA	G-GS	CG-SHO	SV	IP	н	R	ER	HR	HB	BB	SO	SO/9	WHIP	AVG
2017	Lowell	0-3	3.18	7-7	0-0	0	11.1	10	7	4	0	0	6	11	8.74	1.41	.238
2018	Salem	5-13	5.30	26-26	0-0	0	125.2	148	91	74	9	7	47	96	6.88	1.55	.297
2019	Salem	0-1	3.86	4-0	0-0	0	7.0	5	3	3	0	1	1	5	6.43	0.86	.208
2020							D	id Not	Play								
2021	Greenville	0-0	8.10	3-0	0-0	0	3.1	8	6	3	0	0	3	3	8.10	3.30	.421
	Portland	2-0	4.13	27-0	0-0	3	28.1	28	17	13	2	0	18	28	8.89	1.62	.259
Minor	League Totals	7-17	4.97	67-33	0-0	3	175.2	199	124	97	11	8	75	143	7.33	1.56	.288

TROYE, Christopher Corgan

HT: 6-4; WT: 225; BATS: Right; THROWS: Right; BORN: 2/8/1999 in Hayward, CA; RESIDES: Brentwood, CA; SIGNED BY: Todd Gold; ACQUIRED: Red Sox 12th pick (12th round, 346th overall) in the 2021 MLB Draft.

PERSONAL: Played 4 seasons for the University of California, Santa Barbara (2018-21)...Graduated from Heritage High School (CA)...Named Most Valuable Player of the 2017 Gatorade All-America game...Named an Under Armour

All-American in 2016 as a junior. W-L ERA AVG YEAR CLUR G-GS CG-SHO SV IP FR HR HR RR SO SO/9 WHIP FCL Red Sox 2021 0-0 4.50 2-0 0-0 2.0 0 0 0 5 22.50 .222

UBERSTINE, Tyler James

RHP

HT: 6-1; WT: 200; BATS: Right; THROWS: Right; BORN: 6/1/1999 in Santa Monica, CA; RESIDES: Manhattan Beach, CA; SIGNED BY: Todd Gold; ACQUIRED: Red Sox 19th pick (19th round, 556th overall) in the 2021 MLB Draft.

2021: Allowed 0 ER in 4 of his 5 appearances, including each of his final 3...PERSONAL: Played 2 seasons for Northwestern University (2020-21)...Originally enrolled at the University of Southern California and joined the club baseball team...Tried out for the varsity team during his sophomore year but was cut prior to the season... Graduated from Chaminade College Prepatory (CA).

YFAR CLUB W-I FRA G-GS CG-SHO SV FR HR HR RR SO SO/9 WHIP AVG 2021 FCL Red Sox 0-1 1.17 5-1 0-0 7.2 3 1 0 0 1 8 9.39 0.65 .138

UGUETO, Miguel Angel

OF

HT: 6-2; WT: 185; BATS: Right; THROWS: Right; BORN: 9/3/2002 in La Guaira, VZ; RESIDES: La Guaira, VZ; SIGNED BY: Cesar Morillo; ACQUIRED: Signed as an international free agent, 8/30/2019.

2021: Ranked among FCL leaders in hits (T-7th, 42), doubles (3rd, 15), XBH (T-4th, 19), and total bases (10th, 67)... Made 14 starts in RF, 12 in LF, and 7 in CF...Recorded 3 OF assists.

YEAR CLUB AVG G AB R н 2B 3B HR RBI SH SF HB BB SO SB CS OBP SLG OPS 2021 FCL Red Sox .331 35 127 26 42 15 2 2 20 0 0 1 7 26 7 .370 .528 .898

VALDEZ, Freddy

OF

HT: 6-3; WT: 212; BATS: Right; THROWS: Right; BORN: 12/6/2001 in Santo Domingo, DR; RESIDES: Santo Domingo, DR; SIGNED BY: Fernando Encarnación and Gerardo Cabrera (Mets); ACQUIRED: From NYM to complete a 3-team trade with KC, 6/4/2021.

CAREER: Originally signed by NYM as an international free agent on 7/2/18...Ranked by Baseball America as one of the Mets' top prospects in 2019 (No. 28), '20 (No. 18), and '21 (No. 17)...Made 74 starts in RF and 1 in LF from 2019-21, recording all 8 OF assists while playing RF...Named 2019 Mets DSL Player of the Year.

YEAR	CLUB	AVG	G	AB	R	Н	2B	3B	HR	RBI	SH	SF	HB	BB	SO	SB	CS	OBP	SLG	OPS
2019	DSL Mets1	.268	57	220	36	59	15	3	5	36	0	4	5	28	46	6	1	.358	.432	.790
	GCL Mets	.400	3	10	4	4	1	0	1	3	0	0	0	3	3	0	1	.538	.800	1.338
GCL Mets .400 3 10 4 4 1 0 1 3 0 0 0 3 3 0 1 .538 .800 2020																				
2021	FCL Red Sox	.229	31	96	18	22	6	2	0	16	0	2	2	18	27	0	0	.356	.333	.689
Minor	League Totals	.261	91	326	58	85	22	5	6	35	0	6	7	49	76	6	2	.363	.414	.777

VAN BELLE, Brian Michael

RHP

HT: 6-3; WT: 185; BATS: Right; THROWS: Right; BORN: 9/3/1996 in Pembroke Pines, FL; RESIDES: Pembroke Pines, FL; SIGNED BY: Willie Romay; ACQUIRED: Signed as a non-drafted free agent, 6/16/2020.

2021: Spent his professional debut with High-A Greenville...Named Red Sox Minor League Pitcher of the Month for July after going 3-0 with a 0.00 ERA, 0.86 WHIP, and .188 opponent AVG in 4 starts (22.0 IP, 15 H, 4 BB, 24 SO)... Struck out a season-high 9 batters on 7/28 at Hickory (5.0 IP)...PERSONAL: Pitched at the University of Miami (FL) from 2019-20 after spending 3 seasons at Broward College...Named to the All-ACC 2nd Team in 2019 after posting a 2.57 ERA (35 ER/95.1 IP) with a team-high 10 wins...Named the NCBWA Pitcher of the Month for February 2020...Pitched for North Shore in the New England-based Futures Collegiate Baseball League in 2017...Attended Archbishop McCarthy High School (FL).

YEAR	CLUB	W-L	ERA	G-GS C	G-SHO	SV	IP	н	R	ER	HR	HB	BB	SO	SO/9	WHIP	AVG
2020							Di	d Not	Play								
2021	Greenville	4-3	4.10	18-18	0-0	0	79.0	86	41	36	12	2	13	82	9.34	1.25	.276

VAUGHAN, Eduardo Alfonso

OF

HT: 6-3; WT: 180; BATS: Right; THROWS: Right; BORN: 1/12/2002 in San Miguelito, Panamá, Panamá; RESIDES: Ciudad Radial, Panamá, Panamá: SIGNED BY: Cris Garibaldo, Eddie Romero and Rolando Pino: ACQUIRED: Signed as an international free agent, 7/2/2018.

CAREER: Has appeared in RF (51 GS), CF (18 GS), and LF (14 GS)...Has recorded 11 OF assists (6 in 2021).

YEAR	CLUB	AVG	G	AB	R	н	2B	3B	HR	RBI	SH	SF	HB	BB	SO	SB	CS	OBP	SLG	OPS
2019	DSL Red Sox1	.268	57	209	31	56	11	0	2	21	1	1	5	17	41	4	3	.336	.349	.685
2020									D	id Not	Play									
2021	FCL Red Sox	.226	28	84	16	19	6	0	3	18	0	2	1	18	24	5	0	.362	.405	.767
Minor	League Totals	.256	85	293	47	75	17	0	5	39	1	3	6	35	65	9	3	.344	.365	.709

VELA, Brendon Juan (B.J.)

INF

HT: 5-9; WT: 175; BATS: Right; THROWS: Right; BORN: 10/2/1999 in Fresno, CA; RESIDES: Chico, CA; SIGNED BY: Josh Labandeira; ACQUIRED: Red Sox 16th pick (16th round, 466th overall) in the 2021 MLB Draft.

2021: Appeared defensively at 2B (5 GS) and 3B (2 GS)...Hit his 1st career HR on 9/14 vs. the FCL Pirates Black.

 YEAR
 CLUB
 AVG
 G
 AB
 R
 H
 2B
 3B
 HR
 RBI
 SF
 HB
 BB
 SO
 SB
 CS
 OBP
 SLG
 OPS

 2021
 FCL Red Sox
 .219
 11
 32
 5
 7
 0
 0
 1
 4
 0
 0
 0
 2
 10
 1
 0
 .265
 .313
 .577

WALLACE, Jacob Michael (Jake)

RHP

HT: 6-1; WT: 190; BATS: Right; THROWS: Right; BORN: 8/13/1998 in Lawrence, MA; RESIDES: Methuen, MA; ACQUIRED: From the Colorado Rockies on 9/18/2020, completing the trade for Kevin Pillar on 8/31/2020.

CAREER: Ranked by Baseball America as a top 30 prospect in 2021 (No. 25, BOS) and 2020 (No. 15, COL)...Selected by COL in the 3rd round of the 2019 June Draft...Named a 2019 Northwest League mid-season All-Star and Baseball America Short-Season All-Star...After being acquired by the Red Sox on 9/18/20, spent the remainder of the season at the Alternate Training Site...2021: Spent the entire season with High-A Greenville...Made a team-high 39 appearances... Recorded 14.05 SO/9.0 IP (76 SO, 48.2 IP)...Held RHH to a .176 AVG and 2 XBH (18-for-102, 2 ZB, 14 BB, 48 SO)... Posted a 2.70 ERA with a 0.90 WHIP and .157 opponent AVG in 14 appearances from 7/29 through the end of the season (20.0 IP, 11 H, 6 R, 7 BB, 36 SO)...Named to MLB Pipeline's Prospect Team of the Week for 8/2-8...PERSONAL: Pitched for the University of Connecticut for 3 seasons (2017-19)...Posted a 2.77 ERA (30 ER/97.1 IP), including a 0.64 ERA (3 ER/42.0 IP) with 16 saves as a junior...Named co-recipient of the Cape Cod Baseball League's John Claffey New England Top Prospect Award and was named a CCBL All-Star while pitching for Bourne in 2018...Pitched for Bristol of the Futures Collegiate Baseball League in New England in 2016 and '17...Graduated from Methuen High School (MA).

YFAR CLUB W-L ERA G-GS CG-SHO SV ΙP н ER HR HB BB SO SO/9 WHIP AVG R 2019 Boise 0-0 1.29 22-0 0-0 12 21.0 9 1 29 12.43 0.86 .129 Did Not Play 2020 3-3 5.92 39-0 0-0 48.2 5 25 76 14.05 1.36 .223 2021 41 33 Minor League Totals 3-3 4.52 61-0 0-0 16 69.2 50 35 10 34 105 13.56 1.21 .197 36 6

WALTER, Brandon Lee

LHP

HT: 6-2; WT: 200; BATS: Left; THROWS: Left; BORN: 9/8/1996 in New Castle, DE; RESIDES: New Castle, DE; SIGNED BY: Reed Gragnani; ACQUIRED: Red Sox 26th pick (26th round, 797th overall) in the 2019 June Draft.

CAREER: Enters 2022 ranked by Baseball America as the Red Sox' No. 11 prospect and No. 5 pitching prospect... Named the Red Sox' top pitching prospect by MLB.com following the 2021 season, finishing the season ranked by the website as the Sox' No. 15 overall prospect...2021: Ranked T-2nd among Red Sox minor leaguers with 132 SO...Split the season between Low-A Salem (13 G, 2 GS) and High-A Greenville (12, 12)...Named Red Sox Minor League Relief Pitcher of the Month for June with Salem after going 1-0 with an 0.82 ERA and 0.77 WHIP in 8 appearances (2 GS, 22.0 IP, 12 H, 2 R, 5 BB, 33 SO)... Assigned to Greenville on 7/6 and spent the remainder of the season with the Drive...Recorded 8+ SO in 6 of his 12 starts for the Drive, including a career-high 12 SO over 6.0 IP on 7/28 at Hickory...Threw 5.0+ IP in 9 of his final 10 starts, including 6.0 IP in back-to-back starts on 7/28 at Hickory and 8/3 vs. Rome...PERSONAL: Made 37 appearances (all starts) at the University of Delaware (2016-17, '19), where he majored in criminal justice...As a freshman in 2016, was named his team's Pitcher of the Year, was named to the Colonial Athletic Association All-Rookie Team, and earned Third Team All-CAA honors...Suffered a season-ending injury in April 2017 and missed the entire 2018 season...Returned as UD's ace in 2019 and became only the 4th player in program history to strike out 100+ batters in a season (106)...Finished his career ranked 3rd on the program's all-time strikeout list (252)...Graduated in 2015 from Paul M. Hodgson Vocational Technical High School, where he threw 2 no-hitters and went 23-3 with a 0.83 ERA...Threw 6 shutouts in 2015, setting a Delaware state single-season record.

YEAR	CLUB	W-L	ERA	G-GS C	G-SHO	SV	IP	Н	R	ER	HR	HB	BB	SO	SO/9	WHIP	AVG
2019	GCL Red Sox	4-1	2.70	13-0	0-0	0	33.1	26	11	10	2	4	8	39	10.53	1.02	.208
2020							D	id Not	Play								
2021	Salem	1-1	1.45	13-2	0-0	2	31.0	21	7	5	0	2	6	46	13.35	.087	.178
	Greenville	4-3	3.70	12-12	0-0	0	58.1	46	35	24	6	5	14	86	13.27	1.03	.211
Minor	l eague Totals	9-5	2 86	38-14	0-0	2	122 2	93	53	39	8	11	28	171	12 55	0 99	202

Player Development

WARD, Thaddeus James

HT: 6-3; WT: 190; BATS: Right; THROWS: Right; BORN: 1/16/1997 in Fort Myers, FL; RESIDES: Fort Myers, FL; SIGNED BY: Stephen Hargett; ACQUIRED: Red Sox 5th pick (5th round, 160th overall) in the 2018 June Draft.

CAREER: Enters 2022 ranked by Baseball America as the Red Sox' No. 19 prospect...Also ranked by Baseball America as one of the Sox' top prospects in 2020 (No. 7) and '21 (No. 10) as well as having the best slider in the club's system in 2020 and best control in '21...In 2019, named Red Sox Minor League Pitcher of the Year and a South Atlantic League All-Star...2021: Attended ML Spring Training camp with the Sox as a non-roster invitee, his 1st big league camp...Made 2 starts with Double-A Portland, his most advanced level, before being placed on the IL with a forearm strain on 5/19... Underwent Tommy John surgery on 6/3 and missed the remainder of the season...PERSONAL: Born and raised in Fort Myers, FL, home of the Sox' spring training since 1993...Served as a bat boy at City of Palms Park, but can't recall the year, though he can narrow it down to 2006-08, when he would have been 9-11 years old...Pitched for 3 seasons at the University of Central Florida (2016-18), earning First Team All-AAC honors as a junior...Graduated from Bishop Verot High School in Fort Myers, FL...Father, Steve, ran track at Louisiana State University...As part of the Red Sox Rookie Development Program, visited patients at Boston Children's Hospital on 1/15/20.

D C . C . C	pinient i rogian	,	ca pac		00000	~		.osp.co		.,,								
YEAR	CLUB	W-L	ERA	G-GS	CG-SHO	SV	IP	н	R	ER	HR	HB	BB	SO	SO/9	WHIP	AVG	
2018	Lowell	0-3	3.77	11-11	0-0	0	31.0	33	21	13	2	1	12	27	7.84	1.45	.275	
2019	Greenville	5-2	1.99	13-13	1-1	0	72.1	51	24	16	2	9	25	87	10.82	1.05	.194	
	Salem	3-3	2.33	12-12	0-0	0	54.0	38	15	14	4	6	32	70	11.67	1.30	.203	
2020							D	id Not	Play									
2021	Portland	0-0	5.63	2-2	0-0	0	8.0	11	5	5	0	0	5	11	12.38	2.00	.324	
Minor	League Totals	8-8	2.61	38-38	1-1	0	165.1	133	65	48	8	16	74	195	10.61	1.25	.220	

WEBB, Jacob Ryan

RHP

HT: 6-5; WT: 245; BATS: Left; THROWS: Right; BORN: 3/23/1999 in Dayton, OH; RESIDES: Fairborn, OH; SIGNED BY: Matt Davis; ACQUIRED: Red Sox 14th pick (14th round, 406th overall) in the 2021 MLB Draft.

PERSONAL: Pitched 2 seasons for Sinclair Community College (2018-19) and Miami University in Ohio (2020-21)... Graduated from Fairborn High School (OH).

YEAR	CLUB	W-L	ERA	G-GS O	G-SHO	sv	IP	н	R	ER	HR	HB	BB	SO	SO/9	WHIP	AVG
2021	FCL Red Sox	0-0	0.00	2-1	0-0	0	2.0	1	1	0	0	0	0	5	22.50	0.50	.111
	Salem	2-0	0.90	6-0	0-0	0	10.0	5	1	1	0	1	6	12	10.80	1.10	.143
Minor	League Totals	2-0	0.75	8-1	0-0	0	12.0	6	2	1	0	1	6	17	12.75	1.00	.136

WILLIAMS, Grant Michael

INF

HT: 5-10; WT: 180; BATS: Left; THROWS: Right; BORN: 10/3/1995 in Atlanta, GA; RESIDES: Dunwoody, GA; SIGNED BY: Brian Moehler; ACQUIRED: Red Sox 10th pick (10th round, 310th overall) in the 2018 June Draft.

CAREER: Has made 137 starts at SS, 100 at 2B, and 4 at 3B...2021: Split the season between Double-A Portland (72 G) and Triple-A Worcester (11 G), his first experience at each level...Set career highs in runs (44) and stolen bases (10for-14)...Named Red Sox Minor League Baserunner of the Month for May and June...PERSONAL: Played 4 seasons at Kennesaw State University (2015-18)...In 2017, named to the Atlantic Sun First Team All-Conference, honored as the conference's Co-Defensive Player of the Year, and selected to the Cape Cod League All-Star team while playing for Bourne...Also played for Bourne in 2016...Graduated in 2014 from St. Pius X Catholic High School (GA).

YEAR	CLUB	AVG	G	AB	R	н	2B	3B	HR	RBI	SH	SF	НВ	BB	so	SB	CS	OBP	SLG	OPS	
2018	Lowell	.265	50	166	20	44	8	0	0	17	5	2	2	23	16	9	5	.358	.313	.671	
2019	Greenville	.265	104	347	36	92	15	6	1	42	4	5	6	31	43	4	8	.332	.352	.683	
	Salem	.333	17	54	4	18	4	0	0	4	3	0	0	1	7	2	1	.345	.407	.753	
2020									D	id Not	Play										
2021	Portland	.270	72	248	39	67	10	2	1	14	3	1	2	11	18	8	3	.305	.339	.644	
	Worcester	.265	11	34	5	9	0	1	0	4	2	0	0	3	7	2	1	.324	.324	.648	
Minor	League Totals	.271	254	849	104	230	37	9	2	81	17	8	10	69	91	25	18	.330	.343	.673	

WILSON, Isranel (Izzy)

HT: 6-3; WT: 190; BATS: Left; THROWS: Right; BORN: 3/6/1998 in Saint Maarten, Netherlands Antilles; RESIDES: Santo Domingo, DR; SIGNED BY: Luis Ortiz (Braves); ACQUIRED: Signed as a minor league free agent, 1/5/2022.

CAREER: Has spent time in the ATL (2015-19), TB (2019-20), and LAA (2021) systems...Ranked by *Baseball America* as one of the Braves' top prospects in 2018 (No. 21) and '19 (No. 28)...Played for Escogido (2021) and Aguilas (2018) of the Dominican Winter League, Peoria (2018) of the Arizona Fall League, and Colombia (2019) in the Caribbean Series...Named a GCL Post-Season All-Star in 2015...2021: Spent the entire season with Double-A Rocket City...Named an MiLB.com Organization All-Star...Ranked among Double-A South leaders in HR (4th, 21), SLG (4th, .486), OPS (9th, .814), and stolen bases (2nd, 25)...Was 1 of 16 minor leaguers to hit 20 HR and steal 20 bases, 1 of just 6 to do so at the Double-A or Triple-A levels.

YEAR	CLUB	AVG	G	AB	R	н	2B	3B	HR	RBI	SH	SF	HB	BB	SO	SB	CS	OBP	SLG	OPS
2015	GCL Braves	.222	48	144	29	32	5	1	10	22	1	0	2	26	56	3	4	.349	.479	.828
2016	Danville	.192	38	130	19	25	8	1	2	12	1	0	1	14	51	6	2	.276	.315	.591
2017	Danville	.250	17	68	11	17	2	3	4	12	0	0	0	9	18	2	0	.338	.544	.882
	Rome	.262	43	168	28	44	3	3	2	20	0	2	3	18	52	9	3	.340	.351	.691
2018	Rome	.229	68	223	38	51	10	2	6	25	4	1	1	28	77	11	4	.316	.372	.688
	Florida	.215	40	135	16	29	5	1	2	10	1	1	0	14	43	5	1	.287	.311	.598
2019	Florida	.177	45	124	20	22	5	2	2	6	0	0	1	18	54	7	1	.287	.298	.585
	Bowling Green	.235	25	85	11	20	1	1	3	13	0	0	2	11	28	7	2	.337	.376	.713
	Charlotte	.270	20	63	7	17	5	1	1	8	0	0	0	11	19	3	2	.378	.429	.807
2020								D	id No	t Play										
2021	Rocket City	.247	83	296	51	73	8	0	21	53	0	2	1	36	102	25	7	.328	.486	.814
Minor	League Totals	.230	427	1436	230	330	52	15	53	181	7	6	11	185	500	78	26	.321	.398	.719

WU-YELLAND, Jeremy Daniel

LHP

OF

HT: 6-2; WT: 210; BATS: Left; THROWS: Left; BORN: 6/24/1999 in Seattle, WA; RESIDES: Veradale, WA; SIGNED BY: JJ Altobelli; ACQUIRED: Red Sox 3rd pick (4th round, 118th overall) in the 2020 June Draft.

CAREER: Ranked by *Baseball America* in 2021 as the Sox' No. 30 (pre-season) and No. 27 (mid-season) prospect...**2021:** Split his professional debut between Low-A Salem (20 GS) and High-A Greenville (3 GS)...Tied for the lead in starts among Red Sox minor leaguers (2 others)...Named Low-A East Pitcher of the Week for 6/14-20 with Salem...Posted a 2.82 ERA (7 ER/22.1 IP) in 6 starts between Salem and Greenville (3 each) from 8/15 through the end of the season...Recorded a career-high 9 SO over 5.0 IP on 9/2 vs. Asheville...**PERSONAL:** Pitched for the University of Hawaii for 3 seasons (2018-20)...Pitched for the Chatham Anglers of the Cape Cod Baseball League in 2019, making the 2nd-most appearances on the team (10) while going 2-1 with a 3.16 ERA (9 ER/25.2 IP) and 26 SO...Graduated from Central Valley High School (WA).

YEAR	CLUB	W-L	ERA	G-GS C	G-SHO	SV	IP	Н	R	ER	HR	HB	BB	SO	SO/9	WHIP	AVG
2020							Di	id Not	Play								
2021	Salem	1-3	4.03	20-20	0-0	0	67.0	50	33	30	4	5	36	77	10.34	1.28	.204
	Greenville	1-1	3.00	3-3	0-0	0	9.0	6	3	3	1	2	6	13	13.00	1.33	.194
Minor	League Totals	2-4	3.91	23-23	0-0	0	76.0	56	36	33	5	7	42	90	10.66	1.29	.203

YORKE, Nicholas Anthony (Nick)

HT: 6-0; WT: 200; BATS: Right; THROWS: Right; BORN: 4/2/2002 in Newport Beach, CA; RESIDES: Campbell, CA; SIGNED BY: Josh Labandeira; ACQUIRED: Red Sox 1st pick (17th overall) in the 2020 June Draft.

CAREER: Enters 2022 ranked by Baseball America as the Sox' No. 3 prospect, No. 31 prospect in baseball, and No. 1 2nd base prospect in baseball...Rated by the publication as the best hitter for average and having the best strike-zone discipline in the Sox' system in 2022...Also ranked by BA as the Sox' No. 9 prospect in 2021, as well as No. 2 prospect in Low-A East and No. 64 prospect in baseball in their midseason rankings...Added to the Sox' Club Player Pool on 9/17/2020 and reported to the Alternate Training Site for the remainder of the regular season...2021: Named Red Sox Minor League Offensive Player of the Year...Attended ML Spring Training camp with BOS as a nonroster invitee at 18 years old, the only teenager invited to Red Sox camp...Split his debut between Low-A Salem (76 G) and High-A Greenville (21 G)...Named an MiLB.com Organization All-Star, Low-A East Player of the Month for August, and Low-A East Offensive Player of the Week for 8/16-22...Named to MLB Pipeline's Prospect Team of the Week for 8/2-8 and 8/16-22...Tabbed the Red Sox Minor League Hitter of the Month for June...Led Sox farmhands in AVG (.325), OPS (.928), hits (123), total bases (195), and runs scored (76)...Also ranked among organization leaders in RBI (8th, 62), OBP (5th, .412), SLG (3rd, .516), triples (5th, 5), BB (5th, 52), and SB (T-8th, 13)...Reached base safely in 42 consecutive games from 6/12-8/14 with Salem, the 3rd-longest streak in the minors in 2021... During the streak, hit .370 with a .472 OBP (60-for-162, 26 BB)...Recorded at least 1 hit in 21 straight games during his on-base streak, with his hitting streak spanning 7/15-8/12...Batted just .182 with a .442 OPS through his first 19 games...In his final 78 games, begining 5/30, hit .362 with a 1.049 OPS (109-for-301, 68 R, 19 2B, 4 3B, 14 RBI, 54 RBI, 45 BB, 7 HBP)...PERSONAL: Graduated from Archbishop Mitty High School (CA)...His mother, Robyn, was a 4-time All-America softball player at Fresno State University.. Father, David Specht, was a swimmer at Air Force Academy...His brother, Joe, plays baseball at California Polytechnic State University after transferring from Boise State University...Other brother, Zachary, is a senior at Archbishop Mitty HS and has committed to play baseball for Grand Canyon University.

YEAR	CLUB	AVG	G	AB	R	Н	2B	3B	HR	RBI	SH	SF	HB	BB	SO	SB	CS	OBP	SLG	OPS
2020								D	id No	Play										
2021	Salem	.323	76	294	59	95	14	4	10	47	0	4	7	41	47	11	8	.413	.500	.913
	Greenville	.333	21	84	17	28	6	1	4	15	0	1	0	11	22	2	1	.406	.571	.977
Minor	League Totals	.325	97	378	76	123	20	5	14	62	0	5	7	52	69	13	9	.412	.516	.928

ZEFERJAHN, Ryan Joseph

RHP

HT: 6-5; WT: 210; BATS: Right; THROWS: Right; BORN: 2/28/1998 in Topeka, KS; RESIDES: Topeka, KS; SIGNED BY: Lane Decker; ACQUIRED: Red Sox 3rd pick (3rd round, 107th overall) in the 2019 June Draft.

CAREER: Entered 2020 ranked by Baseball America as the Red Sox' No. 19 prospect...2021: Split the season between Low-A Salem and the Rookie-level FCL Red Sox...Posted a 2.45 ERA (5 ER/18.1 IP) over his final 5 appearances...PERSONAL: At the University of Kansas, recorded 100 SO in 2018 as a sophomore and 107 in 2019 as a junior, becoming the 1st Jayhawk pitcher ever to record 100+ SO in consecutive seasons...Voted to Baseball America's 2019 College Baseball Preseason All-America team, the 1st Jayhawk in program history to receive the honor...Selected to the 2018 All-Big 12 Second Team...Selected by TB in the 37th round of the 2016 June Draft, but did not sign...Graduated from Seaman High School.

YEAR	CLUB	W-L	ERA	G-GS C	G-SHO	SV	IP	н	R	ER	HR	HB	BB	SO	SO/9	WHIP	AVG
2019	Lowell	0-2	4.50	12-12	0-0	0	22.0	24	12	11	2	3	12	31	12.68	1.64	.279
2020							Di	d Not	Play								
2021	Salem	1-4	6.91	12-12	0-0	0	41.2	53	41	32	2	2	15	41	8.86	1.63	.301
	FCL Red Sox	0-0	3.21	4-4	0-0	0	14.0	12	6	5	2	1	3	18	11.57	1.07	.231
Minor	League Totals	1-6	5.56	28-28	0-0	0	77.2	89	59	48	6	6	30	90	10.43	1.53	.283

Notes



Media Information

MEDIA RELATIONS PHONE/FAX: 617-226-6613

2022 MEDIA REGULATIONS: For information about the 2022 season, please consult MLB's 2022 Club-Media Regulations and the Red Sox Media Regulations.

ADDITIONAL INFORMATION: Media can access Red Sox game day information at http://pressroom.redsox.com. This online media portal includes daily press clippings, game notes, media guides, rosters, and interview recordings, as well as additional pertinent information on home game dates. Media can also follow the Red Sox Baseball Communications & Media Relations department on Twitter at @BostonRedSoxPR.

Red Sox Communications Staff



Zineb Curran Senior Vice President, Chief Communications Officer



Abby Murphy
Director,
Baseball Communications
& Media Relations



Justin Long
Director,
Baseball Communications
& Media Relations



Bryan Loor-Almonte
Senior Manager,
Baseball Communications
& Media Relations



Kyle MontemagnoSpecialist,
Baseball Communications
& Media Relations



Devin Benson
Coordinator,
Baseball Communications
& Media Relations



Carlos Villoria Benítez Assistant/Translator, Baseball Communications & Media Relations



Our beloved friend and colleague, Dick Bresciani, passed away in November 2014. In recognition of his decades of contributions to Red Sox baseball, the Fenway Park press box was dedicated as the Dick Bresciani "Bresh Box" Press Box the following April.

Media Information

MEDIA RELATIONS PHONE/FAX: 617-226-6613

CREDENTIAL PICKUP: All media credentials may be picked up at the Fenway Park Media Entrance at Gate D on Level G (street level), located near the corner of Jersey Street and Van Ness Street. Gate D will open 4 hours before game time.

VACCINATION GUIDELINES: Major League Baseball requires anyone who has access to players and restricted areas be up to date on their vaccination status. A person is up to date if they have received all recommended doses in their primary series COVID-19 vaccine, and a booster dose when eligible per CDC guidelines. Additionally, employees and third parties who work at Fenway Park must be vaccinated regardless of access points. Please note, however, that vaccination status does not guarantee media access.

MAIN PRESS BOX: The Main Press Box is located directly behind home plate on Level 5. The press box may be reached by taking the elevators or ramps located inside Gate D. Only media with proper credentials will be allowed access to the Level 5 press area.

PRESS DINING: Press dining is located on Level 5 in the press area and is available to accredited media at \$12 per person. Press dining will open 3 hours prior to the start of the game and will remain open for 1 hour after 1st pitch. CLUBHOUSES: The Red Sox clubhouse is located on Level G, near sections 15 and 16 on the first base side. The visitors' clubhouse is located on Level G, near sections 25 and 26 on the third base side.

PHOTO LOCATIONS: Assigned photo locations are located in permanent camera wells on the outfield side of both dugouts. Wireless transmission capabilities are available in all photo locations.

INTERVIEW ROOMS: All pre- and post-game interviews with the manager will be held in the Red Sox Interview Room above the home clubhouse. The Interview Room may be accessed by taking the ramp near Gate D to the Mezzanine Level (between Level G and Level 2) or by taking the center elevator on the Gate D elevator bank (accessible from the press level going down or from Gate D and the ground level going up) to the Mezzanine M Level.

PRESS BOX INTERNET INFO: The Red Sox will provide high-speed wired and wireless internet access free of charge at Fenway Park. For internet log-in information, please contact a Red Sox media relations representative.

ADDITIONAL RED SOX MEDIA INFO: Media can access Red Sox game day information at http://pressroom.redsox.com. This online media portal includes daily press clippings, game notes, and minor league reports as well as additional pertinent information on home game dates. Media can also follow the Red Sox Baseball Communications & Media Relations department on Twitter at @BostonRedSoxPR.

Información para los Medios

TELÉFONO Y FAX DEL EQUIPO DE RELACIONES PUBLICAS: 617-226-6613

RECOGER CREDENCIALES: Todos los credenciales pueden ser recogido en la entrada de los Medios localizado en el Gate D de Fenway Park que queda en la esquina de la intersección de la avenida Jersey y la calle Van Ness.

NORMAS DE VACUNACIÓN: Las Grandes Ligas de Béisbol requiere que cualquier persona que tenga acceso a jugadores y áreas restringidas estén al día con su vacunación. Las personas estarán al día con el estado de vacunación una vez haya recibido la primera serie de vacunas para COVID-19, más una dosis de refuerzo cuando sea eligible por las normas de CDC. Adicionalmente, empleados y personas que trabajen en Fenway Park deben estar vacunados sin importar el punto de acceso al estadio. Por favor notar, que cualquiera que sea su estatus de vacunación no garantiza el acceso de medios.

ESPACIO DE TRABAJO PARA LA PRENSA: El Espacio de trabajo para la Prensa está localizado directamente detrás del home en el quinto nivel del parque. Para subir a esta área, puedes subir la rampa o tomar el elevador localizado en el Gate D. Solo los Medios con credenciales adecuados serán permitido acceso a esta área.

COMIDA PARA LA PRENSA: La comida está localizado en el quinto piso dentro de la área de la prensa y cuesta 12 dólares por persona. La comida será distribuido 3 horas antes del comienzo del juego y se quedara abierto por 1 hora después del primer lanzamiento del juego.

LOS VESTUARIOS: El vestuario de los Medias Rojas está localizado en el nivel G, cerca de las secciones 15 y 16 en el lado de la primera base. El vestuario de visitantes está localizado en el nivel G, cerca de las secciones 25 y 26 en el lado de la tercera base.

LOCALES DE FOTOS: Los locales de fotos están localizados en un espacio al lado de los dugouts de cada equipo. Servicios de transmisión inalámbrica disponibles en estos locales.

CUARTOS DE ENTREVISTAS: Todos las entrevistas con el dirigente, antes y después del juego, ocurrirán en el Salón de Entrevistas de los Medias Rojas por encima del vestuario del equipo de casa. El salón puede ser accesado por medio de la rampa, cerca del Gate D, subiendo al nivel entresuelo (en el medio del nivel G y el nivel 2). También se puede llegar tomando el elevador del medio hasta el nivel M.

INFORMACIÓN DE INTERNET Y TELÉFONO EN ESPACIO DE TRABAJO DE LA PRENSA: Los Medias Rojas proveerán internet alámbrico e inalámbrico gratuito en Fenway Park. Si deseas información sobre el internet por favor comunícese con un representante del equipo de Relaciones Publicas de los Medias Rojas.

INFORMACIÓN ADICIONAL: Los Medios pueden accesar informaciones acerca de los Medias Rojas con relación al juego del día en este sitio web: http://pressroom.redsox.com. Este portal incluye informaciones como los artículos diarios de la prensa, las notas sobre el equipo de Grandes Ligas, los reportes de los equipos de Ligas Menores, y etcétera. Medios pueden seguir la cuenta de Twitter del equipo de Comunicaciones de Beisbol y Relaciones Publicas de los Medias Rojas: @BostonRedSoxPR.

Red Sox on NESN

NESN (New England Sports Network), the official home of the Boston Red Sox, is in its 39th year of carrying Red Sox baseball. Consistently one of the top-rated regional sports networks in the country, NESN's Red Sox coverage includes an hour-long show before and after every game. Fans in New England can also watch NESN's coverage at NESN.com and on the NESN App, plus follow along on social media for game-day coverage and news (Twitter: @NESN and Instagram: @NESN). Veteran play-by-play announcer Dave O'Brien enters his seventh season with NESN and will be joined by Baseball Hall of Famer Dennis Eckersley, as well as newcomers including longtime Boston media member Tony Massarotti and former Red Sox player and World Series champions Kevin Youkilis and Kevin Millar. Cohasset, MA native Mike Monaco will join the NESN broadcast team as play-by-play announcer for select games. Tom Caron is in his 19th year as host of NESN's pre- and post-game show. He will be joined by an All-Star lineup of studio analysts that includes Baseball Hall of Famer Jim Rice, Red Sox Hall of Famer Tim Wakefield, and former Red Sox player and World Series champions Ellis Burks, Lenny DiNardo, and Will Middlebrooks.



DAVE O'BRIEN enters his 32nd year of Major League Baseball broadcasting and his seventh in NESN's play-by-play role after nine years with Red Sox radio network. Dave recently re-joined ESPN and is the ACC Network lead play-by-play announcer for its college football and college basketball coverage. From 2002-17 he served as a play-by-play commentator for ESPN, working Major League Baseball telecasts and college basketball. He has called the LCS and World Series for Major League Baseball's International broadcasts, as well as select MLB playoff series on ESPN Radio. He worked as both a radio and television announcer for the Florida Marlins from 1993-2001 and was the television voice of the New York Mets on WPIX-TV from 2003-05. He also did radio play-by-play on Atlanta Braves games in 1990 and 1991 as well as college football and basketball action for the University of Georgia and University of Miami. A Boston native, Dave received the Georgia Associated Press "Best Sports Play-by-Play" honor in 1988 and 1991 and the Achievements in Radio (A.I.R.) award for Best Play-by-Play for his call of Mark McGwire's 59th home run in 1998. O'Brien and his family reside in Rye, New Hampshire.



DENNIS ECKERSLEY (Twitter: @Eck43) has been with NESN since 2003. He was elected into the National Baseball Hall of Fame in 2005 after pitching 24 seasons in the major leagues with 5 teams (Cleveland, Boston, Chicago Cubs, Oakland, and St. Louis), including two different stints with the Red Sox (1978-84, 1998). He spent the first 12 years of his career as a starting pitcher, then moved to the bullpen to become one of the most dominant closers in the game. During a 5-year stretch beginning in 1988, Eckersley averaged 44 saves, a 1.88 ERA, more than 1 strikeout per inning, and less than 1 walk per 9 innings. In 1992, Eckersley became only the second relief pitcher to win both the AL MVP and Cy Young Award in the same year. The 6-time All-Star has served as a post-season studio and game analyst for TBS since 2008.



TOM CARON (Twitter: @TomCaron) joined NESN in 1995 and has been a member of the NESN team for 27 years. For the past 21 seasons, he has been a member of NESN's Red Sox broadcasts, serving as the network's first baseball sideline reporter before moving into the role of host of the pre- and post-game shows in the championship season of 2004. Caron served as studio host for Boston Bruins hockey from 1997-2004 and has been the play-by-play announcer for two of New England college hockey's biggest tournaments: the Beanpot (for 15 years) and the Hockey East championship (25 seasons). Prior to NESN, Caron was the play-by-play voice of the Portland Pirates of the AHL and was inducted into the team's Hall of Fame in 2014. An eight-time New England Emmy Award winner, Caron has been awarded New England's Favorite Local TV Sports Personality seven times by Channel Media Sports Research's New England Sports Survey, and was inducted into the Maine Sports Hall of Fame in 2021. Caron is involved in many local and regional charities, and sits on the Board of Directors of the Mass Mentoring and Partnership and the Metrowest YMCA.



TONY MASSAROTTI (@TonyMassarotti) is a Waltham native and has been covering the Boston sports scene for over 30 years. From 1994-2008 he was the Red Sox beat writer for the *Boston Herald*, where he covered the 2004 and 2007 World Series championship teams. Massarotti has also worked as a columnist for the *Boston Globe*. Since 2009, he has been part of the "Felger & Mazz" show on 98.5 The Sports Hub. Tony has written multiple Red Sox-related books, including "Big Papi: My Story of Big Dreams and Big Hits", which he co-authored with David Ortiz, and "Knuckler: My Life with Baseball's Most Confounding Pitch", written with Tim Wakefield. He is currently working on a fifth book.

Red Sox on NESN, Continued



KEVIN MILLAR (Twitter: @KMillar15) is in his first season as an analyst in NESN's broadcast booth. Millar has co-hosted "Intentional Talk" on MLB Network since the show's inception in 2011. The 2004 World Series champion spent three of his 12 major league seasons with the Red Sox, batting .282 with 52 home runs and 220 RBI in 432 games for Boston from 2003-05. The former first baseman and outfielder used "Cowboy Up!" as a rallying cry for the 2003 Red Sox team that advanced to the American League Championship Series. In 2004 he played a key role in helping the Red Sox overcome a 0-3 series deficit to the New York Yankees in the ALCS, an astounding comeback that led to the organization's first World Series title in 86 years.



KEVIN YOUKILIS (Twitter: @GreekGodofHops) is in his first season as an analyst in NESN's broadcast booth after one season in 2021 as a weekly contributor to NESN's pre- and postgame show. Inducted into the Red Sox Hall of Fame in 2018, Youkilis spent 9 of his 10 MLB seasons in Boston, where he was a 2-time World Series champion (2004, '07) and 3-time All-Star (2008, '09, '11). The Red Sox franchise leader in fielding percentage at first base (.997), he holds the AL record at first base for consecutive games without an error in a season (135) in 2007) and career (238 from July 2006 to June 2008), and was rewarded for his defensive prowess with the 2007 Rawling Gold Glove Award. Following his playing career, Youkilis spent time as a scout and development consultant for the Chicago Cubs (2015).



JAHMAI WEBSTER (Twitter: @WebsterOnTV) returns to the broadcast team for his fifth season as a Red Sox sideline reporter. He joined NESN in October of 2016 and serves as an anchor/reporter on NESN's sports news programs. He has also served as host of NESN's award-winning and commercial-free Red Sox pre-game show for kids, NESN Clubhouse, which airs on Sundays 90 minutes before game time. Before joining NESN, Webster worked at Denver's ABC affiliate KMGH Denver7 and KITV 4 News in Honolulu, Hawaii. The Cal State Northridge graduate got his start in sports broadcasting at two ABC affiliates in central Texas, KRHD-TV 40 in College Station and KXXV-TV 25 in Waco.



JIM RICE is in his 20th year as a pre- and post-game analyst on NESN. In 2009, he became the 32nd member of the Red Sox to be elected into the National Baseball Hall of Fame. Rice played 16 seasons in the major leagues, all with Boston. The eight-time All-Star finished his career with a .298 batting AVG, 382 home runs, and 1,451 RBI. He was voted the AL MVP in 1978 and helped lead the Red Sox to two AL pennants (1975 and 1986). He ranks third behind only Ted Williams and Carl Yastrzemski on the Red Sox all-time leaders list in hits and total bases, and is fourth in home runs and RBI. Since retiring after the 1989 season, Rice has remained active in the Red Sox organization, serving as a minor league hitting instructor from 1992-1994 before joining the parent club as hitting coach from 1995-2000. He currently serves as a special organizational instructor for the team.



TIM WAKEFIELD (Twitter: @TimWakefield49) joined NESN's pre- and post-game team in 2012. His 19-year MLB career included 17 years as a member of the Red Sox (1995-2011). He ended his career with 200 wins, 186 of them with Boston, which ranks third behind only Cy Young and Roger Clemens on the Red Sox' all-time career wins list. He was the American League Comeback Player of the Year in 1995, an All-Star in 2009, and a two-time World Series champion. He was also honored as a champion off the field as one of the most charitable players in the league, winning the Roberto Clemente Award in 2010 after being nominated eight times during his career. He currently serves as a special assignment instructor as well as honorary chairman of the Red Sox Foundation, and was inducted into the Red Sox Hall of Fame in 2016.



MIKE MONACO (Twitter: @MikeMonaco_) joined NESN for the 2020 season for select playby-play games, after spending three seasons from 2017-19 with the Triple-A Pawtucket Red Sox. The Cohasset, MA native also broadcasts college sports for ESPN and the ACC Network. Before joining ESPN, Monaco broadcast college sports for FOX Sports and the Big Ten Network and has also called college basketball for NBC Sports. He served as a broadcaster in the Cape Cod Baseball League (2013 and 2014) and for the Chicago Cubs' (2015) and San Diego Padres' (2016) Single-A affiliates in the Midwest League. The University of Notre Dame graduate has also served as a play-by-play broadcaster, reporter, and host for his alma mater, including nationally syndicated Notre Dame football shows.

Red Sox on NESN, Continued



ADAM PELLERIN (Twitter: @AdamPellerin) serves as a host for NESN's pre- and post-game shows. He is one of the lead anchors for NESN's sports news programs. The Massachusetts native joined NESN in 2012 after serving as general assignment reporter and fill-in anchor at FOX 25 for five years. His television reporting career began in Portland, ME at CBS affiliate WGME.



ELLIS BURKS is in his second season as a NESN game analyst and pre-game/post-game analyst. His 18-year MLB career included 7 seasons with the Red Sox, including as a member of the 2004 World Series champion club in his final year in the majors. The two-time All-Star compiled a .291 batting average with 352 home runs and 1,206 RBI in 2,000 career games. In 1990 with Boston, Burks earned an All-Star selection and received both the Rawlings Gold Glove Award and Louisville Slugger Silver Slugger Award as an outfielder. Following his playing career, the Texas native worked for the Cleveland Indians, Colorado Rockies, and San Francisco Giants organizations.



LENNY DINARDO (Twitter: @DinardoLenny) returns for his sixth season on NESN after joining the network in 2017 as a pre- and post-game analyst. DiNardo was a pitcher for the Red Sox and a member of the 2004 World Series Championship team. He also pitched for Oakland and Kansas City before retiring from baseball in 2013.



WILL MIDDLEBROOKS (@Middlebrooks) is in his first season as NESN pre- and post-game analyst. He also serves as a baseball analyst for CBS Sports HQ and is a co-host of the WAKE and RAKE Podcast. Selected by the Red Sox in the 2007 MLB Draft, Middlebrooks spent eight seasons in the organization, including the first three of his six years in the majors. The Texas native burst onto the scene as a rookie in 2011, batting .288 with 15 home runs and 54 RBI in 75 games. He was a key contributor to the 2013 World Series championship team, serving as the team's primary third baseman. When the Red Sox returned to play after the Boston Marathon in 2013, Middlebrooks tweeted, "I can't wait to put on my jersey today...I get to play for the strongest city out there. #BostonStrong," with the hashtag becoming a rallying cry for the season.



MO VAUGHN is in his second season contributing to NESN pre-game and post-game with a weekly appearance. He spent the first eight seasons of his 13-year career with the Red Sox, earning all three of his All-Star selections (1995, '96, '98) in Boston. Vaughn won the BBWAA Most Valuable Player Award in 1995 after batting .300 with 39 home runs and an American League-leading 126 RBI. He also earned a Louisville Slugger Silver Slugger Award at first base in 1995. He was a frequent visitor to the Jimmy Fund Clinic during his playing days in Boston.

Red Sox Radio Network

The Red Sox Radio Network carries every game, with WEEI 93.7 FM as its flagship station in Boston. The Red Sox and Audacy (formerly Entercom) announced a 10-year agreement for 2007-16 in May 2006, and in April 2016 announced a renewal through the 2023 season. A network of over 50 stations broadcasts Boston's games throughout the New England area.

Joe Castiglione and Will Flemming will be the WEEI Red Sox Radio Network's primary voices in 2022 and will be joined by Sean McDonough and Lou Merloni. Nationally renowned and Emmy Award-winning McDonough is entering his third season with WEEI. The Hingham, MA native served as the television play-byplay announcer for the Red Sox from 1988-2004. Merloni began calling games for the WEEI Red Sox Radio Network in 2013. The Framingham, MA native played nine seasons in Major League Baseball, including six with the Red Sox.



JOE CASTIGLIONE is in his 40th season on Red Sox radio (1983-2022), the longest tenure of any Red Sox radio broadcaster and of any Boston broadcaster. Prior to coming to Boston, Castiglione called television games for Cleveland in 1979 and 1982 and for Milwaukee in 1981. The Hamden, CT native has also announced television games for the NBA's Cleveland Cavaliers and did college basketball on NESN for 6 years. During the offseason, Joe taught classes in broadcast journalism at Northeastern University for 29 years (1985-2013), at Franklin Pierce University for 15 years (1996-2010), and at Emerson College in 1996. Since 1990, he has also served as a Jimmy Fund staff member in fundraising. A graduate of both Colgate (undergraduate) and Syracuse Universities (graduate), Joe is the author of Broadcast Rites and Sites-I Saw It on the Radio with the Boston Red Sox, which was published in 2004, and Can You Believe It, 30 Years Inside Red Sox Baseball, published in 2012. Castiglione was inducted into the Red Sox Hall of Fame in 2014. He and his wife, Jan, have 3 children and 6 grandchildren. They reside in Marshfield, MA.



WILL FLEMMING returns for a fourth season in the Boston Red Sox radio booth (2019-22). In addition to his work with WEEI, he has also been a play-by-play broadcaster for MLB and college basketball games on ESPN, filled in on Red Sox TV coverage on NESN, called college basketball games for CBS Sports, and worked NCAA Championship events for Turner Sports. Before joining the big league club, Will spent three seasons with the Pawtucket Red Sox, Boston's former Triple-A affiliate. Prior to Pawtucket, he worked for the Triple-A Indianapolis Indians and the Potomac Nationals. Fluent in Spanish, he has interviewed dozens of Spanish-speaking athletes, often translating into English in real-time. A native of Alexandria, VA, Will attended Stanford University, where he was the play-by-play voice for baseball and basketball. He and his wife, Jennifer, are the proud parents of two-year old Bailey, who saw his first baseball game at Fenway Park when he was six weeks old.

Red Sox Spanish Radio Network

2022 marks the 32nd season of the Red Sox Spanish-language broadcast. Every game of the regular season will be broadcast on WAMG 890 AM (Boston), WCCM 1490 AM (Haverhill), WLLH 1400 AM (Lawrence), WORC 1310 (Worcester), and WLAT 910 AM (Hartford). Nilson Pepen will call the action—along with others—for the 2022 season.



NILSON "JUNIOR" PEPEN is a lifelong resident of Boston and a native of the Dominican Republic. He started covering sporting events upon his arrival to the city, being the host of sport segments for local Latino television. In 2000, he became a member of the radio show 'Conversando De Deportes," Boston's only Spanish sports talk radio show, which aired on 99.9 FM and 1300 AM. Since then he has been the producer and host of the show for 20 years. Through those years, he has covered Pan American Games, Baseball Caribbean Series, the World Baseball Classic, MLB World Series, and also NBA games. From 2006-10, he was part of the Red Sox Spanish-language broadcast team. Most recently, Nilson became the Sports Presenter of the Univision Network, where he participates in the news with his segment, "The Baseball Report," and conducts the weekly Unideportes Program.

2022 Radio Affiliates

ZUZZ Radio P	liillates		
MASSACHUSETTS	Boston	WEEI (Flagship) 93.7 FM
	Boston	WAMG	94.9 FM/890 AM (Spanish)
	Cape Cod	WEII	96.3 FM
	Fall River	WSAR	1480 AM
	Fitchburg	WPKZ	1280 AM
	Great Barrington	WSBS	860 AM
	Lawrence	WCEC	103.7 FM/1490 AM (Spanish)
	Milford	WMRC	1490 AM
	New Bedford	WBSM	1420 AM
	North Adams	WNAW	1230 AM
	Pittsfield	WBEC	1420 AM
	Springfield	WWEI	105.5 FM
	Worcester	WCRN	830 AM
	Worcester	WVEI	1440 AM
	Worcester	WORC-AM	106.1 FM/1310 AM (Spanish)
CONNECTICUT	Greenwich	WGCH	1490 AM
	Hartford	WTIC	1080 AM
	Hartford	WLAT	101.7 FM/910 AM (Spanish)
	Putnam	WINY	1350 AM
	Willimantic	WILI	1400 AM
MAINE	Bangor	WEZQ	92.9 FM
WAINE	Calais	WQDY	92.7 FM
	Caribou	WCXU	97.7 FM
	Dover/Foxcroft	WZLO	103.1 FM
	Ellsworth	WDEA	1370 AM
	Farmington	WKTJ	99.3 FM
	Machias	WALZ	
	Millinocket	WSYY	95.3 FM
	Portland		1240 AM
		WIJB	96.3 FM
	Portland	WRED	1440 AM
	Presque Isle	WEGP	1390 AM
	Presque Isle	WOZI	101.9 FM
	Rockland	WBYA	105.5 FM
NEW HAMPSHIRE	Berlin	WMOU	1230 AM
	Concord/Hillsboro	WTPL	107.7 FM
	Dover	WTSN	1270 AM
	Hanover	WTSL	1400 AM
	Keene/Swanzey	WEEY	93.5 FM
	Littleton	WLTN	1400 AM
	New London	WNTK	99.7 FM
	Newport	WCNL	1010 AM
	Plymouth	WPNH	100.1 FM
	Walpole	WFYX	96.3 FM
NEW YORK	Albani	WOFX	980 AM
NEW YORK	Albany St. Johnsville	WKAJ	
	St. Johnsville	WKAJ	1120 AM
RHODE ISLAND	Providence	WVEI	103.7 FM
VERMONT	Burlington	WCPV	101.3 FM
	Morrisville	WLVB	93.9 FM
	Newport	WIKE	1490 AM
	Randolph	WCVR	1320 AM
	Rutland	WSYB	1380 AM
	St. Johnsbury	WSTJ	1340 AM
	Waterbury	WDEV	96.1 FM/550 AM
	Woodstock	WWOD	93.9 FM
			33.3 1111

Media Informatio

All-Time Broadcasters (Since 1926)

Name	Year(s)	Affiliate(s)
Andrews, Mike	1984	NESN TV
Arnold, Dale	2008-11	WEEI-AM (2008-2009), WRKO-AM (2008-2009)
Baez, Oscar	2002-2014	Spanish Beisbol Productions, LLC
Berenguer, Uri	2003-19	Spanish Beisbol Productions, LLC
Britt, Jim	1940-50	WAAB-AM (1940-42), WNAC-AM (1942, 1946),
	4000	WHDH-AM (1947-50), TV-4 & TV-7 (1948-50)
Castiglione, Joe	1983-present	WRKO-AM (1983-94, 2007-14), WEEI-AM (1995-Present)
Coleman, Ken	1966-74	WHDH-AM (1966-71), TV-5 (1966-71), TV-4 (1972-74)
Crawley Bill	1979-89	WITS-AM (1979-82), WRKO-AM (1983-89)
Crowley, Bill	1957-60	TV-5 and WHDH-AM
Delaney, Bob	1951-53	WHDH-AM, TV-4 & TV-7
Der Divanis, Kent	1984	NESN TV
Eckersley, Dennis	2009-present	NESN TV
Egan, Leo	1949-50	WHDH-AM (1949-50), TV-4 & TV-7 (1949)
Flemming, Will	2019-present	WEEI-AM
Fornieles, Mike	1993	WROL-AM (Spanish)
Frisch, Frankie Geffner. Glenn	1939 2007	WAAB-AM
		WEEI-AM (2007), WRKO-AM (2007)
Gillis, Don	1957 1960-64	TV-5 (Gowdy was out most of year with a bad back)
Gleeson, Art Gowdy, Curt	1951-65	TV-5 and WHDH-AM WHDH-AM (1951-65), TV-4 & TV-7 (1951-56), TV-5 (1957-65)
		TV-4 & TV-7 (1951-05), TV-4 & TV-7 (1951-50), TV-5 (1957-05)
Hadley, Bump Harrelson, Ken	1948, 1950 1975-81	WSBK-TV 38
,	1927	WNAC-AM
Harrison, Gerry	1943-45	
Hartrick, George	1943-45	WNAC-AM WNAC-AM
Hoey, Fred		WAAB-AM (1939-42), WNAC-AM (1942-46), WHDH-AM
Hussey, Tom	1939-54	(1947-54), TV-4 & TV-7 (1948-54)
Kulik, Bill	2001-2014	Spanish Beisbol Productions, LLC
Kurtz, Bob	1993-00	NESN TV
Martin, Dave	1972-73	WHDH-AM (joined crew in June)
Martin, Ned	1961-92	TV-5 (1961-71), WHDH-AM (1961-75), WMEX-AM (1976-77),
iviai tiii, iveu	1301-32	WITS-AM (1978), WSBK-TV 38 (1979-87), NESN TV (1988-92)
Martinez, Hector	1988-98	WRCA-AM (1988-90), WROL-AM (1991-98) (Spanish)
McDonough, Sean	1988-04, '19-present	WSBK-TV 38 (1988-96), WABU-TV 68 (1997-98), WB-Ch. 56
mesonough, scan		99), FOX 25 (2000-02), UPN/WBZ (2003-04) , WEEI-AM (2019-present)
MacLean, John	1972	WHDH-AM (April to early May and left due to illness)
Miller, Jon	1980-82	WITS-AM
Montgomery, Bob	1982-95	WSBK-TV 38
Murphy, Bob	1954-59	WHDH-AM (1954-59), TV-4 & TV-7 (1954-56), TV-5 (1957-59)
Neverett, Tim	2016-18	WEEI-AM (2016-18)
O'Brien, Dave	2007-present	WRKO-AM (2007-14), WEEI-AM (2007-15), NESN TV (2016-present)
Orsillo, Don	2001-2015	NESN TV
Parnell, Mel	1965-68	TV-5 and WHDH-AM
Pepen, Nilson	2006-present	Spanish Beisbol Productions, LLC (2006-10)
• •		Red Sox Spanish Radio (2019-present)
Pesky, Johnny	1969-74	WHDH-AM (1969-71), TV-5 (1969-71), TV-4 (1973-74)
Petrocelli, Rico	1979	WITS-AM
Remy, Jerry	1988-21	NESN TV (1988-present), WSBK-TV 38 (1996), WABU-
* *		TV 68 (1997-98), WB-Ch. 56 (1999), FOX 25 (2000-02), UPN/
		WBZ (2003)
Rish, Jon	2006-13	WEEI-AM, WRKO-AM
Rooney, Gus	1926	WNAC-AM (Opening Day)
Serano, Bobby	1988-01	WRCA-AM (1988-90, 1999-01), WROL-AM (1991-98)
Starr, Bob	1990-92	WRKO-AM
Stockton, Dick	1975-78	WSBK-TV 38
Tiant, Luis	2002-03	Spanish Baseball Network
Trupiano, Jerry	1993-06	WRKO-AM (1983-94), WEEI-AM (1995-06)
Villaman, J.P.	1999-05	WRCA-AM, Spanish (1999-2005)
Woods, Jim	1974-78	WHDH-AM (1974-75), WMEX-AM (1976-77), WITS-AM (1978)

Bold=Active. Corrections have been made in the above listing thanks to information provided to us from John K. Moynahan, author of 50 Years At The Game, A Sports Traveler's Journey, and other sources. We appreciate this input as we attempt to produce an accurate account of our broadcasters. We are aware that through the years there have been "guest" or temporary fill-in broadcasters for Red Sox games, however, they are too numerous to list here.

Spring Training









Sitting within the Fenway South Spring Training and player development complex, jetBlue Park features the same seating bowl geometry and playing field dimensions as Fenway Park in Boston. The ballpark, which opened in 2012, has a total capacity of roughly 11,000 (including standing room and reserved lawn seating), and takes many of its defining characteristics from "America's Most Beloved Ballpark."

One such characteristic is a near replica of the iconic Fenway Park Green Monster wall. The jetBlue Park wall features the similar dimensions and signature paint color of its counterpart up north, but is unique with its 2-level seating area both on top and inside the wall under cover. The wall also features a restored manual scoreboard that served Red Sox fans for almost 3 decades at Fenway Park in Boston starting in 1976. The ballpark also features:

- Close to 60,000 square feet of rolling canopy shading for the majority of seats, just about 1 ½ acres
- Approximately 9,900 fixed seats
- 8 private suites
- 378 Green Monster Wall seats on 2 separate levels
- A 50,000-square-foot Clubhouse
- A 2,400-square-foot Team Store
- A state-of-the-art 20'x24' HD video board
- 5 permanent concession stands and numerous portable carts located throughout the concourse

A street festival environment is recreated on Fenway South Drive. Much like at Fenway Park, the street features specialty concession stands and entertainment, including face painting, magicians, stilt walkers, and other games for children.

While the interior of jetBlue Park pays homage to Fenway Park in Boston, the exterior of the ballpark takes cues from its natural Southwest Florida surroundings. The undulating shade canopy with its canted columns was inspired by the Cypress tree domes that surround the site. In addition to providing shade to the majority of the seating bowl, the canopy serves as one of the LEED certified ballpark's most striking architectural features. Locally manufactured masonry blocks used on parts of the exterior wall feature crushed Florida sea shells from Sanibel beaches. The light colors of the exterior enhance and contrast the deep shadows cast by the bright Florida sun.

Spring Training, Continued



jetBlue Park at Fenway South 11500 Fenway South Drive Fort Myers, FL 33913 Phone: (239) 226-4700

Directions


- From the North: Take I-75 South to Exit 131 (Daniels Parkway). Make a left off the exit and go east for approximately 2 miles. Fenway South will be on your left.
- From the South: Take I-75 North to Exit 131 (Daniels Parkway). Make a right off exit and go east for approximately 2 miles. Fenway South will be on your left.



Spring Training, Continued

2022 Grapefruit League Schedule

Date	Opponent	TV/Radio
March 17	MINNESOTA	1:05 p.m./Radio/TV
March 18	TAMPA BAY	1:05 p.m./Radio/TV
March 19	at Minnesota	1:05 p.m./Radio+/TV
March 20	BALTIMORE	1:05 p.m./Radio+/TV
March 21	ATLANTA	1:05 p.m./Radio
March 22	at Tampa Bay	1:05 p.m./Radio
March 23	MINNESOTA	1:05 p.m./Radio/TV
March 24	at Baltimore	1:05 p.m./Radio
March 25	at Atlanta	1:05 p.m./Radio
March 26	TAMPA BAY	1:05 p.m./Radio
March 27	at Minnesota	1:05 p.m./Radio+/TV
March 29	at Pittsburgh	1:05 p.m./Radio
March 30	ATLANTA	1:05 p.m./Radio/TV
March 31	MINNESOTA	1:05 p.m./Radio
April 1	at Tampa Bay	1:05 p.m./Radio/TV
April 2	PITTSBURGH	1:05 p.m./Radio+/TV
April 3	at Atlanta	1:05 p.m./Radio+/TV
April 4	at Minnesota	1:05 p.m./Radio
April 5	MINNESOTA	1:05 p.m./Radio/TV





SPRING TRAINING ATTENDANCE HIGHS

Single-Season (Total): 176.320 — 18 dates — 2017

Single-Season (Average): 9,960 — 15 dates — 2016

Single-Game: 10,179 vs. Toronto — March 15, 2018

PACKING 'EM IN

The Red Sox sold out 145 consecutive home Grapefruit League games, including their last 10 at City of Palms Park, before limiting attendance for their 2021 games at jetBlue Park to 24% of capacity.

TV - Telecast on NESN

TV+ - Telecast on NFSN+

Radio - Aired on WEEI 850 AM

Radio+ - Aired on WEEI 93.7 FM

RECENT SPRING TRAINING RECORDS

MECEIVI .	or milito invanimo	RECORDS
1973: 3-14	1990: 9-8-1	2007: 15-12-4
1974: 18-8	1991: 22-11	2008: 8-13-3
1975: 1-20	1992: 16-13-2	2009: 19-13
1976: 9-5-1	1993: 11-20	2010: 17-14-1
1977: 17-10	1994: 15-13-2	2011: 14-19-2
1978: 15-11	1995: 5-7	2012: 16-11-4
1979: 15-11	1996: 12-17	2013: 17-17-1
1980: 11-9	1997: 11-19-1	2014: 11-17-2
1981: 15-14	1998: 20-8	2015: 17-12-2
1982: 11-16	1999: 18-10-2	2016: 14-18-1
1983: 9-16	2000: 11-19	2017: 18-14-4
1984: 15-11	2001: 14-16	2018: 22-9-1
1985: 12-16-1	2002: 15-15-2	2019: 12-17-1
1986: 12-16	2003: 15-14-1	2020: 9-10-2
1987: 16-13-1	2004: 18-11-1	2021: 16-11-1
1988: 17-15	2005: 13-15-1	
1989· 12-19-1	2006: 9-20-1	

SPRING TRAINING SITES

1901 1902 1903-06 1907-08 1909-10 1911 1912-18 1919 1920-23 1924 1925-27 1928-29 1930-31 1933-42 1943* 1944* 1945* 1946-58 1959-65 1966-92	Charlottesville, VA Augusta, GA Macon, GA Little Rock, AR Hot Springs, AR Redondo Beach, CA Hot Springs, AR Tampa, FL Hot Springs, AR San Antonio, TX New Orleans, LA Bradenton, FL Pensacola, FL Savannah, GA Sarasota, FL Medford, MA Baltimore, MD Pleasantville, NJ Sarasota, FL Scottsdale, AZ Winter Haven, FL
1993-2011 2012-present	Fort Myers, FL Lee County, FL
*World War II	

FOR THE

WICKEDEST BASEBALL

N W A 1 2 3 4

STRI



H

AVOR THE FLAVOR RESPO

OSTON BEER COMPANY, BOSTON, MA

SAMUEL ADAMS



OFFICIAL BEER OF THE BOSTON RED SOX



2022

RED SOX SCHEDULE

AUGUST

SUN	MON	TUE	WED	THU	FRI	SAT 2
3	4	5	6	7 1:05 NYY	8	9 4:05 NYY
10 7:08 E NYY	5:10 DET	12 1:10 DET	I3 t:10	14	15 2:10 MIN	16 4:10 MIN
17 1:35 MIN	IB IEIO MIN	19 7:10 TOR	20 7:10 TOR	21 1.35 TOR	22 7:10 TB	23 6:10 TB
24 1:10 TB	25 7:07 TOR	26 7:07 TOR	27 7:07 TOR	28 3:07 TOR	29 7:05 BAL	30 7:05 BAL

JULY						
SUN	MON	TUE	WED	THU	FRI	SAT
					2:20 CHC	2 7:15 F
3 2:20 CHC	4 1:35 TB	5 7:10 TB	6 7:10 TB	7 7:10 NYY	8 7:10 NYY	9 7:15 F NYY
10 7:08 E NYY	7:10 TB	12 7:10 TB	13 7:10 TB	14 7:10 TB	15 7:05 NYY	16 7:15 F
17 1:35 NYY	IB ALL-	(9 STAR BE	20 REAK	21	22 7:10 TOR	23 4:10 TOR
24 1:35 TOR	25 7:10 CLE	1505	27 7:10 CLE	THE STATE OF THE S	29 7:10 MIL	30 4:10 MIL
31 1:35 MIL	27911				15	9.1/4

MAY SUN MON BAL 13 8:05 14 7:05 8 TBD 9 7:20 12 **CWS** ATL TEX TEX 15 2:35 SEA TEX HOU HOU SEA 22 1:35 23 SEA cws cws cws BAL BAL 29 1:35 30 7:10 BAL CIN BAL

SUN	MON	TUE	WED	THU	FRI	SAT
	HOU	2 8:10 HOU	7000	4 8:10 KC	5 8:10 KC	6 7:10 KC
7 2:10 KC	8	CO. LANCE	W114 (1970)	ELECTRON TO	12 7:10 NYY	TOTAL NAME OF STREET
14 TBD NYY	15	16 7:05 PIT	17 7:05 PIT	18 7:05 PIT	19 7:05 BAL	20 4:05 BAL
21 7:10 E BAL	22		The second second	The second second	26 7:10 TB	100000000000000000000000000000000000000
28 TBD TB	29 7:40 MIN	30 7:40 MIN	31 7:40 MIN	N. W.	27/27	

SEPTEMBER/OCTOBER

SUN	MON	TUE	WED	THU	FRI	SAT
			1 7:10 CIN	2	3 9:40 OAK	4 407 OAK
5 4:07 OAK	6 9:38 LAA	7 9:38 LAA	8 9:38 LAA	9 9:38 LAA	10 10:10 SEA	# 10:10 SEA
12 4:10 SEA	13	14 7:10 OAK	15 7:10 OAK	16 1:35 OAK	17 7:10 STL	18 7:15 F STL
IS TBD	20 7:10 DET	HT	22 7:10 DET	23	24 7:10 CLE	25 6:10 CLE
26 1:40 CLE	27 7:07 TOR	28 7:07 TOR	29 7:07 TOR	30		

IIINE

SUN	MON	TUE	WED	THU	FRI	SAT
				1 7:10 TEX	2 7:10 TEX	3 4:10 TEX
4 135 TEX	5 4:10 TB	6 6:40 TB	7 6:40 TB	8	9 7:05 BAL	10 7:05 BAL
II I:05 BAL	12	13 7:10 NYY	14 7:10 NYY	15	16 7:10 KC	17 4:10 KC
18 1.35 KC	19	20 6:40 CIN	21 6:40 CIN	22 7:05 NYY	23 7:05 NYY	24 1:05 NYY
25 1:35 NYY	26 7:10 BAL	27 7:10 BAL	28 7:10 BAL	29 1:35 BAL	30 7:07 TOR	1 3:07 TOR
2 1:37	3 7:10	4 7·III	5 TRO			

*ALL GAME TIMES ARE SUBJECT TO CHANGE

☐ AWAY GAMES ☐ HOME GAMES ☐ WILLIAMSPORT, PA E=ESPN F=FOX

TB

TB

TOR