


# 2022 Media Guide





Concessions.
Powered by Oracle Cloud.









# **2022 MEDIA GUIDE** TABLE OF CONTENTS

| Vanior Marte, RHP  | Executive Office               | 5            | Evan Longoria, IF  |      |
|--|--------------------------------|--------------|--|------|
| Care   Johnson - Chairman  | Executive Rins                 |              |  |      |
| Rob Dean - Vice Chairman   |                                | 1 /          |  |      |
| Larry Baer - President & Chief Executive Officer   15  |                                |              |  |      |
| Farhan Zaidi - President of Baseball Operations   16   |                                |              |  |      |
| 2022 Giants  |                                |              |  |      |
| December   John   Joh   |                                |              |  |      |
| Manager, Coaches & Staff   | Scott Harris - General Manager | 1 /          |  |      |
| Heliot Ramos, OF   178   Cache Kapler   20   Carlos Rodón, LHP   180   Coaching Staff   22   Carlos Rodón, LHP   180   Medical & Training Staff   23   Tyler Rogers, RHP   185   Major League Clubhouse Operations   35   Darin Ruf, IF/OF   189   Coaching Staff   35   Tyler Rogers, RHP   185   Darin Ruf, IF/OF   189   CresprySantos, RHP   193   Darin Ruf, IF/OF   195   Brett Auerbach, C/IF   44   Austin Stater, OF   195   Brett Auerbach, C/IF   44   Peter Tago, RHP   198   Darin Ruf, IF/OF   200   Austin Stater, OF   195   Brett Auerbach, C/IF   44   Peter Tago, RHP   198   Patrick Bailey, C   45   Ka'ai Tom, OF   200   Dary Bart, C   47   Jason Vosler, IF/OF   203   Tyler Beede, RHP   50   LaMonte Wade Jr, IF/OF   206   Brandon Bett, IF   53   Jeremy Walker, RHP   209   Dary Barthew Boyd, LHP   60   Taylor Williams, RHP   211   Matthew Boyd, LHP   63   Alex Wood, LHP   215   Matt Carasitis, RHP   68   Bryan Brickhouse, RHP   68   Cody Carrolt, RHP   71   Alex Cobb, RHP   72   Basebalt Operations Staff   238   Brandon Crawford, IF   83   Basebalt Operations Staff   244   Daylin Davis, OF   88   Mateur Scouting Staff   244   Daylin Davis, OF   88   Mateur Scouting Staff   244   Daylin Davis, OF   89   Player Development   255   Dartin Garcia, IHP   79   Player Development   257   Dartico Dubón, IF/OF   101   Minor League Affiliates   258   Dartin Garcia, IHP   79   Player Development Staff   251   Dartin Garcia, IHP   70   Player Development   257   Dartin Garcia, IHP   70   Player Development   257   Dartin Garcia, IHP   70   Player Development   257   Dartin Garcia, IHP   118   Discinsive League (Rookie)   264   Dartin Garcia, IHP   118   251   Discinsive League (Rookie)   264   Dartin Garcia, IHP   118   Discinsive League (Rookie)   264   Dartin Garcia, IHP   118   Discinsive League (Rookie)   264   Dartin Garcia, IHP   126   Giants 2 Dominican Summer League (Rookie)   264   Dartin Garcia, IHP   127   261   261   261   261   261   Dartin Garcia, IHP   128   261   261   261   261   261   Dartin Garcia, IHP   126   | 2022 Giants                    |              |  |      |
| Gabe Kapler  | Managar Coachas & Staff        |              |  |      |
| Coaching Staff   |                                | 20           |  |      |
| Medical & Training Staff.   35   Tyler Rogers, RHP.   185   2022 Giants Players   GregorySantos, RHP.   189   189   2022 Giants Players   GregorySantos, RHP.   193   30se Alvarez, LHP.   40   Austin Stater, 0F.   195   41   42   42   42   44   45   45   44   46   45   47   47   47   48   47   48   47   48   47   48   48  |                                |              |  |      |
| Major League Clubhouse Operations         38         Darin Ruf, IF/OF         189           2022 Giants Players         GregorySantos, RHP         193           Jose Alvarez, LHP         40         Peter Tago, RHP         195           Brett Auerbach, C/IF         44         Peter Tago, RHP         198           Patrick Balley, C         45         Ka'ai Tom, OF         200           Joey Bart, C         47         Jason Vosler, IF/OF         203           Tyler Beede, RHP         50         LaMonte Wade Jr, IF/OF         203           Alex Blandino, IF/OF         57         Logan Webb, RHP         209           Alex Blandino, IF/OF         57         Logan Webb, RHP         211           Matthew Boyd, LHP         60         Talyer Williams, RHP         215           John Brebbia, RHP         63         Alex Wood, LHP         218           Bryan Brickhouse, RHP         66         Mike Yastrzemski, OF         222           Matt Carasiti, RHP         67         Alex Cobd, RHP         71           Curt Casali, C         73         Revin Casatic, RHP         76           Alex Cobb, RHP         79         Baseball Operations Directory         230           Alex Cobb, RHP         79         Lamont Casatic,  |                                |              | Tyler Pogers PHP   | 185  |
| See Search   |                                |              | Darin Ruf IE/OF  | 189  |
| Jose Alvarez, Li- P  | ,                              |              |  |      |
| Brett Auerbach, C/IF   |                                | <i>(</i> , ∩ |  |      |
| Patrick Bailey, C  |                                |              |  |      |
| Jason Vosler, IF/OF   203   Tyler Beede, RHP   50  |                                |              |  |      |
| Tyler Beede, RHP   |                                |              |  |      |
| Brandon Belt, IF.         53         Jeremy Walker, RHP.         209           Alex Blandino, IF/OF         57         Logan Webb, RHP         211           Matthew Boyd, LHP         60         Taylor Williams, RHP.         215           John Brebbia, RHP         63         Alex Wood, LHP         218           Bryan Brickhouse, RHP         66         Mike Yastrzemski, OF         222           Matt Carasiti, RHP         71         Baseball Operations, Scouting &           Curt Casali, C.         73         Revin Castro, RHP         76           Kervin Castro, RHP         76         Baseball Operations Directory.         230           Alex Cobb, RHP.         79         Baseball Operations Staff         248           Alex Cobb, RHP.         79         Baseball Operations Staff         248           Alex Cobb, RHP.         79         Baseball Operations Staff         248           Alex Cobb, RHP.         79         Baseball Operations Operations Staff         248  |                                |              |  |      |
| Alex Blandino, IF/OF   57  |                                |              |  |      |
| Matthew Boyd, LHP         60         Taylor Williams, RHP         215           John Brebbia, RHP         63         Alex Wood, LHP         218           Bryan Brickhouse, RHP         66         Mike Yastrzemski, 0F         222           Matt Carasiti, RHP         66         Mike Yastrzemski, 0F         222           Matt Carasiti, RHP         71         Baseball Operations, Scouting & Player Development         230           Curt Casali, C         73         Baseball Operations Directory         230           Kervin Castro, RHP         76         Baseball Operations Directory         230           Alex Cobb, RHP         79         Baseball Operations Directory         230           Brandon Crawford, IF         83         Baseball Operations Staff         248           Alex Cobb, RHP         79         Baseball Operations Directory         230           Baseball Operations Staff         248         Amateur Scouting Staff         242           Alex Cobb, RHP         79         Amateur Scouting Staff         242           Alex Cobb, RHP         91         International Scouting Staff         242           Amateur Scouting Staff         244         International Scouting Staff         242           Amateur Scouting Staff         242         Playe  |                                |              |  |      |
| John Brebbia, RHP  |                                |              |  |      |
| Bryan Brickhouse, RHP Matt Carasiti, RHP Cody Carrolt, RHP Tourt Casali, C Sali, C Sal |                                |              |  |      |
| Matt Carasiti, RHP Cody Carrolt, RHP Curt Casali, C Xervin Castro, RHP 76 Alex Cobb, RHP 77 Alex Cobb, RHP 78 Baseball Operations Directory 78 Baseball Operations Directory 79 Baseball Operations Directory 79 Baseball Operations Directory 79 Baseball Operations Staff 70 Baseball Operations Directory 71 Baseball Operations Directory 72 Baseball Operations Directory 73 Baseball Operations Directory 73 Baseball Operations Directory 74 Baseball Operations Directory 75 Baseball Operations Paseball Operations Paseball Operations Paseball Operations Paseball Operations Paseball Pase |                                |              |  |      |
| Cody Carroll, RHP. 71 Curt Casali, C 73 Kervin Castro, RHP 76 Alex Cobb, RHP 77 Alex Cobb, RHP 77 Alex Cobb, RHP 77 Alex Cobb, RHP 78 Baseball Operations Directory 230 Baseball Operations Staff 238 Brandon Crawford, IF 83 Brandon Crawford, IF 83 Brandon Crawford, IF 83 Brandon Crawford, IF 84 Amateur Scouting Staff 244 And International Scouting Staff 244 International Scouting Staff 247 Sam Delaplane, RHP 91 International Scouting Staff 247 Sam Delaplane, RHP 92 Anthony Desclafani, RHP 94 Arunicio Dubón, IF/OF 101 Steven Duggar, OF 104 Sacramento River Cats - Pacific Coast League 259 Raynel Espinal, RHP 107 Richmond Flying Squirrels - Eastern League 259 Raynel Espinal, RHP 112 San Jose Giants - California League 262 Gray Fenter, RHP 112 San Jose Giants - California League (Rookie) 264 Arquimedes Gamboa, IF 117 AZL Giants Black - AZL Rookie League (Rookie) 264 Arquimedes Gamboa, IF 118 AZL Giants Black - AZL Rookie League (Rookie) 264 Arquimedes Gamboa, IF 117 AZL Giants Orange - AZL Rookie League (Rookie) 264 Ricardo Genovés, C 121 DSL Giants 1 - Dominican Summer League (Rookie) 266 Ricardo Genovés, C 121 DSL Giants 2 - Dominican Summer League (Rookie) 266 Ricardo Genovés, C 121 DSL Giants 2 - Dominican Summer League (Rookie) 267 Luis González, OF 122 Draft & International Signings Norwith Gudiño, RHP 123 Giants 2021 First-Year Player Draft 268 Sean Hjelle, RHP 124 Giants D221 First-Year Player Draft 268 Sean Hjelle, RHP 126 Jakob Junis, RHP 126 Jakob Junis, RHP 127 Azck Littell, RHP 137 Tommy La Stella, IF 131 Dominic Leone, RHP 133 Dominic Leone, RHP 137 Zack Littell, RHP 140 Mauricio Llovera, RHP 143  |                                |              | , and the second se |      |
| Curt Casali, C Kervin Castro, RHP  Kervin Castro, RHP  Robert Departions Directory  Alex Cobb, RHP  Baseball Operations Staff  238  Brandon Crawford, IF  Baseball Operations Staff  238  Brandon Crawford, IF  Baseball Operations Staff  244  Amateur Scouting Staff  244  Enmanuel De Jesús, LHP  91  Sam Delaplane, RHP  92  Felipe Alou Dominican Academy Operations  250  Anthony Desclafani, RHP  94  All International Scouting Staff  251  Camilo Doval, RHP  98  Baseball Operations Staff  244  Amateur Scouting Staff  244  International Scouting Staff  255  Amateur Scouting Staff  265  Amateur Scouting Staff  267  Amateur Scouting Staff  268  Player Development Staff  279  Player Development Staff  270  Player Development Staff  270  Player Development Staff  271  Player Development Staff  272  Player Development Staff  273  Maricula Dominican Academy Operations  275  Player Development Staff  274  Amateur Scouting Staff  274  Amateur Scales  Amateur Scauting Staff  Amateur Scauting Staff  Amateu |                                |              |  |      |
| Kervin Castro, RHP 76 Alex Cobb, RHP 79 Baseball Operations Directory 230 Alex Cobb, RHP 79 Brandon Crawford, IF 83 Brandon Crawford, IF 83 Brandon Crawford, IF 83 Brandon Davis, OF 88 Enmanuel De Jesús, LHP 91 International Scouting Staff 242 Amateur Scouting Staff 244 International Scouting Staff 247 Felipe Alou Dominican Academy Operations 250 Anthony Desclafani, RHP 94 Player Development Staff 251 Camilo Doval, RHP 98 Murricio Dubón, IF/OF 101 Steven Duggar, OF 104 Sacramento River Cats - Pacific Coast League 259 Raynel Espinal, RHP 107 Richmond Flying Squirrels - Eastern League 261 Thairo Estrada, IF/OF 109 Eugene Emeralds - Northwest League 262 Gray Fenter, RHP 111 AZL Giants Black - AZL Rookie League (Rookie) 264 Arquimedes Gamboa, IF 117 AZL Giants Black - AZL Rookie League (Rookie) 265 Jarlín García, LHP 118 DSL Giants 2 - Dominican Summer League (Rookie) 266 Luis González, OF 122 Draft & International Signings Rorwith Gudiño, RHP 124 Giants 2022 International Signings 268 Wei-Chieh Huang, RHP 126 Giants 2022 International Signings 268 Wei-Chieh Huang, RHP 127 Jason Krizan, IF/OF 131 Tommy La Stella, IF 133 Dominic Leone, RHP 137 Zack Littel, RHP 140 Mauricio Llovera, RHP 143  |                                |              |  |      |
| Alex Cobb, RHP 79 Baseball Operations Staff 238 Brandon Crawford, IF 83 Brandon Crawford, IF 83 Amateur Scouting Staff 244 Enmanuel De Jesús, LHP 91 International Scouting Staff 244 International Scouting Staff 254 International Scouting Staff 244 International Scouting Staff 247 Felipe Alou Dominican Academy Operations 255 Player Development Staff 244 International Scouting Staff 244 International Scouting Staff 244 International Scouting Staff 247 Felipe Alou Dominican Academy Operations 255 Player Development Staff 244 International Scouting Staff 248 International Scouting Staff 244 International Scouting Staff 244 International Scouting Staff 244 International Scouting Staff 244 International Scouting Staff 247 International Scouting Staff 244  |                                |              |  |      |
| Brandon Crawford, IF 83 Jaylin Davis, OF 88 Enmanuel De Jesús, LHP 91 International Scouting Staff 244 Enmanuel De Jesús, LHP 97 Sam Delaplane, RHP 97 Sam Delaplane, RHP 97 Anthony Desclafani, RHP 97 Anthony Desclafani, RHP 98 Mauricio Dubón, IF/OF 101 Steven Duggar, OF 104 Sacramento River Cats - Pacific Coast League 259 Raynel Espinal, RHP 107 Richmonf Flying Squirrels - Eastern League 261 Thairo Estrada, IF/OF 109 Eugene Emeralds - Northwest League 263 Wilmer Flores, IF 113 AZL Giants Black - AZL Rookie League (Rookie) 264 Arquimedes Gamboa, IF 117 AZL Giants Orange - AZL Rookie League (Rookie) 265 Ricardo Genovés, C 121 DSL Giants 1 - Dominican Summer League (Rookie) 266 Ricardo Genovés, C 121 DSL Giants 2 - Dominican Summer League (Rookie) 267 Luis González, OF 122 Draft & International Signings Norwith Gudíño, RHP 123 Giants 2021 International Signings 268 Wei-Chieh Huang, RHP 124 Giants 2022 International Signings 268 Wei-Chieh Huang, RHP 128 Jason Krizan, IF/OF 131 Tommy La Stella, IF 133 Dominic Leone, RHP 137 Zack Littell, RHP 140 Mauricio Llovera, RHP 143   |                                |              |  |      |
| Jaylin Davis, OF   |                                |              |  |      |
| Sam Delaplane, RHP. 92 Anthony Desclafani, RHP 94 Camilo Doval, RHP. 98 Minor League Affiliates Steven Duggar, 0F 101 Richmond Flying Squirrels - Eastern League 259 Raynel Espinal, RHP 107 Richmond Flying Squirrels - Eastern League 261 Thairo Estrada, IF/0F 109 Eugene Emeralds - Northwest League 263 Wilmer Flores, IF 113 AZL Giants Black - AZL Rookie League (Rookie) 264 Arquimedes Gamboa, IF 117 AZL Giants Orange - AZL Rookie League (Rookie) 265 Ricardo Genovés, C 121 DSL Giants 1 - Dominican Summer League (Rookie) 265 Ricardo Genovés, C 121 DSL Giants 2 - Dominican Summer League (Rookie) 266 Ricardo Genovés, C 121 DSL Giants 2 - Dominican Summer League (Rookie) 266 Ricardo Genovés, C 121 DSL Giants 2 - Dominican Summer League (Rookie) 267 Luis González, OF 122 Draft & International Signings Norwith Gudíño, RHP 123 Giants 2021 First-Year Player Draft 268 Sean Hjelle, RHP 124 Giants Directional Signings 268 Wei-Chieh Huang, RHP 126 Jakob Junis, RHP 128 Jason Krizan, IF/0F 131 Tommy La Stella, IF 133 Dominic Leone, RHP 137 Zack Littell, RHP 140 Mauricio Llovera, RHP 143   | Jaylin Davis, OF               | 88           |  |      |
| Anthony Desclafani, RHP 94 Player Development Staff 251 Papago Park Operations 257 Mauricio Dubón, IF/OF 101 Minor League Affiliates Steven Duggar, OF 104 Sacramento River Cats - Pacific Coast League 259 Raynel Espinal, RHP 107 Richmond Flying Squirrels - Eastern League 261 Flairo Estrada, IF/OF 109 Eugene Emeralds - Northwest League 263 Wilmer Flores, IF 113 AZL Giants Black - AZL Rookie League (Rookie) 264 Arquimedes Gamboa, IF 117 AZL Giants Orange - AZL Rookie League (Rookie) 265 Ricardo Genovés, C 121 DSL Giants 1 - Dominican Summer League (Rookie) 266 Ricardo Genovés, C 121 DSL Giants 2 - Dominican Summer League (Rookie) 267 Luis González, OF 122 Draft & International Signings Norwith Gudiño, RHP 123 Giants 2021 First-Year Player Draft 268 Sean Hjelle, RHP 124 Giants 2022 International Signings 268 Wei-Chieh Huang, RHP 126 Giants Signings 269 Jakob Junis, RHP 127 Sacon Krizan, IF/OF 131 Tommy La Stella, IF 133 Dominic Leone, RHP 137 Zack Littel, RHP 137 Zack Littel, RHP 140 Mauricio Llovera, RHP 143   | Enmanuel De Jesús, LHP         | 91           |  |      |
| Camilo Doval, RHP. 98 Mauricio Dubón, IF/OF. 101 Steven Duggar, OF. 104 Sacramento River Cats - Pacific Coast League. 259 Raynel Espinal, RHP. 107 Richmond Flying Squirrels - Eastern League. 261 Thairo Estrada, IF/OF. 109 Eugene Emeralds - Northwest League. 262 Gray Fenter, RHP. 112 San Jose Giants - California League (Rookie). 264 Arquimedes Gamboa, IF. 113 AZL Giants Black - AZL Rookie League (Rookie). 264 Arquimedes Gamboa, IF. 117 AZL Giants Orange - AZL Rookie League (Rookie). 265 Ricardo Genovés, C. 121 DSL Giants 1 - Dominican Summer League (Rookie). 267 Luis González, OF. 122 Draft & International Signings Norwith Gudiño, RHP. 123 Giants 2 - Dominican Summer League (Rookie). 267 Luis González, OF. 122 Draft & International Signings Giants 2021 First-Year Player Draft . 268 Sean Hjelle, RHP. 124 Giants 2022 International Signings . 268 Wei-Chieh Huang, RHP. 126 Jason Krizan, IF/OF. 131 Tommy La Stella, IF. 133 Dominic Leone, RHP. 137 Zack Littell, RHP. 144 Mauricio Llovera, RHP. 143   | Sam Delaplane, RHP             | 92           |  |      |
| Mauricio Dubón, IF/OF. 101 Steven Duggar, OF. 104 Raynel Espinal, RHP. 107 Richmond Flying Squirrels - Eastern League. 259 Raynel Espinal, RHP. 107 Richmond Flying Squirrels - Eastern League. 261 Richmond Flying Squirrels - Eastern League. 262 Gray Fenter, RHP. 112 San Jose Giants - California League. 263 Wilmer Flores, IF. 113 AZL Giants Black - AZL Rookie League (Rookie). 264 Arquimedes Gamboa, IF. 117 AZL Giants Black - AZL Rookie League (Rookie). 265 Jarlín García, LHP. 118 DSL Giants 1 - Dominican Summer League (Rookie). 266 Ricardo Genovés, C. 121 DSL Giants 2 - Dominican Summer League (Rookie). 267 Luis González, OF. 122 Draft & International Signings Norwith Gudiño, RHP. 123 Giants 2021 First-Year Player Draft. 268 Sean Hjelle, RHP. 124 Giants 2022 International Signings 268 Wei-Chieh Huang, RHP. 126 Jason Krizan, IF/OF. 131 Tommy La Stella, IF. 133 Dominic Leone, RHP. 137 Zack Littell, RHP. 140 Mauricio Llovera, RHP. 143  |                                |              |  |      |
| Steven Duggar, OF  |                                |              |  | .257 |
| Raynel Espinal, RHP         107         Richmond Flying Squirrels - Eastern League         .261           Thairo Estrada, IF/OF         109         Eugene Emeralds - Northwest League         .262           Gray Fenter, RHP         112         San Jose Giants - California League         .263           Wilmer Flores, IF         113         AZL Giants Black - AZL Rookie League (Rookie)         .264           Arquimedes Gamboa, IF         117         AZL Giants Orange - AZL Rookie League (Rookie)         .265           Jarlin García, LHP         118         DSL Giants 1 - Dominican Summer League (Rookie)         .266           Ricardo Genovés, C         121         DSL Giants 2 - Dominican Summer League (Rookie)         .267           Luis González, OF         122         Draft & International Signings           Norwith Gudiño, RHP         123         Giants 2021 First-Year Player Draft         .268           Sean Hjelle, RHP         124         Giants 2022 International Signings         .268           Wei-Chieh Huang, RHP         126         Giants First-Round Draft Pick History         .269           Jakob Junis, RHP         128         Minor League Players         .271           Jommic Leone, RHP         137         2022 Giants Minor League Players         .271           Jak Littell, RHP         140         <  |                                |              |  | 0.50 |
| Thairo Estrada, IF/OF         109         Eugene Emeralds - Northwest League         262           Gray Fenter, RHP         112         San Jose Giants - California League         263           Wilmer Flores, IF         113         AZL Giants Black - AZL Rookie League (Rookie)         264           Arquimedes Gamboa, IF         117         AZL Giants Orange - AZL Rookie League (Rookie)         265           Jarlín García, LHP         118         DSL Giants 1 - Dominican Summer League (Rookie)         266           Ricardo Genovés, C         121         DSL Giants 2 - Dominican Summer League (Rookie)         267           Luis González, OF         122         Draft & International Signings           Norwith Gudiño, RHP         123         Giants 2021 First-Year Player Draft         268           Sean Hjelle, RHP         124         Giants 2022 International Signings         228           Wei-Chieh Huang, RHP         126         Giants First-Round Draft Pick History         269           Jakob Junis, RHP         128         Minor League Players         2022 Giants Minor League Players         271           Jomminic Leone, RHP         137         Zack Littell, RHP         140           Mauricio Llovera, RHP         143  | Steven Duggar, OF              | 104          |  |      |
| Gray Fenter, RHP   |                                |              |  |      |
| Wilmer Flores, IF  |                                |              |  |      |
| Arquimedes Gamboa, IF. 117  Jarlín García, LHP   |                                |              |  |      |
| Jarlín García, LHP.         118         DSL Giants 1 - Dominican Summer League (Rookie) .266           Ricardo Genovés, C         121         DSL Giants 2 - Dominican Summer League (Rookie) .267           Luis González, OF         122         Draft & International Signings           Norwith Gudiño, RHP         123         Giants 2021 First-Year Player Draft         .268           Sean Hjelle, RHP         124         Giants 2022 International Signings         .268           Wei-Chieh Huang, RHP         126         Giants First-Round Draft Pick History         .269           Jakob Junis, RHP         128         Minor League Players         .271           Jason Krizan, IF/OF         131         2022 Giants Minor League Players         .271           Tommy La Stella, IF         133         2022 Giants Minor League Players         .271           Mauricio Llovera, RHP         140         140           Mauricio Llovera, RHP         143   |                                |              |  |      |
| Description  |                                |              |  |      |
| Luis González, OF       122       Draft & International Signings         Norwith Gudiño, RHP       123       Giants 2021 First-Year Player Draft       268         Sean Hjelle, RHP       124       Giants 2022 International Signings       268         Wei-Chieh Huang, RHP       126       Giants First-Round Draft Pick History       269         Jakob Junis, RHP       128       Minor League Players       2022 Giants Minor League Players       271         Tommy La Stella, IF       133       2022 Giants Minor League Players       271         Zack Littell, RHP       134       140         Mauricio Llovera, RHP       143  |                                |              |  |      |
| Norwith Gudiño, RHP         123         Giants 2021 First-Year Player Draft         268           Sean Hjelle, RHP         124         Giants 2022 International Signings         268           Wei-Chieh Huang, RHP         126         Giants First-Round Draft Pick History         269           Jakob Junis, RHP         128         Minor League Players         2022 Giants Minor League Players         271           Jason Krizan, IF/OF         131         2022 Giants Minor League Players         271           Tommy La Stella, IF         133         20 Jack Littell, RHP         140           Mauricio Llovera, RHP         143         143  |                                |              | _  | .207 |
| Sean Hjelle, RHP124Giants 2022 International Śignings268Wei-Chieh Huang, RHP126Giants First-Round Draft Pick History269Jakob Junis, RHP128Minor League PlayersJason Krizan, IF/OF1312022 Giants Minor League Players271Tommy La Stella, IF133Dominic Leone, RHP137Zack Littell, RHP140Mauricio Llovera, RHP143   |                                |              |  | 0/0  |
| Wei-Chieh Huang, RHP       126       Giants First-Round Draft Pick History       .269         Jakob Junis, RHP       128       Minor League Players       2202 Giants Minor League Players       .271         Tommy La Stella, IF       133       133       133       137       136       137       137       138       138       139       139       139       140       140       140       143 <td></td> <td></td> <td></td> <td></td>  |                                |              |  |      |
| Jakob Junis, RHP       128       Minor League Players         Jason Krizan, IF/0F       131       2022 Giants Minor League Players       .271         Tommy La Stella, IF       133       133         Dominic Leone, RHP       137       136         Zack Littell, RHP       140       143         Mauricio Llovera, RHP       143   | Sean Hjelle, KHP               | 124          |  |      |
| Jason Krizan, IF/OF       131       2022 Giants Minor League Players       .271         Tommy La Stella, IF       133         Dominic Leone, RHP       137         Zack Littell, RHP       140         Mauricio Llovera, RHP       143   |                                |              | ,  | .209 |
| Tommy La Stella, IF  |                                |              | Minor League Players   | 0.71 |
| Dominic Leone, RHP       137         Zack Littell, RHP       140         Mauricio Llovera, RHP       143   |                                |              | 2022 Giants Minor League Players   | .2/1 |
| Zack Littell, RHP       140         Mauricio Llovera, RHP       143  |                                |              |  |      |
| Mauricio Llovera, RHP143   |                                |              |  |      |
|  |                                |              |  |      |
|  |                                |              |  |      |

# TABLE OF CONTENTS —

| 2021 Year In Review  |     | All-Star History   |        |
|--|-----|--|--------|
| 2021 Year In Review  | 330 | 30th Major League Baseball All-Star Game   |        |
| 2021 Major League Standings  |     | 55th Major League Baseball All-Star Game   |        |
| 2021 National League Team Statistics                                     | 336 | 78th Major League Baseball All-Star Game   |        |
| 2021 Official Giants Batting & Pitching Statistics                       | 337 | Giants All-Star Game Selections  | 441    |
| 2021 Giants Single-Game Highs & Lows                                     | 338 | League Leaders   |        |
| 2021 Miscellaneous Season Info   |     | League Leaders, Notable Performances & Awards                                    | 442    |
| 2021 Day-by-Day  |     | Notable Recoreds   |        |
| 2021 Transactions  | 344 | Giants Home Run Records (1958-2021)  |        |
| 2022 Opponents   |     | Notable Streaks in Giants' History   |        |
| National League Directory  |     | Giants' Triple Plays Turned  |        |
| Arizona Diamondbacks (NL West)   | 350 | Giants' Hit Into Triple Play   | 454    |
| Atlanta Braves (NL East)   |     | Hall of Fame   | , , ,  |
| Chicago Cubs (NL Central)  |     | Giants In The Hall of Fame   |        |
| Colorado Rockies (NL West)   |     | New York Giants In The Hall of Fame  |        |
| Los Angeles Dodgers (NL West)  |     | National Baseball Hall of Fame & Museum  |        |
| Miami Marlins (NL East)  |     | Retired Uniform Numbers<br>Special Recognition                                   |        |
| Milwaukee Brewers (NL Central)   | 361 | Giants Wall of Fame  |        |
| New York Mets (NL East)  | 362 | All-Time Roster  | 404    |
| Philadelphia Phillies (NL East)  | 364 | San Francisco Giants All-Time Uniform Numbers                                    | /. 4 E |
| Pittsburgh Pirates (NL Central)  |     | All-Time Playing Roster  |        |
| St. Louis Cardinals (NL Central)   |     | All Time reaying Noster  | 473    |
| San Diego Padres (NL West)   |     | Postseason History   |        |
| Washington Nationals (NL East)   | 3/2 | Giants Postseason History & Postseason Awards                                    | 484    |
| American League Directory  |     | All-Time Postseason Roster   | 485    |
| Baltimore Orioles (AL East)  |     | All-Time Postseason Results  |        |
| Boston Red Sox (AL East)   |     | All-Time Postseason Leaders  |        |
| Chicago White Sox (AL Central)   |     | All-Time World Series Leaders  | 514    |
| Cleveland Guardians (AL Central)   |     | All-Time League Championship Series Leaders                                      |        |
| Detroit Tigers (AL Central)  |     | All-Time League Division Series Leaders  |        |
| Kansas City Royals (AL Central)  |     | Franchise Postseason Records<br>Postseason Records & Miscellaneous Information . |        |
| Los Angeles Angels of Anaheim (AL West)                                  |     | Postseason Records & Miscellaneous information.                                  | 310    |
| Minnesota Twins (AL Central)   |     | Oracle Park  |        |
| New York Yankees (AL East)   |     | Giants Statue Dedications  | 527    |
| Oakland Athletics (AL West)  |     | Public Address Announcer   |        |
| Seattle Mariners (AL West)   | 387 | Dr. Renel Brooks-Moon  | 529    |
| Tampa Bay Rays (AL East)   | 388 | Oracle Park Ground Rules & Attendance Figures                                    | 529    |
| Texas Rangers (AL West)  |     | Splash Hits  |        |
| Toronto Blue Jays (AL East)  | 390 | Inside the Park & RH Batter Opposite Field HRs                                   |        |
| Giants History   |     | Giants' Inside the Park Home Runs at Oracle                                      |        |
| · · · · · · · · · · · · · · · · · · ·                                    |     | Opposing Inside the Park Home Runs at Oracle                                     |        |
| Giants Records Giants Franchise Year-By-Year Finishes                    | 302 | Giants Home Ballparks  |        |
| Giants vs. American League (1997-2021)                                   |     | Year-By-Year Attendance<br>Oracle Park Record Book                               |        |
| Giants Yearly Win-Loss Breakdown (1900-2021                              |     | Oracle Park Recurd Book  | 557    |
| Best Record – By Game  |     | Administration Bios  |        |
| Worst Record – By Game   | 397 | Administration Bios  | 542    |
| Giants Franchise Records (1883-2021)                                     |     | Other Information  |        |
| San Francisco Giants Records (1958-2021)                                 | 399 |  |        |
| Top Tens   |     | Spring Training  | F / O  |
| All-Time Batting and Pitching  | 402 | Scottsdale Stadium   |        |
| Single-Season Batting and Pitching                                       | 406 | 2022 Spring Training Schedule  |        |
| Rookie Batting and Pitching  |     | Spring Training History  |        |
| Career Fielding Leaders (1883-2021)                                      |     | Broadcast Information  |        |
| Single-Season Fielding Records (1883-2021)                               | 416 | San Francisco Giants Broadcast Information                                       |        |
| Yearly Team Totals   |     | Ford C. Frick Award Winners<br>San Francisco Giants Hispanic Marketing           |        |
| Yearly Team Batting Totals   |     | SFG Productions  |        |
| Yearly Team Pitching Totals  |     | 2021 Community Relations Highlights  |        |
| Month-By-Month Breakdown (1900-2021)                                     | 424 | Giants Media Information Staff   |        |
| Team Leaders   |     | Schedule   |        |
| Giants Yearly Batting Leaders (1900-2021)                                |     | 2022 Regular Season Schedule   | 574    |
| Giants Yearly Pitching Leaders (1900-2021)                               | 430 | gatar occoon concurrent  | 4      |
| SF Giants Opening Day Information  | /2/ |  |        |
| San Francisco Giants Opening Day Info<br>Opening Day Lineups (1958-2021) | 434 |  |        |
| opening Day Lineups (1958-2021)  | 435 |  |        |

SFGIANTS.COM

# NOTABLE HISTORICAL STATS INDEX -

| A San Francisco Giant Last Achieved44      | 4.      |
|--|---------|
| Home Run History                           |         |
| Grand Slams for First Career HR            | 4 4 4 4 |
| Notable Hitting Records in Giants' History |         |
| Giants Cycles (24 total, 10 in SF era)44   | 4       |
| Most RBI in Giants debut since 1920 44     |         |
| 20+ Game Hitting Streaks, All-Time 45      | 5       |
| On-Base Streaks, All-Time                  |         |

| leam Streaks Information                    |       |
|---|-------|
| Notable Win/Loss Streaks in Giants' History | . 451 |
| Best/Worst Homestands and Road Trips        | . 452 |
| No-Hitter Information                       |       |
| No-Hitters Thrown by Giants (17)            | . 453 |
| No-Hitters Against Giants (16)              | . 453 |
| Miscellaneous Information                   |       |
| Triple Play & Miscellaneous Information     | . 454 |
| Milestone Victories                         | . 454 |
| Giants Rainouts                             | . 454 |
| Longest Game Time Information               | . 455 |
|   |       |



# San Francisco Giants

Oracle Park

24 Willie Mays Plaza, San Francisco, CA 94107 (415) 972-2000 • sfgiants.com • sfgigantes.com

# San Francisco Baseball Associates LLC

Chairman: Greg Johnson Vice Chairman: Rob Dean

# **Principal Partners**

| Arctos Sports Partners | Trina Dean          |
|------------------------|---------------------|
| Larry Baer             | George Drysdale     |
| Aneel Bhusri           | Daniel Geller Trust |
| Alex Byer              | Philip Halperin     |
| Philip Byer            | Tori Humphrey       |
| William Chang          | David Jenkins       |

| Lawrence Nibbi   |
|------------------|
| Nancy Olsen      |
| Arthur Rock      |
| Daniel Scheinman |
| David Schnell    |
| John Scully      |
|                  |

# Scott Seligman Robert L. Sockolov Jed Walentas David S. Wolff Paul Wythes, Jr. Jerry Yang

# **Executive Office**

| President & Chief Executive Officer<br>Executive Vice President<br>Senior Executive Advisor | Brian Sabean               |
|---|----------------------------|
| Special Assistant   | Willie Mays<br>Barry Bonds |
| Special Advisor   | Will Clark                 |

| Administrative Assistant                                     | Atyssa Ramont       |
|--|---------------------|
| Baseball Operations  |                     |
| President of Baseball Operations                             | Farhan Zaidi        |
| General Manager  |                     |
| Senior Advisor to the President of Baseball Operations       |                     |
| Senior Advisor to the President of Baseball Operations       | John Barr           |
| Vice President & Assistant General Manager                   | Jeremy Shelley      |
| Vice President, Baseball Resources & Development             | Yeshayah Goldfarb   |
| Vice President, Player Performance & Wellness                | Colin Cahill        |
| Vice President, Pro Scouting                                 | Zack Minasian       |
| Vice President, Baseball Analytics                           |                     |
| Senior Director, Amateur Scouting                            |                     |
| Senior Director, International Scouting                      | Joe Salermo         |
| Senior Director, Player Development                          |                     |
| Special Assistant, Scouting                                  | Craig Weissmann     |
| Special Assistant to Baseball Operations                     | Felipe Alou         |
| Special Assistant to Baseball Operations                     | Ron Wotus           |
| Special Assistant to Baseball Operations                     | Sam Geaney          |
| Executive Assistant, Baseball Operations & Administration    |                     |
| Director, Player Personnel Administration                    | Clara Ho-Frawley    |
| Director, International Operations & Baseball Administration | Jose Bonilla        |
| Director, Mental Health and Wellness, and EAP                |                     |
| Director, International Scouting                             |                     |
| Director, Software Engineering, Baseball Systems             |                     |
| Director, Baseball Analytics                                 |                     |
| Assistant Director, Player Development - Education           | Laura Nunez         |
| Manager, Minor League Operations                             |                     |
| Manager, Baseball Video Systems                              |                     |
| Manager, Dominican Republic Academy Operations               | Francis Mieses      |
| Senior Data Scientist  |                     |
| Data Scientist   |                     |
| Baseball Operations Analyst                                  |                     |
| Baseball Operations Analyst                                  |                     |
| Baseball Operations Analyst                                  |                     |
| Baseball Operations Associate Analyst                        |                     |
| Staff Software Engineer, Baseball Systems                    |                     |
| Senior Software Engineer, Baseball Systems                   | Neviii Deggetiiiali |
| Jenior Jortware Engineer, basebatt Systems                   | Alex Case           |

# DIRECTORY

| Cariar Cafturara Fraincas Basaball Customa  |   |                 |
|---|---|-----------------|
| Senior Software Engineer, Baseball Systems<br>Software Engineer, Baseball Systems |   |                 |
| Software Engineer, Baseball Systems   |   |                 |
| Software Engineer, Baseball Systems   |   | Krystine Xie    |
| Software Engineer, Baseball Systems   |   | Matt Fong       |
| Performance Research Scientist  |   | Matt Chan       |
| Performance Science Analyst   |   |                 |
| Biomechanist  |   |                 |
| Coordinator, Baseball Video Systems   |   |                 |
| Coordinator, Amateur Scouting<br>Coordinator, International Operations            |   | Loan Cuoyas     |
| Coordinator, Minor League Operations  |   | lake Koch       |
| Coordinator, Minor League Video & Technology                                      |   | Nick Horner     |
| Assistant, Baseball Operations  |   |                 |
| Assistant, Baseball Operations  |   | Eleanor Martin  |
| Assistant, Performance Science  |   |                 |
| Baseball Operations Fellow  |   |                 |
| Associate, Baseball Operations  |   | Roland Chandler |
| Associate, Baseball Video Systems   |   | Alec Rainsford  |
| Major League Staff  |   |                 |
| ManagerGabe Kapler  | Bullpen Coach                               |                 |
| Bench Coach   | Quality Assurance Coach                     |                 |
| Director of PitchingBrian Bannister   | Assistant Coach                             |                 |
| Pitching Coach  | Assistant Coach<br>Director, Video Coaching |                 |
| Hitting CoachJustin Viele   | Video Coaching Assistant                    |                 |
| Director of Hitting/ML Asst. Hitting Coach Dustin Lind                            | Bullpen Catcher                             |                 |
| Assistant Hitting CoachPedro Guerrero   | Bullpen Catcher                             |                 |
| Third Base CoachMark Hallberg   | Batting Practice Pitcher                    |                 |
| First Base CoachAntoan Richardson   |   |                 |
| Medical & Training Staff  |   |                 |
| Senior Director of Athletic Training  |   |                 |
| Head Team Physician   |   |                 |
| Head Team Orthopedist   |   |                 |
| Team Physician  |   |                 |
| Team Physician  |   |                 |
| Team Orthopedist  |   |                 |
| Head Athletic Trainer   |   |                 |
| Physical TherapistAssistant Athletic Trainer                                      |   |                 |
| Strength & Conditioning Coach   |   |                 |
| Assistant Strength & Conditioning Coach/Sport Science                             |   |                 |
| Director of Performance Nutrition   |   |                 |
| Executive Performance Chef  |   |                 |
| Home Clubhouse Sous Chef  |   |                 |
| Coordinator of Medical Administration   |   | Chrissy Yuen    |
| Massage Therapist   |   | Hiroki Sato     |
| Medical Review Analyst  |   | Eric Ortega     |
| Medical Consultants   |   |                 |
| PodiatryLarry Oloff, D.P.M.   | Hand Surgeon                                |                 |
| Ophthalmology   | Dentist                                     |                 |
| Chiropractor Michael Gazdar, D.C. Dermatology Dan Wall, M.D.                      | Internal Medicine<br>Orthopedist            |                 |
| Major Laggue Clubbouse Operations   | •   |                 |
| Major League Clubhouse Operations Senior Director, Team Operations                |   | A ha Silvastri  |
| Senior Advisor, Home Clubhouse  |   |                 |
| Senior Manager, Home Clubhouse & Major League Equ                                 | ipment                                      | Brad Grems      |
| Manager, Team Travel  |   |                 |
| Manager, Visiting Clubhouse   |   |                 |
| Coordinator, Umpire Room & Home Clubhouse   |   | Brandon Evans   |
| Coordinator, Visiting Clubhouse Food Services                                     |   | Mark Sagrafena  |
| Coordinator, Player & Family Services   |   | Jeff Wallace    |
|   |   |                 |

# **Communications & Community Relations**

| Executive Assistant to the Senior Vice President, Communications & Community Relations   | Shana Daum<br>Lyz Socha  |
|--|--|
| Media Relations  | ,  |
| Vice President, Media Relations  | Matt Chisholm  |
| Senior Director, Broadcast Communications & Media Operations   | Maria Jacinto  |
| Senior Manager, Hispanic Communications & Marketing  | Erwin Higueros   |
| Manager, Media Relations   | Megan Brown  |
| Manager, Baseball Information  |  |
| Consultant, Media & Communications   |  |
| Director, Player, Alumni & Community Relations   |  |
| Business & Internal Communications   |  |
| Senior Director, Business & Internal Communications  |  |
| Community Relations  |  |
| Senior Manager, Community Relations  | Tess Oliphant  |
| Manager, Community & Family Programs   | Bertha Fajardo   |
| Community Ambassadors  |  |
| Community Ambassador   | Orlando Cepeda   |
| Community Ambassador   |  |
| Community Ambassador   | Jeffrey Leonard  |
| External Affairs   |  |
| Vice President, External Affairs   |  |
| Senior Coordinator, External Affairs   | Jen San Juan   |
| Giants Community Fund  |  |
| Executive Director   |  |
| Deputy Director  |  |
| Program Director   |  |
| Program Senior Manager   |  |
| Accounting Manager   |  |
| Program Manager, AmeriCorps  |  |
| Program Manager  |  |
| Senior Coordinator, Communications Senior Coordinator, Development Strategy  |  |
| Fundraising and Events Coordinator   | Stephanie Klunk  |
| Program Coordinator  | Caylee Johnston  |
| Partnerships & Business Development  |  |
| Senior Vice President & Chief Business Development Officer<br>Executive Assistant, Partnerships & Business Development                       |  |
| Manager, Partnership Insights & Strategy   | Randy Wells  |
| Director, Partnerships & Media Sales   | Jessica Santamaria   |
| Partnership Marketing Manager, Partnership Sales   |  |
| Partnership Marketing Manager, Partnership Sales<br>Partnership Marketing Manager, Partnership Sales   | Kalen Bigger   |
| Partnership Marketing Manager, Partnership Sales   |  |
| Senior Director, Partnership Activation  |  |
| Account Manager, Partnership Activation  | Jillian Luchsinger   |
| Account Manager, Partnership Activation  |  |
| Senior Account Coordinator, Partnership Activation   | Laura Murphy<br>Cresmer Worthington  |
|  | , and the second |
| ousiness uperations  |  |
| Business Operations  | Mario Alinto   |
| Eusiness Uperations  Executive Vice President, Business Operations  Executive Assistant to the Executive Vice President, Business Operations |  |
| Executive Vice President, Business Operations  |  |

# **Ticket Sales/Client Relations**

| Ticket Sales/Client Relations                                      |                      |
|--|----------------------|
| Vice President, Ticket & Premium Revenue                           | Jeff Tucker          |
| Senior Director, Ticket Sales & Premium Seating                    | Matt Peterson        |
| Director, Season Ticket Sales                                      | Craig Solomon        |
| Director, Ticket Sales Operations & Strategy                       |                      |
| Director, Season Membership Sales                                  | Brian Eck            |
| Manager, Groups & Hospitality                                      | Matthew Furtado      |
| Senior Manager, Season Ticket Memberships & Special Projects       | Margo Malone         |
| Manager, Season Ticket Memberships                                 | Cindv Hernandez      |
| Manager, Season Ticket Memberships & Spring Training               | Greg Marinec         |
| Senior Director, Luxury Suites & Premium Memberships               | Lindsay Campbell     |
| Manager, Luxury Suites & Premium Services                          |                      |
| Manager, Cloud Club  |                      |
| Senior Manager, Premium Seating Memberships                        | Great Collier        |
| Account Executive, Premium Seating Memberships                     | Javier Padilla       |
|  |                      |
| Ticket Operations & Services                                       |                      |
| Senior Director, Ticket Operations & Services                      |                      |
| Senior Manager, Ticket Services<br>Senior Manager, Ticket Strategy |                      |
| Senior Manager, Ticket Operations & Accounting                     |                      |
| Senior Coordinator, Ticket Processing                              |                      |
| Coordinator, Ticket Operations                                     |                      |
| Customer Service   |                      |
| Manager, Customer Service Specialist                               | Monica Franco        |
| Specialist, Customer Service                                       | Michelle Falvey      |
| Specialist, Customer Service                                       |                      |
| Produce Academy  |                      |
| Business Analytics Vice President, Business Analytics              | Doday Kanlik         |
|  |                      |
| Director, Business Analytics                                       |                      |
| Director, Research & CRM Strategy<br>Senior Business Analyst       |                      |
| ,  | onetsea motie        |
| Marketing & Events   |                      |
| Director, Marketing & Advertising                                  | Travis LoDolce       |
| Digital Marketing Manager  |                      |
| Senior Director, Promotions & Special Events                       | Faham Zakariaei      |
| Content & Entertainment  |                      |
| Vice President, Content & Entertainment                            | Paul Hodges III      |
| SFG Productions  |                      |
| Senior Director, Executive Producer                                |                      |
| Senior Producer  |                      |
| Video Producer   | Karen Cérda-Segura   |
| YouTube Producer & Host  | Amv Gutierrez        |
| Senior Video Editor/Producer                                       | Kevin Hinh           |
| Senior Cinematographer   |                      |
| Cinematographer/Editor   |                      |
| Live Experience & Entertainment                                    |                      |
| Senior Director, Live Experience & Entertainment                   | Marco Nicola         |
| Manager, Live Experience & Entertainment                           | Amanda Suzuki        |
| Graphic Coordinator  | Jordan Perkins-Lewis |
| Oracle Park Public Address Announcer                               |                      |
| Mascot Program Coordinator   | Joel Zimei           |
| Design Studio  |                      |
| Senior Director, Design Studio                                     | Brian Bisio          |
| Senior Graphic Designer  | Wayland Chew         |
| Graphic Designer   | Jessica Siao         |
|  |                      |

# DIRECTORY

| Photography Manager   | Suzanna Mitchel |
|---|-----------------|
| Staff Photographer  |                 |
| Media Systems & Workflow  |                 |
| Director, Media Systems & Workflow  |                 |
| Andreas   |                 |
|   |                 |
| Director of Archives  | MISSY MIKULECK  |
| Brand Development & Digital Media   |                 |
| Vice President, Brand Development & Digital Media   | Bryan Srabia    |
| Social Media  |                 |
| Social Media, Senior Manager<br>Social Media, Senior Coordinator<br>Social Media, Coordinator             | Chris Bowerso   |
| ,   | Пачіз па        |
| Retail  | 0 : W           |
| Director of Retail & Authentication   | Gavin Werne     |
| dministration   |                 |
| ecutive Vice President, Administration  |                 |
| ecutive Assistant to the Executive Vice President, Administrationnior Managing Director, Special Projects |                 |
|   |                 |
| Ballpark Operations   |                 |
| Senior Vice President & Chief Venue Officer, Oracle Park  | Jorge Costa     |
| Vice President & General Manager, Oracle Park   |                 |
| Vice President, Security  |                 |
| Vice President, Guest Services  |                 |
| Senior Director, Ballpark Logistics   | Stan Sprinkle   |
| Supervisor, Ballpark Operations   |                 |
| Director, Maintenance   |                 |
| Director of Field Operations  |                 |
| Senior Manager of Field Operations  |                 |
| Manager, Guest Services   |                 |
| Senior Systems Manager  |                 |
| Project Manager   |                 |
| Systems Coordinator   |                 |
| Systems Coordinator   |                 |
| Mail & Shipping Manager   | Juan Nuñe       |
| Mail Room Coordinator   | Jamal Hodge     |
| Giants Enterprises  |                 |
| President   |                 |
| Executive Assistant to the President  | Susie Levi      |
| Vice President  |                 |
| Club Experience Manager   |                 |
| Sales ManagerSales & Business Development Manager   | Chris Koani     |
| Event Strategy & Services   | om is notin     |
| Senior Vice President, Event Strategy & Services  | Sara Grau       |
| Director of Event Strategy & Services   |                 |
| Director of Event Strategy & Services   |                 |
| Director of Event Strategy & Services   | Brad Hanse      |
| Director of Public Space & Programming  |                 |
| Director of Transportation  |                 |
| Senior Event Manager  |                 |
| Event Manager   |                 |
| Event Manager   |                 |
| Workplace Experience Manager  | Dahara Mila     |

# **Human Resources**

| Senior Vice President & Chief People Officer   |  |
|--|--|
| Director, Benefits & Wellness  | Nicola Rivette   |
| Senior Human Resources Business Partner  | Samantha Santan  |
| Senior Human Resources Manager   |  |
| Human Resources Manager  |  |
| People Operations & Systems Manager  |  |
| Senior Benefits Specialist   |  |
| Finance  |  |
| Senior Vice President & Chief Financial Officer  |  |
| Executive Assistant to the CFO & Giants Building Office Manager  |  |
| /ice President, Finance  |  |
| Director of Procurement  |  |
| Senior Manager, Purchasing   | Antonia Lope   |
| Accounting   |  |
| Assistant Controller   | Erik Mattia  |
| Director of FP&A   |  |
| Director of Accounting   |  |
| Senior Payroll Manager   |  |
| Senior Payroll Manager   |  |
| Manager - FP&A   |  |
| Senior Accountant  |  |
| Accounts Payable   |  |
| Staff Accountant   |  |
| Staff Accountant   |  |
| Staff Accountant   |  |
| Ticket Accounting Analyst  |  |
|  |  |
| Information Technology   |  |
| Information Technology Senior Vice President & Chief Information Officer   | Bill Schlough  |
| Senior Vice President & Chief Information Officer  | · ·  |
| Senior Vice President & Chief Information Officer  |  |
| Senior Vice President & Chief Information Officer  Technical Services  Vice President, Information Technology  | Ken Logal  |
| Senior Vice President & Chief Information Officer  | Ken Logai  |
| Senior Vice President & Chief Information Officer  Technical Services  Vice President, Information Technology  Director, Telecommunications & Special Projects  Senior IT Project Manager  | Ken Logai<br>Lena Boswel<br>Nancy Garci  |
| Technical Services Vice President & Chief Information Officer  | Ken Logal<br>Lena Boswel<br>Nancy Garci<br>Kevin Ken   |
| Senior Vice President & Chief Information Officer  Technical Services  Vice President, Information Technology  Director, Telecommunications & Special Projects  Senior IT Project Manager  | Ken Logal Lena Boswel Nancy Garci<br>Kevin Ken<br>Mike Domingue  |
| Technical Services Vice President & Chief Information Officer Vice President, Information Technology  Director, Telecommunications & Special Projects Senior IT Project Manager IT Project Manager IT Helpdesk Manager   | Ken Loga Lena Boswel Nancy Garci Kevin Ken Mike Domingue Andrew Tolentin   |
| Technical Services Vice President & Chief Information Officer Vice President, Information Technology Director, Telecommunications & Special Projects Senior IT Project Manager IT Project Manager IT Helpdesk Manager Helpdesk Administrator   | Ken Loga<br>Lena Boswel<br>Nancy Garci<br>Kevin Ken<br>Mike Domingue<br>Andrew Tolentin  |
| Technical Services Vice President, Information Officer Director, Telecommunications & Special Projects Senior IT Project Manager IT Project Manager IT Helpdesk Manager Helpdesk Administrator  Network Operations Director, Network Operations Senior Network Engineer  | Ken Loga Lena Boswel Nancy Garci Kevin Ken Mike Domingue Andrew Tolentin  Jackson Wa Craig Brya  |
| Technical Services Vice President, Information Officer Director, Telecommunications & Special Projects Senior IT Project Manager. IT Project Manager. IT Helpdesk Manager Helpdesk Administrator.  Network Operations Director, Network Operations Senior Network Engineer. Network Administrator  | Ken Logai Lena Boswel Nancy Garci. Kevin Ken Mike Domingue Andrew Tolentin  Jackson Wai Craig Bryai  |
| Technical Services Vice President, Information Officer Director, Telecommunications & Special Projects Senior IT Project Manager IT Project Manager IT Helpdesk Manager Helpdesk Administrator  Network Operations Director, Network Operations Senior Network Engineer  | Ken Loga Lena Boswel Nancy Garci Kevin Ken Mike Domingue Andrew Tolentin  Jackson Wa Craig Brya  |
| Technical Services Vice President, Information Officer Director, Telecommunications & Special Projects Senior IT Project Manager. IT Project Manager. IT Helpdesk Manager Helpdesk Administrator.  Network Operations Director, Network Operations Senior Network Engineer. Network Administrator  | Ken Loga Lena Boswel Nancy Garci Kevin Ken Mike Domingue Andrew Tolentin  Jackson Wa Craig Brya Marcus McMilli Christian Quac  |
| Technical Services Vice President, Information Technology Director, Telecommunications & Special Projects Senior IT Project Manager IT Project Manager IT Helpdesk Manager Helpdesk Administrator  Network Operations Director, Network Operations Senior Network Engineer Network Administrator Junior Systems Administrator  Software Engineering Senior Director, Software Engineering  | Ken Loga Lena Boswei Nancy Garus Kevin Ken Mike Domingue Andrew Tolentin  Jackson Wa Craig Brya Marcus McMilli Christian Quac  |
| Technical Services Vice President, Information Technology Director, Telecommunications & Special Projects Senior IT Project Manager IT Project Manager IT Helpdesk Manager Helpdesk Administrator  Network Operations Director, Network Operations Senior Network Engineer Network Administrator Junior Systems Administrator  Software Engineering Senior Director, Software Engineering Senior Software Engineer, Enterprise Systems   | Ken Logar Lena Boswel Nancy Garcic Kevin Ken Mike Domingue Andrew Tolenting Jackson War Craig Bryar Marcus McMillir Christian Quach  |
| Technical Services Vice President, Information Technology Director, Telecommunications & Special Projects Senior IT Project Manager IT Project Manager IT Helpdesk Manager Helpdesk Administrator  Network Operations Director, Network Operations Senior Network Engineer Network Administrator Junior Systems Administrator  Software Engineering Senior Director, Software Engineering  | Ken Logar Lena Boswel Nancy Garcic Kevin Ken Mike Domingue Andrew Tolenting Jackson War Craig Bryar Marcus McMillir Christian Quach  |
| Technical Services Vice President, Information Technology Director, Telecommunications & Special Projects Senior IT Project Manager. IT Project Manager IT Helpdesk Manager Helpdesk Administrator.  Network Operations Director, Network Operations Senior Network Engineer Network Administrator Junior Systems Administrator.  Software Engineering Senior Director, Software Engineering. Senior Software Engineer, Enterprise Systems.  | Ken Logal Lena Boswel Nancy Garci. Kevin Kevin Mike Domingue Andrew Tolentin  Jackson Wal Craig Bryal Marcus McMilli Christian Quacl   |
| Technical Services Vice President, Information Technology Director, Telecommunications & Special Projects Senior IT Project Manager. IT Project Manager IT Helpdesk Manager Helpdesk Administrator.  Network Operations Director, Network Operations. Senior Network Engineer. Network Administrator Junior Systems Administrator.  Software Engineering Senior Director, Software Engineering. Senior Software Engineer, Enterprise Systems. Software Engineer, Business Systems  A/V Operations  Ballpark A/V Technician.  | Ken Loga Lena Boswei Nancy Garci Kevin Ken Mike Domingue Andrew Tolentin  Jackson Wa Craig Brya Marcus McMilli Christian Quac  Dan Quil David Fujit Nate Tsan  |
| Technical Services Vice President, Information Technology Director, Telecommunications & Special Projects Senior IT Project Manager IT Project Manager IT Helpdesk Manager Helpdesk Administrator  Network Operations Director, Network Operations Senior Network Engineer Network Administrator Junior Systems Administrator  Software Engineering Senior Director, Software Engineering Senior Software Engineer, Enterprise Systems Software Engineer, Business Systems  A/V Operations   | Ken Logai Lena Boswel Nancy Garci Kevin Ken Mike Domingue Andrew Tolentini Jackson Wai Craig Bryai Marcus McMilli Christian Quacl David Fujiti Nate Tsani  |
| Technical Services Vice President, Information Technology Director, Telecommunications & Special Projects Senior IT Project Manager IT Project Manager IT Helpdesk Manager Helpdesk Administrator  Network Operations Director, Network Operations Senior Network Engineer Network Administrator Junior Systems Administrator  Software Engineering Senior Director, Software Engineering Senior Software Engineer, Enterprise Systems Software Engineer, Business Systems  A/V Operations  Ballpark A/V Technician Ballpark A/V Technician  | Ken Loga Lena Boswei Nancy Garci Kevin Ken Mike Domingue Andrew Tolentin  Jackson Wa Craig Brya Marcus McMilli Christian Quac  Dan Quil David Fujit Nate Tsan  |
| Technical Services Vice President, Information Technology Director, Telecommunications & Special Projects Senior IT Project Manager IT Project Manager IT Helpdesk Manager Helpdesk Administrator  Network Operations  Director, Network Operations. Senior Network Engineer Network Administrator  Software Engineering Senior Director, Software Engineering Senior Software Engineer, Enterprise Systems Software Engineer, Business Systems  A/V Operations  Ballpark A/V Technician Ballpark A/V Technician Ballpark A/V Technician Ballpark A/V Technician   | Ken Loga Lena Boswel Nancy Garci Kevin Ken Mike Domingue Andrew Tolentin  Jackson Wa Craig Brya Marcus McMilli Christian Quac  Dan Quil David Fujit Nate Tsan  Alex Ganno  |
| Technical Services Vice President, Information Technology Director, Telecommunications & Special Projects Senior IT Project Manager IT Project Manager IT Helpdesk Manager Helpdesk Administrator  Network Operations Director, Network Operations. Senior Network Engineer Network Administrator Junior Systems Administrator  Software Engineering Senior Director, Software Engineering Senior Software Engineer, Enterprise Systems Software Engineer, Business Systems  A/V Operations Ballpark A/V Technician Ballpark A/V Technician Ballpark A/V Technician Ballpark A/V Technician Legal & Government Relations  Executive Vice President & Chief Legal Officer   | Ken Loga Lena Boswel Nancy Garci Kevin Ken Mike Domingue Andrew Tolentin  Jackson Wa Craig Brya Marcus McMilli Christian Quac  Dan Quil David Fujit Nate Tsan  Alex Ganno Jon Riller   |
| Technical Services Vice President, Information Technology Director, Telecommunications & Special Projects Senior IT Project Manager IT Project Manager IT Helpdesk Manager Helpdesk Administrator  Network Operations Director, Network Operations. Senior Network Engineer Network Administrator Junior Systems Administrator  Software Engineering Senior Director, Software Engineering Senior Software Engineer, Enterprise Systems Software Engineer, Business Systems  A/V Operations  Ballpark A/V Technician Ballpark A/V Technician Ballpark A Government Relations  Executive Vice President & Chief Legal Officer Senior Vice President & General Counsel   | Ken Loga Lena Boswel Nancy Garci Kevin Ken Mike Domingue Andrew Tolentin  Jackson Wa Craig Brya Marcus McMilli Christian Quac  Dani Quil David Fujit Nate Tsan  Alex Ganno Jon Riller  Jack F. Bai Amy Tova                                  |
| Technical Services Vice President, Information Technology Director, Telecommunications & Special Projects Senior IT Project Manager IT Project Manager IT Helpdesk Manager Helpdesk Administrator  Network Operations Director, Network Operations Senior Network Engineer Network Administrator Junior Systems Administrator  Software Engineering Senior Director, Software Engineering Senior Software Engineer, Enterprise Systems Software Engineer, Business Systems A/V Operations  Ballpark A/V Technician Ballpark A/V Technician Ballpark A/V Technician Ballpark Government Relations  Executive Vice President & Chief Legal Officer Senior Vice President & General Counsel Associate General Counsel | Ken Loga Lena Boswel Nancy Garci Kevin Ken Mike Domingue Andrew Tolentin  Jackson Wa Craig Brya Marcus McMilli Christian Quac  David Fujit Nate Tsan  Alex Ganno Jon Riller  Jack F. Bai Amy Tova  Matthew Valde                             |
| Technical Services Vice President, Information Technology  | Ken Logal Lena Boswel Nancy Garci Kevin Ken Mike Domingue Andrew Tolentine  Jackson Wan Craig Bryan Marcus McMillin Christian Quach David Fujiti Nate Tsane  Alex Gannon Jon Rillers  Jack F. Bai Amy Tova  Matthew Valde Joelle Jouvet Hick |

# Strategy & Real Estate Development

| Vice President, Development | Julian Pancoast |
|-----------------------------|-----------------|
| Director, Development       | Iowayna Peña    |
| Financial Analyst           | Chris Paik      |
| Administrative Assistant    | Alyssa Ramont   |



# **Diversity, Equity & Inclusion Council**

Nicole Catchatoorian Anica Chavez Lindsay Campbell Shana Daum - Co Chair Paul Hodges Clara Ho

Lan Huynh Lee - Chief of Staff

Andrew Jefferson Vince Limtiaco Travis LoDolce Alexis Lustbader Margo Malone Roscoe Mapos - Co-Chair

Rebecca Miles

Iman Rodney Kelsey Rothhouse Samantha Santana Amy Tovar Matt Valdez Jackson Wan

# **Employee Resource Groups**

# Momentum

Momentum, the women's network of the San Francisco Giants, is an Employee Resource Group dedicated to moving women forward. As the first and largest ERG, Momentum empowers women to develop their leadership skills, pursue guidance and connect on a personal and professional level at the Giants.

Leadership: Chrissy Camilleri, Lyz Socha, Amy Tovar

# Black Excellence

Black Excellence, the professional network of Black employees of the San Francisco Giants, is dedicated to building equity and inclusiveness to change the trajectory of diversity within the Giants organization. Leveraging our collective expertise, we work to build a stronger work culture and more successful team for the future.

Leadership: Roscoe Mapps

# Corazón Gigante

Corazon Gigante is committed to promoting the San Francisco Giants Mission to enrich the Giants Familia by fostering education and collaboration, supporting an inclusive environment and celebrating cultura with the extended Latino/Hispanic community.

Leadership: Antonia Lopez, Francis Mieses, Samantha Santana, Jose Martín

# Families with Special Needs

Families with Special Needs at the San Francisco Giants strives to create community among current and prospective parents (or families) of people with special needs. We come together for community, learn from one another, share resources, create connections and host events tailored to the needs of the members.

Leadership: Antonia Lopez, Rebecca Miles, Joey Nevin

# Asian Pacific Alliance

 $As ian \ Pacific \ Alliance \ at the \ San \ Francisco \ Giants \ provides \ an inclusive \ space \ to \ advocate \ for \ the \ diverse \ needs \ of \ Giants \ employees. \ We \ will \ support, \ empower \ and \ promote \ APA \ cultural \ and \ social \ awareness.$ 

Leadership: Vince Limtiaco

# Giants LGBTQ+

Giants LGBTQ+ provides an inclusive space to advocate for the needs of LGBTQ+ colleagues at the San Francisco Giants, and together empower and promote social awareness.

Leadership: Leslie Lee, Roscoe Mapps



# SAN FRANCISCO GIANTS MISSION STATEMENT

The San Francisco Giants are dedicated to enriching **our community** through innovation and excellence on and off the field

# THE STITUTE OF THE STATE OF THE

# **AVAILABLE APRIL 5**

**AVAILABLE ON** 



XBOX SERIES X |S XBOX ONE

SWITCH



Search for more detailed rating summaries at esrb.org

In-Game Purchases (Includes Random Items)
Users Interact







©2022 Sony Interactive Entertainment LLC. "PlayStation Family Mark", "PlayStation", "PS5 logo", and "PS4 logo" are registered trademarks or trademarks of Sony Interactive Entertainment Inc. MLB and MiLB trademarks and copyrights are used with permission of Major League Baseball. Visit MLB.com and MiLB.com. The Baseball Hall of Fame and Museum trademarks and copyrights are used with permission of the National Baseball Hall of Fame and Museum, Inc., as applicable. Visit the official website of the Hall of Fame at BaseballHall.org. Officially Licensed Product of MLB Players, Inc. MLBPA trademarks, copyrighted works and other intellectual property rights are owned and/or held by MLBPA and may not be used without the written consent of MLBPA or MLB Players, Inc. Visit MLBPLAYERS.com, the Players Choice on the web. Microsoft, the Xbox Sphere mark, the Series X logo, Series S logo, Series X logo, Xbox One, Xbox Series X, Xbox Series S, and Xbox Series X lare trademarks of the Microsoft group of companies. Nintendo Switch is a trademark of Nintendo.



# **EXECUTIVE BIOS**



14 Executive Bios



# Greg Johnson → Chairman

Greg Johnson is Chairman of the Board of Directors and Control Person of the San Francisco Giants. Along-time Giants fan, Mr. Johnson's family has been part of the team's ownership group since 1993.

Apart from his responsibilities with the Giants, Mr. Johnson is the Chairman of the Board and Director of Franklin Resources, Inc. [NYSE:BEN], a global investment management company with offices in 35 countries managing \$1.5 trillion in assets, and serves as the Executive Chairman of the company. During his over three decades with Franklin Templeton, Mr. Johnson has been instrumental in developing the company's overall strategic direction, executing on its strategy, and advancing Franklin Templeton's client-centric culture. Mr. Johnson was elected co-CEO of Franklin Resources in 2004 and served as the company's CEO beginning in 2005 until February 2020. In 2020, Mr. Johnson became Executive Chairman.

Mr. Johnson earned a B.S. in Accounting and Business Administration in 1983 from Washington and Lee University, and his Certified Public Accountant (CPA) certificate in 1985. He is a board member and past Chairman of the Investment Company Institute's Board of Governors. Mr. Johnson is a past Vice Chairman of the Mutual Fund Forum and a past Chairman of the Western district of the Securities Industry Association. He is a current board member of Jumpstart, an early literacy and education organization, and the San Francisco Symphony.

He also serves on the board of the US Olympic and Paralympics Foundation (USOPF).



# Rob Dean >>> Vice Chairman

Robert Dean, CFA, is the President and founder of Harmony Capital LLC, a private investment management company headquartered in Redwood City, CA. Harmony Capital, founded in 2007, provides investment advice, asset management, estate planning, and various other family office services to its clients, which include family limited partnerships, high net-worth individuals, and foundations. In addition to managing Harmony Capital, Dean is the managing member of Harmony Services LLC, which specializes in real estate development opportunities.

He serves on the Board of Trustees at the University of San Diego, in addition to serving on their Athletics Committee, Investment Committee and is the chair of the Finance Committee.

Dean is also a member of the San Francisco Baseball Associates LLC board of directors and serves on the MLB Pension Committee and the MLB Investment Committee.

Prior to starting Harmony Capital, Dean was a vice president and portfolio manager with Franklin Templeton Investments. He managed the Franklin Aggressive Growth Fund and specialized in equity research of the IT services, computer hardware, and data storage industries. He joined Franklin Templeton in 1995. Dean received his Bachelors of Business Administration from the University of San Diego in 1994.





# Larry Baer → President & Chief Executive Officer

A fourth generation San Franciscan, Larry Baer has gained a national reputation as one of professional sports' leading visionaries. Baer joined the team in 1992 as the Executive Vice President after he and Peter Magowan led the effort to assemble a new ownership group that kept the Giants in San Francisco. A limited partner and board member of the ownership group, Baer was named CEO on January 1, 2012. In his first year as president and CEO, the Giants won their second World Series Championship in three years. In 2014, the Giants won their third World Series title in five years. In 2021, the Giants won an all-time franchise record 107 games and the National League West title.

Baer is responsible for the overall day-to-day operations of the organization. Under his direction the Giants developed and constructed Oracle Park -- the first privately-financed Major League ballpark. Since opening in 2000, Oracle Park has been widely praised as one of the "best ballparks ever built." In 2008, Oracle Park was named Sports Business Journal's Sports Facility of the Year, and in 2011 the Giants received Sports Business Journal's Professional Sports Organization of the Year award. The Giants enjoyed a National League home record sellout streak of 530 games spanning six seasons from 2011 – 2016.

Baer also serves as a key strategist and negotiator of the club's major transactions. This includes the Barry Bonds signing in November 1992, the naming rights agreement with AT&T (then Pacific Bell) in 1996, the naming rights agreement with Oracle in 2019 and other strategic partnerships. He led the effort to host the 2007 All-Star Game in San Francisco and was the driving force behind the Giants partnership with Comcast to create the NBC Sports Bay Area regional sports network.

Baer also serves as Chairman and CEO of Giants Development Services, which currently has under construction Mission Rock – a new, mixed use urban neighborhood located on a 28-acre site across McCovey Cove from Oracle Park. Once completed, Mission Rock will include more than eight acres of parks and open space, 1,500 residential units, approximately 1.3 million square feet of office space (including the world headquarters of Visa, Inc.), a parking structure to serve ballpark and Mission Rock patrons, and 250,000 square feet of retail, restaurants, and public amenities.

In 2021, Baer helped launch and was named Co-Chair of "Advance SF"—a coalition of San Francisco CEO's and business leaders committed to addressing community needs made more acute during the pandemic. In January 2022, Baer joined the Advisory Board of the American Journalism Project, based in New York City.

Baer has served on numerous Major League Baseball Boards including Chairing the Strategic Planning Committee, the Business and Media Board and the International Committee. He is a member of the Board of Directors of the Bay Area Council, NBC Sports Bay Area and is a member of the Boys and Girls Clubs of America Pacific Region Board of Trustees. He is an immediate past governing board member of the United States Holocaust Memorial Council, appointed by President Barack Obama in 2016.

A graduate of UC Berkeley and Harvard Business School, Baer previously worked in the media industry for Westinghouse Broadcasting and CBS, Inc. At CBS, Baer was Special Assistant to Chairman Laurence Tisch. Baer has been the recipient of prestigious awards throughout his career with the Giants. In 2010, Baer was the named the "Person of the Year" by San Francisco Boys and Girls Clubs, and in 2012 he was honored as the Harvard Business School's "Alumnus of the Year." In 2014, Baer was honored by the University of California, Berkeley with its "Excellence in Achievement" award and received the Civic Leadership Award from the American Jewish Committee. Baer and his wife Pam Co-Chaired the Campaign To Rebuild San Francisco General Hospital which was successfully completed in 2016.

Baer and his wife, Pam, reside in San Francisco and have four children.



# Farhan Zaidi >>> President of Baseball Operations

Farhan Zaidi enters his fourth season as the President of Baseball Operations for the Giants, joining the organization on November 6, 2018. In his third season at the helm, the team clinched the NL West and the top record in Major League Baseball, finishing the year with a 107-55 record, the best regular season in franchise history - spanning 139 regular seasons of play - surpassing the 1904 New York Giants (106-47-5).

Among the moves that Zaidi and the front office made in 2021 were signing free agent starting pitchers Kevin Gausman (2021 All-Star), Anthony DeSclafani (13 wins) and Alex Wood (3.83 ERA); making key additions to the bullpen in Jake McGee (31 saves), Dominic Leone (1.51 ERA), Jose Alvarez (2.37 ERA) and Zack Littell (2.92 ERA); trading for four-time All-Star Kris Bryant at the trade deadline; and welcoming 2021 Willie Mac Award winner LaMonte Wade Jr. (18 homers, 56 RBI) to the organization in a trade with the Twins last February. Following the season, Zaidi was named MLB's 2021 Executive of the Year along with being named the MLB Executive of the Year by Baseball America. The organization also enjoyed success at the minor league level, with the Low-A San Jose Giants and the High-A Eugene Emeralds each winning their league championships.

In his second year with the Giants in 2020, the team finished one win away from their first playoff berth since 2016. The Giants posted the sixth-best winning percentage among all big-league teams from mid-August on and enjoyed strong campaigns from Zaidi acquisitions Alex Dickerson, Mauricio Dubón, Wilmer Flores, Darin Ruf, Donovan Solano, and Mike Yastrzemski on the offensive side and Jarlín García, Kevin Gausman, and Drew Smyly on the pitching staff.

In Zaidi's first season with the organization in 2019, the Giants won 77 games, a 4-game improvement over 2018, and the farm system had an overall win-loss record of 415-401 (.509), the 11th-best winning percentage of all organizations, a 15-place improvement from the 2018 ranking. Five of seven Giants' stateside affiliates reached the playoffs in 2019, with Sacramento winning the Triple-A National Championship.

Prior to joining the Giants, Zaidi spent four years as the Los Angeles Dodgers' General Manager, joining the club in November 2014. Working alongside President of Baseball Operations Andrew Friedman, Zaidi helped pilot the Dodgers to four consecutive division titles while advancing to the National League Championship Series from 2016-18, and the World Series from 2017-18. The Dodgers posted one of the best seasons in club history in 2017, when the team established a Los Angeles record with a MLB-best 104 wins and won the National League pennant, earning recognition from Baseball America as its Organization of the Year. Los Angeles posted the second-best winning percentage in all of baseball (.584, 379-270) during Zaidi's four-year stint.

Zaidi began his career with the Oakland A's, where he spent 10 seasons from 2005-2014. He began as a baseball operations analyst before being promoted to Director of Baseball Operations in 2009 and Assistant General Manager/Director of Baseball Operations in 2014. During Zaidi's tenure with the A's, the team reached the postseason four times, including three straight seasons from 2012-14.

Before entering baseball, Zaidi served as business development associate for Small World Media, the fantasy sports division of The Sporting News, and worked as a management consultant for the Boston Consulting Group. Zaidi earned his Bachelor of Science degree in Economics from Massachusetts Institute of Technology in 1998. While at MIT, he was named a Burchard Scholar and elected to Phi Beta Kappa. He completed his Ph.D in Economics from the University of California, Berkeley in 2011.





# Scott Harris → General Manager

Scott Harris is in his third season as the General Manager for the Giants, joining the organization on November 10, 2019. In his first two seasons as the GM, the Giants have posted the third-best winning percentage in MLB at .613 (136-86). Only the Dodgers (149-73, .671) and Rays (140-82, .631) have a higher mark in that span.

Harris is the ninth person to hold the title of General Manager for the Giants since the team moved to San Francisco in 1958, joining Chub Feeney (1947-1969), Horace Stoneham (1970-1975), Spec Richardson (1976-1981), Tom Haller (1981-1985), Al Rosen (1986-1992), Bob Quinn (1993-1996), Brian Sabean (1996-2015) and Bobby Evans (2015-2018).

Prior to joining the Giants, Harris spent seven years working in the Chicago Cubs' Baseball Operations department, most recently serving as Assistant General Manager. Under Cubs President Theo Epstein and GM Jed Hoyer, he assisted in all potential player acquisitions, contract and trade negotiations, and player evaluations while overseeing several departments including research and development and high performance.

During his stint in Chicago, the Cubs reached the postseason in four consecutive seasons from 2015-2018 and ended a 108-year World Series drought by beating the Cleveland Indians in 2016.

Harris started with the Cubs in 2012 as Director of Baseball Operations after serving two years at Major League Baseball as the league's Coordinator of Major League Operations. With Major League Baseball, he provided transaction support and analysis to all 30 clubs and worked on the First-Year Player Draft, the Rule 5 Draft, the World Baseball Classic and various industry studies within the league office. Harris also worked for the Washington Nationals in 2008 and the Cincinnati Reds in 2010.

A native of Redwood City, California, Harris attended Columbia Business School while working at Major League Baseball and later transferred to Northwestern's Kellogg School of Management to complete his MBA in 2015. He also graduated from UCLA in 2009 with a Bachelor's Degree in Economics and studied at the London School of Economics in 2007.



Outfielder Steven Duggar (left) and Scott Harris celebrate after the Giants clinched the NL West last season.

# THE OFFICIAL APP OF ORACLE PARK





# **Key Features:**

- · Purchase, access and manage your digital tickets.
- · Check-in offers, rewards, and personalized history for ballparks visited.
- Team schedule, directions and parking information, stadium features and more.
- Interactive concourse maps and directory, including food and drinks menus.



© 2022 MLB. Major League Baseball trademarks and copyrights are used with permission of Major League Baseball. Visit MLB.com.

Any other marks used herein are trademarks of their respective owners. Photos: Getty Images.



20

| GIANT FACTS |  |
|-------------|--|
|-------------|--|

The Giants OPS from 2021, which was tops in the National League and fourth-best in the Major Leagues.

The Giants return 11 of the 13 players that set or tied a career high in home runs last season.



Manager Gabe Kapler

22 2022 Giants Coaching Staff

35 Medical & Training Staff

38 Clubhouse Operations 40

**Player Bios** 



# GABE**KAPLER**

#19 Ogabekapler

# MANAGER

July 31, 1975

FULL NAME
Gabriel Stefan Kapler
BIRTHDAY

BIRTHPLACE Hollywood, CA OPENING DAY AGE

46

FIRST YEAR WITH SF 2020

CONTRACT STATUS
Signed through 2024

# COACHING EXPERIENCE

# ► TOTAL MANAGING EXPERIENCE

Five seasons

# ► MLB MANAGING EXPERIENCE

Four seasons

# **COACHING TIMELINE**

# ▶ 2007

Boston Red Sox Greenville (A) Manager

# **2011-2013**

Tampa Bay Rays Special Assignment Scout

# ▶ 2014-2017

Los Angeles Dodgers Director of Player Development

# **2018-2019**

Philadelphia Phillies Manager

# 2020-

San Francisco Giants Manager Gabe Kapler was named the 39th manager in Giants history on November 12, 2019. On November 12, 2021, the Giants extended his contract through the 2024 season after posting a 136-86 (.613) record during his first two seasons at the helm.

In 2021, Kapler was named the National League Manager of the Year after guiding the Giants to a franchise-record 107 wins and their first NL West title since 2012. Kapler joined Dusty Baker (1993, 1997 and 2000) as the only other Giants manager to win the award. He was also named the 2021 *Sporting News* National League Manager of the Year. Kapler led the Giants to the best overall record in Major League Baseball (107-55) for the first time since 2000.

In his first year as the Giants manager in 2020, Kapler guided the club to a 29-31 (.483) record over the 60-game season that was shortened due to COVID-19. San Francisco finished in third place in the NL West and fell one win shy of making the expanded postseason. It was the team's best winning percentage since finishing 87-75 (.537) in 2016.

Kapler spent the 2018 and 2019 seasons as the manager of the Philadelphia Phillies where he guided them to a 161-163 (.497) combined record. In his first season, 2018, Kapler's Phillies finished 80-82, a 14-win improvement from 2017. The 2019 Phillies finished 81-81, reaching the .500 mark for the first time since 2012.

Prior to joining Philadelphia, Kapler was the Director of Player Development for the Los Angeles Dodgers from November 2014 until he was named the Phillies manager in October 2017. During those three seasons overseeing the Dodgers minor league system (2015-2017), their minor league clubs went a combined 1,299-1,128 (.535) that included eight first-place finishes. The .535 winning percentage over that span was the fourth-best among all Major League teams and the second-best among National League clubs, trailing the Phillies .548 mark. In that span, the Dodgers system produced future Major Leaguers Cody Bellinger, Walker Buehler and Max Muncy along with one of the game's top up and coming players in Gavin Lux.

In 2013, Kapler served as a Coach for Team Israel during the World Baseball Classic qualifiers. From 2011-2013, he served as a Special Assignment Scout for the Tampa Bay Rays. He began his coaching career in 2007, taking a season out of his playing career to serve as the Manager of Class-A Greenville of the South Atlantic League in Boston's minor league system.

As a player, Kapler played in parts of 12 seasons in the Majors from 1998-2010 with Detroit (1998-1999), Texas (2000-2002), Colorado (2002-2003), Boston (2003-2006), Milwaukee (2008) and Tampa Bay (2009-2010). A former 57th-round pick by Detroit in 1995, Kapler batted .268 over 1,104 career games with 176 doubles, 82 home runs and 386 RBI.

He made his Major League debut on September 20, 1998 for Detroit vs. Minnesota, going 1-for-4 with a stolen base. In the minors that season, Kapler was named the Southern League MVP after leading the league in runs (113), hits (176), doubles (47), home runs (28), RBI (146), extra-base hits (81) and total bases (319). *USA Today Baseball Weekly* and *The Sporting News* tabbed him as the Minor League Player of the Year for 1998.

In 1999, Kapler established his career high in homers (18), playing in 130 games for the Tigers. Following the 1999 season he was traded to Texas along with LHP Alan Webb, IF Frank Catalanotto, RHP Francisco Cordero, C Bill Haselman and LHP Justin Thompson in exchange for OF Juan Gonzalez, RHP Danny Patterson and C Gregg Zaun.

In 322 career games with Texas from 2000-2002, Kapler batted .280 with 73 doubles, 31 homers and 155 RBI. In his first game with Texas, Opening Day (April 3, 2000), Kapler homered in each of his first two at-bats, becoming the first Ranger in franchise history to homer in each of his first two at-bats with the team. Later that season, he established a Rangers franchise record that still stands today with a 28-game hitting streak from July 17-August 15.

On July 31, 2002, Kapler was traded to Colorado along with OF Jason Romano and cash considerations in exchange for OF Todd Hollandsworth and RHP Dennys Reyes.

In 2004, Kapler played in a career-best 136 games while hitting .272 for the eventual World Champion Boston Red Sox. His playing career also included a 38-game stint for the Yomiuri Giants of the Nippon Professional League in 2005 before returning to Boston later that season.

Outside of coaching and playing, Kapler spent the 2013 season working as an analyst for FS1.

Collegiately, Kapler attended Cal State Fullerton before attending Moorpark College in Moorpark, CA. In 1995, Kapler led Moorpark in home runs and RBI while batting .337 in his one season there. He was later inducted into the Moorpark College Athletic Hall of Fame in 2008.

Kapler makes his offseason home in San Francisco and has two sons, Chase and Dane.

| KAPLER N     | IANAGERIAL RI | ECORD   |      |         |                               |
|--------------|---------------|---------|------|---------|-------------------------------|
| Year         | Club          | W-L     | PCT  | Finish  | Postseason                    |
| 2007         | Greenville-A  | 58-81   | .417 | 6th/7th |                               |
| 2018         | Philadelphia  | 80-82   | .494 | 3rd     |                               |
| 2019         | Philadelphia  | 81-81   | .500 | 4th     |                               |
| 2020         | San Francisco | 29-31   | .483 | 3rd     |                               |
| 2021         | San Francisco | 107-55  | .660 | 1st     | Lost NL Division Series (2-3) |
| Minor Totals |               | 58-81   | .417 |         |                               |
| M.L. Totals  |               | 297-249 | .544 |         |                               |



Gabe Kapler was named the 2021 National League Manager of the Year after guiding SF to a franchise-best 107 wins.



# CRAIG**ai berna7**

# @CraigAlbernaz

# BULLPEN COACH / CATCHING COACH

39

**FULL NAME** Craig Francis Albernaz

**BIRTHPLACE** Fall River, MA FIRST YEAR WITH SF

2020

RIRTHDAY

October 30, 1982

**OPENING DAY AGE** 

# COACHING EXPERIENCE

# **TOTAL COACHING EXPERIENCE**

Seven seasons

# **PRO COACHING EXPERIENCE**

Seven seasons

# **COACHING TIMELINE**

# ▶ 2015

Tampa Bay Rays Princeton (R) Hitting Coach

Tampa Bay Rays Hudson Vállev (R) Hitting Coach

Tampa Bay Rays Durham (AAA) Third Base & Catching Cnach

Hudson Valley (A) Manager

Tampa Bay Rays Bowling Green (A) Manager

Tampa Bay Rays Minor League Field Coordinator

San Francisco Giants Bullpen & Catching Coach

Craig Albernaz embarks on his third season with San Francisco as the club's Bullpen and Catching Coach on Gabe Kapler's staff. In 2021, the Giants' bullpen posted a Major League-leading 2.99 ERA, the lowest ERA posted by a Giants bullpen since 2010 (also 2.99). SF relievers also posted the lowest WHIP (1.13) and allowed the fewest walks (189) of any team in the Majors. The Giants became the second team in MLB history to feature six relievers with at least 50 appearances and an ERA under 3.00 (Jose Alvarez, Jarlín García, Dominic Leone, Zack Littell, Jake McGee and Tyler Rogers).

Albernaz guided the bullpen to a 4.24 ERA in 2020, the fifth-best figure in the National League, including a Major League-best 2.60 ERA and a .206 opponents average over SF's final 36 games of the season.

In 2019, Albernaz served as one of the Minor League Field Coordinators for the Tampa Bay Rays, a club he's spent a majority of his professional career with in both a playing and coaching capacity.

His coaching career began with the Rays in 2015 when he was a Hitting Coach at Rookie-level Princeton before holding the same role with Hudson Valley in 2016. In 2017, he began the season with Triple-A Durham as their Third Base and Catching Coach before managing Short-Season Hudson Valley when their season began. He guided the Renegades to a New York-Penn League championship after finishing the regular season 44-32 and defeating Staten Island in the semifinals two games to one in the best-of-three series. They swept a best-of-three Championship Series with Vermont to claim the crown. The Durham team that he began the 2017 season coaching with also won its championship that season.

In 2018, Albernaz was promoted to Class-A Bowling Green and repeated the feat, guiding the Hot Rods to a Midwest League championship. Bowling Green won a minorleague best 90 games in a campaign that earned him Midwest League Manager of the Year honors. Overall, his club went 90-49 during the regular season before nearly sweeping their way through the playoffs. They went a combined 5-1 in the playoffs, only dropping Game 2 of the Midwest League finals.

As a player, Albernaz spent eight of his nine minor league seasons in the Rays organization as a catcher, reaching as high as Triple-A Durham. He spent one season in the Tigers organization (2014) before moving to the coaching ranks. Over his nine minor league seasons he played in 371 career games and threw out 44 percent of would-be basestealers (145-of-329).

Albernaz was originally signed by the Rays as a minor league free agent on March 15. 2006. He graduated from Eckerd College in St. Petersburg, FL in 2005 where he was a three-year letterwinner for the Tritons.

| ALRE         | RNAZ MANAGERIAI          | DECUDI |      |        |
|--------------|--------------------------|--------|------|--------|
|              |                          |        |      |        |
| Year         | Club                     | W-L    | PCT. | Finish |
| 2017         | Hudson Valley-A          | 44-32  | .579 | 2nd*   |
| 2018         | Bowling Green-A          | 90-49  | .647 | 1st*   |
| Minor Totals |                          | 145-83 | .636 |        |
| *Team w      | on League's Championship |        |      |        |



37

# PITCHING COACH

**FULL NAME** Andrew Scott Bailey **BIRTHDAY** 

May 31, 1984

**BIRTHPLACE** Haddon Heights, NJ

2020

FIRST YEAR WITH SF

**OPENING DAY AGE** 

# COACHING EXPERIENCE

# **TOTAL COACHING EXPERIENCE**

Four seasons

# **PRO COACHING EXPERIENCE**

Four seasons

# **COACHING TIMELINE**

# ▶ 2018

Los Angeles Angels Coaching Assistant & Video Replay Coordinator

Los Angeles Angels Bullpen Coach

San Francisco Giants Pitching Coach

Andrew Bailey enters his third season with the Giants organization as the pitching coach on Gabe Kapler's staff. The Giants pitching staff finished the 2021 season with a 3.24 ERA, the second-best figure in the Majors behind the Dodgers (3.01) and issued the fewest amount of walks of any team in the Majors (416). For just the fourth time in franchise history and the first time since 2000, the Giants had five pitchers who made at least 20 starts and each had a win percentage of .500 or better (Cueto, DeSclafani, Gausman, Wood and Webb).

Bailey, 36, served as the Bullpen Coach for the Los Angeles Angels in 2019, his first and only year in the role. In 2019, the Angels bullpen had the second-most wins of any bullpen in the American League (44) while also pitching the second-most innings of any AL bullpen. The bullpen group finished the year with a 4.64 ERA.

In 2018, his first year as a coach after retiring from playing in February, he joined the Angels coaching staff as a Coaching Assistant and Video Replay Coordinator.

As a player, Bailey was a two-time American League All-Star as well as the 2009 American League Rookie of the Year. In his first Major League season, Bailey went 6-3 with a 1.84 ERA for the Oakland A's while posting 26 saves en route to being named the AL Rookie of the Year as well as the first of his two All-Star selections. He struck out 91 batters over 83.1 innings for the A's in 2009.

His second All-Star selection came in 2010, when the right-hander posted a 1.47 ERA and 25 saves in 42 games for the Athletics. In 2011, his final season in Oakland, he saved 24 games to become one of three players in Major League history to record 24 or more saves in each of his first three Major League seasons. The other two to accomplish the feat were Kazuhiro Sasaki from 2000-2002 and Billy Koch from 1999-2001.

From 2012-2017, Bailey played with the Red Sox (2012-2013), Yankees (2015), Phillies (2016) and Angels (2016-2017) before retiring in 2018. In 265 career Major League games. Bailey was 16-14 with a 3.12 ERA and 95 saves. He missed the entire 2014 season after recovering from right shoulder surgery.

He graduated from Wagner College (NY) in 2006 and set a school record with his 237 career strikeouts. In his time there, he led the team to three consecutive NEC tournament appearances. He had his number (17) retired by the school on January 28, 2010.

Bailey was selected by Oakland in the sixth round of the 2006 First-Year Player Draft when current Giants President of Baseball Operations Farhan Zaidi was in Oakland.

He and his wife, Amanda, have three children, Theodora, Matthew and Vivienne.





# BRIAN**BANNISTER**

# #97 @RealBanny

# **DIRECTOR OF PITCHING**

**FULL NAME** Brian Patrick Bannister

February 28, 1981

**BIRTHPLACE** Scottsdale, AZ

/<sub>1</sub>1

FIRST YEAR WITH SF

2020

# BIRTHDAY OPENING DAY AGE

# \_\_\_\_\_\_

Brian Bannister enters his third season in San Francisco in 2022 and will continue to focus on pitching analysis and ongoing pitcher development as the Director of Pitching for Gabe Kapler's staff.

Under Bannister's guidance in 2021, the Giants pitching staff finished the season with the second-best ERA (3.24) in the Majors behind the Dodgers 3.01 ERA and issued the fewest amount of walks of any team in the Majors (416).

Prior to 2020, Bannister spent five seasons working in the Boston Red Sox organization, originally being hired as a Professional Scout and Analyst in January 2015 before being named the Director of Pitching Analysis and Development on September 9, 2015.

The following year, Bannister was added to Boston's Major League coaching staff as an Assistant Pitching Coach on July 5, 2016. On November 3, 2016, he was named Vice President, Pitching Development and Assistant Pitching Coach.

After Bannister was added to the Major League coaching staff on July 5, 2016, the Red Sox pitching staff ranked among AL clubs in ERA (3.98, fifth), SO/9ip (9.56, fourth), strikeout-to-walk ratio (3.02, fourth) and opponent's OPS (.712, fifth).

As a player, Bannister played five Major League seasons between the New York Mets (2006) and Kansas City Royals (2007-2010) and went 37-50 with a 5.08 ERA in 117 career games (114 career starts). He won a career-best 12 games for the Royals in 2007, going 12-9 with a 3.87 ERA in 27 starts to finished third in the 2007 AL Rookie of the Year voting behind Dustin Pedroia and Delmon Young. He was tabbed the AL Rookie of the Month for June and August in 2007.

He made at least 26 starts and threw at least 150.0 innings in each season from 2007-2009. From 2007-2010, Bannister ranked second on the Royals in starts (108), wins (35) and innings (629.1) behind Zack Greinke.

In 2011, Bannister signed a contract to play for Yomiuri Giants of the Nippon Professional Baseball league but retired in March 2011.

Bannister played collegiately at the University of Southern California, where he was drafted by the Red Sox in the 45th round of the 2002 First Year Player Draft (did not sign) and the Mets in the seventh round of the 2003 First-Year Player Draft.

He graduated cum laude in 2003 from USC with a Bachelor of Arts degree from the School of Fine Arts.

Bannister and his wife, Megan, have one daughter, Brynn, and one son, Atley.

# **COACHING EXPERIENCE**

# ► TOTAL COACHING EXPERIENCE

Seven seasons

# ► PRO COACHING EXPERIENCE

Seven seasons

# **COACHING TIMELINE**

# ▶ 2015

Boston Red Sox Professional Scout Director of Pitching Analysis & Development

# ▶ 2016-2019

Boston Red Sox Assistant Pitching Coach VP, Pitching Development

# ▶ 2020-

San Francisco Giants Director of Pitching

# DANNICTED MOTES

Father, Floyd Bannister, was the first overall pick of the 1976 draft and won 134 games over 15 Major League seasons with Houston (1977-78), Seattle (1979-82), Chicago-AL (1983-1987), Kansas City (1988-1989), California (1991) and Texas (1992).

Uncle, Greg Cochran, played in the Yankees and A's minor league systems while his brother, Brett, pitched in Seattle's organization...his other brother, Cory, pitched collegiately at Stanford.

Had his number retired by Chaparral High School (#15, 2007) and by the Brooklyn Cyclones (#19, 2006)...Bannister won a state title with Chaparral (AZ) HS in 1999, striking out seven of the nine batters he faced in the championship game.

Was the first member of the Brooklyn Cyclones to appear in the Majors.

Is an avid photographer and is the founder of Loft 19 Studios in Phoenix, AZ...they are a full-service photography studio complex and equipment rental house...his work has been featured in the New York Times, New York Daily News and American Photo.

Kai Correa



# KAICORREA

# **BENCH COACH / INFIELD COACH**

FULL NAME
Kainoa Correa
BIRTHDAY

July 14, 1988

BIRTHPLACE Hilo, HI FIRST YEAR WITH SF 2020

@ThatGuv Kai

OPENING DAY AGE

# **COACHING EXPERIENCE**

# ► TOTAL COACHING EXPERIENCE

12 seasons

# ► PRO COACHING EXPERIENCE

Four seasons

# **COACHING TIMELINE**

# ▶ 2011-2014

Univ. of Puget Sound Head Assistant

# ▶ 2015-2017

Univ. of Northern Colo. Assistant Coach, Defensive Coordinator Infield Coach Third Base Coach Recruiting Coordinator

# ▶ 2018

Cleveland Indians AZL Infield Coordinator Lower-Level Defensive Coordinator

# ▶ 2019

Cleveland Indians Defensive Coordinator

# **▶** 2020-

San Francisco Giants Bench & Infield Coach Kai Correa begins his third season in the Giants organization as the Bench Coach and Infield Coach in 2022. Last season, Correa helped the Giants to the fourth-best fielding percentage in the National League (.986). It marked the club's highest fielding percentage since 2016 (.988). Additionally, the Giants infield was worth 19 outs above average in 2021, the fourth-best mark in the National League behind the Cardinals (38), Mets (29) and Cubs (21).

Prior to joining the Giants, Correa spent the previous two seasons working in the Cleveland Indians organization. In 2018, Correa worked as the Arizona Infield Coordinator before being elevated to the organization's Lower Level Defensive Coordinator in 2018 and then to overall Defensive Coordinator in 2019.

His coaching career began at his alma mater, the University of Puget Sound, where he spent three seasons as an assistant beginning in 2011. In 2014, the team's defense set a program fielding percentage record.

From 2015-2017, Correa worked at the University of Northern Colorado, helping the Bears reach their first WAC tournament appearance in 2015. The following year, 2016, he helped guide the Bears to a program-record fielding percentage.

Correa has also worked for USA Baseball in various capacities over the past five years, serving as the Infield Coach for the 17U National Team Development Program and as an Infield Instructor and Evaluator at USA National Team Identification Series.

As a player, he was an All-Conference Infielder at Waiakea High School in Hilo, HI, helping to lead Waiakea to back-to-back top three state finishes. Collegiately at Puget Sound, he played second base, third base, and shortstop from 2007-2011. As a senior captain, he was a key contributor in Puget Sound's 2011-second place conference finish, the school's best finish since joining the Northwest Conference in 2000.

He received his degree in History from University of Puget Sound in 2011.

Correa was born and raised in Hilo and comes from a long lineage of Hawaiian baseball coaches. His grandfather, Jimmy Correa, was a legendary, local high school and youth coach for 70 years from 1946 to his passing in 2016. His father, Tom, was a high school coach for 15 years from 1991 to 2006.

Correa, his wife, Brittany, and their daughter, Avery, make their offseason home in Verrado, AZ.





# FDRO**GUFRRFRO**

# ASSISTANT HITTING COACH

@PedroG0312

**FULL NAME** Pedro Manuel Guerrero

December 3, 1988

San Pedro de Macoris, DR

FIRST YEAR WITH SF 2022

RIRTHDAY

# **COACHING EXPERIENCE**

**TOTAL COACHING EXPERIENCE** 

Six seasons

PRO COACHING **EXPERIENCE** 

Six seasons

# **COACHING TIMELINE**

▶ 2016-2017

Los Angeles Dodgers Ogden (Rookie) Bench Coach

▶ 2018-2021

Philadelphia Phillies Assistant Hitting Coach

San Francisco Giants **Assistant Hitting Coach** 

**OPENING DAY AGE** 

**BIRTHPLACE** 

33

Pedro Guerrero joins Gabe Kapler's coaching staff as an assistant hitting coach in 2022.

Guerrero served as an Assistant Hitting Coach with the Philadelphia Phillies for the past four seasons (2018-2021), two of which he worked with Gabe Kapler (2018-2019). Prior to that, Guerrero worked as a bench coach for rookie-level Ogden in the Dodgers minor league system from 2016-2017 when Gabe Kapler was the farm director in Los Angeles.

During his playing career as an infielder, Guerrero played eight minor league seasons from 2006-13 in the Dodgers minor league system after signing as a minor league free agent in 2006. Over 411 career games, he appeared at shortstop (183 gms), third base (111 gms), second base (97 gms), first base (seven gms) and left field (two gms) and hit .236 with 23 home runs and 163 RBI.

Pedro and his wife, Paola, have three daughters; Jaslene, Leah and Jaylie.





# THIRD BASE COACH

# FULL NAME

BIRTHPLACE

MARKHALLBERG

Marcus Thompson Hallberg Jeddah, Saudi Arabia

**OPENING DAY AGE** BIRTHDAY December 9, 1985

# COACHING EXPERIENCE

# **TOTAL COACHING EXPERIENCE**

10 seasons

# **PRO COACHING EXPERIENCE**

Four seasons

# COACHING TIMELINE

# 2012-2013 River Falls (WI) HS

Co-Head Coach ▶ 2014-2017

Orleans Firebirds Cape Cod League Assistant Coach

# 2018

San Francisco Giants Salem-Keizer (A) Fundamentals Coach

# 2019

San Francisco Giants Salem-Keizer (A) Manager

# 2020-2021

San Francisco Giants Assistant Coach

San Francisco Giants Third Base Coach

FIRST YEAR WITH SF

2018

Mark Hallberg begins his third season on the Major League coaching staff and his first as the club's Third Base Coach. The previous two seasons he served as an Assistant Coach on the Giants' Major League staff. Prior to working on the Major League staff, he served two seasons in player development on the SF Giants minor league side. Hallberg served as the Salem-Keizer Volcanoes Manager in 2019 and Fundamentals Coach in 2018.

He was drafted in the ninth round (283rd overall) of 2007 amateur player draft by Arizona out of Florida State. He played two years at the University of Illinois - Chicago and his junior year at Florida State, where he played with former Giants catcher Buster Posey. After his playing days in the D-Backs system, he spent four seasons an Assistant Coach with the Orleans Firebirds in the Cape Cod League. He also served six years as a teacher/administrator at Dhahran High School in Dhahran, Saudi Arabia (two years) and most recently worked for the American School of Dubai (Dubai, UAE, 4 yrs). Hallberg holds a Master's in Business Administration (MBA) and BS in Health and Human Performance.

Hallberg is a 2004 graduate of Barron High School in Baron, WI. He currently resides in Balsam Lake, WI.



# DUSTINLIND

# RECTOR OF HITTING / ASSISTANT ML HITTING COACH

**FULL NAME Dustin Lind** 

**BIRTHPLACE** Bozeman, MT FIRST YEAR WITH SF

2020

BIRTHDAY

**OPENING DAY AGE** October 28, 1988 33

**COACHING EXPERIENCE** Dustin Lind embarks on his third season with San Francisco, serving as the Director of Hitting as well as the Assistant Major League Hitting Coach.

> In 2021, Lind helped Giants hitters record 241 homers, the most in franchise history for a single-season and the second-most in the Majors in 2021, behind only the Blue Jays (262). San Francisco had 10 different players reach the 10 homer threshold. The 10 such players with 10 or more homers was also a franchise record with the previous best being nine different players in 2000, 1987, 1958 and 1952. Giants hitters also set a Major League record with 18 pinch-hit home runs in 2021.

> Lind helped guide Giants hitters to a .263 batting average in 2020, which ranked as the fifth-highest figure in the Majors.

> Lind, 33, spent the 2018 and 2019 seasons in the Seattle Mariners organization and most recently served as their Director of Hitting Development and Strategies on the Major League coaching staff. In that role, he worked with hitters, hitting coaches and analysts at all levels of the Mariners organization (Majors and minors) to optimize hitting development and performance. He joined Seattle in 2018 as the Mariners minor league Quality Assurance Coach. From 2014-2017, he worked as an independent hitting consultant working with Major and minor league players.

> As a player, he attended Montana State University-Billings before injuries ended his playing career. He transferred to Idaho State University where he graduated in 2014 with a degree in exercise science. He earned his doctorate in physical therapy from the University of Montana in 2017.

# **TOTAL COACHING EXPERIENCE**

Four seasons

# ► PRO COACHING **EXPERIENCE**

Four seasons

# **COACHING TIMELINE**

# ▶ 2014-2017


Independent Hitting Consultant

Seattle Mariners Minor League Quality Assurance Coach

Seattle Mariners Director, Hitting Development and Strategies

# 2020-

San Francisco Giants **Director of Hitting & Assistant Hitting Coach** 





# ASSISTANT PITCHING COACH

**FULL NAME** 

Jonathan Paul Martinez

**BIRTHPLACE** Metairie, LA

FIRST YEAR WITH SF

2021

BIRTHDAY

June 8, 1982

OPENING DAY AGE

39

# **COACHING EXPERIENCE**

**TOTAL COACHING** EXPERIENCE

11 seasons

**PRO COACHING EXPERIENCE** 

Seven seasons

# **COACHING TIMELINE**

▶ 2011-2012

Isidore Newman HS Assistant Coach

2013-2014

Pope John Paul II HS Head Coach

**GCL Twins** Pitching Coach/Rehab Coordinator

> 2016-2017

Single-A Cedar Rapids Pitching Coach

▶ 2018-2020

Minnesota Twins Assistant Minor League Pitching Coordinator

San Francisco Giants **Assistant Pitching** Coach

J.P. Martinez enters his second season on Gabe Kapler's staff as the team's Assistant Pitching Coach.

In his first season with the Giants in 2021, Martinez helped the Giants pitching staff finish the season with the second-best ERA (3.24) in the Majors behind the Dodgers (3.01). The pitching staff also issued the fewest amount of walks of any team in the Majors (416).

Prior to joining the Giants, Martinez spent six seasons with the Minnesota Twins organization. He most recently served as the team's Assistant Minor League Pitching Coordinator (2018-2020). During the 2020 season, he oversaw the Twins' pitching operations at the organization's Alternate Site. He began his professional coaching career as the Pitching Coach and Rehab coordinator for the GCL Twins in 2015 where he worked one-on-one with injured pitchers at the organization's rehab and training complex in Florida. From 2016-2017 he served as the Pitching Coach for Single-A Cedar

He began his coaching career as an Assistant Baseball Coach for Isidore Newman High School from 2011-2012. He spent 2013-2014 as the Head Coach at Pope John Paul II High School in Slidell, Louisiana.

As a player, Martinez was the Twins' ninth-round selection in the 2004 First-Year Player Draft out of the University of New Orleans. He pitched four seasons in the Minnesota farm system from 2004-07 and spent his final minor league season with the Baltimore Orioles High-A affiliate in 2008. Over five minor league seasons, he compiled a career 17-14 record with a 3.36 ERA (340.2ip, 127er), 357 strikeouts and 40 saves in 203 appearances (two starts).

Martinez attended Louisiana State University and the University of New Orleans.





# QUALITY ASSURANCE COACH

FULL NAME Nicolás Yamil Ortiz BIRTHDAY

July 9, 1973

Cidra, Puerto Rico
OPENING DAY AGE

**BIRTHPLACE** 

48

FIRST YEAR WITH SF

2020

# **COACHING EXPERIENCE**

# ► TOTAL COACHING EXPERIENCE

Six seasons

# ► PRO COACHING EXPERIENCE

Six seasons

# **COACHING TIMELINE**

# ▶ 2016

New York Yankees Scout / Pulaski (R) Coach

# ▶ 2017

New York Yankees GCL Yankees West (R) Manager

# ▶ 2018

New York Yankees Pulaski (R) Manager

# ▶ 2019

New York Yankees Amateur Scout & GCL Yankees West (R) Manager

# ▶ 2020-

San Francisco Giants Quality Assurance Coach Nick Ortiz enters his third season on Gabe Kapler's staff as the Quality Assurance Coach in 2022.

In 2019, Ortiz served a dual role within the New York Yankees organization by serving as an Amateur Scout covering his native Puerto Rico prior to the start of the rookie-level Gulf Coast League season as well as the Manager for the GCL Yankees West club. The 2019 campaign was his third as a manger and his second managing the GCL Yankees West club after also serving the same role in 2017.

His other managerial stint came in 2018 when he managed rookie-level Pulaski, the same club he made his professional coaching debut with in 2016 .

An infielder, Ortiz was originally drafted by Boston in the 34th round of the 1990 First-Year Player draft. He played a total of 15 seasons in the minors with 12 of those coming in affiliated ball with Boston (1991-1998), Montréal (1998), Cleveland (1999), Los Angeles-NL (1999), Kansas City (2000-2001, 2003), New York-AL (2000) and Chicago-NL (2003). He appeared in games at the Triple-A level in 1998 with Ottawa, 1999 with Buffalo and 2001 with Omaha.

Over his 12 seasons of affiliated baseball, Ortiz batted .260 with 202 doubles, 23 triples, 52 homers and 414 RBI in 1,060 career games. In 2000, he was a Texas League Mid-Season All-Star with Wichita.

He also played three seasons in the Independent Leagues (2004, 2006-2007) in the Atlantic League where he hit a combined .281 with 23 homers in 333 combined games with Bridgeport, Long Island, and Somerset. His stats from the Atlantic League also include a 78-game stint in 2006 where he played on a club designated the Atlantic League Road Warriors, which was a team that did not have a home stadium and played the season entirely on the road.

In addition to his baseball during the summer, Ortiz suited up in the Puerto Rican Winter League for 16 seasons (1991-93, 1996-2007 and 2012) where he was named an All-Star six times. In 2010, he was a member of the Puerto Rico National Team in the 2010 Central American and Caribbean Games.

Ortiz and his wife, Rosalie Hernández, have two children, Christian and Alexandra. Ortiz also has a daughter, Gabriella. A native of Puerto Rico, Ortiz and his family make their offseason home in Caguas, PR.

| ORTIZ MANAGERIAL RECORD |                    |       |      |        |
|-------------------------|--------------------|-------|------|--------|
| Year                    | Club               | W-L   | PCT. | Finish |
| 2017                    | GCL Yankees West-R | 32-27 | .542 | 3rd    |
| 2018                    | Pulaski-R          | 32-36 | .471 | 4th    |
| 2019                    | GCL Yankees West-R | 22-27 | .449 | 4th    |
| Minor To                | otals              | 86-90 | .489 |        |



# TOAN**RICHARDSO**

# @ARichardson242

# FIRST BASE COACH

**FULL NAME** Antoan Edward Richardson

**BIRTHPLACE** Nassau, Bahamas FIRST YEAR WITH SF

2019

**BIRTHDAY** October 8, 1983 **OPENING DAY AGE** 38

# COACHING EXPERIENCE

# **TOTAL COACHING EXPERIENCE**

Three seasons

# **PRO COACHING EXPERIENCE**

Three seasons

# **COACHING TIMELINE**

# ▶ 2019

San Francisco Giants Minor League Field Coordinator

2020-San Francisco Giants First Base Coach

Antoan Richardson begins his third season as the First Base Coach on Gabe Kapler's staff in 2022. Richardson will also continue to oversee baserunning and outfield instruction. Under Richardson's quidance, OF Mike Yastrzemski was a 2021 Gold Glove finalist in right field.

In 2019, Richardson was the Giants Minor League Field Coordinator in what was his first season in the Giants organization as a coach. Prior to joining the Giants, Richardson worked as a fellow in the Toronto Blue Jays baseball operations department from late 2017 to October 2018 when he was promoted to minor league Outfield Coordinator. He joined the Giants organization three months later.

Prior to his coaching career, Richardson played professionally from 2005-2016 in a career that spanned 12 seasons that included 22 games at the Major League level (nine with the Braves in 2011 and 13 with the Yankees in 2014).

After being named class salutatorian at the end of his senior year at American Heritage High School, he was drafted by the Baltimore Orioles in the 27th round of the 2001 First-Year Player Draft. Richardson also had a full ride to Brown University but passed on that opportunity, as well as the Orioles opportunity, and decided to attend Palm Beach Community College to play baseball.

The Orioles took him again in the 2002 draft (also in the 27th round) but he returned to Palm Beach CC for a second season. The following year, he transferred to Vanderbilt for the 2004 season. He was selected again in the '04 draft, this time in the 13th round by Arizona, but once again returned to school. He was drafted a fourth and final time by the Giants in the 35th round of the 2005 draft.

Richardson was a member of the Giants organization as a player from 2005-2009, reaching Double-A Connecticut. He made his Major League debut for Atlanta on September 4, 2011, recording his first career hit off Los Angeles' Clayton Kershaw.

Three years later, Richardson scored the game-winning run for the Yankees in Derek Jeter's final game at Yankee Stadium on September 25, 2014. He scored on a walk-off single from Jeter himself as the Yankees beat the Orioles 6-5 with Richardson sliding headfirst into home plate ahead of the tag to win the game.

Retired from baseball in March of 2017 to found Project Limestone in the Bahamas, a nonprofit organization with the objective of creating environments, through academics and athletics, that cultivate a curiosity for learning, and respect for self and others. Ultimately, inspiring the hope that encourages the pursuit of their passions.

The name of the organization comes from the fact that the islands of The Bahamas rests on a plateau of limestone and limestone rock is made of diverse elements, that together are strong and resilient.

Their programs include an after-school baseball program, focused on player and team development, which is accomplished through teaching the fundamentals of baseball and team work, and a Science, Technology, Engineering and Math (STEM) program where students will be challenged to be innovative and see solutions through the use of industry leading software and hardware.

# JSTIN**VIFI F**

**FULL NAME** 

vee-lee

Justin Paul Viele

**BIRTHDAY** November 13, 1990 OPENING DAY AGE

PRONUNCIATION GUIDE

**BIRTHPLACE** 

Fullerton, CA

FIRST YEAR WITH SF

2020

# COACHING EXPERIENCE

# **TOTAL COACHING EXPERIENCE**

Seven seasons

# **PRO COACHING EXPERIENCE**

Six seasons

# **COACHING TIMELINE**

# ▶ 2015

**Baltimore Orioles** Frederick Keys (A) Cnach

# 2015-2016

Santa Clara University Assistant Coach

# 2017

Los Angeles Dodgers Ogden (R) Hitting Coach

Los Angeles Dodgers Rancho Cucamonga (A) Hitting Coach

Glendale (AFL) Hitting Coach

# 2019

Los Angeles Dodgers Great Lakes (A) Hitting Coach Assistant Minor League Hitting Coordinator

San Francisco Giants **Hitting Coach** 

Justin Viele begins his third season in the Giants organization as a Hitting Coach. Viele helped guide Giants hitters to 241 home runs in 2021, the most in franchise history for a single-season and the second-most in the Majors, behind only the Blue Jays (262). With the help of Viele, San Francisco had a franchise record 10 different players reach the 10 homer threshold last season.

Prior to joining the Giants, Viele spent three seasons working in the Dodgers minor league system as the hitting coach at three different levels. Last season, Viele was the Hitting Coach at Class-A Great Lakes in the Midwest League where the Loons led the 16-team Midwest League in home runs (113), RBI (638), walks (597), runs scored (712), on-base percentage (.339) and OPS (.729) while finishing second in doubles and slugging percentage. The Loons' 712 runs scored were 71 runs more than the club with the second-most runs in the circuit.

In addition to his role in Great Lakes, Viele was also the Dodgers' Assistant Minor League Hitting Coordinator throughout the entire 2019 campaign. Following the end of last season, he was elevated to the the club's overall minor league Hitting Coordinator before joining the Giants Major League staff.

In 2018, Viele was the Hitting Coach at Class-A Advanced Rancho Cucamonga where that club led the eight-team league in runs scored, doubles, home runs, RBI, on-base percentage, slugging percentage and OPS while finishing second in walks and hits. The Quakes hit a total of 202 homers in 2018, 52 more than the next-best club in the league that year. The club also scored 50 more runs than the next closest club after scoring 841 runs that season. The 202 homers and 841 runs were both the most by any minor league team at any level in 2018.

Following the 2018 season, Viele went to Arizona and served as the Hitting Coach for Glendale during the Arizona Fall League.

In his first year in the Dodgers system (2017), Viele coached at Advanced Rookie Ogden of the Pioneer league. That club led the eight-team league in average (.319), total bases, slugging percentage and OPS while finishing second in runs scored, hits, home runs, RBI, stolen bases and on-base percentage.

Viele's coaching career began in the late summer of 2015 when he was hired by his alma mater, Santa Clara University, to be the team's Assistant Hitting Coach for the 2015-2016 season.

He also served as a Coach with Class-A Frederick of the Carolina League in 2015.

As a player, Viele was drafted out of Santa Clara in 2013 by the Baltimore Orioles in the 37th round of the 2013 First-Year Player Draft. A starting shortstop all four years at Santa Clara, Viele finished his career with the Broncos having started 161 consecutive games dating back to his freshman year. Viele graduated in 2013 with a Bachelor's Degree in Sociology.

In the minors, Viele played a total of three seasons in the Orioles organization from 2013-2014, reaching as high as Class A Delmarva of the South Atlantic League in 2014. In his minor league career, Viele hit .211 in 126 career games.



# ALYSSA**NAKKEN**

# ASSISTANT COACH

**FULL NAME** Alyssa Michelle Nakken

June 13, 1990 PRONUNCIATION GUIDE NACK-in

**BIRTHPLACE** Woodland, CA

BIRTHDAY

OPENING DAY AGE

31

FIRST YEAR WITH SF

# **COACHING EXPERIENCE**

**TOTAL COACHING EXPERIENCE** 

Two seasons

**PRO COACHING** EXPERIENCE

Two seasons

# **COACHING TIMELINE**

2020-San Francisco Giants **Assistant Coach** 

Alyssa Nakken embarks on her third season as an Assistant Coach on Gabe Kapler's staff in 2022. Nakken will continue to assist Antoan Richardson with baserunning and outfield instruction.

She began her career with the Giants in 2014 as a baseball operations intern for the 2014 World Series Champions. She assisted with the Mission Rock Development initiative in 2015 before transitioning to Giants Enterprises where she played an active role in the event logistics, planning, production, marketing, content creation & business development of the health & wellness initiatives of the San Francisco Giants. She also serves as chairwoman of the Giants first Employee Resource Group – the San Francisco Giants' Women's Network "Momentum," whose vision is to foster a company culture of genuine appreciation for and commitment to the empowerment of women. Prior to joining the Giants, Nakken served as the Chief Information Officer for the University of San Francisco baseball team.

Nakken played first base for the Sacramento State Hornets from 2009-2012. A three-time all-conference selection, four-time Academic All American, four-time Commissioner's Honor Roll member and the 2012 conference Scholar-Athlete of the Year, Nakken started 184 games for the Hornets. A career .304 hitter, she ranks among the program's top six players in six different Div. 1 era categories, including home runs (19). Her 1,265 putouts are the most in school history, and she also ranks third with 115 runs scored. She earned her Master's Degree in Sport Management from the University of San Francisco in 2015.



# TAIRAUEMATSU

# **ASSISTANT COACH**

**FULL NAME** Taira Uematsu

**BIRTHDAY** September 26, 1983

BIRTHPLACE Tokyo, Japan **OPENING DAY AGE**  FIRST YEAR WITH SF 2006

# **COACHING EXPERIENCE**

**TOTAL COACHING EXPERIENCE** None

**PRO COACHING EXPERIENCE** 

None

# **COACHING TIMELINE**

2022-San Francisco Giants **Assistant Coach** 

Taira Uematsu enters his first season as an Assistant Coach on the Giants Major League coaching staff. When he received his promotion in November 2021, he became the first Major League coach in history to be born and raised in Japan. Uematsu spent the previous 14 seasons as the Giants Bullpen Catcher and Medical Assistant.

He originally joined the Giants' organization in 2006 as an intern Bullpen Catcher for Triple-A Fresno and remained in Fresno for the 2007 season as the full-time Bullpen Catcher before being promoted to San Francisco.

Uematsu is a graduate of Southern Illinois University Carbondale with a Bachelor of Science in Kinesiology, with a specialization in Athletic Training. Uematsu is certified by the National Athletic Trainers' Association. Uematsu and his wife, Yumi, have one daughter, Hannah.



# Fernando Pérez >>> Director, Video Coaching

Fernando Pérez enters his second season on the Giants staff, serving as a Video Coaching Analyst. Pérez played in parts of two seasons with Tampa Bay (2008 and 2009), appearing in 41 career Major League games as an outfielder. He was originally drafted by the Rays in the seventh round of the 2004 First-Year Player Draft out of Columbia University. He played in 816 career minor league games and was a career .273 hitter. He also played Independent baseball in 2013 with Sugar Land and Lancaster of the Atlantic League. After his playing career, he also spent some time as an analyst for MLB.com from 2016-2017 while also working as a host for VICE from December 2015-June 2020. He received his Bachelor's degree from Columbia in American Studies/Creative Writing. Born in New Jersey but raised in Brooklyn. Pérez continues to make his offseason home in Brooklyn.



# Kit Larson ⋙ Video Coaching Assistant

Kit Larson begins his fifth season with the San Francisco Giants, his first with the Baseball Operations. Previously a Video Editor / Producer as a part of the marketing department, he now looks to improve individual player and team performance through the medium of video. Larson was born and raised in the Bay Area and was a pitcher at North Carolina State University and Santa Barbara City College.



# Brant Whiting ►►► Bullpen Catcher

Brant Whiting embarks on his fourth season as the Giants Bullpen Catcher and Advanced Scouting assistant. Whiting is a Southern California transplant in the Bay Area, having played collegiate baseball at Stanford University where he received his diploma in Management Science and Engineering. He went on to play professionally in the Los Angeles Dodgers organization from 2014-2017, making a few appearances in Triple-A Oklahoma City during his career. In addition to his playing career, Whiting has simultaneously been working as a Management Consultant with Accenture since graduating from college, working in various business and data analytics project roles.



# Alex Burg >>> Bullpen Catcher

Alex Burg spent the last three seasons as the Run Production Coordinator with the Texas Rangers. Burg had a nine-year pro playing career, a span which included three seasons in the Giants system in 2009-12. Originally selected by the Giants in the 24th round of the 2009 June draft, he saw action in the San Francisco (2010-12), Miami (2013-14), Texas (2015-16), and Los Angeles-NL (2018) organizations, as well as one season with Long Island (2017) in the independent Atlantic League. Burg was drafted out of Washington State University, where he batted a team-high .346 as a senior in 2009 while leading the Cougars to the NCAA Tournament for the first time since 1990. He also attended Clemson University and played in 47 games as a freshman and sophomore for the Tigers. Burg was the Washington State Player of the Year at Mount Rainier High School as a senior in 2005. The Des Moines, Wash. native resides in Dallas.



# John Yandle >>> Batting Practice Pitcher

John Yandle is in his 38th year as the left-handed batting practice pitcher for the San Francisco Giants. He started his professional career in the San Diego Padres organization where he made it to Triple-A Hawaii. He played that year with former Giants third base coach Tim Flannery. Yandle was a starting pitcher from 1974-77 on the Stanford University baseball team and was a member of the 1976 USA team who toured Taiwan and Korea. Yandle currently works in commercial real estate for Newmark Cornish and Carey as executive VP and managing director. He lives in Menlo Park with his wife, Heather, and kids Jackson, Nicholas and Evelyn.

SFGIANTS.COM

# Dave Groeschner >>> Senior Director of Athletic Training



**Medical & Training Staff** 

Dave Groeschner enters his 26th season with the San Francisco Giants and 27th year overall in baseball. He begins his fifth season in his current role as Senior Director of Athletic Training overseeing the Giants Major League medical staff and the entire medical department, working closely with the team physicians on all player health related matters. Previously, he served as the Head Athletic Trainer for 11 seasons before being promoted to his current role. During his time as Head Athletic Trainer from 2007 to 2017, Dave was part of three World Series championship teams and served as the Head Athletic Trainer for the 2007 MLB All-Star Game in San Francisco. Groeschner had previously spent four seasons serving in a dual role as Assistant Athletic Trainer and Strength and Conditioning Coach for the Giants from 2000-03 and then served as the club's Assistant Athletic Trainer from 2005-06. He previously served as Athletic Trainer for the Triple-A Fresno Grizzlies during the 1999 season, after logging two years at Class-A Advanced San Jose and one campaign at Rookie-Level Bellingham. Groeschner also served as the Giants minor league Medical Coordinator during the 2000-01 seasons. In 2017, he served as Athletic Trainer for Team Netherlands during the World Baseball Classic, traveling to South Korea, Japan and Los Angeles with team. He earned a Bachelor's Degree in Physical Education from the University of South Carolina. Groeschner is a member of the Professional Baseball Athletic Trainers Society (PBATS) and the National Athletic Trainers Association. He serves as the Co-director of the San Francisco Giants Sports Medicine Conference held annually. He and his wife, Aimee, and daughters, Katie and Karmyn, reside in Mesa, AZ.



# Anthony Saglimbeni, M.D. ➤ Head Team Physician

Anthony Saglimbeni is board certified in internal medicine and sports medicine. Saglimbeni is President of West Coast Sports Institute, (formerly South Bay Sports and Preventive Medicine) with offices in Santa Clara and San Francisco. Saglimbeni is also a team physician for the San Francisco 49ers, Santa Clara University Athletics, and Bellarmine College Prep. He has also been a sports medicine development consultant for Dignity Health and consulted in the development of COVID Protocols for several organizations in 2020 in the Bay Area. His passion for concussion medicine has culminated in the birth of the California Concussion Institute.



# Ken Akizuki, M.D. → Head Team Orthopedist

Ken Akizuki is a board certified orthopedic surgeon who completed a Sports Medicine Fellowship at Lenox Hill Hospital in New York City. He has many athletic affiliations in the Bay Area and is an active member of the sports medicine community. Dr. Akizuki is the head team orthopedic surgeon for the San Francisco Giants organization and is also the team physician for USF, Santa Clara University, SF State University, Sacramento St. University and San Francisco City College. He also serves as an orthopedic consultant for Skyline College. In addition to this, Akizuki is also a committee member of the Medical Advisory Committee for Major League Baseball, as well as the founder of the Center for Joint Preservation. He also recently joined the West Coast Sports Institute.



# Robert E. Murray, M.D., M.P.A. ➤ Team Physician

Robert Murray, the director of Dignity Health Sports Medicine Team, returns for his 24th year as a physician consultant to the Giants. A practicing physician in San Francisco for the last 47 years, he received his medical degree from the University of Michigan and specialty training at St. Louis University.



# Ben Ma, M.D. ➤ Team Orthopedist

Dr. C. Benjamin Ma is an orthopaedic surgeon, who specializes in sports medicine and shoulder surgery. Dr. Ma is a Professor of Orthopaedic Surgery and has been practicing at UCSF for the past 19 years, and he currently serves as the Vice Chair of Adult Clinical Operations of the Department of Orthopaedic Surgery. He recently finished his 12 year tenure as the Chief of the Sports medicine and Shoulder Service where the division has grown into an internationally renowned clinical and research center. Dr. Ma has worked extensively with professional athletes, as well as high school and college athletes and weekend warriors.



## Anthony Reyes >>> Head Athletic Trainer

Anthony Reyes enters his 11th season on the Giants' training staff and his 19th season overall in the Giants organization. Reyes previously spent four seasons as an Athletic Trainer for the Triple-A Fresno Grizzlies. He also spent two seasons (2006-07) with Double-A Connecticut and worked with the Arizona Rookie team in 2005 after completing an internship for the Major League club in 2004. He earned a Bachelor's Degree in Kinesiology from San Jose State University in 2004. Reyes is certified by the National Athletic Trainer's Association. He and his wife, Fay, and daughters, Amelia and Audrey, reside in Martinez, CA.



# Tony Reale ➤➤ Physical Therapist

Tony Reale will embark on his 16th season in the Giants organization and his seventh on the Major League staff. He previously worked as the organization's Physical Therapist in Arizona. He's also worked in Health South in Connecticut, presenting state-wide to employees on biomechanics of throwing, pathology and rehabilitation. Reale earned a Master's of Science in Physical Therapy from Sacred Heart University (Fairfield, CT), where he also played baseball for two years. He later went on to earn his Doctorate of Physical Therapy from the University of Scranton. Reale resides in San Antonio, TX with his wife, Marissa, and two kids Elyse and Rocco.



## L.J. Petra >>> Assistant Athletic Trainer

L.J. Petra begins his 14th season in San Francisco's organization and his third as the Assistant Athletic Trainer with the Major League club. From 2018-2019, he was the Coordinator of Minor League Trainers. Prior to that he spent the 2014-2017 with the Giants Triple-A affiliate and was with Double-A Richmond the previous two seasons (2012-13) after working with Class-A Advanced San Jose for two years (2010-11). In 2009, he worked as an athletic trainer for Class-A Augusta. He spent two seasons as Assistant Athletic Trainer and Head Strength and Conditioning Coach for the Bowie Baysox, Baltimore's Double-A affiliate from 2007-2008. Petra graduated from the University of Connecticut in 2004 with a B.S. in Sports Medicine. He has certifications with the National Athletic Trainers Association, National Strength and Conditioning Association and the National Academy of Sports Medicine. L.J resides in Scottsdale with his wife Carly and his two children, Ellie (8) and Austin (5).



## Brad Lawson ➤➤ Strength and Conditioning Coach

Brad Lawson enters his fourth season as the Giants Head Strength and Conditioning Coach and his 11th season overall in the Giants' organization. He previously worked as the club's Minor League Strength and Conditioning Coordinator for three seasons. Prior to that, Lawson spent two years with the Giants Triple-A affiliate and was with Double-A Richmond and Class-A Augusta the previous two seasons (2012–13). This marks his 14th season overall in professional baseball, having also worked with the Chicago Cubs and Washington Nationals. Lawson earned a dual degree in Kinesiology (BKin) and Education (MEd) from the University of New Brunswick (Fredericton, NB, Canada), is CSCS and RSCC certified through the National Strength and Conditioning Association. He resides in Scottsdale, AZ with his wife Kristen, daughter Layla and son, Jax.



# Saul Martinez >>> Assistant Strength & Conditioning Coach / Sport Science Specialist

Saul Martinez begins his eighth year in the Giants organization and his fifth as the Major League Assistant Strength and Conditioning Coach. Martinez oversees the club's sport science needs. Prior to his current role, he spent three seasons as the Giants' Latin American Strength and Conditioning Coordinator, where he was responsible for the physical development of all the Latin minor league players in the organization. He was also the Arizona League Strength & Conditioning Coach for the Giants in 2014.



## Leron Sarig ➤➤ Director of Performance Nutrition

Leron Sarig embarks on her fourth full season in the Giants organization after serving as a consultant with the club in 2018. She is based in Arizona and spends most of her time with the Major League club while also providing support to minor league teams and rehabbing players throughout the year. Prior to joining the Giants, she was a performance dietitian for EXOS. She obtained her Master's Degree from Florida State University.



## Chrissy Yuen >>> Coordinator of Medical Administration

Chrissy Yuen is entering her 17th season with the Giants medical department, and is responsible for providing administrative support to the Major and Minor League medical teams, as well as Giants physicians. She is a Bay Area native, graduate of the University of California, Davis and received her Master's in Sport Management from the University of San Francisco.

SFGIANTS.COM

Medical Staf



Hiroki Sato begins his second season on the Major League staff in 2022. Sato was an Athletic Trainer on Sacramento's staff in 2019 and at the Alternate Training Site in 2020. In 2018 he worked in the same capacity with Double-A Richmond. He spent 2017 with Augusta and the previous three seasons with the Arizona Rookie Giants. He also spent one season in the Los Angeles Dodgers minor league system working at the rookie ball level. During the 2014-2015 season, he served as the Head Athletic Trainer of San Juan Senadores during the Liga de Béisbol Profesional Roberto Clemente in San Juan, PR. Sato earned a Bachelor's Degree in Athletic Training from Grand Canyon University in Phoenix, AZ and another Bachelor's Degree in Physical Education from International Budo University in Chiba, Japan. He received his M.S. from California University of Pennsylvania. He began his interest in professional baseball as an undergraduate intern (PBATS & JBATS) with the Seattle Mariners, San Diego Padres, and Texas Rangers while attending Grand Canyon University. He is a member of the NATA, NSCA, and NASM. Sato has been in the United States for 11 years, arriving from his hometown of Oita, Prefecture

MAJOR LEAGUE MEDICAL & TRAINING STAFF



# Eric Ortega >>> Medical Review Analyst

Eric Ortega enters his third season as a Medical Review Analyst with the Giants after spending the previous six seasons as an Assistant Athletic Trainer for the Giants. Ortega previously spent the 2013-2014 seasons as an Athletic Trainer for the Triple-A Fresno Grizzlies, where he was named the 2013 PCL Athletic Trainer of the Year by the Professional Baseball Athletics Trainers Society. This year marks his 17th season overall within the Giants organization, as he worked with the Arizona squad in 2006-07, Augusta in 2008, and in Double-A with Connecticut and Richmond from 2009-2011. He earned a B.S. in Kinesiology in 2003 at CSU Sacramento and is certified by the National Athletic Trainer's Association (NATA). Ortega resides in Walnut Creek, CA.

# **MEDICAL CONSULTANTS**

| Podiatry      | Larry Oloff, D.P.M.  | Dentist  |
|---------------|----------------------|--|
| Ophthalmology | Daniel Goodman, M.D. | Internal Medicine - Scottsdale, AZ Erik Dean, D.O. |
| Chiropractor  | Michael Gazdar, D.C. | Orthopedist - Scottsdale, AZ Dr. Michael Lee, M.D. |
| Dermatologist | Dan Wall, M.D.       |  |
| Hand Surgeon  | Scott Hansen, M.D.   |  |

# **Major League Clubhouse Operations**



## Abe Silvestri >>> Senior Director of Team Operations

Abe Silvestri enters his third season as the club's Director of Team Travel and Clubhouse Operations after spending the previous five seasons as the Giants Visiting Clubhouse Manager. In 2018 and 2019, Silvestri was voted the Visiting Clubhouse Manager of the Year by his peers throughout Major League baseball. The Stanwood, WA native began his career in sports in 2006 as the Head Assistant Baseball Coach at Central Washington University. He went on to become the Athletic Director at Cle Elum-Roslyn High School in 2010 before moving to Washington State University in 2012 as the Director of Baseball Operations. Silvestri received his bachelor's in education and master's degree in athletic administration from Central Washington University and was recently recognized with the "Distinguished Alumni Under 40" award by his alma mater. Silvestri and his wife, Chelsea, have three children, Henry, Augie and Annie and they reside in Bellingham, WA.



## Mike Murphy >>> Senior Advisor, Home Clubhouse

"Murph" has been a fixture with the Giants since the team moved west in 1958. In recognition of his lifelong commitment to the organization, the Giants clubhouse at Oracle Park is named the Mike Murphy Clubhouse. In his 60+ years, Murphy has never missed a Giants' home game. The San Francisco native is in his 65th season with the Giants. Murphy began his career in professional baseball as bat boy for the San Francisco Seals (AAA) from 1954-57, before becoming the Giants' bat boy during the 1958-59 seasons. He became visiting clubhouse attendant in 1960 when the club moved to Candlestick, a job he held until his promotion in 1980. Murphy and his wife, Carole, live in San Bruno with their children, Andrea and Michele; grandchildren, Tori-Lynn and Jeremiah; and Abby, the clubhouse dog.



## Brad Grems >>> Senior Manager, Home Clubhouse & Major League Equipment

Brad Grems enters his eighth season with the Giants and 23rd in Major League Baseball. Prior to joining the Giants, Brad spent the previous 15 seasons (2001-2014) with the Arizona Diamondbacks, working in the visiting clubhouse. In his time with the Diamondbacks, he worked numerous special events including the 2001 World Series, 2011 MLB All-Star Game and 2006, 2009 and 2013 World Baseball Classic. He also worked as the Home Clubhouse/Equipment Manager for the Salt River Rafters of the Arizona Fall League in 2012 and 2014. As the Giants' Manager, Home Clubhouse & Major League Equipment, he handles the day-to-day operations of the Giants home clubhouse and manages all aspects of the equipment at home and on the road. Grems graduated in 2004 from Arizona State University with a Bachelor's Degree in Communications. He and his wife, Ashley, reside in Phoenix, AZ.



## James Uroz >>> Manager, Team Travel

James Uroz enters his 13th season with the Giants' and his first as the Manager of Team Travel. He spent his first four seasons working for the visiting clubhouse, and is now in his ninth season working on the home side. He earned his BA in Business Administration from Saint Mary's College in 2014. Uroz and his wife, Sara, reside in San Bruno, CA.



# Gavin Cuddie → Manager, Visiting Clubhouse

Gavin Cuddie is entering his eighth season with the San Francisco Giants and his third as the Manager, Visiting Clubhouse. He spent his first five seasons in the organization as an attendant in the visiting clubhouse. Cuddie graduated from Washington State University with a Bachelor's Degree in Journalism and Media Production. He worked five years as a student manager with the Cougars baseball team. The Seattle native resides in the Pacific Northwest during the offseason, and makes his home in the Bay Area during the baseball months.



## Brandon Evans ➤➤ Coordinator, Umpire Room & Home Clubhouse

Brandon Evans begins his 27th season with the Giants, having been employed by the organization since 1996. Evans assists with the day-to-day operations of the Giants home clubhouse and oversees the umpire's room. He has worked numerous special events including all the Giants' World Series appearances since 2002, the 2007 All-Star Game and he worked for Team Japan in the World Baseball Classic in 2009 and 2013. Evans was born, raised and currently resides in San Francisco.



## Mark Sagrafena >>> Coordinator, Visiting Clubhouse Food Services

Mark Sagrafena is entering his 22nd season with the Giants. He oversees all kitchen and food operations for the visiting team's coaches, players and staff in the visiting clubhouse. Mark was born and raised in the Bay Area and attended the College of San Mateo. He currently resides in the East Bay with his wife Kristina.



## Jeff Wallace >>> Coordinator, Player & Family Services

Jeff Wallace is entering his fifth season with the Giants and his first as the Coordinator, Player & Family Services after spending the last three seasons as an Assistant in the visiting clubhouse. He graduated from Texas A&M University in 2017 and is currently pursuing his Master's in Learning and Organizational Change at Northwestern University. Originally from Austin, TX, he now lives in San Francisco.



# Decnoy Inthavone ➤ Executive Performance Chef

Dec Inthavone is entering his third season with the San Francisco Giants and his second season as the Executive Performance Chef. Dec oversees all culinary operations for the Giants Home Clubhouse. He also works closely with the Director of Performance Nutrition to maximize the performance and health of the Major League players through the use of high quality, nutritious food in a refined, elevated, and team-centered dining experience. Chef Dec was born in Santa Rosa, CA, and raised in Columbus, OH. He splits his residency in Long Beach, CA with his wife Laura and in San Francisco during the season.

# Additional Clubhouse Staff







**Austin Ginn** 



Riley Halpin



Arturo Mava





## MLB DEBUT

June 9, 2013 vs. CLE (w/DET)

# FIRST MLB HIT (AS A BATTER)

None

# CAREER HIGHS AND STREAKS ◀

### **INNINGS PITCHED (STARTER)**

6.0, 6/9/13 vs. CLE (w/DET)

## INNINGS PITCHED (RELIEVER)

3.0 (3x), last: 5/9/15 vs. HOU (w/LAA)

## MOST STRIKEOUTS

7. 6/9/13 vs. CLE (w/DET)

## HITS ALLOWED

7, 6/26/13 vs. LAA (w/DET)

# **RUNS ALLOWED**

FIRST MLB WIN

5 (2x), last: 8/28/13 vs. OAK (w/DET)

## WALKS

3 (4x), last: 4/1/21 at SEA (w/SF)

June 9, 2013 vs. CLE (w/DET)

### HOME RUNS ALLOWED

2 (2x), last: 4/14/15 at TEX (w/LAA)

# SCORELESS INNINGS STREAK

## 20.2, 7/10-8/26/21 (w/SF)

# 10+ STRIKEOUT GAMES

April 28, 2017 at TEX (w/LAA)

None

## WINNING STREAK

FIRST MLB SAVE

4 games, 4/20-7/22/21 (w/SF)

#### LOSING STREAK

6 games, 6/26/13-4/26/15

### CAREER TRANSACTIONS <



Signed by Boston as a non-drafted free agent on July 2, 2005; signed by Red Sox scout Alejandro Rodriguez.



Welcomed by Florida from Boston with LHP Hunter Jones on November 5, 2009. OF Jeremy Hermida joined Boston in return.



Signed by Detroit as a minor league free agent on November 8, 2012.



Welcomed by Los Angeles-AL from Detroit on March 21, 2014. IF Andrew Romine joined Detroit in return.



Welcomed by Philadelphia from Los Angeles-AL on December 6, 2018. RHP Luis García joined the Phillies in return.



Placed on the 10-day injured on August 21, 2020 (testicular contusion)...transferred to the 60-day injured list on September 13, 2020 and missed the remainder of the year.



Signed by San Francisco to a one-year Major League contract with a team option for 2022 on March 6, 2021.



Placed on the 10-day injured list from May 13, 2021 (retro to May 10) - May 20, 2021 with a right ankle sprain.





Pitched for Venezuela in the 2017 World Baseball Classic



Pitched for Anzoátegui in the Venezuelan Winter League following the 2014 season and was named the VWL Pitcher of the Year.



Began playing winter ball in the off-season in Venezuela at age 17, playing alongside big leaguers like Juan Rivera and Victor Martínez. "I learned so much in winter ball," Alvarez says. It helped him get accustomed to playing in full stadiums and in championship situations, such as the Caribbean Series in Puerto Rico in 2010.



His name is Jose Ricardo and instead of calling him Ricky in his hometown, people call him Kiké.



His favorite hobby is watching soccer on TV. His favorite team is FC Barcelona and his favorite player is Andrés Iniesta, who spent most of his career (22 years) with the club.



In San Francisco, the favorite outings for him and his family are visiting the sea lions at Pier 39 and going to the Jumpity Bumpity Indoor Playground at Serramonte Center in Daly City.



Married his wife, Kairely Petitty, on October 29, 2016. They have one daughter, Emma Daniela.

# 2021 SEASON

- Finished his first season in a Giants uniform as one of six Giants relievers who made at least 50 appearances with a sub-3.00 ERA.
- Last 37 regular season appearances: 3-1, 1.31 ERA (5er, 34.1ip), .198 BAA.
- Did not allow a run in 47 of his last 53 outings dating back to May 23.
- Posted a 1.50 ERA (8er, 48.0ip) with 27 strikeouts and a .186 BAA in 48 games after June 1...the 1.50 ERA was second-lowest in the NL (min. 40 appearances) in that time behind NYM's Aaron Loup (0.41).
- Did not allow a homer in his last 48.0 innings dating to June 1, the second-longest active streak in the Majors (MIA's Richard Bleier was first at 50.2ip)...the last homer he allowed was to Albert Pujols on May 29 at LAD.

- His 0.29 HR/9.0ip ratio was ninth-lowest in MLB (seventh lowest in NL) among qualified relievers.
- Stranded 29 of his 36 inherited runners (80.6%)...his 19.4% of inherited runners scored was third-lowest in the NL (min. 30 IR).
- Batters were 22-for-116 (.190) off his sinker.

## **POSTSEASON**

- Appeared on his second career postseason roster.
- Made a single postseason appearance with SF on October 12 for Game 4 of the NLDS...stranded the two runners he inherited on three pitches (0.1 inning).

## **ALVAREZ CAREER PITCHING**

| Year Club            | W-L   | ERA  | G   | GS  | CG-SH | sv | IP    | Н   | R   | ER  | HR | НВ | BB  | S0  | WP | AVG  |
|----------------------|-------|------|-----|-----|-------|----|-------|-----|-----|-----|----|----|-----|-----|----|------|
| 2006 DSL Red Sox-R   | 2-1   | 1.61 | 15  | 8   | 0-0   | 0  | 61.2  | 46  | 20  | 11  | 1  | 2  | 19  | 64  | 4  | .205 |
| 2007 GCL Red Sox-R   | 4-1   | 1.84 | 11  | 9   | 0-0   | 0  | 49.0  | 36  | 24  | 10  | 4  | 0  | 14  | 38  | 1  | .202 |
| 2008 Greenville-A    | 8-9   | 5.70 | 24  | 19  | 0-0   | 0  | 107.1 | 118 | 74  | 68  | 15 | 3  | 37  | 86  | 4  | .281 |
| 2009 Salem-A         | 1-1   | 4.74 | 12  | 0   | 0-0   | 0  | 24.2  | 32  | 15  | 13  | 1  | 0  | 6   | 11  | 1  | .308 |
| Lowell-A             | 8-3   | 1.52 | 14  | 12  | 2-2   | 0  | 83.0  | 60  | 17  | 14  | 4  | 8  | 10  | 63  | 0  | .203 |
| 2010 Greensboro-A    | 10-3  | 3.58 | 26  | 13  | 0-0   | 0  | 108.0 | 114 | 52  | 43  | 9  | 3  | 32  | 113 | 6  | .273 |
| 2011 Jupiter-A       | 6-5   | 2.96 | 15  | 14  | 0-0   | 0  | 82.0  | 79  | 32  | 27  | 2  | 1  | 19  | 73  | 2  | .258 |
| Jacksonville-AA      | 2-6   | 5.35 | 12  | 12  | 0-0   | 0  | 65.2  | 80  | 47  | 39  | 9  | 1  | 22  | 45  | 4  | .308 |
| 2012 Jacksonville-AA | 6-9   | 4.22 | 25  | 24  | 3-1   | 0  | 136.1 | 141 | 66  | 64  | 8  | 6  | 26  | 70  | 2  | .274 |
| 2013 Toledo-AAA      | 8-6   | 2.80 | 21  | 20  | 1-0   | 1  | 128.2 | 114 | 46  | 40  | 11 | 3  | 25  | 115 | 4  | .235 |
| Detroit              | 1-5   | 5.82 | 14  | 6   | 0-0   | 0  | 38.2  | 42  | 26  | 25  | 7  | 2  | 16  | 31  | 0  | .280 |
| 2014 Salt Lake-AAA   | 0-2   | 6.75 | 6   | 6   | 0-0   | 0  | 30.2  | 35  | 25  | 23  | 8  | 4  | 15  | 17  | 0  | .285 |
| Los Angeles-AL       | 0-0   | 0.00 | 2   | 0   | 0-0   | 0  | 0.2   | 1   | 0   | 0   | 0  | 0  | 0   | 1   | 0  | .333 |
| AZL Angels-R         | 0-0   | 0.00 | 1   | 1   | 0-0   | 0  | 1.0   | 0   | 0   | 0   | 0  | 0  | 1   | 0   | 0  | .000 |
| 2015 Los Angeles-AL  | 4-3   | 3.49 | 64  | 0   | 0-0   | 0  | 67.0  | 58  | 29  | 26  | 5  | 5  | 23  | 59  | 1  | .228 |
| 2016 Los Angeles-AL  | 1-3   | 3.45 | 64  | 0   | 0-0   | 0  | 57.1  | 71  | 29  | 22  | 4  | 1  | 15  | 51  | 2  | .298 |
| Salt Lake-AAA        | 1-0   | 2.45 | 5   | 0   | 0-0   | 0  | 7.1   | 5   | 3   | 2   | 0  | 0  | 5   | 7   | 0  | .208 |
| 2017 Los Angeles-AL  | 0-3   | 3.88 | 64  | 0   | 0-0   | 1  | 48.2  | 50  | 23  | 21  | 7  | 0  | 12  | 45  | 1  | .263 |
| Salt Lake-AAA        | 0-0   | 2.31 | 9   | 0   | 0-0   | 0  | 11.2  | 10  | 3   | 3   | 0  | 0  | 2   | 10  | 1  | .227 |
| 2018 Los Angeles -AL | 6-4   | 2.71 | 76  | 0   | 0-0   | 1  | 63.0  | 51  | 20  | 19  | 3  | 2  | 22  | 59  | 1  | .217 |
| 2019 Philadelphia    | 3-4   | 3.36 | 67  | 1   | 0-0   | 1  | 59.0  | 66  | 25  | 22  | 8  | 1  | 18  | 51  | 3  | .284 |
| 2020 Philadelphia    | 0-0   | 1.42 | 8   | 0   | 0-0   | 0  | 6.1   | 7   | 1   | 1   | 0  | 0  | 3   | 6   | 0  | .292 |
| 2021 San Francisco   | 5-2   | 2.37 | 67  | 1   | 0-0   | 0  | 64.2  | 53  | 23  | 17  | 2  | 0  | 19  | 42  | 1  | .217 |
| Minor Totals         | 56-46 | 3.58 | 196 | 138 | 6-3   | 1  | 897.0 | 870 | 424 | 357 | 72 | 31 | 233 | 712 | 29 | .256 |
| A.L. Totals          | 12-18 | 3.69 | 284 | 6   | 0-0   | 2  | 275.1 | 273 | 127 | 113 | 26 | 10 | 88  | 246 | 5  | .255 |
| N.L. Totals          | 8-6   | 2.77 | 142 | 2   | 0-0   | 1  | 130.0 | 126 | 49  | 40  | 10 | 1  | 40  | 99  | 4  | .252 |
| M.L. Totals          | 20-24 | 3.40 | 426 | 8   | 0-0   | 3  | 405.1 | 399 | 176 | 153 | 36 | 11 | 128 | 345 | 9  | .254 |

<sup>\*</sup>Led League

# OTHE

| ALVAREZ'S M.L. BATTINI |
|------------------------|
|------------------------|

| M.L. Batting | AVG  | G   | AB | R | Н | 2B | 3B | HR | RBI | SH | SF | HP | BB-I | S0 | SB-CS | SLG  | OBP  | OPS  | Е |
|--------------|------|-----|----|---|---|----|----|----|-----|----|----|----|------|----|-------|------|------|------|---|
| Career       | .000 | 426 | 4  | 1 | 0 | 0  | 0  | 0  | 0   | 1  | 0  | 0  | 3-0  | 2  | 0-0   | .000 | .429 | .429 | 3 |

LAST HOME RUN: None

# **CAREER FIELDING RECORD**

| M.L. Fi | elding | Position | PCT  | G   | P0 | Α  | E | TC | DP |  |
|---------|--------|----------|------|-----|----|----|---|----|----|--|
|         | Career | Pitcher  | .966 | 426 | 24 | 62 | 3 | 89 | 6  |  |
|         |        |          |      |     |    |    |   |    |    |  |

# **DIVISION SERIES RECORD**

| Year Club, Opp   | W-L | ERA  | G | GS | CG-SH | SV | IP  | Н | R | ER | HR | НВ | BB | S0 | WP | AVG  |
|------------------|-----|------|---|----|-------|----|-----|---|---|----|----|----|----|----|----|------|
| 2013 DET vs. OAK | 0-0 | 0.00 | 1 | 0  | 0-0   | 0  | 3.0 | 0 | 0 | 0  | 0  | 0  | 1  | 3  | 0  | .000 |
| 2021 SF vs. LAD  | 0-0 | 0.00 | 1 | 0  | 0-0   | 0  | 0.1 | 0 | 0 | 0  | 0  | 0  | 0  | 0  | 0  | .000 |
| LDS Totals       | 0-0 | 0.00 | 2 | 0  | 0-0   | 0  | 3.1 | 0 | 0 | 0  | 0  | 0  | 1  | 3  | 0  | .000 |

# **WORLD BASEBALL CLASSIC RECORD**

| Year Country   | W-L | ERA  | G | GS | CG-SH | SV | IP  | Н | R | ER | HR | НВ | BB | S0 | WP | AVG  |
|----------------|-----|------|---|----|-------|----|-----|---|---|----|----|----|----|----|----|------|
| 2017 Venezuela | 0-0 | 2.25 | 4 | 0  | 0-0   | 0  | 4.0 | 4 | 2 | 1  | 0  | 0  | 2  | 3  | 0  | .235 |

# RETTAUERBACH #90

(iii) None



**POSITION** 

HEIGHT

WEIGHT

**BATS/THROWS** 

SIGNED THROUGH

185

R/R

2022

FULL NAME | BRETT WESLEY AUERBACH

**DOB | AUGUST 27, 1998** 

2022 OPENING DAY AGE 123

BIRTHPLACE | MISSION VIEJO, CA, USA

M.L. SERVICE | NONE

**OPTIONS USED | 0/3** 

HOW OBTAINED | SIGNED AS A NON-DRAFTED FREE AGENT ON JUNE 19, 2020

MINOR LEAGUE ACCOLADES

## ▶ 2021 MILB.COM ORGANIZATION ALL-STAR (SAN FRANCISCO)



Born in Mission Viejo, CA, which is located in Orange County. The city gets its name from Rancho Mission Viejo, a large Spanish land grant from which the community was founded.



Starred at Tesoro High in nearby Las Flores, CA. Named a firstteam All-South Coast League during his senior season.



Enters the 2022 season as the Giants 30thbest prospect according to MLB.com



After two years at Saddleback, Auerbach was drafted by Colorado in the 40th round of the 2018 draft. He didn't sign and attended the University of Alabama.

# SADDLE UP PARTNER

Stayed near home his first two years of college, attending and playing baseball at nearby Saddleback College. He was named first team Orange Empire in each of his seasons there. As a sophomore he led the Gauchos in hits, doubles, runs and stolen bases while hitting .362.

# TURNING THE TIDE

As a junior with Alabama in 2019, Auerbach split time between catcher and third base. In 55 games (54 starts) he hit .270 was was tied for the team lead in doubles (12) and stolen bases (nine). He ranked third on the team in hits and runs while he was fourth in RBI and total bases.

He started all 17 games in the abbreviated 2020 season and hit .388 (26-for67) as a senior. Led the team in hits (26). doubles (eight), runs (22) and stolen bases (12) while reaching base safely in 16 of the 17 games. He was named to Collegiate Baseball News' All-America Second Team.

# **2021 SEASON**

- Appeared at two levels during his first full professional season after being signed as a non-drafted free agent following the shortened 2020 draft.
- Raked to open the year at Low-A San jose, hitting .342 in 34 games while stealing 12 bases.
- · Promoted to High-A Eugene on July 1 and spent the rest of the year there.
- Slugged 15 homers in 53 games with Eugene...also posted an .866 OPS.
- Went 2-for-16 during Eugene's playoff series with Spokane.
- Between his time in San Jose and Eugene he saw action defensively at catcher, second base, third base as well as all three outfield positions.

## AUERBACH CAREER BATTING

| Year Club        | AVG  | G  | AB  | R  | Н  | 2B | 3B | HR | RBI | SH | SF | HP | BB-I | S0 | SB-CS | SLG  | OBP  | OPS  | Ε |
|------------------|------|----|-----|----|----|----|----|----|-----|----|----|----|------|----|-------|------|------|------|---|
| 2021 Sann Jose-A | .342 | 34 | 117 | 23 | 40 | 11 | 2  | 2  | 17  | 0  | 3  | 3  | 22-0 | 29 | 12-5  | .521 | .448 | .969 | 3 |
| Eugene-A         | .256 | 53 | 199 | 40 | 51 | 8  | 1  | 15 | 39  | 1  | 0  | 5  | 18-0 | 60 | 18-2  | .533 | .333 | .866 | 4 |
| Minor Totals     | .288 | 87 | 316 | 63 | 91 | 19 | 3  | 17 | 56  | 1  | 3  | 8  | 40-0 | 89 | 30-7  | .528 | .379 | .907 | 7 |

# **CAREER TRANSACTIONS** <



Signed as a non-drafted free agent on June 19, 2020; signed by Giants scout Jeff Wood.



WEIGHT

**BATS/THROWS** 

SIGNED THROUGH

M.L. SERVICE | NONE

6-1

210

2022

FULL NAME | PATRICK LEE BAILEY DOB | MAY 29, 1999

2022 OPENING DAY AGE 122

BIRTHPLACE | GREENSBORO, NC, USA

OPTIONS USED | 0/3

HOW OBTAINED I GIANTS 1ST ROUND PICK (13TH OVERALL) IN 2020 DRAFT



MINOR LEAGUE ACCOLADES

## LOW-A WEST PLAYER OF THE WEEK (8/29/21 W/SAN JOSE)

## 2021 AFL RISING STARS GAME (SCOTTSDALE)



Was born in Greensboro, NC. Greensboro is the third-most populous city in North Carolina. Prior to 1895 it was spelled Greensborough. Fellow Giant Jaylin Davis was also born in Greensboro.



Attended Wesleyan Academy in High Point, NC where he led them to consecutive independent schools state championships as a junior and senior

Enters the 2022 season as the Giants eighth-best prospect according to MLB.com and their 15th-best according to Baseball America.

Bailey, LHP Nick Swiney, who was SF's second-round pick in 2020, and IF Will Wilson, whom the Giants welcomed from Los Angeles-AL in a trade, were all teammates at NC State.

# AT NORTH CAROLINA STATE

Despite the shortened 2020 season, he ranked tied for second in RBI (20), third in walks (17) and tied for fourth in home runs (6) among all ACC players.

As a sophomore in 2019, Bailey was named First Team All-ACC, ABCA All-Region and Collegiate Baseball Third Team All-American after compiling a .288 clip with 68 hits, 17 doubles, 10 homers and a .513 slugging percentage.

Was one of 14 semifinalists for the Buster Posey Award in 2019, given to the nation's best catcher. He was named to USA Baseball's Collegiate National team roster.

In 2018, Bailey led all ACC freshmen in hitting (.321), total bases (113) and slugging (.604) while also setting a new NC State freshman home run record (13) on his way to being named the ACC Freshman of the Year.



Bailey and Padres outfielder Wil Myers are the only two players to be drafted out of Wesleyan High School.



Joined the Giants Alternate Training Site after being selected in the 1st round of the abbreviated 2020 draft. This was Bailey's first foray into professional baseball with no minor league season.



Will be participating in his second Major League Spring Training. He was a non-roster invite in 2021 as well, appearing in 14 games for the Giants while going 1-for-13 with two RBI, three walks and six strikeouts.

Garnered the nickname Patty Barrels from his NC State teammates from all the hard contact and home runs he hit during college.



He and his wife, Leigha Bruce, were married on November 15, 2020. Bailey proposed in Turks and Caicos during a vacation over Christmas break 2019.



Bailey's favorite snack is peanut butter or anything with peanut butter in it or on it. Pretzels, apples, whatever.



Bailey was a groomsmen in Will Wilson's wedding while they were at NC State.

# 2021 SEASON

- Began his first professional season with High-A Eugene...appeared in 33 games and hit .185 with a .586 OPS.
- Was reassigned to the Arizona Complex League on June 26 and then eventually assigned to Low-A San Jose on July 12 where he'd finish the season.
- Turned in a great 47 games with the SJ Giants, hitting 322 with a .946 OPS, 16 doubles, seven homers and 24 RBI in 47 games to help them capture the Low-A West Championship.
- From July 20 through the end of the season, Bailey's .338 average and .988 OPS were third-best among qualified players in the Low-A West.
- Named the Low-A West Player of the Week for the week of August 23-29.
- Played for Scottsdale in the Arizona Fall League after the season, hitting .292 with three doubles, one homer five RBI, a .375 OBP and a .792 OPS.
- Was named to the AFL Fall Stars Game.

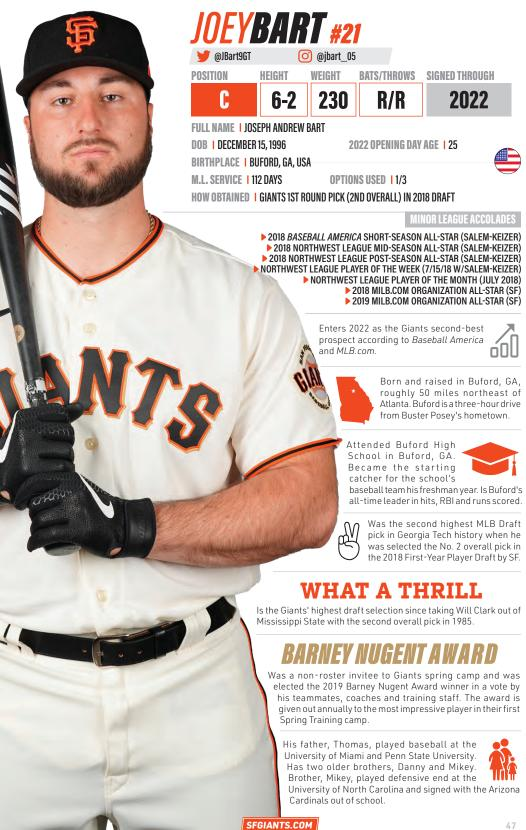
## **BAILEY CAREER BATTING**

| Year Club      | AVG  | G  | AB  | R  | Н  | 2B | 3B | HR    | RBI   | SH    | SF | HP | BB-I | S0 | SB-CS | SLG  | OBP  | OPS  | Е  |
|----------------|------|----|-----|----|----|----|----|-------|-------|-------|----|----|------|----|-------|------|------|------|----|
| 2020           |      |    |     |    |    |    |    | - Did | Not P | lay - |    |    |      |    |       |      |      |      |    |
| 2021 Eugene-A  | .185 | 33 | 135 | 13 | 25 | 9  | 0  | 2     | 15    | 0     | 0  | 2  | 18-1 | 43 | 6-0   | .296 | .290 | .586 | 3  |
| ACL Giants BlR | .400 | 2  | 5   | 3  | 2  | 0  | 0  | 0     | 0     | 0     | 0  | 0  | 2-0  | 1  | 0-0   | .400 | .571 | .971 | 0  |
| San Jose-A     | .322 | 47 | 177 | 45 | 57 | 16 | 0  | 7     | 24    | 0     | 1  | 1  | 28-0 | 47 | 1-1   | .531 | .415 | .946 | 7  |
| Minor Totals   | .265 | 82 | 317 | 61 | 84 | 25 | 0  | 9     | 39    | 0     | 1  | 3  | 48-1 | 91 | 7-1   | .429 | .366 | .795 | 10 |

# **CAREER TRANSACTIONS**



Selected by San Francisco in the first round (13th overall) of the 2020 First-Year Player Draft; signed by Giants scout Mark O'Sullivan.





MLB DEBUT

August 20, 2020 vs. LAA

FIRST MLB HIT

August 20, 2020 vs. LAA (double)

FIRST MLB HOME RUN

None

# CAREER HIGHS AND STREAKS **4**

HITS

3, 9/1/20 at COL

RUNS

2, 9/1/20 at COL

DOUBLES

2, 9/22/20 vs. COL

TRIPLES

1 (2x), last: 9/23/20 vs. COL

HOME RUNS

None

1 (8x), last: 7/10/21 vs. WAS

WALKS

1 (3x), last: 9/27/20 vs. SD

(3x), (ast.

STRIKEOUTS

JIKIKEUUIJ

3 (3x), last: 9/10/20 at SD

STOLEN BASES

None

HITTING STREAK

4 games (3x), last: 9/22-9/25/20

# ON-BASE STREAK

4 games (3x), last: 9/22-9/25/20

GAME-ENDING HITS

None

WALK-OFF RBI

None

# **HOME RUN LOG** ◀

**MULTI-HOMER GAMES (0)** 

None

THREE-HOMER GAMES (0)

None

**GRAND SLAMS (0)** 

None

PINCH-HIT (0)

None

INSIDE-THE-PARK (0)

None

GAME ENDING (0)

None

# LEADOFF (0)

None

EXTRA-INNING (0)

None

# **CAREER TRANSACTIONS** <



Selected by San Francisco in the first round (second overall) of the 2018 First-Year Player Draft; signed by Luke Murton .

# AT GENRGIA TECH

Was selected by Tampa Bay in the 27th round of the 2015 First-Year Player Draft, but did not sign. Enrolled at Georgia Institute of Technology to play baseball for the Yellow Jackets.

Played in 144 games, starting 143 of them at catcher or designated hitter. Hit .321 with 30 home runs, 35 doubles, 112 RBI and 115 runs scored over three years at Tech. Posted a .544 slugging pct. and .407 on-base pct. in his Tech career.

Named the 2018 Johnny Bench Award winner, the first in school history. Also named 2018 First-Team All-America selection by *Baseball America*, NCBWA, Perfect Game/Rawlings and Collegiate Baseball.

Also tabbed the 2018 Atlantic Coast Conference (ACC) Player of the Year, ACC Defensive Player of the Year and first-team all ACC selection. Led the conference in hitting with a .359 batting average. Led Georgia Tech and ranked second in the ACC in slugging pct. (.632), third in on-base pct. (.471), third in total bases (139), fourth in hits (79), and fifth with a team-high 16 home runs.

# SUMMER CATCH

Suited up for Wareham Gatemen in the Cape Cod League in 2016 between his freshman and sophomore years. Was teammates with current big leaguers Casey Mize (Tigers), Nick Margevicius (Mariners) and Zach Pop (Marlins).



Missed time with High-ASan Jose in 2019 after being hit by a pitch in his left hand and fracturing the second metacarpal.

Raked in 10 games for Scottsdale of the Arizona Fall League in 2019, hitting .333 with one double, four homers, 10 RBI and a 1.290 OPS before being hit by a pitch and suffering a non-displaced fracture of his right thumb.



Became the 12th member of the 2018 MLB draft class to make his big league debut when he did so in 2020, joining Nico Hoerner, Codi Heuer, Alec Bohm, Brady Singer, Nick Madrigal, Joey Gerber, Kris Bubic, Tarik Skubal, Alex Vesia, Casey Mize and Drew Rasmussen.

2020

Began the pandemic-shortened season at the Alternate Site before making his Major League debut on August 20 vs. the Angels. Appeared in 33 games for SF in 2020.



Has been to Major League Spring Training each year since being drafted.

# 2021 SEASON

- Spent a majority of the season at Triple-A Sacramento but did see action in two games for the Giants at the Major League level.
- Was his first full season at Triple-A after appearing in 33 games for the Giants in 2020 during the pandemic with no minor league season.
- Batted .314 with 13 doubles, 10 homers, 42 RBI and posted a .915 OPS from the beginning of the Triple-A season through August 6.
- Went on the injured list on August 7 with a quad strain and was activated on August 27.
- Batted .224 with two doubles, four RBI and a .551 OPS over his final 17 games of the season after returning from the IL.
- Hit .311 with nine of his 10 homers and an .895 OPS versus right-handed pitching with the River Cats...hit .237 with a .619 OPS vs. LHP.
- Caught 32.6 percent of basestealers (15-of-46), his highest total in the minors since Short-Season Salem-Keizer when he caught 41.6 percent (15-of-36).
- Batted .423 (11-for-26) with three extra-base hits and four RBI in 14 Spring Training games with SF.

## BART CAREER BATTING

| Year Club           | AVG  | G   | AB  | R   | Н   | 2B | 3B | HR | RBI | SH | SF | HP | BB-I | S0  | SB-CS | SLG  | OBP  | OPS  | Ε  |
|---------------------|------|-----|-----|-----|-----|----|----|----|-----|----|----|----|------|-----|-------|------|------|------|----|
| 2018 AZL Giants-OrR | .261 | 6   | 23  | 3   | 6   | 1  | 1  | 0  | 1   | 0  | 0  | 1  | 1-0  | 7   | 0-0   | .391 | .320 | .711 | 0  |
| Salem-Keizer-A      | .298 | 45  | 181 | 35  | 54  | 14 | 2  | 13 | 39  | 0  | 1  | 9  | 12-2 | 40  | 2-1   | .613 | .369 | .982 | 5  |
| 2019 San Jose-A     | .265 | 57  | 234 | 37  | 62  | 10 | 2  | 12 | 37  | 0  | 0  | 3  | 14-0 | 50  | 5-2   | .479 | .315 | .794 | 4  |
| Richmond-AA         | .316 | 22  | 79  | 9   | 25  | 4  | 1  | 4  | 11  | 0  | 1  | 0  | 7-1  | 21  | 0-2   | .544 | .368 | .912 | 1  |
| 2020 San Francisco  | .233 | 33  | 103 | 15  | 24  | 5  | 2  | 0  | 7   | 0  | 0  | 5  | 3-0  | 41  | 0-0   | .320 | .288 | .608 | 2  |
| 2021 Sacramento-AAA | .294 | 67  | 252 | 37  | 74  | 15 | 0  | 10 | 46  | 0  | 1  | 5  | 21-0 | 82  | 0-0   | .472 | .358 | .830 | 6  |
| San Francisco       | .333 | 2   | 6   | 1   | 2   | 0  | 0  | 0  | 1   | 0  | 0  | 0  | 0-0  | 2   | 0-0   | .333 | .333 | .666 | 0  |
| Minor Totals        | .287 | 197 | 769 | 121 | 221 | 44 | 6  | 39 | 134 | 0  | 3  | 18 | 55-3 | 200 | 7-5   | .512 | .348 | .860 | 16 |
| M.L. Totals         | .239 | 35  | 109 | 16  | 26  | 5  | 2  | 0  | 8   | 0  | 0  | 5  | 3-0  | 43  | 0-0   | .321 | .291 | .612 | 2  |

<sup>\*</sup>Led League

## **CAREER FIELDING RECORD**

| ielding    | Position | PCT | G  | PO  | Α  | E | TC  | DP |  |
|------------|----------|-----|----|-----|----|---|-----|----|--|
| <br>Carnor | Catchor  | 002 | 33 | 242 | 12 | 2 | 256 | n  |  |







Rogers' wedding on November 14, 2020. Rogers and Beede have both been a part of the Giants organization since 2014 (Rogers was selected in 2013 and Beede in 2014).

# STRIKEOUTS PER NINE

Has averaged just about a strikeout per inning in his 27 Major League appearances (24 starts). He's whiffed 124 in 125.2 innings pitched.

SFGIANTS.COM



| MLB | DEBUT |
|-----|-------|
|     |       |

April 10, 2018 vs. ARI

# FIRST MLB HIT (AS A BATTER)

May 30, 2019 at MIA (single)

# CAREER HIGHS AND STREAKS ◀

## **INNINGS PITCHED (STARTER)**

8.0, 7/19/19 vs. NYM

## **INNINGS PITCHED (RELIEF)**

2.1, 5/14/19 vs. TOR

## MOST STRIKEOUTS

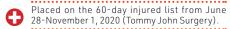
7 (6x), last: 9/26/19 vs. COL

# HITS ALLOWED

10 (2x), last: 7/30/19 at PHI

# **CAREER TRANSACTIONS**

Selected by San Francisco in the first round (14th overall) of the 2014 First-Year Player Draft; signed by Andrew Jefferson.



# FIRST MLB WIN

June 17, 2019 at LAD

**RUNS ALLOWED** 

8, 5/3/19 at CIN

5 (2x), last: 6/17/19 at LAD

3 (2x), last: 8/20/19 at CHC

SCORELESS INNINGS STREAK

**HOME RUNS ALLOWED** 

12.1, 9/2-9/13/19

**WALKS** 

# FIRST MLB SAVE

None

## 10+ STRIKEOUT GMS

None

# WINNING STREAK

2 games (2x), last: 9/7-9/13/19

## LOSING STREAK

6 games, 7/24-9/2/19



Placed on the 60-day injured list from February 26-July 6, 2021 (recovery from Tommy John surgery).



Placed on the 60-day injured list from August 17-November 7, 2021 (lower back strain).



He is known as "Young Beedah." Has a budding career as a rapper. Counts artists such as J. Cole and Mike Stud among his influences. Check out his songs on Spotify, including one called "Boston Strong," a tribute he wrote to the city in the aftermath of the marathon bombings.



His wife, Allie DeBerry, is an actress and model. She is best known for her roles in A.N.T. Farm as Paisley Houndstooth, Shake It Up as Destiny, Lazer Team as Mindy, and True Jackson, VP as Cammy. The two were married on November 26, 2017.

# **GIVING BACK**

At the age of 19, Beede got the idea for a charity called More Than Me. He wanted to help athletes find ways to give back to their communities. He partnered with Make-A-Wishand with The Miracle League, which provides disabled children the opportunity to play baseball.

# 2021 SEASON

- Began the season on the 60-day injured list while recovering from Tommy John surgery.
- Started his rehabilitation assignment with Triple-A Sacramento on May 6...made 12 rehab starts with the River Cats and went 0-3 with a 6.56 ERA (26er, 35.2ip) with 32 walks and 40 strikeouts.
- Activated from the 60-day IL on July 6 and appeared in one game for SF (July 10).
- Optioned back to Triple-A on July 11 and made four more starts before landing on the IL with a lower back strain...did not pitch the rest of the season.

# **BEEDE CAREER PITCHING**

| Year Club           | W-L   | ERA   | G   | GS  | CG-SHO | sv    | IP       | Н   | R   | ER  | HR | ΗВ | BB  | S0  | WP  | AVG  |
|---------------------|-------|-------|-----|-----|--------|-------|----------|-----|-----|-----|----|----|-----|-----|-----|------|
| 2014 AZL-Giants-R   | 0-1   | 3.12  | 4   | 4   | 0-0    | 0     | 8.2      | 8   | 4   | 3   | 0  | 0  | 4   | 11  | 0   | .242 |
| Salem-Keizer-A      | 0-0   | 2.70  | 2   | 2   | 0-0    | 0     | 6.2      | 8   | 2   | 2   | 0  | 0  | 3   | 7   | 0   | .308 |
| 2015 San Jose-A     | 2-2   | 2.24  | 9   | 9   | 0-0    | 0     | 52.1     | 51  | 22  | 13  | 2  | 1  | 9   | 37  | 3   | .254 |
| Richmond-AA         | 3-8   | 5.23  | 13  | 13  | 0-0    | 0     | 72.1     | 62  | 45  | 42  | 4  | 3  | 35  | 49  | 5   | .234 |
| 2016 Richmond-AA    | 8-7   | *2.81 | 24  | 24  | 1-1    | 0     | 147.1    | 136 | 58  | 46  | 9  | 4  | 53  | 135 | *14 | .248 |
| 2017 Sacramento-AAA | 6-7   | 4.79  | 19  | 19  | 0-0    | 0     | 109.0    | 121 | 68  | 58  | 14 | 3  | 39  | 83  | 5   | .282 |
| 2018 San Jose-A     | 0-0   | 1.80  | 1   | 1   | 0-0    | 0     | 5.0      | 1   | 1   | 1   | 0  | 0  | 3   | 4   | 0   | .067 |
| Sacramento-AAA      | 4-9   | 7.05  | 33  | 10  | 0-0    | 0     | 74.0     | 82  | 67  | 58  | 10 | 9  | 56  | 75  | 18  | .288 |
| San Francisco       | 0-1   | 8.22  | 2   | 2   | 0-0    | 0     | 7.2      | 9   | 7   | 7   | 0  | 1  | 8   | 9   | 0   | .290 |
| AZL Giants-OrR      | 0-0   | 0.00  | 1   | 0   | 0-0    | 0     | 1.0      | 0   | 0   | 0   | 0  | 0  | 0   | 2   | 0   | .000 |
| 2019 Sacramento-AAA | 2-2   | 2.34  | 7   | 7   | 0-0    | 0     | 34.2     | 24  | 10  | 9   | 3  | 4  | 14  | 49  | 4   | .197 |
| San Francisco       | 5-10  | 5.08  | 24  | 22  | 0-0    | 0     | 117.0    | 127 | 70  | 66  | 22 | 5  | 46  | 113 | 9   | .271 |
| 2020                |       |       |     |     | -      | Did I | Not Play | -   |     |     |    |    |     |     |     |      |
| 2021 Sacramento-AAA | 0-6   | 6.66  | 16  | 16  | 0-0    | 0     | 48.2     | 50  | 42  | 36  | 7  | 6  | 45  | 50  | 4   | .265 |
| San Francisco       | 0-0   | 27.00 | 1   | 0   | 0-0    | 0     | 1.0      | 2   | 3   | 3   | 0  | 1  | 0   | 2   | 1   | .400 |
| Minor Totals        | 25-42 | 4.31  | 129 | 105 | 1-1    | 0     | 559.2    | 543 | 319 | 268 | 49 | 30 | 261 | 502 | 53  | .256 |
| M.L. Totals         | 5-11  | 5.44  | 27  | 24  | 0-0    | 0     | 125.2    | 138 | 80  | 76  | 22 | 7  | 54  | 124 | 10  | .274 |

<sup>\*</sup>Led League

# **BEEDE'S M.L. BATTING**

| M.L. Batting | AVG  | G  | AB | R | Н | 2B | 3B | HR | RBI | SH | SF | ΗP | BB-I | S0 | SB-CS | SLG  | OBP  | OPS  | Ε |  |
|--------------|------|----|----|---|---|----|----|----|-----|----|----|----|------|----|-------|------|------|------|---|--|
| Career       | .100 | 27 | 40 | 2 | 4 | 0  | 0  | 0  | 1   | 2  | 0  | 0  | 3-0  | 25 | 0-0   | .100 | .163 | .263 | 1 |  |

LAST HOME RUN: None

## CAREER FIELDING RECORD

| M.L. Fi | elding | Position | PCT  | G  | PO | Α  | E | TC | DP |  |
|---------|--------|----------|------|----|----|----|---|----|----|--|
|         | Career | Pitcher  | .947 | 27 | 6  | 12 | 1 | 19 | 3  |  |



2022 OPENING DAY AGE | 33

AWARDS & ACCOLADES

SIGNED THROUGH

2022





# AYE, AYE CAPTAIN

Enjoyed one of the best offensive seasons of his career in 2021 despite playing in only 97 games, setting full season career bests in home runs (29), slugging percentage

start of 2020, is fourthbest in the Majors (min. 500 PA) behind Juan Soto (1.042), Bryce Harper (1.021) and Ronald Acuña Jr. (.989).

Enters 2022 as the longesttenured Giant on the roster just ahead of infielder Brandon Crawford (10 years, 94 days).

> Grew up in Lufkin, TX. Founded in 1882, the population is around 36,000. The city is 120 miles northeast of Houston.

The number of games that Belt has played at 1st base entering 2022, the third-most in the SF-era (1958-present) behind Willie McCovey (1,775), and J.T. Snow (1,137).

Set MLB record for most pitches seen in a single at-bat with 21 against Angels' starting pitcher Jaime Barria on April 22, 2018. The at-bat lasted 12 minutes, 45 seconds, and ended with a fly out to right field.

The number of home runs Belt has hit in his career entering 2022, fourth-most by a Giants first baseman in the SF-era (1958-pres.) behind Willie McCovey (469), Orlando Cepeda (226) and Will Clark (176).



SFGIANTS.COM

Attended the University of Texas and led the them to the College World Series in 2009.



Accepted the oneyear qualifying offer for the 2022 season.



## MLB DEBUT

March 31, 2011 at LAD

# CAREER HIGHS AND STREAKS **4**

#### HITS

5, 9/14/13 at LAD

#### RUNS

4 (3x), last: 9/14/13 at LAD

## **DOUBLES**

2 (25x), last: 6/14/21 vs. ARI

#### TRIPLES

2. 6/25/15 vs. SD

## **HOME RUNS**

2 (8x), last: 9/25/21 at COL

#### RBI

6 (2x), last: 8/17/19 at ARI

March 31, 2011 at LAD (single)

# WALKS

4 (2x), last: 5/3/17 at LAD

## STRIKEOUTS

FIRST MLB HIT

5, 7/8/13 vs. NYM

#### STOLEN BASES

2, 8/7/12 at STL

## HITTING STREAK

14 games, 6/14-8/10/21

## GRAND SLAMS (3)

4/7/17 at SD (off Luis Perdomo) 8/17/19 at ARI (off Taylor Clarke) 5/4/21 (1) at COL (off Jhoulys Chacín)

## PINCH-HIT (6)

4/23/13 vs. ARI (off J.J. Putz) 5/12/19 vs. CIN (off T yler Mahle) 7/30/19 at PHI (off Nick Pivetta) 9/6/20 vs. ARI (off Yoan López) 8/8/21 at MIL (off Daniel Norris) 8/16/21 vs. NYM (off Trevor May)

# ON-BASE STREAK

FIRST MLB HOME RUN

April 1, 2011 at LAD

24 games (2x), last: 4/22-5/17/16

# GAME-ENDING HITS

2, last: 9/9/13 vs. COL (Single, Bot.

## WALK-OFF RBI

2, last: 9/9/13 vs. COL (Single, Bot. 10th)

# **HOME RUN LOG**

## **MULTI-HOMER GAMES (8)**

8/14/11 at FLA 8/1/15 at TEX 8/11/15 vs. HOU 4/7/17 at SD 8/25/20 vs. LAD 8/7/21 at MIL 8/24/21 at NYM 9/25/21 at COL

# THREE-HOMER GAMES (0)

None

# INSIDE-THE-PARK (0)

None

## GAME ENDING (0)

None

## LEADOFF (0)

None

#### **EXTRA-INNING (4)**

7/5/14 at SD (10th off Dale Thayer) 8/1/15 at TEX (11th off Sam Freeman) 4/18/18 at ARI (10th off Brad Boxberger) 8/7/21 at MIL (11th off Sal Romano)

# Selected by San Francisco in the fifth round of the 2009 First-Year Player Draft; signed by Todd



Thomas.

Placed on the 15-day injured list from June 4-July 7, 2011 (hairline fracture, left wrist).

CAREER TRANSACTIONS <

- Placed on the 15-day injured list from May 10-July 4, 2014 (broken left thumb).
- Placed on the 7-day injured list from July 20-August 2, 2014 (concussion).
- Placed on the 7-day injured list from August 7-September 15, 2014 (concussion; transferred to 15-day injured list on August 22).
- Signed a restructured six-year contract with San Francisco on April 9, 2016.
- Placed on the 7-day injured list on August 5, 2017 (concussion; transferred to 10-day injured list on August 14, 2017).
- Transferred to the 60-day injured list on September 20, 2017...activated on November 3, 2017 (concussion).

- Placed on the 10-day injured list from June 2-16, 2018 (appendix removed)
- Placed on the Paternity List from July 20-21,
- Placed on the 10-day injured list from July 26-August 14, 2018 (hyperextended right knee).
- Placed on the 10-day injured list from July 20-July 30, 2020 (right achilles tendonitis).
- Placed on the 10-day injured list from May 26-June 8, 2021 (left oblique strain).
- Placed on the 10-day injured list from June 25-August 5, 2021 (right knee inflammation).
- Placed on the Bereavement List from August 26-29, 2021.
- Placed on the 10-day injured list from September 28-October 15, 2021 (left thumb fracture).
  - Accepted a one-year qualifying offer to stay with San Francisco on November 17, 2021.

# LONGEST HR DISTANCE

Belt's 475' home run on May 22, 2015 off the Rockies' Kyle Kendrick at Colorado is his longest home run in the Statcast era (since 2015).

# 109.9 MPH | 109.9 N HARDEST BATTED BALL

Belt's 109.9 mph homer off Atlanta's lan Anderson on September 17, 2021 is his hardest hit ball in the Statcast era (since 2015).

Belt's 109.9 mph homer off Atlanta's Ian Anderson on September 17, 2021 is his hardest hit ball in the Statcast era (since 2015).

# GOOD GUY

In 2018, he received the Bill Rigney Good Guy Award, presented to the San Francisco Giant who has been the most cooperative with press throughout the season.



His 37 career postseason games as a first baseman are the most in Giants franchise history.



His solo HR in the 18th inning in Game 2 of the 2014 NLDS at Washington gave the Giants a 2-1 victory. Marked the third extra-inning HR in Giants postseason history, along with Dusty Rhodes (1954 World Series) and Mel Ott (1933 World Series).



Married Hudson High sweetheart Haylee Stephenson December 3. 2010, at Providence Baptist Church in Lufkin.



Brandon and Haylee have two sons, Greyson Ellis (August 27, 2014) and August Kyle (July 20, 2018). August was named in honor of August "Augie" Garrido, who coached Belt at the University of Texas. Garrido passed away in March, 2018 after suffering a stroke in California.

# *2021 SEASON*

- Smashed a career-best 29 homers, hitting the 20 homer mark for the first time in his career and surpassing his previous career total of 18 in both 2015 and 2017...also set career bests in OBP, SLG and OPS for a full season.
- Averaged a home run every 11.21 at-bats, the best ratio of his career (his previous best was 16.56 during the shortened 2020 season).
- His 12.6 walk percentage was in the top-10 percent of players in the Majors while his 17 percent barrel percentage was in the top six percent of players in the
- The last Giants first baseman to hit 29 homers was Will Clark, who also hit 29 in 1991.

- Played in 97 games after missing 54 total games for various injuries (left oblique strain, right knee inflammation and a left thumb fracture)...his thumb fracture on Sept. 26 at Colorado ended his season.
- Over his final 21 games of the season, Belt hit .361 with five doubles, nine homers, 18 RBI and 23 runs scored.
- Owns a .988 OPS since the start of the 2020 season... that figure is fourth-best in the Majors (min. 500 PA) behind Juan Soto (1.042), Bryce Harper (1.021) and Ronald Acuña Jr. (.989)
- Clubbed 18 homers in his last 41 games ...his 18 homers since August 6 were tied for third-most in MLB with NYY's Giancarlo Stanton and most in the NL in that span...only trailed KC's Salvador Perez (21) and TOR's Marcus Semien (20)

# **BELT CAREER BATTING**

| Year Club          | AVG    | G    | AB   | R   | Н    | 2B  | 3B | HR  | RBI | SH | SF | ΗP | BB-I   | S0   | SB-CS | SLG   | OBP  | OPS   | Ε  |
|--------------------|--------|------|------|-----|------|-----|----|-----|-----|----|----|----|--------|------|-------|-------|------|-------|----|
| 2010 San Jose-A    | .383   | 77   | 269  | 62  | 103  | 28  | 4  | 10  | 62  | 0  | 3  | 3  | 58-3   | 50   | 18-7  | .628  | .492 | 1.120 | 7  |
| Richmond-AA        | .337   | 46   | 175  | 26  | 59   | 11  | 6  | 9   | 40  | 0  | 2  | 2  | 22-1   | 34   | 2-1   | .623  | .413 | 1.036 | 1  |
| Fresno-AAA         | .229   | 13   | 48   | 11  | 11   | 4   | 0  | 4   | 10  | 0  | 0  | 0  | 13-0   | 15   | 2-0   | .563  | .393 | .956  | 1  |
| 2011 San Francisco | .225   | 63   | 187  | 21  | 42   | 6   | 1  | 9   | 18  | 0  | 0  | 2  | 20-1   | 57   | 3-2   | .412  | .306 | .718  | 4  |
| Fresno-AAA         | .309   | 49   | 165  | 32  | 51   | 12  | 0  | 8   | 32  | 0  | 3  | 2  | 42-2   | 47   | 4-4   | .527  | .448 | .975  | 6  |
| San Jose-A         | .462   | 4    | 13   | 3   | 6    | 1   | 0  | 0   | 4   | 0  | 0  | 0  | 5-0    | 1    | 1-0   | .538  | .611 | 1.149 | 0  |
| 2012 San Francisco | .275   | 145  | 411  | 47  | 113  | 27  | 6  | 7   | 56  | 0  | 4  | 3  | 54-5   | 106  | 12-2  | .421  | .360 | .781  | 8  |
| 2013 San Francisco | .289   | 150  | 509  | 76  | 147  | 39  | 4  | 17  | 67  | 1  | 3  | 6  | 52-4   | 125  | 5-2   | .481  | .360 | .841  | 8  |
| 2014 San Francisco | .243   | 61   | 214  | 30  | 52   | 8   | 0  | 12  | 27  | 0  | 1  | 2  | 18-2   | 64   | 3-1   | .449  | .306 | .755  | 4  |
| San Jose-A         | .500   | 2    | 6    | 2   | 3    | 0   | 0  | 1   | 1   | 0  | 0  | 2  | 0-0    | 1    | 0-0   | 1.000 | .625 | 1.625 | 0  |
| Fresno-AAA         | .526   | 5    | 19   | 2   | 10   | 3   | 0  | 2   | 5   | 0  | 0  | 0  | 1-1    | 5    | 0-1   | 1.000 | .550 | 1.550 | 1  |
| 2015 San Francisco | .280   | 137  | 492  | 73  | 138  | 33  | 5  | 18  | 68  | 0  | 4  | 4  | 56-2   | 147  | 9-3   | .478  | .356 | .834  | 5  |
| 2016 San Francisco | .275   | 156  | 542  | 77  | 149  | 41  | 8  | 17  | 82  | 0  | 4  | 5  | 104-4  | 148  | 0-4   | .474  | .394 | .868  | 8  |
| 2017 San Francisco | .241   | 104  | 382  | 63  | 92   | 27  | 3  | 18  | 51  | 0  | 1  | 2  | 66-2   | 104  | 3-2   | .469  | .355 | .824  | 4  |
| 2018 San Francisco | .253   | 112  | 399  | 50  | 101  | 18  | 2  | 14  | 46  | 0  | 2  | 6  | 49-6   | 107  | 4-0   | .414  | .342 | .756  | 8  |
| Sacramento-AA      | A .200 | 2    | 5    | 0   | 1    | 1   | 0  | 0   | 0   | 0  | 0  | 0  | 0-0    | 0    | 0-0   | .400  | .200 | .600  | 0  |
| 2019 San Francisco | .234   | 156  | 526  | 76  | 123  | 32  | 3  | 17  | 57  | 0  | 4  | 3  | 83-3   | 127  | 4-3   | .403  | .339 | .742  | 7  |
| 2020 San Francisco | .309   | 51   | 149  | 25  | 46   | 13  | 1  | 9   | 30  | 0  | 0  | 0  | 30-1   | 36   | 0-0   | .591  | .425 | 1.016 | 2  |
| 2021 San Francisco | .274   | 97   | 325  | 65  | 89   | 14  | 2  | 29  | 59  | 0  | 1  | 7  | 48-3   | 103  | 3-2   | .597  | .378 | .975  | 3  |
| Sacramento-AA      | A .250 | 5    | 12   | 2   | 3    | 0   | 0  | 0   | 1   | 0  | 1  | 0  | 2-0    | 3    | 0-0   | .250  | .333 | .583  | 0  |
| Minor Totals       | .347   | 203  | 712  | 140 | 247  | 60  | 10 | 34  | 155 | 0  | 9  | 9  | 143-7  | 156  | 27-13 | .603  | .457 | 1.060 | 16 |
| M.L. Totals        | .264   | 1232 | 4136 | 603 | 1092 | 258 | 35 | 167 | 561 | 1  | 24 | 40 | 580-33 | 1124 | 46-21 | .464  | .358 | .822  | 61 |

<sup>\*</sup>Led League

# **CAREER FIELDING RECORD**

| M.L. F | ielding | Position | PCT  | G    | P0   | Α   | E  | TC   | DP  |  |
|--------|---------|----------|------|------|------|-----|----|------|-----|--|
|        | Career  | 1st Base | .994 | 1129 | 8556 | 733 | 53 | 9342 | 803 |  |
|        | Career  | Outfield | .935 | 93   | 111  | 5   | 8  | 124  | 0   |  |

# **WILD CARD SERIES RECORD**

| Year Club, Opp  | AVG  | G | AB | R | Н | 2B | 3B | HR | RBI | SH | SF | HP | BB-I | S0 | SB-CS | SLG  | OBP  | OPS   | Ε |
|-----------------|------|---|----|---|---|----|----|----|-----|----|----|----|------|----|-------|------|------|-------|---|
| 2014 SF vs. PIT | .667 | 1 | 3  | 1 | 2 | 0  | 0  | 0  | 3   | 0  | 0  | 0  | 2-0  | 0  | 0-0   | .667 | .800 | 1.467 | 0 |
| 2016 SF vs. NYM | .000 | 1 | 2  | 0 | 0 | 0  | 0  | 0  | 0   | 0  | 0  | 0  | 2-0  | 0  | 0-0   | .000 | .500 | .500  | 0 |
| WC Totals       | .400 | 2 | 5  | 1 | 2 | 0  | 0  | 0  | 3   | 0  | 0  | 0  | 4-0  | 0  | 0-0   | .400 | .667 | 1.067 | 0 |

# **DIVISION SERIES RECORD**

| Year Club, Opp  | AVG  | G  | AB | R | Н | 2B | 3B | HR | RBI | SH | SF | HP | BB-I | S0 | SB-CS | SLG  | OBP  | OPS  | Ε |
|-----------------|------|----|----|---|---|----|----|----|-----|----|----|----|------|----|-------|------|------|------|---|
| 2012 SF vs. CIN | .077 | 5  | 13 | 0 | 1 | 0  | 0  | 0  | 0   | 0  | 0  | 0  | 2-0  | 7  | 0-0   | .077 | .200 | .277 | 0 |
| 2014 SF vs. WAS | .278 | 4  | 18 | 1 | 5 | 0  | 0  | 1  | 2   | 0  | 0  | 0  | 1-0  | 4  | 0-1   | .444 | .316 | .760 | 0 |
| 2016 SF vs. CHC | .133 | 4  | 15 | 1 | 2 | 0  | 0  | 0  | 2   | 0  | 2  | 0  | 1-0  | 4  | 0-0   | .133 | .167 | .300 | 0 |
| LDS Totals      | .174 | 13 | 46 | 2 | 8 | 0  | 0  | 1  | 4   | 0  | 2  | 0  | 4-0  | 15 | 0-1   | .239 | .231 | .470 | 0 |

# **CHAMPIONSHIP SERIES RECORD**

| Year Club, Opp  | AVG  | G  | AB | R | Н  | 2B | 3B | HR | RBI | SH | SF | HP | BB-I | S0 | SB-CS | SLG  | OBP  | OPS  | Ε |
|-----------------|------|----|----|---|----|----|----|----|-----|----|----|----|------|----|-------|------|------|------|---|
| 2012 SF vs. STL | .304 | 6  | 23 | 6 | 7  | 1  | 1  | 1  | 2   | 0  | 0  | 0  | 2-0  | 5  | 1-0   | .565 | .360 | .925 | 0 |
| 2014 SF vs. STL | .214 | 5  | 14 | 3 | 3  | 0  | 0  | 0  | 1   | 0  | 1  | 0  | 5-1  | 4  | 0-0   | .214 | .400 | .614 | 0 |
| LCS Totals      | .270 | 11 | 37 | 9 | 10 | 1  | 1  | 1  | 3   | 0  | 1  | 0  | 7-1  | 9  | 1-0   | .432 | .378 | .810 | 0 |

# **WORLD SERIES RECORD**

| Year Club, Opp  | AVG  | G  | AB | R | Н | 2B | 3В | HR | RBI | SH | SF | HP | BB-I | S0 | SB-CS | SLG  | OBP  | OPS  | Е |
|-----------------|------|----|----|---|---|----|----|----|-----|----|----|----|------|----|-------|------|------|------|---|
| 2012 SF vs. DET | .077 | 4  | 13 | 1 | 1 | 0  | 1  | 0  | 1   | 0  | 0  | 0  | 3-0  | 7  | 0-1   | .231 | .250 | .481 | 0 |
| 2014 SF vs. KC  | .308 | 7  | 26 | 1 | 8 | 1  | 0  | 0  | 2   | 0  | 0  | 0  | 3-0  | 9  | 0-0   | .346 | .379 | .725 | 0 |
| WS Totals       | .231 | 11 | 39 | 2 | 9 | 1  | 1  | 0  | 3   | 0  | 0  | 0  | 6-0  | 16 | 0-1   | .308 | .333 | .641 | 0 |

# **ALL STAR GAME RECORD**

| Year Club, Site    | AVG  | G | AB | R | Н | 2B | 3B | HR | RBI | SH | SF | HP | BB-I | S0 | SB-CS | SLG  | OBP  | OPS  | Ε |
|--------------------|------|---|----|---|---|----|----|----|-----|----|----|----|------|----|-------|------|------|------|---|
| 2016 NL, San Diego | .000 | 1 | 1  | 0 | 0 | 0  | 0  | 0  | 0   | 0  | 0  | 0  | 0-0  | 0  | 0-0   | .000 | .000 | .000 | 0 |



@ablandino10



HEIGHT WEIGHT **BATS/THROWS** 

2022 OPENING DAY AGE | 29

SIGNED THROUGH

**POSITION** 

5-10

195

2022

FULL NAME | ALESSANDRE BLANDINO

M.L. SERVICE | 2 YEARS, 69 DAYS

DOB | NOVEMBER 6, 1992

BIRTHPLACE | PALO ALTO, CA, USA

**OPTIONS USED 10/3** 

HOW OBTAINED I SIGNED AS A MINOR LEAGUE FREE AGENT ON DECEMBER 10, 2021



NON-ROSTER INVITE



Born in nearby Palo Alto, CA and resides in Gilroy during the offseason. Palo Alto is part of the Silicon Valley area and is home to Stanford University, which is where Blandino attended college.



Starred at nearby St. Francis High School in Mountain View. Was the 2011 Baseball Player of the Year by Cal-Hi Sports, the San Jose Mercury News and Palo Alto Daily News.

# DOWN ON THE FARM



Taken in the 38th round of the 2011 draft by the A's but chose to attend Stanford.



Played there for three years from 2012-2014 before being selected by Cincinnati in the first round (29th overall) of the 2014 draft.



Batted .310 with 12 HR. 44 RBI adn 14 doubles as a junior in 2014. Led team in RBI, runs and SLG.

# HEY, BUDDY

Was teammates at Stanford with current Giants outfielder Austin Slater, with both of them entering as freshman in 2012 and being drafted in 2014 with Blandino going in the first round and Slater in the eighth round. The two were teammates with current Giants bullpen catcher Brant Whiting while at Stanford with Whiting being a year older than the incoming freshmen in 2012.

# KNUCKLES

Blandino and Slater were catch partners as freshman in 2012 but Slater switched the following year because Blandino threw a nasty knuckleball frequently.



Suited up for Nicaragua in the March 2016 World Baseball Classic qualifiers in Mexicali, Mexico. He went 2-for-5 with two doubles and three RBI in one game. His father was born in Nicaragua.



Alex is the son of Thomas Blandino and Suzanne Field. He has three siblings: Matteo, Katya and Jordan.

# YAY ARFA

Grew up a Giants fan and told the San Francisco Chronicle during Spring Training that "donning black and orange was always a childhood dream of (his)".

# SFFING RFD

Blandino is one of four Giants to have spent at least a year playing in Cincinnati. The others are RHP Anthony DeSclafani, C Curt Casali and LHP Alex Wood.



As an infielder growing up, Blandino told the Chronicle that he admired Giants shortstops Rich Aurilia and Omar Vizquel when rooting for the Giants.



Suffered a torn ACL and MCL on July 20, 2018 vs. Pittsburgh while trying to turn a double play. Had seasonending surgery to reconstruct his ACL and repair his MCL. Began 2019 rehabbing from the same injury and didn't appear in games until early June with Triple-A Louisville.



Spent 2020 at the Reds Alternate Site but did not play in the Majors. He was on the taxi squad for three road trips but never added. Was also on Cincy's 40-man postseason pool but did not play.

Blandino's career average as a pinch hitter (14-for-44) in the Majors with three doubles and five RBI.



Appeared all over the diamond in his MLB career seeing 21 games at 1st base, 36 at 2nd base, 28 at 3rd base, 12 at shortstop, four in left field and one in right field.



| MLB DEBUT                     | FIRST MLB HIT                           | FIRST MLB HOME RUN          |
|-------------------------------|---|-----------------------------|
| April 10, 2018 at PHI (w/CIN) | April 13, 2018 vs. STL (w/CIN) (single) | May 1, 2018 vs. MIL (w/CIN) |

# **CAREER HIGHS AND STREAKS**

| HIIS                                  | KBI                                   | UN-BASE STREAK        |
|---------------------------------------|---------------------------------------|-----------------------|
| 2 (7x), last: 4/22/21 vs. ARI (w/CIN) | 2 (2x), last: 4/4/21 vs. STL (w/CIN)  | 8 games, 4/18-4/29/18 |
| RUNS                                  | WALKS                                 | GAME-ENDING HITS      |
| 3, 9/6/19 vs. ARI (w/CIN)             | 3 (2x), last: 4/26/21 at LAD (w/CIN)  | None                  |
| DOUBLES                               | STRIKEOUTS                            | WALK-OFF RBI          |
| 1 (9x), last: 5/20/21 vs. SF (w/CIN)  | 3 (4x), last: 5/22/21 vs. MIL (w/CIN) | None                  |
| TRIPLES                               | STOLEN BASES                          |                       |
| None                                  | 1, 4/26/21 at LAD (w/CIN)             |                       |
| HOME RUNS                             | HITTING STREAK                        |                       |
| 1 (2x), last: 9/29/19 at PIT (w/CIN)  | 7 games, 4/20-4/29/18                 |                       |

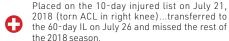
# **HOME RUN LOG**

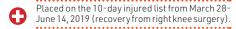
| MULTI-HOMER GAMES (0) | PINCH-HIT (0)       | LEADOFF (0)      |
|-----------------------|---------------------|------------------|
| None                  | None                | None             |
| THREE-HOMER GAMES (0) | INSIDE-THE-PARK (0) | EXTRA-INNING (0) |
| None                  | None                | None             |
| GRAND SLAMS (0)       | GAME ENDING (0)     |                  |

None

# **CAREER TRANSACTIONS**









Placed on the injured list from April 17-20, 2021.

Placed on the 10-day injured list on June 5, 2021 (broken right hand)...on the 60-day IL from July 16-August 11, 2021.



Signed by San Francisco to a minor league contract on December 10, 2021.

None

# 405' LONGEST HR DISTANCE

Blandino's 405' home run off Pittsburgh's Richard Rodríguez on September 29, 2019 at PNC Park is his longest career homer.

# 107.3 MPH HARDEST BATTED BALL

Blandino's 107.3 mph single off the Cubs' Cole Hamels on September 16, 2019 at Wrigley Field is the hardest hit ball of his career.

# 102.5 MPH HARDEST HIT HOME RUN

Blandino's 102.5 mph homer off Pittsburgh's Richard Rodríguez on September 29, 2019 at PNC Park is the hardest hit homer of his career.

# **2021 SEASON**

- Made his first career Opening Day roster with Cincinnati and appeared in 43 games for the Reds.
- Missed a total of 61 games during two stints to the Injured List...he missed games on April 17-18 while in Covid-19 protocols.
- Missed 59 games with a broken metacarpal in his right hand from June 5-August 10...suffered the injury after getting hit by a pitch on June 4 at St. Louis.
- Was optioned to Triple-A Louisville on August 11.
- Made four appearances on the mound and became the only Reds position player since 1961 to appear in four games as a pitcher in a single season.
- Landed on Louis ville's injured list on September 3 with a lumbar stress fracture and did not play the rest of the season.

# **BLANDINO CAREER BATTING**

| Year Club           | AVG  | G   | AB   | R   | Н   | 2B  | 3B | HR    | RBI   | SH    | SF | HP | BB-I  | S0  | SB-CS | SLG  | OBP  | OPS  | E  |
|---------------------|------|-----|------|-----|-----|-----|----|-------|-------|-------|----|----|-------|-----|-------|------|------|------|----|
| 2014 Billings-R     | .309 | 29  | 110  | 20  | 34  | 10  | 1  | 4     | 16    | 0     | 1  | 4  | 16-0  | 18  | 6-3   | .527 | .412 | .939 | 7  |
| Dayton-A            | .261 | 34  | 134  | 20  | 35  | 10  | 1  | 4     | 16    | 0     | 3  | 2  | 13-0  | 42  | 1-2   | .440 | .329 | .769 | 8  |
| 2015 Daytona-A      | .294 | 80  | 299  | 46  | 88  | 18  | 2  | 7     | 35    | 1     | 4  | 7  | 31-0  | 56  | 7-10  | .438 | .370 | .808 | 18 |
| Pensacola-AA        | .235 | 30  | 115  | 15  | 27  | 7   | 0  | 3     | 18    | 1     | 1  | 3  | 18-0  | 21  | 2-2   | .374 | .350 | .724 | 3  |
| 2016 Pensacola-AA   | .232 | 113 | 401  | 52  | 93  | 18  | 0  | 8     | 37    | 0     | 2  | 7  | 55-0  | 114 | 14-5  | .337 | .333 | .670 | 11 |
| 2017 Pensacola-AA   | .259 | 62  | 197  | 31  | 51  | 22  | 0  | 6     | 31    | 1     | 1  | 5  | 32-0  | 49  | 3-4   | .462 | .374 | .836 | 3  |
| Louisville-AAA      | .270 | 63  | 196  | 29  | 53  | 14  | 1  | 6     | 20    | 1     | 1  | 7  | 32-1  | 37  | 1-3   | .444 | .390 | .834 | 11 |
| 2018 Louisville-AAA | .000 | 3   | 8    | 3   | 0   | 0   | 0  | 0     | 0     | 0     | 0  | 2  | 2-0   | 4   | 1-0   | .000 | .333 | .333 | 1  |
| Cincinnati          | .234 | 69  | 128  | 14  | 30  | 4   | 0  | 1     | 8     | 2     | 0  | 4  | 13-1  | 41  | 0-0   | .289 | .324 | .613 | 5  |
| 2019 Louisville-AAA | .247 | 70  | 239  | 36  | 59  | 13  | 1  | 5     | 24    | 0     | 0  | 14 | 40-0  | 73  | 1-3   | .372 | .386 | .758 | 9  |
| Cincinnati          | .250 | 23  | 36   | 6   | 9   | 1   | 0  | 1     | 3     | 0     | 2  | 2  | 10-0  | 14  | 0-0   | .361 | .420 | .781 | 1  |
| 2020                |      |     |      |     |     |     |    | - Did | Not P | lay - |    |    |       |     |       |      |      |      |    |
| 2021 Cincinnati     | .200 | 43  | 70   | 9   | 14  | 4   | 0  | 0     | 5     | 0     | 0  | 4  | 8-0   | 28  | 1-0   | .257 | .317 | .574 | 0  |
| Louisville-AAA      | .102 | 18  | 59   | 5   | 6   | 3   | 0  | 0     | 3     | 0     | 1  | 2  | 14-0  | 16  | 0-0   | .153 | .289 | .442 | 5  |
| Minor Totals        | .254 | 502 | 1758 | 257 | 446 | 115 | 6  | 43    | 200   | 4     | 14 | 53 | 253-1 | 430 | 36-32 | .399 | .362 | .761 | 76 |
| M.L. Totals         | .226 | 135 | 234  | 29  | 53  | 9   | 0  | 2     | 16    | 2     | 2  | 10 | 31-1  | 83  | 1-0   | .291 | .339 | .630 | 6  |

<sup>\*</sup>Led League

# **BLANDINO CAREER PITCHING**

| Year Club       | W-L | ERA  | G | GS | CG-SHO | SV | IP  | Н | R | ER | HR | НВ | BB | S0 | WP | AVG  |
|-----------------|-----|------|---|----|--------|----|-----|---|---|----|----|----|----|----|----|------|
| 2018 Cincinnati | 0-0 | 0.00 | 1 | 0  | 0-0    | 0  | 1.0 | 1 | 0 | 0  | 0  | 0  | 0  | 2  | 1  | .250 |
| 2021 Cincinnati | 0-0 | 9.82 | 4 | 0  | 0-0    | 0  | 3.2 | 4 | 5 | 4  | 1  | 0  | 4  | 1  | 0  | .286 |
| Totals          | 0-0 | 7.71 | 5 | 0  | 0-0    | 0  | 4.2 | 5 | 5 | 4  | 1  | 0  | 4  | 3  | 1  | .278 |

# **CAREER FIELDING RECORD**

| M.L. F | ielding | Position  | PCT   | G  | PO | Α  | E | TC | DP |  |
|--------|---------|-----------|-------|----|----|----|---|----|----|--|
|        | Career  | 1st Base  | 1.000 | 21 | 83 | 8  | 0 | 91 | 8  |  |
|        | Career  | 2nd Base  | .975  | 36 | 33 | 45 | 2 | 80 | 16 |  |
|        | Career  | Shortstop | .941  | 12 | 12 | 20 | 2 | 34 | 8  |  |
|        | Career  | 3rd Base  | .955  | 28 | 12 | 30 | 2 | 44 | 7  |  |
|        | Career  | Outfield  | 1.000 | 5  | 1  | 0  | 0 | 1  | 0  |  |
|        | Career  | Pitcher   |       | 5  | 0  | 0  | 0 | 0  | 0  |  |

# MATTHEWBOYD #29

@mattboyd48

@matt\_boyd48



POSITION HEIGHT

6-3

WEIGHT 234

13/1111101

BATS/THROWS SIGNED THROUGH

-3 234 L/L

2022

FULL NAME | MATTHEW ROBERT BOYD

DOB | FEBRUARY 2, 1991

2022 OPENING DAY AGE | 31

BIRTHPLACE | MERCER ISLAND, WA, USA

M.L. SERVICE | 5 YEARS, 136 DAYS OPTIONS USED | 3/3

HOW OBTAINED I SIGNED TO A ONE-YEAR MAJOR LEAGUE CONTRACT ON MARCH 20, 2022

PITCH REPERTOIRE | FOUR SEAM FB, CHANGEUP, SLIDER, CURVE, SINKER



Born in Mercer Island, WA, which is located in the Seattle area with Seattle to the west and Bellevue to the east.



Originally drafted by the Toronto Blue Jays in the 6th round of the 2013 draft out of Oregon State University.

*100* 

 $\label{lem:model} {\tt Made 100\,starts\,from\,2017-2020,\,tied\,for\,fifth-most\,in\,the\,American\,League\,in\,that\,span\,behind\,Mike\,Fiers\,(102),\,Kyle\,Gibson\,(102),\,Justin\,Verlander\,(102)\,and\,Jose\,Berrios\,(101).\,His\,551.0\,innings\,from\,2017-2020\,were\,the\,eighth-most\,in\,the\,American\,League.}$ 



Struggled with injuries in 2021 and underwent flexor-tendon surgery in September. He is expected to miss the first few months of the 2022 season.



Spent virtually all of his big league career with Detroit. In seven seasons with the Tigers he was 37-60 with a 4.87 ERA in 147 games (143 starts).

# **2019 SEASON**

Established career highs in games started (32), innings pitched (185.1) and strikeouts (238). He also tied a career high in victories (nine).

Set a Tigers franchise record with 11.56 K/9, which was fourth in the American League and sixth in the Majors overall.

He also ranked among American League leaders in K/BB (4th, 4.76), strikeouts (6th, 238) and WHIP (9th, 1.23).

# *GO BEAVS*

Attended Oregon State University and helped the Beavers to the 2013 College World Series -- earned first team All-Pac-12 honors and was named a third team All-American by Baseball America as a senior.

# USA, ALL THE WAY

Played on the 2011 USA Baseball Collegiate with former Giant Kevin Gausman as well as other future Major Leaguers Corey Knebel, Michael Lorenzen, Tyler Naquin and Marcus Stroman, among others.



Played in the Cape Cod League in 2011 and 2012 for the Orleans Firebirds. He played with current Giants teammate John Brebbia with Orleans in 2011. Cubs starter Marcus Stroman was also a part of that club. Giants Third Base Coach Mark Hallberg also coached for Orleans but missed Boyd by a few years as he didn't begin his stint there until 2014.

# THF KID

Grew up rooting for the Seattle Mariners, where Ken Griffey Jr. was his favorite player. Attended the Mariners Inaugrual homestand at Safeco Field back in 1999.

# **PUT IT IN THE RAFTERS**

Finished his high school career at Eastside Catholic School (sophomore, junior and senior seasons). The school retired Boyd's #16 in 2019.





## MLB DEBUT

June 27, 2015 vs. TEX (w/TOR)

## FIRST MLB HIT (AS A BATTER)

May 10, 2017 at ARI (w/DET)

## FIRST MLB WIN

August 5, 2015 vs. KC (w/DET)

## FIRST MLB SAVE

None

# **CAREER HIGHS AND STREAKS**

# **INNINGS PITCHED (STARTER)**

9.0, 9/17/17 vs. CWS (w/DET)

### **INNINGS PITCHED (RELIEF)**

4.2, 4/24/16 vs. CLE (w/DET)

## MOST STRIKEOUTS

13 (2x), last: 7/4/19 at CWS (w/DET)

#### HITS ALLOWED

12, 5/21/17 vs. TEX (w/DET)

## **RUNS ALLOWED**

7 (11x), last: 9/9/20 vs. MIL (w/DET)

5 (2x), last: 8/25/19 at MIN (w/DET)

**HOME RUNS ALLOWED** 

# 4 (2x), last: 8/31/19 vs. MIN (w/DET)

SCORELESS INNINGS STREAK

## 14.0, 5/23-6/2/19 (w/DET)

## 10+ STRIKEOUT GMS

8, last: 8/31/19 vs. MIN (11) (w/DET)

# WINNING STREAK

5 games, 7/18-8/24/16 (w/DET)

# LOSING STREAK

6 games, 8/10/15-6/18/16 (w/DET)

# **CAREER TRANSACTIONS**



Selected by Toronto in the sixth round of the 2013 First-Year Player Draft.



Welcomed by Detroit from Toronto along with LHP Daniel Norris and LHP Jairo Labourt on July 30, 2015. LHP David Price joined the Blue



Placed on the Paternity List from August 20-23, 2019.



Placed on the 10-day injured list on June 15, 2021 (left triceps tendinitis)...transferred to the 60-day IL on August 12, 2021...activated from the 60-day IL on August 29, 2021.



Placed on the 10-day injured list from September 11-end of the 2021 season (left elbow strain). Signed by San Francisco to a one-year Major

League contract on March 20, 2022.



# IN THE COMMUNITY

In September of 2018, Matthew and his wife, Ashley, launched Kingdom Home, a nonprofit organization that exists to end child sex slavery through prevention, with a donation of \$100,000. Located in Uganda, Kingdom Home provides a place of refuge, restoration and hope for children at risk. Nearly 200 children, both girls and boys, have been rescued from sex trafficking, gender-based violence, forced child marriages and abandonment. The home not only helps to restore children, but also protects them, and reduces the likelihood that they would re-enter the sex trade or exploitative labor.

Boyd was a very active member in the Detroit and Lakeland communities. During the 2020 season he played a significant role in the club's efforts in the area of COVID-19 prevention and relief, while continuing to help in other important spaces such as honoring veterans, first responders and those in need.

Boyd contributed and served as a spokesman for the Detroit Tigers participation in MLB's league wide Home Plate Project which, in 2020, resulted in a gift of \$30,000 to Detroit Public Schools Community District to help feed students as a result of the unanticipated school closures due to COVID-19.



Resides in Mercer Island, WA during the offseason with his wife, Ashley, their daughter, Meira and their son, Isaiah.



Is a distant relative of Hall of Famer Bob Feller and former First Lady of the United States, Dolley Madison.

# 2021 SEASON

- Posted a 3-8 record with a 3.89 ERA (34er, 78.2ip) and 67 strikeouts in 15 games for the Tigers...was limited to 15 starts after missing much of the season due to injury.
- Started on Opening Day start for Detroit vs. Cleveland, marking his second consecutive start in the season opener...threw 5.2 shutout innings and gave up three hits with four walks and two strikeouts.
- Was named the Tigers Pitcher of the Month for April, compiling a 2-3 record with a 2.27 ERA (9er, 35.2ip) and 24 strikeouts in six starts...ranked sixth in the American League in innings pitched and ERA during the month, while he was seventh in WHIP (0.93) and ninth in FIP (3.05).
- Posted a 1.94 ERA (9er, 41.2ip) through his first seven starts of the season.
- Was sidelined from June 14-August 29 with left arm discomfort.
- Was Placed on the injured list on September 11 with a left elbow strain and missed the remainder of the

## **BOYD CAREER PITCHING**

| Year Club       | W-L   | ERA   | G   | GS  | CG-SHO | sv | IP    | Н   | R   | ER  | HR  | ΗВ | BB  | S0  | WP | AVG  |
|-----------------|-------|-------|-----|-----|--------|----|-------|-----|-----|-----|-----|----|-----|-----|----|------|
| 2013 Lansing-A  | 0-1   | 0.64  | 5   | 3   | 0-0    | 0  | 14.0  | 7   | 1   | 1   | 0   | 0  | 1   | 12  | 1  | .140 |
| Dunedin-A       | 0-2   | 5.40  | 3   | 2   | 0-0    | 0  | 10.0  | 7   | 6   | 6   | 2   | 0  | 3   | 11  | 0  | .206 |
| 2014 Dunedin-A  | 5-3   | 1.39  | 16  | 16  | 1-0    | 0  | 90.2  | 65  | 20  | 14  | 4   | 4  | 20  | 103 | 3  | .196 |
| New HampAA      | 1-4   | 6.96  | 10  | 10  | 0-0    | 0  | 42.2  | 55  | 33  | 33  | 5   | 3  | 13  | 44  | 3  | .307 |
| 2015 New HampAA | 6-1   | 1.10  | 12  | 12  | 0-0    | 0  | 73.2  | 39  | 11  | 9   | 3   | 1  | 18  | 70  | 2  | .155 |
| Buffalo-AAA     | 3-1   | 2.77  | 6   | 6   | 0-0    | 0  | 39.0  | 32  | 13  | 12  | 5   | 1  | 6   | 37  | 2  | .219 |
| Toronto         | 0-2   | 14.85 | 2   | 2   | 0-0    | 0  | 6.2   | 15  | 11  | 11  | 5   | 0  | 1   | 7   | 2  | .441 |
| Toledo-AAA      | 0-0   | 0.00  | 1   | 1   | 0-0    | 0  | 2.0   | 0   | 0   | 0   | 0   | 0  | 3   | 1   | 0  | .000 |
| Detroit         | 1-4   | 6.57  | 11  | 10  | 0-0    | 0  | 50.2  | 56  | 39  | 37  | 12  | 1  | 19  | 36  | 2  | .290 |
| 2016 Toledo-AAA | 2-5   | 2.25  | 11  | 11  | 0-0    | 0  | 64.0  | 53  | 20  | 16  | 5   | 2  | 18  | 57  | 0  | .224 |
| Detroit         | 6-5   | 4.53  | 20  | 18  | 0-0    | 0  | 97.1  | 97  | 51  | 49  | 17  | 4  | 29  | 82  | 1  | .258 |
| 2017 Detroit    | 6-11  | 5.27  | 26  | 25  | 1-1    | 0  | 135.0 | 157 | 84  | 79  | 18  | 3  | 53  | 110 | 2  | .291 |
| Toledo-AAA      | 3-3   | 2.82  | 8   | 8   | 1-0    | 0  | 51.0  | 35  | 16  | 16  | 7   | 1  | 13  | 53  | 1  | .191 |
| 2018 Detroit    | 9-13  | 4.39  | 31  | 31  | 0-0    | 0  | 170.1 | 146 | 87  | 83  | 27  | 11 | 51  | 159 | 6  | .228 |
| 2019 Detroit    | 9-12  | 4.56  | 32  | 32  | 0-0    | 0  | 185.1 | 178 | 101 | 94  | 39  | 8  | 50  | 238 | 6  | .247 |
| 2020 Detroit    | 3-7   | 6.71  | 12  | 12  | 1-0    | 0  | 60.1  | 67  | 46  | 45  | 15  | 5  | 22  | 60  | 5  | .278 |
| 2021 Detroit    | 3-8   | 3.89  | 15  | 15  | 0-0    | 0  | 78.2  | 77  | 37  | 34  | 9   | 7  | 23  | 67  | 4  | .255 |
| Toledo-AAA      | 0-0   | 0.00  | 3   | 3   | 0-0    | 0  | 9.1   | 5   | 0   | 0   | 0   | 0  | 0   | 11  | 0  | .161 |
| Minor Totals    | 20-20 | 2.43  | 75  | 72  | 2-0    | 0  | 396.1 | 298 | 120 | 107 | 31  | 12 | 95  | 399 | 12 | .206 |
| M.L. Totals     | 37-62 | 4.96  | 149 | 145 | 2-1    | 0  | 784.1 | 793 | 456 | 432 | 142 | 39 | 248 | 759 | 28 | .260 |

<sup>\*</sup>Led League

## **BOYD'S M.L. BATTING**

| M.L. Batting | AVG  | G   | AB | R | Н | 2B | 3B | HR | RBI | SH | SF | HP | BB-I | S0 | SB-CS | SLG  | OBP  | OPS  | Е |
|--------------|------|-----|----|---|---|----|----|----|-----|----|----|----|------|----|-------|------|------|------|---|
| Career       | .300 | 147 | 10 | 0 | 3 | 0  | 0  | 0  | 0   | 1  | 0  | 0  | 1-0  | 4  | 0-0   | .300 | .334 | .664 | 7 |

LAST HOME RUN: None

## **CAREER FIELDING RECORD**

| M.L. Fie | elding | Position | PCT  | G   | P0 | Α  | E | TC | DP |  |
|----------|--------|----------|------|-----|----|----|---|----|----|--|
|          | Career | Pitcher  | .929 | 149 | 26 | 66 | 7 | 99 | 3  |  |





(iii) None

**POSITION** 

HEIGHT

WEIGHT

**BATS/THROWS** 

SIGNED THROUGH

200

2022

FULL NAME | IOHN FULBOAM BREBBIA **DOB | MAY 30, 1990** 

PRONOUNCED | BREH-bee-ah 2022 OPENING DAY AGE | 31

BIRTHPLACE | BOSTON, MA, USA

M.L. SERVICE | 4 YEARS, 57 DAYS **OPTIONS USED | 2/3** 

HOW OBTAINED | SIGNED TO A MAJOR LEAGUE CONTRACT ON DECEMBER 21, 2020 PITCH REPERTOIRE | FOUR-SEAM FB, SLIDER, CHANGEUP

> Was born in Boston, MA. Boston has won 39 Championships between the four major professional sports leagues and has recently been referred to as "Title Town" since winning 12 Championships since 2001.





Underwent Tommy John surgery on June 1, 2020. The surgery was performed by Dr. George Paletta in St. Louis. Returned to game action last season with San Francisco.

# *INDY BALL*

After being released by the Yankees minor league system in 2013, Brebbia spent the 2014 and 2015 seasons pitching in Independent ball for the Sioux Falls Canaries (2014) and Laredo Lemurs (2015). Arizona eventually purchased his contract from the American Association in September 2015.

Was a part of the 2018 Major League Baseball All-Star team that took part in the Japan All-Star Series in November, 2018. Made three relief appearances during the series and also kept a running blog during his stay.



# 2019 CAMPAIGN

Established career bests in appearances (66), strikeouts (87), innings pitched (72.2) and holds (12) while pitching for St. Louis. Also ranked among NL relievers in innings pitched (8th, 72.2), strikeouts (11th, 87) and inherited runners scored percentage (25.0, 10th).



The number of games Brebbia played in from 2017-2019 with a 3.14 ERA. Only 11 other NL relievers made as many appearances with a lower ERA.

Is a coffee aficionado and also studies tea and wine. His wife Amanda's family owns a winery in North Carolina called Jones von Drehle Vineyards.





## MLB DEBUT

May 28, 2017 at COL (w/STL)

# FIRST MLB HIT (AS A BATTER)

May 29, 2019 at PHI (w/STL)

# CAREER HIGHS AND STREAKS **◄**

# INNINGS PITCHED (STARTER)

None

## **INNINGS PITCHED (RELIEF)**

3.0 (2x), last: 4/25/18 vs. NYM (w/STL)

## MOST STRIKEOUTS

6, 7/3/19 at SEA (w/STL)

### HITS ALLOWED

4 (3x), last: 8/20/19 vs. MIL (w/STL)

# **RUNS ALLOWED**

FIRST MLB WIN

4, 7/28/21 vs. LAD (w/SF)

June 17, 2018 vs. CHC (w/STL)

### WALKS

3, 4/29/19 at WAS (w/STL)

## HOME RUNS ALLOWED

2, 9/26/17 vs. CHC (w/STL)

### SCORELESS INNINGS STREAK

16.2, 9/17/18-4/15/19 (w/STL)

## 10+ STRIKEOUT GMS

FIRST MLB SAVE

April 25, 2018 vs. NYM (w/STL)

None

## WINNING STREAK

3 games, 9/10/18-4/9/19

## LOSING STREAK

3 games, 5/4-6/8/19

# *CAREER TRANSACTIONS* **4**



Selected by New York-AL in the 30th round of the 2011 First-Year Player Draft; signed by Yankees scout Scott Lovekamp.



Signed by Arizona as a minor league free agent on September 15, 2015.



Selected by St. Louis from Arizona in the Triple-A Phase of the Rule 5 Draft on December 10, 2015. Placed on the 10-day injured list August 6-18,



2018 (right forearm tightness).



Placed on the Paternity List from June 29-July 2.2019.



Placed on the 60-day injured list from June 27-October 30, 2020 (right UCL tear, Tommy John surgery).



Signed by San Francisco to a Major League contract on December 21, 2020.



Placed on the 60-day injured list from February 17-June 20, 2021 (recovery from Tommy John surgery).

# ORDER OF THE PHOENIX

Attended Elon University in Elon, NC where he pitched for the baseball team. During his freshman year, Brebbia helped the Phoenix secure an at-large bid to the 2009 NCAA Division 1 Baseball Tournament. In 2011, he went 7-1 with a 1.76 ERA in 27 relief appearances.



John and his wife, Amanda, make their offseason home in Smyrna, GA and have two children.

# **2021 SEASON**

- Split the season between SF and Triple-A Sacramento.
   Went 0-1 with a 5.89 ERA (13er, 18.1ip) and 22 strike-
- Went 0-1 with a 5.89 ERA (13er, 18.1ip) and 22 strikeouts in 18 relief appearances for the Giants.
- Appeared in 17 games (two starts) with Sacramento, going 3-0 with a 2.93 ERA (5er, 15.1ip) and 27 strikeouts...averaged 15.8 strikeouts-per-nine with the River Cats and held hitters to a .167 opposing average.
- Began the year on the 60-day IL after recovering from Tommy John surgery on June 1 of last year.
- Was reinstated from the 60-day IL on June 20 after making eight rehab appearances (two starts) with Sacramento...was 1-0 with a 3.86 ERA and 11 strikeouts in 7.0 innings.

## **BREBBIA CAREER PITCHING**

| Year Club             | W-L   | ERA  | G   | GS | CG-SHO | S۷   | IP        | Н        | R     | ER  | HR | НВ | ВВ | S0  | WP | AVG  |
|-----------------------|-------|------|-----|----|--------|------|-----------|----------|-------|-----|----|----|----|-----|----|------|
| 2011 Staten Island-A  | 0-1   | 0.00 | 5   | 0  | 0-0    | 0    | 8.0       | 5        | 3     | 0   | 1  | 0  | 0  | 8   | 0  | .172 |
| 2012 Charleston-A     | 3-1   | 2.96 | 29  | 0  | 0-0    | 2    | 51.2      | 55       | 17    | 17  | 4  | 2  | 18 | 53  | 0  | .281 |
| 2013 Tampa-A          | 0-3   | 3.98 | 16  | 0  | 0-0    | 0    | 31.2      | 33       | 16    | 14  | 2  | 2  | 12 | 20  | 0  | .258 |
| Charleston-A          | 0-2   | 4.14 | 18  | 0  | 0-0    | 1    | 37.0      | 40       | 19    | 17  | 2  | 1  | 4  | 29  | 1  | .272 |
| 2014 Sioux Falls-Ind. | 3-2   | 3.31 | 34  | 5  | 0-0    | 1    | 65.1      | 63       | 28    | 24  | 2  | 2  | 22 | 76  | 6  | .245 |
| 2015 Laredo-Ind.      | 7-2   | 0.98 | 51  | 0  | 0-0    | 19   | 64.1      | 34       | 12    | 7   | 2  | 4  | 15 | 79  | 2  |      |
| 2016 Springfield-AA   | 3-2   | 4.06 | 24  | 0  | 0-0    | 2    | 37.2      | 41       | 17    | 17  | 6  | 3  | 6  | 38  | 1  | .273 |
| Memphis-AAA           | 2-3   | 6.23 | 19  | 0  | 0-0    | 0    | 30.1      | 41       | 22    | 21  | 3  | 4  | 13 | 30  | 1  | .323 |
| 2017 Memphis-AAA      | 1-1   | 1.69 | 15  | 1  | 0-0    | 3    | 26.2      | 16       | 5     | 5   | 2  | 1  | 5  | 29  | 1  | .172 |
| St. Louis             | 0-0   | 2.44 | 50  | 0  | 0-0    | 0    | 51.2      | 37       | 15    | 14  | 8  | 5  | 11 | 51  | 2  | .193 |
| 2018 St. Louis        | 3-3   | 3.20 | 45  | 0  | 0-0    | 2    | 50.2      | 43       | 18    | 18  | 5  | 0  | 16 | 60  | 1  | .226 |
| Memphis-AAA           | 2-0   | 4.61 | 11  | 0  | 0-0    | 2    | 13.2      | 16       | 7     | 7   | 3  | 0  | 4  | 24  | 1  | .281 |
| 2019 St. Louis        | 3-4   | 3.59 | 66  | 0  | 0-0    | 0    | 72.2      | 59       | 31    | 29  | 6  | 3  | 27 | 87  | 0  | .216 |
| 2020                  |       |      |     |    |        | -Dic | l Not Pla | ıy: İnju | red - |     |    |    |    |     |    |      |
| 2021 Sacramento-AAA   | 3-0   | 2.93 | 17  | 2  | 0-0    | 0    | 15.1      | 9        | 5     | 5   | 2  | 1  | 5  | 27  | 0  | .167 |
| San Francisco         | 0-1   | 5.89 | 18  | 0  | 0-0    | 0    | 18.1      | 25       | 13    | 12  | 4  | 2  | 4  | 22  | 0  | .316 |
| Minor Totals          | 14-13 | 3.68 | 154 | 3  | 0-0    | 10   | 252.0     | 256      | 111   | 103 | 25 | 14 | 67 | 258 | 5  | .261 |
| Independent Totals    | 10-4  | 2.15 | 85  | 5  | 0-0    | 20   | 129.2     | 97       | 40    | 31  | 4  | 6  | 37 | 155 | 8  |      |
| M.L. Totals           | 6-8   | 3.40 | 179 | 0  | 0-0    | 2    | 193.1     | 164      | 77    | 73  | 23 | 10 | 58 | 220 | 3  | .223 |

<sup>\*</sup>Led League

# **BREBBIA M.L. BATTING**

| M.L. Batting | AVG G    | AB | R H | 2B 3B | HR | RBI | SH | SF HP | BB-I | S0 | SB-CS | SLG  | OBP  | OPS  | Е |
|--------------|----------|----|-----|-------|----|-----|----|-------|------|----|-------|------|------|------|---|
| Career       | .200 179 | 5  | 1 1 | 0 0   | 0  | 0   | 0  | 0 0   | 0-0  | 2  | 0-0   | .200 | .200 | .400 | 0 |

LAST HOME RUN: None

# **CAREER FIELDING RECORD**

| M.L. Fi | elding | Position | PCT   | G   | P0 | Α  | E | TC | DP |  |
|---------|--------|----------|-------|-----|----|----|---|----|----|--|
|         | Career | Pitcher  | 1.000 | 179 | 5  | 14 | 0 | 19 | 0  |  |

# **DIVISION SERIES RECORD**

| Year Club, Opp.  | W-L | ERA  | G | GS | CG-SHO | S۷ | IP  | Н | R | ER | HR | ΗВ | BB | S0 | WP | AVG  |
|------------------|-----|------|---|----|--------|----|-----|---|---|----|----|----|----|----|----|------|
| 2019 STL vs. ATL | 0-0 | 0.00 | 3 | 0  | 0-0    | 0  | 2.0 | 3 | 0 | 0  | 0  | 0  | 0  | 2  | 0  | .333 |

## LEAGUE CHAMPIONSHIP SERIES RECORD

| Year Club, Opp.  | W-L | ERA   | G | GS | CG-SHO | SV | IP  | Н | R | ER | HR | НВ | BB | S0 | WP | AVG  |
|------------------|-----|-------|---|----|--------|----|-----|---|---|----|----|----|----|----|----|------|
| 2019 STL vs. WAS | 0-0 | 18.00 | 2 | 0  | 0-0    | 0  | 1.0 | 4 | 2 | 2  | 1  | 0  | 1  | 1  | 0  | .571 |



7

@BBrickhouse00

@bbrickhouse00



POSITION

HEIGHT

WEIGHT

BATS/THROWS

D/D

SIGNED THROUGH

6-0 213 R/R

2022

FULL NAME | WILLIAM BRYAN BRICKHOUSE

**DOB** | JUNE 6, 1992

2022 OPENING DAY AGE | 29

BIRTHPLACE | THE WOODLANDS, TX, USA

M.L. SERVICE | NONE

OPTIONS USED | 0/3

HOW OBTAINED I SIGNED AS A MINOR LEAGUE FREE AGENT ON DECEMBER 15, 2021

PITCH REPERTOIRE | FOUR-SEAM FB, TWO-SEAM FB, CURVE, CHANGEUP

MINOR I FAGUE ACCOLADES

SAL PITHCER OF THE WEEK (5/13/13 W/LEXINGTON)

▶ 2018 CAROLINA LEAGUE MID-SEASON ALL-STAR (WILMINGTON)



Born in The Woodlands, Texas, which is part of the Houston-The Woodlands-Sugar Land metropolitan area. Was teammates with current Yankees pitcher Jameson Taillon in high school.



Originally selected by Kansas City in the third round of the 2011 First-Year Player Draft. Reached as high as Triple-A Omaha in 2019.



Graduated from The Woodlands High School where he went 7-2 with a 1.08 ERA and 129 strikeouts in 72.0 innings as a senior after being named a second-team Rawlings Preseason All-American. Signed with Kansas City after being selected, bypassing an opportunity to pitch at the University of North Carolina.

# A LONG AND WINDING ROAD...



Made 11 starts with Low-A Lexington in 2013, with his last coming on June 7, before ending his season with a right elbow sprain that required Tommy John surgery.



During his rehab process he sustained an olecranon stress facture in 2014, a tiny crack in the bone affecting the tip of the elbow and only appeared in nine games for Idaho Falls from June 17-August 4.



Did not see the mound again until August of 2015 with the AZL Royals. He made seven starts between the AZL and Idaho Falls before preparing to go to the Arizona Fall League. After one appearance in the Fall League, his elbow gave out and required a screw to be placed into it on November of 2015.



The next time he stepped on the mound, he once again had issues with the elbow, had to have the old screw removed and two more put in. Missed all of the 2016 season.



Even though he was told by doctors his elbow was 100 percent healed, he still felt pain when throwing bullpens during Spring Training 2017 and decided to voluntarily retire.



After retiring, he went home to The Woodlands to secure his real estate license and was taking a night training course at Keller Williams Realty.



Tried Yoga, thinking it would help calm the stress and pain. Found a beginner's yoga course on YouTube called Yoga with Adriene and got into it. He started doing three to four sessions per week.



He also began doing an upper body weight lifting program, now without the worry of having to throw bullpens. Between the yoga, lifting and healthier eating habits he lost 30 pounds and was feeling healthy and pain free for the first time in awhile.



In June 2017 he started thinking about a comeback with a goal of throwing 100 mph. In September, he called his old pitching coach David Evans, whom he worked with from when he was 11 to getting drafted.



Evans, now a proponent of weightedball exercises and the practices used at Driveline, worked with Brickhouse and he was throwing 90-94 mph in his early sessions.



Made his return to the Royals organization for Spring Training in 2018 where he was regularly hitting 96-98 mph. On a backfield one day later in Spring Training, he hit 100 mph. Returned to affiliated ball with Advanced A Wilmington April 2018 and was named a Mid-Season Carolina League All-Star.



Signed a minor league deal with the Cubs in for the 2020 season but did not pitch due to the shutdown. He was released by Chicago on May 28, 2020.

# **BALL IS LIFE**

Ended up playing the 2020 season in the Constellation Energy League, a four-team league that played during the pandemic in Sugar Land, Texas at the home of the Independent Sugar Land Skeeters. This was the same league that 2021 Giant Scott Kazmir played in during 2020.

Brickhouse appeared in 11 games for Team Texas. He was teammates with both of Kody and Kacy Clemens, the sons of Roger Clemens.



He and his wife, Taylor, were married this past offseason.



Enjoys fishing around Hilton Head Island in South Carolina.

# *2021 SEASON*

- Began the season in Independent ball with the Lancaster Barnstormers of the Atlantic League.
- Only made two Spring Training starts with Lancaster before having his contract purchased by Los Angeles-NL on May 26.
- Assigned to Double-A Tulsa and spent the rest of the season there.
- Made 19 appearances (10 starts) and posted a 3.45 ERA with 51 strikeouts in 60.0 innings.
- Started out in the bullpen before moving into the rotation in late June.
- Was 0-2 with a 3.60 ERA (16er, 40.0ip) and 36 strikeouts in 10 starts...had a 3.15 ERA in nine relief appearances with 15 strikeouts in 20.0 innings.
- Missed almost a month of action on the IL from August 16-September 4...made three appearances (two starts) for Tulsa in September.
- Was tough on lefties, holding them to a .202 average (20-for-99) with seven extra-base hits and a .581 OPS.

# **BRICKHOUSE CAREER PITCHING**

| Year Club          | W-L   | ERA                       | G   | GS | CG-SHO | sv    | IP        | Н      | R   | ER  | HR | НВ | BB  | S0  | WP | AVG  |
|--------------------|-------|---------------------------|-----|----|--------|-------|-----------|--------|-----|-----|----|----|-----|-----|----|------|
| 2012 Idaho Falls-R | 0-0   | 37.80                     | 1   | 1  | 0-0    | 0     | 1.2       | 5      | 7   | 7   | 1  | 0  | 3   | 1   | 1  | .500 |
| Kane County-A      | 3-3   | 5.61                      | 10  | 10 | 0-0    | 0     | 51.1      | 50     | 39  | 32  | 3  | 4  | 23  | 40  | 6  | .249 |
| 2013 Lexington-A   | 4-4   | 2.25                      | 11  | 11 | 0-0    | 0     | 60.0      | 54     | 20  | 15  | 3  | 3  | 21  | 49  | 3  | .238 |
| 2014 Idaho Falls-R | 1-2   | 4.88                      | 9   | 8  | 0-0    | 0     | 27.2      | 30     | 18  | 15  | 3  | 2  | 10  | 22  | 8  | .275 |
| 2015 AZL Royals-R  | 0-0   | 2.84                      | 4   | 4  | 0-0    | 0     | 6.1       | 5      | 2   | 2   | 1  | 0  | 6   | 7   | 1  | .217 |
| Idaho Falls-R      | 0-0   | 3.00                      | 3   | 3  | 0-0    | 0     | 9.0       | 5      | 3   | 3   | 1  | 0  | 5   | 6   | 1  | .167 |
| 2016               |       | - Did Not Play: Injured - |     |    |        |       |           |        |     |     |    |    |     |     |    |      |
| 2017               |       |                           |     |    | - Did  | Not F | Play: Ref | ired - |     |     |    |    |     |     |    |      |
| 2018 Wilmington-A  | 1-0   | 1.99                      | 27  | 0  | 0-0    | 14    | 31.2      | 11     | 7   | 7   | 0  | 1  | 19  | 39  | 3  | .106 |
| NW Arkansas-AA     | 0-5   | 11.81                     | 11  | 0  | 0-0    | 0     | 10.2      | 18     | 18  | 14  | 5  | 0  | 12  | 11  | 3  | .353 |
| 2019 Wilmington-A  | 1-0   | 0.00                      | 4   | 0  | 0-0    | 0     | 5.2       | 2      | 0   | 0   | 0  | 0  | 5   | 8   | 0  | .105 |
| NW Arkansas-AA     | 0-0   | 2.53                      | 7   | 0  | 0-0    | 0     | 10.2      | 6      | 3   | 3   | 0  | 0  | 5   | 16  | 1  | .167 |
| Omaha-AAA          | 1-0   | 10.38                     | 14  | 0  | 0-0    | 0     | 17.1      | 14     | 20  | 20  | 6  | 1  | 19  | 7   | 4  | .230 |
| 2020               |       |                           |     |    | -      | Did I | Not Play  | -      |     |     |    |    |     |     |    |      |
| 2021 Tulsa-AA      | 1-3   | 3.45                      | 19  | 10 | 0-0    | 0     | 60.0      | 51     | 27  | 23  | 6  | 2  | 16  | 51  | 5  | .226 |
| Minor Totals       | 12-17 | 4.35                      | 120 | 47 | 0-0    | 14    | 292.0     | 251    | 164 | 141 | 29 | 13 | 144 | 257 | 36 | .229 |

<sup>\*</sup>Led League

# **CAREER TRANSACTIONS**



Selected by Kansas City in the third round of the 2011 First-Year Player Draft; signed by Royals scout Brian Rhees.



Signed by Chicago-NL to a minor league contract on December 15, 2019.



Signed by Lancaster of the Atlantic League on May 12, 2021.



Signed by Los Angeles-NL to a minor league contract on May 26, 2021.



Signed by San Francisco as a minor league free agent on December 15, 2021.





O None



**POSITION** 

HEIGHT

WEIGHT

**BATS/THROWS** 

SIGNED THROUGH

205

2022

FULL NAME | MATTHEW JOSEPH CARASITI | PRONOUNCED | care-uh-SET-ee **DOB | JULY 23, 1991** 2022 OPENING DAY AGE 130

BIRTHPLACE | NEW BRITAIN, CT, USA

M.L. SERVICE | 87 DAYS

**OPTIONS USED 11/3** 

HOW OBTAINED | SIGNED AS A MINOR LEAGUE FREE AGENT ON JANUARY 22, 2022

PITCH REPERTOIRE | FOUR-SEAM FB, CUTTER, SPLITTER



# MINOR LEAGUE ACCOLADES

- ▶ 2016 EAS MID-SEASON ALL-STAR (HARTFORD)
- ▶ 2016 EAS POST-SEASON ALL-STAR (HARTFORD)
- ▶ 2016 MILB.COM ORGANIZATION ALL-STAR (COLORADO)
- ▶ 2017 PCL MID-SEASON ALL-STAR (IOWA)



Was born in New Britain, CT. The city is the headquarters of Stanley Black & Decker. Its official nickname is the "Hardware City" due to the history as a manufacturing center.



Originally drafted by the Rockies in the sixth round off the 2012 draft out of St. John's. Made his Major League debut for them in 2016.



Was a non-roster invite to Spring Training with the Giants in 2020 and made five appearances out of the bullpen before undergoing Tommy John surgery on March 9, 2020 after injuring the ligament in a relief outing. The surgery was perofrmed by Giants orthopedist Dr. Ken Akizuki.



Rehabbed the injury in his hometown of Berlin, CT with former pitcher and coach Dave Swanson, who runs Swanson Baseball, Swanson suggested new throwing mechanics to go with his repaired ligament.

Held a showcase at Swanson Baseball in January 2021 where a Red Sox scout saw him and they offered him a minor league contract with an invite to 2021 Major League Camp.



Returned to the States in 2019 after signing with the Cubs on a minor league deal. Pitched for Triple-A lowa before being released in early June when he was signed by Seattle. Made 11 appearances for the Mariners, including five as an opener, and spent a good amount of time at Triple-A Tacoma.



Spent the 2018 season with the Yakult Swallows of the Nippon Professional Baseball Organization. Went 7-3 with three saves and a 4.18 ERA in 32 games (13 starts).



Hit a home run, his first professional homer, while playing for Yakult in 2018.



Began throwing his forkball when he was eight years old, telling the Hartford Courant that back then you were told not to throw a curveball until you were older. He'd practice with his cousin and uncle and one day they suggested that he try the forkball beacuse he has big hands. It clicked and he's been throwing it ever since.



He and his wife, Katrina, live in Southington, CT with their German shepherd.



Graduated from Berlin High School in Berlin, CT and was named the Gatorade Connecticut Player of the Year as a high school senior.



Attended St. John's University in New York and spent three seasons on campus. Went 7-5 in 18 games (14 starts) as a junior in 2012 before being drafted. Carasiti was a Criminal Justice major.

# *2021 SEASON*

- Signed a minor league contract with Boston on January 22 with an invite to Major League
- Did not pitch during the regular season after recovering from Tommy John surgery in early 2020.





| ML | .B | D | Ε | В | U | Т |
|----|----|---|---|---|---|---|
|----|----|---|---|---|---|---|

August 12, 2016 at PHI (w/COL)

## FIRST MLB HIT (AS A BATTER)

None

# **CAREER HIGHS AND STREAKS**

## **INNINGS PITCHED (STARTER)**

1.0 (4x), last: 7/4/19 vs. STL (w/SEA)

# **INNINGS PITCHED (RELIEF)**

2.0, 8/12/16 at PHI (w/COL)

## MOST STRIKEOUTS

3 (2x), last: 6/23/19 vs. BAL (w/SEA)

# HITS ALLOWED

4 (3x), last: 7/7/19 vs. OAK (w/SEA)

# **RUNS ALLOWED**

FIRST MLB WIN

5. 7/7/19 vs. OAK (w/SEA)

#### WALKS

2, 7/14/19 at LAA (w/SEA)

# **HOME RUNS ALLOWED**

1 (3x), last: 7/7/19 vs. OAK (w/SEA)

August 19, 2016 vs. CHC (w/COL)

### SCORELESS INNINGS STREAK

8.2, 9/13/16-6/28/19

## 10+ STRIKEOUT GMS

None

None

### WINNING STREAK

FIRST MLB SAVE

1 game, 8/19/16

## LOSING STREAK

1 game, 7/7/19

# **CAREER TRANSACTIONS** <



Selected by Colorado in the sixth round of the 2012 First-Year Player Draft; signed by Rockies scout Mike Garlatti.



Welcomed by Chicago-NL from Colorado on June 26, 2017. LHP Zac Rosscup joined the Cubs in return.



Signed by Yakult of the Nippon Professional Baseball Organization on December 4, 2017.



Signed by Chicago-NL to a minor league contract on January 3, 2019.



Signed by Seattle to a minor league contract on June, 7, 2019.



Signed by San Francisco to a minor league contract on January 6, 2020. Signed by Boston to a minor league contract on



January 22, 2021.



Signed by San Francisco to a minor league contract on January 22, 2022.

# **CARASITI CAREER PITCHING**

| Year Club             | W-L   | ERA  | G   | GS | CG-SHO | sv    | IP         | Н      | R   | ER  | HR | НВ | BB  | S0  | WP | AVG  |
|-----------------------|-------|------|-----|----|--------|-------|------------|--------|-----|-----|----|----|-----|-----|----|------|
| 2012 Grand Junction-R | 3-4   | 4.37 | 14  | 14 | 0-0    | 0     | 68.0       | 80     | 45  | 33  | 6  | 4  | 20  | 34  | 7  | .295 |
| 2013 Asheville-A      | 2-10  | 7.94 | 20  | 20 | 0-0    | 0     | 93.0       | 136    | 93  | 82  | 9  | 6  | 43  | 60  | 11 | .341 |
| 2014 Asheville-A      | 6-2   | 3.08 | 46  | 0  | 0-0    | 2     | 76.0       | 71     | 31  | 26  | 6  | 1  | 28  | 76  | 9  | .247 |
| 2015 Modesto-A        | 3-7   | 3.02 | 49  | 0  | 0-0    | 22    | 56.2       | 54     | 28  | 19  | 3  | 2  | 22  | 57  | 3  | .251 |
| 2016 Hartford-AA      | 0-2   | 2.31 | 38  | 0  | 0-0    | 29    | 39.0       | 28     | 13  | 10  | 5  | 1  | 7   | 43  | 1  | .200 |
| Albuquerque-AAA       | 0-0   | 0.00 | 6   | 0  | 0-0    | 2     | 7.0        | 2      | 0   | 0   | 0  | 1  | 2   | 5   | 0  | .091 |
| Colorado              | 1-0   | 9.19 | 19  | 0  | 0-0    | 0     | 15.2       | 25     | 17  | 16  | 1  | 3  | 11  | 17  | 2  | .373 |
| 2017 Albuquerque-AAA  | 1-1   | 2.37 | 27  | 0  | 0-0    | 13    | 30.1       | 31     | 9   | 8   | 1  | 0  | 13  | 43  | 0  | .263 |
| Iowa-AAA              | 0-2   | 4.66 | 19  | 0  | 0-0    | 8     | 19.1       | 18     | 10  | 10  | 1  | 0  | 10  | 25  | 1  | .254 |
| 2018 Yakult-NPB       | 7-3   | 4.18 | 32  | 13 | 0-0    | 3     | 94.2       | 89     | 53  | 44  | 7  | 4  | 43  | 73  | 7  | .000 |
| 2019 Iowa-AAA         | 1-1   | 2.67 | 16  | 0  | 0-0    | 1     | 27.0       | 20     | 11  | 8   | 1  | 3  | 11  | 23  | 5  | .204 |
| Tacoma-AAA            | 1-0   | 4.96 | 15  | 0  | 0-0    | 4     | 16.1       | 19     | 11  | 9   | 3  | 0  | 7   | 17  | 2  | .279 |
| Seattle               | 0-1   | 4.66 | 11  | 5  | 0-0    | 0     | 9.2        | 11     | 6   | 5   | 2  | 0  | 5   | 10  | 4  | .297 |
| 2020                  |       |      |     |    | - Did  | Not F | itch: Inj  | ured - |     |     |    |    |     |     |    |      |
| 2021                  |       |      |     |    | - Did  | Not F | Pitch: Inj | ured - |     |     |    |    |     |     |    |      |
| Minor Totals          | 17-29 | 4.26 | 250 | 34 | 0-0    | 81    | 432.2      | 459    | 251 | 205 | 35 | 18 | 163 | 383 | 39 | .272 |
| Japan Totals          | 7-3   | 4.18 | 32  | 13 | 0-0    | 3     | 94.2       | 89     | 53  | 44  | 7  | 4  | 43  | 73  | 7  | .000 |
| A.L. Totals           | 0-1   | 4.66 | 11  | 5  | 0-0    | 0     | 9.2        | 11     | 6   | 5   | 2  | 0  | 5   | 10  | 4  | .297 |
| N.L. Totals           | 1-0   | 9.19 | 19  | 0  | 0-0    | 0     | 15.2       | 25     | 17  | 16  | 1  | 3  | 11  | 17  | 2  | .373 |
| M.L. Totals           | 1-1   | 7.46 | 30  | 5  | 0-0    | 0     | 25.1       | 36     | 23  | 21  | 3  | 3  | 16  | 27  | 6  | .346 |

<sup>\*</sup>Led League

# **CARASITI M.L. BATTING**

| M.L Batting | AVG  | G  | AB | R | Н | 2B | 3B | HR | RBI | SH | SF | HP | BB-I | S0 | SB-CS | SLG  | OBP  | OPS  | Ε |
|-------------|------|----|----|---|---|----|----|----|-----|----|----|----|------|----|-------|------|------|------|---|
| Career      | .000 | 30 | 1  | 0 | 0 | 0  | 0  | 0  | 0   | 0  | 0  | 0  | 0-0  | 0  | 0-0   | .000 | .000 | .000 | 0 |

LAST HOME RUN: None

# **CAREER FIELDING RECORD**

| M.L. Fie | elding | Position | PCT   | G  | P0 | Α | E | TC | DP |  |
|----------|--------|----------|-------|----|----|---|---|----|----|--|
|          | Career | Pitcher  | 1.000 | 30 | 2  | 3 | 0 | 5  | 0  |  |

(C) @cody\_carroll43



HEIGHT **POSITION** 

WEIGHT

**BATS/THROWS** 

SIGNED THROUGH

230

2022

FULL NAME | CODY MARK CARROLL **DOB | OCTOBER 15, 1992** 

2022 OPENING DAY AGE | 29

BIRTHPLACE | MT. JULIET, TN, USA M.L. SERVICE | 87 DAYS

**OPTIONS USED | 2/3** 

HOW OBTAINED | SIGNED AS A MINOR LEAGUE FREE AGENT ON FEBRUARY 9, 2022

PITCH REPERTOIRE | FOUR-SEAM FB, SLIDER, SPLITTER



NON-ROSTER INVITE

**CAREER MILESTONES** 

**MLB DEBUT** 

None

FIRST MLB WIN

FIRST MLB SAVE

None

MINOR LEAGUE ACCOLADES

▶ 2016 SAL MID-SEASON ALL-STAR (CHARLESTON) ▶ 2017 FSL MID-SEASON ALL-STAR (TAMPA)

August 1, 2018 at NYY (w/BAL)

▶ 2018 INT MID-SEASON ALL-STAR (SCRANTON/WB)



Born in Mt. Juliet, Tennessee, which is 17 miles east (30 minutes) from downtown Nashville, Country music legend Loretta Lynn recorded her 1971 hit Coal Miners Daughter in Mt. Juliet.



Originally drafted by the Yankees in the 22nd round of the

Has made 18 relief appearances at the Major League level since his deubt in late 2018. 15 of those 18 came in 2018.

**2019 SEASON** 

Saw action in only two minor league games during the 2019 regular season after dealing with a back injury that required disc surgery early in the year. Returned to action in the fall of 2019, logging 8.2 innings over nine games with 11 strikeouts for Surprise in the Arizona Fall League.

Appeared in three games for the O's during the season. Spent most of the year at the Alternate Site.



Made his first appearance in the Arizona Fall League following his 2017 in the Yankees organization. Pitched for Scottsdale and was teammates with current Giants Tyler Beede, Thairo Estrada (also a Yankees prospect at the time) and Steven Duggar.



Graduated from Mt. Juliet (TN) High School where he ended up having Tommy John surgery the during the spring of his senior year.



Went 8-7 with a 3.50 ERA and 131 strikeouts over three seasons at Southern Miss.



He and his wife, Amber, live in Mt. Juliet, TN during the offseason.



Carroll supports his wife's family charity, We Are Team Jake, which focuses on suicide prevention in honor of Amber's brother who passed away in 2019.

### **2021 SEASON**

- · Opened the season with Triple-A Norfolk in Baltimore's system but would end the year in the Marlins organization.
- Began the year at the Orioles Alternate Site and was then transferred to Triple-A Norfolk to open the minor league season.
- Made 22 appearances out of the bullpen for the Tides, striking out 23 batters in 21.0 innings of work.
- Released by Baltimore on August 2.
- Signed by Miami to a minor league contract on August 24...worked his way to end the season at Triple-A Jacksonville.

#### **CARROLL CAREER PITCHING**

| Year Club            | W-L   | ERA   | G   | GS | CG-SHO | sv | IP    | Н   | R   | ER | HR | НВ | BB  | S0  | WP | AVG  |
|----------------------|-------|-------|-----|----|--------|----|-------|-----|-----|----|----|----|-----|-----|----|------|
| 2015 Pulaski-R       | 1-1   | 1.75  | 14  | 0  | 0-0    | 3  | 25.2  | 16  | 5   | 5  | 0  | 2  | 14  | 26  | 2  | .186 |
| 2016 Charleston-A    | 4-4   | 3.15  | 26  | 6  | 0-0    | 3  | 91.1  | 89  | 45  | 32 | 3  | 7  | 41  | 90  | 10 | .259 |
| 2017 Tampa-A         | 1-0   | 2.25  | 13  | 0  | 0-0    | 2  | 20.0  | 10  | 7   | 5  | 1  | 0  | 8   | 30  | 0  | .141 |
| Trenton-AA           | 2-5   | 2.66  | 26  | 0  | 0-0    | 5  | 47.1  | 36  | 15  | 14 | 4  | 3  | 22  | 59  | 2  | .212 |
| 2018 Scranton/WB-AAA | 3-0   | 2.38  | 32  | 0  | 0-0    | 9  | 41.2  | 27  | 13  | 11 | 0  | 4  | 18  | 55  | 2  | .184 |
| Norfolk-AAA          | 1-0   | 5.79  | 5   | 0  | 0-0    | 0  | 4.2   | 4   | 3   | 3  | 0  | 0  | 4   | 3   | 0  | .222 |
| Baltimore            | 0-2   | 9.00  | 15  | 0  | 0-0    | 0  | 17.0  | 21  | 17  | 17 | 6  | 0  | 13  | 16  | 3  | .296 |
| 2019 GCL Orioles-R   | 0-0   | 0.00  | 2   | 1  | 0-0    | 0  | 2.0   | 2   | 0   | 0  | 0  | 0  | 0   | 5   | 1  | .250 |
| 2020 Baltimore       | 0-0   | 54.00 | 3   | 0  | 0-0    | 0  | 2.0   | 9   | 12  | 12 | 0  | 1  | 5   | 3   | 2  | .643 |
| 2021 Norfolk-AAA     | 2-0   | 5.57  | 22  | 0  | 0-0    | 0  | 21.0  | 21  | 14  | 13 | 5  | 0  | 11  | 23  | 2  | .269 |
| FCL Marlins-R        | 0-0   | 0.00  | 1   | 0  | 0-0    | 0  | 0.2   | 0   | 0   | 0  | 0  | 0  | 1   | 0   | 0  | .000 |
| Jupiter-A            | 0-0   | 3.38  | 2   | 0  | 0-0    | 0  | 2.2   | 3   | 1   | 1  | 0  | 0  | 0   | 1   | 1  | .273 |
| Pensacola-AA         | 0-0   | 1.29  | 4   | 0  | 0-0    | 0  | 7.0   | 4   | 1   | 1  | 0  | 0  | 1   | 14  | 0  | .160 |
| Jacksonville-AAA     | 0-0   | 6.00  | 3   | 0  | 0-0    | 0  | 3.0   | 5   | 2   | 2  | 1  | 0  | 1   | 6   | 0  | .357 |
| Minor Totals         | 14-10 | 2.93  | 150 | 7  | 0-0    | 22 | 267.0 | 217 | 106 | 87 | 14 | 16 | 121 | 312 | 20 | .223 |
| M.L. Totals          | 0-2   | 13.74 | 18  | 0  | 0-0    | 0  | 19.0  | 30  | 29  | 29 | 6  | 1  | 18  | 19  | 5  | .353 |

<sup>\*</sup>Led League

#### **CARROLL M.L. BATTING**

| M.L Batting | AVG | G  | AB | R | Н | 2B | 3B | HR | RBI | SH | SF | ΗP | BB-I | S0 | SB-CS | SLG | OBP | OPS | Е |
|-------------|-----|----|----|---|---|----|----|----|-----|----|----|----|------|----|-------|-----|-----|-----|---|
| Career      |     | 18 | 0  | 0 | 0 | 0  | 0  | 0  | 0   | 0  | 0  | 0  | 0-0  | 0  | 0-0   |     |     |     | 0 |

LAST HOME RUN: None

#### **CAREER FIELDING RECORD**

| M.L. Fie | elding | Position | PCT   | G  | PO | Α | E | TC | DP |  |
|----------|--------|----------|-------|----|----|---|---|----|----|--|
|          | Career | Pitcher  | 1.000 | 18 | 2  | 1 | 0 | 3  | 0  |  |

#### **CAREER TRANSACTIONS**



Selected by New York-AL in the 22nd round of the



Signed by Miami to a minor league contract on August 24, 2021.



Welcomed by Baltimore along with RHP Dillion Tate and LHP Josh Rogers, from New York-AL on July 24, 2018. LHP Zack Britton joined the Yankees in return.

Signed by San Francisco to a minor league contract on February 9, 2022.





© @curtcasali19

WEIGHT

**BATS/THROWS** 

SIGNED THROUGH

R/R

2022

DOB | NOVEMBER 9, 1988 BIRTHPLACE | WALNUT CREEK, CA, USA

PRONUNCIATION | kuh-SAL-ee 2022 OPENING DAY AGE | 33

**OPTIONS USED | 3/3** 

Was born in Walnut Creek, CA, which is located 40 minutes east of San Francisco. However, he was raised in New Canaan, CT, which is slightly northeast from Stamford.

Attended Vanderbilt and hit above .300 all four years. Was teammates of Sonny Gray and Pedro Álvarez and was hosted on his campus visit by Álvarez and David Price. He later graduated from Vanderbilt with a degree in corporate communications. Casali, Tyler Beede, Mike Yastrzemski and first base coach Antoan Richardson are all current Giants that attended Vandy.

# BESTIES

Is best friends with fellow Giant Mike Yastrzemski. Casali was two years ahead of Yaz at Vanderbilt and they met when Casali was Yastrzemski's host on his official visit. They both currently live in Nashville and have worked out together every offseason. He was also a groomsman in Yaz's wedding and vice versa. Casali is very close with the Yastrzemski family, as well as Mike's wife's family. The two also lived together in Scottsdale during Spring Training in 2020.



His father, Lou, played quarterback at Columbia University in 1979 and 1980.



New Canaan (CT) High School, where he played football, basketball and baseball. As a quarterback was All-State in football after leading his team to the state championship.

**42-13** 

The Giants record when Casali started behind the plate last season

2.72

Casali's catcher's FRA in 2021, the best in the Majors (min. 50 games started last season).

## **ZEROES**

Caught a shutout in five consecutive starts from April 11-22, becoming the fifth catcher since 1900 with at least five straight shutouts in his starts. He was the only catcher to do it with five different starting pitchers.



Had four surgeries by the age of 30 - Tommy John surgery in 2009 (right elbow), bone chip removal in his right elbow in 2013, right hip surgery in 2017 and left hip surgery in 2018. Also had left hamate surgery in December 2020.



MLB DEBUT

July 18, 2014 at MIN (w/TB)

FIRST MLB HIT

July 18, 2014 at MIN (w/TB) (single)

FIRST MLB HOME RUN

June 17, 2015 at WAS (w/TB)

#### **CAREER HIGHS AND STREAKS**

HITS

3 (12x), last: 7/9/21 vs. WAS (w/SF)

RUNS

2 (15x), last: 8/12/21 vs. COL (w/SF)

**DOUBLES** 

1, many times

**TRIPLES** 

1, 6/17/21 vs. ARI (w/SF)

HOME RUNS

2 (2x), last: 7/28/15 vs. DET (w/TB)

RBI

4 (4x), last: 6/17/21 vs. ARI (w/SF)

VAI KS

3, 7/17/16 vs. BAL (w/TB)

STRIKEOUTS

4 (3x), last: 6/26/21 vs. OAK (w/SF)

STOLEN BASES

1 (2x), last: 9/27/20 at MIN (w/CIN)

HITTING STREAK

6 gms, (2x), last: 7/31-8/15/21 (w/SF)

ON-BASE STREAK

10 games, 9/22/16-9/13/17 (w/CIN)

GAME-ENDING HITS

2, last: 6/26/21 vs. OAK (Double, Bot. 10) (w/SF)

WALK-OFF RBI

2, last: 6/26/21 vs. OAK (Double, Bot. 10) (w/SF)

#### **HOME RUN LOG** ◀

**MULTI-HOMER GAMES (2)** 

7/27/15 vs. DET (w/TB) 7/28/15 vs. DET (w/TB)

THREE-HOMER GAMES (0)

None

**GRAND SLAMS (0)** 

None

PINCH-HIT (0)

None

INSIDE-THE-PARK (0)

None

**GAME ENDING (0)** 

None

LEADOFF (0)

None

EXTRA-INNING (0)

None

#### **CAREER TRANSACTIONS**



Selected by Detroit in the 10th round of the 2011 First-Year Player Draft; signed by Tigers scout Harold Zonder.



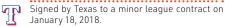
Welcomed by Tampa Bay from Detroit on March 25, 2013. LHP Kyle Lobstein joined the Rays.



Placed on the 15-day injured list from August 26,2015 through the end of the season (strained left hamstring).



Signed by Los Angeles-AL to a minor league contract on November 27, 2017.





Signed by Tampa Bay to a minor league contract on March 22, 2018.



Welcomed by Cincinnati from Tampa Bay in exchange for cash considerations on May 31, 2018.



Placed on the 10-day injured list from July 18-August 24, 2019 (sprained right MCL).



Singed by San Francisco to a Major League contract on January 4, 2021.



Placed on the 10-day injured list from June 1-12, 2021 (left wrist strain).

# **429'**LONGEST HR DISTANCE

Casali's 429' home run on July 28, 2015 off the Tigers' David Price is his longest home run in the Statcast era (since 2015).

# 107.3 MPH HARDEST BATTED BALL

Casali's 107.3 mph homer off the Orioles' Miguel Gonzalez on July 25, 2015 is his hardest hit ball in the Statcast era (since 2015).

# 107.3 MPH HARDEST HIT HOME RUN

Casali's 107.3 mph homer off the Orioles' Miguel Gonzalez on July 25, 2015 is his hardest-hit homer in the Statcast era (since 2015).



Is married to the former Rene Sobolewski, whom he met while at Vanderbilt. Rene was on the women's golf team.



Casali's brother-in-law and sister-in-law live in Redwood City. His brother-in-law, Ted Sobolewski, is the head men's rowing coach at Stanford after being appointed to the role in July 2019.



Curt has two younger brothers, Andrew and Chase. Andrew played baseball collegiately at the University of Maryland, Baltimore County (UMBC) while Chase graduated from Vanderbilt in 2020 and was a student manager on the baseball team from 2018-2020.

### 2021 SEASON

- Finished his first season in San Francisco and posted a 2.72 catcher's ERA, the best figure in MLB (min. 50gs).
- Caught a shutout in five-consecutive starts from April 11-22, becoming just the fifth catcher in the modern era (since 1900) with at least five straight shutouts in his starts...was also the first one to do it with five different starting pitchers.
- Made 55 starts at catcher...the Giants were 42-13 in his starts.
- Caught nine of SF's 16 shutouts.

#### **POSTSEASON**

Appeared in his first career postseason game as a pinch-hitter and went 0-for-1.

#### **CASALI CAREER BATTING**

| Year   | Club           | AVG  | G   | AB   | R   | Н   | 2B | 3B | HR | RBI | SH | SF | НР | BB-I  | S0  | SB-CS | SLG  | ОВР  | OPS   | Ε  |
|--------|----------------|------|-----|------|-----|-----|----|----|----|-----|----|----|----|-------|-----|-------|------|------|-------|----|
| 2011   | Connecticut-A  | .278 | 10  | 36   | 7   | 10  | 2  | 0  | 1  | 2   | 0  | 0  | 2  | 6-0   | 5   | 0-0   | .417 | .409 | .826  | 0  |
|        | West MichA     | .227 | 25  | 75   | 10  | 17  | 7  | 0  | 2  | 14  | 2  | 1  | 1  | 13-0  | 9   | 0-0   | .400 | .344 | .744  | 1  |
| 2012   | West MichA     | .288 | 48  | 170  | 25  | 49  | 12 | 0  | 8  | 25  | 2  | 1  | 6  | 27-1  | 18  | 2-1   | .500 | .402 | .902  | 2  |
|        | Lakeland-A     | .250 | 46  | 160  | 18  | 40  | 13 | 0  | 1  | 18  | 2  | 0  | 6  | 11-1  | 28  | 0-0   | .350 | .322 | .672  | 6  |
| 2013   | Charlotte-A    | .267 | 46  | 165  | 15  | 44  | 6  | 1  | 5  | 22  | 0  | 0  | 1  | 18-0  | 31  | 1-0   | .406 | .342 | .748  | 4  |
|        | Montgomery-AA  | .383 | 35  | 120  | 25  | 46  | 11 | 0  | 5  | 31  | 0  | 1  | 3  | 21-1  | 18  | 0-0   | .600 | .483 | 1.083 | 1  |
| 2014   | Charlotte-A    | .000 | 2   | 7    | 0   | 0   | 0  | 0  | 0  | 0   | 0  | 0  | 0  | 0-0   | 3   | 0-0   | .000 | .000 | .000  | 0  |
| 2014   | Montgomery-AA  | .314 | 22  | 70   | 7   | 22  | 5  | 0  | 1  | 13  | 0  | 0  | 3  | 23-0  | 16  | 0-0   | .429 | .500 | .929  | 0  |
|        | Durham-AAA     | .237 | 46  | 156  | 11  | 37  | 10 | 0  | 3  | 15  | 1  | 2  | 2  | 22-0  | 50  | 0-0   | .359 | .335 | .694  | 2  |
|        | Tampa Bay      | .167 | 30  | 72   | 10  | 12  | 3  | 0  | 0  | 3   | 2  | 0  | 2  | 8-0   | 23  | 0-0   | .208 | .268 | .476  | 1  |
| 2015   | Durham-AAA     | .205 | 32  | 112  | 14  | 23  | 4  | 0  | 4  | 13  | 0  | 0  | 3  | 17-0  | 29  | 1-0   | .348 | .326 | .674  | 1  |
|        | Tampa Bay      | .238 | 38  | 101  | 13  | 24  | 6  | 0  | 10 | 18  | 1  | 1  | 2  | 8-0   | 34  | 0-0   | .594 | .304 | .898  | 1  |
| 2016   | Tampa Bay      | .186 | 84  | 226  | 23  | 42  | 10 | 0  | 8  | 25  | 3  | 0  | 2  | 25-1  | 82  | 0-0   | .336 | .273 | .609  | 4  |
|        | Durham-AAA     | .254 | 20  | 63   | 5   | 16  | 1  | 0  | 2  | 15  | 0  | 1  | 2  | 15-0  | 12  | 0-0   | .365 | .407 | .772  | 3  |
| 2017   | Durham-AAA     | .263 | 85  | 300  | 36  | 79  | 10 | 0  | 5  | 48  | 1  | 1  | 4  | 37-2  | 65  | 0-0   | .347 | .351 | .698  | 2  |
|        | Tampa Bay      | .333 | 9   | 9    | 2   | 3   | 0  | 0  | 1  | 3   | 0  | 1  | 0  | 3-0   | 3   | 0-0   | .667 | .462 | 1.129 | 0  |
| 2018   | Durham-AAA     | .274 | 28  | 95   | 13  | 26  | 5  | 0  | 4  | 20  | 0  | 1  | 1  | 7-0   | 19  | 0-0   | .453 | .327 | .780  | 4  |
|        | Cincinnati     | .293 | 52  | 140  | 15  | 41  | 10 | 0  | 4  | 16  | 1  | 1  | 2  | 12-1  | 32  | 0-2   | .450 | .355 | .805  | 4  |
| 2019   | Cincinnati     | .251 | 84  | 207  | 24  | 52  | 9  | 0  | 8  | 32  | 0  | 3  | 1  | 25-1  | 59  | 0-0   | .411 | .331 | .742  | 3  |
|        | Louisville-AAA | .214 | 5   | 14   | 1   | 3   | 0  | 0  | 1  | 1   | 0  | 0  | 0  | 1-0   | 3   | 0-0   | .429 | .267 | .696  | 0  |
| 2020   | Cincinnati     | .224 | 31  | 76   | 10  | 17  | 3  | 0  | 6  | 8   | 0  | 0  | 3  | 14-0  | 29  | 2-0   | .500 | .366 | .866  | 1  |
| 2021   | San Francisco  | .210 | 77  | 200  | 20  | 42  | 11 | 1  | 5  | 26  | 1  | 0  | 4  | 26-4  | 66  | 0-0   | .350 | .313 | .663  | 4  |
| Mino   | r Totals       | .267 | 450 | 1543 | 187 | 412 | 86 | 1  | 42 | 237 | 8  | 8  | 34 | 218-5 | 306 | 4-1   | .406 | .368 | .774  | 26 |
| A.L. 1 | Totals         | .199 | 161 | 408  | 48  | 81  | 19 | 0  | 19 | 49  | 6  | 2  | 6  | 44-1  | 142 | 0-0   | .385 | .285 | .670  | 6  |
| N.L.   | Totals         | .244 | 244 | 623  | 69  | 152 | 33 | 1  | 23 | 82  | 2  | 4  | 10 | 77-6  | 186 | 2-2   | .411 | .335 | .746  | 12 |
| M.L.   | Totals         | .226 | 405 | 1031 | 117 | 233 | 52 | 1  | 42 | 131 | 8  | 6  | 16 | 121-7 | 328 | 2-2   | .401 | .315 | .716  | 18 |

<sup>\*</sup>Led League

#### **CAREER FIELDING RECORD**

| M.L. F | ielding | Position | PCT   | G   | P0   | Α   | E  | TC   | DP |  |
|--------|---------|----------|-------|-----|------|-----|----|------|----|--|
|        | Career  | Catcher  | .994  | 348 | 2629 | 144 | 17 | 2790 | 17 |  |
|        | Career  | 1st Base | 1.000 | 13  | 33   | 5   | 0  | 38   | 2  |  |
|        | Career  | 2nd Base | .000  | 1   | 0    | 0   | 1  | 1    | 0  |  |

#### **DIVISION SERIES RECORD**

| Year Club, Opp  | AVG  | G | AB | R | Н | 2B | 3B | HR | RBI | SH | SF | HP | BB-I | S0 | SB-CS | SLG  | OBP  | OPS  | E |
|-----------------|------|---|----|---|---|----|----|----|-----|----|----|----|------|----|-------|------|------|------|---|
| 2021 SF vs. LAD | .000 | 1 | 1  | 0 | 0 | 0  | 0  | 0  | 0   | 0  | 0  | 0  | 0-0  | 1  | 0-0   | .000 | .000 | .000 | 0 |



SFGIANTS.COM

rengue. Has reached 20



MLB DEBUT

September 7, 2021 at COL

FIRST MLB HIT (AS A BATTER)

None

#### **CAREER HIGHS AND STREAKS**

**INNINGS PITCHED (STARTER)** 

None

**INNINGS PITCHED (RELIEF)** 

2.0 (3x), last: 9/24/21 at COL

MOST STRIKEOUTS

3, 9/23/21 at SD

HITS ALLOWED

2 (5x), last: 9/30/21 vs. ARI

FIRST MLB WIN

September 24, 2021 at COL

FIRST MLB SAVE

None

#### **RUNS ALLOWED**

1, 10/2/21 vs. SD

WALKS

2, 10/3/21 vs. SD

**HOME RUNS ALLOWED** 

None

SCORELESS INNINGS STREAK

12.0, 9/7-9/30/21

10+ STRIKEOUT GMS

None

WINNING STREAK

1 game, 9/24/21

LOSING STREAK

1 game, 10/2/21-present

#### **CAREER TRANSACTIONS**



Signed by San Francisco as a non-drafted free agent on July 2, 2015; signed by Giants scout Edgar Fernandez.

### **CASTRO CAREER PITCHING**

| Year Club           | W-L  | ERA  | G  | GS | CG-SHO | sv    | IP         | Н      | R  | ER | HR | НВ | BB | S0  | WP | AVG  |
|---------------------|------|------|----|----|--------|-------|------------|--------|----|----|----|----|----|-----|----|------|
| 2016 DSL Giants-R   | 3-1  | 4.71 | 13 | 0  | 0-0    | 0     | 21.0       | 17     | 14 | 11 | 0  | 5  | 12 | 25  | 8  | .233 |
| 2017                |      |      |    |    | - Did  | Not I | Play: Inju | ıred - |    |    |    |    |    |     |    |      |
| 2018 DSL Giants-R   | 0-0  | 0.00 | 1  | 0  | 0-0    | 0     | 1.0        | 0      | 0  | 0  | 0  | 0  | 1  | 2   | 0  | .000 |
| 2019 Salem-Keizer-A | 5-3  | 2.66 | 14 | 14 | 0-0    | 0     | 67.2       | 52     | 24 | 20 | 2  | 4  | 13 | 61  | 5  | .211 |
| 2020                |      |      |    |    | -      | Did I | Not Play   | -      |    |    |    |    |    |     |    |      |
| 2021 Sacramento-AAA | 6-1  | 2.86 | 30 | 0  | 0-0    | 1     | 44.0       | 31     | 14 | 14 | 3  | 2  | 22 | 60  | 3  | .197 |
| San Francisco       | 1-1  | 0.00 | 10 | 0  | 0-0    | 0     | 13.1       | 13     | 1  | 0  | 0  | 0  | 4  | 13  | 0  | .260 |
| Minor Totals        | 14-5 | 3.03 | 58 | 14 | 0-0    | 1     | 133.2      | 100    | 52 | 45 | 5  | 11 | 48 | 148 | 16 | .208 |
| M.L. Totals         | 1-1  | 0.00 | 10 | 0  | 0-0    | 0     | 13.1       | 13     | 1  | 0  | 0  | 0  | 4  | 13  | 0  | .260 |

<sup>\*</sup>Led League

#### **CASTRO M.L. BATTING**

| M.L. Batting | AVG | G  | AB | R | Н | 2B | 3B | HR | RBI | SH | SF | ΗP | BB-I | S0 | SB-CS | SLG | OBP | OPS | Ε |
|--------------|-----|----|----|---|---|----|----|----|-----|----|----|----|------|----|-------|-----|-----|-----|---|
| Career       |     | 10 | 0  | 0 | 0 | 0  | 0  | 0  | 0   | 0  | 0  | 0  | 0-0  | 0  | 0-0   |     |     |     | 0 |

#### **CAREER FIELDING RECORD**

| M.L. Fie | elding | Position | PCT   | G  | PO | Α | E | TC | DP |  |
|----------|--------|----------|-------|----|----|---|---|----|----|--|
|          | Career | Pitcher  | 1.000 | 10 | 0  | 1 | 0 | 1  | 0  |  |

### **DIVISION SERIES RECORD**

| Year Club, Opp. | W-L | ERA  | G | GS ( | CG-SHO | SV | IP  | Н | R | ER | HR | НВ | BB | S0 | WP | AVG  |
|-----------------|-----|------|---|------|--------|----|-----|---|---|----|----|----|----|----|----|------|
| 2021 SF vs. LAD | 0-0 | 0.00 | 2 | 0    | 0-0    | 0  | 1.1 | 0 | 0 | 0  | 0  | 0  | 2  | 0  | 0  | .000 |





O None

POSITION

HEIGHT

WEIGHT

BATS/THROWS

SIGNED THROUGH

RHF

6-1

207

R/R

2023

FULL NAME | ALEXANDER MILLER COBB

**DOB | OCTOBER 7, 1987** 

2022 OPENING DAY AGE | 34

BIRTHPLACE | BOSTON, MA, USA

M.L. SERVICE | 10 YEARS, 61 DAYS OPTIONS USED | 2/3

HOW OBTAINED I SIGNED TO A TWO-YEAR CONTRACT WITH A THIRD-YEAR TEAM OPTION ON NOVEMBER 30, 2021

PITCH REPERTOIRE | FOUR-SEAM FB, TWO-SEAM FB, CURVE, CHANGEUP



Is one of five players on the Giants roster to enter this season with at least 10 years of service time. The others are Belt, Crawford, Longoria and McGee.



Was born in Boston, MA but the family moved to Vero Beach, FL when he was two. Vero Beach used to be the Spring Training home of the Dodgers before they moved to Arizona in 2009.

# CATCHIN' UP

After being drafted in 2006, Cobb made his professional debut for Princeton in the Appalachian League on August 6. His catcher that day was current Giants Bullpen & Catching Coach Craig Albernaz.

# DRIVEN

Went to Driveline following the 2020 season. He'd heard good things about it but after talking with Alex Wood, who was with LA, while training during the shutdown in 2020, he made up his mind to go.

Made three Spring Training starts in 2015 before leaving his outing on March 17 with elbow tightness. Cobb ended up missing the entire 2015 season and part of 2016 after undergoing Tommy John surgery. The surgery was performed by Dr. James Andrews. Prior to the injury, Cobb had been na



James Andrews. Prior to the injury, Cobb had been named Tampa Bay's Opening Day starter.

# NEW LEAGUE, WHO 'DIS

Has spent his entire professional career in the American League. In 24 career Interleague starts vs. the NL, Cobb owns a 2.97 ERA.

SFGIANTS.COM



#### MLB DEBUT

May 1, 2011 vs. LAA (w/TB)

#### FIRST MLB HIT (AS A BATTER)

July 23, 2014 at STL (w/TB)

#### CAREER HIGHS AND STREAKS **◄**

#### INNINGS PITCHED (STARTER)

9.0 (2x), last: 8/18/18 at CLE (w/BAL)

#### INNINGS PITCHED (RELIEF)

None

#### MOST STRIKEOUTS

13, 5/10/13 vs. SD (w/TB)

#### HITS ALLOWED

14, 6/3/17 at SEA (w/TB)

#### RUNS ALLOWED

FIRST MLB WIN

June 7, 2011 at LAA (w/TB)

9 (3x), last: 4/20/19 vs. MIN (w/BAL)

5 (2x), last: 5/4/21 vs. TB (w/LAA)

SCORELESS INNINGS STREAK

#### HOME RUNS ALLOWED

4, 4/26/19 at MIN (w/BAL)

24.2, 4/1-5/27/14 (w/TB)

## FIRST MLB SAVE

None

#### 10+ STRIKEOUT GMS

8, last: 4/12/21 at KC (w/LAA) (10)

#### COMPLETE GAMES

4. last: 8/18/18 at CLE (w/BAL) (9.0)

#### WINNING STREAK

7 games, 6/29-8/21/14

#### LOSING STREAK

7 games, 6/10-7/26/18

#### **CAREER TRANSACTIONS**



Selected by Tampa Bay in the fourth round of the 2006 First-Year Player Draft; signed by Devil Rays scout Kevin Elfering.

Placed on the 15-day injured list from August 7 through the end of the 2011 season (blood clot / blockage in first right rib).

> Placed on the Bereavement List from June 11-14, 2013.



Placed on the 7-day injured list on June 16, 2013...on the 15-day IL on June 30...on the 60day IL on August 6-15, 2013 (concussion).

Placed on the 15-day injured list from April 13-May 22, 2014 (left oblique strain).

Placed on the 15-day injured list on April 5, 2015 (rero to March 27)...on the 60-day IL from May

9 to the end of the 2015 season (Tommy John surgery). Placed on the 15-day injured list on April 3,

2016...on the 60-day IL from April 24-August 29, 2016 (recovery from Tommy John surgery). Placed on the 10-day injured list from August 8-24, 2017 (turf toe on right big toe).



Signed by Baltimore to a four-year Major League contract on March 21, 2018.

Placed on the 10-day injured list from March 25-April 4, 2019 (right groin strain).

Placed on the 10-day injured list from April 9-20, 2019 (lumbar strain).

Placed on the 10-day injured list on April 28 (retro to April 27), 2019...on the 60-day IL from May 22 to the end of the 2019 season (lumbar surgery).

Placed on the 10-day injured list from September 4-11, 2020

Welcomed by Los Angeles-AL from Baltimore along with cash considerations on February 2, 2021. IF Jahmai Jones joined the Orioles in return.

Placed on the 10-day injured list from May 8-20, 2021 (right middle finger blister).

Placed on the 10-day injured list from July 30-September 16, 2021 (right wrist inflammation)

Signed by San Francisco to a two-year contract with a third-year team option on November 30, 2021.

## THROUGH MY RAY-BANS...

- Made his Major League debut with Tampa on May 1, 2011 vs. the Angels and earned his first win just over a month later at the Angels on June 7, 2011.
- In 2013, his third season in Tampa Bay, Cobb finished with a 2.76 ERA in 143.1 innings pitched...his ERA would have been fourth-best in the American League but he fell short of qualifying by 19.2 innings.
- He fell 19.2 inning short of qualifying because he was on the injured list with a concussion from June 16-August 14 after taking a line drive off the bat of Eric Hosmer on June 15.
- In 2014, his 2.87 ERA was sixth-best in the American League and was the fourth-best in Rays history.

- Set a Rays franchise record of 82.1 consecutive homerless innings from July 18-September 28, 2014.
- Set a club record by making 12 straight starts allowing two runs or fewer from July 9-September 11, 2014.
- Worked 7.1 no-hit innings to start the game on September 11, 2014 at the Yankees before allowing a double to Chris Young.
- In 2017, his final season in Tampa, he set career bests in wins (12), innings pitched (179.1) and starts (29).
- Was a finalist for the AL Gold Glove at pitcher in 2017... the award went to Toronto's Marcus Stroman.

## **BIRD WATCHING...**

Signed a four-year contract with Baltimore on March 21, 2018 and ended up spending three years there before being traded to the Angels in February of 2021.

Made 28 starts (the second-most of his career) in his first season with the 0's in 2018 and posted a 2.56 ERA in 11 starts after the All-Star Break.

When Alex was a child he served as a Dodgers bat boy during Spring Training for three years while they were in Vero Beach.





Grew up a Red Sox fan and his family would make a nearly annual summer trip back to Boston, where Cobb was born, and take in a game at Fenway Park.

Slated to be Baltimore's Opening Day starter in 2019 but

missed the start after landing on the IL with a right groin

strain. Made just three starts total in 2019, dealing with a lumbar strain and eventually undergoing lumbar surgery.

Made 10 starts for the 0's in the shortened 2020 campaign

and led the team in innings pitched (52.1).



In addition to playing baseball at Vero Beach High School, Cobb was also a star quarterback. He returned in 2013 to have his high school baseball number (12) retired during a halftime ceremony.

Was also the Homecoming King during high school. Cobb is the school's first alumni to play in the Major Leagues.





Alex and his wife, Kelly, have two daughers, Chloe and Everly.



His older brother, R.J., is a U.S. Army commander (4th Brigade, 101st Airborne) and was awarded a Purple Heart for his time in Iraq.

The couple has a Schnauzer mixed breed named Oscar, who won a poll on MLB.com as MLB's Best Baseball Dog. Cobb found Oscar as a stray in Port Charlotte during Spring Training 2015 and eventually adopted him.





Alex's mom, Lindsay Miller-Cobb, was a nurse practitioner who passed away from a stroke at age 49 while Alex was in high school.



Alex's father, Rick, is an accountant.

### *2021 SEASON*

- Made 18 starts in his first season with the Angels.
- Had two trips to the injured list: May 8-20 with a blister on his right middle finger and July 30-September 16 with right wrist inflammation.
- Struggled in April (7.16 ERA in four starts) and June (7.32 ERA in four starts).
- Was terrific in three May starts around the blister issue, going 2-1 with a 0.53 ERA (1er, 17.0ip) and 20 strikeouts.
- Had a great start to July, going 2-0 with a 1.09 ERA (3er, 24.2ip) with 21 strikeouts in four starts before the second injured list stint.
- Posted a 3.45 ERA in three September starts after returning from the IL.
- Posted a 24.9 percent stirkeout rate in 2021, an 8.1 percent increase over his rate in 2020 (16.8 percent) and much higher than his 2019 percentage (13.3).
- His chase rate was in the 93rd percentile of pitchers according to Baseball Savant.
- Kept the ball off the barrel, posting a 4.2 barrel percentage, by far the lowest since they started tracking his data in 2016 (previous low was six percent in 2017)...

#### **COBB CAREER PITCHING**

| Year Club            | W-L   | ERA   | G   | GS  | CG-SHO | sv  | IP         | Н      | R   | ER  | HR  | нв | ВВ  | S0  | WP | AVG  |
|----------------------|-------|-------|-----|-----|--------|-----|------------|--------|-----|-----|-----|----|-----|-----|----|------|
| 2006 Princeton-R     | 0-0   | 5.19  | 6   | 1   | 0-0    | 0   | 8.2        | 9      | 7   | 5   | 3   | 0  | 3   | 8   | 1  | .265 |
| 2007 Hudson Valley-A | 5-6   | 3.54  | 16  | 16  | 0-0    | 0   | 81.1       | 78     | 36  | 32  | 4   | 4  | 31  | 62  | 2  | .259 |
| 2008 Columbus-A      | 9-7   | 3.29  | 25  | 25  | 0-0    | 0   | 139.2      | 113    | 59  | 51  | 16  | 16 | 35  | 97  | 3  | .224 |
| 2009 Charlotte-A     | 8-5   | 3.03  | 24  | 23  | 0-0    | 0   | 124.2      | 116    | 49  | 42  | 6   | 9  | 31  | 107 | 8  | .249 |
| 2010 Montgomery-AA   | 7-5   | 2.71  | 23  | 22  | 0-0    | 0   | 119.2      | 120    | 47  | 36  | 7   | 4  | 35  | 128 | 5  | .262 |
| 2011 Durham-AAA      | 5-1   | 1.87  | 12  | 12  | 0-0    | 0   | 67.1       | 61     | 19  | 14  | 4   | 2  | 16  | 70  | 1  | .251 |
| Tampa Bay            | 3-2   | 3.42  | 9   | 9   | 0-0    | 0   | 52.2       | 49     | 21  | 20  | 3   | 1  | 21  | 37  | 2  | .244 |
| 2012 Durham-AAA      | 1-4   | 4.14  | 8   | 8   | 0-0    | 0   | 41.1       | 44     | 21  | 19  | 1   | 2  | 18  | 44  | 2  | .267 |
| Tampa Bay            | 11-9  | 4.03  | 23  | 23  | 2-1    | 0   | 136.1      | 130    | 67  | 61  | 11  | 9  | 40  | 106 | 8  | .254 |
| 2013 Tampa Bay       | 11-3  | 2.76  | 22  | 22  | 1-0    | 0   | 143.1      | 120    | 46  | 44  | 13  | 3  | 45  | 134 | 5  | .228 |
| Charlotte-A          | 0-1   | 4.32  | 3   | 3   | 0-0    | 0   | 8.1        | 8      | 4   | 4   | 0   | 1  | 4   | 8   | 0  | .258 |
| 2014 Tampa Bay       | 10-9  | 2.87  | 27  | 27  | 0-0    | 0   | 166.1      | 142    | 56  | 53  | 11  | 10 | 47  | 149 | 8  | .231 |
| Charlotte-A          | 1-0   | 0.00  | 1   | 1   | 0-0    | 0   | 5.0        | 3      | 0   | 0   | 0   | 0  | 0   | 9   | 2  | .176 |
| 2015                 |       |       |     |     | - Did  | Not | Play: Inju | ıred - |     |     |     |    |     |     |    |      |
| 2016 Charlotte-A     | 0-2   | 6.75  | 4   | 4   | 0-0    | 0   | 6.2        | 7      | 5   | 5   | 0   | 0  | 3   | 5   | 0  | .259 |
| Durham-AAA           | 0-1   | 6.60  | 4   | 4   | 0-0    | 0   | 15.0       | 24     | 13  | 11  | 3   | 1  | 5   | 10  | 0  | .387 |
| Tampa Bay            | 1-2   | 8.59  | 5   | 5   | 0-0    | 0   | 22.0       | 32     | 22  | 21  | 5   | 0  | 7   | 16  | 0  | .337 |
| 2017 Tampa Bay       | 12-10 | 3.66  | 29  | 29  | 0-0    | 0   | 179.1      | 175    | 78  | 73  | 22  | 6  | 44  | 128 | 8  | .254 |
| 2018 Baltimore       | 5-15  | 4.90  | 28  | 28  | 1-0    | 0   | 152.1      | 172    | 93  | 83  | 24  | 4  | 43  | 102 | 4  | .284 |
| 2019 Baltimore       | 0-2   | 10.95 | 3   | 3   | 0-0    | 0   | 12.1       | 21     | 16  | 15  | 9   | 0  | 2   | 8   | 0  | .362 |
| 2020 Baltimore       | 2-5   | 4.30  | 10  | 10  | 0-0    | 0   | 52.1       | 52     | 27  | 25  | 8   | 2  | 18  | 38  | 1  | .252 |
| 2021 Los Angeles-AL  | 8-3   | 3.76  | 18  | 18  | 0-0    | 0   | 93.1       | 85     | 46  | 39  | 5   | 3  | 33  | 98  | 4  | .240 |
| Minor Totals         | 36-32 | 3.19  | 126 |     | 0-0    | 0   | 617.2      | 583    | 260 | 219 | 44  | 39 | 181 | 548 | 24 | .253 |
| M.L. Totals          | 63-60 | 3.87  | 174 | 174 | 4-1    | 0   | 1010.1     | 978    | 472 | 434 | 111 | 38 | 300 | 816 | 40 | .253 |

\*Led League

#### **COBB M.L. BATTING**

| M.L. Batting | AVG  | G   | AB | R | Н | 2B | 3B | HR | RBI | SH | SF | ΗP | BB-I | S0 | SB-CS | SLG  | OBP  | OPS  | Ε  |
|--------------|------|-----|----|---|---|----|----|----|-----|----|----|----|------|----|-------|------|------|------|----|
| Career       | .083 | 174 | 24 | 0 | 2 | 1  | 0  | 0  | 1   | 1  | 0  | 1  | 0-0  | 8  | 0-0   | .125 | .120 | .245 | 14 |

LAST HOME RUN: None

#### **CAREER FIELDING RECORD**

| M.L. Fie | elding | Position | PCT  | G   | P0 | Α   | E  | TC  | DP |  |
|----------|--------|----------|------|-----|----|-----|----|-----|----|--|
|          | Career | Pitcher  | .941 | 174 | 75 | 149 | 14 | 238 | 9  |  |

#### **WILD CARD RECORD**

| Year Club, Opp. | W-L | ERA  | G | GS | CG-SHO | SV | IP  | Н | R | ER | HR | ΗВ | BB | S0 | WP | AVG  |
|-----------------|-----|------|---|----|--------|----|-----|---|---|----|----|----|----|----|----|------|
| 2013 TB vs. CLE | 1-0 | 0.00 | 1 | 1  | 0-0    | 0  | 6.2 | 8 | 0 | 0  | 0  | 0  | 1  | 5  | 0  | .296 |

#### **DIVISION SERIES RECORD**

| Year Club, Opp. | W-L | ERA  | G | GS | CG-SHO | SV | IP  | Н | R | ER | HR | НВ | BB | S0 | WP | AVG  |
|-----------------|-----|------|---|----|--------|----|-----|---|---|----|----|----|----|----|----|------|
| 2013 TB vs. BOS | 0-0 | 3.60 | 1 | 1  | 0-0    | 0  | 5.0 | 5 | 3 | 2  | 0  | 1  | 2  | 5  | 1  | .250 |

# BRANDON**CRAWFORD** #35



(iii) @therealbcraw35

**POSITION** 

HEIGHT

WEIGHT

**BATS/THROWS** 

SIGNED THROUGH

L/R

2023

FULL NAME | BRANDON MICHAEL CRAWFORD

**DOB** | JANUARY 21, 1987

2022 OPENING DAY AGE | 35

BIRTHPLACE | MOUNTAIN VIEW, CA, USA

M.L. SERVICE | 10 YEARS, 94 DAYS

**OPTIONS USED 11/3** 

HOW OBTAINED I GIANTS 4TH ROUND PICK IN 2008 DRAFT



**AWARDS & ACCOLADES** 

CHAMPION 2012, 2014



2015, 2018

**GOLD GLOVE** 2015, 2016,

2017, 2021

SILVER SLUGGER 2015



WBC CHAMP 2017



WILLIE MAC AWARD 2016

Signed a two-year contract extension last August for \$32 million that will keep him a Giant through the 2023 season.

Number of games Crawford has appeared in at shortstop for the Giants, most in franchise history. He passed Hall of Famer Travis Jackson (1,326 games from 1922-1936) in 2021.

## HAVING A RECORD YEAR CRAWFORD'S CARFFR RESTS SET IN 2021

.298 | 79 | 24 | 90 | 11 | .373 | .522 | AVERAGE | RUNS | HR | RBI | STEALS | OBP | SLG

2021

Ranked among the NL leaders in average (.298, 9th), OBP (.373, 9th), SLG (.522, 12th) and OPS (.895, 13th). 30 of his 90 RBI either gave the Giants the lead or tied the game...the 30 such RBI were seventh-most in the National League.

Is a native of the Bay Area and graduated from Foothill High School in Pleasanton, CA. He was born in Mountain View and lived in Menlo Park before moving to Pleasanton when he was in elementary school. Attended nearby Foothill High School where he was a three-sport athlete playing football, basketball and baseball. Was the starting quarterback for the Foothill Falcons and graduated in the class of 2005.





#### **MLB DEBUT**

May 27, 2011 at MIL

#### FIRST MLB HIT

May 27, 2011 at MIL (grand slam)

#### FIRST MLB HOME RUN

May 27, 2011 at MIL (grand slam)

#### CAREER HIGHS AND STREAKS

#### HITS

7, 8/8/16 at MIA

#### RUNS

3 (8x), last: 6/8/21 at TEX

#### DOUBLES

2 (19x), last: 9/16/20 vs. SEA

#### TRIPLES

2, 9/27/16 vs. COL

#### HOME RUNS

2 (5x), last: 6/8/21 at TEX

#### RBI

8, 7/15/19 at COL (G1)

#### WALKE

3 (3x), last: 8/2/17 vs. OAK

#### STRIKEOUTS

4 (2x), last: 4/6/14 at LAD

#### STOLEN BASES

2, 9/3/16 at CHC

#### HITTING STREAK

13 games, 8/6-8/19/15

#### **ON-BASE STREAK**

29 games, 9/6/16-4/10/17

#### **GAME-ENDING HITS**

6, last: 6/27/18 vs. COL (Home Run, Bot. 9th)

#### WALK-OFF RBI

6, last: 6/27/18 vs. COL (Home Run, Bot. 9th)

#### HOME RUN LOG ◀

#### **MULTI-HOMER GAMES (5)**

5/4/14 at ATL 8/3/15 at ATL 6/2/19 at BAL 7/15/19 at COL 6/8/21 at TEX

#### THREE-HOMER GAMES (0)

None

#### **GRAND SLAMS (4)**

5/27/11 at MIL (off Shaun Marcum) 7/20/12 at PHI (off Vance Worley) 5/16/15 at CIN (off Mike Leake) 9/20/20 at OAK (off JB Wendelken)

#### PINCH-HIT (2)

8/13/12 vs. WAS (off Gio Gonzalez) 5/5/19 at CIN (off Raisel Iglesias)

#### INSIDE-THE-PARK (0)

None

#### GAME ENDING (3)

4/13/14 vs. COL (off Rex Brothers) 4/8/16 vs. LAD (off Joe Blanton) 6/27/18 vs. COL (off Harrison Musgrave)

#### LEADOFF (0)

None

#### EXTRA-INNING (3)

7/18/12 at ATL (11th inning) 4/13/14 vs. COL (10th inning) 4/8/16 vs. LAD (10th inning)

## CAREER TRANSACTIONS <



Selected by San Francisco in the fourth round of the 2008 First-Year Player Draft; signed by Michael Kendall.



Signed a six-year contract extension through 2021 on November 17, 2015.



Placed on Bereavement/Family Medical Emergency List on April 26, 2017.



Placed on the 10-day injured list from April 29-May 11, 2017 (right groin strain).



Placed on the Paternity List from June 18-21,



Placed on the 10-day Injured List from July 19-29, 2021 (strained left oblique).



Signed a two-year contract extension through 2023 on August 13, 2021.

# LONGEST HR DISTANCE

Crawford's 444' home run on June 28, 2021 off the Dodgers' Trevor Bauer at Dodger Stadium is his longest home run in the Statcast era (since 2015)

# 110.6 MPH | 108.1 MF HARDEST BATTED BALL

Crawford's 110.6 mph double off San Diego's Kevin Quackenbush on May 5. 2015 is his hardest hit ball in the Statcast era (since 2015).

His 108.1 mph homer off the Padres' lan Kennedy on September 24, 2015 at San Diego is his hardest-hit homer in the Statcast era (since 2015).

## N THE GIANTS RECORD RO

Entering the 2022 campaign, Crawford finds himself littered across the Giants regular season and postseason record books in the San Francisco era (1958-present)

Games - 5th (1.443) Triples - T-4th (41) **Doubles** - 5th (264) Hits - 7th (1,243)

RBI - 9th (654) Walks - 11th (469) Home Runs - 17th (130) Batting Average - 23rd (.254) His 43 postseason games are second-most in Giants history (all-time) while his 35 hits are fifth-most and his 19 RBI are fourth-most.



Cheered on Giants teams led by Barry Bonds and Jeff Kent. His parents, Mike and Lynn, had season tickets and regularly took Brandon and his three younger sisters to games. Each spring the family headed to the Cactus League in Scottsdale, AZ to soak in the sun and collect autographs. Come summer, the Crawfords spent nights at Candlestick Park. In the now famous picture taken by the San Francisco Chronicle, Crawford (age five) and his family at a game at Candlestick Park in 1992 in what was considered possibly the last series at Candlestick Park as the Giants were rumored to possibly be moving to Florida. When the team moved here to Oracle Park, his family purchased a brick outside on Willie Mays Plaza.



His Player's Weekend nickname is DJ BC Raw. Comes up with the BP music mixes that are played during Giants' batting practice at Oracle Park.

## GRAND DEBUT

Made his MLB debut on May 27, 2011 at Milwaukee. Hit a grand slam in the 7th inning to become only the sixth player in MLB history to hit a grand slam in his first big league game.

## **HEADS UP, 7-UP**

On August 8, 2016 at Miami, Crawford became the first player in 41 years to record seven hits in a game, going 7-for-8 (five singles, double, triple, 10 total bases). He tied the NL record for hits in one game, set by Baltimore's Wilbert Robinson in 1892 and tied by Pittsburgh's Rennie Stennett in 1975.



1st Giant to win a Gold Glove and Silver Slugger in the same season (2015) since Barry Bonds in 1997.



His sister Amy, a former softball player at UCLA, is married to another former Bruin, Gerrit Cole, who now pitches for the Yankees.



Enters the 2022 campaign with 10 years, 94 days of service time, the second-longest of any active player on the Giants roster behind Brandon Belt (10 years, 128 days). Crawford is one of five players on the roster overall that have at least 10 years of Major League service time entering 2022.



Attended UCLA, where he was a physiological sciences major. Played baseball for the Bruins from 2006 to 2008, and started 179 straight games where he helped lead the team to the NCAA Regionals in three consecutive seasons. Was named the team's MVP in 2006 and 2007.



Married to Jalynne Dantzscher on November 26, 2011. They have two daughters named Bralyn Ann (December 18, 2012) and Jaydyn April (March 8, 2014), and two sons named Braxton Michael (January 15, 2016) and Bryson Ryder (June 18, 2018).

Brandon and Jalynne celebrated their 10 year wedding anniversary on November 27, 2021 by renewing their vows in Hawaii with friends and family.



### CRAWFORD IN THE COMMUNITY

The four-time MLBPAA Giants Heart & Hustle Award winner (2015-2016, 2018 and 2021) is involved with the following organizations: Crawford Family Golf Tournament benefitting ALS Cure Project, "Catch A Cure" to benefit Peckham Center for Cancer and Blood Disorders at Rady Children's Hospital, Greater Bay Area Make-A-Wish Foundation, Giants Community Fund - Jr. Giants, Good Tidings Foundation, Take Me Out to the Ballgame Ticket Donation Program, Nancy & Stephen Grand Family House, Step Up to the Plate for Education / All-Star Teacher, Big League Impact, Casa Colina & Guide Dogs for the Blind.

In partnership with the Good Tidings Foundation, San Francisco Recreation and Parks, and shortstop Brandon Crawford, the Giants Community Fund restored the Gilman Playground baseball field in 2021 to create a safer, equitable, state-of-the-art location for children to play baseball and softball. The field features a brand-new grass infield and outfield, a refurbished plaza entryway to the field, a fresh coat of paint on the backstop and new dugout fencing and benches. Crawford, Giants broadcaster Dave Flemming, Giants Public Address Announcer Renel Brooks-Moon and Giants teammates were on hand to dedicate the new field last August as pictured on the left.

### **2021 SEASON**

- Turned in the best overall year of his career, hitting a career-best .298 while setting career-highs in runs scored, home runs, RBI, OBP (.373), SLG (.522), OPS (.895), wRC+ (139) and Fangraphs WAR (5.5).
- Ranked among the NL leaders in average (.298, 9th), OBP (.373, 9th), SLG (.522, 12th) and OPS (.895, 13th).
- Led the team with 21 go-ahead RBI and was second on the club in game-winning RBI (12) behind LaMonte Wade Jr...the 12 game-winning RBI were tied for 11th-most in the NL.
- Hit .344 (87x253) with 18 doubles, three triples, seven homers, 39 RBI and a .933 OPS from July 1 through the end of the season...his .344 average after July 1 was the best in the Majors (min. 200 PA).
- Batted a blistering .353 with RISP, fourth-best in the Majors among qualified players...also hit .327 with RISP and two outs.
- 30 of his 90 RBI either gave the Giants the lead or tied the game...the 30 such RBI were seventh-most in the National League.
- 14 of Crawford's career-best 24 homers (58.3%) either gave the Giants a lead or tied the game (nine go-ahead, five game-tying).

- Passed Hall of Famer Travis Jackson for the most games played by a shortstop in Giants history (1,326) when he got the start on June 8 at Texas.
- Named one of three finalists for NL Comeback Player of the Year by the MLB Players Association...teammate Buster Posey, who won the award, and Cincinnati's Joey Votto were the other two.
- Signed a two-year contract extension on August 13 to keep him in a Giants uniform through the 2023 season.

#### **POSTSEASON**

- Went 5-for-20 (.250) with two runs, a double, home run and two RBI in five postseason games.
- His 43 career postseason games are the second-most in Giants history behind Buster Posey (58)...his 35 career postseason hits are now fifth-most in Giants history.

#### **CRAWFORD CAREER BATTING**

| Year | Club, Opp      | AVG  | G    | AB   | R   | Н    | 2B  | 3B  | HR  | RBI | SH | SF | ΗP | BB-I   | S0   | SB-CS | SLG  | OBP  | OPS   | Ε   |
|------|----------------|------|------|------|-----|------|-----|-----|-----|-----|----|----|----|--------|------|-------|------|------|-------|-----|
| 2008 | AZL-Giants-R   | .429 | 4    | 14   | 3   | 6    | 1   | 1   | 0   | 3   | 0  | 0  | 0  | 0-0    | 3    | 0-1   | .643 | .429 | 1.072 | 0   |
|      | Salem-Keizer-A | .000 | 1    | 2    | 0   | 0    | 0   | 0   | 0   | 0   | 0  | 0  | 0  | 0-0    | 0    | 0-0   | .000 | .000 | .000  | 2   |
| 2009 | San Jose-A     | .371 | 25   | 105  | 21  | 39   | 2   | 2   | 6   | 17  | 0  | 0  | 4  | 10-0   | 32   | 2-4   | .600 | .445 | 1.045 | 3   |
|      | Connecticut-AA | .258 | 108  | 392  | 38  | 101  | 26  | 2   | 4   | 31  | 8  | 2  | 1  | 20-0   | 100  | 11-7  | .365 | .294 | .659  | 14  |
| 2010 | Richmond-AA    | .241 | 79   | 291  | 43  | 70   | 12  | 3   | 7   | 22  | 1  | 5  | 6  | 39-0   | 77   | 4-1   | .375 | .337 | .712  | 10  |
|      | San Jose-A     | .167 | 5    | 18   | 4   | 3    | 1   | 0   | 0   | 1   | 0  | 0  | 0  | 2-0    | 5    | 0-0   | .222 | .250 | .472  | 0   |
| 2011 | San Jose-A     | .322 | 14   | 59   | 14  | 19   | 5   | 1   | 3   | 15  | 1  | 0  | 0  | 9-0    | 13   | 0-0   | .593 | .412 | 1.005 | 0   |
|      | San Francisco  | .204 | 66   | 196  | 22  | 40   | 5   | 2   | 3   | 21  | 1  | 0  | 0  | 23-1   | 31   | 1-3   | .296 | .288 | .584  | 7   |
|      | Fresno-AAA     | .234 | 29   | 107  | 13  | 25   | 5   | 1   | 1   | 9   | 1  | 1  | 0  | 9-1    | 20   | 5-2   | .327 | .291 | .618  | 6   |
| 2012 | San Francisco  | .248 | 143  | 435  | 44  | 108  | 26  | 3   | 4   | 45  | 2  | 3  | 3  | 33-6   | 95   | 1-4   | .349 | .304 | .653  | 18  |
| 2013 | San Francisco  | .248 | 149  | 499  | 52  | 124  | 24  | 3   | 9   | 43  | 1  | 3  | 5  | 42-6   | 96   | 1-2   | .363 | .311 | .674  | 15  |
| 2014 | San Francisco  | .246 | 153  | 491  | 54  | 121  | 20  | 10  | 10  | 69  | 2  | 10 | 2  | 59-10  | 129  | 5-3   | .389 | .324 | .713  | 21  |
| 2015 | San Francisco  | .256 | 143  | 507  | 65  | 130  | 33  | 4   | 21  | 84  | 0  | 4  | 11 | 39-9   | 119  | 6-4   | .462 | .321 | .783  | 13  |
| 2016 | San Francisco  | .275 | 155  | 553  | 67  | 152  | 28  | 11* | 12  | 84  | 0  | 9  | 4  | 57-10  | 115  | 7-0   | .430 | .342 | .772  | 11  |
| 2017 | San Francisco  | .253 | 144  | 518  | 58  | 131  | 34  | 1   | 14  | 77  | 0  | 9  | 1  | 42-3   | 113  | 3-5   | .403 | .305 | .708  | 11  |
|      | Richmond-AA    | .500 | 2    | 8    | 1   | 4    | 1   | 0   | 0   | 0   | 0  | 0  | 0  | 0-0    | 0    | 0-0   | .625 | .500 | 1.125 | 0   |
| 2018 | San Francisco  | .254 | 151  | 531  | 63  | 135  | 28  | 2   | 14  | 54  | 0  | 5  | 8  | 50-13  | 122  | 4-5   | .394 | .325 | .719  | 16  |
| 2019 | San Francisco  | .228 | 147  | 500  | 58  | 114  | 24  | 2   | 11  | 59  | 0  | 4  | 3  | 53-5   | 117  | 3-2   | .350 | .304 | .654  | 16  |
| 2020 | San Francisco  | .256 | 54   | 172  | 26  | 44   | 12  | 0   | 8   | 28  | 0  | 2  | 4  | 15-2   | 47   | 1-2   | .465 | .326 | .791  | 8   |
| 2021 | San Francisco  | .298 | 138  | 483  | 79  | 144  | 30  | 3   | 24  | 90  | 0  | 5  | 5  | 56-6   | 105  | 11-3  | .522 | .373 | .895  | 9   |
| Mino | r Totals       | .268 | 267  | 996  | 137 | 267  | 53  | 10  | 21  | 98  | 11 | 8  | 11 | 89-1   | 250  | 22-15 | .405 | .332 | .737  | 35  |
| M.L. | Totals         | .254 | 1443 | 4885 | 588 | 1243 | 264 | 41  | 130 | 654 | 6  | 54 | 46 | 469-71 | 1089 | 43-33 | .405 | .322 | .727  | 145 |

\*Led League

#### **CAREER FIELDING RECORD**

| M.L. F | ielding | Position  | PCT  | G    | P0   | Α    | E   | TC   | DP  |  |
|--------|---------|-----------|------|------|------|------|-----|------|-----|--|
|        | Career  | Shortston | .975 | 1409 | 1879 | 3856 | 145 | 5880 | 805 |  |

#### **WILD CARD SERIES RECORD**

| Year Club, Opp  | AVG  | G | AB | R | Н | 2B | 3B | HR | RBI | SH | SF | HP | BB-I | S0 | SB-CS | SLG  | OBP  | OPS   | Ε |
|-----------------|------|---|----|---|---|----|----|----|-----|----|----|----|------|----|-------|------|------|-------|---|
| 2014 SF vs. PIT | .200 | 1 | 5  | 1 | 1 | 0  | 0  | 1  | 4   | 0  | 0  | 0  | 0-0  | 2  | 0-0   | .800 | .200 | 1.000 | 1 |
| 2016 SF vs. NYM | .333 | 1 | 3  | 1 | 1 | 1  | 0  | 0  | 0   | 0  | 0  | 0  | 1-0  | 1  | 0-0   | .667 | .500 | 1.167 | 0 |
| WC Totals       | .250 | 2 | 8  | 2 | 2 | 1  | 0  | 1  | 4   | 0  | 0  | 0  | 1-0  | 3  | 0-0   | .750 | .333 | 1.083 | 1 |

#### **DIVISION SERIES RECORD**

| Year Club, Opp  | AVG  | G  | AB | R | Н  | 2B | 3B | HR | RBI | SH | SF | HP | BB-I | S0 | SB-CS | SLG  | OBP  | OPS  | Ε |
|-----------------|------|----|----|---|----|----|----|----|-----|----|----|----|------|----|-------|------|------|------|---|
| 2012 SF vs. CIN | .182 | 5  | 11 | 1 | 2  | 0  | 1  | 0  | 1   | 0  | 0  | 0  | 3-1  | 4  | 0-0   | .364 | .357 | .721 | 0 |
| 2014 SF vs. WAS | .294 | 4  | 17 | 1 | 5  | 1  | 0  | 0  | 1   | 0  | 1  | 0  | 1-0  | 4  | 0-0   | .353 | .316 | .669 | 0 |
| 2016 SF vs. CHC | .235 | 4  | 17 | 2 | 4  | 2  | 0  | 0  | 1   | 0  | 0  | 0  | 0-0  | 4  | 1-0   | .353 | .235 | .588 | 2 |
| 2021 SF vs. LAD | .250 | 5  | 20 | 2 | 5  | 1  | 0  | 1  | 2   | 0  | 0  | 0  | 0-0  | 4  | 0-0   | .450 | .250 | .700 | 1 |
| DS Totals       | .246 | 18 | 65 | 6 | 16 | 4  | 1  | 1  | 5   | 0  | 1  | 0  | 4-1  | 16 | 1-0   | .385 | .286 | .671 | 3 |

#### **CHAMPIONSHIP SERIES RECORD**

| Year Club, Opp  | AVG  | G  | AB | R | Н | 2B | 3B | HR | RBI | SH | SF | HP | BB-I | S0 | SB-CS | SLG  | OBP  | OPS  | Ε |
|-----------------|------|----|----|---|---|----|----|----|-----|----|----|----|------|----|-------|------|------|------|---|
| 2012 SF vs. STL | .217 | 7  | 23 | 2 | 5 | 1  | 0  | 0  | 5   | 0  | 0  | 0  | 3-1  | 7  | 0-0   | .261 | .308 | .569 | 0 |
| 2014 SF vs. STL | .125 | 5  | 16 | 3 | 2 | 1  | 0  | 0  | 0   | 0  | 0  | 0  | 3-0  | 3  | 0-0   | .188 | .263 | .451 | 0 |
| LCS Totals      | .179 | 12 | 39 | 5 | 7 | 2  | 0  | 0  | 5   | 0  | 0  | 0  | 6-1  | 10 | 0-0   | .231 | .289 | .520 | 0 |

#### **WORLD SERIES RECORD**

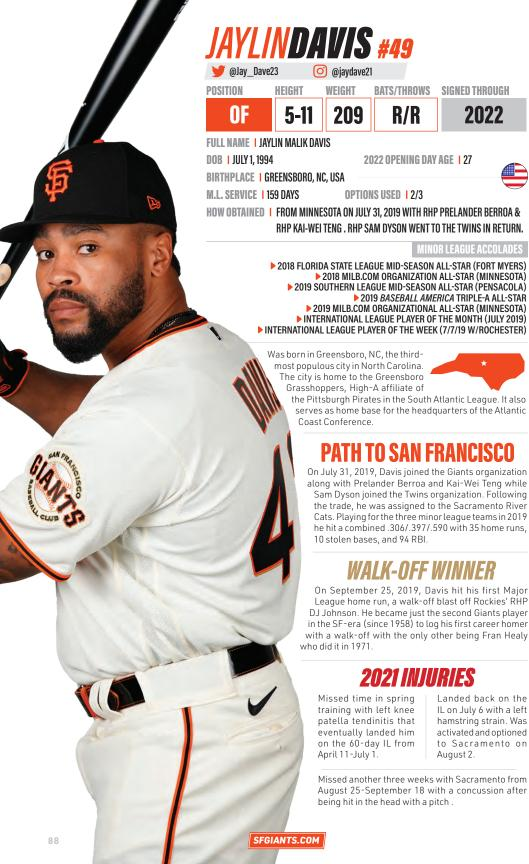
| Year Club, Opp  | AVG  | G  | AB | R | н  | 28 | 3B | HK | KBI | SH | SF | HP | RR-I | 50 | SB-CS | SLG  | ORP  | OPS  | Ŀ |
|-----------------|------|----|----|---|----|----|----|----|-----|----|----|----|------|----|-------|------|------|------|---|
| 2012 SF vs. DET | .250 | 4  | 12 | 0 | 3  | 0  | 0  | 0  | 1   | 1  | 0  | 0  | 1-0  | 1  | 1-0   | .250 | .308 | .558 | 1 |
| 2014 SF vs. KC  | .304 | 7  | 23 | 2 | 7  | 0  | 0  | 0  | 4   | 0  | 1  | 0  | 3-0  | 6  | 0-0   | .304 | .370 | .675 | 1 |
| WS Totals       | .286 | 11 | 35 | 2 | 10 | 0  | 0  | 0  | 5   | 1  | 1  | 0  | 4-0  | 7  | 1-0   | .286 | .350 | .636 | 2 |

#### **ALL STAR GAME RECORD**

| Year Club, Site     | AVG  | G | AB | R | Н | 2B | 3B | HR | RBI | SH | SF | HP | BB-I | S0 | SB-CS | SLG  | OBP  | OPS  | Е |
|---------------------|------|---|----|---|---|----|----|----|-----|----|----|----|------|----|-------|------|------|------|---|
| 2015 NL, Cincinnati | .000 | 1 | 1  | 0 | 0 | 0  | 0  | 0  | 1   | 0  | 1  | 0  | 0-0  | 0  | 0-0   | .000 | .000 | .000 | 0 |
| 2018 NL, Washington | .000 | 1 | 2  | 0 | 0 | 0  | 0  | 0  | 0   | 0  | 0  | 0  | 0-0  | 2  | 0-0   | .000 | .000 | .000 | 0 |
| 2021 NL, Colorado   | .000 | 1 | 1  | 0 | 0 | 0  | 0  | 0  | 0   | 0  | 0  | 0  | 0-0  | 0  | 0-0   | .000 | .000 | .000 | 1 |
| ASG Totals          | .000 | 3 | 4  | 0 | 0 | 0  | 0  | 0  | 1   | 0  | 1  | 0  | 0-0  | 2  | 0-0   | .000 | .000 | .000 | 1 |

#### **WORLD BASEBALL CLASSIC RECORD**

| Year Club          | AVG  | G | AB | R | Н  | 2B | 3B | HR | RBI | SH | SF | HP | BB-I | S0 | SB-CS | SLG  | OBP  | OPS   | Ε |
|--------------------|------|---|----|---|----|----|----|----|-----|----|----|----|------|----|-------|------|------|-------|---|
| 2017 United States | .385 | 8 | 26 | 3 | 10 | 3  | 1  | 0  | 6   | 0  | 0  | 0  | 2-0  | 1  | 0-0   | .577 | .429 | 1.005 | 1 |





| MLB DEBUT | FIRST MLB HIT | FIRST MLB HOME RUN         |
|-----------|---------------|----------------------------|
|           |               | September 25, 2019 vs. COL |

#### **CAREER HIGHS AND STREAKS**

| HITS                        | RBI                           | ON-BASE STREAK                    |
|-----------------------------|-------------------------------|-----------------------------------|
| 2, 9/25/19 vs. COL          | 1 (4x), last: 7/24/20 at LAD  | 4 games, 9/28/19-7/25/20          |
| RUNS                        | WALKS                         | GAME-ENDING HITS                  |
| 1 (5x), last: 7/2/21 at ARI | 1 (3x), last: 9/29/19 vs. LAD | 1, 9/25/19 vs. COL (HR, Bot. 9th) |
| DOUBLES                     | STRIKEOUTS                    | WALK-OFF RBI                      |
| 1, 7/2/21 at ARI            | 3, 7/25/20 at LAD             | 1, 9/25/19 vs. COL (HR, Bot. 9th) |
| TRIPLES                     | STOLEN BASES                  |                                   |

1, 9/8/19 at LAD

HITTING STREAK

**GAME ENDING (1)** 

4 games, 9/28/19-7/25/20

#### **HOME RUN LOG** ◀

**GRAND SLAMS (0)** 

None

1 (2x), last: 7/24/20 at LAD

**HOME RUNS** 

None

| MULTI-HOMER GAMES (0) | PINCH-HIT (0)       | LEADOFF (0)      |
|-----------------------|---------------------|------------------|
| None                  | None                | None             |
| THREE-HOMER GAMES (0) | INSIDE-THE-PARK (0) | EXTRA-INNING (0) |
| None                  | None                |                  |

9/25/19 vs. COL (off D.J. Johnson)

#### **CAREER TRANSACTIONS**







Placed on the 60-day injured list from April 11-July 1, 2021 (left knee patella tendinitis).



Placed on the 10-day injured list from July 6-August 2, 2021 (left hamstring strain).

# LONGEST HR DISTANCE

Davis' 416' walk-off homer off the Rockies' D.J. Johnson on September 25, 2019 is his longest home run in the Statcast era (since 2015).

# 111.7 MPH HARDEST BATTED BALL

Davis' 111.7 mph groundout off Kwang Hyun Kim on July 5, 2021 is his hardest hit ball in the Statcast era (since 2015)...his hardest hit is a 106.8 mph single off the Dodgers' Hyun Jin Ryu on September 28. 2019.

His 104.2 mph walk-off homer off the Rockies' D.J. Johnson on September 25, 2019 is his hardest-hit homer in the Statcast era (since 2015).



Davis attended Northeast Guilford High School in McLeansville, NC. He played college baseball at Appalachian State University. Missed most of his junior season after surgery for a torn right labrum. The injury diminished his value in the 2015 June draft. The Twins selected him in the 24th round. He rehabbed the torn labrum with the Twins through 2016.



Made his Major League debut as a September call-up with the Giants in 2019 after the midseason trade and appeared in 17 games.

Made SF's Opening Day roster in 2020 but only appeared in five games before being optioned to the Alternate Site for the rest of the season.



Was teammates with current Giant LaMonte Wade Jr during his time in the Minors with the Twins.



Jaylin was named after basketball player Jalen Rose. When his little brother came along twelve years later, his parents let Jaylin name the new baby. He chose Amari, after Amari Cooper.



Is a member of The Players Alliance, a group of more than 100 active and former professional players united to use their voice and platform to create new opportunities ALLIANCE for the Black community in all areas of baseball and society

#### *2021 SEASON*

- Played in 43 games for Triple-A Sacramento and five games for the Giants while battling injuries.
- Was recalled from the minors and placed on the 60-day injured list on April 11 with left knee patella
- Went on a rehabilitation assignment to Triple-A Sacramento on June 10 and was activated from the 60-day IL on July 1.
- · Landed back on the 10-day injured list five days later with a left hamstring strain...was activated on August 2 and optioned to Triple-A Sacramento.
- Missed another three weeks while on the 7-day injured list in Triple-A from August 25-September 18.

#### DAVIS CAREER BATTING

| Year | Club           | AVG  | G   | AB   | R   | Н   | 2B | 3B | HR    | RBI   | SH    | SF | ΗР | BB-I  | S0  | SB-CS | SLG  | OBP  | OPS   | Ε  |
|------|----------------|------|-----|------|-----|-----|----|----|-------|-------|-------|----|----|-------|-----|-------|------|------|-------|----|
| 2015 |                |      |     |      |     |     |    |    | - Did | Not P | lay - |    |    |       |     |       |      |      |       |    |
| 2016 | Elizabethton-R | .277 | 12  | 47   | 12  | 13  | 1  | 0  | 7     | 12    | 0     | 0  | 1  | 4-0   | 23  | 2-0   | .745 | .346 | 1.091 | 0  |
|      | Cedar Rapids-A | .250 | 52  | 192  | 32  | 48  | 13 | 1  | 9     | 29    | 0     | 0  | 5  | 21-0  | 64  | 3-0   | .469 | .339 | .808  | 4  |
| 2017 | Cedar Rapids-A | .267 | 66  | 251  | 36  | 67  | 13 | 3  | 12    | 41    | 0     | 2  | 3  | 16-0  | 77  | 9-2   | .486 | .316 | .802  | 2  |
|      | Fort Myers-A   | .237 | 59  | 215  | 26  | 51  | 8  | 2  | 3     | 25    | 0     | 2  | 4  | 12-0  | 70  | 1 - 1 | .335 | .288 | .623  | 1  |
| 2018 | Fort Myers-A   | .271 | 57  | 199  | 23  | 54  | 10 | 0  | 5     | 19    | 1     | 1  | 3  | 23-2  | 57  | 3-2   | .397 | .354 | .751  | 0  |
|      | Chattanooga-AA | .275 | 63  | 240  | 30  | 66  | 14 | 2  | 6     | 34    | 0     | 2  | 4  | 21-0  | 69  | 5-2   | .425 | .341 | .766  | 3  |
| 2019 | Pensacola-AA   | .274 | 58  | 212  | 34  | 58  | 9  | 0  | 10    | 25    | 0     | 1  | 2  | 36-0  | 64  | 7-3   | .458 | .382 | .840  | 0  |
|      | Rochester-AAA  | .331 | 41  | 154  | 39  | 51  | 11 | 1  | 15    | 42    | 0     | 0  | 4  | 15-1  | 46  | 2-0   | .708 | .405 | 1.112 | 1  |
|      | Sacramento-AAA | .333 | 27  | 102  | 21  | 34  | 6  | 0  | 10    | 27    | 0     | 0  | 1  | 14-1  | 28  | 1-1   | .686 | .419 | 1.105 | 2  |
|      | San Francisco  | .167 | 17  | 42   | 2   | 7   | 0  | 0  | 1     | 3     | 0     | 0  | 2  | 3-0   | 11  | 1-2   | .238 | .255 | .493  | 0  |
| 2020 | San Francisco  | .167 | 4   | 12   | 2   | 2   | 0  | 0  | 1     | 1     | 0     | 0  | 0  | 0-0   | 6   | 0-0   | .417 | .167 | .583  | 1  |
| 2021 | Sacramento-AAA | .230 | 43  | 161  | 34  | 37  | 7  | 2  | 11    | 34    | 0     | 3  | 5  | 17-0  | 59  | 3-1   | .503 | .317 | .820  | 2  |
|      | San Francisco  | .111 | 5   | 9    | 1   | 1   | 1  | 0  | 0     | 0     | 0     | 0  | 0  | 0-0   | 1   | 0-0   | .222 | .111 | .333  | 0  |
| Mino | r Totals       | .270 | 478 | 1773 | 287 | 479 | 92 | 11 | 88    | 288   | 1     | 11 | 32 | 179-4 | 557 | 36-12 | .483 | .346 | .829  | 15 |
| M.L. | Totals         | .159 | 26  | 63   | 5   | 10  | 1  | 0  | 2     | 4     | 0     | 0  | 2  | 3-0   | 18  | 1-2   | .270 | .221 | .491  | 1  |

<sup>\*</sup>Led League

#### CAREER FIELDING RECORD

| M.L. Fi | elding | Position | PCT  | G  | PO | Α | E | TC | DP |  |
|---------|--------|----------|------|----|----|---|---|----|----|--|
|         | Career | Outfield | .974 | 22 | 36 | 2 | 1 | 39 | 1  |  |

# NMANUEL**DE JESÚS** #83

@enmanueldejesus10

HEIGHT



**POSITION** 

WEIGHT **BATS/THROWS** 

SIGNED THROUGH

2022

FULL NAME | ENMANUEL IOSÉ DE JESÚS

DOB | DECEMBER 10, 1996

2022 OPENING DAY AGE | 25

BIRTHPLACE | VALENCIA, CARABOBO, VENEZUELA

M.L. SERVICE | NONE OPTIONS USED | 0/3

HOW OBTAINED | SIGNED AS A MINOR LEAGUE FREE AGENT ON DECEMBER 15, 2021 PITCH REPERTOIRE | FOUR-SEAM FB, TWO-SEAM FB, CURVE, CUTTER, CHANGEUP

**MINOR LEAGUE ACCOLADES** 

NON-ROSTER INVITE

#### ► SAL PITCHER OF THE WEEK (7/22/18 W/GREENVILLE)

► CAR PITCHER OF THE WEEK (6/30/19 W/SALEM)



Grew up in Valencia, VZ, which is the capital city in the Carabobo state and third-largest city in Venezuela. The city is home to the Venezuelan League's Navegantes del Magallanes, which plays during the winter.



Originally signed by Boston as an International free agent on July 2, 2013 when he was 16 years old. Was a part of Boston's international signings that year that included IF Rafael Devers.



Pitched for Magallanes in the Venezuelan Winter League in both 2017 (four games) and 2018 (16 games). All of his outings were out of the bullpen.

#### *2019 SEASON*

De Jesus led High-A Salem in strikeouts (122) and wins (T-1st, 9) and threw at least 6.0 innings in 11 of his 24 starts.

### **2021 SEASON**

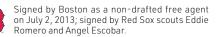
- Was used primarily as a starter in Boston's minor league system until 2021...had made 13 total relief outings entering 2021 and then made 13 in 2021.
- · Began the year at Double-A for the first time in his career...six of his eight starts with the Sea Dogs came in his first eight appearances.
- Pitched almost exclusively out of the bullpen after July 1 except for a spot start on July 14 and one on July 25 for Triple-A Worcester, his first career Triple-A outing.
- Went 3-0 with a 2.35 ERA (8er, 30.2ip) and 40 strikeouts in his 13 relief appearances for Portland...was 2-2 with a 5.72 ERA in his eight starts.
- Nine of his 13 relief outings were multi-inning appearances.

#### **DE JESÚS CAREER PITCHING**

| Year Club          | W-L   | ERA   | G   | GS | CG-SHO | sv    | ΙP       | Н   | R   | ER  | HR | НВ | BB  | S0  | WP | AVG  |
|--------------------|-------|-------|-----|----|--------|-------|----------|-----|-----|-----|----|----|-----|-----|----|------|
| 2014 DSL Red Sox-R | 5-5   | 3.15  | 14  | 14 | 0-0    | 0     | 60.0     | 55  | 28  | 21  | 2  | 7  | 18  | 55  | 8  | .239 |
| 2015 GCL Red Sox-R | 6-2   | 1.66  | 10  | 4  | 0-0    | 0     | 43.1     | 34  | 11  | 8   | 2  | 5  | 9   | 29  | 4  | .213 |
| Lowell-A           | 0-0   | 2.70  | 1   | 0  | 0-0    | 0     | 3.1      | 1   | 2   | 1   | 0  | 1  | 1   | 2   | 0  | .083 |
| 2016 Lowell-A      | 2-1   | 2.42  | 4   | 4  | 0-0    | 0     | 22.1     | 16  | 7   | 6   | 0  | 1  | 11  | 16  | 1  | .205 |
| Greenville-A       | 2-4   | 5.96  | 10  | 10 | 0-0    | 0     | 45.1     | 56  | 33  | 30  | 8  | 1  | 20  | 30  | 2  | .313 |
| 2017 Lowell-A      | 3-3   | 3.40  | 12  | 12 | 0-0    | 0     | 53.0     | 62  | 27  | 20  | 2  | 2  | 20  | 45  | 4  | .290 |
| Greenville-A       | 0-1   | 6.17  | 2   | 2  | 0-0    | 0     | 11.2     | 16  | 8   | 8   | 0  | 3  | 0   | 10  | 0  | .348 |
| 2018 Greenville-A  | 8-5   | 3.93  | 22  | 17 | 2-1    | 1     | 112.1    | 103 | 56  | 49  | 12 | 9  | 29  | 117 | 7  | .239 |
| Salem-A            | 0-2   | 11.17 | 3   | 2  | 0-0    | 0     | 9.2      | 20  | 12  | 12  | 0  | 2  | 3   | 8   | 1  | .435 |
| 2019 Salem-A       | 9-9   | 3.58  | 24  | 24 | 1-0    | 0     | 130.2    | 140 | 66  | 52  | 5  | 10 | 42  | 122 | 6  | .275 |
| 2020               |       |       |     |    | -      | Did 1 | Not Play | -   |     |     |    |    |     |     |    |      |
| 2021 Portland-AA   | 5-2   | 3.97  | 21  | 8  | 0-0    | 1     | 59.0     | 66  | 33  | 26  | 2  | 4  | 26  | 71  | 2  | .281 |
| Worcester-AAA      | 0-1   | 3.60  | 1   | 1  | 0-0    | 0     | 5.0      | 4   | 2   | 2   | 2  | 0  | 1   | 3   | 0  | .200 |
| Minor Totals       | 40-35 | 3.81  | 124 | 98 | 3-1    | 2     | 555.2    | 573 | 285 | 235 | 35 | 45 | 180 | 508 | 35 | .265 |

<sup>\*</sup>Led League

#### **CAREER TRANSACTIONS** <





Signed by San Francisco to a minor league contract on December 15, 2021.



@samdelaplane

(iii) @sam delaplane

**POSITION** HEIGHT

5-11

WEIGHT **BATS/THROWS** 

SIGNED THROUGH

FULL NAME I SAMUEL LOUIS NATHAN DELAPLANE

2022 PRONOUNCED | deh-lah-PLAYN

**DOB | MARCH 27, 1995** BIRTHPLACE | SAN JOSE, CA, USA 2022 OPENING DAY AGE 127

M.L. SERVICE | NONE

**OPTIONS USED 10/3** 

HOW OBTAINED I SIGNED AS A MINOR LEAGUE FREE AGENT ON DECEMBER 1, 2021

PITCH REPERTOIRE | FOUR-SEAM FB, SLIDER

MINOR LEAGUE ACCOLADES

▶ 2019 CAL MID-SEASON ALL-STAR (MODESTO)

▶ 2019 MILB.COM ORGANIZATION ALL-STAR (SEATTLE)

▶ 2019 ARIZONA FALL LEAGUE RISING STAR (PEORIA)



Was born and still resides in San Jose, CA, just 55 miles south of Oracle Park. San Jose is located in the heart of the Silicon Valley and is home to the NHL's San Jose Sharks.



Attended Leigh High School in San Jose where he collected all-league first-team and San Jose Mercury News Honorable Mention during his senior season on campus.



Underwent Tommy John surgery on April 12, 2021. The surgery was performed by Dr. Timothy Kremcheck in Cincinnati.



Played college ball at Eastern Michigan University and led EMU as their Friday starter in 2017, his final year on campus before being drafted. When he was selected by the Mariners later that year he became the first EMU player to be selected since 2012.

Delaplane's GPA when he graduated from Eastern Michigan University in the Spring of 2017 with his degree in Marketing. He was a three-time Academic All-MAC award winner.



In 2019, Delaplane struck out 120 batters in 68.1 combined relief innings between High-A Modesto and Double-A Arkansas, a 15.7 K/9 ratio. He walked only 23 between the two levels.



Suited up for Peoria in the Arizona Fall League following the 2019 season and was named to the Rising Stars Game. Appeared in six games as a reliever and posted a 1.13 ERA (1er, 8.0ip) with two saves, 15 strikeouts and one walk allowed. Opposing hitters went 5-for-29 (.172) off him.

**48**%

Delaplane struck out 43 percent (58 of 134) batters that he faced with Double-A Arkansas in 2019. Between Arkansas and Modesto in 2019, he fanned 45.8 percent of batters he faced (120 of 262).



Engaged to fianceé Kendal Valentin after proposing in December, 2020.

### 2021 SEASON

- · Underwent Tommy John surgery in mid-April while with Seattle and missed the entire season.
- · Welcomed by the Giants in exchange for cash considerations on May 31.
- Recalled from minors and placed on the 60-day injured list on June 1 through the remainder of the season.

# DELAPLANE CAREER PITCHING

| Year Club           | W-L  | ERA  | G   | GS | CG-SHO | S۷    | IP         | Н      | R  | ER | HR | НВ | BB | SO  | WP | AVG. |
|---------------------|------|------|-----|----|--------|-------|------------|--------|----|----|----|----|----|-----|----|------|
| 2017 AZL Mariners-R | 2-1  | 2.90 | 14  | 0  | 0-0    | 0     | 31.0       | 27     | 14 | 10 | 2  | 0  | 8  | 47  | 5  | .223 |
| Tacoma-AAA          | 0-0  | 4.50 | 1   | 0  | 0-0    | 0     | 2.0        | 3      | 1  | 1  | 0  | 0  | 1  | 3   | 0  | .333 |
| 2018 Clinton-A      | 4-2  | 1.96 | 39  | 0  | 0-0    | 10    | 59.2       | 54     | 23 | 13 | 5  | 2  | 22 | 100 | 13 | .234 |
| 2019 Modesto-A      | 3-2  | 4.26 | 21  | 0  | 0-0    | 2     | 31.2       | 22     | 16 | 15 | 2  | 1  | 14 | 62  | 5  | .200 |
| Arkansas-AA         | 3-1  | 0.49 | 25  | 0  | 0-0    | 5     | 37.0       | 13     | 4  | 2  | 2  | 3  | 9  | 58  | 6  | .107 |
| 2020                |      |      |     |    | -      | Did N | Not Play   | -      |    |    |    |    |    |     |    |      |
| 2021                |      |      |     |    | - Did  | Not F | Play: Inju | ıred - |    |    |    |    |    |     |    |      |
| Minor Totals        | 12-6 | 2.29 | 100 | 0  | 0-0    | 17    | 161.1      | 119    | 58 | 41 | 11 | 6  | 54 | 270 | 29 | .201 |
|                     |      |      |     |    |        |       |            |        |    |    |    |    |    |     |    |      |

#### **CAREER TRANSACTIONS**



Selected by Seattle in the 23rd round of the 2017 First-Year Player Draft; signed by Mariners scout Ross Vecchio.



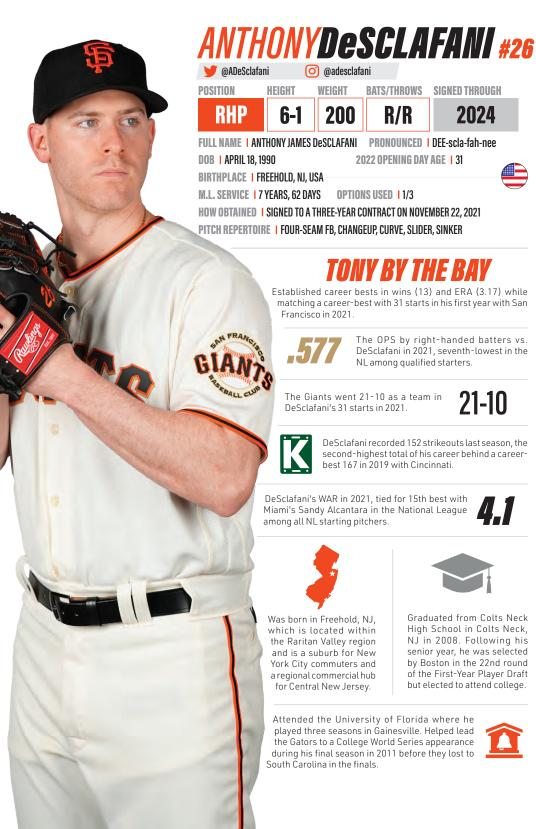
Placed on the 60-day injured list from June 1-November 7, 2021 (Tommy John surgery).



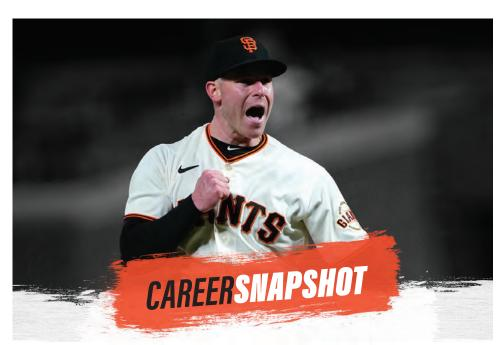
Welcomed by San Francisco from Seattle on May 31, 2021 in exchange for cash considerations.

Signed by San Francisco as a minor league free

agent on December 1, 2021.



SFGIANTS.COM



| MLB | DEBU1 | ı |
|-----|-------|---|
|-----|-------|---|

May 14, 2014 at LAD (w/MIA)

#### FIRST MLB HIT (AS A BATTER)

May 14, 2014 at LAD (w/MIA)

#### CAREER HIGHS AND STREAKS ◀

#### INNINGS PITCHED (STARTER)

9.0 (3x), last: 6/11/21 at WAS (w/SF)

#### INNINGS PITCHED (RELIEF)

3.0, 9/26/20 at MIN (w/CIN)

#### MOST STRIKEOUTS

11, 7/21/19 vs. STL (w/CIN)

#### HITS ALLOWED

11, 6/30/15 vs. MIN (w/CIN)

FIRST MLB WIN

**RUNS ALLOWED** 10, 5/23/21 vs. LAD (w/SF)

May 14, 2014 at LAD (w/MIA)

#### WAI KS

5, 5/1/15 at ATL (w/CIN)

#### HOME RUNS ALLOWED

3 (5x), last: 6/28/21 at LAD (w/SF)

#### SCORELESS INNINGS STREAK

16.0, 4/14-4/26/15

### 10+ STRIKEOUT GMS

FIRST MLB SAVE

None

3, last: 7/21/19 vs. STL (w/CIN) (11)

#### **COMPLETE GAMES**

3, last: 6/11/21 at WAS (w/SF)

#### WINNING STREAK

6 games, 6/21-7/25/16

#### LOSING STREAK

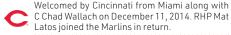
5 games, 9/12/18-4/7/19

#### **CAREER TRANSACTIONS 4**



Selected by Toronto in the sixth round of the 2011 First-Year Player Draft; signed by Blue Jays scout Joel Grampietro.

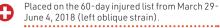
Welcomed by Miami from Toronto along with RHP Henderson Alvarez, IF Yunel Escobar, IF Adeiny Hechavarria, C Jeff Mathis, OF Jake Marisnick and LHP Justin Nicolino on November 19, 2012. OF Emilio Bonifacio, C John Buck, LHP Mark Buehrle, RHP Josh Johnson, IF Jose Reyes and cash went to Toronto in return.

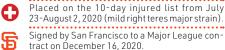


Placed on the 10-day injured list on April 3, 2016 (strained left oblique)...transferred to the 60-day injured list on May 22, 2016 and was on the 60-day injured list from May 22-June 9, 2016.

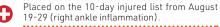


Placed on the 10 day injured list on April 2, 2017 (sprained ulnar collateral ligament in right elbow)...transferred to the 60-day injured list on April 5 and missed the entire 2017 season.





Placed on the 10-day injured list from August 3-13 (right shoulder fatigue).







In his Major League debut on May 14, 2014 at Los Angeles-NL he earned the win and recorded two RBI, becoming the sixth starting pitcher since 1914 to produce a win and two RBI in his big league debut. That start was made in place of an injured José Fernández.

#### ROOKIE LEADEI

In 2015, DeSclafani led all National League rookies in starts (31) and innings pitched (184.2ip).



After leading NL rookies in starts in 2015, he made only 20 starts for the Reds in 2016. He missed the start of the season with a left oblique strain.

Missed the entire 2017 season with a sprained ulnar collateral ligament in his right elbow and the first two months of the 2018 campaign with a left oblique strain suffered in his third spring training appearance.

## WITH THE REDS

Spent five seasons with Cincinnati from 2015-2020 and went 35-37 with a 4.19 ERA in 112 games, 110 starts.

Established career bests in innings (184.2, 2015), strikeouts (167, 2019) and games started (31, 2015 and 2019).

Played with current SF teammates **Curt Casali** and **Alex Wood** in Cincinnati.

Signed a three-year, \$36 million contract on November 22, 2021 to stay in a Giant uniform through the 2024 campaign.





DeSclafani will make a \$60,000 annual donation to the Giants Community Fund in each of the three seasons of his new contract.



Hobbies include cooking, being a foodie, playing the guitar and enjoying the outdoors. His favorite ways to spend an off day are: spending time with family, exploring different towns and cities and trying new restaurants.



Anthony and his wife, Lauren, welcomed their first child, a boy named Cru James, on August 25, 2020.

#### 2021 SEASON

- Finished his first season in San Francisco with a 13-7 record while registering the lowest ERA (3.17) of his career...his 13 wins were also the most of his career.
- DeSclafani's 31 starts matched a career-best (also 31 in 2019 and 2015) and the Giants were 21-10 in games he started.
- His 152 strikeouts were the second-most of his career behind 167 in 2019 with Cincinnati.
- Finished among the NL leaders tied for first in shutouts (two), tied for fourth in complete games (two), tied for 10th in wins (13), 11th in ERA (3.17), 13th in BAA (.225) and 13th in WHIP (1.09)
- Was 10-3 with a 2.68 ERA (32er, 107.1ip) with 99 strikeouts to 29 walks with a .201 BAA before the All-Star break...went 3-4 with a 4.03 ERA (27er, 60.1ip) after the break.
- Missed a total of 17 games across two separate stints on the IL (August 3-13 with right shoulder fatigue and August 19-29 with right ankle inflammation).
- In six regular season starts vs. the Dodgers, DeSclafani was 0-3 with a 7.33 ERA (22er, 27.0ip) with 27 strikeouts, 15 walks and a .300 BAA...SF was 3-3 in those six outings.

- Against the rest of the league he went 13-4 with a 2.37 ERA (37er, 140.2ip), 125 strikeouts, 27 walks and a .209 BAA.
- Was 8-3 with a 3.10 ERA (25er, 72.2ip) in 14 starts at Oracle Park and held opposing hitters to a .225 BAA... in his last six starts at home he posted a 1.50 ERA (5er, 30.0ip) and a BAA of .198 (21x106).
- Held right-handed batters to a .577 OPS, seventh-lowest in the NL among qualified starters...RHB's hit .204 off DeSclafani, eighth-lowest in the NL.
- Averaged 15.3 pitches per inning, sixth-lowest in the National League among starters and the lowest rate of his career...his 3.78 pitches per batter faced were 10th-fewest.

#### **POSTSEASON**

Started Game 4 of the NLDS vs. LA and lasted 1.2 innings, his first career postseason appearance.

### **DeSCLAFANI CAREER PITCHING**

| Year Club            | W-L   | ERA   | G   | GS  | CG-SHO | S۷ | IP    | Н   | R   | ER  | HR  | НВ | ВВ  | S0  | WP | AVG  |
|----------------------|-------|-------|-----|-----|--------|----|-------|-----|-----|-----|-----|----|-----|-----|----|------|
| 2012 Lansing-A       | 11-3  | 3.37  | 28  | 21  | 0-0    | 0  | 123.0 | 145 | 55  | 46  | 3   | 3  | 25  | 92  | 6  | .307 |
| 2013 Jupiter-A       | 4-2   | 1.67  | 12  | 12  | 0-0    | 0  | 54.0  | 48  | 18  | 10  | 3   | 1  | 9   | 53  | 3  | .236 |
| Jacksonville-AA      | 5-4   | 3.36  | 13  | 13  | 0-0    | 0  | 75.0  | 74  | 31  | 28  | 7   | 4  | 14  | 62  | 4  | .263 |
| 2014 Jacksonville-AA | 3-4   | 4.19  | 8   | 8   | 0-0    | 0  | 43.0  | 45  | 20  | 20  | 4   | 0  | 10  | 38  | 2  | .278 |
| Miami                | 2-2   | 6.27  | 13  | 5   | 0-0    | 0  | 33.0  | 40  | 23  | 23  | 4   | 2  | 5   | 26  | 2  | .303 |
| New Orleans-AAA      | 3-3   | 3.49  | 12  | 11  | 0-0    | 0  | 59.1  | 48  | 23  | 23  | 2   | 4  | 21  | 59  | 4  | .218 |
| 2015 Cincinnati      | 9-13  | 4.05  | 31  | *31 | 0-0    | 0  | 184.2 | 194 | 93  | 83  | 17  | 5  | 55  | 151 | 6  | .273 |
| 2016 Pensacola-AA    | 0-0   | 6.75  | 1   | 1   | 0-0    | 0  | 4.0   | 4   | 3   | 3   | 2   | 0  | 1   | 5   | 0  | .250 |
| Dayton-A             | 0-0   | 0.00  | 1   | 1   | 0-0    | 0  | 5.0   | 3   | 0   | 0   | 0   | 0  | 1   | 3   | 1  | .176 |
| Louisville-AAA       | 0-1   | 5.54  | 3   | 3   | 0-0    | 0  | 13.0  | 12  | 8   | 8   | 4   | 0  | 0   | 11  | 0  | .245 |
| Cincinnati           | 9-5   | 3.28  | 20  | 20  | 1-1    | 0  | 123.1 | 120 | 51  | 45  | 16  | 4  | 30  | 105 | 6  | .259 |
| 2017 GCL Reds-R      | 0-0   | 7.71  | 1   | 1   | 0-0    | 0  | 2.1   | 3   | 3   | 2   | 0   | 0  | 1   | 3   | 0  | .273 |
| Dayton-A             | 0-1   | 16.62 | 2   | 2   | 0-0    | 0  | 4.1   | 10  | 8   | 8   | 3   | 0  | 0   | 6   | 0  | .435 |
| 2018 Pensacola-AA    | 0-1   | 2.25  | 2   | 2   | 0-0    | 0  | 8.0   | 5   | 3   | 2   | 0   | 0  | 1   | 12  | 0  | .172 |
| Louisville-AAA       | 0-2   | 6.35  | 2   | 2   | 0-0    | 0  | 11.1  | 15  | 8   | 8   | 5   | 0  | 2   | 10  | 0  | .319 |
| Cincinnati           | 7-8   | 4.93  | 21  | 21  | 0-0    | 0  | 115.0 | 118 | 68  | 63  | 24  | 2  | 30  | 108 | 4  | .266 |
| 2019 Cincinnati      | 9-9   | 3.89  | 31  | 31  | 0-0    | 0  | 166.2 | 151 | 77  | 72  | 29  | 4  | 49  | 167 | 2  | .238 |
| 2020 Cincinnati      | 1-2   | 7.22  | 9   | 7   | 0-0    | 0  | 33.2  | 41  | 27  | 27  | 7   | 3  | 16  | 25  | 1  | .301 |
| 2021 San Francisco   | 13-7  | 3.17  | 31  | 31  | 2-2    | 0  | 167.2 | 141 | 61  | 59  | 19  | 2  | 42  | 152 | 7  | .225 |
| Minor Totals         | 26-21 | 3.53  | 85  | 77  | 0-0    | 0  | 402.1 | 412 | 180 | 158 | 33  | 12 | 85  | 354 | 20 | .269 |
| M.L Totals           | 50-46 | 4.06  | 156 | 146 | 3-3    | 0  | 824.0 | 805 | 400 | 372 | 116 | 22 | 227 | 734 | 28 | .256 |

<sup>\*</sup>Led NL Rookies

### **DeSCLAFANI'S M.L. BATTING**

| M.L Batting | AVG  | G   | AB  | R | Н  | 2B | 3B | HR | RBI | SH | SF | HP | BB-I | S0  | SB-CS | SLG  | OBP  | OPS  | Ε |
|-------------|------|-----|-----|---|----|----|----|----|-----|----|----|----|------|-----|-------|------|------|------|---|
| Career      | .113 | 159 | 257 | 7 | 29 | 3  | 0  | 1  | 12  | 16 | 1  | 0  | 9-0  | 144 | 0-0   | .136 | .142 | .278 | 5 |
|             |      |     |     |   |    |    |    |    |     |    |    |    |      |     |       |      |      |      |   |

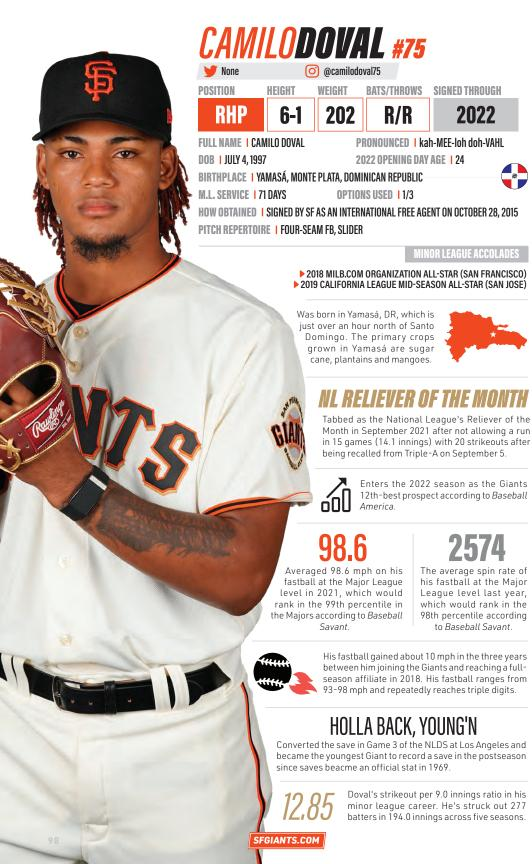
LAST HOME RUN: June 23, 2018 vs. CHC (off Brian Duensing)

### **CAREER FIELDING RECORD**

| M.L. Fie | elding | Position | PCT  | G   | PO | Α  | E | TC  | DP |  |
|----------|--------|----------|------|-----|----|----|---|-----|----|--|
|          | Career | Pitcher  | .964 | 156 | 48 | 86 | 5 | 139 | 2  |  |

#### **DIVISION SERIES RECORD**

| Year Club, Opp. | W-L | ERA   | G | GS | CG-SHO | SV | IP  | Н | R | ER | HR | ΗВ | BB | S0 | WP | AVG  |
|-----------------|-----|-------|---|----|--------|----|-----|---|---|----|----|----|----|----|----|------|
| 2021 SF vs. LAD | 0-1 | 10.80 | 1 | 1  | 0-0    | 0  | 1.2 | 5 | 2 | 2  | 0  | 0  | 0  | 2  | 0  | .556 |





| WTR DFR0 I            | FIRST MLB WIN      | FIRST MLB SAVE             |
|-----------------------|--------------------|----------------------------|
|                       |                    | •••••                      |
| April 18, 2021 at MIA | May 7, 2021 vs. SD | September 28, 2021 vs. ARI |

#### FIRST MLB HIT (AS A BATTER)

None

| CAREER HIGHS AND STREAKS ◀                    |   |  |
|---|---|--|
| INNINGS PITCHED (STARTER)                     | RUNS ALLOWED                              | 10+ STRIKEOUT GMS                      |
| None  | 3, 5/1/21 at SD                           | None                                   |
|   |   |  |
| INNINGS PITCHED (RELIEF)                      | WALKS                                     | WINNING STREAK                         |
| INNINGS PITCHED (RELIEF) 2.0, 8/12/21 vs. COL | <b>WALKS</b> 1 (9x), last: 9/16/21 vs. SD | WINNING STREAK 5 games, 5/7/21-present |

#### 4, 8/12/21 vs. COL 1 (4x), last: 5/13/21 at PIT HITS ALLOWED

2 (5x), last: 10/2/21 vs. SD

16.1, 8/12/21-present

#### SCORELESS INNINGS STREAK

#### **CAREER TRANSACTIONS**



Signed by San Francisco as a non-drafted free agent on October 28, 2015; signed by Giants scout Gabriel Elias.

1 game, 5/4/21



It took three international signing periods for Doval to catch on with a professional team, as he signed with the Giants as an 18-year-old in October 2015.



Camilo began playing baseball at age four and pitching at eight years old. His youngest brother, who is 18, plays baseball but no one else in his family ever did, including his father.



Camilo has a combined 24 siblings and half siblings with the youngest of his father's children being a toddler while the oldest is over 40 years old.



Camilo communicates frequently with his half siblings by texting in a group chat on Whatsapp.

Camilo grew up in a house in a small farm community with his mother, two brothers and a sister. The farm produced mostly yucca and plantains. Both his mom, Rosa, and father, Sergio, are farmers. They live on separate farms about two hours from one another. Rosa is now an elementary school teacher.





Camilo has a one-year-old son named Liam



Camilo and his siblings had chores on the farm that included caring for horses, milking cows, planting and harvesting. Rosa, however, did most of the work.



When he's home in the offseason he likes to relax, hang with friends and he likes to fish.

#### *2021 SEASON*

- Appeared in 29 games for SF and really came on towards the end the season after being recalled from Triple-A for a fourth time in 2021 on September 5.
- Did not allow a run in 15 games (14.1ip, 7h, 3bb, 20so) after his recall on September 5...was named the National League Reliever of the Month for his September efforts...was the second Giant to win the award in 2021 (also Jake McGee in July).
- Notched the first save of his career on September 28 vs.
   Arizona...picked up three total saves over the season's final week
- Overall, Doval did not allow a run in his final 16 appearances with SF dating to August 12 (16.1ip)...the 16.1 inning scoreless streak was the fifth-longest active streak in the Majors at season's end.
- Had an average fastball velocity of 98.6mph, ranking in the 99th percentile according to Statcast...his 2574 spin

- rate on his fastball ranks in the 98th percentile.
- Made his Major League debut on April 18 at Miami.
- Was 3-0 with a 4.99 ERA (17er, 30.2ip) along with 44 strikeouts and 24 walks allowed in 28 games for the River Cats.

#### POSTSEASON

- Was on his first career postseason roster.
- Pitched 3.2 innings with a run on two hits and two strikeouts in three postseason appearances.
- Recorded his first career postseason save on Game 3
  of the NLDS on October 11...was the youngest Giant to
  record a save in the postseason since saves became an
  official statistic in 1969.
- According to Stats, LLC, Doval is the only rookie to have a 2.0+ inning save in the postseason without allowing a baserunner since saves became an official stat in 1969.

#### **DOVAL CAREER PITCHING**

| Year Club           | W-L  | ERA  | G   | GS | CG-SHO | S۷    | IP       | Н   | R  | ER | HR | НВ | BB  | S0  | WP | AVG  |
|---------------------|------|------|-----|----|--------|-------|----------|-----|----|----|----|----|-----|-----|----|------|
| 2016 DSL Giants-R   | 2-0  | 1.66 | 12  | 0  | 0-0    | 1     | 21.2     | 13  | 4  | 4  | 0  | 2  | 11  | 24  | 4  | .183 |
| 2017 AZL Giants-R   | 1-2  | 3.90 | 17  | 0  | 0-0    | 1     | 32.1     | 23  | 16 | 14 | 0  | 3  | 13  | 51  | 10 | .197 |
| 2018 Augusta-A      | 0-3  | 3.06 | 44  | 0  | 0-0    | 11    | 53.0     | 40  | 24 | 18 | 2  | 3  | 27  | 78  | 15 | .205 |
| 2019 San Jose-A     | 3-5  | 3.83 | 45  | 0  | 0-0    | 0     | 56.1     | 41  | 26 | 24 | 2  | 4  | 34  | 80  | 6  | .200 |
| 2020                |      |      |     |    | -      | Did I | Not Play | -   |    |    |    |    |     |     |    |      |
| 2021 Sacramento-AAA | 3-0  | 4.99 | 28  | 0  | 0-0    | 1     | 30.2     | 28  | 18 | 17 | 3  | 3  | 24  | 44  | 3  | .241 |
| San Francisco       | 5-1  | 3.00 | 29  | 0  | 0-0    | 3     | 27.0     | 19  | 10 | 9  | 4  | 1  | 9   | 37  | 2  | .192 |
| Minor Totals        | 9-10 | 3.57 | 146 | 0  | 0-0    | 14    | 194.0    | 145 | 88 | 77 | 7  | 15 | 109 | 277 | 38 | .206 |
| M.L. Totals         | 5-1  | 3.00 | 29  | 0  | 0-0    | 3     | 27.0     | 19  | 10 | 9  | 4  | 1  | 9   | 37  | 2  | .192 |

<sup>\*</sup>Led League

#### CAREER FIELDING RECORD

| M.L. Fie | elding | Position | PCT   | G  | PO | Α | E | TC | DP |  |
|----------|--------|----------|-------|----|----|---|---|----|----|--|
|          | Career | Pitcher  | 1.000 | 29 | 0  | 3 | 0 | 3  | 0  |  |

#### **DIVISION SERIES RECORD**

| Year Club, Opp. | W-L | ERA  | G | GS | CG-SHO | SV | IP  | Н | R | ER | HR | HB | BB | S0 | WP | AVG  |
|-----------------|-----|------|---|----|--------|----|-----|---|---|----|----|----|----|----|----|------|
| 2021 SF vs. LAD | 0-1 | 2.45 | 3 | 0  | 0-0    | 1  | 3.2 | 2 | 1 | 1  | 0  | 1  | 0  | 2  | 0  | .154 |





| MLB DEBUT:                  | FIRST MLB HIT:                | FIRST MLB HOME RUN:             |
|-----------------------------|-------------------------------|---------------------------------|
| July 7, 2019 at PIT (w/MIL) | August 29, 2019 vs. SD (w/SF) | September 2, 2019 at STL (w/SF) |

#### **CAREER HIGHS AND STREAKS**

| HITS                                    | RBI  | ON-BASE STREAK                    |
|---|--|-----------------------------------|
| 3 (4x), last: 9/6/21 at COL             | 4, 4/26/21 vs. COL (w/SF)                        | 10 games (2x), last: 9/19-9/27/20 |
| RUNS                                    | WALKS  | GAME-ENDING HITS                  |
| 2 (7x), last: 6/20/21 vs. PHI (w/SF)    | 2, 9/19/19 at BOS (w/SF)                         | None                              |
| <b>DOUBLES</b> 1, many times            | STRIKEOUTS<br>4, 6/23/21 at LAA (w/SF)           | WALK-OFF RBI<br>None              |
| <b>TRIPLES</b> 1, 9/5/20 vs. ARI (w/SF) | STOLEN BASES 1 (7x), last: 6/3/21 vs. CHC (w/SF) |                                   |
| HOME RUNS                               | HITTING STREAK                                   |                                   |
| 1 (13x), last: 6/22/21 at LAA (w/SF)    | 6 gm (3x), last: 5/15-5/20/21 (w/SF)             |                                   |

#### **HOME RUN LOG** ◀

| MULTI- | HOMER GAMES (0)  | PINCH-HIT (0)       | LEADOFF (0)      |
|--------|------------------|---------------------|------------------|
| None   |                  | None                | None             |
| THREE  | -HOMER GAMES (0) | INSIDE-THE-PARK (0) | EXTRA-INNING (0) |
| None   |                  | None                | None             |
| GRAND  | SLAMS (0)        | GAME ENDING (0)     |                  |

#### **CAREER TRANSACTIONS**



Selected by Boston in the 26th round of the 2013 First-Year Player Draft; signed by Red Sox'scout Demond Smith.

None



None

Welcomed by Milwaukee from Boston on December 12, 2016 along with IF Travis Shaw, RHP Josh Pennington, and a PTBNL (IF Yeison Coca). RHP Tyler Thornburg went to Boston in return.



Welcomed by San Francisco from Milwaukee on July 31, 2019. LHP Drew Pomeranz and RHP Ray Black joined the Brewers in return.



Dubon's 414' home runs, one off

Colorado's Kyle Freeland on August

6, 2020 and one off the Dodgers'

Clayton Kershaw on May 30, 2021,

are the longest home runs of his

# HARDEST BATTED BALL

His 107.1 mph home run off the Dodgers' Clayton Kershaw on May 30, 2021 at Dodger Stadium is the hardest hit ball of his career.

His 107.1 mph home run off the Dodgers' Clayton Kershaw on May 30, 2021 at Dodger Stadium is the hardest hit home run (and overall hit) of his career.

# *IN THE COMMUNIT*



career.

Provides baseball equipment to children in Honduras every year in December.



Raised close to \$20,000 for Honduras this past offseason after Hurricane Eta struck the country. The money went to providing food, nonperishable items and bottled water among other things.



Has started to make some golfwear polos and pullovers. The brand is called MD Golf and can be found ounline at mdgolfshop.net.

### 2021 SEASON

- Made SF's Opening Day roster...hit .240 with a careerbest five home runs and 22 RBI in 74 games over three stints with the Giants.
- Appeared in 20 games (six starts) at 2B, 12 games (three starts) at 3B, 21 games (18 starts) at SS and 27 games (13 starts) in CF.
- · Only appeared in eight games with SF (all in September) after being optioned to Triple-A on June 29.
- Hit .332 with a .908 OPS and .410 OBP in 63 games for Sacramento...drew 29 BBs to only 38Ks.

#### **DUBÓN CAREER BATTING**

| Club             | AVG   | G  | AB   | R   | Н  | 2B   | 3B  | HR  | RBI           | SH            | SF            | HP            | BB-I          | S0            | SB-CS         | SLG           | OBP           | OPS           | Ε             |
|------------------|---|--|--|---|--|--|---|---|---------------|---------------|---------------|---------------|---------------|---------------|---------------|---------------|---------------|---------------|---------------|
| GCL Red Sox-R    | .245  | 20   | 53   | 8   | 13   | 3  | 0   | 0   | 4             | 1             | 0             | 3             | 1-0           | 12            | 6-2           | .302          | .298          | .600          | 6             |
| Lowell-A         | .320  | 66   | 256  | 40  | 82   | 8  | 1   | 3   | 34            | 4             | 5             | 0             | 9-0           | 26            | 7-8           | .395          | .337          | .732          | 18            |
| Greenville-A     | .301  | 58   | 236  | 43  | 71   | 12   | 3   | 4   | 29            | 4             | 1             | 2             | 18-0          | 34            | 18-4          | .428          | .354          | .782          | 10            |
| Salem-A          | .274  | 62   | 237  | 27  | 65   | 9  | 0   | 1   | 18            | 4             | 2             | 3             | 23-0          | 38            | 12-3          | .325          | .343          | .668          | 6             |
| Salem-A          | .306  | 62   | 235  | 53  | 72   | 11   | 3   | 0   | 29            | 7             | 3             | 0             | 33-0          | 25            | 24-4          | .379          | .387          | .766          | 14            |
| Portland-AA      | .339  | 62   | 251  | 48  | 85   | 20   | 6   | 6   | 40            | 2             | 2             | 3             | 11-0          | 36            | 6-3           | .538          | .371          | .909          | 8             |
| Biloxi-AA        | .276  | 71   | 268  | 34  | 74   | 14   | 0   | 2   | 24            | 5             | 2             | 1             | 25-1          | 42            | 31-9          | .351          | .338          | .689          | 12            |
| Col. Springs-AAA | .272  | 58   | 224  | 40  | 61   | 15   | 0   | 6   | 33            | 3             | 1             | 2             | 14-0          | 34            | 7-6           | .420          | .320          | .739          | 11            |
|                  | .343  | 27   | 108  | 18  | 37   | 9  | 2   | 4   | 18            | 2             | 2             | 0             | 2-0           | 19            | 6-3           | .574          | .348          | .922          | 7             |
| San Antonio-AAA  | .297  | 98   | 404  | 59  | 120  | 22   | 1   | 16  | 47            | 1             | 0             | 4             | 18-2          | 59            | 9-6           | .475          | .333          | .808          | 14            |
| Milwaukee        | .000  | 2  | 2  | 0   | 0  | 0  | 0   | 0   | 0             | 0             | 0             | 0             | 0-0           | 1             | 0-0           | .000          | .000          | .000          | 0             |
| Sacramento-AAA   | .323  | 25   | 99   | 23  | 32   | 4  | 0   | 4   | 9             | 0             | 0             | 1             | 10-0          | 9             | 1-2           | .485          | .391          | .876          | 3             |
| San Francisco    | .279  | 28   | 104  | 12  | 29   | 5  | 0   | 4   | 9             | 0             | 0             | 0             | 5-0           | 19            | 3-1           | .442          | .312          | .754          | 4             |
| San Francisco    | .274  | 54   | 157  | 21  | 43   | 4  | 1   | 4   | 19            | 1             | 2             | 1             | 15-0          | 36            | 2-3           | .389          | .337          | .726          | 3             |
| San Francisco    | .240  | 74   | 175  | 20  | 42   | 9  | Ó   | 5   | 22            | o             | 2             | 1             | 9-2           | 41            | 2-1           | .377          | .278          | .655          | 6             |
| Sacramento-AAA   | .332  | 63   | 247  | 41  | 82   | 13   | 2   | 8   | 31            | 0             | 2             | 5             | 29-0          | 38            | 9-3           | .498          | .410          | .908          | 7             |
| r Totals         |   | 672  | 2618   | 434   | 794  | 140  | 18  | 54  | 316           | 33            | 20            | 24            | 193-3         | 372           | 136-53        | .432          |               | .786          | 116           |
|                  |   |  |  |   |  | 18   | 1   | 13  |               | 1             |               | 2             |               |               |               |               |               |               | 13            |
|                  | GCL Red Sox-R<br>Lowell-A<br>Greenville-A<br>Salem-A<br>Salem-A<br>Portland-AA<br>Biloxi-AA<br>Col. Springs-AAA<br>Col. Springs-AAA<br>San Antonio-AAA<br><b>Milwaukee</b><br>Sacramento-AAA<br>San Francisco<br>San Francisco<br>San Francisco<br>Sacramento-AAA | GCL Red Sox-R .245 Lowell-A .320 Greenville-A .301 Salem-A .274 Salem-A .306 Portland-AA .339 Biloxi-AA .276 Col. Springs-AAA .272 Col. Springs-AAA .297 Milwaukee .000 Sacramento-AAA .323 San Francisco .279 San Francisco .274 San Francisco .240 Sacramento-AAA .332 Totals .303 | GCL Red Sox-R 245 20 Lowell-A 320 66 Greenville-A 301 58 Salem-A 274 62 Salem-A 306 62 Portland-AA 339 62 Biloxi-AA 272 58 Col. Springs-AAA 272 58 Col. Springs-AAA 272 78 Antonio-AAA 297 98 Milwaukee 000 2 Sacramento-AAA 323 25 San Francisco 279 28 San Francisco 279 28 San Francisco 274 54 Sar Francisco 240 74 Sacramento-AAA 332 63 Totals 333 672 | GCL Red Sox-R .245 20 53 Lowell-A .320 66 256 Greenville-A .301 58 236 Salem-A .274 62 237 Salem-A .306 62 235 Portland-AA .339 62 251 Biloxi-AA .276 71 268 Col. Springs-AAA .272 58 224 Col. Springs-AAA .272 78 404 Milwaukee .000 2 2 Sacramento-AAA .233 25 99 San Francisco .279 28 104 San Francisco .274 54 157 San Francisco .240 74 175 Sacramento-AAA .332 63 247 Totals .303 672 2618 | GCL Red Sox-R .245 20 53 8 Lowell-A .320 66 256 40 Greenville-A .301 58 236 43 Salem-A .274 62 237 27 Salem-A .306 62 235 53 Portland-AA .339 62 251 48 Biltoxi-AA .276 71 268 34 Col. Springs-AAA .272 58 224 40 Col. Springs-AAA .272 58 224 40 Col. Springs-AAA .272 7108 18 San Antonio-AAA .297 98 404 59 Milwaukee .000 2 2 Milwauke .000 2 2 San Francisco .274 54 157 21 San Francisco .240 74 175 20 Sar Francisco .240 74 175 21 Sar Francisco .240 74 175 21 Sar Francisco .240 74 175 21 Sar Trotals .303 672 2618 434 | GCL Red Sox-R .245 20 53 8 13 Lowell-A .320 66 256 40 82 Greenville-A .301 58 236 43 71 Salem-A .274 62 237 27 65 Salem-A .306 62 235 53 72 Portland-AA .339 62 251 48 85 Biloxi-AA .276 71 268 34 74 Col. Springs-AAA .272 58 224 40 61 Col. Springs-AAA .343 27 108 18 37 San Antonio-AAA .277 98 404 59 120 Milwaukee .000 2 2 0 0 Milwaukee .000 2 2 0 0 Sacramento-AAA .333 25 99 23 32 San Francisco .279 28 104 12 29 San Francisco .240 74 175 20 42 San Francisco .240 74 175 20 42 Sacramento-AAA .332 63 247 41 82 Totals .303 672 2618 434 794 | GCL Red Sox-R 245 20 53 8 13 3 Lowell-A 320 66 256 40 82 8 Greenville-A 301 58 236 43 71 12 Salem-A 274 62 237 27 65 9 Salem-A 306 62 235 53 72 11 Portland-AA 339 62 251 48 85 20 Biloxi-AA 272 58 224 40 61 15 Col. Springs-AAA 272 58 224 40 61 15 Col. Springs-AAA 272 58 224 40 61 15 Col. Springs-AAA 272 78 40 59 120 22 Milwaukee 000 2 2 0 0 0 Sacramento-AAA 323 25 99 23 32 4 San Francisco 279 28 104 12 29 5 San Francisco 270 74 175 20 42 9 Sacramento-AAA 332 63 247 41 82 13 Totals 303 672 2618 434 794 140 | GCL Red Sox-R .245 20 53 8 13 3 0 Lowell-A .320 66 256 40 82 8 1 Greenville-A .301 58 236 43 71 12 3 Salem-A .274 62 237 27 65 9 0 3 Portland-AA .339 62 235 53 72 11 3 Portland-AA .339 62 251 48 85 20 6 Biloxi-AA .276 71 268 34 74 14 0 Col. Springs-AAA .272 58 224 40 61 15 0 Col. Springs-AAA .272 58 224 40 61 15 0 Col. Springs-AAA .272 58 224 40 61 15 0 Col. Springs-AAA .272 708 18 37 9 2 San Antonio-AAA .279 78 404 59 120 22 1 Milwaukee .000 2 2 0 0 0 0 Sacramento-AAA .233 25 99 23 32 4 0 0 Sar Francisco .274 54 157 21 43 4 1 Sar Francisco .240 74 175 20 42 9 0 Sacramento-AAA .332 63 247 41 82 13 22 Totals .303 672 2618 434 794 140 18 | GCL Red Sox-R |

<sup>\*</sup>Led League

#### **CAREER FIELDING RECORD**

| M.L. Fi | ielding | Position  | PCT  | G  | P0  | Α   | E | TC  | DP |  |
|---------|---------|-----------|------|----|-----|-----|---|-----|----|--|
|         | Career  | 2nd Base  | .972 | 50 | 70  | 104 | 5 | 179 | 25 |  |
|         | Career  | 3rd Base  | .917 | 12 | 2   | 9   | 1 | 12  | 1  |  |
|         | Career  | Shortstop | .953 | 39 | 34  | 89  | 6 | 129 | 14 |  |
|         | Career  | Outfield  | .992 | 71 | 123 | 2   | 1 | 126 | 1  |  |



SFGIANTS.COM



| MLB DEBUT:           | FIRST MLB HIT:                | FIRST MLB HOME RUN:   |
|----------------------|-------------------------------|-----------------------|
| July 8, 2018 vs. STL | July 8, 2018 vs. STL (double) | August 4, 2018 at ARI |
|                      |                               |                       |

| CAREER HIGHS AND STREAKS ◀    |                              |                                  |
|-------------------------------|------------------------------|----------------------------------|
| HITS                          | RBI                          | ON-BASE STREAK                   |
| 3 (6x), last: 9/7/21 at COL   | 4, 5/20/21 at CIN            | 11 games (2x), last: 5/28-6/9/21 |
| RUNS                          | WALKS                        | GAME-ENDING HITS                 |
| 3 (2x), last: 7/2/21 at ARI   | 3, 6/26/21 vs. OAK           | None                             |
| DOUBLES                       | STRIKEOUTS                   | WALK-OFF RBI                     |
| 2 (3x), last: 8/19/18 at CIN  | 3 (11x), last: 9/8/21 at COL | None                             |
| TRIPLES                       | STOLEN BASES                 |                                  |
| 2, 9/7/21 at COL              | 2, 8/13/18 at LAD            |                                  |
| HOME RUNS                     | HITTING STREAK               |                                  |
| 1 (14x), last: 9/15/21 vs. SD | 6 games, 5/1-5/7/19          |                                  |

#### **HOME RUN LOG** ◀

| MULTI-HOMER GAMES (0)              | PINCH-HIT (0)       | LEADOFF (0)      |
|------------------------------------|---------------------|------------------|
| None                               | None                | None             |
| THREE-HOMER GAMES (0)              | INSIDE-THE-PARK (0) | EXTRA-INNING (0) |
| None                               | None                | None             |
| GRAND SLAMS (1)                    | GAME ENDING (0)     |                  |
| 5/20/21 at CIN (off Michael Feliz) | None                |                  |

#### **CAREER TRANSACTIONS**



Selected by San Francisco in the sixth round of the 2015 First-Year Player Draft; signed by Donnie Suttles.



Placed on the 10-day injured list from August 29-October 2, 2018 (torn labrum, left shoulder).



Placed on the 10-day injured list from June 21-July 2, 2019 (lower back strain).



Placed on the 10-day injured list from August 8-November 4, 2019 (sprained left shoulder).

# 427' LONGEST HR DISTANCE

Duggar's 427' grand slam on May 20, 2021 off the Reds' Michael Feliz at the Great American Ball Park is the longest homer of his career.

# 109.1 MPH HARDEST BATTED BALL

Duggar's 109.1 mph double off the Dodgers' Edwin Uceta on May 23, 2021 is the hardest hit ball of his career.

# 107.4 MPH HARDEST HIT HOME RUN

His 107.4 mph homer off Arizona's Patrick Corbin on August 27, 2018 is his hardest-hit homer in the Statcast era (since 2015).



Plays some *MLB The Show* and *FIFA* but he plays Call of Duty War Zone the most.



Was a big fan of the show *The Office* and has watched it over 20 times through. His favorite character is Creed because he doesn't speak a whole lot but when he does it's hysterical.



Married to Brianna Blanton.



Played for Falmouth in the 2014 Cape Cod League with Pirates infielder Kevin Newman



His mom, Susan, was a swimmer at Evansville.

#### **2021 SEASON**

- Turned in the best overall year of his career, setting career highs in games (107), runs (45), 2B (14), 3B (5), HR (8), BB (27), RBI (35) and stolen bases (7)... went 7-for-7 in stolen base attempts.
- Began the season at the Alternate Site and was recalled four different times...had his best stretch of the year offensively with SF from April 30-July 2, hitting .326 with 19 extra-base hits, 25 RBI, 18 walks and a .963 OPS in 51 games.
- Predominantly played CF with SF (93 games) but also saw some time in left (4 games) and right (1 game).
- Was 8-for-37 with three doubles, one triple, one homer and six RBI in 16 games vs. the Dodgers in 2021.

#### **POSTSEASON**

 Appeared in CF in three NLDS games (one start) and went 0-for-3 with one walk...marked his first career postseason.

#### **DUGGAR CAREER BATTING**

| Year Club           | AVG  | G   | AB   | R   | Н   | 2B | 3B | HR | RBI | SH | SF | НР | BB-I  | S0  | SB-CS | SLG  | OBP  | OPS   | Ε  |
|---------------------|------|-----|------|-----|-----|----|----|----|-----|----|----|----|-------|-----|-------|------|------|-------|----|
| 2015 Salem-Keizer-A | .293 | 58  | 229  | 40  | 67  | 12 | 1  | 1  | 27  | 0  | 1  | 2  | 35-0  | 52  | 6-3   | .367 | .390 | .757  | 4  |
| 2016 San Jose-A     | .284 | 70  | 264  | 43  | 75  | 12 | 4  | 9  | 30  | 0  | 2  | 1  | 44-1  | 66  | 6-7   | .462 | .386 | .848  | 3  |
| Richmond-AA         | .321 | 60  | 243  | 35  | 78  | 16 | 4  | 1  | 24  | 0  | 3  | 2  | 28-1  | 51  | 9-7   | .432 | .391 | .823  | 2  |
| 2017 AZL Giants-R   | .000 | 2   | 3    | 0   | 0   | 0  | 0  | 0  | 0   | 0  | 0  | 0  | 2-0   | 0   | 0-0   | .000 | .400 | .400  | 0  |
| San Jose-A          | .270 | 29  | 115  | 22  | 31  | 11 | 0  | 4  | 20  | 0  | 1  | 0  | 17-0  | 42  | 7-0   | .470 | .361 | .831  | 2  |
| Sacramento-AAA      | .261 | 13  | 46   | 7   | 12  | 1  | 0  | 2  | 6   | 0  | 0  | 0  | 8-0   | 12  | 3-2   | .413 | .370 | .783  | 0  |
| 2018 Sacramento-AAA | .272 | 78  | 316  | 52  | 86  | 27 | 4  | 4  | 21  | 0  | 0  | 1  | 39-2  | 103 | 11-4  | .421 | .354 | .775  | 10 |
| San Francisco       | .255 | 41  | 141  | 20  | 36  | 11 | 1  | 2  | 17  | 0  | 1  | 0  | 10-1  | 44  | 5-1   | .390 | .303 | .693  | 2  |
| 2019 San Francisco  | .234 | 73  | 261  | 26  | 61  | 12 | 2  | 4  | 28  | 0  | 3  | 1  | 16-0  | 78  | 1-4   | .341 | .278 | .619  | 3  |
| Sacramento-AAA      | .337 | 23  | 83   | 24  | 28  | 6  | 1  | 3  | 13  | 0  | 0  | 1  | 18-0  | 21  | 2-3   | .542 | .461 | 1.003 | 0  |
| 2020 San Francisco  | .176 | 21  | 34   | 3   | 6   | 2  | 0  | 0  | 3   | 0  | 0  | 1  | 1-0   | 11  | 1-0   | .235 | .222 | .457  | 0  |
| 2021 San Francisco  | .257 | 107 | 268  | 45  | 69  | 14 | 5  | 8  | 35  | 0  | 0  | 2  | 27-3  | 88  | 7-0   | .437 | .330 | .767  | 2  |
| Sacramento-AAA      | .279 | 15  | 61   | 13  | 17  | 2  | 1  | 1  | 9   | 0  | 0  | 0  | 9-1   | 22  | 8-0   | .393 | .371 | .764  | 0  |
| Minor Totals        | .290 | 348 | 1360 | 236 | 394 | 87 | 15 | 25 | 150 | 0  | 7  | 7  | 200-5 | 369 | 52-26 | .431 | .382 | .813  | 21 |
| M.L. Totals         | .244 | 242 | 704  | 94  | 172 | 39 | 8  | 14 | 83  | 0  | 4  | 4  | 54-4  | 221 | 14-5  | .382 | .300 | .682  | 7  |

<sup>\*</sup>Led League

#### **CAREER FIELDING RECORD**

| M.L. Fie | lding  | Position | PCT  | G   | P0  | Α | E | TC  | DP |  |
|----------|--------|----------|------|-----|-----|---|---|-----|----|--|
|          | Career | Outfield | .984 | 228 | 435 | 6 | 7 | 448 | 2  |  |

#### **DIVISION SERIES RECORD**

| Year Club, Opp  | AVG  | G | AB | R | Н | 2B | 3B | HR | RBI | SH | SF | HP | BB-I | S0 | SB-CS | SLG  | OBP  | OPS  | Е |
|-----------------|------|---|----|---|---|----|----|----|-----|----|----|----|------|----|-------|------|------|------|---|
| 2021 SF vs. LAD | .000 | 3 | 3  | 0 | 0 | 0  | 0  | 0  | 0   | 0  | 0  | 0  | 1-0  | 2  | 0-0   | .000 | .250 | .250 | 0 |





al 🧿 None

POSITION

HEIGHT WEIGHT

HT BATS/1

BATS/THROWS

SIGNED THROUGH

EIII I NAME I D

6-3

210

R/R

2022

FULL NAME | RAYNEL JOSEPH ESPINAL DOB | OCTOBER 6, 1991

PRONOUNCED | RYE-nell 2022 Opening Day Age | 30

BIRTHPLACE | VILLA GONZÁLEZ, SANTIAGO, DOMINICAN REPUBLIC

M.L. SERVICE | 1 DAY OPTIONS USED | 0/3

HOW OBTAINED I SIGNED AS A MINOR LEAGUE FREE AGENT ON FEBRUARY 1, 2022

PITCH REPERTOIRE | FOUR SEAM FB, SLIDER, CHANGEUP



CAREER MILESTONES

MLB DEBUT

August 30, 2021 at TB (w/BOS)

FIRST MLB WIN

FIRST MLB SAVE

None

None

MINOR LEAGUE ACCOLADES

▶ 2017 MILB.COM FANS' CHOICE BEST RELIEVER (TRENTON)
▶ 2021 MILB.COM ORGANIZATION ALL-STAR (BOSTON)

TRIPLE-A EAST PITCHER OF THE WEEK (7/18/21 W/WORCESTER)



Born and still resides in Villa González, DR. Villa González. The town is known for producing cigars and tobacco. It is also where former Major leaguer José Reyes was born.



Originally signed by the Yankees as a non-drafted free agent on September 27, 2012.



Has played for Cibao in the Dominican Winter League in four of the last five offseasons: 2017, '18, '20 and '21. He pitched in six games (five starts) this past off-season, going 0-1 with a 6.75 ERA and 13 strikeouts over 18.2 innings. In four seasons with the Gigantes, Espinal appeared in 25 games (seven starts) and went 2-2 with a 3.83 ERA (19er, 44.2ip). Also pitched for the DR's national team during the 2020 Olympic qualifiers.

10.18

Has a 10.18 SO/9.0 IP ratio during his minor league caree. He averaged 12.76 SO/9 (95K; 67.0ip) in with Scranton in 2018, second-most in all Triple-A that year (min. 65ip).

#### *2020 SEASON*

Did not pitch during the 2020 season due to the shutdown.

38

Was a non-roster invitee with Boston last year, his second time as an NRI. He also attended Spring Training camp as a non-roster invitee with the Yankees in 2019.

Was selected by the Red Sox from Yankees in the Minor League Phase of the Rule 5 draft after the 2019 season.



Led MiLB with a 0.71 WHIP (min. 60.0 IP) in 2017 over 27 appearances (three starts) between Single-A Charleston, Single-A Tampa, and Double-A Trenton.



The 2022 season will be his ninth season playing professionally.

### **2021 SEASON**

- Spent his second season in the Red Sox organization but it was his first actual season playing for them after not pitching during the 2020 shutdown.
- Made his Major League debut on August 30 in relief at Tampa...threw 2.0 innings and allowed two runs on two hits with one walk.
- Spent the rest of the year in Triple-A Worchester where he was named the club's Pitcher of the Year.
- Set career-bests in wins (11), strikeouts (115) and in-
- nings pitched (117.2) with the Woo Sox...his 21 starts were also a career-best.
- The 11 wins were tied for sixth-most in all of the minor leagues while his 115 strikeouts were tied for sixthmost in Triple-A East.
- Fashioned a 2.38 ERA (14er, 53.0ip) over his final 10 Triple-A starts while averaging a strikeout per inning (53 strikeouts in 53 innings).

#### **ESPINAL CAREER PITCHING**

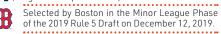
| Year Club            | W-L   | ERA   | G   | GS | CG-SHO | S۷    | IP       | Н   | R   | ER  | HR | НВ | BB  | S0  | WP | AVG  |
|----------------------|-------|-------|-----|----|--------|-------|----------|-----|-----|-----|----|----|-----|-----|----|------|
| 2013 DSL Yankees 1-R | 5-1   | 3.55  | 17  | 0  | 0-0    | 2     | 33.0     | 29  | 18  | 13  | 1  | 3  | 21  | 38  | 13 | .234 |
| 2014 DSL Yankees 1-R | 2-2   | 3.54  | 20  | 0  | 0-0    | 12    | 28.0     | 22  | 11  | 11  | 1  | 4  | 6   | 41  | 4  | .214 |
| 2016 DSL Yankees 2-R | 0-2   | 3.60  | 4   | 4  | 0-0    | 0     | 15.0     | 22  | 10  | 6   | 0  | 2  | 3   | 11  | 2  | .344 |
| GCL Yankees-R        | 0-4   | 4.26  | 6   | 4  | 0-0    | 0     | 31.2     | 35  | 21  | 15  | 2  | 3  | 0   | 30  | 2  | .273 |
| Pulaski-R            | 1-3   | 4.12  | 4   | 4  | 0-0    | 0     | 19.2     | 17  | 11  | 9   | 2  | 2  | 5   | 20  | 0  | .227 |
| Staten Island-A      | 0-1   | 14.73 | 2   | 0  | 0-0    | 0     | 3.2      | 8   | 6   | 6   | 2  | 0  | 1   | 4   | 1  | .444 |
| 2017 Charleston-A    | 2-1   | 1.16  | 10  | 0  | 0-0    | 0     | 38.2     | 22  | 7   | 5   | 1  | 3  | 4   | 44  | 0  | .161 |
| Tampa-A              | 0-1   | 1.69  | 8   | 1  | 0-0    | 1     | 16.0     | 9   | 3   | 3   | 1  | 2  | 3   | 21  | 0  | .173 |
| Trenton-AA           | 2-0   | 0.46  | 9   | 2  | 0-0    | 0     | 19.2     | 7   | 2   | 1   | 1  | 0  | 8   | 28  | 0  | .104 |
| 2018 Scranton/WB-AAA | 7-2   | 3.09  | 41  | 3  | 0-0    | 2     | 67.0     | 55  | 27  | 23  | 4  | 8  | 26  | 95  | 6  | .222 |
| 2019 Scranton/WB-AAA | 5-7   | 4.32  | 18  | 12 | 1-0    | 0     | 75.0     | 73  | 37  | 36  | 10 | 4  | 22  | 79  | 1  | .259 |
| 2020                 |       |       |     |    | -      | Did I | Not Play | -   |     |     |    |    |     |     |    |      |
| 2021 Worcester-AAA   | 11-4  | 3.44  | 23  | 21 | 0-0    | 0     | 117.2    | 86  | 50  | 45  | 12 | 10 | 43  | 115 | 6  | .202 |
| Boston               | 0-0   | 9.00  | 1   | 0  | 0-0    | 0     | 2.0      | 2   | 2   | 2   | 0  | 0  | 1   | 0   | 0  | .286 |
| Minor Totals         | 35-28 | 3.35  | 162 | 51 | 1-0    | 17    | 465.0    | 385 | 203 | 173 | 37 | 41 | 142 | 526 | 35 | .223 |
| M.L. Totals          | 0-0   | 9.00  | 1   | 0  | 0-0    | 0     | 2.0      | 2   | 2   | 2   | 0  | 0  | 1   | 0   | 0  | .286 |

<sup>\*</sup>Led League

#### **CAREER TRANSACTIONS**



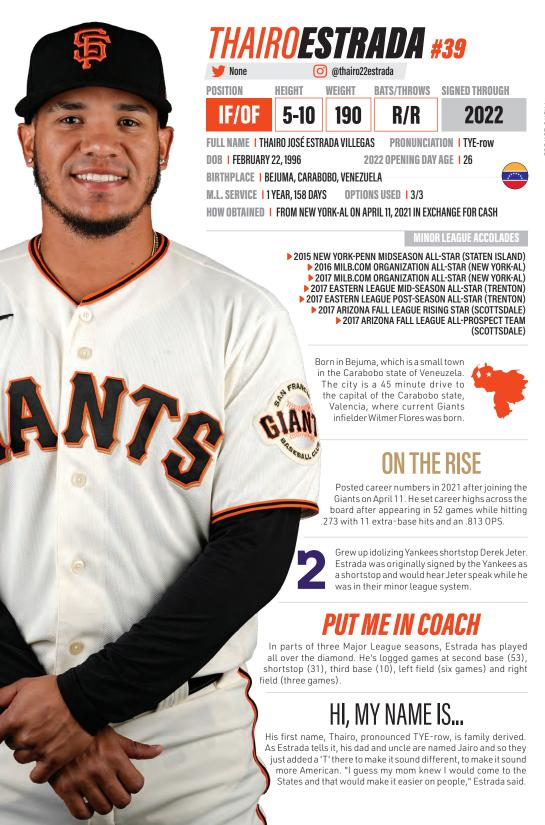
Signed by New York-AL as a non-drafted free agent on September 27, 2012.





Signed by San Francisco to a minor league contract o February 1, 2022.





SFGIANTS.COM



| MLB DEBUT:                    | FIRST MLB HIT:                | FIRST MLB HOME RUN:         |
|-------------------------------|-------------------------------|-----------------------------|
| April 21, 2019 vs. KC (w/NYY) | April 23, 2019 at LAA (w/NYY) | May 6, 2019 vs. SEA (w/NYY) |

| CAREER HIGHS AND STREAKS ◀                     |   |   |
|--|---|---|
| HITS<br>4, 7/10/21 vs. WAS (w/SF)              | <b>RBI</b> 5, 7/2/21 at ARI (w/SF)                | <b>ON-BASE STREAK</b> 5 games, 7/19-7/23/21 |
| <b>RUNS</b> 2 (2x), last: 9/6/21 at COL (w/SF) | <b>WALKS</b> 3, 7/3/21 at ARI (w/SF)              | GAME-ENDING HITS None                       |
| <b>DOUBLES</b> 1 (7x), 9/12/21 at CHC (w/SF)   | STRIKEOUTS 3 (3x), last: 9/5/20 at BAL (w/NYY)    | WALK-OFF RBI<br>None                        |
| TRIPLES None                                   | STOLEN BASES 1 (6x), last: 7/25/21 vs. PIT (w/SF) |   |
| <b>HOME RUNS</b> 2, 9/6/21 at COL (w/SF)       | HITTING STREAK 5 games, 7/19-7/23/21              |   |

#### **HOME RUN LOG** ◀

| MULTI-HOMER GAMES (1) | PINCH-HIT (1)                            | LEADOFF (0)      |
|-----------------------|--|------------------|
| 9/6/21 at COL (w/SF)  | 9/15/21 vs. SD (off Joe Musgrove) (w/SF) | None             |
| THREE-HOMER GAMES (0) | INSIDE-THE-PARK (0)                      | EXTRA-INNING (0) |
| None                  | None                                     | None             |
| GRAND SLAMS (1)       | GAME ENDING (0)                          |                  |

#### **CAREER TRANSACTIONS**

7/2/21 at ARI (off J.B. Bukauskas) (w/SF)



Signed by New York-AL as an International free agent on August 2, 2012.

None



Placed on the 10-day injured list from August 18-September 8, 2019 (right hamstring strain).



Welcomed by San Francisco from New York-AL on April 11, 2021 in exchange for cash.

# 431' LONGEST HR DISTANCE

Estrada's 431' home grand slam off Arizona's J.B. Bukauskas on July 2, 2021 is the longest home run of his career

# 106.3 MPH 106. HARDEST BATTED BALL

Estrada's 106.3 mph single off the Dodgers' Scott Alexander on July 19, 2021 is the hardest hit ball of his career.

### IUD.U NIPH HARDEST HIT HOME RUN

His 106.0 mph grand slam off Arizona's J.B. Bukauskas on July 2, 2021 is the hardest hit home run of his career.

### *2018 OFFSEASON*

In January of 2018, Estrada was shot during a robbery attempt while at a café with his wife in his hometown of Bejuma. He missed Spring Training plus the first part of the 2018 season. Doctors were unable to remove the small-caliber bullet but he was cleared to play early in the season. The bullet was removed in July at a hospital in Tampa after a lower back injury in June ended his season.

"It was hard in Venezuela in 2017-18," Estrada told reporters in 2021. "There were rarely people who had any cash, for safety, everything was done through cards and through cell phones. So somebody came up to me and asked for money, and I said the only things I had were my cell phone and credit card. The guy didn't believe me and decided to take a shot at that point."

.....



Suited up for Scottsdale during the Arizona Fall League in 2017 where he played with current Giants teammates Tyler Beede and Steven Duggar.



Thairo and his wife, Lorena, have one daughter, Arantza.

### **2021 SEASON**

- Bounced back and forth between the Giants and Triple-A Sacramento...hit .273 with seven home runs and 22 RBI over six stints with SF.
- Posted career-highs in games (52), runs (19), hits (33), doubles (4), home runs (7), RBI (22) and walks (9).
- Had seven home runs in 52 games...had four career homers over 61 games with the Yankees.
- His four hits on July 10 vs. WAS were a career-high... his five RBI on July 2 at ARI were also a career-high.
- Hit .333 (70x210) with 14 doubles, a triple, nine homers and 40 RBI in 50 games for the River Cats.
- Welcomed to SF from the Yankees on April 11 in exchange for cash.
- Combined to hit 16 homers in 2021 between Sacramento and San Francisco...had never hit more than 11
  (2019) in a single season in his career.

#### **ESTRADA CAREER BATTING**

| Year Club            | AVG  | G   | AB   | R   | Н   | 2B  | 3B | HR | RBI | SH | SF | НР | BB-I  | S0  | SB-CS | SLG  | OBP  | OPS  | Ε  |
|----------------------|------|-----|------|-----|-----|-----|----|----|-----|----|----|----|-------|-----|-------|------|------|------|----|
| 2013 DSL Yankees2-R  | .278 | 50  | 176  | 28  | 49  | 11  | 5  | 2  | 17  | 2  | 1  | 8  | 12-0  | 30  | 7-5   | .432 | .350 | .782 | 11 |
| 2014 GCL Yankees-R   | .273 | 6   | 22   | 2   | 6   | 2   | 0  | 0  | 4   | 0  | 0  | 0  | 1-0   | 4   | 0-0   | .364 | .304 | .668 | 0  |
| Staten Island-A      | .271 | 17  | 59   | 11  | 16  | 1   | 0  | 0  | 2   | 1  | 0  | 1  | 6-0   | 7   | 8-1   | .288 | .348 | .636 | 2  |
| 2015 Staten Island-A | .267 | 63  | 247  | 37  | 66  | 17  | 0  | 2  | 23  | 1  | 3  | 5  | 23-2  | 30  | 8-3   | .360 | .338 | .698 | 11 |
| 2016 Charleston-A    | .286 | 35  | 140  | 11  | 40  | 3   | 1  | 5  | 19  | 0  | 0  | 0  | 8-0   | 21  | 11-3  | .429 | .324 | .753 | 8  |
| Tampa-A              | .292 | 83  | 315  | 52  | 92  | 15  | 1  | 3  | 30  | 2  | 2  | 3  | 29-0  | 46  | 7-5   | .375 | .355 | .730 | 8  |
| 2017 Trenton-AA      | .301 | 122 | 495  | 72  | 149 | 19  | 4  | 6  | 48  | 1  | 4  | 8  | 34-0  | 56  | 8-11  | .392 | .353 | .745 | 17 |
| 2018 Tampa-A         | .222 | 10  | 45   | 4   | 10  | 2   | 0  | 0  | 5   | 0  | 1  | 1  | 0-0   | 9   | 0-0   | .267 | .234 | .501 | 0  |
| Scranton/WB-AAA      | .152 | 8   | 33   | 1   | 5   | 1   | 0  | 0  | 3   | 0  | 0  | 1  | 0-0   | 8   | 0-0   | .182 | .176 | .358 | 1  |
| 2019 Scranton/WB-AAA | .266 | 60  | 241  | 39  | 64  | 17  | 2  | 8  | 32  | 0  | 1  | 3  | 14-0  | 50  | 3-1   | .452 | .313 | .765 | 4  |
| New York-AL          | .250 | 35  | 64   | 12  | 16  | 3   | 0  | 3  | 12  | 1  | 0  | 1  | 3-0   | 15  | 4-0   | .438 | .294 | .732 | 1  |
| 2020 New York-AL     | .167 | 26  | 48   | 8   | 8   | 0   | 0  | 1  | 3   | 0  | 0  | 3  | 1-0   | 19  | 1-0   | .229 | .231 | .460 | 1  |
| 2021 Sacramento-AAA  | .333 | 50  | 210  | 37  | 70  | 14  | 1  | 9  | 40  | 0  | 0  | 3  | 20-0  | 35  | 6-4   | .538 | .399 | .937 | 13 |
| San Francisco        | .273 | 52  | 121  | 19  | 33  | 4   | 0  | 7  | 22  | 0  | 0  | 2  | 9-1   | 23  | 1-0   | .479 | .333 | .812 | 3  |
| Minor Totals         | .286 | 504 | 1983 | 294 | 567 | 102 | 14 | 35 | 223 | 7  | 12 | 33 | 147-2 | 296 | 58-33 | .404 | .343 | .707 | 75 |
| A.L. Totals          | .214 | 61  | 112  | 20  | 24  | 3   | 0  | 4  | 15  | 1  | 0  | 4  | 4-0   | 34  | 5-0   | .348 | .267 | .615 | 2  |
| N.L. Totals          | .273 | 52  | 121  | 19  | 33  | 4   | 0  | 7  | 22  | 0  | 0  | 2  | 9-1   | 23  | 1-0   | .479 | .333 | .812 | 3  |
| M.L. Totals          | .245 | 113 | 233  | 39  | 57  | 7   | 0  | 11 | 37  | 1  | 0  | 6  | 13-1  | 57  | 6-0   | .416 | .302 | .718 | 5  |

<sup>\*</sup>Led League

#### **CAREER FIELDING RECORD**

| M.L. F | ielding | Position  | PCT   | G  | P0 | Α  | E | TC  | DP |  |
|--------|---------|-----------|-------|----|----|----|---|-----|----|--|
|        | Career  | 2nd Base  | .992  | 53 | 62 | 70 | 1 | 133 | 16 |  |
|        | Career  | 3rd Base  | .900  | 10 | 2  | 7  | 1 | 10  | 1  |  |
|        | Career  | Shortstop | .959  | 31 | 21 | 49 | 3 | 73  | 9  |  |
|        | Career  | Outfield  | 1.000 | 9  | 8  | 0  | 0 | 8   | 0  |  |





@Grav Fenter58

@fenter58

**POSITION** 

HEIGHT

WEIGHT

**BATS/THROWS** 

SIGNED THROUGH

2022



200

PRONOUNCED | FEN-tur

FULL NAME | GRAY PRICE FENTER **DOB | JANUARY 25, 1996** 

2022 OPENING DAY AGE 126

BIRTHPLACE | WEST MEMPHIS, AR, USA

M.L. SERVICE | NONE

**OPTIONS USED | 0/3** 

HOW OBTAINED | SIGNED AS A MINOR LEAGUE FREE AGENT ON DECEMBER 3, 2021

PITCH REPERTOIRE | FOUR-SEAM FB, CURVE, SLIDER



Was born in West Memphis, Arkansas, which is the largest city in Crittenden County. It is located directly across the Mississippi River from Memphis, Tennessee.



Attended West Memphis (Ark.) High School where as a senior his fastball touched 97 mph. He was committed to playing at Mississippi State prior to the 2015 draft.



Developed elbow pain after pitching for the GCL Orioles after being drafted in 2015. Underwent Tommy John surgery on April 7, 2016 performed by Dr. James Andrews. He missed the entire 2016 season and returned in 2017.



One of the scouts that signed Fenter out of high school was Nathan Showalter, the son of Mets manager Buck Showalter.

*2019* 

Turned in one of his best pro seasons going 8-2 with a 1.81 ERA in 22 games (17 starts) for Low-A Delmarva. He struck out 123 batters in 94.1 innings while limiting hitters to a .185 average against.



Has fanned 352 batters in 307.1 career minor league innings, a rate of 10.31 strikeouts per 9.0 innings.



Was a part of the 2014 18U USA National Team with current Major Leaguers Kolby Allard (Rangers), Ke'Bryan Hayes (Pirates), Peter Lambert (Rockies) and Nick Madrigal (Cubs). That club won Gold at the COPABE Pan Am "AAA" Championships in Mexico.

#### **2021 SEASON**

- · Reported to Major League Spring Training with the Cubs after being claimed in the Rule 5 draft... appeared in one game before being returned to
- Spent the season at Double-A Bowie where he began the season in the bullpen before moving back to a starter's role.
- Went 3-3 with a 3.66 ERA (21er, 51.2ip) and 56 strikeouts in his 13 starts...was 3-1 with a 9.12 ERA (26er, 25.2ip) and 30 strikeouts in his eight relief
- Had a 10.0 strikeouts per 9.0 innings ratio in 2021.
- Worked at least 2.2 innings in six of his eight relief appearances.

#### FENTER CAREER PITCHING

| Year Club          | W-L   | ERA   | G  | GS | CG-SHO | S۷    | IP         | Н      | R   | ER  | HR | НВ | ВВ  | S0  | WP | AVG. |
|--------------------|-------|-------|----|----|--------|-------|------------|--------|-----|-----|----|----|-----|-----|----|------|
| 2015 GCL Orioles-R | 0-0   | 1.66  | 9  | 8  | 0-0    | 0     | 21.2       | 15     | 6   | 4   | 0  | 1  | 6   | 18  | 0  | .200 |
| 2016               |       |       |    |    | - Did  | Not I | Play: Inju | ıred - |     |     |    |    |     |     |    |      |
| 2017 GCL Orioles-R | 0-1   | 3.45  | 11 | 11 | 0-0    | 0     | 28.2       | 17     | 13  | 11  | 0  | 6  | 10  | 33  | 3  | .172 |
| Aberdeen-A         | 0-0   | 16.20 | 1  | 0  | 0-0    | 0     | 1.2        | 3      | 3   | 3   | 1  | 0  | 0   | 1   | 0  | .375 |
| 2018 Delmarva-A    | 3-3   | 6.75  | 14 | 2  | 0-0    | 0     | 26.2       | 31     | 23  | 20  | 2  | 3  | 13  | 31  | 3  | .292 |
| Aberdeen-A         | 5-3   | 3.95  | 13 | 11 | 1-1    | 0     | 57.0       | 41     | 25  | 25  | 5  | 2  | 25  | 60  | 6  | .200 |
| 2019 Delmarva-A    | 8-2   | 1.81  | 22 | 17 | 0-0    | 0     | 94.1       | 61     | 24  | 19  | 4  | 5  | 43  | 123 | 11 | .185 |
| 2020               |       |       |    |    | -      | Did I | Not Play   | -      |     |     |    |    |     |     |    |      |
| 2021 Bowie-AA      | 6-4   | 5.47  | 21 | 13 | 0-0    | 0     | 77.1       | 71     | 49  | 47  | 12 | 3  | 48  | 86  | 10 | .243 |
| Minor Totals       | 22-13 | 3.78  | 91 | 62 | 1-1    | 0     | 307.1      | 239    | 143 | 129 | 24 | 20 | 145 | 352 | 33 | .215 |

#### **CAREER TRANSACTIONS** <

December 10, 2020.



Selected by Baltimore in the seventh round of the 2015 First-Year Player Draft; signed by Orioles scouts Mike Boulanger and Nathan Showalter. Selected in the Rule 5 Draft by Chicago-NL on



Returned to Baltimore from Chicago-NL on March 12, 2021.



Signed by San Francisco as a minor league free agent on December 3, 2021.







© @catire\_4

POSITION

HEIGHT

WEIGHT

6

6-2

R/R

**BATS/THROWS** 

SIGNED THROUGH 2022

FULL NAME | WILMER ALEJANDRO FLORES

**DOB | AUGUST 6, 1991** 

2022 OPENING DAY AGE | 30

BIRTHPLACE | VALENCIA, CARABOBO, VENEZUELA

M.L. SERVICE | 8 YEARS, 3 DAYS OPTIONS USED | 3/3

HOW OBTAINED I SIGNED TO A TWO-YEAR CONTRACT WITH A TEAM OPTION FOR 2022 ON FEBRUARY 12, 2020



### WILMERRRRR!

Grew up in a family of eight that included three brothers and two sisters. Of the five men in the family, four have the name Wilmer. His brother, Wilmer De Jesus Flores, is a starting pitcher in the Tigers organization and finished last season a Low-A Lakeland.

## .798

Flores' OPS in his two seasons with San Francisco. In 194 games he has 27 doubles, two triples, 30 homers and 85 RBI.

# **ELEVEN**

His 11 game winning RBI since joinig SF in 2020 are third-most on the team behind Crawford (13) and Wade Jr. (13).

### **ICEMAN**

Flores' 10 walk-off RBI since 2014 are tied for most in the Majors with Bryce Harper. However, all 10 of those came as a member of the Mets and he hasn't had a walk-off RBI since 2018. He also has four career walk-off HRs (all with NYM).

Made his Major League debut on his birthday (August 6, 2013). Was also signed by the Mets on his birthday in 2007 as a 16-year-old.





Received the Thurman Munson Award on February 7, 2017, given annually to New York City athletes for their work both on and off the field.



During his Major League career, Flores has played all over the diamond, logging 209 career games at 2nd base, 204 at 3rd base, 203 at 1st base and 162 at shortstop.



6, 7/3/16 vs. CHC (w/NYM)

#### MLB DEBUT

DOUBLES

August 6, 2013 vs. COL (w/NYM)

3 (7x), last: 6/20/21 vs. PHI (w/SF)

2 (7x), last: 4/1/21 at SEA (w/SF)

1 (4x), last: 6/3/21 vs. CHC (w/SF)

2 (6x), last: 6/20/21 vs. PHI (w/SF)

### CAREER HIGHS AND STREAKS

RBI 6 (2x), last: 9/16/14 vs. MIA (w/NYM)

#### WALKS

3, 7/10/21 vs. WAS (w/SF)

#### STRIKEOUTS

FIRST MLB HIT

4, 5/1/15 vs. WAS (w/NYM)

#### STOLEN BASES

1 (5x), last: 5/10/21 vs. TEX (w/SF)

#### HITTING STREAK

11 games, 6/22-7/4/18 (w/NYM)

#### FIRST MLB HOME RUN

Aug.~7, 2013~vs.~COL~(w/NYM)~(single)~~August~11, 2013~at~ARI~(w/NYM)

#### ON-BASE STREAK

18 games, 6/15-7/4/18 (w/NYM)

#### **GAME-ENDING HITS**

7, last: 7/9/18 vs. PHI (1) (HR, Bot. 10) (w/NYM)

#### WALK-OFF RBI

10, last: 7/9/18 vs. PHI (1) (HR, Bot. 10) (w/NYM)

#### **HOME RUN LOG**

HOME RUNS

#### **MULTI-HOMER GAMES (6)**

9/16/14 vs. MIA (w/NYM) 8/24/15 at PHI (w/NYM) 7/3/16 vs. CHC (w/NYM) 7/6/16 vs. MIA (w/NYM) 8/16/19 vs. SF (w/ARI) 6/20/21 vs. PHI (w/SF)

#### THREE-HOMER GAMES (0)

None

#### **GRAND SLAMS (4)**

6/2/14 at PHI (off Phillippe Aumont) (w/NYM) 5/16/15 vs. MIL (off Matt Garza) (w/NYM) 8/26/16 vs. PHI (off Adam Morgan) (w/NYM) 9/2/17 at HOU (off Will Harris) (1) (w/NYM)

#### PINCH-HIT (7)

9/7/16 at CIN (off Wandy Peralta) (w/NYM) 5/15/17 at ARI (off Silvino Bracho) (w/NYM) 7/20/17 vs. STL (off Brett Cecil) (w/NYM) 6/25/18 vs. PIT (off Tyler Glasnow) (w/NYM) 7/9/18 vs. PHI (off Victor Arano) (1) (w/NYM)

#### PINCH-HIT (CONTINUED)

4/20/21 at PHI (off Connor Brogdon) (w/SF) 6/16/21 vs. ARI (off Ryan Buchter) (w/SF)

#### INSIDE-THE-PARK (0)

None

#### **GAME ENDING (4)**

7/31/15 vs. WAS (off Felipe Vazquez) (w/NYM) 7/22/17 vs. OAK (off Simon Castro) (w/NYM) 4/15/18 vs. MIL (off Matt Albers) (w/NYM) 7/9/18 vs. PHI (off Victor Arano) (1) (w/NYM)

#### LEADOFF (0)

None

#### **EXTRA-INNING (3)**

7/31/15 vs. WAS (12th off Felipe Vazquez) (w/NYM) 7/9/18 vs. PHI (10th off Victor Arano) (1) (w/NYM) 8/16/19 vs. SF (10th off Will Smith) (w/ARI)



Signed by New York-NL as a non-drafted free agent on August 6, 2007; signed by Mets' Sandy Johnson, Ismael Cruz and Robert Alfonzo.

Placed on the 10-day injured list from May 11-May 29, 2016 (mild left hamstring strain).

Placed on the 10-day injured list from April 21-May 3, 2017 (right knee infection).

Placed on the 10-day injured list from May 28-June 15, 2018 (sore lower back).



Signed by Arizona as a free agent on January 21, 2019.

Placed on the 10-day injured list from May 20-July 18, 2019 (right foot contusion).

Signed by San Francisco as a free agent on February 12, 2020.

Placed on the 10-day injured list from May 19-29, 2021 (right hamstring strain).

Placed on the 10-day injured list from September 2-12, 2021 (left hamstring strain).

# LONGEST HR DISTANCE

Flores' 429' home run off Arizona's Merrill Kelly at Chase Field on July 1, 2021 is his longest home run in the Statcast era (since 2015).

# 110.0 MPH | 107.8 N HARDEST BATTED BALL

Flores' 110.0 mph out off Milwaukee's Matt Garza on May 16, 2015 is his hardest hit ball in the Statcast era (since 2015)...his hardest hit is a single at 108.1 mph off Philly's Mark Leiter Jr. on August 10, 2017.

# HARDEST HIT HOME RUN

His 107.8 mph homer off San Diego's Chris Paddack on September 25. 2020 is his hardest-hit homer in the Statcast era (since 2015).

# THEY WERE ON A BREAK

His favorite TV show is Friends and has used the show's theme song "I'll Be There For You" as his at-bat music. One of the ways he improved his English was by watching all 236 episodes.

Has admitted to being on "Team Ross" and that he believes Ross and Rachel were on a break.

Has custom Friends cleats that he wears during games (pictured to the right) that have custom phrases from the show.





Loves pizza and has it on Sundays. Some of his favorite toppings are pepperoni, cheese, ham, corn (which he admits they don't put on pizza much in the US) and anchovies. Has to have his pizza with a Coca-Cola.



His favorite home-cooked meal (and his favorite food overall) is pasticho, which he describes is like lasagna but a little different.

### 2021 SEASON

- · Appeared in a career-best 139 games for SF while matching his career-high in homers (18) from 2017 with NYM...was his sixth year with double-digit HRs.
- Was one of the toughest players in the league to strike out, only striking out once every 7.79 PAs...was thirdbest ratio in the NL (min. 400 PA) behind PIT's Keivn Newman (13.51) and PIT/SD's Adam Frazier (9.26).
- 15 of his 18 homers came from June 16 through the end of the year...averaged a homer every 16.13 at-bats in that stretch.
- · Hit .309 with four doubles, four homers, 14 RBI and a .842 OPS over his final 36 games of the regular season.
- Went 14-for-41 with three doubles, two homers, five RBI and a .947 OPS vs. the Dodgers (11 games).
- Made 91 starts (51 at 3B, 22 at 2B, 21 at 1B, & two at
- His 139 games played were tied for most on the team with OF Mike Yastrzemski.

#### Postseason

· Went just 1-for-12 (.083) in four NLDS games.

#### **FLORES CAREER BATTING**

| Year | Club          | AVG  | G   | AB   | R   | Н   | 2B  | 3B | HR  | RBI | SH | SF | HP | BB-I   | S0  | SB-CS | SLG   | OBP  | OPS   | Ε   |
|------|---------------|------|-----|------|-----|-----|-----|----|-----|-----|----|----|----|--------|-----|-------|-------|------|-------|-----|
| 2008 | Kingsport-R   | .310 | 59  | 245  | 36  | 76  | 12  | 4  | 8   | 41  | 1  | 2  | 5  | 12-2   | 28  | 2-1   | .490  | .352 | .842  | 19  |
|      | Savannah-A    | .400 | 1   | 5    | 1   | 2   | 0   | 0  | 0   | 0   | 0  | 0  | 0  | 0-0    | 2   | 0-0   | .400  | .400 | .800  | 0   |
|      | Brooklyn-A    | .267 | 8   | 30   | 3   | 8   | 1   | 0  | 0   | 1   | 1  | 0  | 0  | 1-0    | 7   | 0-0   | .300  | .290 | .590  | 2   |
| 2009 | Savannah-A    | .264 | 125 | 488  | 44  | 129 | 20  | 2  | 3   | 36  | 3  | 6  | 9  | 22-1   | 72  | 3-3   | .332  | .305 | .637  | 13  |
| 2010 | Savannah-R    | .278 | 66  | 277  | 30  | 77  | 18  | 2  | 7   | 44  | 0  | 2  | 5  | 23-6   | 37  | 2-1   | .433  | .342 | .775  | 12  |
|      | St. Lucie-A   | .300 | 67  | 277  | 32  | 83  | 18  | 1  | 4   | 40  | 0  | 2  | 2  | 9-0    | 40  | 2-4   | .415  | .324 | .739  | 14  |
| 2011 | St. Lucie-A   | .269 | 133 | 516  | 52  | 139 | 26  | 2  | 9   | 81  | 2  | 8  | 6  | 27-3   | 68  | 2-2   | .380  | .309 | .689  | 20  |
| 2012 | St. Lucie-A   | .289 | 64  | 242  | 31  | 70  | 12  | 0  | 10  | 42  | 1  | 8  | 3  | 18-2   | 30  | 3-2   | .463  | .336 | .799  | 8   |
|      | Binghamton-AA | .311 | 66  | 251  | 37  | 78  | 18  | 2  | 8   | 33  | 1  | 2  | 1  | 20-0   | 30  | 0-0   | .494  | .361 | .855  | 4   |
| 2013 | Las Vegas-AAA | .321 | 107 | 424  | 69  | 136 | 36  | 4  | 15  | 86  | 3  | 8  | 3  | 25-2   | 63  | 1-3   | .531  | .357 | .887  | 11  |
|      | New York-NL   | .211 | 27  | 95   | 8   | 20  | 5   | 0  | 1   | 13  | 0  | 1  | 0  | 5-0    | 23  | 0-0   | .295  | .248 | .543  | 2   |
| 2014 | New York-NL   | .251 | 78  | 259  | 28  | 65  | 13  | 1  | 6   | 29  | 1  | 1  | 1  | 12-2   | 31  | 1-0   | .378  | .286 | .664  | 5   |
|      | Las Vegas-AAA | .323 | 55  | 220  | 43  | 71  | 11  | 2  | 13  | 57  | 1  | 3  | 1  | 16-1   | 39  | 0-2   | .568  | .367 | .935  | 12  |
| 2015 | New York-NL   | .263 | 137 | 483  | 55  | 127 | 22  | 0  | 16  | 59  | 2  | 2  | 4  | 19-2   | 63  | 0-1   | .408  | .295 | .703  | 14  |
| 2016 | New York-NL   | .267 | 103 | 307  | 38  | 82  | 14  | 0  | 16  | 49  | 0  | 3  | 2  | 23-0   | 48  | 1-1   | .469  | .319 | .788  | 10  |
|      | Binghamton-AA | .235 | 5   | 17   | 1   | 4   | 0   | 0  | 0   | 1   | 0  | 1  | 0  | 1-0    | 2   | 0-0   | .235  | .263 | .498  | 1   |
| 2017 | New York-NL   | .271 | 110 | 336  | 42  | 91  | 17  | 1  | 18  | 52  | 0  | 6  | 3  | 17-1   | 54  | 1-1   | .488  | .307 | .795  | 9   |
|      | St. Lucie-A   | .375 | 2   | 8    | 4   | 3   | 1   | 0  | 1   | 2   | 0  | 0  | 1  | 0-0    | 2   | 0-0   | .875  | .444 | 1.319 | 0   |
|      | Las Vegas-AAA | .500 | 1   | 4    | 1   | 2   | 1   | 0  | 0   | 1   | 0  | 0  | 0  | 0-0    | 0   | 0-0   | .750  | .500 | 1.250 | 0   |
| 2018 | New York-NL   | .267 | 126 | 386  | 43  | 103 | 25  | 0  | 11  | 51  | 0  | 9  | 5  | 29-1   | 42  | 0-0   | .417  | .319 | .736  | 6   |
|      | St. Lucie-A   | .545 | 3   | 11   | 1   | 6   | 2   | 0  | 1   | 4   | 0  | 0  | 0  | 0-0    | 0   | 0-0   | 1.000 | .545 | 1.545 | 0   |
| 2019 | Arizona       | .317 | 89  | 265  | 31  | 84  | 18  | 0  | 9   | 37  | 0  | 1  | 4  | 15-0   | 31  | 0-0   | .487  | .361 | .848  | 0   |
|      | AZL D'Backs-R | .538 | 4   | 13   | 5   | 7   | 4   | 0  | 0   | 1   | 0  | 0  | 0  | 1-0    | 1   | 0-1   | .846  | .571 | 1.417 | 0   |
|      | Reno-AAA      | .444 | 2   | 9    | 2   | 4   | 0   | 0  | 0   | 4   | 0  | 0  | 0  | 1-0    | 1   | 0-0   | .444  | .500 | .944  | 1   |
| 2020 | San Francisco | .268 | 55  | 198  | 30  | 53  | 11  | 1  | 12  | 32  | 0  | 1  | 1  | 13-1   | 36  | 1-0   | .515  | .315 | .830  | 3   |
| 2021 | San Francisco | .262 | 139 | 389  | 57  | 102 | 16  | 1  | 18  | 53  | 0  | 3  | 3  | 41-0   | 56  | 1-0   | .447  | .335 | .782  | 10  |
| Mino | r Totals      | .295 | 768 | 3037 | 392 | 895 | 180 | 19 | 79  | 474 | 13 | 42 | 36 | 176-17 | 422 | 15-19 | .445  | .336 | .781  | 117 |
| M.L. | Totals        | .267 | 864 | 2718 | 332 | 727 | 141 | 4  | 107 | 375 | 3  | 27 | 23 | 174-7  | 384 | 5-3   | .440  | .314 | .754  | 65  |

\*Led League

#### **CAREER FIELDING RECORD**

| M.L. Fi | elding | Position  | PCT  | G   | P0   | Α   | E  | TC   | DP  |  |
|---------|--------|-----------|------|-----|------|-----|----|------|-----|--|
|         | Career | 1st Base  | .994 | 203 | 1156 | 77  | 7  | 1240 | 107 |  |
|         | Career | 2nd Base  | .984 | 209 | 282  | 413 | 11 | 706  | 97  |  |
|         | Career | 3rd Base  | .935 | 204 | 103  | 298 | 28 | 429  | 28  |  |
|         | Career | Shortstop | .969 | 162 | 182  | 410 | 19 | 611  | 96  |  |

#### **DIVISION SERIES RECORD**

| Year Club, Opp   | AVG  | G | AB | R | Н | 2B | 3B | HR | RBI | SH | SF | HP | BB-I | S0 | SB-CS | SLG  | OBP  | OPS  | Ε |
|------------------|------|---|----|---|---|----|----|----|-----|----|----|----|------|----|-------|------|------|------|---|
| 2015 NYM vs. LAD | .300 | 4 | 10 | 2 | 3 | 1  | 0  | 0  | 0   | 0  | 0  | 0  | 2-1  | 4  | 0-0   | .400 | .417 | .817 | 1 |
| 2021 SF vs. LAD  | .083 | 4 | 12 | 1 | 1 | 0  | 0  | 0  | 0   | 0  | 0  | 0  | 1-0  | 2  | 0-0   | .083 | .154 | .237 | 0 |
| DS Totals        | .182 | 8 | 22 | 3 | 4 | 1  | 0  | 0  | 0   | 0  | 0  | 0  | 3-1  | 6  | 0-0   | .227 | .280 | .507 | 1 |

#### **CHAMPIONSHIP SERIES RECORD**

| Year Club, Opp   | AVG  | G | AB | R | Н | 2B | 3B | HR | RBI | SH | SF | HP | BB-I | S0 | SB-CS | SLG  | OBP  | OPS  | Е |
|------------------|------|---|----|---|---|----|----|----|-----|----|----|----|------|----|-------|------|------|------|---|
| 2015 NYM vs. CHC | .286 | 4 | 14 | 0 | 4 | 1  | 1  | 0  | 0   | 0  | 0  | 0  | 1-0  | 2  | 1-0   | .500 | .333 | .833 | 0 |

#### **WORLD SERIES RECORD**

| Year Club, Opp  | AVG  | G | AB | R | Н | 2B | 3B | HR | RBI | SH | SF | HP | BB-I | S0 | SB-CS | SLG  | OBP  | OPS  | Ε |
|-----------------|------|---|----|---|---|----|----|----|-----|----|----|----|------|----|-------|------|------|------|---|
| 2015 NYM vs. KC | .059 | 5 | 17 | 2 | 1 | 0  | 0  | 0  | 0   | 1  | 0  | 1  | 2-1  | 3  | 0-0   | .059 | .200 | .259 | 0 |

# QUIMEDES**GAMBOA** #82

@ArquimedesGamb8 O None

**POSITION** 

**HEIGHT** 

WEIGHT

**BATS/THROWS** 

SIGNED THROUGH

192

2022

FULL NAME | ARQUIMEDES JOSÉ GAMBOA PRONOUNCED | ar-kim-ee-deez DOB | SEPTEMBER 23, 1997 2022 OPENING DAY AGE | 24

BIRTHPLACE | GÜIRIA, SUCRE, VENEZUELA

M.L. SERVICE | NONE

**OPTIONS USED 11/3** 

HOW OBTAINED I SIGNED AS A MINOR LEAGUE FREE AGENT ON DECEMBER 1, 2021



NON-ROSTER INVITE

MINOR LEAGUE ACCOLADES

#### ▶ 2018 FSL MID-SEASON ALL-STAR (CLEARWATER)



Born in Güiria, Venezuela, which is capital city of the Valdez municipality in the Sucre state. It's an important harbor and the only one open on the Atlantic Ocean rather than the Caribbean Sea.



Was a member of the Phillies Top-30 prospects according to Baseball America in 2018 (#20) and 2019 (#26).



Originally signed by the Phillies as an 18-year-old on July 17, 2014.

Spent the entire season with High-A Clearwater where he led all qualifying shortstops with a .971 fielding percentage. Was named an Mid-Season All-Star and started the All-Star Game at shortstop



Played for Scottsdale in the Arizona Fall League following the 2018 season. Batted .186 with a .319 OBP in 20 games for the Scorpions.



Added to Philadelphia's 40-man roster following the 2018 season and took part in Major League Spring Training from 2019-2020.



Rated as the Best Defensive Infielder in the Phillies system by Baseball America following 2019.

Was 4-for-14 with a .921 OPS in 12 Spring Training games for the Phillies in 2020 before the shutdown. Did not log an at-bat in 2020, however, and was outrighted on July 28.

### 2021 SEASON

- Set offensive career bests in doubles (15), home runs (10) and OPS (.723) this season...tied his career best in runs scored (49)
- · Opened the year in Double-A after not playing during 2020...batted .291 from June 27-August 5 with the Fightins to earn his first promotion to Triple-A.
- Hit .234 with Length Valley in 36 games after his promotion
- Saw time defensively at shortstop, second base, third base and centerfield.

#### **GAMBOA CAREER BATTING**

| Year Club           | AVG  | G   | AB   | R   | Н   | 2B | 3B | HR    | RBI   | SH    | SF | HP | BB-I  | S0  | SB-CS | SLG  | OBP  | OPS  | Ε  |
|---------------------|------|-----|------|-----|-----|----|----|-------|-------|-------|----|----|-------|-----|-------|------|------|------|----|
| 2015 GCL Phillies-R | .189 | 50  | 190  | 23  | 36  | 7  | 3  | 0     | 16    | 0     | 0  | 1  | 15-1  | 50  | 8-2   | .258 | .252 | .510 | 9  |
| 2016 Williamsport-A | .200 | 35  | 130  | 15  | 26  | 6  | 0  | 2     | 15    | 5     | 2  | 1  | 9-0   | 28  | 5-1   | .292 | .254 | .546 | 16 |
| 2017 Lakewood-A     | .261 | 79  | 307  | 44  | 80  | 12 | 3  | 6     | 29    | 5     | 5  | 0  | 33-0  | 52  | 8-0   | .378 | .328 | .705 | 14 |
| 2018 Clearwater-A   | .214 | 114 | 434  | 49  | 93  | 14 | 4  | 2     | 37    | 3     | 3  | 4  | 53-0  | 111 | 6-4   | .279 | .304 | .582 | 12 |
| 2019 Reading-AA     | .188 | 113 | 356  | 35  | 67  | 10 | 5  | 3     | 28    | 4     | 1  | 1  | 59-0  | 112 | 21-8  | .270 | .305 | .575 | 9  |
| 2020                |      |     |      |     |     |    |    | - Did | Not P | lay - |    |    |       |     |       |      |      |      |    |
| 2021 Reading-AA     | .230 | 68  | 230  | 33  | 53  | 12 | 0  | 8     | 26    | 0     | 1  | 0  | 40-0  | 69  | 6-0   | .387 | .343 | .730 | 6  |
| Lehigh Valley-AAA   | .234 | 36  | 94   | 16  | 22  | 3  | 1  | 2     | 9     | 0     | 0  | 1  | 16-0  | 24  | 4-1   | .351 | .351 | .702 | 5  |
| Minor Totals        | .217 | 495 | 1741 | 215 | 377 | 64 | 16 | 23    | 160   | 17    | 12 | 8  | 225-1 | 446 | 58-16 | .311 | .307 | .618 | 71 |

<sup>\*</sup>Led League

#### **CAREER TRANSACTIONS**





Signed by San Francisco as a minor league free agent on December 1, 2021.





#### MLB DEBUT

April 14, 2017 vs. NYM (w/MIA)

#### FIRST MLB HIT (AS A BATTER)

None

#### **CAREER HIGHS AND STREAKS**

#### INNINGS PITCHED (STARTER)

6.0 (4x), last: 5/12/18 vs. ATL (w/MIA)

#### **INNINGS PITCHED (RELIEF)**

6.0, 3/30/18 vs. CHC (w/MIA)

#### MOST STRIKEOUTS

7, 4/23/18 at LAD (w/MIA)

#### HITS ALLOWED

7.5/12/18 vs. ATL (w/MIA)

#### RUNS ALLOWED

FIRST MLB WIN

August 24, 2017 at PHI (w/MIA)

7.5/7/18 at CHC (w/MIA)

#### WALKS

5, 4/17/18 at NYY (w/MIA)

#### **HOME RUNS ALLOWED**

3 (2x), last: 5/12/18 vs. ATL (w/MIA)

#### SCORELESS INNINGS STREAK

20.0.6/14-8/1/19 (w/MIA)

#### 10+ STRIKEOUT GMS

FIRST MLB SAVE

May 28, 2021 at LAD (w/SF)

None

#### WINNING STREAK

3 games (2x), last: 8/7/21-present

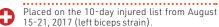
#### LOSING STREAK

2 games (3x), last: 4/17-6/19/21

#### **CAREER TRANSACTIONS**



Signed by Miami in as a non-drafted free agent on August 13, 2010; signed by Albert Gonzalez and Sandy Nin.







Claimed off waivers by San Francisco from Miami on February 10, 2020.



Placed on the 60-day injured list from July 8-August 9, 2020 (medical reasons).



Placed on the 10-day injured list from April 24-May 7, 2021 (left groin strain).



His youngest sister, Genesis Mabel, drowned at the age of three and a half. It was in that moment that García decided to excel so he could take care of his family and honor Genesis. After signing with Miami, the first thing he did was buy his family a house.

Created the Genesis Mercedes Foundation in his sister's memory. The foundation supports poor families in Pedro Brand and provides school supplies and sports equipment to children in the area.



Favorite thing to do on an off day: Spending time with family. Named his daughter Genesis Mabel in honor of his sister.



Grew up in a military household. His father is a colonel in the Dominican Army, his uncle and brother work in military intelligence and his mom works at the base post office.



What song always gets him out on the dance floor: Bachata. Also likes salsa and reggaeton.



Phone apps he uses the most: Instagram and whatsapp.



Would have liked to be an engineer to build buildings if he didn't play baseball.

#### *2021 SEASON*

- Established career bests in wins (6), ERA (2.62), innings (68.2) and strikeouts (68) in his second season with SF...his 58 appearances were the second-highest total of his career behind 68 with MIA in 2017.
- Was one of six SF relievers with at least 50g and a sub-3.00 ERA.
- Posted a 1.69 ERA (9er, 48.0ip) in 40 games from May 1-August 31 with 49 strikeouts and just eight walks... had a 3.14 ERA (5er, 14.1ip) from September 1 through the end of the season.
- Limited LHB to a .173 clip (18x104).

- Recorded at least four outs on 20 different appearances in 2021.
- Stranded 16-of-28 inherited runners this season (57.1%).

#### **POSTSEASON**

- Was on his first career postseason roster.
- Made two appearances, allowing two runs on two hits with a home run and a strikeout in 1.1 innings... stranded three of four inherited runners.

#### **GARCÍA CAREER PITCHING**

| Year Club            | W-L   | ERA  | G   | GS | CG-SHO | S۷ | IP    | Н   | R   | ER  | HR | НВ | BB  | S0  | WP | AVG. |
|----------------------|-------|------|-----|----|--------|----|-------|-----|-----|-----|----|----|-----|-----|----|------|
| 2011 DSL Marlins-R   | 5-5   | 3.29 | 14  | 8  | 0-0    | 1  | 52.0  | 47  | 22  | 19  | 3  | 3  | 12  | 46  | 9  | .241 |
| 2012 GCL Marlins-R   | 1-3   | 3.60 | 12  | 4  | 0-0    | 0  | 40.0  | 38  | 32  | 16  | 2  | 6  | 14  | 32  | 2  | .242 |
| 2013 Batavia-A       | 2-3   | 3.10 | 15  | 15 | 0-0    | 0  | 69.2  | 58  | 31  | 24  | 7  | 2  | 18  | 74  | 4  | .221 |
| 2014 Greensboro-A    | 10-5  | 4.38 | 25  | 25 | 0-0    | 0  | 133.2 | 152 | 78  | 65  | 13 | 5  | 21  | 111 | 8  | .286 |
| 2015 Jupiter-A       | 3-5   | 3.06 | 18  | 18 | 1-1    | 0  | 97.0  | 96  | 40  | 33  | 4  | 2  | 23  | 69  | 4  | .257 |
| Jacksonville-AA      | 1-3   | 4.91 | 7   | 7  | 0-0    | 0  | 36.2  | 38  | 24  | 20  | 4  | 0  | 17  | 35  | 2  | .273 |
| 2016 Jacksonville-AA | 1-3   | 4.54 | 9   | 9  | 0-0    | 0  | 39.2  | 38  | 22  | 20  | 4  | 2  | 11  | 27  | 2  | .253 |
| GCL Marlins-R        | 0-0   | 0.00 | 3   | 3  | 0-0    | 0  | 4.0   | 1   | 0   | 0   | 0  | 0  | 0   | 6   | 0  | .077 |
| Jupiter-A            | 0-0   | 1.29 | 5   | 0  | 0-0    | 0  | 7.0   | 4   | 1   | 1   | 1  | 0  | 1   | 5   | 1  | .154 |
| 2017 Jacksonville-AA | 0-0   | 0.00 | 3   | 0  | 0-0    | 0  | 4.0   | 3   | 0   | 0   | 0  | 0  | 3   | 2   | 0  | .231 |
| Miami                | 1-2   | 4.73 | 68  | 0  | 0-0    | 0  | 53.1  | 47  | 29  | 28  | 6  | 4  | 17  | 42  | 5  | .235 |
| 2018 New Orleans-AAA | 2-2   | 4.81 | 10  | 9  | 0-0    | 0  | 48.2  | 57  | 31  | 26  | 5  | 2  | 14  | 33  | 4  | .291 |
| Miami                | 3-3   | 4.91 | 29  | 7  | 0-0    | 0  | 66.0  | 59  | 37  | 36  | 16 | 0  | 28  | 40  | 0  | .239 |
| 2019 New Orleans-AAA | 2-0   | 1.93 | 7   | 0  | 0-0    | 0  | 9.1   | 6   | 2   | 2   | 1  | 0  | 4   | 11  | 0  | .188 |
| Miami                | 4-2   | 3.02 | 53  | 0  | 0-0    | 0  | 50.2  | 40  | 17  | 17  | 4  | 2  | 16  | 39  | 4  | .216 |
| 2020 San Francisco   | 2-1   | 0.49 | 19  | 0  | 0-0    | 0  | 18.1  | 11  | 6   | 1   | 0  | 2  | 7   | 14  | 0  | .180 |
| 2021 San Francisco   | 6-3   | 2.62 | 58  | 0  | 0-0    | 1  | 68.2  | 48  | 26  | 20  | 9  | 2  | 18  | 68  | 2  | .196 |
| Minor Totals         | 27-29 | 3.76 | 128 | 98 | 1-1    | 1  | 541.2 | 538 | 283 | 226 | 44 | 22 | 138 | 451 | 36 | .258 |
| M.L Totals           | 16-11 | 3.57 | 227 | 7  | 0-0    | 1  | 257.0 | 205 | 115 | 102 | 35 | 10 | 86  | 203 | 11 | .219 |

<sup>\*</sup>Led League

#### **GARCÍA'S M.L. BATTING**

| M.L Batting | AVG G    | AB | R | Н | 2B 3 | BB HR | RBI | SH SF | HP | BB-I | S0 | SB-CS | SLG  | OBP  | OPS  | Ε |
|-------------|----------|----|---|---|------|-------|-----|-------|----|------|----|-------|------|------|------|---|
| Career      | .000 227 | 12 | 0 | 0 | 0    | 0 0   | 0   | 1 0   | 0  | 1-0  | 10 | 0-0   | .000 | .077 | .077 | 2 |

LAST HOME RUN: None

#### **CAREER FIELDING RECORD**

| M.L. Fie | elding | Position | PCT  | G   | PO | Α  | E | TC | DP |  |
|----------|--------|----------|------|-----|----|----|---|----|----|--|
|          | Career | Pitcher  | .953 | 227 | 9  | 32 | 2 | 43 | 0  |  |

#### **DIVISION SERIES RECORD**

| Year Club, Opp. | W-L | ERA  | G | GS ( | CG-SHO | SV | IP  | Н | R | ER | HR | НВ | BB | S0 | WP | AVG  |
|-----------------|-----|------|---|------|--------|----|-----|---|---|----|----|----|----|----|----|------|
| 2021 SF vs. LAD | 0-0 | 6.75 | 2 | 0    | 0-0    | 0  | 1.1 | 2 | 2 | 1  | 1  | 0  | 1  | 1  | 0  | .286 |





O None @sfgiants geno



**POSITION** 

**HEIGHT** 

WEIGHT

**BATS/THROWS** 

SIGNED THROUGH

2022

FULL NAME | RICARDO ENRIQUE GENOVÉS PRONOUNCED | hen-oh-vez DOB | MAY 14, 1999 2022 OPENING DAY AGE | 22

BIRTHPLACE | CARACAS, CAPITAL DISTRICT, VENEZUELA

M.L. SERVICE | NONE **OPTIONS USED | 0/3** 

HOW OBTAINED | SIGNED AS A NON-DRAFTED FREE AGENT ON JULY 2, 2015



MINOR LEAGUE ACCOLADES

NON-ROSTER INVITE

#### > 2019 SAL MID-SEASON ALL-STAR (AUGUSTA)

NWL PLAYER OF THE WEEK (6/30/19 W/SALEM-KEIZER)



Caracas is the largest city in Venezuela and is considered one of the most important cultural, tourist, industrial and economic centres of Latin America.



His brother, Ernesto, played six seasons in the minor leagues in the Astros organization from 2008-13.



The Giants signed Genovés out of Venezuela in 2015. He played in the Arizona Fall League in 2019 as a replacement for Joey Bart after Bart sustained a thumb injury.



In 2019 he hit .265/.335/.469 in 51 games for Salem-Keizer and Class A Augusta while throwing out 40% of would-be basestealers.



Will be participating in his third Major Legaue Spring Training. Has been a non-roster invitee in each of the last two years (2020 and 2021).



Enters the 2022 campaign as the Giants' 24thbest prospect according to Baseball America. MLB.com ranks Genovés as the 27th-best Giants' prospect entering 2022.

### **2021 SEASON**

- Played at three different levels in 2021, spending a majority of the season with High-A Eugene.
- · Opened the year in Low-A San Jose and hit .338 with six homers and a .992 OPS in 38 games.
- Promoted to Eugene on June 26 and served as the Ems primary catcher...also saw a few games of action at first base.
- Hit .191 with a .670 OPS in his first 29 games with Eugene...batted .236 with a .647 OPS over his final 36 games with the Emeralds.
- Promoted to Triple-A Sacramento for the final week of the season and went 10-for-22 (.455) with three doubles, one homer and three RBI.
- Played for the Tiburones de la Guaira in the Venezuelan Winter League following the season and posted an .817 OPS with two doubles, four homers and 14 RBI in 21 games.

#### **GENOVÉS CAREER BATTING**

| Year Club           | AVG  | G   | AB   | R   | Н   | 2B | 3B | HR    | RBI   | SH    | SF | HP | BB-I  | S0  | SB-CS | SLG  | OBP  | OPS   | E  |
|---------------------|------|-----|------|-----|-----|----|----|-------|-------|-------|----|----|-------|-----|-------|------|------|-------|----|
| 2016 DSL Giants-R   | .256 | 59  | 207  | 24  | 53  | 13 | 0  | 1     | 18    | 1     | 0  | 5  | 22-1  | 34  | 0-0   | .333 | .342 | .675  | 7  |
| 2017 AZL Giants-R   | .252 | 39  | 135  | 20  | 34  | 6  | 1  | 2     | 19    | 0     | 0  | 3  | 12-0  | 28  | 0-1   | .356 | .327 | .683  | 5  |
| 2018 Salem-Keizer-A | .243 | 50  | 177  | 22  | 43  | 9  | 0  | 1     | 13    | 1     | 1  | 9  | 14-0  | 39  | 0-0   | .311 | .328 | .639  | 8  |
| 2019 Salem-Keizer-A | .252 | 32  | 131  | 19  | 33  | 7  | 1  | 7     | 31    | 0     | 1  | 3  | 11-0  | 24  | 1-0   | .481 | .322 | .803  | 1  |
| Augusta-A           | .292 | 19  | 65   | 9   | 19  | 4  | 0  | 2     | 14    | 0     | 0  | 1  | 6-0   | 17  | 0-0   | .446 | .361 | .807  | 2  |
| 2020                |      |     |      |     |     |    |    | - Did | Not P | lay - |    |    |       |     |       |      |      |       |    |
| 2021 San Jose-A     | .338 | 38  | 136  | 30  | 46  | 11 | 0  | 6     | 24    | 0     | 0  | 3  | 22-0  | 29  | 0-0   | .551 | .441 | .992  | 3  |
| Eugene-A            | .217 | 65  | 217  | 33  | 47  | 11 | 0  | 7     | 26    | 0     | 3  | 3  | 22-0  | 73  | 0-0   | .364 | .294 | .658  | 6  |
| Sacramento-AAA      | .455 | 6   | 22   | 4   | 10  | 3  | 0  | 1     | 3     | 0     | 0  | 0  | 1-0   | 6   | 0-1   | .727 | .478 | 1.205 | 0  |
| Minor Totals        | .261 | 308 | 1090 | 161 | 285 | 64 | 2  | 27    | 148   | 2     | 5  | 27 | 110-1 | 250 | 1-2   | .398 | .343 | .741  | 32 |

<sup>\*</sup>Led League

#### Career transactions <



Signed by San Francisco as a non-drafted free agent on July 2, 2015; signed by Jonathan Arraiz.



@Luis5Gonzalez

(in the control of th



HEIGHT **POSITION** 

WEIGHT

**BATS/THROWS** 

SIGNED THROUGH

6-1 185

2022

FULL NAME | LUIS FERNANDO GONZÁLEZ

DOB | SEPTEMBER 10, 1995

2022 OPENING DAY AGE | 26

BIRTHPLACE | HERMOSILLO, SONORA, MÉXICO

M.L. SERVICE | 94 DAYS

**OPTIONS USED 12/3** 

HOW OBTAINED I SIGNED AS A MINOR LEAGUE FREE AGENT ON MARCH 14, 2022



**CAREER MILESTONES** 

MLB DEBUT

FIRST MLB HIT

June 23, 2021 at PIT (w/CHW)

FIRST MLB HOME RUN

None

MINOR LEAGUE ACCOLADES

▶ 2018 SAL MID-SEASON ALL-STAR (KANNAPOLIS) ▶ 2018 MILB.COM ORGANIZATION ALL-STAR (CHICAGO-AL)

August 18, 2020 vs. DET (w/CHW)

► CAR PLAYER OF THE WEEK (8/12/18 W/WINSTON-SALEM) ► SOU PLAYER OF THE WEEK (8/4/19 W/BIRMINGHAM)



Was born in Hermosillo, Sonora, México, which is home to the Naranjeros de Hermosillo, a team in the Mexican Pacific League. They last won a Caribbean Series title in 2014.



Entered the 2021 campaign as the White Sox ninth-best prospect according to Baseball America and 14th-best by MLB.com.



Claimed off waviers by the Giants from the White Sox on August 11, 2021. González was non-tendered in December before re-signing with SF on a minor league deal.

Led Birmingham (AA) in runs (63), triples (four), ranked second in hits (117), homers (nine) and RBI (59). Also tied for second in doubles (18) and stolen bases (17).



Enjoyed a solid first full season in the minors in 2018, hitting a combined .307 with an .866 OPS between Kannapolis and Winston-Salem. His 40 doubles were fourth most in the minors.

#### *2021 Season*

- Appeared in six games for the White Sox a while also playing in 40 games at Triple-A Charlotte before being welcomed by the Giants.
- Batted .260 with six homers, 15 RBI and an .860 OPS in 31 games from June-July with Charlotte.
- Had season-ending right shoulder surgery in August.
- Claimed off waivers by the Giants on August 11... recalled to SF on August 15 and placed on the 60-day injured list.

#### **GONZÁLEZ CAREER BATTING**

| Year Club          | AVG  | G   | AB   | R   | Н   | 2B | 3B | HR | RBI | SH | SF | HP | BB-I  | S0  | SB-CS | SLG  | OBP  | OPS  | E  |
|--------------------|------|-----|------|-----|-----|----|----|----|-----|----|----|----|-------|-----|-------|------|------|------|----|
| 2017 Great Falls-R | .118 | 4   | 17   | 3   | 2   | 1  | 0  | 0  | 3   | 1  | 0  | 0  | 4-1   | 3   | 0-0   | .176 | .286 | .462 | 0  |
| Kannapolis-A       | .245 | 63  | 233  | 26  | 57  | 13 | 4  | 2  | 12  | 2  | 1  | 3  | 38-0  | 50  | 2-3   | .361 | .356 | .717 | 5  |
| 2018 Kannapolis-A  | .300 | 55  | 230  | 35  | 69  | 16 | 2  | 8  | 26  | 1  | 2  | 1  | 21-0  | 57  | 7-2   | .491 | .358 | .849 | 1  |
| Winston-Salem-A    | .313 | 62  | 252  | 50  | 79  | 24 | 3  | 6  | 45  | 0  | 6  | 2  | 27-0  | 46  | 3-5   | .504 | .376 | .880 | 2  |
| 2019 Birmingham-AA | .247 | 126 | 473  | 63  | 117 | 18 | 4  | 9  | 59  | 0  | 10 | 5  | 47-1  | 89  | 17-9  | .359 | .316 | .675 | 4  |
| 2020 Chicago-AL    | .000 | 3   | 1    | 1   | 0   | 0  | 0  | 0  | 0   | 0  | 0  | 1  | 0-0   | 1   | 0-0   | .000 | .500 | .500 | 1  |
| 2021 Chicago-AL    | .250 | 6   | 8    | 2   | 2   | 2  | 0  | 0  | 0   | 0  | 0  | 0  | 3-0   | 2   | 0-0   | .500 | .455 | .955 | 0  |
| Charlotte-AAA      | .241 | 40  | 137  | 24  | 33  | 4  | 0  | 7  | 20  | 1  | 1  | 2  | 22-0  | 41  | 9-2   | .423 | .352 | .775 | 1  |
| Minor Totals       | .266 | 350 | 1342 | 201 | 357 | 76 | 13 | 32 | 165 | 5  | 20 | 13 | 159-2 | 286 | 38-21 | .414 | .345 | .759 | 13 |
| M.L. Totals        | .222 | 9   | 9    | 3   | 2   | 2  | 0  | 0  | 0   | 0  | 0  | 1  | 3-0   | 3   | 0-0   | .444 | .462 | .906 | 1  |

<sup>\*</sup>Led League

#### CAREER TRANSACTIONS



Selected by Chicago-AL in the third round of the 2017 First-Year Player Draft; signed by White Sox scout John Kazanas.



Claimed off waivers by San Francisco from Chicago-AL on August 11, 2021.



Placed on the 60-day injured list from August 15-November 7, 2021 (right shoulder surgery).



Signed by San Francisco as a minor league free agent on March 14, 2022.





(©) @norwith37



**POSITION** 

HEIGHT WEIGHT **BATS/THROWS** 

SIGNED THROUGH

2022

FULL NAME | NORWITH IOSSUE GUDIÑO

DOB | NOVEMBER 22, 1995

2022 OPENING DAY AGE | 26

BIRTHPLACE | PUERTO CABELLO, CARABOBO, VENEZUELA

M.L. SERVICE | NONE **OPTIONS USED | 0/3** 

HOW OBTAINED I SIGNED AS A NON-DRAFTED FREE AGENT ON OCTOBER 20, 2014

PITCH REPERTOIRE | FOUR-SEAM FB, SLIDER, SPLITTER

MINOR LEAGUE ACCOLADES

#### NORTHWEST LEAGUE PITCHER OF THE WEEK (7/1/18 W/SALEM-KEIZER)



Born in Puerto Cabello, part of the Carabobo state in Venezuela. The town is located on the northern coast of the country and is home to the largest and busiest port in the country.



Former Giant Pablo Sandoval was born in Puerto Cabello as were fellow Major Leaguers Carlos Zambrano, Willson Contreras and José Altuve.



Has pitched for the Leones del Caracas in the Venezuelan Winter League in three of the last four years. Made five appearances for Leones this year and in total has made 17 appearances for them since 2018.

### **2019 SEASON**

Only appeared in 11 games during the season due to an 80-game suspension for violations of the Minor League Drug Prevention and Treatment Program. Gudino tested positive for Stanozolol, while on the roster of Low-A Augusta in April.



Used as part of a closer's rotation during his time in Richmond in 2021. Others involved were RHP Patrick Ruotolo and RHP Joey Marciano

### **2021 SEASON**

- Began the year at Double-A Richmond and posted a 1.44 ERA in 17 games out of the Squirrels bullpen... struck out 39 in 25.0 innings.
- Lefties were 2-for-34 (.059) off him in Double-A. Promoted to Triple-A Sacramento on July 5 and spent
- the rest of the year there.
- · Made five starts throughout his time with the River Cats, going 1-0 with a 3.71 ERA (7er, 17.0ip) while limiting hitters to a .183 clip.
- As a reliever with Sacramento he was 3-1 with a 7.50 ERA in 10 games with an opponent's average against

### **GUDIÑO CAREER PITCHING**

| Year Club         | W-L   | ERA  | G  | GS | CG-SHO | S۷    | IP       | Н    | R   | ER  | HR | НВ | BB | S0  | WP | AVG  |
|-------------------|-------|------|----|----|--------|-------|----------|------|-----|-----|----|----|----|-----|----|------|
| 2015 DSL Giants-R | 2-2   | 3.52 | 15 | 8  | 0-0    | 1     | 53.2     | 60   | 27  | 21  | 1  | 3  | 10 | 54  | 7  | .283 |
| 2016 DSL Giants-R | 3-3   | 2.84 | 12 | 12 | 0-0    | 0     | 50.2     | 45   | 23  | 16  | 0  | 2  | 13 | 40  | 2  | .233 |
| 2017 DSL Giants-R | 6-1   | 1.82 | 13 | 13 | 0-0    | 0     | 74.1     | 62   | 18  | 15  | 1  | 3  | 10 | 83  | 8  | .221 |
| 2018 San Jose-A   | 0-0   | 0.00 | 1  | 0  | 0-0    | 0     | 3.0      | 3    | 0   | 0   | 0  | 0  | 0  | 2   | 0  | .250 |
| Salem-Keizer-A    | 4-4   | 5.36 | 9  | 8  | 0-0    | 0     | 45.1     | 53   | 30  | 27  | 5  | 2  | 6  | 41  | 3  | .286 |
| Augusta-A         | 4-2   | 3.45 | 6  | 6  | 0-0    | 0     | 31.1     | 24   | 13  | 12  | 2  | 1  | 7  | 33  | 1  | .205 |
| 2019 Augusta-A    | 2-0   | 0.60 | 5  | 1  | 0-0    | 0     | 15.0     | 8    | 3   | 1   | 1  | 0  | 3  | 25  | 0  | .154 |
| AZL Giants OrR    | 0-0   | 0.00 | 2  | 1  | 0-0    | 0     | 7.0      | 2    | 0   | 0   | 0  | 0  | 1  | 13  | 0  | .087 |
| Salem-Keizer-A    | 1-0   | 0.77 | 4  | 1  | 0-0    | 0     | 11.2     | 9    | 1   | 1   | 0  | 1  | 5  | 12  | 2  | .220 |
| 2020              |       |      |    |    | - D    | NP: N | No Seaso | on - |     |     |    |    |    |     |    |      |
| 2021 Richmond-AA  | 1-1   | 1.44 | 17 | 0  | 0-0    | 5     | 25.0     | 13   | 5   | 4   | 1  | 1  | 10 | 39  | 3  | .149 |
| Sacramento-AAA    | 4-1   | 5.66 | 15 | 5  | 0-0    | 0     | 35.0     | 34   | 24  | 22  | 8  | 1  | 13 | 47  | 4  | .246 |
| Minor Totals      | 27-14 | 3.04 | 99 | 55 | 0-0    | 6     | 352.0    | 313  | 144 | 119 | 19 | 14 | 78 | 389 | 30 | .234 |

\*Led League

#### **CAREER TRANSACTIONS 4**



Signed by San Francisco as a non-drafted free agent on October 20, 2014.





@dahjelleman



POSITION

HEIGHT

WEIGHT

BATS/THROWS

SIGNED THROUGH

RHP

M.L. SERVICE | NONE

6-11

241

R/R

PRONOUNCED | (like Jelly)

2022 OPENING DAY AGE 124

2022

FULL NAME | SEAN ANTHONY HJELLE DOB | MAY 7.1997

DUB | MAY /, 199/

BIRTHPLACE | FRIDLEY, MN, USA

**OPTIONS USED 10/3** 

HOW OBTAINED I GIANTS 2ND ROUND PICK IN THE 2018 DRAFT

PITCH REPERTOIRE | FOUR-SEAM FB, CHANGEUP, SLIDER





Was born in Fridley, MN. Fridley is a city in Anoka County, Minnesota. It is a first ring suburb in the northern part of the Twin Cities.



Attended Mahtomedi High School in Mahtomedi, MN where he played baseball and basketball.



At 6-foot-11 he would tie Jon Rauch as the tallest player in Major League history.

#### **PRONUNCIATION GUIDE**

Last name is pronounced "Jelly". Sean is Norwegian-German on his father's side and Italian-Polish on his mother's side.



In 2017, as a sophomore at Kentucky, was named the Southeastern Conference's Pitcher of the Year after logging a 9-2 record with a 3.17 ERA.



Hjelle's great-great grandmother's family moved from Germany to Russia at the

behest of the monarchy which needed labor. In return the czar promised the men they would not be required to serve in the Russian army, which was mandatory.

40

Added to the Giants 40-man roster on November 19, 2021.

Hjelle told the San Francisco Chronicle that his family went over there and were told they had to serve in the military, breaking the deal. So they instead came to America and got a farm in South Dakota before eventually settling in Minnesota.



Enters the 2022 campaign as the Giants' 20th-best prospect according to *Baseball America* and the 28th-best according to MLB.com.



Was an invite to Major League Spring Training in 2020 and made two appearances before being reassigned. Hejlle was not a part of the Giants Alternate Training Site later that year.



Sean and his wife, Caroline, have one son, George, who was born in Richmond, VA in 2020. They are expecting a second baby boy later this year.



Won two tickets to Disney on Ice by winning a dance-off at a Phoenix Suns game during Spring Training in 2020.

### 2021 SEASON

- Split the season between Double-A Richmond and Triple-A Sacramento, making 14 starts for Richmond and 10 for Sacramento.
- Opened the year with the Flying Squirrels and posted a 2.76 ERA (19er, 62.0ip) over his final 13 starts with Richmond...struck out 62 and walked only 16.
- Promoted to Triple-Aon August 9...four of his 10 starts with Sacramento were quality starts.
- Twirled 6.0 scoreless innings of two-hit ball with five strikeouts in his last Triple-A outing vs. Albuguerque.
- Had a 1.20 WHIP with Richmond but saw it rise to 1.80 in his 10 starts with the River Cats.

#### **HJELLE CAREER PITCHING**

| Year Club           | W-L   | ERA  | G  | GS | CG-SHO | S۷    | IP       | Н   | R   | ER  | HR | НВ | BB | S0  | WP | AVG  |
|---------------------|-------|------|----|----|--------|-------|----------|-----|-----|-----|----|----|----|-----|----|------|
| 2018 Salem-Keizer-A | 0-0   | 5.06 | 12 | 12 | 0-0    | 0     | 21.1     | 24  | 16  | 12  | 4  | 1  | 4  | 22  | 1  | .273 |
| 2019 Augusta-A      | 1-2   | 2.66 | 9  | 9  | 0-0    | 0     | 40.2     | 41  | 16  | 12  | 3  | 1  | 9  | 44  | 3  | .256 |
| San Jose-A          | 5-5   | 2.78 | 14 | 14 | 0-0    | 0     | 77.2     | 73  | 31  | 24  | 2  | 12 | 19 | 74  | 5  | .251 |
| Richmond-AA         | 1-2   | 6.04 | 5  | 5  | 0-0    | 0     | 25.1     | 38  | 19  | 17  | 1  | 2  | 9  | 21  | 1  | .355 |
| 2020                |       |      |    |    | -      | Did I | Not Play | -   |     |     |    |    |    |     |    |      |
| 2021 Richmond-AA    | 3-2   | 3.15 | 14 | 14 | 0-0    | 0     | 65.2     | 60  | 32  | 23  | 8  | 3  | 19 | 69  | 4  | .241 |
| Sacramento-AAA      | 2-6   | 5.74 | 10 | 10 | 0-0    | 0     | 53.1     | 67  | 45  | 34  | 6  | 1  | 29 | 35  | 1  | .307 |
| Minor Totals        | 12-17 | 3.87 | 64 | 64 | 0-0    | 0     | 284.0    | 303 | 159 | 122 | 24 | 20 | 89 | 265 | 15 | .272 |

<sup>\*</sup>Led League

#### **CAREER TRANSACTIONS**



Selected by the Giants in the second round of the 2018 First-Year Player Draft; signed by Kevin Christman.



**Mone** 

(O) None



POSITION

HEIGHT

WEIGHT

BATS/THROWS

D / D

SIGNED THROUGH

KHY

6-2 | 188

R/R

2022

FULL NAME | WEI-CHIEH HUANG Dob | September 26, 1993 Birthplace | Taitung, Taiwan

PRONOUNCED | WAY-jay WONG 2022 OPENING DAY AGE | 28

M.L. SERVICE | 19 DAYS

OPTIONS USED 1 0/3

HOW OBTAINED I SIGNED AS A MINOR LEAGUE FREE AGENT ON FEBRUARY 1, 2022

PITCH REPERTOIRE | FOUR SEAM FB, CHANGEUP, CURVEBALL, SLIDER

**CAREER MILESTONES** 

MLB DEBUT

FIRST MLB WIN

FIRST MLB SAVE

None

None

MINOR LEAGUE ACCOLADES

#### ▶ 2015 FUTURES GAME SELECTION (WORLD TEAM)

May 14, 2019 at KC (w/TEX)



Born in Taitung, Taiwan, which is located on the southeast part of the island. The area is known for Peinan Cultural Park and Taitung Forest Park.



Originally signed as a non-drafted free agent by the D-Backs in 2014 out of National Taiwan University of Physical Education and Sport.



Made his Major League debut on May 14, 2019 with Texas at Kansas City. In doing so, he became the 15th native of Taiwan to play in the Major Leagues. He was the first Taiwan native to appear in a game for the Texas Rangers.

*2018* 

Combined for a 7-3 record and a 3.33 ERA (29er, 78.1ip) over 38 games in the minors in 2018, setting career bests for games (38), innings (78.1), strikeouts (103) and strikeouts per 9.0 innings (11.8).

2017

Produced a career-low ERA (1.81) and WHIP (0.98) over 30 relief outings with Kane County (A) and Visalia (A). Allowed only two homers all season.

### *2020 SEASON*

Was assigned to the Alternate Site with Texas at the start of the shortened season but was released on August 8. He then was going to pitch in the Australian Baseball League for the 2020-2021 season with Auckland. However, the Auckland team decdied to pull out of the season due to the pandemic.

## **BACK TO THE FUTURE(S) GAME**

Played for the World team in the 2015 Futures Game, which was played at the Great American Ball Park in Cincinnati. He was teammates with current Giants reliever Jarlín García. Other members of the team included the José Berrios, Edwin Díaz, Frankie Montas, Gary Sanchez, Rafael Devers, Ketel Marte and Raimel Tapia.

#### **2021 SEASON**

- Did not pitch in the United States during the Major League regular season.
- Was supposed to play for Adelaide in the Australian Baseball League but that league also officially canceled its season for a second straight year.
- Signed with Estrellas of the Dominican Winter League. and pitched in one game for the Orientales in mid-December.

#### **HUANG CAREER PITCHING**

| Year Club          | W-L   | ERA  | G   | GS | CG-SHO | sv | IP    | Н   | R   | ER  | HR | НВ | BB  | S0  | WP | AVG  |
|--------------------|-------|------|-----|----|--------|----|-------|-----|-----|-----|----|----|-----|-----|----|------|
| 2015 Kane County-A | 7-3   | 2.00 | 15  | 12 | 0-0    | 0  | 76.2  | 58  | 24  | 17  | 1  | 3  | 16  | 68  | 5  | .208 |
| 2016 Visalia-A     | 1-1   | 6.49 | 6   | 6  | 0-0    | 0  | 26.1  | 33  | 20  | 19  | 5  | 2  | 12  | 25  | 3  | .303 |
| AZL D-Backs-R      | 0-0   | 6.00 | 1   | 1  | 0-0    | 0  | 3.0   | 3   | 2   | 2   | 1  | 0  | 0   | 3   | 0  | .273 |
| Hillsboro-A        | 2-2   | 5.34 | 9   | 4  | 0-0    | 0  | 30.1  | 33  | 19  | 18  | 4  | 2  | 11  | 42  | 7  | .277 |
| 2017 Kane County-A | 1-1   | 1.58 | 20  | 0  | 0-0    | 0  | 40.0  | 25  | 8   | 7   | 2  | 2  | 10  | 47  | 5  | .172 |
| Visalia-A          | 1-0   | 2.19 | 10  | 0  | 0-0    | 1  | 24.2  | 15  | 7   | 6   | 0  | 4  | 10  | 32  | 2  | .167 |
| 2018 Visalia-A     | 4-1   | 2.59 | 19  | 0  | 0-0    | 0  | 31.1  | 17  | 9   | 9   | 3  | 0  | 16  | 46  | 5  | .157 |
| Jackson-AA         | 2-1   | 2.00 | 10  | 2  | 0-0    | 1  | 27.0  | 20  | 6   | 6   | 1  | 4  | 7   | 32  | 3  | .208 |
| Frisco-AA          | 1-1   | 6.30 | 9   | 0  | 0-0    | 0  | 20.0  | 21  | 14  | 14  | 5  | 2  | 8   | 25  | 5  | .269 |
| 2019 Frisco-AA     | 1-0   | 1.86 | 6   | 1  | 0-0    | 0  | 9.2   | 7   | 2   | 2   | 2  | 0  | 2   | 14  | 1  | .200 |
| Texas              | 0-0   | 3.18 | 4   | 0  | 0-0    | 0  | 5.2   | 8   | 5   | 2   | 0  | 1  | 5   | 2   | 3  | .308 |
| Nashville-AAA      | 1-2   | 6.10 | 18  | 3  | 0-0    | 0  | 31.0  | 24  | 23  | 21  | 5  | 3  | 25  | 42  | 4  | .214 |
| AZL Rangers-R      | 0-0   | 0.00 | 2   | 2  | 0-0    | 0  | 3.0   | 3   | 0   | 0   | 0  | 0  | 1   | 5   | 0  | .250 |
| Minor Totals       | 21-12 | 3.37 | 125 | 31 | 0-0    | 2  | 323.0 | 259 | 134 | 121 | 29 | 22 | 118 | 381 | 40 | .217 |
| M.L. Totals        | 0-0   | 3.18 | 4   | 0  | 0-0    | 0  | 5.2   | 8   | 5   | 2   | 0  | 1  | 5   | 2   | 3  | .308 |
| 41                 |       |      |     |    |        |    |       |     |     |     |    |    |     |     |    |      |

<sup>\*</sup>Led League

#### **CAREER FIELDING RECORD**

| M.L. Fie | elding | Position | PCT   | G | P0 | Α | E | TC | DP |  |
|----------|--------|----------|-------|---|----|---|---|----|----|--|
|          | Career | Pitcher  | 1.000 | 4 | 1  | 0 | 0 | 1  | 0  |  |

#### **CAREER TRANSACTIONS ◄**



Signed by Arizona as a non-drafted free agent on July 21, 2014, signed by Diamondbacks scout Mack Hayashi.

July 31, 2018. LHP Jake Diekman and cash considerations went to Arizona in return.





Re-signed with Texas to a minor league contract on December 2, 2019.



Signed by San Francisco to a minor league contract on February 1, 2022.





*Jakobjunis #34* 

HEIGHT

WEIGHT

BATS/THROWS

SIGNED THROUGH

R/R

2022

FULL NAME | JAKOB BENJAMIN LEE JUNIS | PRONOUNCED | JOO-nis DOB | SEPTEMBER 16, 1992 2022 OPENING DAY AGE 129

BIRTHPLACE | JACKSONVILLE, AR, USA

M.L. SERVICE | 4 YEARS, 16 DAYS

**OPTIONS USED | 2/3** 

HOW OBTAINED | SIGNED TO A ONE-YEAR MAJOR LEAGUE CONTRACT ON MARCH 14, 2022



Was born in Jacksonville, AR, which is a suburb of the capital city Little Rock. The city is named after Nicholas Jackson, a landowner who deeded the land for the railroad right-of-way to teh Cairo & Fulton Railroad in 1870.

# SLIDE

Threw his slider 39.9% of the time last year with hitters batting .190 (12-for-63) off the pitch. He had a 40.2 Wiff % with it in 2021.

Made a career-best 31 starts for KC while also matching a career-best in strikeouts with 164 (also had 164 in 2018). His 164 strikeouts led the team.

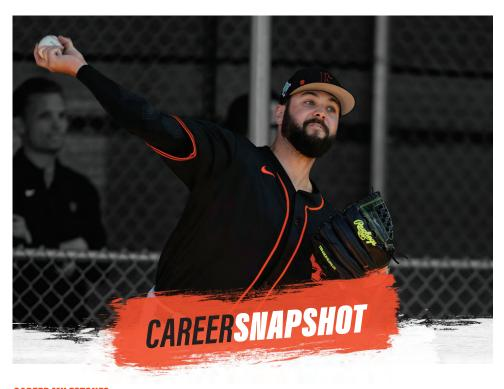
Made his first career Opening Day roster and led the Royals in starts (30), innings (177.0) and strikeouts (164).

# 2017 SEASON

Made his Major League debut on April 12 vs. Oakland and earned his first Major League win a few weeks later on May 9 at Tampa Bay. All told he appeared in 20 games (16 starts) for KC in 2017 while also winning Triple-A Omaha's Pitcher of the Year honors after posting a 2.92 ERA in 12 starts.



Originally drafted by Kansas City in the 29th round of the 2011 draft. He signed with the Royals, forgoing his commitment to NC State where he would have been an incoming freshman with another Giant signed in the 2021-22 offseason: Carlos Rodón.



#### MLB DEBUT

April 12, 2017 vs. OAK (w/KC)

#### FIRST MLB HIT (AS A BATTER)

None

#### **CAREER HIGHS AND STREAKS**

#### INNINGS PITCHED (STARTER)

8/28/18 vs. DET (w/KC)

#### INNINGS PITCHED (RELIEF)

2.1 (2x), last: 5/27/21 at TB (w/KC)

#### MOST STRIKEOUTS

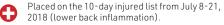
10, 7/15/19 vs. CWS (w/KC)

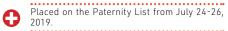
#### HITS ALLOWED

10 (2x), last: 7/26/19 vs. CLE (w/KC)

### **CAREER TRANSACTIONS**

Selected by Kansas City in the 29th round of the 2011 First-Year Player Draft; signed by Royals scout Scott Melvin.





Placed on the injured list from July 19-August 2.2020.

#### FIRST MLB WIN

**RUNS ALLOWED** 

WALKS

9.7/2/18 vs. CLE (w/KC)

5, 5/12/19 vs. PHI (w/KC)

**HOME RUNS ALLOWED** 

16.0, 4/3-4/14/18

5, 4/26/18 vs. CWS (w/KC)

SCORELESS INNINGS STREAK

May 9, 2017 at TB (w/KC)

#### FIRST MLB SAVE

None

1, 7/15/19 vs. CWS (w/KC)

#### WINNING STREAK

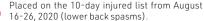
6 games, 7/24-9/20/17 (w/KC)

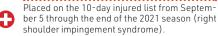
#### LOSING STREAK

### 10+ STRIKEOUT GMS

8 games, 5/28-7/26/18 (w/KC)









Signed by San Francisco to a one-year Major League contract on March 14, 2022.



Graduated from Rock Falls (IL) High School where he earned all-state honors in baseball and basketball as a senior. Posted a 1.10 ERA and 93 strikeouts on the mound while hitting .485 with 54 RBI.



Played in baseball tournaments in Japan and Puerto Rico with high school All-Star teams.



Jakob and his wife, Brianne, make their offseason home in Scottsdale, AZ. They have one daughter, Nelly, and sons, Jones and Jett.

Jakob's mother, Jen, works in health care while his dad, Jody, was a union sheet metal worker for 27 years.



Jakob's younger brother, Noah, is a throwing trainer at Premier Pitching in Missouri. Noah helped Jakob with his workouts and pitching mechanics during the 2020-21 offseason. He helped him refine his cutter.

#### *2021 SEASON*

- Made his third Opening Day roster in the last four years but only pitched 39.1 innings with Kansas City in 2021.
- Was with the Royals for the first 56 games of the year before being optioned to Triple-A Omaha.
- After four starts with Omaha, he went on their injured list on July 9 and missed just over a month, being reinstated on August 19.
- Recalled to Kansas City on August 31 but then went on the IL the following day with a right shoulder impingement...did not pitch the rest of the season.
- Only six of his 16 appearances with KC in 2021 were as a starter after starting 83 of his prior 89 appearances with KC from 2017-2020.
- Was 1-3 with a 4.61 ERA (14er, 27.1ip) in six starts and 1-1 with a 6.75 ERA (9er, 12.0ip) in his 10 relief outings.
- Right-handed batters posted a .261/.297/420 slash line off him in 2021 while lefties were .294/.351.494.

#### **JUNIS CAREER PITCHING**

| Year Club           | W-L   | ERA  | G   | GS  | CG-SHO | sv | IP    | Н   | R   | ER  | HR | НВ | BB  | S0  | WP | AVG. |
|---------------------|-------|------|-----|-----|--------|----|-------|-----|-----|-----|----|----|-----|-----|----|------|
| 2012 Burlington-R   | 2-2   | 4.15 | 7   | 6   | 0-0    | 0  | 34.2  | 39  | 20  | 16  | 2  | 5  | 5   | 22  | 6  | .283 |
| 2013 Idaho Falls-R  | 2-6   | 7.39 | 13  | 13  | 0-0    | 0  | 59.2  | 85  | 59  | 49  | 13 | 5  | 17  | 55  | 3  | .328 |
| 2014 Lexington-A    | 9-8   | 4.30 | 26  | 22  | 0-0    | 0  | 136.0 | 136 | 74  | 65  | 16 | 10 | 38  | 109 | 6  | .262 |
| 2015 Wilmington-A   | 5-11  | 3.64 | 26  | 26  | 0-0    | 0  | 155.2 | 145 | 71  | 63  | 11 | 6  | 29  | 123 | 8  | .251 |
| NW Arkansas-AA      | 0-1   | 9.00 | 1   | 1   | 0-0    | 0  | 4.0   | 7   | 5   | 4   | 0  | 1  | 1   | 3   | 0  | .412 |
| 2016 NW Arkansas-AA | 9-7   | 3.25 | 21  | 21  | 0-0    | 0  | 119.0 | 110 | 48  | 43  | 12 | 6  | 27  | 117 | 6  | .246 |
| Omaha-AAA           | 1-3   | 7.20 | 6   | 6   | 0-0    | 0  | 30.0  | 39  | 24  | 24  | 6  | 4  | 7   | 26  | 4  | .320 |
| 2017 Omaha-AAA      | 3-5   | 2.92 | 12  | 12  | 0-0    | 0  | 71.0  | 61  | 24  | 23  | 6  | 2  | 15  | 86  | 1  | .227 |
| Kansas City         | 9-3   | 4.30 | 20  | 16  | 0-0    | 0  | 98.1  | 101 | 52  | 47  | 15 | 9  | 25  | 80  | 3  | .264 |
| 2018 Kansas City    | 9-12  | 4.37 | 30  | 30  | 1-0    | 0  | 177.0 | 182 | 94  | 86  | 32 | 15 | 43  | 164 | 9  | .265 |
| 2019 Kansas City    | 9-14  | 5.24 | 31  | 31  | 0-0    | 0  | 175.1 | 192 | 108 | 102 | 31 | 11 | 58  | 164 | 4  | .276 |
| 2020 Kanas City     | 0-2   | 6.39 | 8   | 6   | 0-0    | 0  | 25.1  | 35  | 18  | 18  | 7  | 2  | 6   | 19  | 2  | .333 |
| 2021 Kansas City    | 2-4   | 5.26 | 16  | 6   | 0-0    | 0  | 39.1  | 43  | 24  | 23  | 7  | 0  | 12  | 41  | 2  | .279 |
| Omaha-AAA           | 0-2   | 5.60 | 6   | 6   | 0-0    | 0  | 17.2  | 22  | 14  | 11  | 4  | 1  | 8   | 18  | 1  | .297 |
| ACL Royals Blu-R    | 0-0   | 0.00 | 1   | 1   | 0-0    | 0  | 1.0   | 1   | 0   | 0   | 0  | 0  | 0   | 3   | 0  | .250 |
| ACL Royals Gry-R    | 0-0   | 6.23 | 2   | 2   | 0-0    | 0  | 4.1   | 8   | 3   | 3   | 1  | 0  | 0   | 5   | 1  | .400 |
| Minor Stats         | 31-45 | 4.28 | 121 | 116 | 0-0    | 0  | 633.0 | 653 | 342 | 301 | 71 | 40 | 147 | 567 | 36 | .267 |
| M.L. Stats          | 29-35 | 4.82 | 105 | 89  | 1-0    | 0  | 515.1 | 553 | 296 | 276 | 92 | 37 | 144 | 468 | 20 | .273 |

<sup>\*</sup>Led League

#### JUNIS M.L. BATTING

| M.L Batting | AVG    | G  | AB | R | Н | 2B | 3B | HR | RBI | SH | SF | HP | BB-I | S0 | SB-CS | SLG  | OBP  | OPS  | Е |
|-------------|--------|----|----|---|---|----|----|----|-----|----|----|----|------|----|-------|------|------|------|---|
| Career      | .000 1 | 05 | 8  | 0 | 0 | 0  | 0  | 0  | 0   | 1  | 0  | 0  | 0-0  | 5  | 0-0   | .000 | .000 | .000 | 3 |

LAST HOME RUN: None

#### **CAREER FIELDING RECORD**

| M.L. Fi | elding | Position | PCT  | G   | P0 | Α  | E | TC | DP |  |
|---------|--------|----------|------|-----|----|----|---|----|----|--|
|         | Career | Pitcher  | .955 | 105 | 24 | 39 | 3 | 66 | 5  |  |





(iason,krizan)



**POSITION** 

HEIGHT

WEIGHT 192

**BATS/THROWS** 

SIGNED THROUGH

2022

FULL NAME | JASON WILLIAM KRIZAN

**DOB** | JUNE 28, 1989

M.L. SERVICE | NONE

2022 OPENING DAY AGE | 32

BIRTHPLACE | AUSTIN, TX, USA

**OPTIONS USED | 0/3** 

HOW OBTAINED I SIGNED AS A MINOR LEAGUE FREE AGENT ON DECEMBER 13, 2021



#### **MINOR LEAGUE ACCOLADES**

NON-ROSTER INVITE

- ▶ 2013 MILB GOLD GLOVE (LAKELAND)
- ► EAS PLAYER OF THE WEEK (9/2/14 W/ERIE)
- > 2016 EAS MID-SEASON ALL-STAR (ERIE)

- ▶ 2019 MILB.COM ORGANIZATION ALL-STAR (NEW YORK-NL)
- ► EAS PLAYER OF THE WEEK (7/21/19 W/BINGHAMTON)
- ▶ 2021 MILB.COM ORGANIZATION ALL-STAR (SAN FRANCISCO)



Was born in Austin, TX, the state capital of Texas and home to the University of Texas flagship campus. Austin is the 11th-most populous city in the U.S. and the fourth-most populous in Texas.



Married (Kristin). They welcomed their first child, a son named Carter, in October 2019.



Won a Rawlings Minor League Gold Glove as a left fielder in 2013 while playing for Lakeland of the Florida State League.

His 14 HRs and .469 SLG were career highs at the time while playing for Double-A Binghamton and Triple-A Syracuse.



Played collegiately Dallas Baptist University and as a senior in 2011 was selected in the eighth round by the Detroit Tigers.



His 39 doubles during his senior season on campus at Dallas Baptist in 2011 are still an NCAA single-season record.



In 2021, he posted career highs in batting average (.316), home runs (16), RBI (73), slugging percentage (.492) and OPS (.859).



Krizan has played both corner outfield positions, as well as first base, second base and third base. He also pitched in three games in 2019.



Is participating in his second Major League Spring Training with the Giants after re-signing with SF in the offseason. Was also an invite to camp last year.



The number of minor league games that Krizan has played in his career since being drafted in 2011.



Attended Pflugerville High School in Texas, just north of Austin. The school's football field, Kuempel Stadium, stood in for the Dillion Panthers field in the Friday Night Lights pilot. Coincidentally, the school's mascot is also the Panthers.



Is a big fan of the Dallas Cowboys having been born and growing up in Texas.

### 2021 SEASON

- Hit .316 with 16 home runs and 73 RBI in 110 games for the River Cats.
- His 73 RBI ranked as the most on the club, while his 16 home runs were the second-most.
- Hit .398 (39-for-98) with 20 runs scored, five doubles, three homers and 15 RBI in 23 games over the month of June.
- 14 of his 16 home runs came off right-handed pitchers...hit .322 off righties overall.
- Batted .332 with an .880 OPS, 56 runs scored and 14 homers in 89 games after June 1.

#### **KRIZAN CAREER BATTING**

| Year Club           | AVG  | G    | AB   | R   | Н    | 2B  | 3B | HR    | RBI   | SH    | SF | HP | BB-I  | S0  | SB-CS | SLG  | OBP  | OPS   | Ε  |
|---------------------|------|------|------|-----|------|-----|----|-------|-------|-------|----|----|-------|-----|-------|------|------|-------|----|
| 2011 West MichA     | .239 | 53   | 184  | 13  | 44   | 4   | 1  | 3     | 19    | 7     | 0  | 1  | 13-0  | 30  | 1-1   | .321 | .293 | .614  | 2  |
| 2012 West MichA     | .244 | 110  | 365  | 38  | 89   | 20  | 1  | 4     | 40    | 5     | 5  | 1  | 50-1  | 48  | 5-3   | .337 | .333 | .670  | 4  |
| 2013 Lakeland-A     | .288 | 116  | 399  | 48  | 115  | 21  | 5  | 4     | 52    | 3     | 3  | 5  | 62-0  | 44  | 1-1   | .396 | .388 | .784  | 2  |
| 2014 Erie-AA        | .293 | 124  | 464  | 68  | 136  | 31  | 2  | 7     | 56    | 3     | 4  | 1  | 53-1  | 47  | 14-7  | .414 | .364 | .778  | 2  |
| 2015 Toledo-AAA     | .169 | 20   | 71   | 7   | 12   | 1   | 0  | 0     | 5     | 2     | 2  | 0  | 7-0   | 15  | 0-1   | .183 | .238 | .421  | 0  |
| Erie-AA             | .266 | 114  | 414  | 53  | 110  | 22  | 2  | 8     | 53    | 5     | 5  | 0  | 51-1  | 43  | 13-5  | .386 | .343 | .729  | 4  |
| 2016 Erie-AA        | .292 | 95   | 356  | 46  | 104  | 24  | 6  | 9     | 55    | 0     | 5  | 0  | 45-1  | 27  | 2-3   | .469 | .367 | .836  | 2  |
| Toledo-AAA          | .300 | 32   | 100  | 12  | 30   | 7   | 0  | 1     | 10    | 0     | 0  | 0  | 11-0  | 14  | 0-1   | .400 | .369 | .769  | 1  |
| 2017 Erie-AA        | .393 | 14   | 56   | 10  | 22   | 4   | 0  | 4     | 14    | 0     | 2  | 0  | 8-0   | 3   | 2-1   | .679 | .455 | 1.134 | 0  |
| Toledo-AAA          | .264 | 107  | 371  | 41  | 98   | 22  | 4  | 4     | 37    | 1     | 2  | 0  | 40-1  | 53  | 4-5   | .377 | .334 | .711  | 4  |
| 2018 Toledo-AAA     | .250 | 106  | 368  | 49  | 92   | 19  | 2  | 8     | 55    | 0     | 1  | 0  | 46-1  | 67  | 4-0   | .378 | .333 | .711  | 6  |
| 2019 Binghamton-AA  | .257 | 97   | 323  | 36  | 83   | 22  | 1  | 12    | 54    | 3     | 2  | 1  | 38-0  | 36  | 0-0   | .443 | .335 | .778  | 2  |
| Syracuse-AAA        | .365 | 20   | 63   | 15  | 23   | 9   | 0  | 2     | 11    | 1     | 0  | 0  | 12-0  | 9   | 1-0   | .603 | .467 | 1.070 | 0  |
| 2020                |      |      |      |     |      |     |    | - Did | Not P | lay - |    |    |       |     |       |      |      |       |    |
| 2021 Sacramento-AAA | .316 | 110  | 431  | 67  | 136  | 26  | 1  | 16    | 73    | 1     | 8  | 1  | 39-0  | 70  | 1-0   | .492 | .367 | .859  | 9  |
| Minor Totals        | .276 | 1118 | 3965 | 503 | 1094 | 232 | 25 | 82    | 534   | 31    | 39 | 10 | 475-6 | 506 | 48-28 | .409 | .352 | .761  | 38 |

<sup>\*</sup>Led League

#### **CAREER TRANSACTIONS**



Selected by Detroit in the eighth round of the 2011 First-Year Player Draft; signed by Tigers scout Tim Grieve.



Signed by New York-NL to a minor league contract on January 3, 2019.



Selected by Oakland from New York-NL in the A's Triple-A phase of the Rule 5 draft on December 12, 2019.



Signed by San Francisco as a minor league free agent on November 18, 2020.



Re-signed with San Francisco as a minor league free agent o December 13, 2021.



FULL NAME | THOMAS F. LA STELLA Dob | January 31, 1989

M.L. SERVICE | 7 YEARS, 57 DAYS

2022 OPENING DAY AGE | 33

BIRTHPLACE | WESTWOOD, NJ, USA

HOW OBTAINED I SIGNED A THREE-YEAR CONTRACT THROUGH 2023 ON FEBRUARY 4, 2021



2016 W/CHC

**OPTIONS USED | 2/3** 



Was born in Westwood, NJ, 28 miles from New York City. It is considered part of the New York metropolitan area. Many of its residents regularly commute to New York City for work and leisure.



He's been primarily a second baseman, but has played across the diamond during his Major League career, playing 280 career games at second base, 130 at third base and 14 at first base.

### YOU DOWN WITH ORP?

Has posted a career .343 on-base percentage in 607 career games.

In 2019, he posted career-highs in home runs (16), batting average (.295), hits (86),

*2019* 

runs (49), RBI (44) and slugging percentage (.486) in 80 games with the Angels. He missed the final 72 games with a fractured tibia after fouling a ball off his shin on July 2.

### **VS. RIGHTIES**

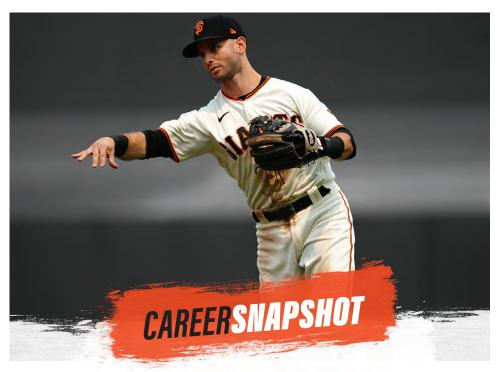
Over the last three seasons, he's posted a .286 avg. and a .835 OPS versus right-handers.

2020

Struck out 12 times in 228 PA's and walked 27 times. He was the only player in the Majors to walk twice as often as he struck out.

### PINCH ME

His lifetime .273 average as a pinch-hitter ranks second in the Majors among active players (min. 150 AB) behind Jon Jay (.276). In 2018, he led the Majors with 24 pinch-hits while his 11 pinch-hit RBI were tied for most in the Majors.



134

| MLB DEBUT                   | FIRST MLB HIT                        | FIRST MLB HOME RUN             |
|-----------------------------|--------------------------------------|--------------------------------|
| May 28, 2014 at BOS (w/ATL) | May 28, 2014 at BOS (w/ATL) (single) | August 8, 2014 vs. WAS (w/ATL) |

| HITS                                 | RBI                                  | ON-BASE STREAK                                |
|--------------------------------------|--------------------------------------|---|
| 4, 5/15/19 at MIN (w/LAA)            | 5, 9/11/21 at CHC (w/SF)             | 17 games, 9/5-9/19/20 (w/LAA)                 |
| RUNS                                 | WALKS                                | GAME-ENDING HITS                              |
| 3 (4x), last: 9/11/21 at CHC (w/SF)  | 3, 4/13/19 at CHC (w/LAA)            | 1, 8/17/20 vs. SF (2 R HR, Bot. 9)            |
| DOUBLES                              | STRIKEOUTS                           | (w/LAA)                                       |
| 2 (4x), last: 9/9/20 vs. HOU (w/OAK) | 3, 7/9/16 at PIT (w/CHC)             | WALK-OFF RBI                                  |
| TRIPLES                              | STOLEN BASES                         | 1, 8/17/20 vs. SF (2 R HR, Bot. 9)<br>(w/LAA) |
| 1 (5x), last: 5/2/21 at SD (w/SF)    | 1 (5x), last: 8/25/20 at HOU (w/LAA) | (W/LAA)                                       |
| HOME RUNS                            | HITTING STREAK                       |   |
| 2 (4x), last: 5/9/19 at DET (w/LAA)  | 9 games, 6/1-6/9/19 (w/LAA)          |   |
| HOME RUN LOG ◀                       |                                      |   |

| HUML HUM LUU                                      |   |
|---|---|
| MULTI-HOMER GAMES (4)                             | INSIDE-THE-PARK (1)   |
| 8/26/17 at PHI (w/CHC)                            | 6/25/19 vs. CIN (w/LAA) (off Tyler Mahle)   |
| 4/9/19 vs. MIL (w/LAA)<br>4/21/19 vs. SEA (w/LAA) | GAME ENDING (1)   |
| 5/9/19 at DET (w/LAA)                             | 8/17/20 vs. SF (w/LAA) (off Trevor Gott)  |
| THREE-HOMER GAMES (0)                             | LEADOFF (5)   |
| None  | 6/5/19 vs. OAK (w/LAA) (off Joakim Soria)   |
| GRAND SLAMS (1)                                   | 6/25/19 vs. CIN (w/LAA) (off Tyler Mahle)<br>9/13/21 vs. SD (w/SF) (off Yu Darvish) |
| 5/23/19 vs. MIN (w/LAA) (off Austin Adams)        | 9/21/21 at SD (w/SF) (off Joe Musgrove)   |
| PINCH-HIT (1)                                     | 9/24/21 at COL (w/SF) (off Peter Lambert)   |
| 8/30/18 at ATL (w/CHC) (off Mike Foltynewicz)     | EXTRA-INNING (0)  |

None

SFGIANTS.COM





Selected by Atlanta in the eighth round of the 2011 First-Year Player Draft; signed by Braves scout Billy Best.



Welcomed by Chicago-NL from Atlanta on November 16, 2014. RHP Arodys Vizcaino joined the Braves in return.

Placed on the 15-day injured list on April 14, 2015...transferred to the 60-day on July 4, 2015 and activated on August 11, 2015 (right rib cage inflammation).



Placed on the 15-day injured list from June 8-July 6, 2016 (right hamstring strain).



Welcomed by Los Angeles-AL on November 29, 2018. LHP Conor Lilis-White) joined the Cubs.

Placed on the 10-day injured list from July 3-September 27, 2019 (right tibia fracture).



Welcomed by Oakland from Los Angeles-AL on August 29, 2020. IF Franklin Barreto joined the Angels in return.



Signed by San Francisco to a three-year Major League contract on February 4, 2021.



Placed on the 10-day injured list on May 4, 2021 and was transferred to the 60-day injured list from May 18-August 4, 2021 (strained left hamstring).

# LONGEST HR DISTANCE

La Stella's 433' home run on April 21, 2019 off the Mariners' R.J. Alaniz is his longest home run in the Statcast era (since 2015).

# 08.8 MPH | <mark>106.8 M</mark>P HARDEST BATTED BALL

La Stella's 108.8 mph double off Los Angeles-NL's Walker Buehler on August 15, 2020 is his hardest hit ball in the Statcast era (since 2015).

His 106.8 mph homer off the Cubs' Tommy Nance on September 11, 2021 is his hardest-hit homer in the Statcast era (since 2015).

#### *IN THE POSTSEASON*

- Went 3-for-9 with two walks over five games (four starts) of the 2021 NLDS vs. LAD.
- Has appeared in six of the last seven postseasons, with the CHC (2015-2018), OAK(2020) and SF (2021).
- Recorded eight hits in 27 at-bats (.296) in the 2020 postseason, including posting a .951 OPS in the ALDS against Houston.
- In 2016 with Cubs, appeared in one game during the NLDS (0-for-1) but was not on the NLCS or World Series
- Made postseason debut with the Cubs in 2015.
- -Has appeared in 24 postseason games overall, hitting .224 (11-for-49). Is 11-for-36 (.306) over his last two postseasons (2020-2021). He was 0-for-13 in 12 games with the Cubs entering the 2020 postseason.



Named first team All-New Jersey baseball player at St. Joseph Regional High School in Montvale, NJ. K'Waun Williams, cornerback for the San Francisco 49ers, also attended St. Joseph's.



Began his collegiate career at St. John's University and transferred to Coastal Carolina University. He nearly won the Big South Conference triple crown in 2011.



Was named 2011 Big South Conference Player of the Year and was a semifinalist for the Dick Howser Trophy as national player of the year.



Led NL rookies with 36 walks and a .328 on-base percentage in 93 games with Atlanta in 2014.



Grew up taking batting practice in the basement of his childhood house in Closter, N.J. His father installed a pitching machine in the family home.



He will make an annual donation to the Giants Community Fund, which includes \$10,000 in 2021, \$26,250 in 2022 and \$57,500 in 2023.

### *2021 SEASON*

- · Appeared in 76 games for the Giants, mostly in the second half after missing 79 games from May 4-August 4 with a left hamstring strain and a right thumb fracture.
- Hit .257 (39x152) with eight 2Bs, six HRs and 22 RBI after being reinstated from the 60-day IL on August 4
- · Batted .297 (19x64) with seven extra base hits, 12 RBI and 12 runs scored over his final 21 games of the season.
- Started 47 games at second base, five at third and one at DH.

#### POSTSEASON

· Appeared in all five postseason games (four starts at 2B), going 3-for-9 with two walks...was dealing with left Achilles tightness throughout the NLDS.

#### LA STELLA CAREER BATTING

| Year | Club           | AVG  | G   | AB   | R   | Н   | 2B | 3B | HR | RBI | SH | SF | HP | BB-I  | S0  | SB-CS | SLG  | OBP  | OPS   | Ε  |
|------|----------------|------|-----|------|-----|-----|----|----|----|-----|----|----|----|-------|-----|-------|------|------|-------|----|
| 2011 | Rome-A         | .328 | 63  | 232  | 46  | 76  | 13 | 5  | 9  | 40  | 3  | 4  | 5  | 26-0  | 28  | 2-2   | .543 | .401 | .944  | 11 |
| 2012 | Lynchburg-A    | .302 | 85  | 298  | 43  | 90  | 22 | 5  | 5  | 56  | 3  | 10 | 11 | 36-2  | 24  | 13-2  | .460 | .386 | .846  | 8  |
|      | GCL Braves-R   | .231 | 5   | 13   | 4   | 3   | 0  | 1  | 1  | 3   | 0  | 0  | 1  | 4-0   | 1   | 0-0   | .615 | .444 | 1.059 | 0  |
| 2013 | Lynchburg-A    | .550 | 7   | 20   | 7   | 11  | 1  | 0  | 1  | 4   | 0  | 0  | 1  | 8-0   | 1   | 1-1   | .750 | .690 | 1.440 | 0  |
|      | Mississippi-AA | .343 | 81  | 283  | 32  | 97  | 21 | 2  | 4  | 41  | 1  | 0  | 2  | 37-3  | 34  | 7 - 1 | .473 | .422 | .895  | 7  |
| 2014 | Gwinnett-AAA   | .293 | 47  | 167  | 18  | 49  | 6  | 1  | 1  | 23  | 0  | 4  | 2  | 25-0  | 14  | 1 - 1 | .359 | .384 | .743  | 2  |
|      | Atlanta        | .251 | 93  | 319  | 22  | 80  | 16 | 1  | 1  | 31  | 3  | 1  | 1  | 36-2  | 40  | 2-1   | .317 | .328 | .645  | 6  |
| 2015 | Chicago-NL     | .269 | 33  | 67   | 4   | 18  | 6  | 0  | 1  | 11  | 0  | 1  | 1  | 5-0   | 7   | 2-0   | .403 | .324 | .727  | 1  |
|      | Tennessee-AA   | .250 | 10  | 36   | 9   | 9   | 3  | 0  | 0  | 3   | 0  | 0  | 1  | 3-0   | 1   | 0-0   | .333 | .325 | .658  | 0  |
|      | Iowa-AAA       | .333 | 9   | 33   | 3   | 11  | 2  | 1  | 1  | 6   | 0  | 1  | 0  | 4-0   | 3   | 0-0   | .545 | .395 | .940  | 1  |
| 2016 | Chicago-NL     | .270 | 74  | 148  | 17  | 40  | 12 | 1  | 2  | 11  | 0  | 0  | 2  | 18-1  | 27  | 0-1   | .405 | .357 | .762  | 5  |
|      | Iowa-AAA       | .273 | 12  | 44   | 6   | 12  | 2  | 0  | 1  | 3   | 0  | 0  | 0  | 2-0   | 9   | 0-0   | .386 | .304 | .690  | 0  |
|      | Tennessee-AA   | .500 | 2   | 4    | 1   | 2   | 0  | 0  | 0  | 0   | 0  | 0  | 1  | 2-0   | 0   | 0-0   | .500 | .714 | 1.214 | 1  |
| 2017 | Chicago-NL     | .288 | 73  | 125  | 18  | 36  | 8  | 0  | 5  | 22  | 0  | 2  | 2  | 20-1  | 18  | 0-0   | .472 | .389 | .861  | 1  |
|      | Iowa-AAA       | .218 | 33  | 110  | 14  | 24  | 2  | 0  | 1  | 6   | 0  | 1  | 0  | 10-0  | 22  | 0-1   | .264 | .281 | .545  | 5  |
| 2018 | Chicago-NL     | .266 | 123 | 169  | 23  | 45  | 8  | 0  | 1  | 19  | 0  | 0  | 2  | 17-1  | 27  | 0-1   | .331 | .340 | .671  | 4  |
|      | Los Angeles-AL | .295 | 80  | 292  | 49  | 86  | 8  | 0  | 16 | 44  | 0  | 0  | 3  | 20-0  | 28  | 0-0   | .486 | .346 | .832  | 5  |
| 2020 | Los Angeles-AL | .273 | 28  | 99   | 15  | 27  | 8  | 0  | 4  | 14  | 1  | 1  | 1  | 15-0  | 7   | 1-0   | .475 | .371 | .846  | 3  |
|      | Oakland        | .289 | 27  | 97   | 16  | 28  | 6  | 2  | 1  | 11  | 0  | 1  | 1  | 12-0  | 5   | 0-0   | .423 | .369 | .792  | 1  |
| 2021 | San Francisco  | .250 | 76  | 220  | 26  | 55  | 11 | 1  | 7  | 27  | 0  | 1  | 1  | 18-1  | 26  | 0-0   | .405 | .308 | .713  | 1  |
|      | Sacramento-AAA | .200 | 12  | 30   | 8   | 6   | 2  | 0  | 0  | 2   | 0  | 0  | 0  | 7-0   | 5   | 0-0   | .267 | .351 | .618  | 1  |
| Mino | r Totals       | .307 | 366 | 1270 | 191 | 390 | 74 | 15 | 24 | 187 | 7  | 20 | 24 | 164-5 | 142 | 24-8  | .446 | .391 | .837  | 36 |
|      | Totals         | .289 | 135 | 488  | 80  | 141 | 22 | 2  | 21 | 69  | 1  | 2  | 5  | 47-0  | 40  | 1-0   | .471 | .356 | .827  | 9  |
|      | Totals         | .261 | 472 | 1048 |     | 274 | 61 | 3  | 17 | 121 | 3  | 5  | 9  | 114-6 | 145 | 4-3   | .374 | .338 | .712  | 18 |
| M.L. | Totals         | .270 | 607 | 1536 | 190 | 415 | 83 | 5  | 38 | 190 | 4  | 7  | 14 | 161-6 | 185 | 5-3   | .405 | .343 | .748  | 27 |
| 41 1 |                |      |     |      |     |     |    |    |    |     |    |    |    |       |     |       |      |      |       |    |

<sup>\*</sup>Led League

#### **CAREER FIELDING RECORD**

| M.L. Fielding | Position | PCT   | G   | PO  | Α   | E  | TC  | DP  |  |
|---------------|----------|-------|-----|-----|-----|----|-----|-----|--|
| Career        | 1st Base | 1.000 | 14  | 67  | 10  | 0  | 77  | 4   |  |
| Career        | 2nd Base | .981  | 280 | 390 | 547 | 18 | 955 | 139 |  |
| Career        | 3rd Base | .948  | 130 | 40  | 123 | 9  | 172 | 13  |  |
| Career        | Pitcher  |       | 1   | 0   | 0   | 0  | 0   | 0   |  |

#### **WILD CARD SERIES RECORD**

| Year Club, Opp   | AVG  | G | ΑВ | R | Н | 2B | 3B | HR | RBI | SH | SF | НР | BB-I | S0 | SB-CS | SLG  | ОВР  | OPS  | E |
|------------------|------|---|----|---|---|----|----|----|-----|----|----|----|------|----|-------|------|------|------|---|
| 2015 CHC vs. PIT | .000 | 1 | 2  | 0 | 0 | 0  | 0  | 0  | 0   | 0  | 0  | 0  | 0-0  | 1  | 0-0   | .000 | .000 | .000 | 0 |
| 2018 CHC vs. COL | .000 | 1 | 0  | 0 | 0 | 0  | 0  | 0  | 0   | 0  | 0  | 0  | 0-0  | 0  | 0-0   | .000 | .000 | .000 | 0 |
| 2020 OAK vs. CHW | .273 | 3 | 11 | 3 | 3 | 0  | 0  | 0  | 0   | 0  | 0  | 0  | 1-0  | 2  | 0-0   | .273 | .333 | .606 | 0 |
| WC Totals        | .231 | 5 | 13 | 3 | 3 | 0  | 0  | 0  | 0   | 0  | 0  | 0  | 1-0  | 3  | 0-0   | .231 | .286 | .516 | 0 |

#### **DIVISION SERIES RECORD**

| Year Club, Opp   | AVG  | G  | AB | R | Н | 2B | 3B | HR | RBI | SH | SF | HP | BB-I | S0 | SB-CS | SLG  | OBP   | OPS   | Ε |
|------------------|------|----|----|---|---|----|----|----|-----|----|----|----|------|----|-------|------|-------|-------|---|
| 2015 CHC vs. STL | .000 | 1  | 1  | 0 | 0 | 0  | 0  | 0  | 0   | 0  | 0  | 0  | 0-0  | 1  | 0-0   | .000 | .000  | .000  | 0 |
| 2016 CHC vs. SF  | .000 | 1  | 1  | 0 | 0 | 0  | 0  | 0  | 0   | 0  | 0  | 0  | 0-0  | 0  | 0-0   | .000 | .000  | .000  | 0 |
| 2017 CHC vs. WAS | .000 | 2  | 0  | 0 | 0 | 0  | 0  | 0  | 0   | 0  | 0  | 0  | 1-0  | 0  | 0-0   | .000 | 1.000 | 1.000 | 0 |
| 2020 OAK vs. HOU | .313 | 4  | 16 | 2 | 5 | 1  | 0  | 1  | 2   | 0  | 0  | 1  | 1-0  | 1  | 0-0   | .563 | .389  | .951  | 0 |
| 2021 SF vs. LAD  | .333 | 5  | 9  | 1 | 3 | 0  | 0  | 0  | 0   | 0  | 0  | 0  | 2-0  | 2  | 0-0   | .333 | .455  | .788  | 0 |
| DS Totals        | .296 | 13 | 27 | 3 | 8 | 1  | 0  | 1  | 2   | 0  | 0  | 1  | 4-0  | 4  | 0-0   | .444 | .406  | .850  | 0 |

#### **CHAMPIONSHIP SERIES RECORD**

| Year Club, Opp   | AVG  | G | AB | R | Н | 2B | 3B | HR | RBI | SH | SF | HP | BB-I | S0 | SB-CS | SLG  | OBP  | OPS  | Ε |
|------------------|------|---|----|---|---|----|----|----|-----|----|----|----|------|----|-------|------|------|------|---|
| 2015 CHC vs. NYM | .000 | 4 | 7  | 0 | 0 | 0  | 0  | 0  | 0   | 0  | 0  | 0  | 0-0  | 1  | 0-0   | .000 | .000 | .000 | 0 |
| 2017 CHC vs. LAD | .000 | 2 | 2  | 0 | 0 | 0  | 0  | 0  | 0   | 0  | 0  | 0  | 0-0  | 1  | 0-0   | .000 | .000 | .000 | 0 |
| LCS Totals       | .000 | 6 | 9  | 0 | 0 | 0  | 0  | 0  | 0   | 0  | 0  | 0  | 0-0  | 2  | 0-0   | .000 | .000 | .000 | 0 |



@dleone26

5-10

WEIGHT

**BATS/THROWS** 

SIGNED THROUGH

R/R

2022

**DOB | OCTOBER 26, 1991** 

PRONOUNCED | lee-OHN 2022 OPENING DAY AGE | 30

**BIRTHPLACE | NORWICH, CT, USA** 

M.L. SERVICE | 5 YEARS, 168 DAYS **OPTIONS USED 13/3** 

HOW OBTAINED I SIGNED AS A MINOR LEAGUE FREE AGENT ON DECEMBER 9, 2020

PITCH REPERTOIRE | SLIDER, CUTTER, 4-SEAM FB, SINKER

Was born in Norwich, CT. Norwich is a city in New London County, Connecticut and is referred to as "The Rose of New England." Norwich served as a Giants Double-A affiliate from 2003-2009.

Leone limited hitters to a .091 (5-for-55) clip in at-bats that ended with his slider in 2021. That figure was sixth-lowest in the Majors (min. 50 PA).

Leone's ERA last season, the lowest of his big league career. He didn't appear in a MLB game until June 1 and his 1.51 ERA was the third-lowest in the NL from June 1 to the end of the year (min. 40 games).

# **IRONIC, DON'T YA THINK?**

Was one of six SF relievers with at least 50 appearances and a sub-3.00 ERA last year. The only other team in MLB history to have as many relievers in the same season was the 2014 Mariners where Leone was also part of that group of six.



Graduated from Norwich Free Academy (Conn.) where he played high school baseball and was an All-State selection his junior and senior seasons. Was rated as the No. 1 prospect in Connecticut during his senior season by Perfect Game.



Grew up a Boston Red Sox fan and his favorite player was Pedro Martinez.



His nickname for Player Weekend in the past has been "Dominator".



He and his wife, Lauren, were married in 2016 and have a son, Joseph.

## *Jumpman*

Had a pair of Air Jordans cleated and wore them as his game cleats in 2021. Has many pairs of Jordans and also has some matching pairs with his son, Joseph.



#### **MLB DEBUT**

April 6, 2014 at OAK (w/SEA)

#### FIRST MLB HIT (AS A BATTER)

None

#### FIRST MLB WIN

May 22, 2014 vs. HOU (w/SEA)

#### FIRST MLB SAVE

September 11, 2017 vs. BAL (w/TOR)

#### CAREER HIGHS AND STREAKS **◄**

#### INNINGS PITCHED (STARTER)

2.0 (2x), last: 9/13/21 vs. SD (w/SF)

#### INNINGS PITCHED (RELIEF)

3.0, 6/16/17 vs. CHW (w/TOR)

#### MOST STRIKEOUTS

5, 5/14/14 vs. TB (w/SEA)

#### HITS ALLOWED

6. 4/26/19 vs. CIN (w/STL)

#### **RUNS ALLOWED**

6 (2x), last: 5/5/19 at CHC (w/STL)

#### WALKS

3 (4x), last: 7/23/21 vs. PIT (w/SF)

#### HOME RUNS ALLOWED

2 (3x), last: 4/3/18 at MIL (w/STL)

#### SCORELESS INNINGS STREAK

14.1, 6/25-7/28/17 (w/TOR)

#### 10+ STRIKEOUT GMS

None

#### WINNING STREAK

6 games, 7/19-9/27/14

#### LOSING STREAK

6 games, 4/13/15-9/9/16

#### **CAREER TRANSACTIONS 4**

on November 18, 2016.



Selected by Seattle in the 16th round of the 2012 First-Year Player Draft; signed by Mariners scout Garrett Ball.

#### Welcomed by Arizona from Seattle along with C



Welington Castillo, OF Gabriel Guerrero and IF Jack Reinheimer on June 3, 2014. LHP Vidal Nuno III and OF Mark Trumbo joined Seattle in return.
Claimed off waivers by the Toronto from Arizona



Placed on the Bereavement/Family Medical Emergency list from August 13-16, 2017.



Welcomed by St. Louis from Toronto along with RHP Conner Greene on January 19, 2018. OF Randal Grichuk joined Toronto in return.



Placed on the 10-day injured list on May 6, 2018 (right upper arm nerve irritation)...transferred to the 60-day injured list on May 30 and was on the 60-day injured list from May 30-August 25.



Signed by Cleveland as a minor league free agent on January 23, 2020.



Signed by San Francisco as a minor league free agent on December 9, 2020.



Played college baseball at Clemson University from 2010-2012. Giants OF Steven Duggar missed playing with Leone by a year, staring his collegiate career at Clemson in 2013.



Leone struggled during his junior year at Clemson and it was then he taught himself how to throw a cut fastball by watching YouTube videos of Mariano Rivera.



Ranked among AL rookie relief pitchers in strikeouts (70, 2nd), ERA (2.17, 3rd), opponent's batting average (.217, 3rd), innings pitched (66.1, 4th) and appearances (57, T4th) in 2014.

#### **2021 SEASON**

- Was one of six SF relievers with at least 50 appearances and a sub-3.00 ERA...the only other team in MLB history to have as many relievers in the same season was the 2014 Mariners where Leone was also part of that group of six.
- His 1.51 ERA from June 1 through the end of the season was the third lowest in the NL (min. 40g) behind NYM's Aaron Loup (0.41) and teammate Jose Alvarez (1.50).
- Opposing hitters were 7-for-50 (.140) off him with RISP...with RISP and two outs Leone was even tougher on opposing hitters (2x21, .095 BAA)
- Went 3-1 with a minuscule 0.39 ERA (3er, 23.1ip) in 24 road games...his 0.39 road ERA was lowest in the Majors (min. 24 road app)

- · Batters went 5-for-55 (.091) off his slider...the .091 BAA against his slider was sixth-lowest in the Majors (min. 50 PA).
- Did not allow a homer in his final 34.2 innings.
- Began the year at the Alternate Site and made seven appearances for Sacramento before being recalled.

#### POSTSEASON

- Made his first career postseason appearance on October 9 for Game 2 of the NLDS.
- In two postseason outings, allowed three runs on four hits with two walks and a strikeout in 1.2 innings...he also allowed his two inherited runners to score.

#### **LEONE CAREER PITCHING**

| Year Club           | W-L   | ERA   | G   | GS | CG-SH | sv | IP    | Н   | R   | ER  | HR | НВ | BB  | S0  | WP | AVG  |
|---------------------|-------|-------|-----|----|-------|----|-------|-----|-----|-----|----|----|-----|-----|----|------|
| 2012 Everett-A      | 3-0   | 1.36  | 19  | 0  | 0-0   | 5  | 33.0  | 20  | 6   | 5   | 0  | 1  | 19  | 39  | 1  | .177 |
| 2013 Clinton-A      | 0-0   | 0.00  | 3   | 0  | 0-0   | 0  | 6.1   | 6   | 1   | 0   | 0  | 0  | 4   | 10  | 2  | .250 |
| High Desert-A       | 0-1   | 2.50  | 29  | 0  | 0-0   | 12 | 39.2  | 31  | 11  | 11  | 2  | 1  | 9   | 37  | 2  | .220 |
| Jackson-AA          | 1-2   | 2.50  | 16  | 0  | 0-0   | 4  | 18.0  | 12  | 6   | 5   | 2  | 0  | 5   | 17  | 2  | .182 |
| 2014 Seattle        | 8-2   | 2.17  | 57  | 0  | 0-0   | 0  | 66.1  | 52  | 18  | 16  | 4  | 3  | 25  | 70  | 4  | .217 |
| 2015 Tacoma-AAA     | 1-1   | 7.71  | 8   | 0  | 0-0   | 1  | 9.1   | 10  | 8   | 8   | 1  | 0  | 5   | 8   | 0  | .270 |
| Seattle             | 0-4   | 6.35  | 10  | 0  | 0-0   | 0  | 11.1  | 11  | 9   | 8   | 1  | 0  | 9   | 7   | 2  | .244 |
| Arizona             | 0-1   | 14.73 | 3   | 0  | 0-0   | 0  | 3.2   | 8   | 6   | 6   | 1  | 1  | 0   | 2   | 0  | .444 |
| Mobile-AA           | 1-2   | 3.90  | 19  | 0  | 0-0   | 0  | 27.2  | 22  | 12  | 12  | 1  | 1  | 12  | 28  | 3  | .218 |
| 2016 Reno-AAA       | 5-2   | 3.34  | 33  | 0  | 0-0   | 1  | 35.0  | 25  | 14  | 13  | 4  | 1  | 11  | 36  | 6  | .202 |
| Arizona             | 0-1   | 6.33  | 25  | 0  | 0-0   | 0  | 27.0  | 45  | 21  | 19  | 7  | 1  | 12  | 23  | 4  | .391 |
| 2017 Toronto        | 3-0   | 2.56  | 65  | 0  | 0-0   | 1  | 70.1  | 51  | 22  | 20  | 6  | 0  | 23  | 81  | 8  | .202 |
| Buffalo-AAA         | 0-0   | 4.50  | 4   | 0  | 0-0   | 0  | 4.0   | 4   | 2   | 2   | 0  | 0  | 1   | 4   | 0  | .267 |
| 2018 St. Louis      | 1-2   | 4.50  | 29  | 0  | 0-0   | 0  | 24.0  | 27  | 12  | 12  | 3  | 0  | 8   | 26  | 0  | .287 |
| Memphis-AAA         | 1-1   | 7.20  | 10  | 0  | 0-0   | 0  | 10.0  | 14  | 8   | 8   | 3  | 1  | 6   | 7   | 1  | .333 |
| 2019 St. Louis      | 1-0   | 5.53  | 40  | 0  | 0-0   | 1  | 40.2  | 39  | 28  | 25  | 9  | 0  | 22  | 46  | 1  | .250 |
| Memphis-AAA         | 1-0   | 2.84  | 23  | 0  | 0-0   | 0  | 31.2  | 20  | 10  | 10  | 3  | 2  | 14  | 42  | 4  | .175 |
| 2020 Cleveland      | 0-0   | 8.38  | 12  | 0  | 0-0   | 0  | 9.2   | 14  | 9   | 9   | 3  | 0  | 5   | 16  | 1  | .333 |
| 2021 Sacramento-AAA | 0-1   | 1.00  | 7   | 1  | 0-0   | 2  | 9.0   | 6   | 1   | 1   | 0  | 0  | 3   | 16  | 1  | .194 |
| San Francisco       | 4-5   | 1.51  | 57  | 4  | 0-0   | 2  | 53.2  | 37  | 15  | 9   | 2  | 1  | 22  | 50  | 2  | .195 |
| Minor Totals        | 13-10 | 3.02  | 171 | 1  | 0-0   | 25 | 223.2 | 170 | 79  | 75  | 16 | 7  | 89  | 244 | 22 | .210 |
| A.L. Totals         | 11-6  | 3.03  | 144 | 0  | 0-0   | 1  | 157.2 | 128 | 58  | 53  | 14 | 3  | 62  | 174 | 15 | .221 |
| N.L. Totals         | 6-9   | 4.29  | 154 | 4  | 0-0   | 3  | 149.0 | 156 | 82  | 71  | 22 | 3  | 64  | 147 | 7  | .272 |
| M.L. Totals         | 17-15 | 3.64  | 298 | 4  | 0-0   | 4  | 306.2 | 284 | 140 | 124 | 36 | 6  | 126 | 321 | 22 | .246 |

Led League

#### LEONE'S M.L. BATTING

| M.L Batting | AVG | G   | AB | R | Н | 2B | 3B | HR | RBI | SH | SF | HP | BB-I | S0 | SB-CS | SLG | OBP | OPS | Е |
|-------------|-----|-----|----|---|---|----|----|----|-----|----|----|----|------|----|-------|-----|-----|-----|---|
| Career      |     | 298 | 0  | 0 | 0 | 0  | 0  | 0  | 0   | 0  | 0  | 0  | 0-0  | 0  | 0-0   |     |     |     | 2 |

LAST HOME RUN: None

#### CAREER FIELDING RECORD

| M.L. Fielding Position | n PCI  | G   | PU | А  | E | 10 | UP |  |
|------------------------|--------|-----|----|----|---|----|----|--|
| Career Pitche          | r .953 | 298 | 12 | 29 | 2 | 43 | 2  |  |

#### DIVISION SERIES RECORD

| Year Club, Opp  | W-L | ERA   | G | GS | CG-SH | SV | IP  | Н | R | ER | HR | HB | ВВ | S0 | WP | AVG  |
|-----------------|-----|-------|---|----|-------|----|-----|---|---|----|----|----|----|----|----|------|
| 2021 SF vs. LAD | 0-0 | 16.20 | 2 | 0  | 0-0   | 0  | 1.2 | 4 | 3 | 3  | 0  | 0  | 2  | 1  | 0  | .444 |



up was the Braves because they were the closest team to his home. Favorite player was Chipper Jones.

He and his wife, Autumn, were married in 2019. The couple welcomed their first child, Wyatt James Littell, on January 20, 2022.

SFGIANTS.COM



| MLB | ם | ΕB | UT |
|-----|---|----|----|

June 5, 2018 vs. CHW (2) (w/MIN)

#### FIRST MLB HIT (AS A BATTER)

Sept. 10, 2021 at CHC (w/SF) (single)

#### FIRST MLB WIN

June 18, 2019 vs. BOS (w/MIN)

#### FIRST MLB SAVE

August 8, 2021 at MIL (w/SF)

#### CAREER HIGHS AND STREAKS ◀

#### INNINGS PITCHED (STARTER)

4.0. 9/30/18 vs. CHW (w/MIN)

#### **INNINGS PITCHED (RELIEF)**

4.1, 5/30/19 at TB (w/MIN)

#### MOST STRIKEOUTS

4 (4x), last: 9/30/21 vs. ARI (w/SF)

#### HITS ALLOWED

10, 5/30/19 at TB (w/MIN)

#### **RUNS ALLOWED**

8. 5/30/19 at TB (w/MIN)

4, 6/5/18 vs. CHW (2) (w/MIN)

**HOME RUNS ALLOWED** 

3, 7/25/20 at CHW (w/MIN)

#### SCORELESS INNINGS STREAK

14.0, 7/21-9/17/19 (w/MIN)

#### 10+ STRIKEOUT GMS

#### WINNING STREAK

10 games, 6/18/19-present

#### LOSING STREAK

2 games, 6/5-7/2/18

#### **CAREER TRANSACTIONS**



Selected by Seattle in the 11th round of the 2013 First-Year Player Draft; signed by Mariners scout



Welcomed by New York-AL from Seattle on November 18, 2016. LHP James Pazos joined Seattle in return.



Welcomed by Minnesota from New York-AL on July 30, 2017 along with LHP Dietrich Enns. LHP Jaime García joined the Yankees in return.



Placed on the 10-day injured list from August 1 (retro to July 31)-August 13, 2020 (left ham-



Placed on the 10-day injured list from August 22-September 6, 2020 (right elbow inflammation).



Signed by San Francisco to a minor league contract on February 9, 2021.

## ONE OF MY FAVORITE BASEBALL MEMORIES IS...

Got his first professional at-bat on May 15, 2021 at Pittsburgh. Gabe Kapler instructed Littell not to swing and he took three fastballs and struck out looking.

In his second at-bat on September 10 at Chicago-NL he got out of the dugout before Kapler could tell him not to swing. After getting advice from Donnie Ecker that his best shot for a hit was to slap it through the hole at 2nd base, Littell told Buster Posey on his way to the on-deck circle "Hey, watch this, I'm going to get a hit". He smoked a single to right-center off Kyle Hendricks. He was given the ball and the lineup card and said it was his favorite baseball moment to date.



Graduated from Eastern Alliance High School in Haw River, NC where he also was a tight end on the football team. He was committed to attending Appalachian State University before signing after being drafted in 2013.



Has been traded twice in his career, first on November 18, 2016 from Seattle to New York-AL in exchange for LHP James Pazos. Was traded again on July 30, 2017, this time going to Minnesota along with LHP Dietrich Enns in exchange for LHP Jaime García.

#### 2021 SEASON

- Appeared in a career-high 63 games in his first season with the Giants while also setting career bests in innings (61.2) and strikeouts (63).
- Was one of the six Giants relievers with at least 50 appearances and a sub-3.00 ERA.
- Posted a 3.44 ERA in his first stint with SF (38 games) from April 30-July 27...was recalled from Triple-A on Aug. 7 and went 4-0-2 with a 2.28 ERA (7er, 27.2ip) and 38 strikeouts while limiting hitters to a .175 clip the rest of the regular season.
- Held opponents scoreless in 47 of 63 outings.
- Stranded 16-of-23 inherited runners this season (69.6%).
- Used his four-seam fastball 57.8% of the time...opponents were 20-for-120 (.167) with 50 strikeouts.

#### **POSTSEASON**

- Was on his second career postseason roster.
- In two NLDS appearances, allowed three runs on six hits with a homer and five strikeouts in 2.2 innings.

#### LITTELL CAREER PITCHING

| W-L   | ERA  | G  | GS  | CG-SH   | sv  | IP   | Н   | R  | ER  | HR  | НВ   | BB   | SO  | WP   | AVG  |
|-------|--|--|---|---|---|--|---|--|---|---|--|--|---|--|------|
| 0-6   | 5.94   | 10   | 7   | 0-0   | 1   | 33.1   | 39  | 27   | 22  | 2   | 1  | 13   | 28  | 4  | .291 |
| 5-5   | 4.52   | 13   | 13  | 0-0   | 0   | 69.2   | 75  | 38   | 35  | 3   | 8  | 12   | 64  | 1  | .275 |
| 3-6   | 3.91   | 21   | 21  | 0-0   | 0   | 112.2  | 121   | 63   | 49  | 4   | 4  | 30   | 84  | 5  | .272 |
| 5-5   | 2.76   | 16   | 16  | 2-0   | 0   | 97.2   | 94  | 35   | 30  | 5   | 4  | 21   | 95  | 2  | .258 |
| 8-1   | 2.51   | 12   | 11  | 0-0   | 0   | 68.0   | 64  | 21   | 19  | 3   | 3  | 13   | 61  | 4  | .246 |
| 9-1   | 1.77   | 13   | 11  | 2-0   | 0   | 71.1   | 65  | 17   | 14  | 4   | 4  | 15   | 57  | 2  | .251 |
| 5-0   | 2.05   | 7  | 7   | 0-0   | 0   | 44.0   | 37  | 14   | 10  | 3   | 0  | 8  | 52  | 3  | .224 |
| 5-0   | 2.81   | 7  | 7   | 0-0   | 0   | 41.2   | 33  | 16   | 13  | 1   | 5  | 18   | 33  | 3  | .223 |
| 0-3   | 5.87   | 5  | 5   | 0-0   | 0   | 23.0   | 28  | 15   | 15  | 3   | 1  | 7  | 32  | 2  | .308 |
| 0-2   | 6.20   | 8  | 2   | 0-0   | 0   | 20.1   | 25  | 17   | 14  | 3   | 4  | 11   | 14  | 0  | .298 |
| 6-6   | 3.57   | 19   | 15  | 0-0   | 0   | 106.0  | 100   | 47   | 42  | 5   | 4  | 40   | 98  | 4  | .248 |
| 3-3   | 3.71   | 20   | 7   | 0-0   | 1   | 63.0   | 55  | 29   | 26  | 11  | 2  | 25   | 68  | 4  | .234 |
| 6-0   | 2.68   | 29   | 0   | 0-0   | 0   | 37.0   | 34  | 12   | 11  | 4   | 0  | 9  | 32  | 0  | .250 |
| 0-0   | 9.95   | 6  | 0   | 0-0   | 0   | 6.1  | 12  | 7  | 7   | 5   | 1  | 3  | 3   | 1  | .444 |
| 4-0   | 2.92   | 63   | 2   | 0-0   | 2   | 61.2   | 46  | 24   | 20  | 7   | 2  | 24   | 63  | 3  | .207 |
| 0-0   | 9.00   | 2  | 0   | 0-0   | 0   | 2.0  | 4   | 2  | 2   | 1   | 0  | 2  | 1   | 2  | .444 |
| 49-36 | 3.40   | 145  | 120   | 4-0   | 2   | 732.1  | 715   | 324  | 277   | 45  | 36   | 204  | 673   | 36   | .256 |
| 6-2   | 4.52   | 43   | 2   | 0-0   | 0   | 63.2   | 71  | 36   | 32  | 12  | 5  | 23   | 49  | 1  | .316 |
| 4-0   | 2.92   | 63   | 2   | 0-0   | 2   | 61.2   | 46  | 24   | 20  | 7   | 2  | 24   | 63  | 3  | .207 |
| 10-2  | 3.73   | 106  | 4   | 0-0   | 2   | 125.1  | 117   | 60   | 52  | 19  | 7  | 47   | 112   | 4  | .249 |
|       | 0-6<br>5-5<br>3-6<br>5-5<br>8-1<br>9-1<br>5-0<br>0-3<br>0-2<br>6-6<br>3-3<br>6-0<br>0-0<br>4-0<br>0-0<br>49-36<br>6-2<br>4-0 | 0-6 5.94 5-5 4.52 3-6 3.91 5-5 2.76 8-1 2.51 9-1 1.77 5-0 2.05 5-0 2.81 0-3 5.87 0-2 6.20 6-6 3.57 3-3 3.71 6-0 2.68 0-0 9.95 4-0 2.92 0-0 9.00 49-36 3.40 6-2 4.52 4.52 | 0-6 5.94 10 5-5 4.52 13 3-6 3.91 21 5-5 2.76 16 8-1 2.51 12 9-1 1.77 13 5-0 2.05 7 5-0 2.81 7 0-3 5.87 5 0-2 6.20 8 6-6 3.57 19 3-3 3.71 20 6-0 2.68 29 0-0 9.95 63 0-0 9.00 2 49-36 3.40 145 6-2 4.52 43 | 0-6 5.94 10 7 5-5 4.52 13 13 3-6 3.91 21 21 5-5 2.76 16 16 8-1 2.51 12 11 9-1 1.77 13 11 5-0 2.05 7 7 0-3 5.87 5 5 0-2 6.20 8 2 0-0 2.68 29 0 0-0 9.95 6 0-0 9.95 6 0-0 9.90 2 0 49-36 3.40 145 120 6-2 4.52 43 2 6-2 4.52 43 2 | 0-6 5.94 10 7 0-0 5-5 4.52 13 13 0-0 3-6 3.91 21 21 0-0 8-1 2.51 12 11 0-0 9-1 1.77 13 11 2-0 5-0 2.05 7 7 0-0 5-0 2.81 7 7 0-0 0-3 5.87 5 5 0-0 0-2 6.20 8 2 0-0 6-6 3.57 19 15 0-0 3-3 3.71 20 7 0-0 6-6 2.68 29 0 0-0 0-0 9.95 6 0 0-0 4-0 2.92 63 2 0-0 0-0 9.00 2 0 0-0 49-36 3.40 145 120 4-0 4-0 2.92 63 2 0-0 6-6-2 4.52 43 2 0-0 6-6-2 4.52 43 2 0-0 | 0-6 5.94 10 7 0-0 1 5-5 4.52 13 13 0-0 0 3-6 3.91 21 21 0-0 0 5-5 5.76 16 16 2-0 0 8-1 2.51 12 11 0-0 0 9-1 1.77 13 11 2-0 0 5-0 2.05 7 7 0-0 0 5-0 2.81 7 7 0-0 0 0-3 5.87 5 5 0-0 0 0-2 6.20 8 2 0-0 0 0-2 6.20 8 2 0-0 0 0-3 3.71 20 7 0-0 1 6-6 3.57 19 15 0-0 0 3-3 3.71 20 7 0-0 1 6-0 2.68 29 0 0-0 0 0-0 9.95 6 0 0-0 0 0-0 9.95 6 0 0-0 0 49-36 3.40 145 120 4-0 2 6-2 4.52 43 2 0-0 0 49-36 3.40 145 120 4-0 2 6-2 4.52 43 2 0-0 2 | 0-6         5.94         10         7         0-0         1         33.1           5-5         4.52         13         13         0-0         0         69.2           3-6         3.91         21         21         0-0         0         112.2           5-5         5.276         16         16         2-0         0         97.2           8-1         2.51         12         11         0-0         0         68.0           9-1         1.77         13         11         2-0         0         71.1           5-0         2.05         7         7         0-0         0         44.0           5-0         2.81         7         7         0-0         0         41.2           0-3         5.87         5         5         0-0         0         23.0           0-2         6.20         8         2         0-0         0         20.1           3-3         3.71         20         7         0-0         106.0         37.0           6-0         2.68         29         0         0-0         0         61.2           0-0         9.95         6 <t< td=""><td>0-6 5.94 10 7 0-0 1 33.1 39 5-5 4.52 13 13 0-0 0 69.2 75 3-6 3.91 21 21 0-0 0 112.2 121 5-5 5.76 16 16 2-0 0 97.2 94 8-1 2.51 12 11 0-0 0 68.0 64 9-1 1.77 13 11 2-0 0 71.1 65 5-0 2.05 7 7 0-0 0 44.0 37 5-0 2.81 7 7 0-0 0 44.2 33 0-3 5.87 5 5 0-0 0 23.0 28 0-2 6.20 8 2 0-0 0 23.0 28 0-2 6.20 8 2 0-0 0 106.0 100 3-3 3.71 20 7 0-0 1 63.0 55 6-0 2.68 29 0 0-0 0 37.0 34 0-0 9.95 6 0 0-0 0 6.1 12 4-0 2.92 63 2 0-0 0 2.0 4 49-36 3.40 145 120 4-0 2 732.1 715 6-2 4.52 43 2 0-0 0 63.2 71 6-2 4.52 45 2 0-0 0 63.2 71 6-6-2 4.52 43 2 0-0 0 63.2 71</td><td>0-6         5.94         10         7         0-0         1         33.1         39         27           5-5         4.52         13         13         0-0         0         69.2         75         38           3-6         3.91         21         21         0-0         0         112.2         121         16           5-5         5.276         16         16         2-0         0         97.2         94         35           8-1         2.51         12         11         0-0         0         68.0         64         21           9-1         1.77         13         11         2-0         0         71.1         65         17           5-0         2.05         7         7         0-0         0         44.0         37         14           5-0         2.81         7         7         0-0         0         44.2         33         16           6-2         4.62         8         2         0-0         0         23.0         28         15           0-2         6.20         8         2         0-0         0         20.1         25         17</td><td>0-6 5.94 10 7 0-0 1 33.1 39 27 22 5-5 4.52 13 13 0-0 0 69.2 75 38 35 3-6 3.91 21 21 0-0 0 112.2 121 63 49 5-5 2.51 12 11 0-0 0 68.0 64 21 19 9-1 1.77 13 11 2-0 0 71.1 65 17 14 5-0 2.05 7 7 0-0 0 44.0 37 14 10 5-0 2.05 7 7 0-0 0 44.0 37 14 10 0-3 5.87 5 5 5 0-0 0 23.0 28 15 15 15 0-2 6.20 8 2 0-0 0 23.0 28 15 15 15 0-2 6.20 8 2 0-0 0 106.0 100 47 42 3-3 3.71 20 7 0-0 1 63.0 55 29 26 6-0 2.68 29 0 0-0 0 37.0 34 12 11 0-0 9.95 6 0 0-0 0 6.1 12 7 7 4-0 2.92 63 2 0-0 0 2.0 4 2 2 49-36 3.40 145 120 4-0 2 732.1 715 324 277 6-2 4.52 452 43 2 0-0 0 63.2 71 36 324 277 6-2 4.52 43 2 0-0 0 63.2 71 36 324 277 6-2 4.52 452 452 0-0 0 661.2 46 24 20</td><td>0-6 5.94 10 7 0-0 1 33.1 39 27 22 2 5 5 5 4.52 13 13 0-0 0 69.2 75 38 35 3 3 6 3.9 6 3.91 21 21 0-0 0 112.2 121 63 49 4 5 5 5 2.55 12 11 0-0 0 68.0 64 21 19 3 5 5 5 2.55 12 11 0-0 0 68.0 64 21 19 3 9 1 1.77 13 11 2-0 0 71.1 65 17 14 4 5 5 0 2.05 7 7 0-0 0 44.0 37 14 10 3 10 3 5 0 2.81 7 7 0-0 0 44.0 37 14 10 3 10 3 5 0 2.81 7 7 0-0 0 41.2 33 16 13 1 0-3 5.87 5 5 0-0 0 20.1 25 17 14 3 10 3 0-2 6.20 8 2 0-0 0 20.1 25 17 14 3 5 0 0-2 6.20 8 2 0-0 0 20.1 25 17 14 3 5 0 0-2 6.20 8 2 0-0 0 37.0 34 12 11 4 0 0-0 2.68 29 0 0-0 0 37.0 34 12 11 4 0 0-0 9.95 6 0 0-0 0 37.0 34 12 11 4 0 0-0 9.95 6 0 0-0 0 6.1 12 7 7 5 10 0-0 9.95 6 0 0-0 0 6.1 12 7 7 5 0 0-0 9.00 2 0 0-0 0 2.0 4 2 2 1 14 9-36 3.40 145 120 4-0 2 732.1 715 324 277 45 6-2 4.52 43 2 0-0 0 63.2 71 36 32 12 40 0 2.92 63 2 0-0 0 63.2 71 36 32 12 40 0 2.92 63 2 0-0 0 63.2 71 36 32 12 40 0 2.92 63 2 0-0 0 63.2 71 36 32 12</td><td>0-6 5.94 10 7 0-0 1 33.1 39 27 22 2 1 5.5 4.52 13 13 0-0 0 69.2 75 38 35 3 8 35 3 8 36 3.6 3.9 21 21 21 0-0 0 112.2 121 63 49 4 4 5.5 5 2.6 16 16 2-0 0 9.7.2 94 35 30 5 4 8 8-1 2.51 12 11 0-0 0 68.0 64 21 19 3 3 9.1 1.77 13 11 2-0 0 71.1 65 17 14 4 4 4 5.0 2.05 7 7 0-0 0 44.0 37 14 10 3 0 5.0 2.05 7 7 0-0 0 44.0 37 14 10 3 0 5.0 2.05 7 7 0-0 0 44.2 33 16 13 1 5 0.3 5.0 2.81 7 7 0-0 0 41.2 33 16 13 1 5 0.3 5.0 2.81 7 7 0-0 0 23.0 28 15 15 3 1 0.2 6.0 3.57 19 15 0-0 0 106.0 100 47 42 5 4 3.3 3.3 1.2 0.2 6.0 2.68 29 0 0-0 0 37.0 34 12 11 4 0 0 0.0 9.95 6 0 0.0 0 37.0 34 12 11 4 0 0 0.0 9.95 6 0 0.0 0 0 0.0 1 12 7 7 5 1 0.0 0 9.00 2 0 0.0 0 0 0.0 4 2 2 2 1 0 0 0.0 9.00 2.0 4.0 2 7 2.0 0 63.2 71 36 324 277 45 36 6-2 4.52 452 452 45 0.0 0 661.2 17 36 24 20 7 2</td><td>0-6 5.94 10 7 0-0 1 33.1 39 27 22 2 1 13 5-5 4.52 13 13 0-0 0 69.2 75 38 35 3 8 12 3-6 3.91 21 21 0-0 0 112.2 121 63 49 4 4 30 5-5 5.276 16 16 2-0 0 97.2 94 35 30 5 4 21 8-1 2.51 12 11 0-0 0 68.0 64 21 19 3 3 13 9-1 1.77 13 11 2-0 0 71.1 65 17 14 4 4 15 5-0 2.05 7 7 0-0 0 44.0 37 14 10 3 0 8 5-0 2.81 7 7 0-0 0 41.2 33 16 13 1 5 18 0-3 5.87 5 5 0-0 0 23.0 28 15 15 3 1 7 0-2 6.20 8 2 0-0 0 20.1 25 17 14 3 4 11 0-2 6.20 8 2 0-0 0 20.1 25 17 14 3 4 11 0-3 3.37 12 0 7 0-0 166.0 100 47 42 5 4 40 3-3 3.71 20 7 0-0 0 61.1 2 7 7 5 1 3 4-0 2.92 63 2 0-0 0 2.0 4 2 2 1 1 4 0 9 0-0 9.95 6 0 0-0 0 6.1 12 7 7 5 1 3 4-0 2.92 63 2 0-0 0 2.0 4 2 2 1 1 0 2 49-36 3.40 145 120 4-0 2 732.1 715 324 277 45 36 204 6-6 4.52 43 2 0-0 0 63.2 71 36 32 12 5 23 4-0 2.92 63 2 0-0 0 63.2 71 36 32 12 5 23 4-0 2.92 63 2 0-0 0 63.2 71 36 32 12 5 23 4-0 2.92 63 2 0-0 0 66.2 46 24 20 7 2 24</td><td>0-6 5.94 10 7 0-0 1 33.1 39 27 22 2 1 1 13 28 5-5 4.52 13 13 0-0 0 69.2 75 38 35 3 8 12 64 3-6 3.91 21 21 0-0 0 112.2 121 63 49 4 4 30 84 5-5 2.76 16 16 2-0 0 97.2 94 35 30 5 4 21 95 8-1 2.51 12 11 0-0 0 68.0 64 21 19 3 3 13 61 9-1 1.77 13 11 2-0 0 71.1 65 17 14 4 4 15 57 5-0 2.05 7 7 0-0 0 44.0 37 14 10 3 0 8 52 5-0 2.81 7 7 0-0 0 44.0 37 14 10 3 0 8 52 5-0 2.81 7 7 0-0 0 44.2 33 16 13 1 5 18 33 0-3 5.87 5 5 0-0 0 23.0 28 15 15 3 1 7 7 32 0-2 6.20 8 2 0-0 0 20.1 25 17 14 3 4 11 14 3 4 11 14 6-6 3.57 19 15 0-0 0 16.6 100 47 42 5 4 40 98 3-3 3.71 20 7 0-0 1 63.0 55 29 26 11 2 25 68 6-0 2.68 29 0 0-0 0 37.0 34 12 11 4 0 9 3 2 0-0 9.95 6 0 0-0 0 6.1 12 7 7 5 1 3 3 2 0-0 9.00 2.92 6.00 2.92 6.00 2 0 0-0 0 6.1 12 7 7 5 1 3 3 0 -0 9.00 2 0 0-0 0 0 2.0 4 2 2 1 0 2 1 49-36 3.40 145 120 4-0 2 732.1 715 324 277 45 36 204 673 4-0 2.92 63 2 0-0 0 63.2 71 36 32 12 5 23 49 4-0 2.92 63 2 0-0 0 663.2 71 36 32 12 5 23 49 4-0 2.92 63 2 0-0 0 663.2 71 36 32 12 5 23 49 4-0 2.92 63 2 0-0 0 661.2 46 24 20 7 2 24 63</td><td>0-6</td></t<> | 0-6 5.94 10 7 0-0 1 33.1 39 5-5 4.52 13 13 0-0 0 69.2 75 3-6 3.91 21 21 0-0 0 112.2 121 5-5 5.76 16 16 2-0 0 97.2 94 8-1 2.51 12 11 0-0 0 68.0 64 9-1 1.77 13 11 2-0 0 71.1 65 5-0 2.05 7 7 0-0 0 44.0 37 5-0 2.81 7 7 0-0 0 44.2 33 0-3 5.87 5 5 0-0 0 23.0 28 0-2 6.20 8 2 0-0 0 23.0 28 0-2 6.20 8 2 0-0 0 106.0 100 3-3 3.71 20 7 0-0 1 63.0 55 6-0 2.68 29 0 0-0 0 37.0 34 0-0 9.95 6 0 0-0 0 6.1 12 4-0 2.92 63 2 0-0 0 2.0 4 49-36 3.40 145 120 4-0 2 732.1 715 6-2 4.52 43 2 0-0 0 63.2 71 6-2 4.52 45 2 0-0 0 63.2 71 6-6-2 4.52 43 2 0-0 0 63.2 71 | 0-6         5.94         10         7         0-0         1         33.1         39         27           5-5         4.52         13         13         0-0         0         69.2         75         38           3-6         3.91         21         21         0-0         0         112.2         121         16           5-5         5.276         16         16         2-0         0         97.2         94         35           8-1         2.51         12         11         0-0         0         68.0         64         21           9-1         1.77         13         11         2-0         0         71.1         65         17           5-0         2.05         7         7         0-0         0         44.0         37         14           5-0         2.81         7         7         0-0         0         44.2         33         16           6-2         4.62         8         2         0-0         0         23.0         28         15           0-2         6.20         8         2         0-0         0         20.1         25         17 | 0-6 5.94 10 7 0-0 1 33.1 39 27 22 5-5 4.52 13 13 0-0 0 69.2 75 38 35 3-6 3.91 21 21 0-0 0 112.2 121 63 49 5-5 2.51 12 11 0-0 0 68.0 64 21 19 9-1 1.77 13 11 2-0 0 71.1 65 17 14 5-0 2.05 7 7 0-0 0 44.0 37 14 10 5-0 2.05 7 7 0-0 0 44.0 37 14 10 0-3 5.87 5 5 5 0-0 0 23.0 28 15 15 15 0-2 6.20 8 2 0-0 0 23.0 28 15 15 15 0-2 6.20 8 2 0-0 0 106.0 100 47 42 3-3 3.71 20 7 0-0 1 63.0 55 29 26 6-0 2.68 29 0 0-0 0 37.0 34 12 11 0-0 9.95 6 0 0-0 0 6.1 12 7 7 4-0 2.92 63 2 0-0 0 2.0 4 2 2 49-36 3.40 145 120 4-0 2 732.1 715 324 277 6-2 4.52 452 43 2 0-0 0 63.2 71 36 324 277 6-2 4.52 43 2 0-0 0 63.2 71 36 324 277 6-2 4.52 452 452 0-0 0 661.2 46 24 20 | 0-6 5.94 10 7 0-0 1 33.1 39 27 22 2 5 5 5 4.52 13 13 0-0 0 69.2 75 38 35 3 3 6 3.9 6 3.91 21 21 0-0 0 112.2 121 63 49 4 5 5 5 2.55 12 11 0-0 0 68.0 64 21 19 3 5 5 5 2.55 12 11 0-0 0 68.0 64 21 19 3 9 1 1.77 13 11 2-0 0 71.1 65 17 14 4 5 5 0 2.05 7 7 0-0 0 44.0 37 14 10 3 10 3 5 0 2.81 7 7 0-0 0 44.0 37 14 10 3 10 3 5 0 2.81 7 7 0-0 0 41.2 33 16 13 1 0-3 5.87 5 5 0-0 0 20.1 25 17 14 3 10 3 0-2 6.20 8 2 0-0 0 20.1 25 17 14 3 5 0 0-2 6.20 8 2 0-0 0 20.1 25 17 14 3 5 0 0-2 6.20 8 2 0-0 0 37.0 34 12 11 4 0 0-0 2.68 29 0 0-0 0 37.0 34 12 11 4 0 0-0 9.95 6 0 0-0 0 37.0 34 12 11 4 0 0-0 9.95 6 0 0-0 0 6.1 12 7 7 5 10 0-0 9.95 6 0 0-0 0 6.1 12 7 7 5 0 0-0 9.00 2 0 0-0 0 2.0 4 2 2 1 14 9-36 3.40 145 120 4-0 2 732.1 715 324 277 45 6-2 4.52 43 2 0-0 0 63.2 71 36 32 12 40 0 2.92 63 2 0-0 0 63.2 71 36 32 12 40 0 2.92 63 2 0-0 0 63.2 71 36 32 12 40 0 2.92 63 2 0-0 0 63.2 71 36 32 12 | 0-6 5.94 10 7 0-0 1 33.1 39 27 22 2 1 5.5 4.52 13 13 0-0 0 69.2 75 38 35 3 8 35 3 8 36 3.6 3.9 21 21 21 0-0 0 112.2 121 63 49 4 4 5.5 5 2.6 16 16 2-0 0 9.7.2 94 35 30 5 4 8 8-1 2.51 12 11 0-0 0 68.0 64 21 19 3 3 9.1 1.77 13 11 2-0 0 71.1 65 17 14 4 4 4 5.0 2.05 7 7 0-0 0 44.0 37 14 10 3 0 5.0 2.05 7 7 0-0 0 44.0 37 14 10 3 0 5.0 2.05 7 7 0-0 0 44.2 33 16 13 1 5 0.3 5.0 2.81 7 7 0-0 0 41.2 33 16 13 1 5 0.3 5.0 2.81 7 7 0-0 0 23.0 28 15 15 3 1 0.2 6.0 3.57 19 15 0-0 0 106.0 100 47 42 5 4 3.3 3.3 1.2 0.2 6.0 2.68 29 0 0-0 0 37.0 34 12 11 4 0 0 0.0 9.95 6 0 0.0 0 37.0 34 12 11 4 0 0 0.0 9.95 6 0 0.0 0 0 0.0 1 12 7 7 5 1 0.0 0 9.00 2 0 0.0 0 0 0.0 4 2 2 2 1 0 0 0.0 9.00 2.0 4.0 2 7 2.0 0 63.2 71 36 324 277 45 36 6-2 4.52 452 452 45 0.0 0 661.2 17 36 24 20 7 2 | 0-6 5.94 10 7 0-0 1 33.1 39 27 22 2 1 13 5-5 4.52 13 13 0-0 0 69.2 75 38 35 3 8 12 3-6 3.91 21 21 0-0 0 112.2 121 63 49 4 4 30 5-5 5.276 16 16 2-0 0 97.2 94 35 30 5 4 21 8-1 2.51 12 11 0-0 0 68.0 64 21 19 3 3 13 9-1 1.77 13 11 2-0 0 71.1 65 17 14 4 4 15 5-0 2.05 7 7 0-0 0 44.0 37 14 10 3 0 8 5-0 2.81 7 7 0-0 0 41.2 33 16 13 1 5 18 0-3 5.87 5 5 0-0 0 23.0 28 15 15 3 1 7 0-2 6.20 8 2 0-0 0 20.1 25 17 14 3 4 11 0-2 6.20 8 2 0-0 0 20.1 25 17 14 3 4 11 0-3 3.37 12 0 7 0-0 166.0 100 47 42 5 4 40 3-3 3.71 20 7 0-0 0 61.1 2 7 7 5 1 3 4-0 2.92 63 2 0-0 0 2.0 4 2 2 1 1 4 0 9 0-0 9.95 6 0 0-0 0 6.1 12 7 7 5 1 3 4-0 2.92 63 2 0-0 0 2.0 4 2 2 1 1 0 2 49-36 3.40 145 120 4-0 2 732.1 715 324 277 45 36 204 6-6 4.52 43 2 0-0 0 63.2 71 36 32 12 5 23 4-0 2.92 63 2 0-0 0 63.2 71 36 32 12 5 23 4-0 2.92 63 2 0-0 0 63.2 71 36 32 12 5 23 4-0 2.92 63 2 0-0 0 66.2 46 24 20 7 2 24 | 0-6 5.94 10 7 0-0 1 33.1 39 27 22 2 1 1 13 28 5-5 4.52 13 13 0-0 0 69.2 75 38 35 3 8 12 64 3-6 3.91 21 21 0-0 0 112.2 121 63 49 4 4 30 84 5-5 2.76 16 16 2-0 0 97.2 94 35 30 5 4 21 95 8-1 2.51 12 11 0-0 0 68.0 64 21 19 3 3 13 61 9-1 1.77 13 11 2-0 0 71.1 65 17 14 4 4 15 57 5-0 2.05 7 7 0-0 0 44.0 37 14 10 3 0 8 52 5-0 2.81 7 7 0-0 0 44.0 37 14 10 3 0 8 52 5-0 2.81 7 7 0-0 0 44.2 33 16 13 1 5 18 33 0-3 5.87 5 5 0-0 0 23.0 28 15 15 3 1 7 7 32 0-2 6.20 8 2 0-0 0 20.1 25 17 14 3 4 11 14 3 4 11 14 6-6 3.57 19 15 0-0 0 16.6 100 47 42 5 4 40 98 3-3 3.71 20 7 0-0 1 63.0 55 29 26 11 2 25 68 6-0 2.68 29 0 0-0 0 37.0 34 12 11 4 0 9 3 2 0-0 9.95 6 0 0-0 0 6.1 12 7 7 5 1 3 3 2 0-0 9.00 2.92 6.00 2.92 6.00 2 0 0-0 0 6.1 12 7 7 5 1 3 3 0 -0 9.00 2 0 0-0 0 0 2.0 4 2 2 1 0 2 1 49-36 3.40 145 120 4-0 2 732.1 715 324 277 45 36 204 673 4-0 2.92 63 2 0-0 0 63.2 71 36 32 12 5 23 49 4-0 2.92 63 2 0-0 0 663.2 71 36 32 12 5 23 49 4-0 2.92 63 2 0-0 0 663.2 71 36 32 12 5 23 49 4-0 2.92 63 2 0-0 0 661.2 46 24 20 7 2 24 63 | 0-6  |

<sup>\*</sup>Led League

#### LITTELL'S M.L. BATTING

| M.L Batting | AVG  | G   | AB | R | Н | 2B | 3B | HR | RBI | SH | SF | HP | BB-I | S0 | SB-CS | SLG  | OBP  | OPS  | Е |
|-------------|------|-----|----|---|---|----|----|----|-----|----|----|----|------|----|-------|------|------|------|---|
| Career      | .250 | 106 | 4  | 0 | 1 | 0  | 0  | 0  | 0   | 0  | 0  | 0  | 0-0  | 3  | 0-0   | .250 | .250 | .500 | 1 |

LAST HOME RUN: None

#### CAREER FIELDING RECORD

| M.L. Fie | elding | Position | PCT  | G   | PO | Α  | E | TC | DP |  |
|----------|--------|----------|------|-----|----|----|---|----|----|--|
|          | Career | Pitcher  | .962 | 106 | 7  | 18 | 1 | 26 | 1  |  |

#### **DIVISION SERIES RECORD**

| Year Club, Opp   | W-L | ERA   | G | GS | CG-SH | sv | IP  | Н | R | ER | HR | НВ | BB | S0 | WP | AVG  |
|------------------|-----|-------|---|----|-------|----|-----|---|---|----|----|----|----|----|----|------|
| 2019 MIN vs. NYY | 0-1 | 54.00 | 2 | 0  | 0-0   | 0  | 0.1 | 0 | 2 | 2  | 0  | 1  | 1  | 0  | 1  | .000 |
| 2021 SF vs. LAD  | 0-0 | 10.13 | 2 | 0  | 0-0   | 0  | 2.2 | 6 | 3 | 3  | 1  | 0  | 0  | 5  | 0  | .429 |
| LDS Totals       | 0-1 | 15.00 | 4 | 0  | 0-0   | 0  | 3.0 | 6 | 5 | 5  | 1  | 1  | 1  | 5  | 1  | .400 |





(iii) None

**POSITION** 

*1AURICIOLLOVERA #63* 

HEIGHT

WEIGHT

**BATS/THROWS** 

SIGNED THROUGH

FULL NAME | MAURICIO ALEJANDRO LLOVERA

2022

**DOB | APRIL 17, 1996** 

PRONOUNCED | io-VAIR-uh 2022 OPENING DAY AGE 125

BIRTHPLACE | EL TIGRE, ANZOÁTEGUI, VENEZUELA

M.L. SERVICE | 36 DAYS

OPTIONS USED 12/3

HOW OBTAINED I SIGNED TO A MINOR LEAGUE CONTRACT ON DECEMBER 4, 2021

PITCH REPERTOIRE | TWO-SEAM FB, CUTTER, SLIDER, CHANGEUP

MLB DEBUT Sept. 6, 2020 at NYM (w/PHI) FIRST MLB WIN

Aug. 5, 2021 at WAS (w/PHI)

FIRST MLB SAVE

None

FIRST MLB HIT (batting)

None

MINOR LEAGUE ACCOLADES

#### MILB.COM GCL PITCHER OF THE MONTH (AUGUST 2016)



Born in El Tigre, located in the Anzoátegui state of Venezuela. Other famous athletes who have called El Tigre home are Jean Machi, Jose Tabata and Enzo Hernández.



Originally signed by the Phillies as a non-drafted free agent on December 14, 2014. He signed as an 18-vear-old.

## **ALTERNATE REALITY**

Was added to Philadelphia's 40-man roster after the 2019 season. He was part of the Phillies Alternate Site in 2020 and made his MLB debut on September 6.

## I CAN SEE CLEARLY NOW...

Led the Florida State League in strikeouts in 2018 (137) with High-A Clearwater, Also led the circuit in opponents average (.221) and strikeouts per 9.0 innings (10.20).

Llovera's strikeouts per 9.0 innings ratio throughout his minor league career. He's fanned 450 batters in 424.2 innings of work.



Loves riding horses and spending time outdoors.

## 2021 SEASON

- Went 1-0 with a 9.45 ERA (7er, 6.2ip) in six games over three stints with the Phillies.
- Left-handers were 6-for-13 (.462) with four homers off him.
- · Earned his first career win on August 5 at WAS after tossing 1.0-perfect inning.
- Spent most of the season with Triple-A Lehigh Valley, going 2-2 with a 3.46 ERA in 32 games (four starts)

#### LLOVERA CAREER PITCHING

| Year Club              | W-L   | ERA   | G   | GS | CG-SHO | sv | IP    | Н   | R   | ER  | HR | ΗВ  | BB  | S0   | WP | AVG   |
|------------------------|-------|-------|-----|----|--------|----|-------|-----|-----|-----|----|-----|-----|------|----|-------|
| 2015 VSL Phillies-R    | 2-4   | 3.23  | 11  | 10 | 0-0    | 0  | 47.1  | 36  | 22  | 17  | 1  | 2   | 17  | 43   | 10 | .209  |
| 2016 GCL Phillies-R    | 7-11  | 1.87  | 11  | 10 | 0-0    | 0  | 53.0  | 39  | 12  | 11  | 0  | 8   | 12  | 56   | 5  | .205  |
| 2017 Lakewood-A        | 2-4   | 3.35  | 30  | 10 | 0-0    | 0  | 86.0  | 81  | 43  | 32  | 2  | 4   | 33  | 94   | 10 | .250  |
| 2018 Clearwater-A      | 8-7   | 3.72  | 23  | 22 | 1-0    | 0  | 121.0 | 100 | 59  | 50  | 14 | #14 | 34  | *137 | 2  | *.221 |
| 2019 Reading-AA        | 3-4   | 4.55  | 14  | 12 | 0-0    | 0  | 65.1  | 60  | 35  | 33  | 7  | 5   | 28  | 72   | 4  | .243  |
| 2020 Philadelphia      | 0-0   | 36.00 | 1   | 0  | 0-0    | 0  | 1.0   | 5   | 4   | 4   | 0  | 1   | 1   | 1    | 0  | .625  |
| 2021 Lehigh Valley-AAA | 2-2   | 3.46  | 32  | 4  | 0-0    | 5  | 52.0  | 41  | 21  | 20  | 5  | 5   | 24  | 48   | 3  | .212  |
| Philadelphia           | 1-0   | 9.45  | 6   | 0  | 0-0    | 0  | 6.2   | 10  | 7   | 7   | 5  | 1   | 4   | 7    | 1  | .333  |
| Minor League Totals    | 24-22 | 3.45  | 121 | 68 | 1-0    | 5  | 424.2 | 357 | 192 | 163 | 29 | 38  | 148 | 450  | 34 | .226  |
| M.L. Totals            | 1-0   | 12.91 | 7   | 0  | 0-0    | 0  | 7.2   | 15  | 11  | 11  | 5  | 2   | 5   | 8    | 1  | .395  |

<sup>\*</sup>Led League

#### CAREER TRANSACTIONS **4**

Signed by Philadelphia as a non-drafted free agent on December 14, 2014; signed by Phillies scout Carlos Salas.



Signed by San Francisco to a minor league contract on December 4, 2021.





## **CAREER MILESTONES**

## MLB DEBUT

June 9, 2021 at TEX

#### FIRST MLB HIT (AS A BATTER)

August 24, 2021 at NYM (single)

#### **CAREER HIGHS AND STREAKS**

## INNINGS PITCHED (STARTER)

6.0, 6/20/21 vs. PHI

## **INNINGS PITCHED (RELIEF)**

5.0, 6/15/21 vs. ARI

## MOST STRIKEOUTS

7, 6/9/21 at TEX

## HITS ALLOWED

7. 7/3/21 at ARI

## **RUNS ALLOWED**

6, 8/29/21 at ATL

FIRST MLB WIN

June 20, 2021 vs. PHI

#### WALKS

3, 6/27/21 vs. OAK

#### **HOME RUNS ALLOWED**

1 (5x), last: 9/4/21 vs. LAD

#### SCORELESS INNINGS STREAK

7.1.8/24-8/29/21

#### 10+ STRIKEOUT GMS

None

None

#### WINNING STREAK

FIRST MLB SAVE

1 game (2x), last: 8/24/21-present

#### LOSING STREAK

1 game, 6/27/21

#### **CAREER TRANSACTIONS**



Selected by Tampa Bay in the 18th round of the 2016 First-Year Player Draft.



Signed by Chicago-AL as a minor league free agent on March 5, 2019.



Signed by San Francisco as a minor league free agent on November 17, 2020.



Placed on the 10-day injured list from July 4-July 27, 2021 (low back strain).



His first MLB win was on Father's Day with his dad in the crowd on June 20, 2021 vs. Philadelphia at Oracle Park. He retired 10 of the final 11 batters he faced.



In four minor league seasons, he's posted a 2.82 ERA, 1.13 WHIP and a 10.50 strikeouts per 9.0 innings ratio in 77 games, 52 of which have come in a relief role.

## THE BIG AIRBENDER

Grew up a Giants fan in the Sacramento-area but went to more A's games. Barry Zito , a left-handed starter with both clubs who also had a big curveball, was his favorite pitcher. Long says that his curveball isn't modeled after Zito's but it's turned into one like his, which is pretty cool.

## MAMA I'M COMING HOME

When the lefty got the call-up from Richmond to Triple-A Sacramento in 2021, he called his mother and told her he is "coming home," and tears were shed. And plans were made. For his Triple-A debut that Saturday, he said there were about 150-200 friends and family filling Sutter Health Park. Which brings this back to his homecoming, in which a boisterous Sacramento crowd watched him strike out the first eight batters he faced.

## CALL ON ME

River Cats manager Dave Brundage had fun with Long when telling him he was going to the Majors for the first time, telling him he was going from the bullpen back to the rotation in five days. It dawned on Long that would be Wednesday – Sacramento's day off. "So wheels started turning," Long said. "He said, 'Sorry, so the only team you'd be able to pitch for on Wednesday would be against the Rangers,' and it was hugs, handshakes."

## 2021 SEASON

- Appeared in 12 games (five starts) for SF...went 0-0 with a 6.87 ERA (14er, 18.1ip) in seven relief outings at the Major League level and was 2-1 with a 4.43 ERA as a starter.
- Made his MLB debut in relief on June 9 at Texas and struck out seven over 4.0 innings...his seven strikeouts as a reliever were the most by a Giant in their MLB debut since John Montefusco had seven in a 9-inning relief stint against the Dodgers on September 3, 1974.
- Went 1-1 with a 2.34 ERA and 55 strikeouts in 42.1 innings in 16 minor league outings (seven starts) between Low-A San Jose, Double-A Richmond and Triple-A Sacramento.
- In his first Triple-A start on May 29, Long struck out the first eight batters he faced to start the game and nine of his first 10.
- Struck out 44 percent (37-of-84) of the hitters he faced in the minors before his first call-up on June 9.

#### LONG CAREER PITCHING

| W-L  | ERA   | G   | GS   | CG-SHO  | SV   | IP   | Н  | R  | ER   | HR  | HB  | BB   | S0   | WP   | AVG   |
|------|---|---|--|---|--|--|--|--|--|---|---|--|--|--|---|
| 0-0  | 9.00  | 1   | 0  | 0-0   | 0  | 1.0  | 1  | 1  | 1  | 1   | 0   | 1  | 2  | 1  | .250  |
| 1-1  | 3.12  | 10  | 3  | 0-0   | 1  | 26.0   | 26   | 12   | 9  | 0   | 0   | 8  | 33   | 3  | .255  |
| 0-0  | 1.08  | 6   | 0  | 0-0   | 0  | 8.1  | 7  | 2  | 1  | 0   | 0   | 10   | 7  | 4  | .212  |
| 1-0  | 2.70  | 14  | 0  | 0-0   | 1  | 23.1   | 20   | 9  | 7  | 0   | 4   | 8  | 22   | 2  | .241  |
|      |   |   |  | -   | Did N  | Not Play   | -  |  |  |   |   |  |  |  |   |
| 8-5  | 3.06  | 30  | 15   | 0-0   | 0  | 97.0   | 73   | 39   | 33   | 7   | 2   | 28   | 112  | 6  | .205  |
|      |   |   |  | -   | Did N  | Not Play   | -  |  |  |   |   |  |  |  |   |
| 0-1  | 3.00  | 4   | 4  | 0-0   | 0  | 15.0   | 12   | 6  | 5  | 0   | 0   | 4  | 22   | 0  | .214  |
| 1-0  | 2.05  | 11  | 3  | 0-0   | 0  | 26.1   | 16   | 6  | 6  | 2   | 0   | 9  | 31   | 1  | .172  |
| 2-1  | 5.53  | 12  | 5  | 0-0   | 0  | 40.2   | 37   | 27   | 25   | 5   | 3   | 15   | 38   | 5  | .237  |
| 0-0  | 0.00  | 1   | 0  | 0-0   | 0  | 1.0  | 1  | 0  | 0  | 0   | 0   | 0  | 2  | 0  | .250  |
| 11-7 | 2.82  | 77  | 25   | 0-0   | 2  | 198.0  | 156  | 75   | 62   | 10  | 6   | 68   | 231  | 17   | .213  |
| 2-1  | 5.53  | 12  | 5  | 0-0   | 0  | 40.2   | 37   | 27   | 25   | 5   | 3   | 15   | 38   | 5  | .237  |
|      | 0-0<br>1-1<br>0-0<br>1-0<br>8-5<br>0-1<br>1-0<br>2-1<br>0-0 | 0-0 9.00<br>1-1 3.12<br>0-0 1.08<br>1-0 2.70<br>8-5 3.06<br>0-1 3.00<br>1-0 2.05<br>2-1 5.53<br>0-0 0.00<br>11-7 2.82 | 0-0 9.00 1 1-1 3.12 10 0-0 1.08 6 1-0 2.70 14 8-5 3.06 30 0-1 3.00 4 1-0 2.05 11 2-1 5.53 12 0-0 0.00 1 11-7 2.82 77 | 0-0 9.00 1 0<br>1-1 3.12 10 3<br>0-0 1.08 6 0<br>1-0 2.70 14 0<br>8-5 3.06 30 15<br>0-1 3.00 4 4<br>1-0 2.05 11 3<br>2-1 5.53 12 5<br>0-0 0.00 1 0<br>11-7 2.82 77 25 | 0-0 9.00 1 0 0-0 1-1 3.12 10 3 0-0 0-0 1.08 6 0 0-0 1-0 2.70 14 0 0-0 8-5 3.06 30 15 0-0 0-1 3.00 4 4 0-0 1-0 2.05 11 3 0-0 2-1 5.53 12 5 0-0 0-0 0.00 1 0 0-0 11-7 2.82 77 25 0-0 | 0-0 9.00 1 0 0-0 0 1-1 3.12 10 3 0-0 1 0-0 1.08 6 0 0-0 0 1-0 2.70 14 0 0-0 1 8-5 3.06 30 15 0-0 0 0-1 3.00 4 4 0-0 0 1-0 2.05 11 3 0-0 0 2-1 5.53 12 5 0-0 0 0-0 0.00 1 0 0-0 0 11-7 2.82 77 25 0-0 2 | 0-0 9.00 1 0 0-0 0 1.0<br>1-1 3.12 10 3 0-0 1 26.0<br>0-0 1.08 6 0 0-0 0 8.1<br>1-0 2.70 14 0 0-0 1 23.1<br>- Did Not Play<br>8-5 3.06 30 15 0-0 0 97.0<br>- Did Not Play<br>0-1 3.00 4 4 0-0 0 15.0<br>1-0 2.05 11 3 0-0 0 26.1<br>2-1 5.53 12 5 0-0 0 40.2<br>0-0 0.00 1 0 0-0 0 1.0 | 0-0 9.00 1 0 0-0 0 1.0 1 1-1 3.12 10 3 0-0 1 26.0 26 0-0 1.08 6 0 0-0 0 8.1 7 1-0 2.70 14 0 0-0 1 23.1 20 - Did Not Play- 8-5 3.06 30 15 0-0 0 97.0 73 - Did Not Play- 0-1 3.00 4 4 0-0 0 15.0 12 1-0 2.05 11 3 0-0 0 26.1 16 2-1 5.53 12 5 0-0 0 40.2 37 0-0 0.00 1 0 0-0 0 1.0 1 11-7 2.82 77 25 0-0 2 198.0 156 | 0-0 9.00 1 0 0-0 0 1.0 1 1 1-1 3.12 10 3 0-0 1 26.0 26 12 0-0 1.08 6 0 0-0 0 8.1 7 2 1-0 2.70 14 0 0-0 1 23.1 20 9 - Did Not Play -  8-5 3.06 30 15 0-0 0 97.0 73 39 - Did Not Play -  0-1 3.00 4 4 0-0 0 15.0 12 6 1-0 2.05 11 3 0-0 0 26.1 16 6 2-1 5.53 12 5 0-0 0 40.2 37 27 0-0 0.00 1 0 0-0 0 1.0 1 0 11-7 2.82 77 25 0-0 2 198.0 156 75 | 0-0 9.00 1 0 0-0 0 1.0 1 1 1 1 1 1 1-1 3.12 10 3 0-0 1 26.0 26 12 9 0-0 1.08 6 0 0-0 0 8.1 7 2 1 1-0 2.70 14 0 0-0 1 23.1 20 9 7 - Did Not Play - 0 15.0 12 6 5 1-0 2.05 11 3 0-0 0 15.0 12 6 5 1-0 2.05 11 3 0-0 0 26.1 16 6 6 2-1 5.53 12 5 0-0 0 40.2 37 27 25 0-0 0.00 1 1.0 1 0 0 15.0 12 6 6 2 11-7 2.82 77 25 0-0 0 1.0 1 0 15 6 75 62 | 0-0 9.00 1 0 0-0 0 1.0 1 1 1 1 1 1-1 3.12 10 3 0-0 1 26.0 26 12 9 0 0-0 1.08 6 0 0-0 0 8.1 7 2 1 0 1-0 2.70 14 0 0-0 1 23.1 20 9 7 0 - Did Not Play -  8-5 3.06 30 15 0-0 0 97.0 73 39 33 7 - Did Not Play -  0-1 3.00 4 4 0-0 0 15.0 12 6 5 0 1-0 2.05 11 3 0-0 0 26.1 16 6 6 2 2-1 5.53 12 5 0-0 0 40.2 37 27 25 5 0-0 0.00 1 0 0 0 5 5 5 62 10 | 0-0 9.00 1 0 0-0 0 1.0 1 1 1 1 1 0 0 1-1 3.12 10 3 0-0 1 26.0 26 12 9 0 0 0 0-0 1.08 6 0 0-0 0 8.1 7 2 1 0 0 1 0 0 1-0 2.70 14 0 0-0 1 23.1 20 9 7 0 4 0 0 0 0 0 0 0 0 0 0 0 0 0 0 0 0 0 | 0-0 9.00 1 0 0-0 0 1.0 1 1 1 1 1 0 1 1-1 3.12 10 3 0-0 1 26.0 26 12 9 0 0 8 0-0 1.08 6 0 0-0 0 8.1 7 2 1 0 0 10 1-0 2.70 14 0 0-0 1 23.1 20 9 7 0 4 8 - Did Not Play -  8-5 3.06 30 15 0-0 0 97.0 73 39 33 7 2 28 - Did Not Play -  0-1 3.00 4 4 0-0 0 15.0 12 6 5 0 0 4 1-0 2.05 11 3 0-0 0 26.1 16 6 6 2 0 9 2-1 5.53 12 5 0-0 0 40.2 37 27 25 5 3 15 0-0 0.00 1 0 0 0 1.0 1 0 0 0 0 11-7 2.82 77 25 0-0 2 198.0 156 75 62 10 6 68 | 0-0 9.00 1 0 0-0 0 1.0 1 1 1 1 1 0 1 2 1-1 3.12 10 3 0-0 1 26.0 26 12 9 0 0 8 33 0-0 1.08 6 0 0-0 0 8.1 7 2 1 0 0 10 7 1-0 2.70 14 0 0-0 1 23.1 20 9 7 0 4 8 22  - Did Not Play -  8-5 3.06 30 15 0-0 0 97.0 73 39 33 7 2 28 112  - Did Not Play -  0-1 3.00 4 4 0-0 0 15.0 12 6 5 0 0 4 22 1-0 2.05 11 3 0-0 0 26.1 16 6 6 2 0 9 31 2-1 5.53 12 5 0-0 0 40.2 37 27 25 5 3 15 38 0-0 0.00 1 0 0 0 2.1 0 15 75 62 10 6 68 231 | 0-0 9.00 1 0 0-0 0 1.0 1 1 1 1 1 0 1 2 1 1-1 3.12 10 3 0-0 1 26.0 26 12 9 0 0 8 33 3 0-0 1.08 6 0 0-0 0 8.1 7 2 1 0 0 10 7 4 1-0 2.70 14 0 0-0 1 23.1 20 9 7 0 4 8 22 2  - Did Not Play -  8-5 3.06 30 15 0-0 0 97.0 73 39 33 7 2 28 112 6 - Did Not Play -  0-1 3.00 4 4 0-0 0 15.0 12 6 5 0 0 4 22 0 1-0 2.05 11 3 0-0 0 26.1 16 6 6 2 0 9 31 1 2-1 5.53 12 5 0-0 0 40.2 37 27 25 5 3 15 38 5 0-0 0.00 1 0 0-0 0 1.0 1.0 1 0 0 0 0 2 0 11-7 2.82 77 25 0-0 2 198.0 156 75 62 10 6 68 231 17 |

<sup>\*</sup>Led League

#### LONG'S M.L. BATTING

| M.L Batting | AVG  | G  | AB | R | Н | 2B | 3B | HR | RBI | SH | SF H | P | BB-I | S0 | SB-CS | SLG  | OBP  | OPS  | Е |
|-------------|------|----|----|---|---|----|----|----|-----|----|------|---|------|----|-------|------|------|------|---|
| Career      | .100 | 12 | 10 | 0 | 1 | 0  | 0  | 0  | 0   | 1  | 0 (  | ) | 0-0  | 4  | 0-0   | .100 | .100 | .200 | 0 |

LAST HOME RUN: None

#### CAREER FIELDING RECORD

| M.L. F | ielding | Position | PCT   | G  | P0 | Α | E | TC | DP |  |
|--------|---------|----------|-------|----|----|---|---|----|----|--|
|        | Career  | Pitcher  | 1.000 | 12 | 1  | 4 | 0 | 5  | 0  |  |





SFGIANTS.COM



## **CAREER MILESTONES**

#### MLB DEBUT

April 12, 2008 vs. BAL (w/TB)

#### 1,000TH GAME

May 21, 2015 vs. OAK (w/TB)

#### **FIRST MLB HIT**

April 12, 2008 vs. BAL (w/TB) (single)

#### 1,000TH HIT

May 5, 2015 at BOS (w/TB) (off Rick Porcello)

#### FIRST MLB HOME RUN

April 14, 2008 vs. NYY (w/TB)

#### 300TH MLB HOME RUN

August 21, 2020 vs. ARI (w/SF) (off Robbie Ray)

#### **CAREER HIGHS AND STREAKS**

4 (10x), last: 8/25/20 vs. LAD (w/SF)

4 (2x), last: 8/25/20 vs. LAD (w/SF)

2 (32x), last: 8/29/20 at ARI (w/SF)

2.7/18/16 at COL (w/TB)

#### HOME RUNS

3 (2x), last: 10/3/12 vs. BAL (w/TB)

6.5/24/08 vs. BAL (w/TB)

#### WALKS

4, 7/25/11 at OAK (w/TB)

## STRIKEOUTS

4 (4x), last: 9/8/19 at LAD (w/SF)

#### STOLEN BASES

2.5/19/10 at NYY (w/TB)

#### HITTING STREAK

16 games, 5/6-5/22/13 (w/TB)

#### **ON-BASE STREAK**

34 games, 9/19/12-4/23/13 (w/TB)

#### **GAME-ENDING HITS**

8, last: 6/10/17 (1) vs. OAK (w/TB) (Single, Bot. 10)

#### WALK-OFF RBI

8, last: 6/10/17 (1) vs. OAK (w/TB) (Single, Bot. 10)

#### **HOME RUN LOG**

#### **MULTI-HOMER GAMES (19)**

last: 7/2/19 at SD (w/SF)

#### THREE-HOMER GAMES (2)

9/18/08 vs. MIN (w/TB) 10/3/12 vs. BAL (w/TB)

#### **GRAND SLAMS (3)**

7/19/08 vs. TOR (w/TB) (off Roy Halladay) 5/1/09 vs. BOS (w/TB (off Justin Masterson) 5/6/13 vs. TOR (w/TB) (off Mark Buehrle)

# PINCH-HIT (0)

None

#### INSIDE-THE-PARK (1)

6/12/11 at BAL (w/TB) (off Jeremy Accardo)

#### **GAME ENDING (5)**

5/9/08 vs. LAA (w/TB) (off Justin Speier) 8/4/09 vs. BOS (w/TB) (off Takashi Saito) 6/28/11 vs. CIN (w/TB) (off Logan Ondrusek) 9/28/11 vs. NYY (w/TB) (off Scott Proctor) 5/11/13 vs. SD (w/TB) (off Huston Street)

#### LEADOFF (0)

None

#### **EXTRA-INNING (5)**

5/19/08 at OAK (w/TB) (13th off Chad Gaudin) 8/4/09 vs. BOS (w/TB) (13th off Takashi Saito) 9/28/11 vs. NYY (w/TB) (12th off Scott Proctor) 5/28/17 at MIN (w/TB) (15th off Hector Santiago) 

Selected by Tampa Bay in the first round (third overall) of the 2006 First-Year Player Draft; signed by Rays' scout Fred Repke.

- Placed on the 15-day injured list from August 11-September 6, 2008 (fractured right wrist).
- Placed on the 15-day injured list from April 3-May 3, 2011 (strained left oblique).
- Placed on the 15-day injured list from May 1-August 7, 2012 (torn left hamstring).
- Welcomed by San Francisco from Tampa Bay along with cash on December 20, 2017. IF Christian Arroyo, OF Denard Span, LHP Matt Krook and RHP Stephen Woods joined Tampa Bay in return.

- Placed on the 10-day injured list from June 15-July 26, 2018 (fractured right hand)
- Placed on the 10-day injured list from July 15-August 4, 2019 (plantar fasciitis, left foot).
- Placed on the 10-day injured list from July 20-July 30, 2020 (right oblique strain).
- Placed on the 60-day injured list from June 6-August 14, 2021 (sprained left shoulder).
- Placed on the 10-day injured list from August 24-September 3, 2021 (right hand contusion).

# **LONGEST HR DISTANCE**

**CAREER TRANSACTIONS** 

Longoria's 462' blast on July 19, 2016 off Tyler Chatwood at Colorado is his longest home run in the Statcast era (since 2015).

# |3.2 MPH | <mark>1</mark>1 HARDEST BATTED BALL

Longoria's 113.2 mph double off the Rockies' Austin Gomber on April 26, 2021 at Oracle Park is the hardest-hit ball in the Statcast era (since 2015).

His 110.4 mph two-run homer off Clayton Richard on April 14, 2018 at San Diego is his hardest-hit homer in the Statcast era (since 2015).



Graduated from Saint John Bosco High School in Bellflower, CA. Did not receive any scholarship offers to play college baseball. Attended Rio Hondo Community College during his freshman

season before Long Beach State offered him a scholarship. Because Long Beach already had an established shortstop, Troy Tulowitzki, Longoria played third base.



Played one season of water polo at St. John Bosco High in Bellflower, CA. The water polo coach happened to see him swimming in P.E. class and was impressed so he asked him to join the team. Played one year of varsity his sophomore year.



Was the third overall pick by the Tampa Bay Devil Rays in the 2006 draft out of Long Beach State. He was the highest draft selection in school history.



Longoria shared Big West Player of the Year honors in 2006 with another infielder from Cal State Fullerton, infielder Justin

# Ready, Break!

Has broken up four no-hitters in the 7th inning or later in his career, most recently on July 7, 2019 vs. St. Louis off RHP Jack Flaherty.

# IRON 1AN

Played in 160 games in four-straight seasons from 2013-2016. Is only the third player in baseball history to play 160-plus games in four consecutive seasons while playing a majority of games at third base each year, joining Hall of Famers CHC Ron Santo (1962-65) and BAL Brooks Robinson (1961-64).



Married to Jaime Edmondson. They have three children named Elle Leona, Nash Harrison and Lou James.



During the early stages of the COVID-19 pandemic, Longoria worked with SFG Productions in creating Chef Longri-Yum, where he provided cooking videos and recipes staring himself and his son, Nash. You can check out Chef Longori-Yum's recipes and videos on youtube.com/giants.

149

## Longoria in the community

Is a cook and a foodie. Fell in love with cooking when he was single and playing for the Rays in his mid-twenties. Enjoyed spending off-seasons having people over for dinner. His passion for food and cooking led him in 2013 to partner with friends in opening a restaurant in Tampa. They decided it had to have duckpin bowling, a game with shorter lanes and smaller balls and pins than regular bowling. They called it Ducky's.



Donated more than \$1 million during the life of his contract with the Rays Baseball Foundation, which supports youth and education programs in the region.

Raised over \$60,000 for the Pet Pal Animal Shelter in St. Pete, a result of pledged donations from Longoria, the Rays, Ducky's and Bright House Sports Network.

Involved with the following organizations: Muttville Senior Dog Rescue and Giants Community Fund.

## 2021 SEASON

- Appeared in 81 games for the Giants after missing a total of 69 games throughout the season with a right hand contusion (11 games) and a left shoulder sprain (58 games).
- It marked the second time in his career he didn't play in at least 122 games during a full season...he played in 74 in 2012 with Tampa Bay.
- One of 10 different Giants to hit at least 10 homers.
- Was hitting .280 with 11 doubles, nine homers, 30 RBI and an .892 OPS in his first 50 games before going on the IL in June after a collision with IF Brandon Crawford going for a ground ball on June 5... did not return to MLB action until August 14 recovering from the left shoulder strain.
- Appeared in five games August 14-18 before landing back on the IL with the right hand contusion after being hit by a pitch...returned on September 3.
- Hit .200 (16x80) with six doubles, three homers and 15 RBI in 25 games after returning in early September.
- Batted .318 (21x66) with six HRs and 13 RBI off lefties.

#### **POSTSEASON**

- Started all five NLDS games at 3B, going 2-for-17.
- Hit his first postseason HR since 2013 on October 11, giving the Giants a 1-0 victory.



Evan Longoria returned to the postseason in 2021 with the Giants winning the NL West title. It was Longoria's first post-season appearance since 2013 with the Tampa Bay Rays. Longoria homered for Game 3's only run in the Giants 1-0 win at Dodger Stadium to take a 2-1 series lead.





Had one of the biggest hits in Rays history when he hit a walk off home run in extra innings of the last game of the 2011 season, snapping a tie with the Red Sox in the race for the American League Wild Card spot and sending his team into the postseason. According to Elias, Longoria was only the second player in MLB history to hit a walk-off home run in his team's final game of the regular season to clinch a postseason berth (the other was the Giants' Bobby Thomson with his "Shot Heard Round the Word" against the Brooklyn Dodgers in 1951).



Twice was named the Rays nominee for the Roberto Clemente Award (2014 & 2018), given to the player who best exemplifies the game of baseball, sportsmanship, community involvement and the individual's contribution to his team.



Honored by the Tampa Bay Chapter of the BBWAA with the Don 7 immer Award (as the team's most valuable player) in 2013 & 2016.

## IN THE RAYS RECORD BOOKS...

Longoria spent the first 10 years of his Major League career with Tampa Bay and still ranks as the

| organization's all- | time lead | ler in numerous categ | ories |
|---------------------|-----------|-----------------------|-------|
| GAMES PLAYED        |           | HOME RUNS             |       |
| 1. EVAN LONGORI     | A 1,435   | 1. EVAN LONGORIA      | 261   |
| 2. Carl Crawford    | 1,235     | 2. Carlos Peña        | 163   |
| 3. Ben Zobrist      | 1,064     | 3. Aubrey Huff        | 128   |
| RUNS SCORED         |           | RBI                   |       |
| 1. EVAN LONGORI     | A 780     | 1. EVAN LONGORIA      | 892   |
| 2. Carl Crawford    | 765       | 2. Carl Crawford      | 592   |
| 3. Ben Zobrist      | 565       | 3. Ben Zobrist        | 511   |
| DOUBLES             |           | WALKS                 |       |
| 1. EVAN LONGORI     | A 338     | 1. EVAN LONGORIA      | 569   |
| 2. Ben Zobrist      | 229       | 2. Ben Zobrist        | 542   |
| 3. Carl Crawford    | 215       | 3. Carlos Peña        | 460   |
|                     |           |                       |       |



On August 1, 2017 at Houston, he became the second Ray to hit for the cycle, following Melvin Upton Jr. on October 2, 2009 vs. NYY.



Was honored by the Tampa Bay Chapter of the BBWAA with the Paul C. Smith Champion Award (given to the player who best exemplifies the spirit of true professionalism on and off the field) in 2014 & 2016.



2008 2009 June Rookie of the Month April Player of the Month

## A.L. WEEKLY AWARDS

June 29 - Player of the Week 2008 April 12 - Player of the Week 2009 2009 May 3 - Player of the Week

2009 September 6 - Player of the Week 2010 August 22 - Player of the Week 2013

May 12 - Player of the Week June 5 - Player of the Week 2016

## A.L. MVP FINISHES

**2008**- 11th **2009** - 19th

2010 - 6th 2011 - 10th 2013 - 6th 2016 - 19th



Longoria's 30 postseason games and 21 postseason RBI are still both the most in Rays history.

#### **LONGORIA CAREER BATTING**

| Year | Club            | AVG  | G    | AB   | R   | Н    | 2B  | 3B | HR  | RBI  | SH | SF | ΗР | BB-I   | S0   | SB-CS | SLG  | OBP  | OPS   | Ε   |
|------|-----------------|------|------|------|-----|------|-----|----|-----|------|----|----|----|--------|------|-------|------|------|-------|-----|
| 2006 | Hudson Valley-A | .424 | 8    | 33   | 5   | 14   | 1   | 1  | 4   | 11   | 0  | 1  | 0  | 5-0    | 5    | 1-0   | .879 | .487 | 1.366 | 1   |
|      | Visalia-A       | .327 | 28   | 110  | 22  | 36   | 8   | 0  | 8   | 28   | 1  | 2  | 2  | 13-4   | 19   | 1-1   | .618 | .402 | 1.020 | 1   |
|      | Montgomery-AA   | .267 | 26   | 105  | 14  | 28   | 5   | 0  | 6   | 19   | 0  | 3  | 0  | 1-0    | 20   | 2-1   | .486 | .266 | .752  | 4   |
| 2007 | Montgomery-AA   | .307 | 105  | 381  | 78  | 117  | 21  | 0  | 21  | 76   | 0  | 3  | 12 | 51-5   | 81   | 4-0   | .528 | .403 | .931  | 11  |
|      | Durham-AAA      | .269 | 31   | 104  | 19  | 28   | 8   | 0  | 5   | 19   | 0  | 1  | 1  | 22-0   | 29   | 0-0   | .490 | .398 | .888  | 2   |
| 2008 | Durham-AAA      | .200 | 7    | 25   | 2   | 5    | 0   | 0  | 0   | 1    | 0  | 0  | 1  | 4-1    | 5    | 0-0   | .200 | .333 | .533  | 0   |
|      | Tampa Bay       | .272 | 122  | 448  | 67  | 122  | 31  | 2  | 27  | 85   | 0  | 8  | 6  | 46-4   | 122  | 7-0   | .531 | .343 | .874  | 12  |
| 2009 | Tampa Bay       | .281 | 157  | 584  | 100 | 164  | 44  | 0  | 33  | 113  | 0  | 7  | 8  | 72-11  | 140  | 9-0   | .526 | .364 | .890  | 13  |
| 2010 | Tampa Bay       | .294 | 151  | 574  | 96  | 169  | 46  | 5  | 22  | 104  | 0  | 10 | 5  | 72-12  | 124  | 15-5  | .507 | .372 | .879  | 14  |
| 2011 | Montgomery-AA   | .267 | 4    | 15   | 5   | 4    | 0   | 0  | 3   | 3    | 0  | 0  | 1  | 1-0    | 2    | 0-0   | .867 | .353 | 1.220 | 0   |
|      | Tampa Bay       | .244 | 133  | 483  | 78  | 118  | 26  | 1  | 31  | 99   | 0  | 5  | 6  | 80-6   | 93   | 3-2   | .495 | .355 | .850  | 14  |
| 2012 | Durham-AAA      | .200 | 10   | 30   | 0   | 6    | 0   | 0  | 0   | 3    | 0  | 1  | 1  | 7-0    | 9    | 0-0   | .200 | .359 | .559  | 0   |
|      | Tampa Bay       | .289 | 74   | 273  | 39  | 79   | 14  | 0  | 17  | 55   | 0  | 3  | 3  | 33-6   | 61   | 2-3   | .527 | .369 | .896  | 8   |
| 2013 | Tampa Bay       | .269 | 160  | 614  | 91  | 165  | 39  | 3  | 32  | 88   | 0  | 6  | 3  | 70-10  | 162  | 1-0   | .498 | .343 | .841  | 11  |
|      | Tampa Bay       | .253 | 162  | 624  | 83  | 158  | 26  | 1  | 22  | 91   | 1  | 9  | 9  | 57-11  | 133  | 5-0   | .404 | .320 | .724  | 13  |
|      | Tampa Bay       | .270 | 160  | 604  | 74  | 163  | 35  | 1  | 21  | 73   | 0  | 9  | 6  | 51-8   | 132  | 3-1   | .435 | .328 | .763  | 9   |
|      | Tampa Bay       | .273 | 160  | 633  | 81  | 173  | 41  | 4  | 36  | 98   | 0  | 7  | 3  | 42-6   | 144  | 0-3   | .521 | .318 | .839  | 9   |
|      | Tampa Bay       | .261 | 156  | 613  | 71  | 160  | 36  | 2  | 20  | 86   | 0  | 12 | 6  | 46-3   | 109  | 6-1   | .424 | .313 | .737  | 12  |
| 2018 | San Francisco   | .244 | 125  | 480  | 51  | 117  | 25  | 4  | 16  | 54   | 0  | 5  | 5  | 22-3   | 101  | 3-1   | .413 | .281 | .694  | 15  |
|      | Sacramento-AAA  | .214 | 4    | 14   | 2   | 3    | 1   | 0  | 0   | 2    | 0  | 0  | 1  | 1-0    | 0    | 0-0   | .286 | .313 | .599  | 1   |
|      | San Francisco   | .254 | 129  | 453  | 59  | 115  | 19  | 2  | 20  | 69   | 0  | 5  | 7  | 43-1   | 112  | 3-1   | .437 | .325 | .762  | 15  |
|      | San Francisco   | .254 | 53   | 193  | 26  | 49   | 10  | 1  | 7   | 28   | 0  | 3  | 2  | 11-0   | 39   | 0-1   | .425 | .297 | .722  | 2   |
| 2021 | San Francisco   | .261 | 81   | 253  | 45  | 66   | 17  | 0  | 13  | 46   | 0  | 2  | 1  | 35-4   | 68   | 1-1   | .482 | .351 | .833  | 5   |
|      | Sacramento-AAA  |      | 4    | 13   | 11  | 5    | 0   | 0  | 1   | 4    | 0  | 0  | 0  | 1-0    | 2    | 0-0   | .615 | .429 | 1.044 | 1   |
|      | r Totals        | .296 | 227  | 830  | 148 | 246  | 44  | 1  | 48  | 166  | 1  | 11 | 19 | 106-10 | 172  | 8-2   | .525 | .384 | .909  | 21  |
|      | Totals          | .270 | 1435 | 5450 |     | 1471 | 338 | 19 | 261 | 892  | 1  | 76 | 55 | 569-77 | 1220 | 51-15 | .483 | .341 |       | 115 |
|      | Totals          | .252 | 388  | 1379 | 181 | 347  | 71  | 7  | 56  | 197  | 0  | 15 | 15 | 111-8  | 320  | 7-4   | .435 | .311 | .746  | 37  |
| M.L. | Totals          | .266 | 1823 | 6829 | 961 | 1818 | 409 | 26 | 317 | 1089 | 1  | 91 | 70 | 680-85 | 1540 | 58-19 | .473 | .335 | .808  | 152 |

\*Led League

#### **CAREER FIELDING**

| M.L. F | ielding | Position  | PCT   | G    | P0   | Α    | E   | TC   | DP  |  |
|--------|---------|-----------|-------|------|------|------|-----|------|-----|--|
|        | Career  | 3rd Base  | .966  | 1717 | 1240 | 3108 | 152 | 4500 | 375 |  |
|        | Career  | Shortstop | 1.000 | 1    | 0    | 1    | 0   | 1    | 0   |  |

#### **WILD CARD SERIES RECORD**

| Year Club, Opp | AVG  | G | AB | R | Н | 2B | 3B | HR | RBI | SH | SF | HP | BB-I | S0 | SB-CS | SLG  | OBP  | OPS  | Е |
|----------------|------|---|----|---|---|----|----|----|-----|----|----|----|------|----|-------|------|------|------|---|
| 2013 TB at CLE | .250 | 1 | 4  | 1 | 1 | 0  | 0  | 0  | 0   | 0  | 0  | 0  | 0-0  | 2  | 0-0   | .250 | .250 | .500 | 0 |

#### **DIVISION SERIES RECORD**

| Year Club, Opp  | AVG  | G  | AB | R | Н  | 2B | 3B | HR | RBI | SH | SF | HP | BB-I | S0 | SB-CS | SLG  | OBP  | OPS   | Е |
|-----------------|------|----|----|---|----|----|----|----|-----|----|----|----|------|----|-------|------|------|-------|---|
| 2008 TB vs. CWS | .267 | 4  | 15 | 2 | 4  | 0  | 0  | 2  | 3   | 0  | 0  | 0  | 2-0  | 6  | 1-0   | .667 | .353 | 1.020 | 0 |
| 2010 TB vs. TEX | .200 | 5  | 20 | 2 | 4  | 2  | 0  | 1  | 2   | 0  | 0  | 0  | 1-0  | 4  | 0-0   | .450 | .238 | .688  | 2 |
| 2011 TB vs. TEX | .188 | 4  | 16 | 2 | 3  | 0  | 0  | 1  | 3   | 0  | 0  | 0  | 2-0  | 8  | 0-0   | .375 | .278 | .653  | 0 |
| 2013 TB vs. BOS | .154 | 4  | 13 | 1 | 2  | 0  | 0  | 1  | 0   | 0  | 0  | 0  | 3-0  | 4  | 0-0   | .385 | .313 | .697  | 0 |
| 2021 SF vs. LAD | .118 | 5  | 17 | 2 | 2  | 0  | 0  | 1  | 1   | 0  | 0  | 0  | 0-0  | 4  | 0-0   | .294 | .118 | .412  | 0 |
| LDS Totals      | .185 | 22 | 81 | 9 | 15 | 2  | 0  | 6  | 12  | 0  | 0  | 0  | 8-0  | 26 | 1-0   | .432 | .258 | .690  | 2 |

## **CHAMPIONSHIP SERIES RECORD**

| Year Club, Opp  | AVG  | G | AB | R | Н | 2B | 3B | HR | RBI | SH | SF | HP | BB-I | S0 | SB-CS | SLG  | OBP  | OPS   | Ε |
|-----------------|------|---|----|---|---|----|----|----|-----|----|----|----|------|----|-------|------|------|-------|---|
| 2008 TB vs. BOS | .259 | 7 | 27 | 8 | 7 | 3  | 0  | 4  | 8   | 0  | 0  | 0  | 3-0  | 5  | 0-0   | .815 | .333 | 1.148 | 3 |

#### **WORLD SERIES RECORD**

| Year Club, Opp  | AVG  | G | AB | R | Н | 2B | 3B | HR | RBI | SH | SF | HP | BB-I | S0 | SB-CS | SLG  | OBP  | OPS  | Е |
|-----------------|------|---|----|---|---|----|----|----|-----|----|----|----|------|----|-------|------|------|------|---|
| 2008 TB vs. PHI | .050 | 5 | 20 | 0 | 1 | 0  | 0  | 0  | 2   | 0  | 0  | 0  | 0-0  | 9  | 0-0   | .050 | .050 | .100 | 1 |

## **ALL-STAR GAME RECORD**

| Year Club, Site           | AVG   | G | AB | R | Н | 2B | 3B | HR   | RBI | SH | SF | HP | BB-I | S0 | SB-CS | SLG   | OBP   | OPS   | Е |
|---------------------------|-------|---|----|---|---|----|----|------|-----|----|----|----|------|----|-------|-------|-------|-------|---|
| 2008 AL, New York-AL      | 250   | 1 | 4  | 0 | 1 | 1  | 0  | 0    | 1   | 0  | 0  | 0  | 0-0  | 2  | 0-0   | .500  | .250  | .750  | 0 |
| 2009 AL, St. Louis        |       |   |    |   |   |    | -  | DNP- | -   |    |    |    |      |    |       |       |       |       |   |
| 2010 AL, Los Angeles-AL 1 | 1.000 | 1 | 1  | 1 | 1 | 1  | 0  | 0    | 0   | 0  | 0  | 0  | 1-0  | 0  | 0-0   | 2.000 | 1.000 | 3.000 | 0 |
| ASG Totals                | .400  | 2 | 5  | 1 | 2 | 2  | 0  | 0    | 1   | 0  | 0  | 0  | 1-0  | 2  | 0-0   | .800  | .500  | 1.300 | 0 |

#### **WORLD BASEBALL CLASSIC RECORD**

| Year Club          | AVG  | G | AB | R | Н | 2B | 3В | HR | RBI | SH | SF | HP | BB-I | S0 | SB-CS | SLG  | OBP  | OPS  | Ε |
|--------------------|------|---|----|---|---|----|----|----|-----|----|----|----|------|----|-------|------|------|------|---|
| 2009 United States | .000 | 1 | 1  | 0 | 0 | 0  | 0  | 0  | 0   | 0  | 0  | 0  | 0-0  | 1  | 0-0   | .000 | .000 | .000 | 0 |





@gosader



POSITION

RHP

6-1

WEIGHT 199 BATS/THROWS R/R SIGNED THROUGH

2022

FULL NAME | YUNIOR MARTE MUÑOZ PR Dob | February 2, 1995 20

HEIGHT

PRONOUNCED | junior MAHR-teh 2022 Opening Day Age | 27

INOO DOMINIOAN DEDUDITO

BIRTHPLACE I SANTO DOMINGO, DOMINICAN REPUBLIC

M.L. SERVICE | NONE OPTIONS USED | 0/3

HOW OBTAINED I SIGNED AS A MINOR LEAGUE FREE AGENT ON DECEMBER 9, 2020

PITCH REPERTOIRE | FOUR-SEAM FB, SLIDER, 2-SEAM FB, CHANGEUP

#### ▶ 2017 CAR MID-SEASON ALL-STAR (WILMINGTON)

MINOR LEAGUE ACCOLANES



Born in Santo Domingo, Dominican Republic on February 2, 1995 and resides in Santo Domingo Notre, Dominican Republic during the offseason.



Early in his career, he pitched in starting situations, as well as out of the bullpen. Prior to the 2018 season, he completely transitioned into a reliever and has pitched out of the bullpen since.



Was named Dominican Royals Pitcher of the Year in 2013 after going 4-3 with an ERA of 1.71 in 11 appearances (9er, 47.1ip).



Received the Royals 2013 Carlos Fortuna Award, given to the player who is dedicated to improving his English, genuine work ethic and conduct.



Added to the Giants 40-man roster on November 7, 2021 after a solid first season in the Giants organization in 2021 with Triple-A Sacramento.



Saw action in the Dominican Winter League with Cibao in 2018, 2019 and 2020. Also suited up in the Puerto Rican Winter League for Caguas in 2019. Did not play winter ball this past offseason.

## **2021 SEASON**

- Was a non-roster invitee to Spring Training with SF.
- Spent the season with Triple-A Sacramento and went 0-3 with a 3.49 ERA in 43 games (one start).
- Struck out 62 batters over 56.2 innings of work and allowed just 23 walks.
- Was used as an opener once, June 26 vs. Reno... worked 2.0 scoreless innings.
- Had a 1.50 ERA (3er, 18.0ip) over his final 12 appearances with Sacramento...struck out 19 and walked only two in that span.

#### **MARTE CAREER PITCHING**

| Year Club           | W-L   | ERA  | G   | GS | CG-SHO | S۷    | IP       | Н   | R   | ER  | HR | НВ | BB  | S0  | WP | AVG  |
|---------------------|-------|------|-----|----|--------|-------|----------|-----|-----|-----|----|----|-----|-----|----|------|
| 2013 DSL Royals-R   | 4-3   | 1.71 | 11  | 8  | 0-0    | 2     | 47.1     | 39  | 15  | 9   | 0  | 4  | 9   | 36  | 9  | .229 |
| 2014 Burlington-R   | 4-3   | 3.44 | 11  | 9  | 0-0    | 1     | 52.1     | 45  | 23  | 20  | 3  | 8  | 19  | 40  | 6  | .233 |
| 2015 Lexington-A    | 4-5   | 6.44 | 18  | 11 | 0-0    | 0     | 65.2     | 80  | 59  | 47  | 4  | 12 | 38  | 60  | 14 | .302 |
| 2016 Lexington-A    | 6-8   | 4.21 | 26  | 7  | 0-0    | 1     | 107.0    | 94  | 54  | 50  | 9  | 10 | 55  | 103 | 19 | .239 |
| 2017 Wilmington-A   | 3-2   | 2.23 | 20  | 1  | 0-0    | 4     | 36.1     | 25  | 9   | 9   | 0  | 2  | 20  | 42  | 4  | .203 |
| NW Arkansas-AA      | 1-2   | 5.75 | 17  | 0  | 0-0    | 1     | 36.0     | 33  | 23  | 23  | 5  | 3  | 27  | 38  | 4  | .246 |
| 2018 NW Arkansas-AA | 4-4   | 2.91 | 43  | 0  | 0-0    | 2     | 80.1     | 69  | 33  | 26  | 7  | 5  | 29  | 80  | 3  | .225 |
| 2019 NW Arkansas-AA | 3-3   | 1.59 | 23  | 0  | 0-0    | 1     | 34.0     | 22  | 8   | 6   | 1  | 0  | 13  | 35  | 4  | .183 |
| Omaha-AAA           | 0-0   | 6.15 | 23  | 0  | 0-0    | 1     | 26.1     | 32  | 22  | 18  | 4  | 1  | 14  | 37  | 4  | .291 |
| 2020                |       |      |     |    | -      | Did 1 | Not Play | -   |     |     |    |    |     |     |    |      |
| 2021 Sacramento-AAA | 0-3   | 3.49 | 43  | 1  | 0-0    | 4     | 56.2     | 60  | 30  | 22  | 4  | 2  | 23  | 62  | 6  | .264 |
| Minor Totals        | 29-33 | 3.82 | 235 | 37 | 0-0    | 17    | 542.0    | 499 | 276 | 230 | 37 | 47 | 247 | 533 | 73 | .244 |

<sup>\*</sup>Led League

#### **CAREER TRANSACTIONS**



Signed by Kansas City as a non-drafted free agent on July 19, 2012; signed by Royals scout Edis Perez.



Signed by San Francisco as a minor league free agent on December 9, 2020.



@Tsunamv27

(a) tsunamy0327

**POSITION** 

HEIGHT

**BATS/THROWS** 

SIGNED THROUGH

WEIGHT

2022

FULL NAME | CARLOS ERNESTO MARTÍNEZ

DOB | SEPTEMBER 21, 1991

2022 OPENING DAY AGE 130

BIRTHPLACE | PUERTO PLATA, DOMINICAN REPUBLIC

M.L. SERVICE | 8 YEARS, 73 DAYS **OPTIONS USED 11/3** 

HOW OBTAINED | SIGNED AS A MINOR LEAGUE FREE AGENT ON MARCH 20, 2022

PITCH REPERTOIRE | FOUR SEAM FB. SLIDER, CUTTER, SINKER, CHANGEUP, CURVE



Born in Puerto Plata, DR, which is on the north coast of the island. The area is known for its beaches. The city's center is home to the 16th century Fortaleza San Felipe, an old Spanish fortress.



Is joining the Giants organization after spending his entire career until this point with the Cardinals. He was originally signed as a non-drafted free agent by St. Louis on April 20, 2010.





**CARIBBEAN SERIES ALL-STAR** 2021 (DOM, REPUBLIC)



Pitched for the Dominican Republic in the 2017 World Baseball Classic

Martínez posted a 15.0 WAR between 2015 and 2019 according to Stathead. 10th-best in the NL in that span.

Has over 60 career wins and 30 career saves. He's posted a 3.81 ERA in 139 career starts and a 3.37 ERA in 135 relief outings.



Has recorded 927 strikeouts in his career. He posted a career best 217 strikeouts in 2017, his only season reaching the 200-mark. In 2019, he averaged his best strikeouts per 9.0 innings ratio (9.9) when he was used primarily as a reliever.



Martínez leads the National League in ground ball double plays since 2015, inducing 101. Jake Arrieta (94) and Jon Lester (91) are second and third, respectively.

His 53.9 ground ball percentage since 2015 also leads all qualified National League starters.

## THE LAST TWO SEASONS

Only saw action in five games during the pandemic shortened 2020 season. He tested positive for Covid-19 shortly after the season started and was on the IL from August 4 to September 7. He made four more starts before landing back on the IL on September 24 with a left oblique strain that ended his season.

Last season, he also had two trips to the injured list. He missed 10 days with a right ankle sprain from May 11-21. He then injured his right thumb during his start at Colorado on July 4. He bruised his right thumb while fouling a ball during his at-bat and it was later revealed he had a torn ligament that required season-ending surgery.



Has pitched in the Dominican Winter League for the Águilas Cibaeñas during four offseasons (2013-14, 2014-15, 2020-21 and 2021-22). Águilas won the Caribbean series in 2021 and Martínez was named to the Caribbean Series All-Star team after going 1-0 with a 0.79 ERA (1er, 11.1ip) in two starts with 15 strikeouts.



Was previously known as Carlos Matias prior to the 2011 season. Following the passing of his mother when he was eight months old, his birth was declared to the Dominican government under the Matias surname by his grandmother, Marta Martinez, and uncle, Winton Matias.



#### **CAREER MILESTONES**

#### MLB DEBUT

May 3, 2013 at MIL (w/STL)

#### FIRST MLB HIT (AS A BATTER)

June 27, 2014 at LAD (w/STL) (single)

## FIRST MLB WIN

**RUNS ALLOWED** 

WALKS

August 26, 2013 vs. CIN (w/STL)

10, 6/2/21 at LAD (w/STL)

8, 4/15/17 at NYY (w/STL)

2 (17x), last: 6/18/21at ATL (w/STL)

SCORELESS INNINGS STREAK

HOME RUNS ALLOWED

21.1.5/20-6/5/15

#### FIRST MLB SAVE

September 20, 2013 at MIL (w/STL)

#### **CAREER HIGHS AND STREAKS**

#### INNINGS PITCHED (STARTER)

9.0 (3x), last: 9/4/17 at SD (w/STL)

#### **INNINGS PITCHED (RELIEVER)**

4.0, 7/19/15 vs. NYM (w/STL)

#### MOST STRIKEOUTS

13, 8/29/16 at MIL (w/STL)

#### HITS ALLOWED

10 (4x), last: 8/30/17 at MIL (w/STL)

# CAREER TRANSACTIONS **4**

# Signed by St. Louis as a non-drafted free agent on April 20, 2010.

- Placed on the 60-day injured list from September 30-November 2, 2015 (right shoulder strain).
- Placed on the 10-day injured list from May 9-June 4, 2018 (right latissimus strain).
- Placed on the 10-day injured list from July 20-29, 2018 (right oblique strain).
- Placed on the 10-day injured list from July 31-August 20, 2018 (right shoulder strain).
- Placed on the 10-day injured list from March 25-May 16, 2019 (right shoulder cuff strain)
- Placed on the injured list from August 4-September 7, 2022 (Positive Covid-19 test).

#### 10+ STRIKEOUT GAMES

10, last: 4/15/18 at CIN (w/STL) (11)

#### WINNING STREAK

5 games, 9/20/15-4/26/16 (w/STL)

#### LOSING STREAK

7 games, 7/28/20-4/21/21 (w/STL)

- Placed on the 10-day injured list from September 24 through the end of the 2020 season (left
- Placed on the 10-day injured list from May 11-21, 2021 (sprained right ankle).

oblique strain).

- Placed on the 10-day injured list on July 7, 2021 (torn ligament, right thumb)...transferred to the 60-day IL on July 9 and activated on November 3, 2021.
  - Signed by San Francisco as a minor league free agent on March 20, 2022.



SFGIANTS.COM



Was originally signed by the Boston Red Sox as an international free agent in 2009, however MLB voided his contract due to discrepancies over his name and date of birth. However, he was eventually cleared of wrongdoing, as it was found that the inconsistencies arose from poor record keeping.

18

Switched from uniform No. 44 to No. 18 in 2015 as tribute to his teammate and friend Oscar Taveras, who was killed in an automobile accident in October of 2014.

# RIDE THE WAVE

Goes by the nickname "Tsunami". Carlos founded "Tsunami Waves Foundation" in 2015, a non-profit organization that benefits underprivileged children in need in St. Louis and Dominican Republic communities.



Partnered with Albert Pujols's Foundation to bring American doctors and volunteers on a medical mission trip to the Dominican Republic.



Martínez and his wife, Laura Rivas, make their offseason home in Puerto Plata. They have two children, Kevin and Kenny.

## 2021 SEASON

- Went 4-9 with a 6.23 ERA in 16 starts for the Cardinals.
- Allowed a career-high 10 runs on June 2 at Los Angeles-NL.
- Had a six-start stretch where he went 3-1 with a 2.82 ERA (12er, 38.1ip) and limited opposing hitters to a .182 clip from April 21-May 27.
- Was placed on the injured list twice: May 11-21 with a sprained right ankle
- Wen back on the injured list on July 7 through the end of the season with a torn ligament in his right thumb.
- Initially injured the right thumb fouling off a pitch on July 4 at Colorado...was thought to be a bruise before later examination revelaed the ligament tear.

## **MARTÍNEZ CAREER PITCHING**

| Year Club            | W-L   | ERA  | G   | GS ( | CG-SHO | S۷ | IP    | Н   | R   | ER  | HR | НВ | BB  | S0  | WP | AVG  |
|----------------------|-------|------|-----|------|--------|----|-------|-----|-----|-----|----|----|-----|-----|----|------|
| 2010 DSL Cardinals-R | 3-2   | 0.76 | 12  | 12   | 1-0    | 0  | 59.0  | 28  | 8   | 5   | 1  | 6  | 14  | 78  | 6  | .144 |
| 2011 Quad Cities-A   | 3-2   | 2.33 | 8   | 8    | 0-0    | 0  | 38.2  | 27  | 10  | 10  | 1  | 4  | 14  | 50  | 3  | .196 |
| 2011 Palm Beach-A    | 3-3   | 5.28 | 10  | 10   | 0-0    | 0  | 46.0  | 49  | 31  | 27  | 2  | 6  | 30  | 48  | 7  | .269 |
| 2012 Palm Beach-A    | 2-2   | 3.00 | 7   | 7    | 0-0    | 0  | 33.0  | 29  | 12  | 11  | 0  | 6  | 10  | 34  | 1  | .236 |
| Springfield-AA       | 4-3   | 2.90 | 15  | 14   | 0-0    | 0  | 71.1  | 62  | 27  | 23  | 6  | 6  | 22  | 58  | 1  | .237 |
| 2013 Springfield-AA  | 1-0   | 2.31 | 3   | 3    | 0-0    | 0  | 11.2  | 11  | 3   | 3   | 1  | 1  | 1   | 9   | 0  | .239 |
| St. Louis            | 2-1   | 5.08 | 21  | 1    | 0-0    | 1  | 28.1  | 31  | 16  | 16  | 1  | 3  | 9   | 24  | 0  | .282 |
| Memphis-AAA          | 5-3   | 2.51 | 13  | 13   | 0-0    | 0  | 68.0  | 54  | 22  | 19  | 3  | 6  | 27  | 63  | 6  | .213 |
| 2014 St. Louis       | 2-4   | 4.03 | 57  | 7    | 0-0    | 1  | 89.1  | 90  | 41  | 40  | 4  | 4  | 36  | 84  | 8  | .266 |
| Memphis-AAA          | 1-0   | 0.00 | 2   | 2    | 0-0    | 0  | 10.1  | 6   | 0   | 0   | 0  | 0  | 1   | 7   | 0  | .167 |
| 2015 St. Louis       | 14-7  | 3.01 | 31  | 29   | 0-0    | 0  | 179.2 | 168 | 65  | 60  | 13 | 8  | 63  | 184 | 8  | .250 |
| 2016 St. Louis       | 16-9  | 3.04 | 31  | 31   | 0-0    | 0  | 195.1 | 169 | 68  | 66  | 15 | 11 | 70  | 174 | 8  | .233 |
| 2017 St. Louis       | 12-11 | 3.64 | 32  | 32   | 2-2    | 0  | 205.0 | 179 | 93  | 83  | 27 | 8  | 71  | 217 | 9  | .232 |
| 2018 St. Louis       | 8-6   | 3.11 | 33  | 18   | 0-0    | 5  | 118.2 | 100 | 48  | 41  | 5  | 11 | 60  | 117 | 5  | .228 |
| Springfield-AA       | 0-0   | 3.86 | 3   | 1    | 0-0    | 0  | 7.0   | 6   | 3   | 3   | 3  | 0  | 0   | 6   | 0  | .222 |
| 2019 Peoria-A        | 0-0   | 0.00 | 1   | 0    | 0-0    | 0  | 1.0   | 0   | 0   | 0   | 0  | 0  | 0   | 0   | 0  | .000 |
| Memphis-AAA          | 0-0   | 0.00 | 3   | 0    | 0-0    | 0  | 3.2   | 1   | 0   | 0   | 0  | 1  | 4   | 6   | 0  | .083 |
| Springfield-AA       | 0-0   | 4.50 | 1   | 0    | 0-0    | 0  | 2.0   | 4   | 1   | 1   | 0  | 1  | 0   | 0   | 0  | .500 |
| St. Louis            | 4-2   | 3.17 | 48  | 0    | 0-0    | 24 | 48.1  | 39  | 18  | 17  | 2  | 3  | 18  | 53  | 2  | .220 |
| 2020 St. Louis       | 0-3   | 9.90 | 5   | 5    | 0-0    | 0  | 20.0  | 32  | 26  | 22  | 6  | 0  | 10  | 17  | 0  | .352 |
| 2021 St. Louis       | 4-9   | 6.23 | 16  | 16   | 0-0    | 0  | 82.1  | 77  | 58  | 57  | 8  | 11 | 36  | 57  | 3  | .246 |
| Minor Totals         | 22-15 | 2.61 | 78  | 70   | 1-0    | 0  | 351.2 | 277 | 117 | 102 | 17 | 37 | 123 | 359 | 24 | .216 |
| M.L. Totals          | 62-52 | 3.74 | 274 | 139  | 2-2    | 31 | 967.0 | 885 | 433 | 402 | 81 | 59 | 373 | 927 | 43 | .243 |

<sup>\*</sup>Led League

## MARTÍNEZ'S M.L. BATTING

| M.L. Batting | AVG G   | AB    | R  | Н  | 2B | 3B | HR | RBI | SH | SF | HP | BB-I | S0 | SB-CS | SLG  | OBP  | OPS  | Ε  |
|--------------|---------|-------|----|----|----|----|----|-----|----|----|----|------|----|-------|------|------|------|----|
| Career       | .185 28 | 0 249 | 14 | 46 | 9  | 0  | 1  | 23  | 18 | 2  | 3  | 2-0  | 87 | 0-0   | .233 | .199 | .432 | 16 |

LAST HOME RUN: May 2, 2018 vs. Chicago-AL (off Lucas Giolito)

#### **CAREER FIELDING RECORD**

| M.L. Fie | elding | Position | PCT  | G   | P0 | Α   | E  | TC  | DP |  |
|----------|--------|----------|------|-----|----|-----|----|-----|----|--|
|          | Career | Pitcher  | .931 | 274 | 97 | 119 | 16 | 232 | 17 |  |

Carlos Martínez

#### **DIVISION SERIES RECORD** Year Club, Opp W-L ERA GS CG-SH sv ΙP R ER HR ΗВ ВВ S0 WP AVG G Н 2013 STL vs. PIT 0-1 9.00 3 0 0-0 0 2.0 2 2 0 0 2 0 167 2014 STL vs. LAD 0-0 6.75 0 0-0 0 1.1 0 0 0 0 .000 2019 STL vs. ATL

7 9 9 2 0 5 7 0 .269

0

3

0 375

0-0 0 3.1

0

| LF/ | AGIIF | CHAMI | PIONSIHP | SFRIFS | RECORD |
|-----|-------|-------|----------|--------|--------|

1-2

16.20

12.15 7 0 0-0 0 6.2

| Year Club, Opp   | W-L | ERA  | G | GS | CG-SH | sv | IP  | Н | R | ER | HR | НВ | ВВ | S0 | WP | AVG  |
|------------------|-----|------|---|----|-------|----|-----|---|---|----|----|----|----|----|----|------|
| 2013 STL vs. LAD | 0-0 | 0.00 | 4 | 0  | 0-0   | 0  | 4.2 | 1 | 0 | 0  | 0  | 0  | 1  | 4  | 0  | .077 |
| 2014 STL vs. SF  | 0-0 | 0.00 | 3 | 0  | 0-0   | 0  | 2.2 | 3 | 0 | 0  | 0  | 0  | 3  | 1  | 0  | .333 |
| 2019 STL vs. WAS | 0-0 | 0.00 | 1 | 0  | 0-0   | 0  | 0.1 | 0 | 0 | 0  | 0  | 0  | 1  | 1  | 1  | .000 |
| LCS Totals       | 0-0 | 0.00 | 8 | 0  | 0-0   | 0  | 7.2 | 4 | 0 | 0  | 0  | 0  | 5  | 6  | 1  | .174 |

#### **WORLD SERIES RECORD**

| Year Club, Opp   | W-L | ERA  | G | GS | CG-SH | SV | IP  | Н | R | ER | HR | ΗВ | BB | S0 | WP | AVG  |
|------------------|-----|------|---|----|-------|----|-----|---|---|----|----|----|----|----|----|------|
| 2013 STL vs. BOS | 0-0 | 4.50 | 5 | 0  | 0-0   | 0  | 6.0 | 5 | 3 | 3  | 0  | 1  | 1  | 5  | 1  | .217 |

## **ALL-STAR RECORD**

LDS Totals

| Year Club, Opp | W-L | ERA  | G | GS | CG-SH | SV | ΙP  | Н | R | ER | HR | НВ | BB | S0 | WP | AVG  |
|----------------|-----|------|---|----|-------|----|-----|---|---|----|----|----|----|----|----|------|
| 2017 NL, Miami | 0-0 | 0.00 | 1 | 0  | 0-0   | 0  | 2.0 | 1 | 0 | 0  | 0  | 0  | 1  | 4  | 0. | .143 |

## **WORLD BASEBALL CLASSIC RECORD**

| Year Club               | W-L | ERA  | G | GS | CG-SH | SV | ΙP  | Н | R | ER | HR | HB | BB | S0 | WP | AVG  |
|-------------------------|-----|------|---|----|-------|----|-----|---|---|----|----|----|----|----|----|------|
| 2017 Dominican Republic | 1-1 | 1.13 | 2 | 2  | 0-0   | 0  | 8.0 | 6 | 3 | 1  | 0  | 1  | 3  | 8  | 0  | .194 |



@wmathisen 4

(iii) None



**POSITION** 

**HEIGHT** WEIGHT

**BATS/THROWS** 

SIGNED THROUGH

2022

FULL NAME | WYATT LANE MATHISEN

**DOB | DECEMBER 30, 1993** 

2022 OPENING DAY AGE 128

BIRTHPLACE | CORPUS CHRISTI, TX, USA

M.L. SERVICE | 97 DAYS

**OPTIONS USED 12/3** 

HOW OBTAINED | SIGNED TO A MINOR LEAGUE CONTRACT ON AUGUST 29, 2021



MINOR LEAGUE ACCOLADES

▶ 2019 MILB.COM ORGANIZATION ALL-STAR (ARIZONA)





Grew up in Corpus Christi, TX a coastal city in South Texas, about 130 miles southeast of San Antonio. Corpus Christi is where Whataburger opened its first burger stand on Ayers St. in 1950.



Originally selected by Pittsburgh in the 2nd round of the 2012 draft out of Calallen High School in Corpus

## **TEXAS, FOREVER**

Was committed to play baseball at the University of Texas at Austin before signing with the Pirates out of high school. When he started to get recruited, he thought he would commit to Oklahoma, but fell in love with UT the first time he stepped on campus.

## *Double Duty*

As a high school senior at Calallen, he hit .433 with 16 doubles, 3 home runs and 40 RBI, while going 11-1 with a 1.06 ERA, including 8 complete games (5 shutouts).



Was rated by Baseball America as the 25th-best position player prospect in the 2012 draft.



His first career hit came on September 9, 2020 off Clayton Kershaw.



Hit his first two Major League home runs on September 23, 2020 vs. Rangers. According to Stats, LLC, he was the first NL position player to hit his first two career home runs in the same game from the No. 9 spot in the lineup.

Enjoyed a robust campaign in his first season in Arizona's minor league system, hitting .283 with a careerbest 19 doubles, 23 homers, 61 RBI and 1.004 OPS in 87 games for Triple-A Reno.



He and his wife, Caitlynn, have one daughter, Crimsyn.



Began his pro career as a catcher in 2012 but shifted to 3rd base in 2014. Has played mostly 3rd and 1st base the last few years.

## 2021 SEASON

- · Appeared in 23 games for the Diamondbacks, hitting .119 with one home run and eight RBI.
- Made his first career Opening Day roster with the Diamondbacks and appeared as a pinch hitter.
- Started the season with Arizona, but was traded to Tampa Bay for cash on May 16.
- · Was then traded to Seattle for cash on June 24.
- · Released by Seattle and signed a minor league contract with the Giants on August 29.
- · Split time between three different Triple-A teams, combining to hit .215 with 10 home runs and 33 RBI in 74 games.





| MLB DEBUT                       | FIRST MLB HIT                          | FIRST MLB HOME RUN                 |
|---------------------------------|--|------------------------------------|
| September 7, 2020 at SF (w/ARI) | Sept. 9, 2020 vs. LAD (w/ARI) (single) | September 23, 2020 vs. TEX (w/ARI) |

## **CAREER HIGHS AND STREAKS**

| HITS                                  | RBI                                  | ON-BASE STREAK        |
|---------------------------------------|--------------------------------------|-----------------------|
| 2 (2x), last: 9/27/20 vs. COL (w/ARI) | 3, 9/23/20 vs. TEX (w/ARI)           | 5 games, 9/12-9/17/20 |
| RUNS                                  | WALKS                                | GAME-ENDING HITS      |
| 2, 9/23/20 vs. TEX (w/ARI)            | 2 (2x), last: 4/15/21 at WAS (w/ARI) | None                  |
| DOUBLES                               | STRIKEOUTS                           | WALK-OFF RBI          |
| None                                  | 3 (2x), last: 4/17/21 at WAS (w/ARI) | None                  |
| TRIPLES                               | STOLEN BASES                         |                       |
| None                                  | None                                 |                       |
| HOME RUNS                             | HITTING STREAK                       |                       |
| 2, 9/23/20 vs. TEX (w/ARI)            | 2 games, 4/21-4/22/21                |                       |
|                                       |                                      |                       |

#### **HOME RUN LOG** ◀

| MULTI-HR GAMES (1)      | PINCH-HIT (0)       | LEADOFF (0)      |
|-------------------------|---------------------|------------------|
| 9/23/20 vs. TEX (w/ARI) | None                | None             |
| THREE-HOMER GAMES (0)   | INSIDE THE PARK (0) | EXTRA-INNING (0) |
| None                    | None                | None             |
| GRAND SLAMS (0)         | GAME ENDING (0)     |                  |
| None                    | None                |                  |

## **CAREER TRANSACTIONS**



Selected by Pittsburgh in the second round of the 2012 First-Year Player Draft; signed by Pirates scout Trevor Haley.



Signed by Arizona as a minor league free agent on November 12, 2018.





Welcomed by Seattle from Tampa Bay on June 24, 2021 in exchange for cash considerations.



Signed by San Francisco as a minor league free agent on August 29, 2021.

## **MATHISEN CAREER BATTING**

| Year Club            | AVG  | G   | AB   | R   | Н   | 2B  | 3B | HR | RBI | SH | SF | HP | BB-I  | S0  | SB-CS | SLG  | OBP  | OPS   | Ε  |
|----------------------|------|-----|------|-----|-----|-----|----|----|-----|----|----|----|-------|-----|-------|------|------|-------|----|
| 2012 GCL Pirates-R   | .295 | 45  | 139  | 24  | 41  | 8   | 0  | 1  | 15  | 2  | 3  | 7  | 16-0  | 19  | 10-8  | .374 | .388 | .762  | 1  |
| 2013 West Virginia-A | .185 | 32  | 119  | 13  | 22  | 3   | 0  | 0  | 9   | 5  | 2  | 3  | 9-0   | 22  | 1-0   | .210 | .256 | .466  | 3  |
| Jamestown-A          | .269 | 8   | 26   | 4   | 7   | 0   | 0  | 0  | 3   | 0  | 1  | 1  | 5-0   | 7   | 1-0   | .269 | .394 | .663  | 0  |
| GCL Pirates-R        | .409 | 8   | 22   | 5   | 9   | 1   | 0  | 0  | 3   | 0  | 0  | 0  | 7-0   | 2   | 0-0   | .455 | .552 | 1.007 | 0  |
| 2014 West Virginia-A | .280 | 103 | 375  | 48  | 105 | 17  | 2  | 3  | 42  | 3  | 3  | 5  | 33-0  | 54  | 6-2   | .360 | .344 | .704  | 19 |
| 2015 Bradenton-A     | .263 | 118 | 403  | 46  | 106 | 14  | 3  | 4  | 34  | 4  | 5  | 8  | 43-1  | 72  | 0-1   | .342 | .342 | .684  | 15 |
| 2016 Bradenton-A     | .296 | 36  | 115  | 13  | 34  | 10  | 0  | 1  | 18  | 2  | 1  | 0  | 11-0  | 21  | 0-1   | .409 | .354 | .763  | 4  |
| 2017 Altoona-AA      | .272 | 114 | 375  | 43  | 102 | 16  | 2  | 5  | 31  | 1  | 3  | 7  | 44-1  | 75  | 3-2   | .365 | .357 | .722  | 16 |
| 2018 Altoona-AA      | .385 | 12  | 26   | 9   | 10  | 3   | 1  | 1  | 3   | 0  | 1  | 3  | 11-0  | 7   | 1-1   | .692 | .585 | 1.277 | 0  |
| Indianapolis-AAA     | .248 | 78  | 242  | 34  | 60  | 13  | 0  | 9  | 45  | 3  | 5  | 9  | 23-0  | 59  | 2-2   | .413 | .330 | .743  | 4  |
| 2019 Reno-AAA        | .283 | 87  | 283  | 72  | 80  | 19  | 1  | 23 | 61  | 0  | 3  | 20 | 39-0  | 84  | 1-0   | .601 | .403 | 1.004 | 6  |
| AZL D-Backs-R        | .348 | 8   | 23   | 4   | 8   | 3   | 0  | 0  | 3   | 0  | 0  | 2  | 6-0   | 3   | 1-0   | .478 | .516 | .994  | 0  |
| 2020 Arizona         | .222 | 9   | 27   | 5   | 6   | 0   | 0  | 2  | 5   | 0  | 0  | 1  | 5-0   | 12  | 0-0   | .444 | .364 | .808  | 2  |
| 2021 Arizona         | .119 | 23  | 42   | 3   | 5   | 0   | 0  | 1  | 8   | 0  | 1  | 3  | 5-0   | 21  | 0-0   | .190 | .255 | .445  | 0  |
| Durham-AAA           | .288 | 18  | 59   | 12  | 17  | 5   | 0  | 3  | 9   | 0  | 0  | 2  | 3-0   | 17  | 0-0   | .525 | .344 | .869  | 0  |
| Tacoma-AAA           | .137 | 32  | 102  | 13  | 14  | 3   | 0  | 2  | 12  | 0  | 1  | 6  | 20-1  | 30  | 0-0   | .225 | .310 | .535  | 1  |
| Sacramento-AAA       | .263 | 24  | 76   | 16  | 20  | 5   | 0  | 5  | 12  | 0  | 0  | 2  | 11-0  | 23  | 0-0   | .526 | .371 | .897  | 2  |
| Minor Totals         | .266 | 723 | 2385 | 356 | 635 | 120 | 9  | 57 | 300 | 20 | 28 | 75 | 281-3 | 495 | 26-17 | .396 | .358 | .754  | 71 |
| M.L. Totals          | .159 | 32  | 69   | 8   | 11  | 0   | 0  | 3  | 13  | 0  | 1  | 4  | 10-0  | 33  | 0-0   | .290 | .298 | .588  | 2  |

<sup>\*</sup>Led League

## **CAREER FIELDING RECORD**

| M.L. F | ielding | Position | PCT   | G  | PO | Α  | E | TC | DP |  |
|--------|---------|----------|-------|----|----|----|---|----|----|--|
|        | Career  | 1st Base | 1.000 | 13 | 56 | 9  | 0 | 65 | 3  |  |
|        | Career  | 3rd Base | .905  | 11 | 6  | 13 | 2 | 21 | 4  |  |
|        | Career  | Outfield | 1.000 | 2  | 2  | 0  | 0 | 2  | 0  |  |
|        | Career  | Pitcher  |       | 1  | 0  | 0  | 0 | 0  | 0  |  |







### **CAREER MILESTONES**

MLB DEBUT

September 14, 2010 vs. NYY (w/TB)

FIRST MLB HIT (AS A BATTER)

None

FIRST MLB WIN

August 10, 2011 vs. KC (w/TB)

FIRST MLB SAVE

July 11, 2013 vs. MIN (w/TB)

#### CAREER HIGHS AND STREAKS **4**

INNINGS PITCHED (STARTER)

None

INNINGS PITCHED (RELIEVER)

2.2, 9/18/11 at BOS (w/TB)

MOST STRIKEOUTS

4 (2x), last: 6/25/17 at LAD (w/COL)

HITS ALLOWED

5 (2x), last: 4/24/16 vs. LAD (w/COL)

RUNS ALLOWED

5 (4x), last: 7/13/19 vs. CIN (w/COL)

WALKS

3 (2x), last: 4/28/14 at CHW (w/TB)

HOME RUNS ALLOWED

2 (5x), last: 9/2/19 at LAD (w/COL)

SCORELESS INNINGS STREAK

20.1ip; 5/29-7/24/15 (w/TB)

10+ STRIKEOUT GAMES

None

WINNING STREAK

6 games, 8/18/13-6/16/14 (w/TB)

LOSING STREAK

4 games (2x), last: 7/25/17-5/11/18 (w/COL)

#### **CAREER TRANSACTIONS**



Selected by Tampa Bay in the fifth round of the 2004 First-Year Player Draft.



Placed on the 15-day injured list from April 5-May 15 (recovery from left elbow surgery).



Placed on the 15-day injured list from August 20-September 26, 2015 (torn left meniscus).



Welcomed by Colorado from Tampa Bay along with RHP Germán Márquez on January 28, 2016. OF Corey Dickerson and IF Kevin Padlo joined Tampa Bay in return.



Placed on the 15-day injured list from June 11-July 2 (left knee inflammation).



Placed on the 10-day injured list from July 30-Auqust 6, 2017 (mid back strain).



Placed on the 10-day injured list from April 2-May 17, 2019 (sprained left knee).



Signed by Los Angeles-NL to a Major League contract on July 21, 2020.



Signed by San Francisco to a two-year Major League contract on February 17, 2021.



Placed on the injured list from April 18-20, 2021 (medical reasons).



Placed on the 10-day injured list from September 17-October 2, 2021 (Strained right oblique).



Graduated from Edward C. Reed High School in Sparks, NV. He was offered a baseball scholarship to play instate at the University of Nevada Las Vegas but elected to sign with Tampa Bay following the draft.



Made his MLB debut on September 14, 2010 with Tampa Bay vs. the Yankees. Struck out Derek Jeter for his first career strikeout.



Is one of five Giants entering Spring Training with at least 10 years of service time. McGee hit the 10-year mark last season.



Set a Tampa Bay club record with 297 appearances in his six seasons there from 2010-2015.

## IN THE POSTSEASON

Has a total of 13 postseason appearances between Tampa (2011 & 2013), Colorado (2017), Los Angeles-NL (2020) and San Francisco (2021). McGee is 0-1 with a 5.00 ERA (5er, 9.0ip), eight strikeouts and .257 opposing average in his postseason career.



Jake and his wife, Morgan, have one daughter, Rowen. They make their offseason home in northern Nevada. He and his wife have a Christmas Eve tradition, which is also their wedding anniversary, of delivering gifts to local foster families. The two were married in 2009 and decided to start the new tradition in 2010 when they didn't know what to get each other for their anniversary. So they decided to help others.

## *2021 SEASON*

- Finished his first season in SF with a 2.72 ERA and a career-best 31 saves...his 31 saves were tied for eighth-most in MLB.
- Was one of the six SF relievers with at least 50 appearances and a sub-3.00 ERA.
- Became just the second Giants left-handed pitcher to record 30-or-more saves in a season since 1969 when saves became an official stat (also: Will Smith in 2019 with 34 saves).
- Posted a 1.93 ERA (10er, 46.2ip) with 40 strikeouts and an opponent's batting average against of .186 over his final 48 games dating to May 7.
- Left-handed batters were 13-for-66 (.197) off him, while RHB were 31-for-158 (.196).

#### POSTSEASON

 Appeared in his fifth postseason and first with SF; going 0-0 with a 6.75 ERA (2er, 2.2ip).

## McGEE CAREER PITCHING

| Year Club            | W-L   | ERA  | G   | GS  | CG-SH | sv | IP    | Н   | R   | ER  | HR | НВ | BB  | S0  | WP | AVG  |
|----------------------|-------|------|-----|-----|-------|----|-------|-----|-----|-----|----|----|-----|-----|----|------|
| 2004 Princeton-R     | 4-1   | 3.97 | 12  | 12  | 0-0   | 0  | 56.2  | 49  | 30  | 25  | 5  | 0  | 25  | 53  | 5  | .244 |
| 2005 Hudson Valley-A | 5-4   | 3.64 | 15  | 14  | 0-0   | 0  | 76.2  | 64  | 32  | 31  | 4  | 1  | 23  | 89  | 5  | .226 |
| 2006 Southwest MichA | 7-9   | 2.96 | 26  | 26  | 0-0   | 0  | 134.0 | 103 | 54  | 44  | 7  | 3  | 65  | 171 | 13 | .211 |
| 2007 Vermont-A       | 5-4   | 2.93 | 21  | 21  | 0-0   | 0  | 116.2 | 86  | 45  | 38  | 8  | 3  | 39  | 145 | 5  | .203 |
| Montgomery-AA        | 3-2   | 4.24 | 5   | 5   | 0-0   | 0  | 23.1  | 19  | 11  | 11  | 2  | 0  | 13  | 30  | 1  | .224 |
| 2008 Montgomery-AA   | 6-4   | 3.94 | 15  | 15  | 0-0   | 0  | 77.2  | 65  | 38  | 34  | 6  | 1  | 37  | 65  | 3  | .230 |
| 2009 GCL Rays-R      | 0-2   | 3.52 | 5   | 5   | 0-0   | 0  | 7.2   | 5   | 4   | 3   | 0  | 0  | 3   | 14  | 2  | .172 |
| Charlotte-A          | 0-2   | 6.45 | 11  | 11  | 0-0   | 0  | 22.1  | 26  | 16  | 16  | 2  | 0  | 9   | 26  | 4  | .299 |
| 2010 Montgomery-AA   | 3-7   | 3.57 | 19  | 19  | 0-0   | 0  | 88.1  | 81  | 42  | 35  | 3  | 1  | 33  | 100 | 7  | .245 |
| Durham-AAA           | 1-1   | 0.52 | 11  | 1   | 0-0   | 1  | 17.1  | 9   | 1   | 1   | 0  | 0  | 3   | 27  | 2  | .148 |
| Tampa Bay            | 0-0   | 1.80 | 8   | 0   | 0-0   | 0  | 5.0   | 2   | 1   | 1   | 0  | 0  | 3   | 6   | 0  | .118 |
| 2011 Tampa Bay       | 5-2   | 4.50 | 37  | 0   | 0-0   | 0  | 28.0  | 30  | 14  | 14  | 5  | 0  | 12  | 27  | 0  | .270 |
| Durham-AAA           | 4-2   | 2.70 | 24  | 0   | 0-0   | 9  | 33.1  | 30  | 10  | 10  | 4  | 1  | 8   | 38  | 2  | .238 |
| 2012 Tampa Bay       | 5-2   | 1.95 | 69  | 0   | 0-0   | 0  | 55.1  | 33  | 13  | 12  | 3  | 1  | 11  | 73  | 3  | .168 |
| 2013 Tampa Bay       | 5-3   | 4.02 | 71  | 0   | 0-0   | 1  | 62.2  | 52  | 28  | 28  | 8  | 1  | 22  | 75  | 4  | .223 |
| 2014 Tampa Bay       | 5-2   | 1.89 | 73  | 0   | 0-0   | 19 | 71.1  | 48  | 15  | 15  | 2  | 2  | 16  | 90  | 1  | .189 |
| 2015 Charlotte-A     | 0-0   | 0.00 | 2   | 2   | 0-0   | 0  | 2.0   | 0   | 0   | 0   | 0  | 0  | 2   | 1   | 0  | .000 |
| Durham-AAA           | 0-0   | 0.00 | 4   | 0   | 0-0   | 0  | 4.0   | 2   | 0   | 0   | 0  | 0  | 2   | 5   | 0  | .154 |
| Tampa Bay            | 1-2   | 2.41 | 39  | 0   | 0-0   | 6  | 37.1  | 27  | 11  | 10  | 3  | 1  | 8   | 48  | 1  | .197 |
| 2016 Colorado        | 2-3   | 4.73 | 57  | 0   | 0-0   | 15 | 45.2  | 56  | 25  | 24  | 9  | 3  | 16  | 38  | 4  | .301 |
| Modesto-A            | 1-0   | 0.00 | 2   | 0   | 0-0   | 0  | 2.0   | 0   | 0   | 0   | 0  | 1  | 0   | 2   | 0  | .000 |
| 2017 Colorado        | 0-2   | 3.61 | 62  | 0   | 0-0   | 3  | 57.1  | 47  | 23  | 23  | 4  | 1  | 16  | 58  | 5  | .224 |
| 2018 Colorado        | 2-4   | 6.49 | 61  | 0   | 0-0   | 1  | 51.1  | 59  | 39  | 37  | 10 | 2  | 16  | 47  | 5  | .285 |
| 2019 Colorado        | 0-2   | 4.35 | 45  | 0   | 0-0   | 0  | 41.1  | 47  | 25  | 20  | 11 | 3  | 11  | 35  | 0  | .288 |
| Albuquerque-AAA      | 0-0   | 2.70 | 3   | 1   | 0-0   | 0  | 3.1   | 3   | 1   | 1   | 0  | 0  | 2   | 1   | 0  | .250 |
| 2020 Los Angeles-NL  | 3-1   | 2.66 | 24  | 0   | 0-0   | 0  | 20.1  | 14  | 6   | 6   | 2  | 0  | 3   | 33  | 0  | .187 |
| 2021 San Francisco   | 3-2   | 2.72 | 62  | 0   | 0-0   | 31 | 59.2  | 44  | 25  | 18  | 7  | 2  | 10  | 58  | 0  | .196 |
| Minor Totals         | 39-38 | 3.37 | 175 | 132 | 0-0   | 10 | 665.1 | 542 | 284 | 249 | 41 | 11 | 264 | 767 | 49 | .223 |
| A.L. Totals          | 21-11 | 2.77 | 297 | 0   | 0-0   | 26 | 259.2 | 192 | 82  | 80  | 21 | 5  | 72  | 319 | 9  | .202 |
| N.L. Totals          | 10-14 | 4.18 | 311 | 0   | 0-0   | 50 | 275.2 | 267 | 143 | 128 | 43 | 11 | 72  | 269 | 14 | .251 |
| M.L. Totals          | 31-25 | 3.50 | 608 | 0   | 0-0   | 76 | 535.1 | 459 | 225 | 208 | 64 | 16 | 144 | 588 | 23 | .228 |

<sup>\*</sup>Led League

## McGEE'S M.L. BATTING

| M.L. Batting | AVG | G   | AB | R | Н | 2B | 3B | HR | RBI | SH | SF | HP | BB-I | S0 | SB-CS | SLG | OBP | OPS | E |
|--------------|-----|-----|----|---|---|----|----|----|-----|----|----|----|------|----|-------|-----|-----|-----|---|
| Career       |     | 608 | 0  | 0 | 0 | 0  | 0  | 0  | 0   | 0  | 0  | 0  | 0-0  | 0  | 0-0   |     |     |     | 4 |

LAST HOME RUN: None

#### **CAREER FIELDING RECORD**

| M.L. Fie | elding | Position | PCT  | G   | P0 | Α  | E | TC | DP |  |
|----------|--------|----------|------|-----|----|----|---|----|----|--|
|          | Career | Pitcher  | .937 | 608 | 18 | 41 | 4 | 63 | 1  |  |

## WILD CARD RECORD

| Year Club, Opp   | W-L | ERA  | G | GS | CG-SH | SV | IP  | Н | R | ER | HR | НВ | BB | S0 | WP | AVG  |
|------------------|-----|------|---|----|-------|----|-----|---|---|----|----|----|----|----|----|------|
| 2013 TB vs. CLE  | 0-0 | 0.00 | 1 | 0  | 0-0   | 0  | 0.1 | 0 | 0 | 0  | 0  | 0  | 0  | 1  | 0  | .000 |
| 2017 COL vs. ARI | 0-0 | 0.00 | 1 | 0  | 0-0   | 0  | 0.1 | 0 | 0 | 0  | 0  | 0  | 0  | 0  | 0  | .000 |
| WC Totals        | 0-0 | 0.00 | 2 | 0  | 0-0   | 0  | 0.2 | 0 | 0 | 0  | 0  | 0  | 0  | 1  | 0  | .000 |

#### **DIVISION SERIES RECORD**

| Year Club, Opp  | W-L | ERA  | G | GS | CG-SH | SV | IP  | Н | R | ER | HR | НВ | BB | S0 | WP | AVG  |
|-----------------|-----|------|---|----|-------|----|-----|---|---|----|----|----|----|----|----|------|
| 2011 TB vs. TEX | 0-0 | 0.00 | 1 | 0  | 0-0   | 0  | 0.1 | 0 | 0 | 0  | 0  | 1  | 0  | 0  | 0  | .000 |
| 2013 TB vs. BOS | 0-1 | 6.75 | 3 | 0  | 0-0   | 0  | 2.2 | 3 | 2 | 2  | 0  | 0  | 3  | 2  | 0  | .273 |
| 2021 SF vs. LAD | 0-0 | 6.75 | 3 | 0  | 0-0   | 0  | 2.2 | 2 | 2 | 2  | 1  | 0  | 0  | 1  | 0  | .200 |
| LDS Totals      | 0-1 | 6.35 | 7 | 0  | 0-0   | 0  | 5.2 | 5 | 4 | 4  | 1  | 1  | 3  | 3  | 0  | .238 |

## **LEAGUE CHAMPIONSHIP SERIES RECORD**

| Year Club, Opp   | W-L | ERA  | G | GS | CG-SH | SV | IP  | Н | R | ER | HR | НВ | ВВ | S0 | WP | AVG  |
|------------------|-----|------|---|----|-------|----|-----|---|---|----|----|----|----|----|----|------|
| 2020 LAD vs. ATL | 0-0 | 5.40 | 3 | 0  | 0-0   | 0  | 1.2 | 3 | 1 | 1  | 1  | 0  | 0  | 3  | 0  | .375 |

#### **WORLD SERIES RECORD**

| Year Club, Opp  | W-L | ERA  | G | GS | CG-SH | SV | IP  | Н | R | ER | HR | НВ | BB | S0 | WP | AVG  |
|-----------------|-----|------|---|----|-------|----|-----|---|---|----|----|----|----|----|----|------|
| 2020 LAD vs. TB | 0-0 | 0.00 | 1 | 0  | 0-0   | 0  | 1.0 | 1 | 0 | 0  | 0  | 0  | 1  | 1  | 0  | .250 |

## **WORLD BASEBALL CLASSIC RECORD**

| Year Country       | W-L | ERA  | G | GS | CG-SH | sv | IP  | Н | R | ER | HR | НВ | ВВ | S0 | WP | AVG  |  |
|--------------------|-----|------|---|----|-------|----|-----|---|---|----|----|----|----|----|----|------|--|
| 2017 United States | 0-0 | 0.00 | 2 | 0  | 0-0   | 0  | 1.0 | 1 | 0 | 0  | 0  | 0  | 1  | 2  | 0  | .250 |  |



**POSITION** 

(iii) None

HEIGHT

WEIGHT

**BATS/THROWS** 

SIGNED THROUGH

259

2022

FULL NAME | LUIS FRANCISCO ORTIZ

DOB | SEPTEMBER 22, 1995

2022 OPENING DAY AGE 126

BIRTHPLACE | SANGER, CA. USA

M.L. SERVICE | 29 DAYS

**OPTIONS USED 11/3** 

HOW OBTAINED I SIGNED TO A MINOR LEAGUE CONTRACT ON FEBRUARY 2, 2022

PITCH REPERTOIRE | FOUR-SEAM FB, SLIDER, CHANGEUP, CURVE, SINKER

CAREER MILESTONES

MLB DEBUT

FIRST MLB WIN

FIRST MLB SAVE

None

None

MINOR LEAGUE ACCOLADES

#### ▶ 2015 SAL MID-SEASON ALL-STAR (HICKORY)

September 7, 2018 at TB (w/BAL)

#### ▶ 2018 SIRIUS XM FUTURES GAME SELECTION (USA)



Born in Fresno, CA, which is home to the Fresno Grizzlies. Low-A West affiliate of the Rockies.



Prepped at Sanger (CA) High School in Fresno where he posted a 1.04 ERA as a senior. Entering the 2014 draft he was rated as the 24th-best (MLB.com) and 28th-best (Baseball America) prospect in the class.



Selected by the Rangers with the 30th overall pick in the 2014 draft. He previously was committed to play at Fresno State.



Became the first high school pitcher selected by the Rangers in the first round to appear in a full season league the same year he was drafted since 1973.



Named 2013 IBAF "AAA" World Cup MVP after serving as closer for the gold medal-winning USA Baseball 18U National Team, earning a win and three saves in five appearances for that squad. The US defeated Japan to win the gold medal in the tournament that took place in Taiwan. Ortiz was teammates with Cardinals RHP Jack Flaherty and Pirates IF Cole Tucker on that team.



Entered the 2016 season as the Rangers fourth-best prospect according to Baseball America. He was the Brewers' thirdbest prospect entering the 2017 season and their fourth-best entering 2018 according to the same publication.



He and his wife, Ayleen, have a son, Santiago, and daughter, Kataleva



Was close with his great-grandfather, Santiago, who passed away three years before he was drafted. The day of his funeral, Ortiz signed a baseball, the first he'd ever signed, and placed it in his coffin with the promise that one day he'd make it as a professional baseball player.



He used to take the mound and write his great-grandfather's nickname, "SANTI," in the dirt with his finger, make the sign of the cross, look up at the sky, rub his necklace and, according to his mother, says: "Let's play catch, Abuelito." Now, he carries his grandfather's handkerchief in his back pocket during his appearances.

## *2021 SEASON*

- Spent the entire season at Triple-A Round Rock being used mostly as a reliever...did make four spot starts throughout the season.
- Averaged better than a strikeout per inning, whiffing 44 batters in 43.0 innings.
- Held right-handed batters to a .239 (22-for-92) average while lefties hit .297 (22-for-74).
- Appeared in 22 games from May-July but then only pitched in five total games during August and September.

#### **ORTIZ CAREER PITCHING**

| Year Club           | W-L   | ERA   | G   | GS | CG-SHO | sv    | IP       | Н   | R   | ER  | HR | НВ | BB  | S0  | WP | AVG  |
|---------------------|-------|-------|-----|----|--------|-------|----------|-----|-----|-----|----|----|-----|-----|----|------|
| 2014 AZL Rangers-R  | 1-1   | 2.03  | 6   | 5  | 0-0    | 0     | 13.1     | 12  | 3   | 3   | 0  | 1  | 3   | 15  | 0  | .240 |
| Hickory-A           | 0-0   | 1.29  | 3   | 1  | 0-0    | 1     | 7.0      | 4   | 1   | 1   | 1  | 0  | 3   | 4   | 0  | .154 |
| 2015 Hickory-A      | 4-1   | 1.80  | 13  | 13 | 0-0    | 0     | 50.0     | 45  | 12  | 10  | 1  | 1  | 9   | 46  | 3  | .238 |
| 2016 High Desert-A  | 3-2   | 2.60  | 7   | 6  | 0-0    | 0     | 27.2     | 23  | 14  | 8   | 4  | 0  | 6   | 28  | 1  | .221 |
| Frisco-AA           | 1-4   | 4.08  | 9   | 8  | 0-0    | 1     | 39.1     | 47  | 25  | 18  | 3  | 5  | 7   | 34  | 3  | .296 |
| Biloxi-AA           | 2-2   | 1.93  | 6   | 6  | 0-0    | 0     | 23.1     | 26  | 7   | 5   | 2  | 0  | 10  | 16  | 2  | .280 |
| 2017 Biloxi-AA      | 4-7   | 4.01  | 22  | 20 | 1-1    | 0     | 94.1     | 79  | 42  | 42  | 12 | 4  | 37  | 79  | 6  | .227 |
| 2018 Biloxi-AA      | 3-4   | 3.71  | 16  | 11 | 0-0    | 2     | 68.0     | 63  | 31  | 28  | 7  | 4  | 18  | 65  | 3  | .240 |
| Norfolk-AAA         | 2-1   | 3.69  | 6   | 6  | 0-0    | 0     | 31.2     | 34  | 13  | 13  | 4  | 1  | 8   | 21  | 1  | .274 |
| Baltimore           | 0-1   | 15.43 | 2   | 1  | 0-0    | 0     | 2.1      | 7   | 6   | 4   | 0  | 0  | 3   | 0   | 1  | .500 |
| 2019 Norfolk-AAA    | 3-7   | 6.38  | 14  | 14 | 0-0    | 0     | 66.1     | 77  | 56  | 47  | 15 | 2  | 31  | 47  | 2  | .289 |
| Baltimore           | 0-1   | 10.80 | 1   | 1  | 0-0    | 0     | 3.1      | 4   | 4   | 4   | 2  | 0  | 5   | 3   | 0  | .308 |
| GCL Orioles-R       | 0-0   | 0.00  | 1   | 0  | 0-0    | 0     | 1.0      | 0   | 0   | 0   | 0  | 0  | 0   | 3   | 0  | .000 |
| 2020                |       |       |     |    | -      | Did 1 | Not Play | -   |     |     |    |    |     |     |    |      |
| 2021 Round Rock-AAA | 2-2   | 4.60  | 28  | 4  | 0-0    | 0     | 43.0     | 44  | 23  | 22  | 7  | 2  | 17  | 44  | 0  | .265 |
| Minor Totals        | 25-31 | 3.81  | 131 | 94 | 1-1    | 4     | 465.1    | 454 | 227 | 197 | 56 | 20 | 149 | 402 | 21 | .253 |
| M.L. Totals         | 0-2   | 12.71 | 3   | 2  | 0-0    | 0     | 5.2      | 11  | 10  | 8   | 2  | 0  | 8   | 3   | 1  | .407 |

<sup>\*</sup>Led League

#### **CAREER FIELDING RECORD**

| M.L. Fiel | lding  | Position | PCT   | G | P0 | Α | E | TC | DP |  |
|-----------|--------|----------|-------|---|----|---|---|----|----|--|
|           | Career | Pitcher  | 1.000 | 3 | 1  | 0 | 0 | 1  | 0  |  |

### **CAREER TRANSACTIONS**



Selected by Texas in the first round (30th overall) of the 2014 First-Year Player Draft; signed by Rangers scout Brian Metzger.



Welcomed by Milwaukee from Texas, along with OF Lewis Brinson and a PTBNL (OF Ryan Cordell) on August 1, 2016. C Jonathan Lucroy and RHP Jeremy Jeffress joined Texas in return.



Welcomed by Baltimore from Milwaukee, along with IF Jonathan Villar and IF Jean Carmona, on July 31, 2018. IF Jonathan Schoop joined Milwaukee in return.



Signed by Texas to as a minor league free agent on December 16, 2020.



Signed by San Francisco as a minor league free agent on February 2, 2022.









HEIGHT

WEIGHT

**BATS/THROWS** 

SIGNED THROUGH

250

2022

FULL NAME | COREY EDWARD OSWALT DOB | SEPTEMBER 3, 1993

PRONOUNCED | AHZ-wahlt 2022 OPENING DAY AGE | 28



BIRTHPLACE | SAN DIEGO, CA, USA

M.L. SERVICE | 1 YEAR, 155 DAYS **OPTIONS USED | 3/3** 

HOW OBTAINED | SIGNED TO A MINOR LEAGUE CONTRACT ON DECEMBER 1, 2021

PITCH REPERTOIRE | FOUR-SEAM FB, CUTTER, CHANGEUP

- ▶ 2014 BASEBALL AMERICA SHORT-SEASON ALL-STAR (BROOKLYN) ▶ 2017 BASEBALL AMERICA DOUBLE-A ALL-STAR (BINGHAMTON)
- ▶ 2014 NYPL MID-SEASON ALL-STAR (BROOKLYN)
- NYPL PITCHER OF THE WEEK (7/21/14 WITH BROOKLYN)
- ▶ 2017 EASTERN LEAGUE PITCHER OF THE YEAR (BINGHAMTON)
- - 2017 MILB.COM ORGANIZATION ALL-STAR (NEW YORK-NL)
  - ≥ 2019 BASEBALL AMERICA TRIPLE-A ALL-STAR (SYRACUSE)
  - IL PITCHER OF THE WEEK (7/21/19 W/SYRACUSE)
- ▶ 2017 EASTERN LEAGUE POST-SEASON ALL-STAR (BINGHAMTON)
  ► IL PITCHER OF THE WEEK (8/25/19 W/SYRACUSE)



Born in San Diego, CA, which has the moniker of America's Finest City. San Diego produces more avocados than any other place in the United States.



Originally drafted by the Mets in the seventh round of the 2012 draft out of Madison (CA) High School. He was committed to UC Santa Barbara before signing.

## PITCHING IN

Did not start pitching until he was a senior at Madison High School in San Diego. He was originally committed to UC Santa Barbara as a hitter (third base and shortstop) and threw only 20.0 innings as a senior.



Played three years of basketball during high school.



Grew up a Padres fan and was a Tony Gwynn fan. Gwynn tried to recruit Oswalt in high school when he was at San Diego State.



His brother, Todd, was a wide receiver at California Lutheran while his cousin, Chris Bonner, was a quarterback at Colorado State-Pueblo and led them to a Division II Championship in 2014.



Played one of Santa's elves at the annual Kids Holiday Party as part of MetsGiving on December 4, 2018. Oswalt helped hand out gifts to local school children with fellow elves Robinson Canó, Edwin Díaz and Santa Brandon Nimmo.



Made his Major League debut out of the bullpen on April 25, 2018 at St. Louis, pitching 4.2 innings and allowing two runs, earned, with four strikeouts. Marked the longest outing by a Mets reliever making his MLB debut in team history (Kevin Tapani held the previous mark with 4.1 innings on July 4, 1989 at Houston.)

Enjoyed a breakout 2017 campaign that saw him named the Sterling Pitcher of the Year (best minor league pitcher in the Mets system) by the organization. He went 12-5 with a 2.28 ERA in 24 starts for Binghamton and was also named the Eastern League's Pitcher of the Year and a EL Post-Season All-Star. He was tabbed as the Mets' 16th-best prospect according to Baseball America entering the 2018 campaign.

Was one of two Mets hurlers in franchise history to record four or more strikeouts in a relief outing for his major league debut (also, Buzz Capra in game one of a doubleheader on September 15, 1971).

## **2021 SEASON**

- · Spent most of the season on the injured list with right knee inflammation.
- Appeared in three rehab games with Low-A St. Lucie in September and tossed 4.0-scoreless innings.
- Went 1-1 with a 4.15 ERA (6er, 13.0ip) in six games (two starts) for Triple-A Syracuse.
- · Appeared in three games (one start) for the Mets, posting a 3.48 ERA (4er, 10.1ip).
- Elected free agency on October 29, 2021.



## **CAREER MILESTONES**

| MI | IR | n | F | R | П | т |
|----|----|---|---|---|---|---|
|    |    |   |   |   |   |   |

April 25, 2018 at STL (w/NYM)

#### FIRST MLB HIT (AS A BATTER)

None

#### **CAREER HIGHS AND STREAKS**

#### INNINGS PITCHED (STARTER)

6.0, 8/16/18 at PHI (w/NYM)

#### INNINGS PITCHED (RELIEVER)

4.2, 4/25/18 at STL (w/NYM)

#### MOST STRIKEOUTS

7, 7/9/18 vs. PHI (w/NYM)

#### HITS ALLOWED

9, 8/16/18 at PHI (w/NYM)

#### RUNS ALLOWED

FIRST MLB WIN

6 (2x), last: 8/26/18 vs. WAS (w/NYM)

#### WALKS

4, 4/13/19 at ATL (w/NYM)

July 25, 2018 vs. SD (w/NYM)

#### **HOME RUNS ALLOWED**

4, 8/16/18 at PHI (w/NYM)

#### SCORELESS INNINGS STREAK

6.1, 6/23-7/4/21 (w/NYM)

#### 10+ STRIKEOUT GAMES

None

None

#### WINNING STREAK

FIRST MLB SAVE

3 games, 7/25-8/21/18

#### LOSING STREAK

2 games (2x), last: 9/22/18-4/13/19

#### **CAREER TRANSACTIONS**



Selected by New York-NL in the seventh round of the 2012 First-Year Player Draft; signed by Mets scout Fred Mazuca.



Placed on the 10-day injured list from August 26-September 19, 2020 (right biceps tendinitis).



Placed on the 60-day injured list from July 6 through the end of the 2021 (right knee inflammation).



Signed by San Francisco as a minor league free agent on December 1, 2021.

## **OSWALT CAREER PITCHING**

| Year Club          | W-L   | ERA   | G   | GS  | CG-SHO | S۷ | IP    | Н   | R   | ER  | HR | НВ | BB  | S0  | WP | AVG  |
|--------------------|-------|-------|-----|-----|--------|----|-------|-----|-----|-----|----|----|-----|-----|----|------|
| 2012 Kingsport-R   | 4-3   | 8.15  | 9   | 6   | 0-0    | 0  | 35.1  | 49  | 33  | 32  | 1  | 4  | 7   | 20  | 2  | .329 |
| 2013 Kingsport-R   | 0-1   | 3.46  | 3   | 2   | 0-0    | 0  | 13.0  | 14  | 6   | 5   | 0  | 0  | 1   | 11  | 2  | .280 |
| 2014 Brooklyn-A    | 6-2   | 2.26  | 12  | 11  | 0-0    | 0  | 67.2  | 55  | 20  | 17  | 1  | 3  | 15  | 59  | 1  | .218 |
| 2015 Savannah-A    | 11-5  | 3.36  | 23  | 23  | 0-0    | 0  | 128.2 | 153 | 59  | 48  | 6  | 1  | 21  | 99  | 13 | .299 |
| 2016 St. Luice-A   | 4-2   | 4.12  | 14  | 13  | 0-0    | 0  | 67.2  | 73  | 34  | 31  | 4  | 2  | 18  | 68  | 2  | .271 |
| GCL Mets-R         | 0-0   | 0.00  | 1   | 1   | 0-0    | 0  | 1.0   | 0   | 0   | 0   | 0  | 1  | 0   | 3   | 0  | .000 |
| 2017 Binghamton-AA | 12-5  | 2.28  | 24  | 24  | 2-1    | 0  | 134.1 | 118 | 40  | 34  | 9  | 4  | 40  | 119 | 7  | .236 |
| 2018 Las Vegas-AAA | 4-4   | 6.02  | 11  | 11  | 0-0    | 0  | 52.1  | 58  | 37  | 35  | 9  | 4  | 20  | 52  | 3  | .280 |
| New York-NL        | 3-3   | 5.85  | 17  | 12  | 0-0    | 0  | 64.2  | 69  | 43  | 42  | 14 | 4  | 20  | 45  | 4  | .268 |
| 2019 Syracuse-AAA  | 10-4  | 2.91  | 16  | 16  | 1-0    | 0  | 86.2  | 84  | 35  | 28  | 9  | 2  | 15  | 79  | 1  | .251 |
| New York-NL        | 0-1   | 12.15 | 2   | 0   | 0-0    | 0  | 6.2   | 9   | 9   | 9   | 1  | 0  | 6   | 5   | 0  | .321 |
| Brooklyn-A         | 0-0   | 1.50  | 2   | 2   | 0-0    | 0  | 6.0   | 6   | 2   | 1   | 0  | 1  | 3   | 7   | 0  | .240 |
| 2020 New York-NL   | 0-0   | 4.85  | 4   | 1   | 0-0    | 0  | 13.0  | 14  | 7   | 7   | 3  | 1  | 2   | 11  | 0  | .269 |
| 2021 Syracuse-AAA  | 1-1   | 4.15  | 6   | 2   | 0-0    | 2  | 13.0  | 12  | 6   | 6   | 4  | 1  | 3   | 15  | 0  | .240 |
| New York-NL        | 1-1   | 3.48  | 3   | 1   | 0-0    | 0  | 10.1  | 12  | 4   | 4   | 1  | 0  | 2   | 10  | 1  | .300 |
| St. Lucie-A        | 0-0   | 0.00  | 3   | 3   | 0-0    | 0  | 4.0   | 2   | 0   | 0   | 0  | 0  | 1   | 2   | 3  | .133 |
| Minor Totals       | 52-27 | 3.50  | 124 | 114 | 3-1    | 2  | 609.2 | 624 | 272 | 237 | 43 | 23 | 144 | 534 | 34 | .264 |
| M.L. Totals        | 4-5   | 5.89  | 26  | 14  | 0-0    | 0  | 94.2  | 104 | 63  | 62  | 19 | 5  | 30  | 71  | 5  | .276 |

<sup>\*</sup>Led League

## **OSWALT'S M.L. BATTING**

| M.L. Batting | AVG  | G  | AB | R | Н | 2B | 3B | HR | RBI | SH | SF | HP | BB-I | S0 | SB-CS | SLG  | OBP  | OPS  | Е |
|--------------|------|----|----|---|---|----|----|----|-----|----|----|----|------|----|-------|------|------|------|---|
| Career       | .000 | 26 | 19 | 0 | 0 | 0  | 0  | 0  | 1   | 4  | 1  | 0  | 0-0  | 11 | 0-0   | .000 | .000 | .000 | 0 |

## **CAREER FIELDING RECORD**

| M.L. Fie | elding | Position | PCT   | G  | PO | Α  | E | TC | DP |  |
|----------|--------|----------|-------|----|----|----|---|----|----|--|
|          | Career | Pitcher  | 1.000 | 26 | 10 | 11 | 0 | 21 | 3  |  |



@ipalumbo24

(ioepalumbo24



**POSITION** HEIGHT

6-Ո

WEIGHT

**BATS/THROWS** 

SIGNED THROUGH

176

2022

FULL NAME | IOSEPH ANTHONY PALUMBO **DOB | OCTOBER 26, 1994** 

PRONOUNCED | puh-LUHM-boh 2022 OPENING DAY AGE 127

BIRTHPLACE | STONY BROOK, NY, USA

M.L. SERVICE | 1 YEAR, 130 DAYS

**OPTIONS USED | 3/3** HOW OBTAINED I SIGNED TO A MINOR LEAGUE CONTRACT ON DECEMBER 1, 2021

PITCH REPERTOIRE | FOUR SEAM FB, TWO-SEAM FB, CURVEBALL, SLIDER, CHANGEUP

**CAREER MILESTONES** 

MLB DEBUT

FIRST MLB WIN

FIRST MLB SAVE

FIRST MLB HIT (batting)

June 8, 2019 vs. OAK (w/TEX)

None

None

None

MINOR LEAGUE ACCOLADES

- 2014 AZL POST-SEASON ALL-STAR (AZL RANGERS)
- ► 2018 MILB.COM ORGANIZATION ALL-STAR (TEXAS)
- ▶ 2019 MILB.COM ORGANIZATION ALL-STAR (TEXAS) ▶ 2019 PCL PITCHER OF THE WEEK (8/18 W/NASHVILLE)



Born in Stony Brook, NY which is located in Suffolk County on the north shore of Long Island. It is home to Stony Brook University and is 60 miles east of Manhattan.



Is classified as being drafted out of St. John the Baptist High School in West Islip, NY but he never actually pitched there.

## A WINDING ROAD TO THE DRAFT

He wasn't allowed to pitch at St. John the Baptist after transferring because the transfer cost him his senior year of eligibility. Instead, he pitched for the Long Island Black Sox in a local men's league facing hitters who had either played collegiately or in some cases, professionally. Passed on his commitment to San Jacinto College to sign with Texas.



Underwent Tommy John surgery in 2017 and missed the remainder of the season. He returned to action in June of 2018, missing nearly 14 months.



Missed most of the 2020 campaign after an ulcerative colitis flare-up. He dropped from 200 to 165 pounds at one point.



Has struck out 432 batters over 363.2 minor league innings, posting a 10.69 strikeouts per 9.0 inning ratio.



His flight to the Rangers facility in Surprise, AZ after signing in 2013 as an 18-year-old was the first time he'd been on a plane by himself.



Grew up a Mets fan but his favorite player was Derek Jeter.



Grew up in Long Island, New York with his mother, father and three younger sisters. His father is retired after a long career at UPS, and now owns a small irrigation company.

## *2021 SEASON*

- Appeared in six games (two starts) for Triple-A Round Rock and posted a 1-2 record with a 13.50 ERA.
- · Allowed a .387 opponents average.
- Was placed on the minor league seven-day injured list in July with a serratus anterior strain.

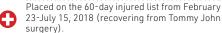
#### **CAREER TRANSACTIONS 4**



Selected by Texas in the 30th round of the 2013 First-Year Player Draft; signed by Rangers scout Takeshi Sakurayama.



Placed on the 60-day injured list from August 7 through the end of the 2020 season (ulcerative colitis).





Signed by San Francisco as a minor league free agent on December 1, 2021.

| PALUMBO CAR         | EER   | PITC  | HIN | IG |        |    |       |     |     |     |    |    |     |     |    |      |
|---------------------|-------|-------|-----|----|--------|----|-------|-----|-----|-----|----|----|-----|-----|----|------|
| Year Club           | W-L   | ERA   | G   | GS | CG-SHO | sv | IP    | Н   | R   | ER  | HR | нв | ВВ  | S0  | WP | AVG  |
| 2013 AZL Rangers-R  | 1-1   | 5.03  | 13  | 0  | 0-0    | 0  | 19.2  | 19  | 11  | 11  | 0  | 1  | 14  | 22  | 2  | .250 |
| 2014 AZL Rangers-R  | 4-4   | 2.32  | 14  | 7  | 0-0    | 0  | 42.2  | 29  | 14  | 11  | 0  | 3  | 15  | 49  | 7  | .190 |
| 2015 Spokane-A      | 3-3   | 2.82  | 12  | 9  | 0-0    | 0  | 54.1  | 52  | 25  | 17  | 3  | 3  | 22  | 42  | 6  | .250 |
| Hickory-A           | 0-0   | 6.23  | 1   | 0  | 0-0    | 0  | 4.1   | 5   | 3   | 3   | 0  | 0  | 3   | 1   | 1  | .294 |
| 2016 Hickory-A      | 7-5   | 2.24  | 33  | 7  | 0-0    | 8  | 96.1  | 71  | 28  | 24  | 5  | 3  | 36  | 122 | 3  | .202 |
| 2017 Down East-A    | 1-0   | 0.66  | 3   | 3  | 0-0    | 0  | 13.2  | 4   | 3   | 1   | 0  | 0  | 4   | 22  | 1  | .087 |
| 2018 AZL Rangers-R  | 0-0   | 4.00  | 3   | 3  | 0-0    | 0  | 9.0   | 5   | 4   | 4   | 1  | 1  | 1   | 15  | 0  | .161 |
| Down East-A         | 1-4   | 2.67  | 6   | 6  | 0-0    | 0  | 27.0  | 24  | 16  | 8   | 3  | 3  | 6   | 34  | 0  | .226 |
| Frisco-AA           | 1-0   | 1.93  | 2   | 2  | 0-0    | 0  | 9.1   | 6   | 2   | 2   | 0  | 1  | 3   | 10  | 2  | .182 |
| 2019 Frisco-AA      | 0-0   | 3.19  | 11  | 10 | 0-0    | 0  | 53.2  | 43  | 21  | 19  | 5  | 2  | 25  | 69  | 0  | .221 |
| Texas               | 0-3   | 9.18  | 7   | 4  | 0-0    | 0  | 16.2  | 21  | 17  | 17  | 7  | 2  | 8   | 21  | 0  | .300 |
| Nashville-AAA       | 3-0   | 2.67  | 6   | 6  | 0-0    | 0  | 27.0  | 13  | 9   | 8   | 4  | 1  | 10  | 39  | 1  | .143 |
| 2020 <b>Texas</b>   | 0-1   | 11.57 | 2   | 0  | 0-0    | 0  | 2.1   | 3   | 3   | 3   | 1  | 0  | 3   | 5   | 0  | .273 |
| 2021 Round Rock-AAA | 1-2   | 13.50 | 6   | 2  | 0-0    | 0  | 6.2   | 12  | 11  | 10  | 4  | 2  | 10  | 7   | 0  | .387 |
| Minor Totals        | 22-19 | 2.92  | 110 | 55 | 0-0    | 8  | 363.2 | 283 | 147 | 118 | 25 | 20 | 149 | 432 | 23 | .211 |
| M.L. Totals         | 0-4   | 9.47  | 9   | 4  | 0-0    | 0  | 19.0  | 24  | 20  | 20  | 8  | 2  | 11  | 26  | 0  | .296 |

<sup>\*</sup>Led League

## **CAREER FIELDING RECORD**

| M.L. Fielding | Position | PCT  | G | PO | Α | E | TC | DP |
|---------------|----------|------|---|----|---|---|----|----|
| Career        | Pitcher  | .750 | 9 | 0  | 3 | 1 | 4  | 1  |



# OCPEDERSON #23

@yungjoc650

WEIGHT

**BATS/THROWS** 

SIGNED THROUGH

220

2022

FULL NAME | IOC RUSSELL PEDERSON

2022 OPENING DAY AGE 129

BIRTHPLACE | PALO ALTO, CA, USA

M.L. SERVICE | 7 YEARS, 28 DAYS

**OPTIONS USED 10/3** 

HOW OBTAINED | SIGNED TO A MAJOR LEAGUE CONTRACT ON MARCH 17, 2022

AWARDS & ACCOLADES







Born in nearby Palo Alto, CA, which is also where Alex Blandino, a Giants nonroster invite to camp this year, was born. Palo Alto is part of the Silicon Valley area and is home to Stanford University.

## YAY AREA

Grew up in the Bay Area and starred at Palo Alto High School before being drafted by the Dodgers in 2010. He helped lead Palo Alto to a Santa Clara Valley Athletic League De Anza Division title and was selected as co-league MVP as a senior in 2010.

## THE ORANGE AND BLACK

Pederson grew up a Giants fan having grown up in the Bay Area. His parents took him to the Giants last game at Candlestick Park before the Giants moved to their current home. He even attended the Giants 2010 World Series parade in San Francisco as a fan, despite being drafted by the Dodgers a few months earlier.



Pederson went into the Giants clubhouse as a senior in 2010 thanks to his friend, Shawon Dunston, Jr. In the clubhouse, Pederson received a pair of batting gloves from Pablo Sandoval. Pederson and Sandoval won a World Series together last year with Atlanta.



During that same visit, he also met Bengie Molina, who was eating an ice cream sandwich at the time. At the time Pederson thought to himself "You're in the big leagues, this is the best! How do I get to the big leagues?"

Has played in the postseason every year of his Major League career since breaking in full-time in 2015. In 79 career postseason games, Pederson has hit .256 with eight doubles, 12 homers, 29 RBI and an .814 OPS. In 2020, he batted .382 (13-for-34) with two homers and eight RBI in 16 games to help LA win the World Series.

SFGIANTS.COM

Joc Pedersor



#### **CAREER MILESTONES**

#### MLB DEBUT:

September 1, 2014 vs. WAS (w/LAD)

#### FIRST MLB HIT:

September 2, 2014 vs. WAS (w/LAD) (single)

#### FIRST MLB HOME RUN:

April 12, 2015 at ARI (w/LAD)

#### CAREER HIGHS AND STREAKS **4**

#### HITS

4 (5x), last: 7/24/21 at PHI (w/ATL)

#### RUNS

4 (2x), last: 3/30/19 vs. ARI (w/LAD)

#### **DOUBLES**

2 (9x), last: 7/9/21 vs. STL (w/CHC)

#### TDIDI EG

1 (10x), last: 8/4/21 at STL (w/ATL)

#### LIONAE BUNG

2 (17x), last: 6/18/21 vs. MIA (w/CHC)

#### DD

5 (3x), last: 8/5/20 at SD (w/LAD)

#### WALKS

3 (10x), last: 6/28/21 at MIL (w/CHC)

#### **STRIKEOUTS**

4 (2x), last: 8/30/19 at ARI (w/LAD)

#### STOLEN BASES

1, many times

#### HITTING STREAK

11 games, 7/24-8/5/21

#### **ON-BASE STREAK**

20 games, 5/19/15-6/7/15 (w/LAD)

#### **GAME-ENDING HITS**

2, last: 9/9/21 vs. WAS (1B., Bot. 10)

#### WALK-OFF RBI

2, last: 9/9/21 vs. WAS (1B., Bot. 10) (w/ATL)

## **HOME RUN LOG** ◀

#### **MULTI-HOMER GAMES (17)**

5/6/15 at MIL (2) (w/LAD) 5/17/16 vs. LAA (2) (w/LAD) 6/14/16 at ARI (2) (w/LAD) 9/10/16 at MIA (2) (w/LAD) 6/2/18 at COL (2) (w/LAD) 6/7/18 at PIT (2) (w/LAD) 8/2/18 vs. MIL (2) (w/LAD) 9/17/18 vs. COL (2) (w/LAD) 3/28/19 vs. ARI (2) (w/LAD) 4/21/19 at MIL (2) (w/LAD) 5/10/19 vs. WAS (2) (w/LAD)

5/10/19 vs. WAS (2) (w/LAD) 9/2/19 vs. COL (2) (w/LAD) 9/4/19 vs. COL (2) (w/LAD)

9/25/19 at SD (2) (w/LAD) 8/5/20 at SD (2) (w/LAD)

5/25/21 at PIT (2) (w/CHC) 6/18/21 vs. MIA (2) (w/CHC)

#### THREE-HOMER GAMES (0)

None

## GRAND SLAMS (2)

5/1/15~vs.~ARI~(off~Rubby~De~La~Rosa)~(w/LAD)~4/3/17~vs.~SD~(off~Jhoulys~Chacín)~(w/LAD)~

## PINCH-HIT (4)

7/31/16 vs. ARI (off Evan Marshall) (w/LAD) 8/9/18 at COL (off Scott Oberg) (w/LAD) 6/20/19 vs. SF (off Sam Dyson) (w/LAD) 9/1/19 at ARI (off Taylor Clarke) (w/LAD)

#### INSIDE-THE-PARK (0)

None

## GAME ENDING (1)

4/15/19 vs. CIN (off Raisel Iglesias) (w/LAD)

#### LEADOFF (23

4/29/15 vs. SF (off Ryan Vogelsong) (w/LAD) 5/4/15 at MIL (off Kyle Lohse) (w/LAD) 5/23/15 vs. SD (off lan Kennedy) (w/LAD) 6/7/18 at PIT (off Jameson Taillon) (w/LAD) 6/19/18 (1) at CHC (off Tyler Chatwood) (w/LAD) 7/3/18 vs. PIT (off Ivan Nova) (w/LAD) 8/2/18 vs. MIL (off Jhoulys Chacín) (w/LAD) 8/3/18 vs. HOU (off Justin Verlander) (w/LAD) 9/17/18 vs. COL (off Jon Gray) (w/LAD) 9/22/18 vs. SD (off Jacob Nix) (w/LAD) 9/29/18 at SF (off Dereck Rodríguez) (w/LAD) 3/30/19 vs. ARI (off Zack Godley) (w/LAD) 4/21/19 at MIL (off Brandon Woodruff) (w/LAD) 5/10/19 vs. WAS (off Anibal Sánchez) (w/LAD) 6/18/19 vs. SF (off Shaun Anderson ) (w/LAD) 7/20/19 vs. MIA (off Sandy Alcántara) (w/LAD) 8/25/19 vs. NYY (off Domingo Germán) (w/LAD) 9/2/19 vs. COL (off Peter Lambert) (w/LAD) 9/4/19 vs. COL (off Antonio Senzatela) (w/LAD) 9/25/19 at SD (off Dinelson Lamet) (w/LAD) 8/3/20 at SD (off Chris Paddack) (w/LAD) 5/21/21 at STL (off Carlos Martínez) (w/CHC) 6/18/21 vs. MIA (off Cody Poteet) (w/CHC)

#### EXTRA-INNING (1)

SFGIANTS.COM

9/1/19 at ARI (10th inning) (w/LAD)

#### **CAREER TRANSACTIONS 4**



Selected by Los Angeles-NL in the 11th round of the 2010 First-Year Player Draft; signed by Dodgers scout Orsino Hill.



Placed on the 15-day injured list from July 1-19, 2016 (sprained right AC joint).



Placed on the 10-day injured list from April 24-May 5, 2017 (straight right groin).

Placed on the 7-day injured list on May 25, 2017 (concussion)...transferred to the 10-day IL on June 2 and activated off the 10-day IL on June 13, 2017.



Placed on the Paternity List from September 8-11, 2020.



Placed on the Bereavement List from September 16-21, 2020.



Signed by Chicago-NL to a one-year contract with a mutual option for a second year on February 5, 2021.



Placed on the 10-day injured list from April 22-May 3, 2021 (left wrist tendinitis).



Welcomed by Atlanta from Chicago on July 15, 2021. IF Bryce Ball joined the Cubs in return.



Signed by San Francisco to one-year Major League contract on March 17, 2022.

# I ONGEST HR DISTANCE

His 477' home run off Colorado's Jorge De La Rosa on June 2, 1015 at Coors Field is his longest home run in the Statcast era (2015-pres.).

# 114.3 MPH 113.9 HARDEST BATTED BALL

Pederson's 114.3 mph lineout on May 5, 2015 is the hardest hit ball in the Statcast era. His hardest hit ball for a hit is a 113.9 mph homer off Pittsburgh's Ivan Nova on July 3, 2018 at Dodger Stadium.

His hardest hit ball for a hit in the Statcast era is a 113.9 mph homer off Pittsburgh's Ivan Nova on July 3, 2018 at Dodger Stadium.

Has 23 career leadoff homers but just three of those have come in the last two seasons (two in 2021 and one in 2020). Despite that, his 23 leadoff homers are tied for fourth-most in the Majors since 2015 with Ronald Acuña Jr. Only George Springer (43), Charlie Blackmon (30) and Mookie Betts (28) have more leadoff homers since 2015.

## RIGHT ON

137 of his 148 career regular season home runs have come off right-handed pitching. In his eight Major League seasons he's posted an .832 OPS vs. right-handed pitching.

## Roar-Acle Park

In 45 career games at Oracle Park, Pederson has posted a .268/.362/.537 slash line with 18 extra-base hits and 18 RBI. He owns a career .898 OPS in SF.

# THE 411

Since 2015, Pederson has averaged 4.11 pitches per plate appearance. That total is 10th-best in the National League in that time.

# I'VE GOT THAT PO

Since his first full season (2015), Pederson's 141 home runs are fourthmost by a National League outfielder in that time. He only trails Bryce Harper (208), Charlie Blackmon (161) and Christian Yelich (144).

## *JOCTOBER (PART TWO)*

Pederson's 79 career postseason games are tied for fourth-most among active Major Leaguers with José Altuve and Carlos Correa. He only trails Yadier Molina (102), Albert Puiols (86) and Justin Turner (82) among active players.

# DOWN SOUTH....

Played seven seasons with the Dodgers, playing in 748 games while hitting 130 home runs and posting an. 806 OPS.

Named a starter for the All-Star Game in 2015, becoming the first Dodger rookie position player to earn a start in the Midsummer Classic.

Ranks among the LA Dodgers alltime leaders in postseason runs (8th, 25), doubles (5th, 8), homers (T-4th, 9) and games (3rd, 64).

Joc Pederson





In addition to playing baseball at Palo Alto High School, Pederson played football where he was a wide receiver.

When he was a senior, he led the team with 30 catches, 650 yards and nine TDs, ahead of teammate and current Raider WR Davante Adams, who caught 25 passes for 484 yards and seven TDs.



While with LA, he teamed with his brother, Champ, who has Down Syndrome, and New Era to design a hat with the family motto "Live like a Champ" with 31 percent of sales benefitting Best Buddies, a charity supporting people with intellectual and developmental disabilities.



He and his wife, Kelsey, have two children, a daughter named Poppy and son, Wilder.



Joc's father, Stu, was drafted by the Dodgers in 1981 and played eight games in the Majors in 1985. His other brother, Tyger, was selected by the Dodgers in the 33rd round of the 2015 draft.

## **2021 SEASON**

- Hit 18 home runs and posted a .732 OPS in 137 combined games between Chicago-NL and Atlanta.
- Batted. 137 in 13 April games for the Cubs but turned it up in May, hitting .314 with an .842 OPS in 23 games during May.
- Slugged seven of his 18 home runs during the regular season in June while posting a .773 OPS.
- Acquired by the Braves on July 15 in exchange for IF Bryce Ball.
- Slugged seven homers in his 64 games with the Braves while posting a .752 OPS.
- Rattled off a career-best 11-game hitting streak after joining Atlanta from July 24-August 5.
- Delivered his second career walk-off hit with a 10th-inning, walk-off single vs. Washington on September 9 in the 10th inning.

#### **POSTSEASO**

- Appeared in 15 postseason games for the Braves en route to winning the World Series...was on a World Series Championship-winning team for a second straight season (Los Angeles-NL) in 2020.
- Hit .205 (9-for-44) with three homers, nine RBI and a .680 OPS in his 15 postseason games.
- Was 1-for-15 in the World Series vs. Houston and was 2-for-his-last-26 in postseason play...started the 2021 postseason going 7-for-18 with three homers and eight RBI.

#### PEDERSON CAREER BATTING

| Year Club AVG G AB R H 2B 3B HR                   | RBI S | SH SF | HP. | BB-I   | S0  | SB-CS  | SLG  | OBP  | OPS   | Ε  |
|---|-------|-------|-----|--------|-----|--------|------|------|-------|----|
| 2010 AZL Dodgers-R .000 3 7 1 0 0 0               | 0 (   | 0 0   | 1   | 4-0    | 5   | 0-0    | .000 | .417 | .417  | 0  |
| 2011 Great Lakes-A .160 16 50 4 8 0 0 0           | 1     | 1 0   | 2   | 7-0    | 9   | 2-0    | .160 | .288 | .448  | 2  |
| Ogden-R .353 68 266 54 94 20 2 11                 | 64    | 0 5   | 3   | 36-3   | 54  | 24-5   | .568 | .429 | .997  | 5  |
| 2012 Ranco CucA .313 110 434 96 136 26 4 18       | 70    | 2 2   | 10  | 51-1   | 81  | 26-14  | .516 | .396 | .912  | 2  |
| 2013 Chattanooga-AA .278 123 439 81 122 24 3 22   | 58    | 2 3   | 5   | 70-5   | 114 | 31-8   | .497 | .381 | .878  | 5  |
| 2014 Albuquerque-AAA .303 121 446 106 135 17 4 33 | 78    | 1 1   | 5   | 100-3  | 149 | 30-13  | .581 | .435 | 1.016 | 7  |
| Los Angeles-NL .143 18 28 1 4 0 0 0               | 0     | 1 0   | 0   | 9-0    | 11  | 0-0    | .143 | .351 | .494  | 0  |
| 2015 Los Angeles-NL .210 151 480 67 101 19 1 26   | 54    | 2 2   | 9   | 92-6   | 170 | 4-7    | .417 | .346 | .763  | 4  |
| 2016 Los Angeles-NL .246 137 406 64 100 26 0 25   | 68    | 1 2   | 4   | 63-4   | 130 | 6-2    | .495 | .352 | .847  | 2  |
| Okla. City-AAA .625 3 8 1 5 0 0 0                 | 0 (   | 0 0   | 0   | 4-0    | 1   | 0-0    | .625 | .750 | 1.375 | 0  |
| 2017 Los Angeles-NL .212 102 273 44 58 20 0 11    | 35    | 0 1   | 10  | 39-1   | 68  | 4-3    | .407 | .331 | .738  | 1  |
| Rancho CucA .143 3 7 0 1 0 0 0                    | 0 (   | 0 0   | 0   | 3-0    | 3   | 0-0    | .143 | .400 | .543  | 0  |
| Okla. City-AAA .169 17 65 8 11 1 0 3              | 9     | 0 1   | 0   | 5-0    | 14  | 1-0    | .323 | .225 | .548  | 0  |
| 2018 Los Angeles-NL .248 148 395 65 98 27 3 25    | 56    | 1 3   | 4   | 40-3   | 85  | 1-5    | .522 | .321 | .843  | 1  |
| 2019 Los Angeles-NL .249 149 450 83 112 16 3 36   | 74    | 0 2   | 12  | 50-2   | 111 | 1-1    | .538 | .339 | .877  | 8  |
| 2020 Los Angeles-NL .190 43 121 21 23 4 0 7       |       | 0 0   | 5   | 11-0   | 34  | 1-0    | .397 | .285 | .682  | 0  |
| 2021 Chicago-NL                                   | 39    | 0 4   | 5   | 22-0   | 74  | 2-3    | .418 | .300 | .718  | 1  |
| Atlanta .249 64 173 20 43 8 1 7                   | 22    | 0 1   | 3   | 17-0   | 43  | 0-0    | .428 | .325 | .753  | 0  |
| Minor Totals .297 464 1722 351 512 88 13 87       |       | 6 12  |     | 280-12 | 430 | 114-40 | .515 | .401 | .916  | 20 |
| M.L. Totals .232 885 2582 400 598 131 10 148      | 364   | 5 15  | 52  | 343-16 | 726 | 19-21  | .462 | .332 | .794  | 17 |

<sup>\*</sup>Led League

#### **CAREER FIELDING RECORD**

| Fielding |        | Position | PCT  | G   | PO   | Α  | E  | TC   | DP |  |
|----------|--------|----------|------|-----|------|----|----|------|----|--|
|          | Career | 1st Base | .962 | 21  | 142  | 8  | 6  | 156  | 9  |  |
|          | Career | Outfield | .991 | 787 | 1201 | 24 | 11 | 1236 | 3  |  |

## **WILD CARD SERIES RECORD**

| Year Club, Opp   | AVG  | G | AB | R | Н | 2B | 3B | HR | RBI | SH | SF | HP | BB-I | S0 | SB-CS | SLG  | OBP  | OPS  | Ε |
|------------------|------|---|----|---|---|----|----|----|-----|----|----|----|------|----|-------|------|------|------|---|
| 2020 LAD vs. MIL | .000 | 1 | 1  | 0 | 0 | 0  | 0  | 0  | 0   | 0  | 0  | 0  | 0-0  | 0  | 0-0   | .000 | .000 | .000 | 0 |

## **DIVISION SERIES RECORD**

| Year Club, Opp   | AVG  | G  | AB | R  | Н  | 2B | 3B | HR | RBI | SH | SF | HP | BB-I | S0 | SB-CS | SLG   | OBP  | OPS   | Ε |
|------------------|------|----|----|----|----|----|----|----|-----|----|----|----|------|----|-------|-------|------|-------|---|
| 2015 LAD vs. NYM | .000 | 5  | 4  | 0  | 0  | 0  | 0  | 0  | 0   | 0  | 0  | 0  | 4-1  | 1  | 0-0   | .000  | .500 | .500  | 0 |
| 2016 LAD vs. WAS | .333 | 5  | 15 | 2  | 5  | 1  | 0  | 1  | 3   | 0  | 0  | 1  | 2-1  | 6  | 0-0   | .600  | .444 | 1.044 | 0 |
| 2018 LAD vs. ATL | .286 | 4  | 14 | 3  | 4  | 1  | 0  | 1  | 1   | 0  | 0  | 1  | 0-0  | 4  | 0-0   | .571  | .333 | .904  | 0 |
| 2019 LAD vs. WAS | .267 | 5  | 15 | 3  | 4  | 2  | 0  | 1  | 1   | 0  | 0  | 0  | 2-0  | 5  | 0-0   | .600  | .353 | .953  | 0 |
| 2020 LAD vs. SD  | .400 | 3  | 5  | 0  | 2  | 0  | 0  | 0  | 2   | 0  | 0  | 0  | 0-0  | 2  | 0-0   | .400  | .400 | .800  | 0 |
| 2021 ATL vs. MIL | .429 | 4  | 7  | 2  | 3  | 0  | 0  | 2  | 5   | 0  | 0  | 0  | 0-0  | 0  | 0-0   | 1.286 | .429 | 1.715 | 0 |
| LDS Totals       | .300 | 26 | 60 | 10 | 18 | 4  | 0  | 5  | 12  | 0  | 0  | 2  | 8-2  | 18 | 0-0   | .617  | .400 | 1.017 | 0 |

## **CHAMPIONSHIP SERIES RECORD**

| Year Club, Opp   | AVG  | G  | AB | R  | Н  | 2B | 3B | HR | RBI | SH | SF | HP | BB-I | S0 | SB-CS | SLG  | OBP  | OPS  | Ε |
|------------------|------|----|----|----|----|----|----|----|-----|----|----|----|------|----|-------|------|------|------|---|
| 2016 LAD vs. CHC | .190 | 6  | 21 | 3  | 4  | 1  | 0  | 0  | 1   | 0  | 0  | 0  | 1-0  | 8  | 2-0   | .238 | .227 | .465 | 1 |
| 2017 LAD vs. CHC | .200 | 5  | 5  | 1  | 1  | 1  | 0  | 0  | 0   | 1  | 0  | 0  | 0-0  | 2  | 0-0   | .400 | .200 | .600 | 0 |
| 2018 LAD vs. MIL | .231 | 7  | 13 | 2  | 3  | 0  | 0  | 0  | 0   | 0  | 0  | 1  | 1-0  | 4  | 0-0   | .231 | .333 | .564 | 0 |
| 2020 LAD vs. ATL | .389 | 6  | 18 | 2  | 7  | 0  | 0  | 1  | 3   | 0  | 0  | 0  | 1-0  | 2  | 0-0   | .556 | .421 | .977 | 0 |
| 2021 ATL vs. LAD | .227 | 6  | 22 | 2  | 5  | 0  | 0  | 1  | 4   | 0  | 0  | 1  | 1-0  | 8  | 0-0   | .364 | .292 | .656 | 0 |
| LCS Totals       | .253 | 30 | 79 | 10 | 20 | 2  | 0  | 2  | 8   | 1  | 0  | 2  | 4-0  | 24 | 2-0   | .354 | .306 | .660 | 1 |

## **WORLD SERIES RECORD**

| Year Club, Opp   | AVG  | G  | AB | R | Н  | 2B | 3B | HR | RBI | SH | SF | HP | BB-I | S0 | SB-CS | SLG  | OBP  | OPS   | Ε |
|------------------|------|----|----|---|----|----|----|----|-----|----|----|----|------|----|-------|------|------|-------|---|
| 2017 LAD vs. HOU | .333 | 6  | 18 | 6 | 6  | 2  | 0  | 3  | 5   | 0  | 0  | 0  | 2-0  | 8  | 0-0   | .944 | .400 | 1.344 | 0 |
| 2018 LAD vs. BOS | .083 | 5  | 12 | 1 | 1  | 0  | 0  | 1  | 1   | 0  | 0  | 0  | 0-0  | 5  | 0-0   | .333 | .083 | .416  | 0 |
| 2020 LAD vs. TB  | .400 | 6  | 10 | 2 | 4  | 0  | 0  | 1  | 3   | 0  | 0  | 0  | 2-1  | 2  | 0-0   | .700 | .500 | 1.200 | 0 |
| 2021 ATL vs. HOU | .067 | 5  | 15 | 0 | 1  | 0  | 0  | 0  | 0   | 0  | 0  | 1  | 1-1  | 4  | 0-0   | .067 | .176 | .243  | 0 |
| WS Totals        | .218 | 22 | 55 | 9 | 12 | 2  | 0  | 5  | 9   | 0  | 0  | 1  | 5-2  | 19 | 0-0   | .527 | .295 | .822  | 0 |

## **ALL STAR GAME RECORD**

| Year Club, Site     | AVG  | G | AB | R | Н | 2B | 3B | HR | RBI | SH | SF | HP | BB-I | S0 | SB-CS | SLG  | OBP  | OPS  | Ε |
|---------------------|------|---|----|---|---|----|----|----|-----|----|----|----|------|----|-------|------|------|------|---|
| 2015 NL, Cincinnati | .000 | 1 | 2  | 0 | 0 | 0  | 0  | 0  | 0   | 0  | 0  | 0  | 0-0  | 2  | 0-0   | .000 | .000 | .000 | 0 |







(iii) None

**POSITION** 

**HEIGHT** 

WEIGHT

**BATS/THROWS** 

SIGNED THROUGH

202

R/R

2022

FULL NAME | IHONNY FERNANDO PEREDA

DOB | APRIL 18, 1996

2022 OPENING DAY AGE | 25

BIRTHPLACE | SAN JUAN, CAPITAL DISTRICT, VENEZUELA

M.L. SERVICE | NONE **OPTIONS USED | 0/3** 

HOW OBTAINED I SIGNED AS A MINOR LEAGUE FREE AGENT ON DECEMBER 15, 2021



MINOR LEAGUE ACCOLADES

- ▶ 2018 CAR MID-SEASON ALL-STAR (MYRTLE BEACH)
- 2019 MILB GOLD GLOVE (IOWA)

≥ 2021 VWL ROOKIE OF THE YEAR (CARACAS)



Was born in San Juan, which is located in the capital district of Caracas. Caracas is a commercial and cultural center located in a northern mountain valley of the country.



Originally signed by the Cubs as a 17-year-old on April 4, 2014, just a few days before his 18th birthday.



Won a Rawlings Minor League Gold Glove at catcher in 2019 after throwing out more runners than any other player at Double-A or Triple-A as he caught 44-of-132 (33.3%) of base stealers.



Played for Mesa in the Arizona Fall League in 2018. Batted .276 in eight games.



Has made 360 career starts at catcher, 75 at 1st base and two at 3rd base.

He's thrown out 191-of-519 (36.8%) runners attempting to steal during his career.

Spent 2020 at the Red Sox' Alternate Training Site in Pawtucket, RI. Following the season, he played for Caracas in the Venezuelan Winter League and was named Rookie of the Year. In 39 games, he made 22 starts at catcher, 14 at 1B, and 3 at DH. He threw out 6 of 13 runners attempting to steal (46.2%).

## 2021 SEASON

- Split the season between Triple-A Worcester and Double-A Portland while playing in the Red Sox or-
- Posted a .343 OBP.
- · Played for Caracas in the Venezuelan Winter League and hit .315 with a .457 OBP in 20 games.
- Drew 31 walks in 64 games, compared to 27 strikeouts.

#### PEREDA CAREER BATTING

| Year Club           | AVG  | G   | AB   | R   | Н   | 2B | 3B | HR    | RBI   | SH    | SF | НР | BB-I  | S0  | SB-CS | SLG  | OBP  | OPS  | Ε  |
|---------------------|------|-----|------|-----|-----|----|----|-------|-------|-------|----|----|-------|-----|-------|------|------|------|----|
| 2013 VSL Cubs-R     | .213 | 59  | 188  | 18  | 40  | 9  | 0  | 2     | 21    | 1     | 3  | 1  | 22-1  | 36  | 0-0   | .293 | .294 | .587 | 7  |
| 2014 VSL Cubs-R     | .228 | 63  | 215  | 24  | 49  | 6  | 1  | 1     | 14    | 1     | 0  | 4  | 23-0  | 16  | 1-4   | .279 | .314 | .593 | 6  |
| 2015 GCL Cubs-R     | .143 | 11  | 35   | 6   | 5   | 3  | 0  | 0     | 1     | 0     | 1  | 1  | 3-0   | 6   | 0-0   | .229 | .225 | .454 | 1  |
| 2016 GCL Cubs-R     | .289 | 41  | 128  | 17  | 37  | 7  | 1  | 2     | 23    | 0     | 2  | 3  | 16-0  | 21  | 0-2   | .406 | .376 | .782 | 6  |
| 2017 South Bend-A   | .249 | 92  | 317  | 33  | 79  | 13 | 0  | 0     | 29    | 1     | 0  | 4  | 37-2  | 60  | 2-3   | .290 | .335 | .625 | 6  |
| 2018 Myrtle Beach-A | .272 | 122 | 441  | 51  | 120 | 12 | 2  | 8     | 57    | 1     | 2  | 1  | 51-3  | 68  | 4-2   | .363 | .347 | .710 | 7  |
| 2019 Tennessee-AA   | .241 | 98  | 344  | 28  | 83  | 16 | 0  | 2     | 39    | 2     | 2  | 1  | 49-3  | 55  | 2-1   | .305 | .336 | .641 | 4  |
| 2020                |      |     |      |     |     |    |    | - Did | Not P | lay - |    |    |       |     |       |      |      |      |    |
| 2021 Portland-AA    | .246 | 39  | 126  | 14  | 31  | 12 | 1  | 0     | 9     | 0     | 0  | 0  | 22-0  | 17  | 0-0   | .357 | .358 | .715 | 4  |
| Worcester-AAA       | .247 | 25  | 77   | 8   | 19  | 2  | 0  | 0     | 11    | 0     | 2  | 0  | 9-0   | 10  | 1-0   | .273 | .318 | .591 | 3  |
| Minor Totals        | .247 | 550 | 1871 | 199 | 463 | 80 | 5  | 15    | 204   | 6     | 12 | 15 | 232-9 | 289 | 10-12 | .320 | .333 | .653 | 44 |

<sup>\*</sup>Led League

#### CAREER TRANSACTIONS 4



Signed by Chicago-NL as a non-drafted free agent on April 4, 2014; signed by Cubs' scout Hector Ortega.



Signed by San Francisco as a minor league free agent on December 15, 2021.



Welcomed by Boston from Chicago-NL on March 23, 2020. RHP Travis Lakins joined Boston in return.

# *ELIOTRAMOS #53*

@HeliotRamos



HEIGHT **POSITION** 

WEIGHT

**BATS/THROWS** 

SIGNED THROUGH

FULL NAME | HELIOT LEMUEL RAMOS DOB | SEPTEMBER 7, 1999

2022

PRONOUNCED | (like Elliot) 2022 OPENING DAY AGE 122

BIRTHPLACE | HUMACAO, PUERTO RICO

M.L. SERVICE | NONE **OPTIONS USED | 0/3** 

HOW OBTAINED | GIANTS FIRST ROUND PICK (19TH OVERALL) IN THE 2017 DRAFT



#### MINOR LEAGUE ACCOLADES

- ▶ 2017 BASEBALL AMERICA ROOKIE ALL-STAR (AZL GIANTS)
- ▶ 2017 MILB.COM ORGANIZATION ALL-STAR (SAN FRANCISCO)
- ▶ 2017 AZL POST-SEASON ALL-STAR (AZL GIANTS)
- ▶ 2018 SIRIUSXM FUTURES GAME SELECTION
- ▶ 2019 SIRIUSXM FUTURES GAME SELECTION
- ▶ 2019 BASEBALL AMERICA HIGH CLASS-A ALL-STAR (SAN JOSE) ≥ 2019 MILB.COM ORGANIZATION ALL-STAR (SAN FRANCISCO)
- > 2019 CAL MID-SEASON ALL-STAR (SAN JOSE)
- ▶ 2019 CAL POST-SEASON ALL-STAR (SAN JOSE)
- ▶ 2021 SIRIUSXM FUTURES GAME SELECTION



Was born in Humacao, located in the southeast coast of Puerto Rico. Due to its location and relative short distance from the capital, Humacao is a frequent stop for tourists. One of the most notable tourist mainstays is the Palmas del Mar resort, which is the island's largest resort.



Attended Leadership Christian Academy in Guaynabo, PR and was committed to play baseball at FIU prior to signing with the Giants.



Enters the 2022 season as the Giants third-best prospect and the 94th-best prospect in the minors overall according to Baseball America.



Represented the Giants in the SirisuXM Futures Game in 2018, 2019 and 2021.



Was the MVP of the 2016 Under Armour All-America Baseball Game. a showcase of high school juniors and seniors that was held at Wrigley Field on July 23, 2016.



Was the highest drafted player out of Puerto Rico since Carlos Correa was the first overall pick in the 2012 draft.



Played for Santurce of the Puerto Rican Winter League in 2018 (19 games) and briefly this past off-season (three games).



Has two older brothers; Héctor Ramos, who is a professional soccer player and the all-time top scorer of the Puerto Rican national team. His other brother, Henry Ramos, is a baseball player who after 10 years in the minors made his Major League debut with Arizona in 2021 and now plays for the KBO's KT Wiz. In 2019, Henry was an invite to Giants Spring Training and the two brothers played together in the same outfield for the first time.

## 2021 SEASON

- Split the season between Double-A Richmond and Triple-A Sacramento, combining to hit .254 with 25 doubles, 14 home runs, 56 RBI and a .323 OBP.
- Was invited to his first Major League Spring Training to start the season and hit .410 (16-for-39) with three doubles, three homers and six RBI in 21 games.
- Started the season in Richmond and hit .237 with 10 home runs in 62 games before being promoted to Sacramento in mid-July.
- Posted an .892 OPS with 10 extra-base hits and 12 RBI in May with Richmond (22 games) but struggled through June (.529 OPS)
- Rebounded in early July with a .951 OPS through 14 games with Richmond to earn his promotion to Triple-A
- · Hit .272 and drove in 30 runs in 54 games for Sacramento.

### **RAMOS CAREER BATTING**

| AVG  | G  | AB   | R  | Н   | 2B  | 3B  | HR  | RBI  | SH   | SF  | HP   | BB-I   | S0  | SB-CS  | SLG  | OBP   | OPS  | Ε   |
|------|--|--|--|---|---|---|---|--|--|---|--|--|---|--|--|---|--|---|
| .348 | 35   | 138  | 33   | 48  | 11  | 6   | 6   | 27   | 0  | 0   | 3  | 10-0   | 48  | 10-2   | .645   | .404  | 1.049  | 3   |
| .245 | 124  | 485  | 61   | 119   | 24  | 8   | 11  | 52   | 1  | 1   | 13   | 35-0   | 136   | 8-7  | .396   | .313  | .709   | 1   |
| .306 | 77   | 294  | 51   | 90  | 18  | 0   | 13  | 40   | 0  | 4   | 8  | 32-2   | 85  | 6-7  | .500   | .385  | .885   | 2   |
| .242 | 25   | 95   | 13   | 23  | 6   | 1   | 3   | 15   | 0  | 0   | 1  | 10-0   | 33  | 2-3  | .421   | .321  | .742   | 0   |
|      |  |  |  |   |   |   |   | - Did  | Not  | Pla   | y -  |  |   |  |  |   |  |   |
| .237 | 62   | 236  | 36   | 56  | 14  | 1   | 10  | 26   | 0  | 0   | 3  | 27-0   | 73  | 7-2  | .432   | .323  | .756   | 0   |
| .272 | 54   | 213  | 30   | 58  | 11  | 2   | 4   | 30   | 0  | 0   | 1  | 15-0   | 65  | 8-2  | .399   | .323  | .722   | 4   |
| .270 | 377  | 1461   | 224  | 394   | 84  | 18  | 47  | 190  | 1  | 5   | 29   | 129-2  | 440   | 41-23  | .448   | .340  | .788   | 10  |
|      | .348<br>.245<br>.306<br>.242<br>.237<br>.272 | .348 35<br>.245 124<br>.306 77<br>.242 25<br>.237 62 | .348 35 138<br>.245 124 485<br>.306 77 294<br>.242 25 95<br>.237 62 236<br>.272 54 213 | 348 35 138 33<br>.245 124 485 61<br>.306 77 294 51<br>.242 25 95 13<br>.237 62 236 36<br>.272 54 213 30 | 348     35     138     33     48       .245     124     485     61     119       .306     77     294     51     90       .242     25     95     13     23       .237     62     236     36     56       .272     54     213     30     58 | .348     35     138     33     48     11       .245     124     485     61     119     24       .306     77     294     51     90     18       .242     25     95     13     23     6       .237     62     236     36     56     14       .272     54     213     30     58     11 | .348     35     138     33     48     11     6       .245     124     485     61     119     24     8       .306     77     294     51     90     18     0       .242     25     95     13     23     6     1       .237     62     236     36     56     14     1       .272     54     213     30     58     11     2 | .348     35     138     33     48     11     6     6       .245     124     485     61     119     24     8     11       .306     77     294     51     90     18     0     13       .242     25     95     13     23     6     1     3       .237     62     236     36     56     14     1     10       .272     54     213     30     58     11     2     4 | .348     35     138     33     48     11     6     6     27       .245     124     485     61     119     24     8     11     52       .306     77     294     51     90     18     0     13     40       .242     25     95     13     23     6     1     3     15       - Did       .237     62     236     36     56     14     1     10     26       .272     54     213     30     58     11     2     4     30 | .348 35 138 33 48 11 6 6 27 0<br>.245 124 485 61 119 24 8 11 52 1<br>.306 77 294 51 90 18 0 13 40 0<br>.242 25 95 13 23 6 1 3 15 0<br>- Did Not<br>.237 62 236 36 56 14 1 1 0 26 0<br>.272 54 213 30 58 11 2 4 30 0 | .348     35     138     33     48     11     6     6     27     0     0       .245     124     485     61     119     24     8     11     52     1     1       .306     77     294     51     90     18     0     13     40     0     4       .242     25     95     13     23     6     1     3     15     0     0       .237     62     236     36     56     14     1     10     26     0     0       .272     54     213     30     58     11     2     4     30     0     0 | 348 35 138 33 48 11 6 6 27 0 0 3<br>245 124 485 61 119 24 8 11 52 1 1 13<br>306 77 294 51 90 18 0 13 40 0 4 8<br>242 25 95 13 23 6 1 3 15 0 0 1<br>- Did Not Play -<br>237 62 236 36 56 14 1 1 10 26 0 0 3<br>272 54 213 30 58 11 2 4 30 0 0 1 | .348 35 138 33 48 11 6 6 27 0 0 3 10-0 .245 124 485 61 119 24 8 11 52 1 1 1 3 35-0 .306 77 294 51 90 18 0 13 40 0 4 8 32-2 .242 25 95 13 23 6 1 3 15 0 0 1 10-0 . Did Not Play237 62 236 36 56 14 1 10 26 0 0 3 27-0 .272 54 213 30 58 11 2 4 30 0 0 1 15-0 | .348 35 138 33 48 11 6 6 27 0 0 3 10-0 48 .245 124 485 61 119 24 8 11 52 1 1 1 3 35-0 136 .306 77 294 51 90 18 0 13 40 0 4 8 32-2 85 .242 25 95 13 23 6 1 3 15 0 0 1 10-0 33  - Did Not Play  237 62 236 36 56 14 1 1 0 26 0 0 3 27-0 73 .272 54 213 30 58 11 2 4 30 0 0 1 15-0 65 | .348 35 138 33 48 11 6 6 27 0 0 3 10-0 48 10-2 .245 124 485 61 119 24 8 11 52 1 1 13 35-0 136 8-7 .306 77 294 51 90 18 0 13 40 0 4 8 32-2 85 6-7 .242 25 95 13 23 6 1 3 15 0 0 1 10-0 33 2-3 - Did Not Play237 62 236 36 56 14 1 10 26 0 0 3 27-0 73 7-2 .272 54 213 30 58 11 2 4 30 0 0 1 15-0 65 8-2 | .348     .35     138     .33     .48     .11     .6     .6     .27     .0     .0     .3     .10-0     .48     .10-2     .645       .245     .124     .485     .61     .119     .24     .8     .11     .52     .1     .1     .13     .35-0     .136     .8-7     .396       .306     .77     .294     .51     .90     .18     .0     .13     .40     .0     .4     .8     .32-2     .85     .6-7     .500       .242     .25     .95     .13     .23     .6     .1     .3     .15     .0     .0     .1     .10-0     .33     .2-3     .421       .237     .62     .236     .36     .56     .14     .1     .10     .26     .0     .0     .3     .27-0     .73     .7-2     .432       .272     .54     .213     .30     .58     .11     .2     .4     .30     .0     .1     .15-0     .65     .8-2     .399 | .348 35 138 33 48 11 6 6 27 0 0 3 10-0 48 10-2 .645 .404 .245 124 485 61 119 24 8 11 52 1 1 13 35-0 136 8-7 .396 .313 .306 77 294 51 90 18 0 13 40 0 4 8 32-2 85 6-7 .500 .385 .242 25 95 13 23 6 1 3 15 0 0 1 10-0 33 2-3 .421 .321 .504 .505 .505 .505 .505 .505 .505 .505 | .348 35 138 33 48 11 6 6 27 0 0 3 10-0 48 10-2 .645 .404 1.049 .245 124 485 61 119 24 8 11 52 1 1 13 35-0 136 8-7 .396 .313 .709 .306 77 294 51 90 18 0 13 40 0 4 8 32-2 85 6-7 .500 .385 .885 .242 25 95 13 23 6 1 3 15 0 0 1 10-0 33 2-3 .421 .321 .742 - Did Not Play-  .237 62 236 36 56 14 1 10 26 0 0 3 27-0 73 7-2 .432 .323 .756 .272 54 213 30 58 11 2 4 30 0 0 1 15-0 65 8-2 .399 .323 .722 |

<sup>\*</sup>Led League

### **CAREER TRANSACTIONS**



Selected by San Francisco in the first round (19th overall) of the 2017 First-Year Player Draft; signed by Giants scout Junior Roman.



5

Rodón's contract with the Giants is for two seasons and \$44 million but he can opt out of the contract after 2022 if he pitches more than 110.0 innings during the 2022 season. He will also make an annual donation to the Giants Community Fund, donating \$107,500 in 2022 and \$112,500 in 2023.

SFGIANTS.COM



### **CAREER MILESTONES**

### MLB DEBUT

April 21, 2015 vs. CLE (w/CWS)

### FIRST MLB HIT (AS A BATTER)

July 25, 2017 at CHC (w/CWS) (2B)

### FIRST MLB WIN

May 9, 2015 vs. CIN (w/CWS)

### FIRST MLB SAVE

None

### CAREER HIGHS AND STREAKS ◀

### INNINGS PITCHED (STARTER) 9.0, 4/14/21 vs. CLE (w/CWS)

### INNINGS PITCHED (RELIEF)

3.0, 5/2/15 at MIN (w/CWS)

### MOST STRIKEOUTS

13. 5/21/21 at NYY (w/CWS)

### HITS ALLOWED

12 (2x), last: 7/5/16 vs. NYY (w/CWS)

# **RUNS ALLOWED**

8 (3x), last: 4/26/19 vs. DET (w/CWS)

### WALKS

6 (4x), 7/5/18 at HOU (w/CWS)

### HOME RUNS ALLOWED

4.7/19/17 vs. LAD (w/CWS)

### SCORELESS INNINGS STREAK

17.2, 9/27/20-4/20/21

### 10+ STRIKEOUT GMS

12, last: 8/7/21 at CHC (w/CWS) (11)

### COMPLETE GAMES

2, last: 4/14/21 vs. CLE (w/CWS)

### WINNING STREAK

5 gms (4x), last: 8/7-present (w/CWS)

### LOSING STREAK

6 games, 9/1/18-3/28/19 (w/CWS)

### **CAREER TRANSACTIONS** <



Selected by Chicago-AL in the first round (third overall) of the 2014 First-Year Player Draft.

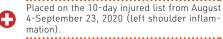
Placed on the 15-day injured list from July 6-31, 2016 (sprianed left wrist).

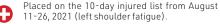
Placed on the 10-day injured list on April 2, 2017 (bursitis in his left hip)...transferred to the 60day on May 4, 2017...activated on June 29, 2017.

Placed on the 10-day injured list from September 5 through the end of the 2017 season (left shoulder inflammation).

Placed on the 10-day injured list on March 26, 2018 (left shoulder rehabilitation)...transferred to the 60-day on April 12, 2018...activated on June 9, 2018.







Signed by San Francisco to a two-year Major League contract with a player opt-out after 2022 on March 14, 2022.



Ranked among the Major League rookie leaders in winning percentage (.600, 2nd), wins (9, T-3rd), innings pitched (139.1, fifth), strikeouts (139, 5th) and starts (23, T-5th) in his first Major League season. Made 16 quality starts and allowed two earned runs or less 16 times.



Underwent Tommy John surgery on May 15, 2019 and missed the remainder of the 2019 season. Was able to make the White Sox Opening Day rotation in 2020 due to the delayed start of the season because of the Covid-19 pandemic.

Missed a good chunk of the 2020 regular season after hitting the injured list with left shoulder soreness.



Graduated from Holly Springs (N.C.) High School in 2011 where he was 10-1 with a 0.80 ERA as a junior and 11-0 with a 1.40 ERA as a senior. Helped Holly Springs to a 27-2 record overall and a 4-A State Championship as a senior.



Originally drafted by Milwaukee in the 16th round of the 2011 draft but elected to attend NC State just down the road in Raleigh.

### HUNGRY LIKE THE WOLF

Named the ACC Freshman of the Year and the ACC Pitcher of the Year, the first freshman in conference history to be named the league's Pitcher of the Year. Was 9-0 with a 1.57 ERA in 17 games (16 starts) with two complete games.

Was 10-3 with a 2.99 ERA in 19 starts with 184 strikeouts as a sophomore, setting the NC Stat e single-season record. Was tabbed a second-team All-American by Louisville Slugger, NCBWA and the ABCA.

Went 6-7 with a 2.01 ERA and 114 strikeouts as a junior. Finished his career with 436 strikeouts, most in school history and is the fourth pitcher in ACC history with 400+ career strikeouts.



Rodón was supposed to be teammates with current Giants teammate Jakob Junis when he was an incoming freshman as Junis had committed to play at NC before being drafted by Kansas City and signing. The two were officially signed by the Giants on the same day, March 14, 2022.

## RED, WHITE & BLUE

Spent his first summer on Team USA's Collegiate team in 2012. The opportunity was important to Rodón because it allowed him to play in Cuba, where his parents were from. Some of the other future Major League players on that squad were Kris Bryant, Michael Conforto, Kyle Farmer, Adam Frazier, Michael Lorenzen, Ryne Stanek and Trea Turner.

Teammed with current Giants teammate Tyler Beede on the 2013 USA Baseball Collegiate team that went 20-3 during the summer, playing games in the USA and Japan. Other future MLB players on that team were Alex Bregman, Matt Chapman, Conforto, Kyle Schwarber, Trea Turner and Luke Weaver.



He and his wife, Ashley, have two children: Willow and Bo.



Considers himself an outdoorsman, participating in many outdoor activities with his family.

### 2021 SEASON

- Named an All-Star for the first time in his career while posting career bests in wins (13), ERA (2.37) and strikeouts (185).
- Threw the 20th no-hitter in White Sox history on April 14 vs. Cleveland...he retired the first 25 batters before hitting Roberto Pérez in the 9th inning.
- Named the AL Pitcher of the Week for April 12-18 for his no-hitter vs. Cleveland.
- His 13 wins were tied for fifth-most in the American League while his 2.37 ERA was the lowest in the AL among pitchers who made at least 24 starts...did not have enough innings to qualify for the ERA title.
- The 2.37 ERA was the lowest ERA by a White Sox pitcher with at least 130 IP since Chris Sale in 2017.
- Limited RHB to a .175 (66-377) average, fourth-lowest in the Majors...tallied 150 strikeouts against RHB, second-most in the Majors.

- Notched 8+ strikeouts in 10 consecutive starts from May 21-July 18, the longest streak in White Sox history passing the previous mark of nine by Juan Piazarro from August 5-September 10, 1961 (Elias).
- Fanned a career-best 13 over 6.0 innings on May 21 at the Yankees while not walking a batter.
- Was on the 10-day injured list from August 11-26 with left shoulder fatigue.
- Went 5-0 with a 1.93 ERA (6er, 28.0ip) over his final six starts.

### POSTSEASON

 Made his first career postseason start in Game 4 of the ALDS vs. Houston...allowed two runs on three hits in 2.2 innings and suffered the loss.

# RODÓN CAREER PITCHING Year Club W-L ERA G GS CG-SHO SV IP H R ER HR HB BB SO WP AVG

| Year Club            | W-L   | ERA   | G   | GS  | CG-SHO | sv | IP    | Н   | R   | ER  | HR | НВ | ВВ  | S0  | WP | AVG  |
|----------------------|-------|-------|-----|-----|--------|----|-------|-----|-----|-----|----|----|-----|-----|----|------|
| 2014 AZL White Sox-R | 0-0   | 6.00  | 2   | 1   | 0-0    | 0  | 3.0   | 4   | 2   | 2   | 0  | 0  | 0   | 5   | 0  | .308 |
| Winston-Salem-A      | 0-0   | 1.86  | 4   | 2   | 0-0    | 0  | 9.2   | 7   | 3   | 2   | 0  | 0  | 5   | 15  | 1  | .189 |
| Charlotte-AAA        | 0-0   | 3.00  | 3   | 3   | 0-0    | 0  | 12.0  | 9   | 4   | 4   | 0  | 1  | 8   | 18  | 0  | .209 |
| 2015 Charlotte-AAA   | 1-0   | 3.60  | 2   | 2   | 0-0    | 0  | 10.0  | 8   | 5   | 4   | 0  | 2  | 4   | 13  | 1  | .216 |
| Chicago-AL           | 9-6   | 3.75  | 26  | 23  | 1-0    | 0  | 139.1 | 130 | 63  | 58  | 11 | 8  | 71  | 139 | 7  | .251 |
| 2016 Chicago-AL      | 9-10  | 4.04  | 28  | 28  | 0-0    | 0  | 165.0 | 176 | 82  | 74  | 23 | 6  | 54  | 168 | 11 | .273 |
| Charlotte-AAA        | 0-1   | 4.91  | 1   | 1   | 0-0    | 0  | 3.2   | 5   | 3   | 2   | 1  | 0  | 2   | 3   | 0  | .313 |
| 2017 Winston-Salem-A | 0-1   | 13.50 | 1   | 1   | 0-0    | 0  | 3.1   | 4   | 5   | 5   | 1  | 0  | 2   | 6   | 0  | .286 |
| Charlotte-AAA        | 0-3   | 9.22  | 3   | 3   | 0-0    | 0  | 13.2  | 17  | 15  | 14  | 0  | 0  | 7   | 11  | 1  | .288 |
| Chicago-AL           | 2-5   | 4.15  | 12  | 12  | 0-0    | 0  | 69.1  | 64  | 35  | 32  | 12 | 3  | 31  | 76  | 4  | .246 |
| 2018 Kannapolis-A    | 0-0   | 1.80  | 1   | 1   | 0-0    | 0  | 5.0   | 3   | 1   | 1   | 0  | 0  | 0   | 6   | 0  | .176 |
| Charlotte-AAA        | 1-0   | 1.42  | 3   | 3   | 0-0    | 0  | 12.2  | 10  | 2   | 2   | 0  | 0  | 5   | 22  | 2  | .222 |
| Chicago-AL           | 6-8   | 4.18  | 20  | 20  | 0-0    | 0  | 120.2 | 97  | 61  | 56  | 15 | 12 | 55  | 90  | 4  | .220 |
| 2019 Chicago-AL      | 3-2   | 5.19  | 7   | 7   | 0-0    | 0  | 34.2  | 33  | 22  | 20  | 4  | 1  | 17  | 46  | 5  | .239 |
| 2020 Chicago-AL      | 0-2   | 8.22  | 4   | 2   | 0-0    | 0  | 7.2   | 9   | 7   | 7   | 1  | 1  | 3   | 6   | 1  | .290 |
| 2021 Chicago-AL      | 13-5  | 2.37  | 24  | 24  | 1-1    | 0  | 132.2 | 91  | 39  | 35  | 13 | 8  | 36  | 185 | 7  | .189 |
| Minor Totals         | 2-5   | 4.44  | 20  | 17  | 0-0    | 0  | 73.0  | 67  | 40  | 36  | 2  | 3  | 33  | 99  | 5  | .238 |
| M.L. Totals          | 42-38 | 3.79  | 121 | 116 | 2-1    | 0  | 669.1 | 600 | 309 | 282 | 79 | 39 | 267 | 710 | 39 | .239 |

### **RODÓN'S M.L. BATTING**

| .L Batting AV |        | 70 | - 11 | • | 20 | JD | IIIV | KDI | 311 | JI | ш | ו טט | 30 | SB-CS | SLU  | UDF  | UPS  |   |
|---------------|--------|----|------|---|----|----|------|-----|-----|----|---|------|----|-------|------|------|------|---|
| - Career .15  | 54 121 | 13 | 0    | 2                                       | 1  | 0  | 0    | 2   | 3   | 0  | 0 | 0-0  | 6  | 0-0   | .231 | .154 | .385 | 4 |

LAST HOME RUN: None

### **CAREER FIELDING RECORD**

| M.L. Fi | elding | Position | PCT  | G   | P0 | Α  | E | TC | DP |  |
|---------|--------|----------|------|-----|----|----|---|----|----|--|
|         | Career | Pitcher  | .947 | 121 | 16 | 56 | 4 | 76 | 2  |  |

### **WILD CARD RECORD**

| Year Club, Opp.  | W-L | ERA | G | GS | CG-SHO | S۷ | IΡ  | Н | R | ER | HR | HB | BB | S0 | WP | AVG   |
|------------------|-----|-----|---|----|--------|----|-----|---|---|----|----|----|----|----|----|-------|
| 2020 CWS vs. OAK | 0-0 |     | 1 | 0  | 0-0    | 0  | 0.0 | 1 | 2 | 2  | 0  | 0  | 2  | 0  | 0  | 1.000 |

### **DIVISION SERIES RECORD**

| Year Club, Opp.  | W-L | ERA  | G | GS | CG-SHO | SV | IP  | Н | R | ER | HR | НВ | BB | S0 | WP | AVG  |
|------------------|-----|------|---|----|--------|----|-----|---|---|----|----|----|----|----|----|------|
| 2021 CWS vs. HOU | 0-1 | 6.75 | 1 | 1  | 0-0    | 0  | 2.2 | 3 | 2 | 2  | 0  | 1  | 2  | 3  | 0  | .273 |

### **ALL-STAR RECORD**

| Year Club, Site   | W-L | ERA | G | GS CG-SHO SV | ΙP      | Н        | R    | ER | HR | HB | BB | S0 | WP | AVG |  |
|-------------------|-----|-----|---|--------------|---------|----------|------|----|----|----|----|----|----|-----|--|
| 2021 AL, Colorado |     |     |   |              | - Did N | lot Pito | :h - |    |    |    |    |    |    |     |  |

# RANDY**RODRÍGUEZ** #72

(C) @randyrodriguez333



**POSITION** 

HEIGHT

6-0

WEIGHT

166

**BATS/THROWS** R/R

SIGNED THROUGH

2022

FULL NAME | RANDY ALBERTO RODRÍGUEZ

DOB | SEPTEMBER 5, 1999

2022 OPENING DAY AGE | 22

BIRTHPLACE | SANTO DOMINGO, DOMINICAN REPUBLIC

M.L. SERVICE | NONE

**OPTIONS USED 10/3** 

HOW OBTAINED | SIGNED AS A NON-DRAFTED FREE AGENT ON JULY 2, 2017

PITCH REPERTOIRE | FOUR-SEAM FB, SLIDER, CHANGEUP



MINOR LEAGUE ACCOLADES

▶ 2021 LOW-A WEST PITCHER OF THE MONTH (AUG. W/SAN JOSE)
▶ LOW-A WEST PITCHER OF THE WEEK (9/12 W/SAN JOSE) ▶ LOW-A WEST PITCHER OF THE WEEK (8/22/21 W/SAN JOSE)



Was born in Santo Domingo, Dominican Republic. Santo Domingo is the capital of the Dominican Republic and one of the Caribbean's oldest cities.

Added to the Giants 40-man roster on November 19, 2021 after a solid 2021 season for San Jose.

Did not allow a home run in 62.0 innings last season with San Jose and has allowed only two homers in 114.1 professional innings in three minor league seasons.

Owns a career 12.91 strikeouts per 9.0 innings ratio in his three minor league seasons (164 K's in 114.1 innings).

Did not pitch during the 2020 season but did join the Giants during the Fall Instructional League.



Did not allow a run over his final 12 regular season appearances and one postseason appearance (29.2 innings) in August and September last season.

### 2021 SEASON

- Spent the entire 2021 season with Low-A San Jose. where he went 6-3 with two saves, a 1.74 ERA (12er, 62.0ip) and 101 strikeouts over 32 appearances...did not allow a home run all season.
- · Received Low-A West Pitcher of the Month honors for his efforts in August after going 2-0 and pitching 15.2-scoreless innings over seven appearances... held batters to a combined nine hits (.164 opposing average) with 27 strikeouts (15.51SO/9) in the stretch.
- Named Low-A West Pitcher of the Week with San Jose twice last season, once on August 22 and again on September 12.
- Averaged 14.66 strikeouts-per-nine with San Jose (101K, 62.0ip), the seventh-highest figure in all MiLB (min 60ip).
- His six wins with San Jose last year were tied with Brooks Crawford for third-most on the team, while his 1.74 ERA was best on the team (min 30ip).

### RODRÍGUEZ CAREER PITCHING

| Year Club           | W-L  | ERA  | G  | GS | CG-SHO | sv     | IP       | Н  | R  | ER | HR | НВ | BB | S0  | WP | AVG  |
|---------------------|------|------|----|----|--------|--------|----------|----|----|----|----|----|----|-----|----|------|
| 2018 DSL Giants-R   | 1-1  | 4.28 | 10 | 2  | 0-0    | 2      | 27.1     | 24 | 16 | 13 | 1  | 3  | 9  | 34  | 8  | .233 |
| 2019 AZL Giants BlR | 2-6  | 5.40 | 16 | 0  | 0-0    | 2      | 25.0     | 26 | 17 | 15 | 1  | 1  | 16 | 29  | 4  | .274 |
| 2020                |      |      |    |    |        | -Did I | Not Play | -  |    |    |    |    |    |     |    |      |
| 2021 San Jose-A     | 6-3  | 1.74 | 32 | 0  | 0-0    | 2      | 62.0     | 44 | 12 | 12 | 0  | 4  | 23 | 101 | 8  | .193 |
| Minor Totals        | 9-10 | 3.15 | 58 | 2  | 0-0    | 6      | 114.1    | 94 | 45 | 40 | 2  | 8  | 48 | 164 | 20 | .221 |

<sup>\*</sup>Led League

### CAREER TRANSACTIONS ◀



Signed by San Francisco as a non-drafted free agent on July 2, 2017; signed by Giants scout Gabriel Elias.





(i) @tyrogers14

**POSITION** 

**HEIGHT** 

WEIGHT

181

**BATS/THROWS** 

SIGNED THROUGH

R/R

2022

FULL NAME | TYLER SCOTT ROGERS

DOB | DECEMBER 17, 1990

2022 OPENING DAY AGE | 31

BIRTHPLACE | LITTLETON, CO, USA M.L. SERVICE | 2 YEARS, 34 DAYS

**OPTIONS USED 10/3** 

HOW OBTAINED | GIANTS 10TH ROUND PICK IN THE 2013 DRAFT

PITCH REPERTOIRE | 4-SEAM FB, SLIDER, SINKER

Born and raised in Littleton, CO, which is located nine miles south of Denver and 55 miles north of Colorado Springs. Littleton is the hometown of former San Francisco Giant Dave Dravecky.



Unlike his twin brother Taylor, who has a more traditional delivery for his pitches, Tyler is a submariner, with his knuckles barely staying off

the ground as he delivers the ball to the plate. It was at Garden City Community College where he became a submarine pitcher. His coach at the time, Chris Finnegan, suggested Tyler try a submarine style

## LUCKY NO. 7

Spent seven seasons in the Giants' minor league system before getting his first call to the big leagues. A 10th-round pick in 2013, Rogers moved steadily through the system before reaching Triple-A for the first time in 2016. It took parts of four

seasons and 179 appearances at the highest level of the minors before he finally earned his first taste of big league action in 2019.

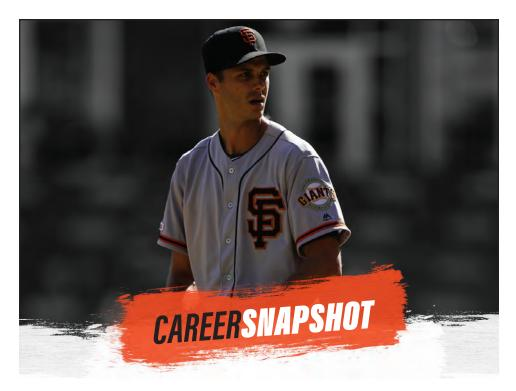
The number of appearances Rogers has made since the start of the 2020 season, most in the Majors. The next closest reliever is RHP Yusmeiro Petit, who has appeared in 104 games in that span.

The number of appearances Rogers made in 2021, most in the NL and second in the Majors only to Cleveland's Bryan Shaw (81). His 80 outings were the most by a Giants reliever since Scott Eyre's 86 in 2005.

The average exit velocity of opposing hitter's balls in play off Rogers in 2021, which was in the top three percent of qualified relievers.



Tyler and his wife, Jennifer, are expecting their first child, a baby boy, in April 2022.



### **CAREER MILESTONES**

| MLB DEBUT                   | FIRST MLB WIN            | FIRST MLB SAVE         |
|-----------------------------|--------------------------|------------------------|
| August 27, 2019 vs. ARI     | September 4, 2019 at STL | August 11, 2020 at HOU |
| FIRST MLB HIT (as a batter) |                          |                        |

| CAREER HIGHS AND STREAKS ◀                    |   |                          |
|---|---|--------------------------|
| INNINGS PITCHED (STARTER) None                | RUNS ALLOWED<br>6, 7/30/20 vs. SD                 | 10+ STRIKEOUT GAMES None |
| INNINGS PITCHED (RELIEVER)                    | WALKS   | WINNING STREAK           |
| 2.0 (4x), last: 9/30/21 vs. ARI               | 2 (3x), last: 9/22/21 at SD                       | 6 games, 7/27/21-present |
| MOST STRIKEOUTS                               | HOME RUNS ALLOWED                                 | LOSING STREAK            |
| 3 (7x), last: 9/12/21 at CHC                  | 1 (7x), last: 9/17/21 vs. ATL                     | 2 games, 7/30-8/9/20     |
| HITS ALLOWED<br>3 (12x), last: 9/24/21 at COL | SCORELESS INNINGS STREAK<br>14.0, 8/18/21-9/14/21 |                          |

### **CAREER TRANSACTIONS**



None

Selected by San Francisco in the 10th round of the 2013 First-Year Player Draft, signed by Hugh Walker.

## **#TWINNING**

Tyler and Taylor are what's known as "mirror image" twins, which Scientific American says is an "unofficial phenomenon" affecting one-quarter of identical twins. Only some traits are mirrored; one twin might have a freckle on one cheek, while it's on the opposite cheek on the other twin. In the case of the Rogers brothers, Taylor is left-handed and Tyler is right-handed.

With Tyler's Major League debut in 2019, he and Taylor became the 10th set of twin brothers to both play in the Major Leagues and the seventh set to do so in the same season. The full list is below:

Jose Canseco (1985-2001) / Ozzie Canseco (1990-1993) Stan Cliburn (1980-1980) / Stu Cliburn (1984-1988) Marshall Edwards (1981-1983) / Mike Edwards (1977-1980) Ray Grimes (1920-1926) / Roy Grimes (1920-1920) George Hunter (1909-1910) / Bill Hunter (1912-1912) Bubber Jonnard (1920-1935) / Claude Jonnard (1921-1929) Damon Minor (2000-2004) / Ryan Minor (1998-2001) Eddie O'Brien (1953-1958) / Johnny O'Brien (1953-1959) Joe Shannon (1915-1915) / Red Shannon (1915-1926)

### STICKING TOGETHER

Last season, Tyler posted a 1.47 ERA in 42 games for the Giants during the first half of the season but was not named to the National League All-Star team. Taylor was selected as a member of the American League team, his first career All-Star selection. Tyler walked the red carpet with Taylor prior to the game in Denver, which was held roughly 10 miles from where the two grew up.

### TAYLOR ON TYLER'S SUPPORT AT THE ALL-STAR GAME IN 2021

"I got a lot of questions about, What kind of bragging rights do you have?" and all this stuff. And that's like what siblings do. That's not what twins do. He came here to support me as a brother and as a fan of me and put his story on the back burner. I don't know how anybody can do that. That was very impressive of him. I would have done the same for him. But he definitely deserved to be here. He just came to support me. That was really cool."



Both Rogers' brothers say they would have become firefighters had they not succeeded in baseball. There are four generations of firefighters in their family. Their father, Scott, a career firefighter, is currently an Operations Chief in Lakewood, CO.

The brothers started the Rogers Family Foundation, dedicated to the mental wellness of first responders.



Graduated from Chatfield High School in Littleton, CO.



Attended Garden City Community College (KS) for his freshman and sophomore seasons before transferring to Austin Peay for his final two seasons.



He and his wife, Jennifer, were married on November 14, 2020. Teammate Tyler Beede served as the officiant for the wedding. Tyler and Jennifer are expecting their first child, a boy, in April 2022.

### **2021 SEASON**

- Finished his third season in SF with career bests in appearances (80), saves (13), innings pitched (81.0) and strikeouts (55).
- Was one of the six SF relievers with 50 apps and a sub-3.00 ERA.
- His 80 appearances were most in the National League and second-most in MLB behind CLE's Bryan Shaw (81)...his 80 outings were the most by a Giants reliever since Scott Evre in 2005 (86).
- Posted a 1.65 ERA (13er, 71.0ip) in his first 71 games of the season with batters hitting .225...had a 6.30 ERA (7er, 10.0ip) over his final nine outings of the season with batters hitting .349.
- Left-handers were just 25-for-140 (.179) off him with five extra-base hits.
- Posted a 1.44 BB/9.0ip ratio, eighth-lowest in the MLB among relievers.

- Kept the ball off the barrel with a 2% barrel %, which was in the top one percent of the league (Statcast).
- Had a 57.6 groundball percentage, eighth highest in the NL among qualified relievers.
  - Was 13-for-19 in save chances.
- When he appeared in the 8th inning, he posted a 1.24 ERA (7er, 50.2ip), 39 K, compared to a 5.24 ERA (13er, 22.1ip), 8 K when he appeared in the 9th inning.

### **POSTSEASON**

- Appeared in his first career postseason roster...earned the win on Game 3 of the NLDS on October 11 after holding batters to three hits over 1.2 innings.
- In four postseason appearances, he threw 3.1-scoreless innings with five hits, a walk and a strikeout.

### **ROGERS CAREER PITCHING**

| Year Club           | W-L   | ERA  | G   | GS | CG-SHO | S۷ | IP    | Н   | R   | ER  | HR | нв | BB  | S0  | WP | AVG  |
|---------------------|-------|------|-----|----|--------|----|-------|-----|-----|-----|----|----|-----|-----|----|------|
| 2013 AZL Giants-R   | 0-0   | 0.00 | 6   | 0  | 0-0    | 0  | 7.0   | 6   | 0   | 0   | 0  | 1  | 3   | 15  | 0  | .214 |
| Salem-Keizer-R      | 1-1   | 3.10 | 14  | 0  | 0-0    | 0  | 20.1  | 16  | 7   | 7   | 0  | 1  | 9   | 16  | 1  | .219 |
| 2014 Augusta-A      | 0-0   | 1.02 | 9   | 0  | 0-0    | 0  | 17.2  | 10  | 2   | 2   | 0  | 0  | 5   | 11  | 0  | .164 |
| San Jose-A          | 4-0   | 2.00 | 47  | 0  | 0-0    | 2  | 72.0  | 61  | 17  | 16  | 1  | 4  | 22  | 72  | 0  | .234 |
| 2015 Richmond-AA    | 0-1   | 5.91 | 10  | 0  | 0-0    | 0  | 10.2  | 10  | 7   | 7   | 1  | 1  | 5   | 15  | 1  | .250 |
| San Jose-A          | 5-1   | 1.47 | 42  | 0  | 0-0    | 1  | 79.1  | 57  | 18  | 13  | 4  | 2  | 20  | 86  | 4  | .202 |
| 2016 Richmond-AA    | 1-1   | 0.77 | 35  | 0  | 0-0    | 10 | 35.0  | 25  | 8   | 3   | 0  | 1  | 8   | 24  | 0  | .198 |
| Sacramento-AAA      | 1-1   | 6.10 | 24  | 1  | 0-0    | 1  | 31.0  | 38  | 24  | 21  | 1  | 3  | 16  | 22  | 0  | .297 |
| 2017 Sacramento-AAA | 4-4   | 2.37 | 55  | 0  | 0-0    | 10 | 76.0  | 65  | 26  | 20  | 2  | 6  | 28  | 43  | 2  | .236 |
| 2018 Sacramento-AAA | 3-2   | 2.13 | 51  | 0  | 0-0    | 3  | 67.2  | 50  | 17  | 16  | 4  | 5  | 23  | 60  | 1  | .207 |
| 2019 Sacramento-AAA | 4-2   | 4.21 | 49  | 1  | 0-0    | 5  | 62.0  | 59  | 31  | 29  | 6  | 4  | 28  | 55  | 0  | .250 |
| San Francisco       | 2-0   | 1.02 | 17  | 0  | 0-0    | 0  | 17.2  | 12  | 3   | 2   | 0  | 1  | 3   | 16  | 1  | .185 |
| 2020 San Francisco  | 3-3   | 4.50 | 29  | 0  | 0-0    | 3  | 28.0  | 31  | 16  | 14  | 2  | 4  | 6   | 27  | 0  | .277 |
| 2021 San Francisco  | 7-1   | 2.22 | 80  | 0  | 0-0    | 13 | 81.0  | 74  | 23  | 20  | 5  | 5  | 13  | 55  | 0  | .243 |
| Minor Totals        | 23-13 | 2.52 | 342 | 2  | 0-0    | 32 | 478.2 | 397 | 157 | 134 | 19 | 28 | 167 | 419 | 9  | .226 |
| M.L. Totals         | 12-4  | 2.56 | 126 | 0  | 0-0    | 16 | 126.2 | 117 | 42  | 36  | 7  | 10 | 22  | 98  | 1  | .243 |

<sup>\*</sup>Led League

### **ROGERS' M.L. BATTING**

| M.L. Batting | AVG | G   | AB | R | Н | 2B | 3B | HR | RBI | SH | SF | ΗP | BB-I | S0 | SB-CS | SLG | OBP | OPS | Ε |  |
|--------------|-----|-----|----|---|---|----|----|----|-----|----|----|----|------|----|-------|-----|-----|-----|---|--|
| Career       |     | 126 | 0  | 0 | 0 | 0  | 0  | 0  | 0   | 0  | 0  | 0  | 0-0  | 0  | 0-0   |     |     |     | 0 |  |

LAST HOME RUN: None

### **CAREER FIELDING RECORD**

| M.L. Fie | elding | Position | PCT   | G   | PO | Α  | E | TC | DP |  |
|----------|--------|----------|-------|-----|----|----|---|----|----|--|
|          | Career | Pitcher  | 1.000 | 126 | 13 | 27 | 0 | 40 | 4  |  |

### **DIVISION SERIES RECORD**

| Year Club, Opp  | W-L | ERA  | G | GS | CG-SH | sv | IP  | Н | R | ER | HR | НВ | ВВ | S0 | WP | AVG  |  |
|-----------------|-----|------|---|----|-------|----|-----|---|---|----|----|----|----|----|----|------|--|
| 2021 SF vs. LAD | 1-0 | 0.00 | 4 | 0  | 0-0   | 0  | 3.1 | 5 | 0 | 0  | 0  | 0  | 1  | 1  | 0  | .357 |  |





P th 90 28

Played parts of five seasons with the Phillies, totaling 35 home runs, 96 RBI and posting a .747 OPS in 286 games.

Played in the KBO for three seasons from 2017-2019 after his contract was sold by the Dodgers to the Samsung Lions. Hit .313 with 105 doubles, 86 home runs and 350 RBI in 404 games over the three seasons. Led the KBO with 124 RBI in 2017.

## 1.007

Ruf's 1.007 OPS vs. left-handed pitching in 2021 was seventhbest in the Majors.

### .295

Ruf's batting average in his starts in 2021. He mashed 13 homers and had a .955 OPS.



On October 14, 2021, he hit the first game-tying homer in a sudden-death postseason game in Giants history, a solo shot off Julio Urías.



### **CAREER MILESTONES**

| MLB | <b>DEBUT</b> |  |
|-----|--------------|--|
|-----|--------------|--|

September 14, 2012 at HOU (w/PHI)

### FIRST MLB HIT

Sept. 25, 2012 vs. WAS (w/PHI) (HR)

### FIRST MLB HOME RUN

September 25, 2012 vs. WAS (w/PHI)

### CAREER HIGHS AND STREAKS **◄**

### HITS

4, 5/20/21 at CIN (w/SF)

### RIIN

4, 5/20/21 at CIN (w/SF)

### DOUBLES

2 (2x), last: 5/20/21 at CIN (w/SF)

### TRIPI FO

1 (3x), last: 9/6/21 at COL (w/SF)

### HOME RUNS

2, 10/2/12 at WAS (w/PHI)

### RBI

6, 9/1/15 at NYM (w/PHI)

### WAI K

3, 9/7/13 vs. ATL (w/PHI)

### STRIKEOUTS

4 (2x), last: 5/18/21 at CIN (w/SF)

### STOLEN BASES

1 (4x), 8/1/21 vs. HOU (w/SF)

### HITTING STREAK

9 games, 7/25-8/3/21

### ON-BASE STREAK

33 games, 9/25/12-8/6/13

### **GAME-ENDING HITS**

1, 6/2/15 vs. CIN (Single, Bot. 9th) (w/PHI)

### **WALK-OFF RBI**

1, 6/2/15 vs. CIN (Single, Bot. 9th) (w/PHI)

### **HOME RUN LOG**

### **MULTI-HR GAMES (1)**

10/2/12 at WAS (w/PHI)

### THREE-HOMER GAMES (0)

None

### **GRAND SLAMS (0)**

None

190

### PINCH-HIT (5)

4/12/15 vs. WAS (off Xavier Cedeno) (w/PHI) 9/23/16 at NYM (off Josh Smoker) (w/PHI) 10/1/16 vs. NYM (off Fernando Salas) (w/PHI) 9/8/20 vs. SEA (off Anthony Misiewicz) (w/SF) 4/21/21 at PHI (off Brandon Kintzier) (w/SF)

### INSIDE THE PARK (0)

None

### **GAME ENDING (0)**

None

### LEADOFF (1)

9/6/21 at COL (off Kyle Freeland) (w/SF)

### EXTRA-INNING (0)


None

SFGIANTS.COM

Selected by Philadelphia in the 20th round of the 2009 First-Year Player Draft; signed by Phillies scout David Seifert.



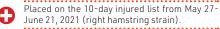
Welcomed by Los Angeles-NL from Philadelphia on November 11, 2016 along with OF Darnell Sweeney. IF Howie Kendrick joined the Phillies in return



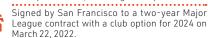
Organization on February 20, 2017.



Signed by San Francisco as a minor league free agent on January 31, 2020.







# LONGEST HR DISTANCE

Ruf's 453' home run on September 5, 2020 off Arizona's Madison Bumgarner at SF is his longest home run in the Statcast era (since 2015).

# |11.7 MPH | <mark>110.6 M</mark>

Hardest Batted Ball: Ruf's 111.7 mph single off Oakland's Lou Trivino on September 19, 2020 is the hardest hit ball in the Statcast era (since 2015).

His 110.6 mph two-run HR off the Padres' Pedro Avila on October 1, 2021 is his hardest-hit homer in the Statcast era (since 2015).



Graduated from Westside High School (NE) where he played baseball, football and basketball.



Darin and his wife, Libby, were high school sweethearts at Westside High. She was the state tennis champion who went to the University of Kansas while Darin went to Creighton.



Attended Creighton University, where he spent all four years as a Bluejay. He finished his four-year career at Creighton with 2,251 career putouts, third-most in NCAA history and 38 shy of the all-time mark. He's also the school's all-time leader in sacrifice flies (22) and putouts while ranking second in RBI (201).

A 20th round draft pick in 2009 out of Creighton University, Ruf had beaten the odds and powered his way to the big leagues with the Phillies by setting a record at Double-A Reading with 38 home runs in 2012.



While at Creighton, he was named the Joe Carter Missouri Valley Conference Player of the Year as a sophomore (2007) as well as a Rawlings Gold Glove award as the nation's best fielding first baseman.



He and his wife, Libby, have one son, Henry, and one daughter, Olive.

During 2020's pandemic-shortened season, Ruf went three months without seeing Libby, Henry and Olive, who was a newborn at the time, due to the bubble restrictions in place.



Darin told The Athletic that it was tough to explain the homelessness in SF to five-year old Henry, who wanted to help them. Libby and Darin came up with a family activity to make bag lunches that contained PB&J, granola bars, crackers, bottled water and a lollipop. Henry helped decorate the bags and then when they'd see someone in need while out they'd give them the lunch.

### 2021 SEASON

- Set career-bests in runs scored (41), doubles (13), homers, RBI, walks and OPS in his second season with SF...also played in a career best 117 games.
- Batted .295 with 13 homers and a .955 OPS in his 62 starts
- His 1.007 OPS vs. LHP was the seventh-best in the Majors.
- Starting May 15, Ruf hit .284 with 12 doubles, two triples, 12 home runs, 31 RBI, a .386 OBP and a .526 SLG (85 games)
- His 14 go-ahead RBI were tied for fourth-most on the team with IF Brandon Belt...his seven game-winning RBI were tied for third-most.

- Hit .182 (10x55) with 3 HRs off the bench with a.715 OPS
- Saw action at 1B, LF, RF, DH and also one game on the mound.

### POSTSEASON

- · Made his first career postseason roster and started three games (LF and 1B).
- · Mashed his first career postseason homer with a game-tying blast in the 6th inning of Game 5 of the NLDS against the Dodgers.

### **RUF CAREER BATTING**

| Year | Club              | AVG  | G   | AB   | R   | Н   | 2B  | 3B | HR  | RBI  | SH | SF | HP | BB-I   | S0  | SB-CS | SLG  | OBP  | OPS   | Ε  |
|------|-------------------|------|-----|------|-----|-----|-----|----|-----|------|----|----|----|--------|-----|-------|------|------|-------|----|
| 2009 | GCL Phillies-R    | .326 | 20  | 43   | 5   | 14  | 3   | 0  | 0   | 6    | 0  | 1  | 3  | 3-0    | 8   | 0-0   | .395 | .400 | .795  | 0  |
|      | Williamsport-A    | .301 | 37  | 133  | 17  | 40  | 17  | 0  | 3   | 24   | 0  | 1  | 3  | 14-1   | 22  | 0-1   | .496 | .377 | .873  | 2  |
| 2010 | Lakewood-A        | .330 | 32  | 115  | 25  | 38  | 7   | 3  | 4   | 17   | 1  | 1  | 3  | 21-0   | 23  | 3-2   | .548 | .443 | .991  | 3  |
|      | Clearwater-A      | .277 | 97  | 368  | 45  | 102 | 34  | 2  | 5   | 50   | 0  | 4  | 8  | 26-0   | 87  | 2-2   | .421 | .335 | .756  | 6  |
| 2011 | Clearwater-A      | .308 | 133 | 484  | 72  | 149 | *43 | 1  | 17  | 82   | 0  | 4  | 10 | 56-1   | 95  | 0-1   | .506 | .388 | .894  | 8  |
| 2012 | Reading-AA        | .317 | 139 | 489  | 93  | 155 | 32  | 1  | *38 | *104 | 0  | 11 | 18 | 65-2   | 102 | 2-0   | .620 | .408 | 1.028 | 4  |
|      | Philadelphia      | .333 | 12  | 33   | 4   | 11  | 2   | 1  | 3   | 10   | 0  | 2  | 0  | 2-1    | 12  | 0-0   | .727 | .351 | 1.078 | 0  |
| 2013 | Lehigh Valley-AAA | .266 | 83  | 305  | 44  | 81  | 22  | 0  | 7   | 46   | 0  | 6  | 3  | 36-1   | 88  | 1-2   | .407 | .343 | .750  | 2  |
|      | Philadelphia      | .247 | 73  | 251  | 36  | 62  | 11  | 0  | 14  | 30   | 0  | 2  | 7  | 33-1   | 91  | 0-0   | .458 | .348 | .806  | 2  |
| 2014 | Clearwater-A      | .250 | 3   | 12   | 0   | 3   | 0   | 0  | 0   | 2    | 0  | 0  | 0  | 1-0    | 3   | 0-0   | .250 | .308 | .558  | 0  |
|      | Lehigh Valley-AAA | .265 | 23  | 83   | 6   | 22  | 6   | 0  | 1   | 10   | 0  | 2  | 0  | 6-0    | 16  | 1-0   | .373 | .308 | .681  | 0  |
|      | Philadelphia      | .235 | 52  | 102  | 13  | 24  | 8   | 0  | 3   | 8    | 1  | 2  | 4  | 8-0    | 32  | 0-0   | .402 | .310 | .712  | 0  |
|      | GCL Phillies-R    | .130 | 6   | 23   | 3   | 3   | 1   | 0  | 0   | 2    | 0  | 0  | 1  | 3-0    | 4   | 0-0   | .174 | .259 | .433  | 0  |
| 2015 | Philadelphia      | .235 | 106 | 268  | 30  | 63  | 12  | 0  | 12  | 39   | 0  | 3  | 5  | 21-0   | 69  | 1-0   | .414 | .300 | .714  | 3  |
|      | Lehigh Valley-AAA | .308 | 7   | 26   | 3   | 8   | 1   | 0  | 0   | 6    | 0  | 1  | 1  | 0-0    | 2   | 0-0   | .346 | .321 | .667  | 0  |
| 2016 | Philadelphia      | .205 | 43  | 83   | 8   | 17  | 2   | 0  | 3   | 9    | 0  | 2  | 0  | 4-0    | 25  | 0-1   | .337 | .236 | .573  | 1  |
|      | Lehigh Valley-AAA | .294 | 95  | 350  | 56  | 103 | 18  | 2  | 20  | 65   | 0  | 4  | 7  | 29-1   | 78  | 0-0   | .529 | .356 | .885  | 0  |
| 2017 | Samsung-KB0       | .315 | 134 | 515  | 80  | 162 | 38  | 0  | 31  | *124 | 0  | 4  | 12 | 60-4   | 107 | 2-2   | .569 | .399 | .968  |    |
|      | Samsung-KB0       | .330 | 137 | 506  | 97  | 167 | 32  | 4  | 33  | 125  | 0  | 8  | 18 | 65-0   | 107 | 5-3   | .605 | .424 | 1.029 |    |
| 2019 | Samsung-KB0       | .292 | 133 | 472  | 80  | 138 | 35  | 2  | 22  | 101  | 0  | 9  | 7  | 80-6   | 87  | 6-3   | .515 | .403 | .917  |    |
| 2020 | San Francisco     | .276 | 40  | 87   | 11  | 24  | 6   | 0  | 5   | 18   | 0  | 0  | 0  | 13-0   | 23  | 1-0   | .517 | .370 | .887  | 1  |
| 2021 | San Francisco     | .271 | 117 | 262  | 41  | 71  | 13  | 2  | 16  | 43   | 0  | 1  | 3  | 46-2   | 87  | 2-0   | .519 | .385 | .904  | 1  |
|      | Sacramento-AAA    | .250 | 2   | 8    | 1   | 2   | 1   | 0  | 0   | 2    | 0  | 0  | 0  | 0-0    | 3   | 0-0   | .375 | .250 | .625  | 0  |
| Mino | r Totals          | .295 | 677 | 2439 | 370 | 720 | 185 | 9  | 95  | 416  | 1  | 35 | 57 | 260-6  | 531 | 9-8   | .495 | .372 | .867  | 25 |
|      | Totals            | .313 | 404 | 1493 | 267 | 467 | 105 | 6  | 86  | 350  | 0  | 21 | 37 | 205-10 | 301 | 13-8  | .564 | .409 | .973  |    |
| M.L. | Totals            | .250 | 443 | 1086 | 143 | 272 | 54  | 3  | 56  | 157  | 1  | 12 | 19 | 127-4  | 339 | 4-1   | .460 | .336 | .796  | 8  |

<sup>\*</sup>Led League

### **CAREER FIELDING RECORD**

| M.L. Fi | ielding | Position | PCT   | G   | P0   | Α  | E | TC   | DP  |  |
|---------|---------|----------|-------|-----|------|----|---|------|-----|--|
|         | Career  | Pitcher  |       | 1   | 0    | 0  | 0 | 0    | 0   |  |
|         | Career  | 1st Base | .995  | 187 | 1131 | 87 | 6 | 1224 | 118 |  |
|         | Career  | 3rd Base | 1.000 | 1   | 0    | 1  | 0 | 1    | 0   |  |
|         | Career  | Outfield | .991  | 168 | 217  | 7  | 2 | 226  | 1   |  |

### **DIVISION SERIES RECORD**

| Year Club, Opp  | AVG  | G | AB | R | Н | 2B | 3B | HR | RBI | SH | SF | HP | BB-I | S0 | SB-CS | SLG  | OBP  | OPS  | Е |
|-----------------|------|---|----|---|---|----|----|----|-----|----|----|----|------|----|-------|------|------|------|---|
| 2021 SF vs. LAD | .091 | 3 | 11 | 1 | 1 | 0  | 0  | 1  | 2   | 0  | 0  | 0  | 0-0  | 5  | 0-0   | .364 | .091 | .455 | 0 |







(O) None **POSITION** 

HEIGHT WEIGHT

**BATS/THROWS** 

SIGNED THROUGH

2022

FULL NAME | GREGORY OMAR SANTOS

**DOB | AUGUST 28, 1999** 

2022 OPENING DAY AGE | 22

BIRTHPLACE | SAN CRISTÓBAL, DOMINICAN REPUBLIC

M.L. SERVICE | 6 DAYS

**OPTIONS USED 11/3** 

HOW OBTAINED I FROM BOSTON WITH RHP SHAUN ANDERSON ON JULY 25, 2017. IF EDUARDO NÚÑEZ JOINED BOSTON IN RETURN

PITCH REPERTOIRE | TWO-SEAM AND FOUR-SEAM FB, CHANGEUP, SLIDER

**CAREER MILESTONES** 

MLB DEBUT

FIRST MLB WIN

None

FIRST MLB SAVE

FIRST MLB HIT (batting)

None

None

MINOR LEAGUE ACCOLADES

▶ 2018 NWL MID-SEASON ALL-STAR (SALEM-KEIZER)

▶ 2021 ARIZONA FALL LEAGUE RISING STARS (SCOTTSDALE)



April 22, 2021 vs. MIA

Grew up in San Cristóbal in the Dominican Republic. Founded in the late 16th century, its nickname "La Ciudad Benemérita" means "City deserving of grace." Former Giants reliever Santiago Casilla also grew up in the city.



Welcomed in the Eduardo Núñez trade with Boston on July 25, 2017 along with RHP Shaun Anderson.



Originally signed by the Boston Red Sox out of the Dominican Republic on August 28, 2015.



Entered the 2022 season ranked as the 15th-best prospect in the Giants' minor league system according to MLB.com.



The right-hander has had a hard time staying healthy during his career. He was struck in the head by a line drive in 2018 while playing for Short-Season Salem-Keizer and his 2019 season with Class A Augusta was derailed by a shoulder injury.



Did not pitch during the 2020 season but did participate in the AZL Instructional league following the season. He was added to the Giants 40-man roster after instructs on November 21, 2020.



Missed 80 games from June 29-October 4 2021 after testing positive for Stanozolol.



Pitched for Scottsdale in the Arizona Fall League following the 2021 season and posted a 4.15 ERA In 10 games. He struck out 12 in 13.0 innings



Selected to participate in the AFL Fall Stars Game with teammates C Patrick Bailey, OF Hunter Bishop and RHP R.J. Dabovich.

### 2021 SEASON

- Made his Major League Debut on April 22, tossing 1.0-perfect inning with two strikeouts...at 21 years, 237 days old he became the youngest Giant to make his debut since Madison Bumgarner's debut on September 8, 2009 at age 20 years, 38 days old.
- · Appeared in three games overall with SF, allowing six runs (five earned) on five hits and two walks in 2.0 innings of work.
- Before being recalled by SF, he had been throwing 100 mph at the Alternate Training Site.
- · Appeared in 14 games for Triple-A Sacramento and posted a 1-1 record with a 5.17 ERA (9er, 15.2ip) before landing on the restricted list on June 29.

### **SANTOS CAREER PITCHING**

| Year Club           | W-L   | ERA   | G  | GS | CG-SHO | S۷  | IP        | Н      | R  | ER | HR | НВ | BB | S0  | WP | AVG  |
|---------------------|-------|-------|----|----|--------|-----|-----------|--------|----|----|----|----|----|-----|----|------|
| 2016 DSL Red Sox2-R | 3-3   | 4.17  | 16 | 10 | 0-0    | 1   | 41.0      | 40     | 27 | 19 | 1  | 6  | 26 | 25  | 4  | .258 |
| 2017 DSL Red Sox-R  | 2-0   | 0.89  | 8  | 8  | 0-0    | 0   | 30.1      | 22     | 6  | 3  | 0  | 1  | 15 | 24  | 3  | .206 |
| DSL Giants-R        | 1-0   | 1.93  | 4  | 4  | 0-0    | 0   | 18.2      | 21     | 5  | 4  | 2  | 0  | 5  | 17  | 5  | .273 |
| 2018 Salem-Keizer-A | 2-5   | 4.53  | 12 | 12 | 0-0    | 0   | 49.2      | 64     | 34 | 25 | 3  | 1  | 15 | 46  | 9  | .311 |
| 2019 Augusta-A      | 1-5   | 2.86  | 8  | 8  | 0-0    | 0   | 34.2      | 34     | 16 | 11 | 4  | 0  | 9  | 26  | 1  | .256 |
| 2020                |       |       |    |    |        | - [ | Did Not F | Play - |    |    |    |    |    |     |    |      |
| 2021 Sacramento-AAA | 1-1   | 5.17  | 14 | 0  | 0-0    | 0   | 15.2      | 16     | 9  | 9  | 1  | 3  | 9  | 15  | 3  | .262 |
| San Francisco       | 0-2   | 22.50 | 3  | 0  | 0-0    | 0   | 2.0       | 5      | 6  | 5  | 3  | 0  | 2  | 3   | 0  | .455 |
| Minor League Totals | 10-14 | 3.36  | 62 | 42 | 0-0    | 1   | 190.0     | 197    | 97 | 71 | 11 | 11 | 79 | 153 | 25 | .267 |
| M.L. Totals         | 0-2   | 22.50 | 3  | 0  | 0-0    | 0   | 2.0       | 5      | 6  | 5  | 3  | 0  | 2  | 3   | 0  | .455 |

<sup>\*</sup>Led League

### **CAREER FIELDING RECORD**

| M.L. Fie | elding | Position | PCT | G | P0 | Α | E | TC | DP |  |
|----------|--------|----------|-----|---|----|---|---|----|----|--|
|          | Career | Pitcher  |     | 3 | 0  | 0 | 0 | 0  | 0  |  |

### **CAREER TRANSACTIONS**



Signed by Boston as an non-drafted free agent on August 28, 2015; signed by Red Sox scouts Eddie Romero and Manny Nanita.



Placed on the Restricted List from June 29-October 4, 2021 (80-game suspension).

Welcomed by San Francisco from Boston along with RHP Shaun Anderson on July 25, 2017. IF Eduardo Núñez joined Boston in return.





SFGIANTS.COM

against left-handed

Attended Stanford University and studied Science, Technology and Society as an integrated-studies major. Was an All-Pac-12 First Team outfielder in 2014. Hit .310 to go along with five homers and 72 RBI in 113 career games during three seasons

The homer was also his first career pinch-hit homer. He was the first Giant with a pinch-hit grand slam since Rich Aurilia did it June 12, 2003 at Chicago-AL. Slater's was the

> Attended The Bolles School in Jacksonville. FL, where he was the shortstop and captain of the baseball team that won three straight state championships. Was originally picked as a high school shortstop by the Dodgers in the 44th round

caused him to miss his senior season, and his draft stock plummeted. He considers his ankle injury a blessing in disguise because of how much he now values his college experience.



### **CAREER MILESTONES**

| MLB DEBUT           | FIRST MLB HIT                | FIRST MLB HOME RUN  |
|---------------------|------------------------------|---------------------|
| June 2, 2017 at PHI | June 2, 2017 at PHI (single) | June 8, 2017 at MIL |

### **CAREER HIGHS AND STREAKS**

| HIIS                          | KRI                            | UN-BASE STREAK        |
|-------------------------------|--------------------------------|-----------------------|
| 4, 6/15/17 at COL             | 4 (2x), last: 7/6/19 vs. STL   | 11 games, 4/5-4/19/21 |
| RUNS                          | WALKS                          | GAME-ENDING HITS      |
| 3 (3x), last: 9/30/21 vs. ARI | 3 (2x), last: 9/22/20 vs. COL  | None                  |
| DOUBLES                       | STRIKEOUTS                     | WALK-OFF RBI          |
| 2 (3x), last: 8/13/21 vs. COL | 3 (16x), last: 7/10/21 vs. WAS | None                  |
| TRIPLES                       | STOLEN BASES                   |                       |
| 1 (7x), last: 4/13/21 vs. CIN | 2 (2x), last: 4/25/21 vs. MIA  |                       |
| HOME RUNS                     | HITTING STREAK                 |                       |
| 2, 8/8/20 at LAD              | 7 games, 6/10-6/17/17          |                       |
|                               |                                |                       |

| <i>HOME RUN LOG</i> ◀              |  |                                     |
|------------------------------------|--|-------------------------------------|
| MULTI-HR GAMES (1)                 | PINCH-HIT (5)  | GAME ENDING (0)                     |
| 8/8/20 at LAD                      | 7/6/19 vs. STL (off Miles Mikolas)                                     | None                                |
| THREE-HOMER GAMES (0)              | 4/17/21 at MIA (off Richard Bleier)<br>5/26/21 at ARI (off Alex Young) | LEADOFF (2)                         |
| None                               | 9/23/21 at SD (off Tim Hill)   | 9/22/20 vs. COL (off Kyle Freeland) |
| GRAND SLAMS (1)                    | 10/2/21 vs. SD (off Ross Detwiler)                                     | 9/2/21 vs. MIL (off Eric Lauer)     |
| 7/6/19 vs. STL (off Miles Mikolas) | INSIDE THE PARK (0)  | EXTRA-INNING (0)                    |
|                                    | None   | None                                |

### **CAREER TRANSACTIONS**



Selected by San Francisco in the eighth round of the 2014 First-Year Player Draft; signed by



Placed on the 10-day injured list from July 8-September 5, 2017 (right groin strain).



Placed on the 10-day injured list from August 22-September 5, 2020 (strained left groin).



Placed on the 7-day injured list from September 5-12, 2021 (concussion).



# LONGEST HR DISTANCE

Slater's 467' solo home run on July 4, 2021 off Arizona's Caleb Smith in Arizona is his longest home run in the Statcast era (since 2015).

# HARDEST BATTED BALL

Slater's 110.6 mph solo home run off Milwaukee's Paolo Espino on June 8, 2017 in Milwaukee is his hardest hit ball in the Statcast era (since 2015).

Slater's 110.6 mph solo home run off Milwaukee's Paolo Espino on June 8. 2017 in Milwaukee is his hardest hit home run in the Statcast era (since 2015).

### 2021 SEASON

- Established career highs in games played (129), runs (39), doubles (12), homers (12), RBI (32), stolen bases (15) and walks (28).
- Hit .284 with 10 of his 12 homers and an .894 OPS off LHPs compared to .171 with two HRs and a .497 OPS
- Led the team with 15 stolen bases...over his career he has a 91.2% stolen base success rate (31 SB/3 CS).
- His 15 stolen bases were most by a Giant since 2017, when Eduardo Núñez stole 18 báses.
- Finished the season strong, going 12-for-27 (.444) with two doubles, three homers, 6 RBI and three steals over his final 12 games.
- Batted .278 with six homers and a .950 OPS coming off the bench...more specifically, he was 11x38 (.289) as a pinch-hitter with four HRs and 13 RBI.
- Played all three OF spots but saw a majority of his time
- Missed seven days from September 5-12 while on the 7-day concussion list after colliding with the wall on September 4 vs. LAD.

### POSTSEASON

 Appeared in three NLDS games (one start) and went 2-for-5 with a double...it marked his first career postseason.

### SLATER CAREER BATTING

| Year | Club           | AVG  | G   | AB   | R   | Н   | 2B  | 3B | HR | RBI | SH | SF | HP | BB-I  | S0  | SB-CS | SLG  | OBP  | OPS  | Ε  |
|------|----------------|------|-----|------|-----|-----|-----|----|----|-----|----|----|----|-------|-----|-------|------|------|------|----|
| 2014 | AZL Giants-R   | .333 | 2   | 9    | 2   | 3   | 0   | 1  | 0  | 2   | 0  | 0  | 0  | 0-0   | 2   | 0-0   | .556 | .333 | .889 | 0  |
|      | Salem-Keizer-A | .347 | 29  | 118  | 21  | 41  | 6   | 0  | 2  | 23  | 0  | 0  | 4  | 10-1  | 17  | 7-1   | .449 | .417 | .866 | 3  |
| 2015 | San Jose-A     | .292 | 60  | 250  | 25  | 73  | 15  | 1  | 3  | 34  | 0  | 3  | 2  | 10-0  | 44  | 4-3   | .396 | .321 | .717 | 13 |
|      | Richmond-AA    | .296 | 54  | 199  | 21  | 59  | 11  | 1  | 0  | 13  | 1  | 1  | 3  | 14-0  | 48  | 1-1   | .362 | .350 | .712 | 5  |
| 2016 | Richmond-AA    | .317 | 41  | 145  | 20  | 46  | 8   | 1  | 5  | 25  | 0  | 2  | 1  | 24-0  | 36  | 6-1   | .490 | .413 | .903 | 0  |
|      | Sacramento-AAA | .298 | 68  | 245  | 36  | 73  | 12  | 0  | 13 | 42  | 0  | 0  | 0  | 33-1  | 53  | 2-6   | .506 | .381 | .887 | 6  |
| 2017 | Sacramento-AAA | .321 | 50  | 184  | 28  | 59  | 12  | 0  | 5  | 27  | 2  | 2  | 3  | 15-0  | 39  | 4-3   | .467 | .377 | .844 | 3  |
|      | San Francisco  | .282 | 34  | 117  | 15  | 33  | 3   | 1  | 3  | 16  | 0  | 0  | 2  | 8-0   | 29  | 0-0   | .402 | .339 | .741 | 1  |
| 2018 | Sacramento-AAA | .344 | 53  | 195  | 32  | 67  | 24  | 2  | 5  | 32  | 0  | 2  | 5  | 21-0  | 39  | 8-2   | .564 | .417 | .981 | 6  |
|      | San Francisco  | .251 | 74  | 199  | 21  | 50  | 6   | 1  | 1  | 23  | 0  | 1  | 5  | 20-2  | 69  | 7-0   | .307 | .333 | .640 | 4  |
| 2019 | Sacramento-AAA | .308 | 70  | 240  | 47  | 74  | 17  | 0  | 12 | 45  | 0  | 1  | 9  | 46-1  | 69  | 6-2   | .529 | .436 | .965 | 7  |
|      | San Francisco  | .238 | 68  | 168  | 20  | 40  | 9   | 3  | 5  | 21  | 0  | 0  | 2  | 22-1  | 59  | 1-0   | .417 | .333 | .750 | 2  |
| 2020 | San Francisco  | .282 | 31  | 85   | 18  | 24  | 2   | 1  | 5  | 7   | 1  | 0  | 2  | 16-0  | 22  | 8-1   | .506 | .408 | .914 | 0  |
| 2021 | San Francisco  | .241 | 129 | 274  | 39  | 66  | 12  | 1  | 12 | 32  | 0  | 0  | 4  | 28-2  | 84  | 15-2  | .423 | .320 | .743 | 0  |
| Mino | r Totals       | .312 | 427 | 1585 | 232 | 495 | 105 | 6  | 45 | 243 | 3  | 11 | 27 | 173-3 | 347 | 38-19 | .471 | .387 | .858 | 43 |
| M.L. | Totals         | .253 | 336 | 843  | 113 | 213 | 32  | 7  | 26 | 99  | 1  | 1  | 15 | 94-5  | 263 | 31-3  | .400 | .338 | .738 | 7  |

<sup>\*</sup>Led League

### **CAREER FIELDING RECORD**

| M.L. F | ielding | Position | PCT   | G   | P0  | Α  | E | TC  | DP |  |
|--------|---------|----------|-------|-----|-----|----|---|-----|----|--|
|        | Career  | Pitcher  |       | 1   | 0   | 0  | 0 | 0   | 0  |  |
|        | Career  | 1st Base | .991  | 29  | 199 | 12 | 2 | 213 | 21 |  |
|        | Career  | 2nd Base | 1.000 | 1   | 1   | 1  | 0 | 2   | 1  |  |
|        | Career  | 3rd Base | 1.000 | 1   | 0   | 1  | 0 | 1   | 0  |  |
|        | Career  | Outfield | .987  | 271 | 383 | 11 | 5 | 399 | 1  |  |

### **DIVISION SERIES RECORD**

| Year Club, Opp  | AVG  | G | AB | R | Н | 2B | 3B | HR | RBI | SH | SF | HP | BB-I | S0 | SB-CS | SLG  | OBP  | OPS   | Ε |
|-----------------|------|---|----|---|---|----|----|----|-----|----|----|----|------|----|-------|------|------|-------|---|
| 2021 SF vs. LAD | .400 | 3 | 5  | 0 | 2 | 1  | 0  | 0  | 0   | 0  | 0  | 0  | 0    | 0  | 0-0   | .600 | .400 | 1.000 | 0 |



(iiii) None **POSITION** 

HEIGHT

WEIGHT

**BATS/THROWS** 

SIGNED THROUGH

205

2022

FULL NAME | PETER CLEM TAGO **DOB | JULY 5, 1992** 

PRONOUNCED I tah-go 2022 OPENING DAY AGE 129

BIRTHPLACE | HARBOR CITY, CA, USA M.L. SERVICE | NONE

**OPTIONS USED | 0/3** 

HOW OBTAINED | SIGNED TO A MINOR LEAGUE CONTRACT ON NOVEMBER 18, 2021

PITCH REPERTOIRE | FOUR-SEAM FB, SLIDER, CURVE

MINOR LEAGUE ACCOLADES

### NWL PITCHER OF THE WEEK (7/23/12 W/TRI-CITY)

### ▶ 2017 TEX MID-SEASON ALL-STAR (ARKANSAS)



Born in Harbor City, CA, which sits in between Long Beach and Torrance in Southern California.



Was a graduate of Dana Hills High School in Dana Point, CA in 2010. The school's notable alumni include singer Andrew McMahon and other members of the band Something Corporate.



Was a first round pick of the Rockies in the 2010 draft (supplemental round, 47th overall) out of Dana Hills High School.



Named the California Powerade Player of the Year and a High School All-American following his senior season at Dana Hills.



Suited up for the 2008 U16 US National Team where he was teammates with Bryce Harper, Nicky Delmonico, Michael Lorenzen and Tony Wolters. That team won the gold medal at the 2008 COPABE Pan Am Championships in Veracruz, México. Tago appeared in two games, making one start while earning a win and allowing one unearned run in 9.0 innings with 13 strikeouts.



Voluntarily retired from baseball after being named a Mid-Season All-Star with Double-A Arkansas in 2017 in the Mariners organization.



Named the head coach of the varsity baseball team at Valley Christian High School in Chandler, AZ in October of 2017. Was their coach for the 2018 season before deciding to play again in 2019.

### THE ROAD BACK IN IND

Signed with the Atlantic League's York Revolution on May 3, 2019 and appeared in 28 games as a reliever for the York Revolution. posting a 4.26 ERA.

Was sent to Sioux City of the American Association in a mid-season. Moved to the starting rotation with the Explorers and made 11 starts (plus two in the postseason).

Had his contract purchased by the Mets on September 25, 2019. With no minor league season in 2020, Tago was loaned to St. Paul of the American Association where he made two starts for the Saints.



Has played eight years (237 career games) of affiliated minor league baseball for 10 different teams in three separate MLB teams' systems. Also has logged 52 games over two years for three different Independent League teams.

### 2021 SEASON

- · Returned to affiliated baseball for the first time since 2017 after signing a minor league contract with the White Sox on January 8.
- Spent the year with Double-A Birmingham (26 games) and Triple-A Charlotte (nine games), combining to go 4-1 with a 3.18 ERA in 35 games.
- Struck out 70 batters in 56.2 innings of work.
- When he was promoted to Triple-A in September, it was the first time he'd pitched at that level in his professional career.
- Did not allow a run over nine games (11.1 innings) with the Knights while striking out 20 and walking four.

### TAGO CAREER PITCHING

| Year Club          | W-L   | ERA   | G   | GS | CG-SHO | S۷    | IP        | Н       | R   | ER  | HR | НВ | BB  | S0  | WP  | AVG  |
|--------------------|-------|-------|-----|----|--------|-------|-----------|---------|-----|-----|----|----|-----|-----|-----|------|
| 2011 Asheville-A   | 3-5   | 7.07  | 19  | 19 | 0-0    | 0     | 90.1      | 88      | 74  | 71  | 10 | 11 | 72  | 58  | 16  | .267 |
| 2012 Tri-City-A    | 2-7   | 5.47  | 14  | 14 | 0-0    | 0     | 72.1      | 68      | 48  | 44  | 4  | 10 | 39  | 37  | 11  | .249 |
| 2013 Tri-City-A    | 0-2   | 9.00  | 2   | 2  | 0-0    | 0     | 9.0       | 5       | 11  | 9   | 0  | 2  | 10  | 6   | 6   | .167 |
| Grand Junction-R   | 3-5   | 7.14  | 16  | 10 | 0-0    | 0     | 58.0      | 77      | 58  | 46  | 4  | 10 | 37  | 38  | 16  | .328 |
| 2014 Modesto-A     | 0-6   | 6.00  | 43  | 0  | 0-0    | 0     | 60.0      | 64      | 51  | 40  | 4  | 7  | 47  | 48  | 16  | .281 |
| 2015 Kannapolis-A  | 0-1   | 3.75  | 7   | 0  | 0-0    | 1     | 12.0      | 10      | 5   | 5   | 1  | 2  | 2   | 10  | 1   | .238 |
| Winston-Salem-A    | 2-0   | 2.80  | 23  | 0  | 0-0    | 8     | 35.1      | 33      | 11  | 11  | 1  | 2  | 18  | 47  | 6   | .252 |
| Birmingham-AA      | 1-0   | 1.89  | 12  | 0  | 0-0    | 6     | 19.0      | 6       | 5   | 4   | 0  | 2  | 9   | 16  | 2   | .102 |
| 2016 Birmingham-AA | 6-4   | 4.37  | 38  | 0  | 0-0    | 7     | 59.2      | 47      | 32  | 29  | 3  | 7  | 33  | 78  | 9   | .219 |
| 2017 Arkansas-AA   | 0-3   | 2.54  | 28  | 0  | 0-0    | 4     | 39.0      | 23      | 13  | 11  | 1  | 2  | 24  | 48  | 11  | .167 |
| 2018               |       |       |     |    | - Did  | Not I | Play: Ret | tired - |     |     |    |    |     |     |     |      |
| 2019 York-Ind.     | 3-1   | 4.26  | 28  | 0  | 0-0    | 0     | 25.1      | 20      | 16  | 12  | 1  | 0  | 13  | 27  | 1   |      |
| Sioux City-Ind.    | 6-3   | 3.16  | 11  | 11 | 2-1    | 0     | 74.0      | 69      | 26  | 26  | 4  | 4  | 24  | 88  | 4   |      |
| 2020 St. Paul-Ind. | 0-1   | 11.05 | 2   | 2  | 0-0    | 0     | 7.1       | 11      | 9   | 9   | 0  | 0  | 7   | 7   | 1   |      |
| 2021 Birmingham-AA | 2-1   | 3.97  | 26  | 1  | 0-0    | 0     | 45.1      | 42      | 21  | 20  | 4  | 2  | 18  | 50  | 6   | .253 |
| Charlotte-AAA      | 2-0   | 0.00  | 9   | 0  | 0-0    | 0     | 11.1      | 3       | 0   | 0   | 0  | 1  | 4   | 20  | 0   | .086 |
| Minor Totals       | 21-34 | 5.10  | 237 | 46 | 0-0    | 26    | 511.1     | 466     | 329 | 290 | 32 | 58 | 313 | 456 | 100 | .248 |
| Independent Totals | 9-5   | 3.97  | 41  | 13 | 2-1    | 0     | 106.2     | 100     | 51  | 47  | 5  | 4  | 44  | 122 | 6   |      |

<sup>\*</sup>Led League

### **CAREER TRANSACTIONS**



Selected by Colorado in the supplemental first round (47th overall) of the 2010 First-Year Player Draft.



Selected by Chicago-Al in the minor league phase of the Rule 5 draft on December 11, 2014



Signed by Seattle as a minor league free agent on November 16, 2016.

Placed on the Voluntary Retired List on July



Signed by York of the Independent Atlantic League on May 3, 2019.



Welcomed by Sioux City of the Independent American Association from York on July 10, 2019 in exchange for a Player to be Named Later.



Signed by New York-NL as a minor league free agent on December 17, 2019.



Signed by Chicago-AL as a minor league free agent on January 8, 2021.



Signed by San Francisco as a minor league free agent on November 18, 2021



Y

@lust\_Blaze25

@just\_blaze25

\$

POSITION

HEIGHT

WEIGHT

**BATS/THROWS** 

SIGNED THROUGH

OF

**5-9** 

185

L/R

2022

FULL NAME | BLAZE KA'AI TOM Dob | May 29, 1994

FULL NAME | kuh-EYE 2022 Opening Day age | 27

BIRTHPLACE | HONOLULU, HI, USA

M.L. SERVICE | 140 DAYS

OPTIONS USED 10/3

HOW OBTAINED I SIGNED TO A MINOR LEAGUE CONTRACT ON SEPTEMBER 25, 2021



NYP PLAYER OF THE WEEK (8/3/15 W/MAHONING VALLEY)

- > 2019 EAS MID-SEASON ALL-STAR (AKRON)
- ▶ 2019 MILB.COM EAS PLAYER OF THE MONTH (MAY W/AKRON)
- ▶ 2019 EAS PLAYER OF THE WEEK (5/26 W/AKRON)
- ▶ 2019 MILB.COM ORGANIZATION ALL-STAR (CLEVELAND)



Grew up in Honolulu, the capital and largest city in Hawaii. It is a major hub for international business and military defense, as well as being host to a diverse variety of east-west and Pacific cultures, cuisine, and traditions.



Originally selected by Cleveland in the fifth round of the 2015 First-Year Player draft out of the University of Kentucky.

MINOR LEAGUE ACCOLADES



Was a three-time all-state selection at Saint Louis High School in Honolulu. Won a state championship in football as a junior.



Attended the same high school as Oregon's 2014 Heisman winning quarterback Marcus Mariota.

### ALL IN THE FAMILY

Tom grew up in a baseball household. His father, Joseph Jr. played for Washington State during his college days while his grandfather, Joseph Sr., played for Oregon. Both of them, but mainly his dad Tom says, were his coaches when he was younger. His older brothers, Jordan and Kainoa, played at Oregon State and Hartnell Junior College, respectively.

### ON THE CUSP IN 2019...

Had a terrific 2019 season between Double-A Akron and Triple-A Columbus, hitting a combined .290 with 23 homers, 86 RBI and a .912 OPS over 132 games.

### **FLYOVER STATE**

Batted .387 with 11 homers and 57 RBI for Fort Scott Junior College in 2013 as a freshman before transferring to Kentucky.

### KENTUCKY BLUE GRASS

Played at Kentucky in 2014 and 2015, where he totaled a .352 career average in two seasons with the Wildcats. Led UK with a .375 average and 51 RBI as a junior in 2015. Was a First-Team All-Southeastern Conference selection in 2014. Was the first Hawaiian born player in UK baseball history.

2020

Was an invite to Major League Spring Training in March before the Covid shutdown. However, he did not play during the 2020 season after not being selected to participate in Cleveland's Alternate Site. Was left exposed in the Rule 5 Draft and was selected by Oakland in the Major League Phase.

### 2021 SEASON

- Appeared in 48 games between the Oakland Athletics and Pittsburgh Pirates and combined to hit .139 with two home runs, 12 RBI and 17 walks.
- Made his first career Opening Day roster with Oakland and made his Major League debut that day as a pinch-hitter.
- Went 1-for-16 in nine games for the Athletics before being designated for assignment on April 19.
- Posted a .308 OBP in 39 games for the Pirates.
- Dealt with multiple injuries landing on the injured list with a left wrist contusion and lower back strain.
- Was designated for assignment by Pittsburgh on August 16 and outrighted to Triple-A Indianapolis on August 19.
- Was released by Pittsburgh on September 20 and signed a minor league deal with the Giants five days later



### **CAREER MILESTONES**

| MLB DEBUT                     | FIRST MLB HIT                          | FIRST MLB HOME RUN         |
|-------------------------------|--|----------------------------|
| April 1, 2021 vs. HOU (w/OAK) | April 5, 2021 vs. LAD (w/OAK) (single) | May 8, 2021 at CHC (w/PIT) |

| HITS  | RBI   | ON-BASE STREAK              |
|---|---|-----------------------------|
| 1 (15x), last: 6/30/21 at COL (w/PIT)                 | 2, 5/8/21 at CHC (w/PIT)                        | 5 games, 5/4-5/9/21 (w/PIT) |
| <b>RUNS</b><br>1 (10x), last: 6/19/21 vs. CLE (w/PIT) | <b>WALKS</b> 3, 4/30/21 vs. STL (w/PIT)         | GAME-ENDING HITS None       |
| <b>DOUBLES</b> 1 (2x), last: 6/30/21 at COL (w/PIT)   | STRIKEOUTS 3 (2x), last: 6/9/21 vs. LAD (w/PIT) | WALK-OFF RBI<br>None        |
| TRIPLES   | STOLEN BASES                                    |                             |
| 1, 6/12/21 at MIL (w/PIT)                             | 1, 5/8/21 at CHC (w/PIT)                        |                             |
| HOME RUNS   | HITTING STREAK                                  |                             |
| 1 (2x), last: 5/29/21 vs. COL (w/PIT)                 | 3 games, 5/7-5/9/21 (w/PIT)                     |                             |
|   |   |                             |

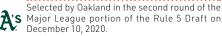
## HOME RUN LOG ◀

| PIOLIT TIK OAPILS (0) | riitoii iiii (u)    | LLADOIT (U)      |  |  |  |  |  |
|-----------------------|---------------------|------------------|--|--|--|--|--|
| None                  | None                | None             |  |  |  |  |  |
| THREE-HOMER GAMES (0) | INSIDE THE PARK (0) | EXTRA-INNING (0) |  |  |  |  |  |
| None                  | None                | None             |  |  |  |  |  |
| GRAND SLAMS (0)       | GAME ENDING (0)     |                  |  |  |  |  |  |
| None                  | None                |                  |  |  |  |  |  |

PINCH-HIT (0)

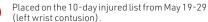
### **CAREER TRANSACTIONS**











I FADOFF (0)



Placed on the 10-day injured list from July 3-August 16, 2021 (lower back strain).



Signed by San Francisco to a minor league contract on September 25, 2021.


### **TOM CAREER BATTING**

| Year Club              | AVG   | G   | AB   | R   | Н   | 2B  | 3B | HR    | RBI    | SH   | SF | HP | BB-I  | S0  | SB-CS | SLG  | OBP  | OPS  | Е  |
|------------------------|-------|-----|------|-----|-----|-----|----|-------|--------|------|----|----|-------|-----|-------|------|------|------|----|
| 2015 Mahoning Valley-A | .283  | 66  | 258  | 38  | 73  | 18  | 2  | 3     | 29     | 2    | 1  | 5  | 33-0  | 46  | 14-5  | .403 | .374 | .777 | 4  |
| 2016 Lake County-A     | .323  | 28  | 99   | 20  | 32  | 6   | 1  | 1     | 11     | 2    | 0  | 1  | 21-0  | 13  | 3-3   | .434 | .446 | .880 | 0  |
| 2017 Lynchburg-A       | .254  | 126 | 457  | 68  | 116 | 31  | 7  | 10    | 65     | 2    | 7  | 4  | 59-2  | 100 | 23-6  | .418 | .340 | .758 | 2  |
| 2018 Akron-AA          | .245  | 121 | 421  | 60  | 103 | 21  | 4  | 12    | 64     | 1    | 6  | 10 | 46-1  | 102 | 13-10 | .399 | .329 | .728 | 8  |
| 2019 Akron-AA          | .285  | 81  | 291  | 50  | 83  | 12  | 6  | 14    | 42     | 1    | 2  | 6  | 43-2  | 73  | 3-2   | .512 | .386 | .898 | 5  |
| Columbus-AAA           | .298  | 51  | 188  | 33  | 56  | 15  | 4  | 9     | 44     | 0    | 1  | 1  | 21-2  | 53  | 2-3   | .564 | .370 | .934 | 0  |
| 2020                   |       |     |      |     |     |     |    | - Did | Not Pl | ay - |    |    |       |     |       |      |      |      |    |
| 2021 <b>Oakland</b>    | .063  | 9   | 16   | 1   | 1   | 0   | 0  | 0     | 1      | 0    | 0  | 0  | 0-0   | 6   | 0-0   | .063 | .063 | .126 | 0  |
| Pittsburgh             | .152  | 39  | 92   | 9   | 14  | 2   | 1  | 2     | 11     | 0    | 3  | 5  | 17-1  | 30  | 1-0   | .261 | .308 | .569 | 0  |
| Indianapolis-AAA       | 1.190 | 23  | 58   | 6   | 11  | 1   | 0  | 2     | 7      | 0    | 0  | 4  | 5-0   | 19  | 0-0   | .310 | .299 | .609 | 1  |
| Sacramento-AAA         | 1.130 | 6   | 23   | 2   | 3   | 0   | 1  | 0     | 3      | 0    | 0  | 1  | 0-0   | 11  | 0-0   | .217 | .167 | .384 | 0  |
| Minor Totals           | .266  | 502 | 1795 | 277 | 477 | 104 | 25 | 51    | 265    | 8    | 17 | 32 | 228-7 | 417 | 58-29 | .437 | .356 | .793 | 20 |
| A.L. Totals            | .063  | 9   | 16   | 1   | 1   | 0   | 0  | 0     | 1      | 0    | 0  | 0  | 0-0   | 6   | 0-0   | .063 | .063 | .125 | 0  |
| N.L. Totals            | .152  | 39  | 92   | 9   | 14  | 2   | 1  | 2     | 11     | 0    | 3  | 5  | 17-1  | 30  | 1-0   | .261 | .308 | .569 | 0  |
| M.L. Totals            | .139  | 48  | 108  | 10  | 15  | 2   | 1  | 2     | 12     | 0    | 3  | 5  | 17-1  | 36  | 1-0   | .231 | .278 | .509 | 0  |

<sup>\*</sup>Led League

### **CAREER FIELDING RECORD**

| M.L. F | ielding | Position | PCT   | G  | P0 | Α | E | TC | DP |  |
|--------|---------|----------|-------|----|----|---|---|----|----|--|
|        | Career  | Outfield | 1.000 | 36 | 63 | 1 | 0 | 64 | 0  |  |
|        | Career  | Pitcher  |       | 1  | 0  | 0 | 0 | 0  | 0  |  |



**PUT ME IN COACH** 

hit and steal the next day. Hit his first career home run on May 26 at Arizona off Alex Young.

Vosler has appeared all over the diamond throughout his minor league career. A primary third baseman (501 games in the minors) he played 1st base, 2nd base, 3rd base and both corner outfield spots between Triple-A Sacramento and the Majors last season.

Hit for the cycle on July 25, 2019 at Las Vegas. homering in the top of the 7th to complete a

natural cycle. It was the third cycle in El Paso history. Vosler didn't know he had accomplished the feat until the club's trainer Dan Turner told him when he returned to the dugout after rounding the bases.



seasons.

Has hit at least 18 homers a season since making a swing adjustment prior to the 2017 campaign. He hit 21 in Double-A in 2017, 23 combined between Double and Triple-A in 2018, 20 in Triple-Ain 2019 and 18 between Triple-A and the Majors last year.



Was originally selected by the Cubs in the 16th round of the 2014 draft.



### **CAREER MILESTONES**

| MLB DEBUT              | FIRST MLB HIT                   | FIRST MLB HOME RUN  |
|------------------------|---------------------------------|---------------------|
| April 24, 2021 vs. MIA | April 25, 2021 vs. MIA (single) | May 26, 2021 at ARI |

### **CAREER HIGHS AND STREAKS** ◀

| HITS                           | RBI                           | ON-BASE STREAK        |
|--------------------------------|-------------------------------|-----------------------|
| 1 (13x), last: 7/24/21 vs. PIT | 1 (9x), last:7/19/21 at LAD   | 7 games, 6/13-6/19/21 |
| RUNS                           | WALKS                         | GAME-ENDING HITS      |
| 2, 4/26/21 vs. COL             | 1 (7x), last: 7/22/21 at LAD  | None                  |
| DOUBLES                        | STRIKEOUTS                    | WALK-OFF RBI          |
| 1 (4x), last: 6/16/21 vs. ARI  | 3, 5/28/21 at LAD             | None                  |
| TRIPLES                        | STOLEN BASES                  |                       |
| None                           | 1 (2x), last: 6/14/21 vs. ARI |                       |
| HOME RUNS                      | HITTING STREAK                |                       |
| 1 (3x), last: 6/9/21 at TEX    | 6 games, 6/13-6/18/21         |                       |
|                                |                               |                       |

| HOME RUN LOG ◀        |                       |                  |
|-----------------------|-----------------------|------------------|
| MULTI-HR GAMES (0)    | PINCH-HIT (1)         | GAME ENDING (0)  |
| None                  | 6/4/21 vs. CHC        | None             |
| THREE-HOMER GAMES (0) | (off Keegan Thompson) | LEADOFF (0)      |
| None                  | INSIDE THE PARK (0)   | None             |
| GRAND SLAMS (0)       | None                  | EXTRA-INNING (0) |
| None                  |                       | None             |

### **CAREER TRANSACTIONS**



Drafted by Chicago-NL in the 16th round of the 2014 First-Year Player Draft.



204

Welcomed by San Diego from Chicago-NL on November 20, 2018. RHP Rowan Wick joined the Cubs in return.



Signed by San Francisco as a free agent on November 10, 2020.

Jason Voslei

# 429' LONGEST HR DISTANCE

Vosler's 429' home run on June 4, 2021 off the Cubs' Keegan Thompson at Oracle Park is his longest homer.

## 108.6 MPH HARDEST BATTED BALL

Vosler's hardest batted ball came on a double off Matt Peacock on June 14, 2021 vs. Arizona.

## 106.9 MPH HARDEST HIT HOME RUN

Vosler's 106.9 mph homer off Texas' Kyle Gibson on June 9, 2021 at Texas is his hardest hit homer in the Majors.



Studied criminal science in college. If he were not a professional baseball player, he would be pursuing a career in law enforcement.



Grew up rooting for the New England Patriots, Boston Bruins, Boston Celtics and the University of Notre Dame athletics. However, he is a devoted Tom Brady fan and will follow Tom wherever he plays.



When he made his debut in 2021, he was the first position player from Northeastern to play in MLB since Carlos Peña. Another current Northeastern alum is Mets reliever Adam Ottavino.

### **2021 SEASON**

- Bounced back and fourth between San Francisco and Triple-A Sacramento, being recalled seven times.
- Appeared in 41 games for SF, batting .178 (13-for-73) with four doubles, three homers and nine RBI.
- Made his Major League debut on April 24 vs. Miami and went 0x1 as a pinch-hitter.
- Played all over the field, appearing in games at 3B (19), 1B (3), 2B (3), LF (2) and RF (1).
- Hit .295 (77-for-261) with 15 home runs, 51 RBI and a .914 OPS in 72 games for the River Cats.

### **VOSLER CAREER BATTING**

| Year | Club           | AVG  | G   | AB   | R   | Н   | 2B  | 3B | HR | RBI   | SH  | SF  | HP  | BB-I  | S0  | SB-CS | SLG  | OBP  | OPS  | Е  |
|------|----------------|------|-----|------|-----|-----|-----|----|----|-------|-----|-----|-----|-------|-----|-------|------|------|------|----|
| 2014 | Boise-A        | .266 | 30  | 94   | 13  | 25  | 1   | 3  | 1  | 11    | 1   | 0   | 2   | 12-0  | 16  | 0-2   | .372 | .361 | .733 | 7  |
| 2015 | South Bend-A   | .235 | 69  | 255  | 26  | 60  | 11  | 2  | 4  | 20    | 2   | 1   | 3   | 15-0  | 34  | 3-4   | .341 | .285 | .626 | 10 |
|      | Myrtle Beach-A | .244 | 38  | 127  | 19  | 31  | 7   | 0  | 6  | 20    | 0   | 0   | 4   | 26-0  | 27  | 0-0   | .441 | .389 | .830 | 5  |
| 2016 | Myrtle Beach-A | .254 | 93  | 334  | 32  | 85  | 25  | 2  | 2  | 39    | 0   | 6   | 5   | 33-1  | 52  | 1-2   | .359 | .325 | .684 | 16 |
|      | Tennessee-AA   | .250 | 26  | 92   | 11  | 23  | 7   | 0  | 1  | 12    | 0   | 3   | 1   | 9-0   | 26  | 0-0   | .359 | .314 | .673 | 2  |
| 2017 | Tennessee-AA   | .241 | 129 | 452  | 70  | 109 | 18  | 2  | 21 | 81    | 0   | 6   | 20  | 53-2  | 120 | 1 - 1 | .429 | .343 | .772 | 7  |
| 2018 | Tennessee-AA   | .238 | 66  | 235  | 33  | 56  | 18  | 1  | 12 | 46    | 0   | 4   | 6   | 37-2  | 70  | 1-0   | .477 | .351 | .828 | 5  |
|      | Iowa-AAA       | .263 | 63  | 236  | 28  | 62  | 11  | 1  | 11 | 47    | 0   | 1   | 2   | 13-0  | 79  | 0-0   | .458 | .306 | .764 | 4  |
| 2019 | El Paso-AAA    | .291 | 116 | 375  | 73  | 109 | 19  | 4  | 20 | 63    | 0   | 3   | 2   | 45-0  | 102 | 0-1   | .523 | .367 | .890 | 9  |
| 2020 |                |      |     |      |     |     |     |    |    | - Did | Not | Pla | y - |       |     |       |      |      |      |    |
| 2021 | Sacramento-AAA | .295 | 72  | 261  | 51  | 77  | 14  | 1  | 15 | 51    | 0   | 6   | 6   | 36-0  | 45  | 0-0   | .529 | .385 | .914 | 4  |
|      | San Francisco  | .178 | 41  | 73   | 12  | 13  | 4   | 0  | 3  | 9     | 0   | 1   | 1   | 7-1   | 21  | 2-0   | .356 | .256 | .612 | 3  |
| Mino | Totals         | .259 | 702 | 2461 | 356 | 637 | 131 | 16 | 93 | 390   | 3   | 30  | 51  | 279-5 | 571 | 6-10  | .438 | .343 | .781 | 69 |
| M.L. | Totals .       | .178 | 41  | 73   | 12  | 13  | 4   | 0  | 3  | 9     | 0   | 1   | 1   | 7-1   | 21  | 2-0   | .356 | .256 | .612 | 3  |

<sup>\*</sup>Led League

### **CAREER FIELDING RECORD**

| M.L. F | ielding | Position | PCT   | G  | P0 | Α  | E | TC | DP |  |
|--------|---------|----------|-------|----|----|----|---|----|----|--|
|        | Career  | 1st Base | 1.000 | 3  | 13 | 1  | 0 | 14 | 1  |  |
|        | Career  | 2nd Base | 1.000 | 3  | 0  | 3  | 0 | 3  | 0  |  |
|        | Career  | 3rd Base | .906  | 19 | 9  | 20 | 3 | 32 | 2  |  |
|        | Career  | Outfield | 1.000 | 3  | 1  | 0  | 0 | 1  | 0  |  |



SFGIANTS.COM



| CID | CCD | MAII  | ECTA | NES <b>4</b> |
|-----|-----|-------|------|--------------|
| LKN | CCN | IIIIL | EJIU | IVE J        |

| Ì | ٧ | I | L | E | 3 | I | כ | E | 3 | В | Į | J | ٦ | Γ |   |   |   |   |
|---|---|---|---|---|---|---|---|---|---|---|---|---|---|---|---|---|---|---|
| ٠ | ٠ | ٠ | ٠ | ٠ | ٠ | ٠ | ٠ | ٠ | ٠ | ٠ | ٠ | ٠ | ٠ | ٠ | ٠ | ٠ | ٠ | 4 |

June 28, 2019 at CHW (w/MIN)

### FIRST MLB HIT

Sept. 8, 2019 vs. CLE (w/MIN) (single) September 15, 2019 at CLE (w/MIN)

### FIRST MLB HOME RUN

### CAREER HIGHS AND STREAKS **4**

3 (2x), last: 7/25/21 vs. PIT (w/SF)

2 (11x), last: 9/13/21 vs. SD (w/SF)

### **DOUBLES**

1 (22x), last: 9/23/21 at SD (w/SF)

### **TRIPLES**

1 (4x), last: 9/13/21 vs. SD (w/SF)

### HOME RUNS

2, 7/25/21 vs. PIT (w/SF)

### RBI

3 (3x), last: 8/12/21 vs. COL (w/SF)

2 (6x), last: 7/19/21 at LAD (w/SF)

### STRIKEOUTS

4 (4x), last: 9/14/21 vs. SD (w/SF)

### STOLEN BASES

1 (7x), last: 9/4/21 vs. LAD (w/SF)

### HITTING STREAK

9 games, 9/7-9/17/21 (w/SF)

### ON-BASE STREAK

13 games, 9/7-9/23/21 (w/SF)

### **GAME-ENDING HITS**

1, 9/30/21 vs. ARI (Single, Bot. 9th)

### WALK-OFF RBI

1, 9/30/21 vs. ARI (Single, Bot. 9th)

### *HOME RUN LOG* ◀

### **MULTI-HR GAMES (1)**

7/25/21 vs. PIT (2)

### THREE-HOMER GAMES (0)

None

### **GRAND SLAMS (0)**

None

### PINCH-HIT (1)

8/21/21 at OAK (off Lou Trivino) (w/SF)

### INSIDE THE PARK (0)

None

### **GAME ENDING (0)**

None

### LEADOFF (2)

6/6/21 vs. CHC (off K. Hendricks) (w/SF) 7/25/21 vs. PIT (off J.T. Brubaker) (w/SF)

### EXTRA-INNING (0)

None

### **CAREER TRANSACTIONS**



Selected by Minnesota in the ninth round of the 2015 First-Year Player Draft; signed by Twins scout John Wilson.



Placed on the 10-day injured list from April 14-May 13, 2012 (left oblique strain).



Welcomed by San Francisco from Minnesota on February 4, 2021. RHP Shaun Anderson joined the Twins in return.



# 430' LONGEST HR DISTANCE

His 430' home run off Colorado's German Marquez on August 12, 2021 is his hardest hit home run in the Statcast era (since 2015).

# 109.3 MPH HARDEST BATTED BALL

Wade's 109.3 mph single off Dodgers' Trevor Bauer on June 28, 2021 is his hardest-hit ball in the Statcast era (since 2015).

# 107.8 MPH HARDEST HIT HOME RUN

His 107.8 mph home run off Houston's Zack Greinke on July 31, 2021 is his hardest hit home run in the Statcast era (since 2015).



Attended the University of Maryland where he hit .335 with a .453 OBP as a junior in 2015. In the NCAA Tournament that year, he was named the Louisiana Regional's Most Outstanding Player.

During the 2020-21 offseason Wade drove an hour each way from his home to the University of Maryland four days a week. Back at school, Wade worked on his hitting under Maryland assistant coach Matt Swope. Those sessions helped lay the foundation for his breakout season last year.



Wade is an avid ping pong player and practices against a robot to improve his skills. His mother, Emily, is also an avid ping pong player and plays competitively in tournaments.



Attended St. Paul's High School in Brooklandville, MD where he was a four-year letterwinner in baseball and basketball.

### 2021 SEASON

- Enjoyed a breakout season in his first year with the Giants, setting career highs in essentially every offensive category: hits (85), runs (52), 2B (17), 3B (3), HR (18), RBI (56) and walks (33).
- Was named the 2021 Willie Mac Award winner as voted upon by Giants players, staff and the fans.
- Had six game-tying or go-ahead hits in the 9th inning... according to Stats, LLC, that's the most by any MLB player in a season in the last 40 years.
- Posted a .669 slugging % with runners on base, the best figure in MLB (min. 100 PA).
- His 19 go-ahead RBI were second-most on the team behind Brandon Crawford (21) while his 13 gamewinning RBI led the team and were tied for sixth-most in the NL.

- Hit 18 HRs in 109 games for SF after having two in 42 games with Minnesota in 2019-20...12 of the 18 came at home.
- Posted a .565/.583/.826 slash line (1.409 OPS) with 12 RBI in the 9th inning.
- Batted .407 (11x27) with runners in scoring position and two outs.

### **POSTSEASON**

 Appeared in all five NLDS games (three starts) in his first ever postseason...was 1-for-10 with a walk.

### **WADE JR. CAREER BATTING**

| Year   | Club           | AVG  | G   | AB   | R   | Н   | 2B | 3B | HR | RBI | SH | SF | HP | BB-I  | S0  | SB-CS | SLG  | OBP  | OPS  | Ε  |
|--------|----------------|------|-----|------|-----|-----|----|----|----|-----|----|----|----|-------|-----|-------|------|------|------|----|
| 2015   | Elizabethton-R | .312 | 64  | 231  | 36  | 72  | 8  | 5  | 9  | 44  | 1  | 3  | 3  | 46-0  | 34  | 12-1  | .506 | .428 | .934 | 3  |
|        | Cedar Rapids-A | .143 | 4   | 14   | 1   | 2   | 0  | 0  | 0  | 1   | 0  | 0  | 1  | 1-0   | 2   | 0-0   | .143 | .250 | .393 | 0  |
| 2016   | Cedar Rapids-A | .280 | 56  | 207  | 32  | 58  | 6  | 3  | 4  | 27  | 0  | 5  | 5  | 44-1  | 27  | 5-3   | .396 | .410 | .806 | 1  |
|        | Fort Myers-A   | .318 | 32  | 110  | 17  | 35  | 8  | 1  | 4  | 24  | 0  | 3  | 4  | 10-0  | 17  | 1 - 1 | .518 | .386 | .904 | 0  |
| 2017   | Chattanooga-AA | .292 | 117 | 424  | 74  | 124 | 22 | 3  | 7  | 67  | 3  | 11 | 5  | 76-5  | 71  | 9-2   | .408 | .397 | .805 | 1  |
| 2018   | Chattanooga-AA | .298 | 46  | 171  | 30  | 51  | 2  | 1  | 7  | 27  | 0  | 2  | 2  | 26-1  | 20  | 5-2   | .444 | .393 | .837 | 0  |
|        | Rochester-AAA  | .229 | 74  | 253  | 24  | 58  | 9  | 3  | 4  | 21  | 0  | 0  | 3  | 38-1  | 54  | 5-1   | .336 | .337 | .673 | 3  |
| 2019   | Rochester-AAA  | .246 | 77  | 264  | 47  | 65  | 12 | 1  | 5  | 24  | 2  | 3  | 9  | 56-0  | 48  | 7-2   | .356 | .392 | .748 | 4  |
|        | Minnesota      | .196 | 26  | 56   | 10  | 11  | 2  | 1  | 2  | 5   | 0  | 0  | 2  | 11-0  | 9   | 0-1   | .375 | .348 | .723 | 0  |
|        | Cedar Rapids-A | .133 | 4   | 15   | 1   | 2   | 0  | 0  | 0  | 0   | 0  | 0  | 0  | 3-0   | 5   | 0-0   | .133 | .278 | .411 | 0  |
|        | Pensacola-AA   | .238 | 6   | 21   | 3   | 5   | 3  | 0  | 0  | 3   | 0  | 0  | 0  | 3-0   | 3   | 0-0   | .381 | .333 | .714 | 0  |
| 2020   | Minnesota      | .231 | 16  | 39   | 3   | 9   | 3  | 0  | 0  | 1   | 0  | 0  | 1  | 4-0   | 9   | 1-1   | .308 | .318 | .626 | 1  |
| 2021   | Sacramento-AAA | .244 | 14  | 45   | 12  | 11  | 2  | 0  | 3  | 8   | 0  | 0  | 0  | 14-1  | 13  | 0-1   | .489 | .424 | .913 | 0  |
|        | San Francisco  | .253 | 109 | 336  | 52  | 85  | 17 | 3  | 18 | 56  | 4  | 3  | 5  | 33-1  | 89  | 6-1   | .482 | .326 | .808 | 5  |
| Mino   | r Totals       | .276 | 494 | 1755 | 277 | 483 | 72 | 17 | 43 | 246 | 6  | 27 | 32 | 317-9 | 294 | 44-13 | .409 | .390 | .799 | 12 |
| A.L. T | otals          | .211 | 42  | 95   | 13  | 20  | 5  | 1  | 2  | 6   | 0  | 0  | 3  | 15-0  | 18  | 1-2   | .347 | .336 | .684 | 1  |
| N.L. 1 | Totals         | .253 | 109 | 336  | 52  | 85  | 17 | 3  | 18 | 56  | 4  | 3  | 5  | 33-1  | 89  | 6-1   | .482 | .326 | .808 | 5  |
| M.L.   | Totals         | .244 | 151 | 431  | 65  | 105 | 22 | 4  | 20 | 62  | 4  | 3  | 8  | 48-1  | 107 | 7-3   | .452 | .329 | .781 | 6  |

<sup>\*</sup>Led League

### **CAREER FIELDING RECORD**

| M.L. F | ielding | Position | PCT  | G   | P0  | Α  | E | TC  | DP |  |
|--------|---------|----------|------|-----|-----|----|---|-----|----|--|
|        | Career  | 1st Base | .980 | 36  | 178 | 16 | 4 | 198 | 12 |  |
|        | Career  | Outfield | .986 | 133 | 141 | 5  | 2 | 148 | 1  |  |

### **DIVISION SERIES RECORD**

| Year Club, Opp  | AVG  | G | AB | R | Н | 2B | 3B | HR | RBI | SH | SF | HP | BB-I | SO | SB-CS | SLG  | OBP  | OPS  | Е |
|-----------------|------|---|----|---|---|----|----|----|-----|----|----|----|------|----|-------|------|------|------|---|
| 2021 SF vs. LAD | .100 | 5 | 10 | 1 | 1 | 0  | 0  | 0  | 0   | 0  | 0  | 0  | 1-0  | 4  | 0-0   | .100 | .182 | .282 | 0 |



(C) @jeremywalker12



HEIGHT **POSITION** 

228

WEIGHT **BATS/THROWS** 

SIGNED THROUGH

2022

FULL NAME | JEREMY PRICE WALKER

**DOB | JUNE 12, 1995** 

2022 OPENING DAY AGE 126

BIRTHPLACE | ADVANCE, NC, USA

M.L. SERVICE | 1 YEAR, 39 DAYS

**OPTIONS USED | 0/3** 

HOW OBTAINED | SIGNED TO A MINOR LEAGUE CONTRACT ON MARCH 31, 2021

PITCH REPERTOIRE | TWO-SEAM FB, SLIDER, CHANGEUP



NON-ROSTER INVITE

MLB DEBUT

FIRST MLB WIN

None

FIRST MLB SAVE

FIRST MLB HIT (batting)

None

None

**VINOR LEAGUE ACCOLADES** 

► FSL PITCHER OF THE WEEK (8/26/18 W/FLORIDA)

▶ 2019 SOU MID-SEASON ALL-STAR (MISSISSIPPI)



July 26, 2019 at PHI (w/ATL)

Grew up in Advance, NC, a community 75 miles northeast of Charlotte. The census-designated place is located in eastern Davie County and has a total area of 7.2 square miles.



Played baseball at Calvary Baptist School, where he posted a 7-1 record and 1.59 ERA as a junior. Walker was a standout as a pitcher and shortstop.



Made his MLB debut on July 26, 2019 at Philadelphia, where he threw 1.0-scoreless inning.



A Braves fan growing up, Walker was drafted by Atlanta in the fifth round in 2016. Walker's family made the five-hour trek from North Carolina to Turner Field for a game at least once a year.



Has not pitched in game action in two years. Missed all of 2020 due to recovery from shoulder surgery.

The last game that he pitched competitively in was September 15, 2019 for the Braves at Washington, working 1.2 scoreless innings at Nationals Park.



Saw his strikeout numbers tick up after being used as a reliever in 2019. He struck out 82 in 81.1 innings and walked only 11 in 32 games between Double-A Mississippi and Triple-A Gwinnett. His strikeout-to-walk ratio in 2019 was 7.45 compared to 2.15 (101 strikeouts and 47 walks) in 26 games as a starter in 2018.



Played collegiately at Gardner-Webb in Boiling Springs, NC. In three years with the Runnin' Bulldogs he started 30 games and had a 4.23 ERA.



Is the second Gardner-Webb product to play in the major leagues, joining catcher Blake Lalli.



When he was selected in 2016, he was the first Bulldogs player taken in the draft since 2008 (Adam Bullard by the Braves in the 48th round). He was the highest Gardner-Webb player taken since Zach Ward was taken by the Reds in the 3rd round of the 2005 draft.



Led all Braves minor leaguers with 143.0 innings in 2018, his last season as a full-time starter.



Made six starts for Peoria in the Arizona Fall League following the 2018 regular season.



He and his wife, Caroline, were married last November.



Jeremy and his brother, Jacob, who is a year older, played on the baseball team together in high school and for three years at Gardner-Webb.

### **WALKER CAREER PITCHING**

| Year Club           | W-L   | ERA  | G  | GS | CG-SH | S۷    | IP         | Н      | R   | ER  | HR | НВ | ВВ | S0  | WP | AVG  |
|---------------------|-------|------|----|----|-------|-------|------------|--------|-----|-----|----|----|----|-----|----|------|
| 2016 Danville-R     | 3-3   | 3.18 | 13 | 5  | 0-0   | 0     | 39.2       | 40     | 17  | 14  | 2  | 3  | 8  | 37  | 2  | .252 |
| 2017 Rome-A         | 7-11  | 3.97 | 27 | 27 | 2-1   | 0     | 138.1      | 159    | 76  | 61  | 7  | 8  | 30 | 100 | 12 | .288 |
| 2018 Florida-A      | 5-11  | 4.07 | 25 | 25 | 1-0   | 0     | 135.0      | 148    | 71  | 61  | 10 | 8  | 46 | 95  | 4  | .282 |
| Gwinnett -AAA       | 1-0   | 0.00 | 1  | 1  | 0-0   | 0     | 8.0        | 3      | 0   | 0   | 0  | 0  | 1  | 6   | 0  | .115 |
| 2019 Mississippi-AA | 1-6   | 2.45 | 21 | 1  | 0-0   | 6     | 58.2       | 56     | 23  | 16  | 2  | 1  | 5  | 57  | 0  | .245 |
| Gwinnett -AAA       | 2-1   | 3.97 | 11 | 0  | 0-0   | 1     | 22.2       | 20     | 10  | 10  | 1  | 1  | 6  | 25  | 1  | .233 |
| Atlanta             | 0-0   | 1.93 | 6  | 0  | 0-0   | 0     | 9.1        | 9      | 2   | 2   | 0  | 0  | 4  | 6   | 0  | .265 |
| 2020                |       |      |    |    | - Did | Not F | Pitch: Inj | ured - |     |     |    |    |    |     |    |      |
| 2021                |       |      |    |    | - Did | Not F | Pitch: Inj | ured - |     |     |    |    |    |     |    |      |
| Minor Totals        | 19-32 | 3.62 | 98 | 59 | 3-1   | 7     | 402.1      | 426    | 197 | 162 | 22 | 21 | 96 | 320 | 19 | .270 |
| M.L. Totals         | 0-0   | 1.93 | 6  | 0  | 0-0   | 0     | 9.1        | 9      | 2   | 2   | 0  | 0  | 4  | 6   | 0  | .265 |

### **WALKER'S M.L. BATTING**

| M.L. Batting | AVG  | G | AB | R | Н | 2B | 3B | HR | RBI | SH | SF | HP | BB-I | S0 | SB-CS | SLG  | OBP  | OPS  | Е |
|--------------|------|---|----|---|---|----|----|----|-----|----|----|----|------|----|-------|------|------|------|---|
| Career       | .000 | 6 | 1  | 0 | 0 | 0  | 0  | 0  | 0   | 0  | 0  | 0  | 0-0  | 0  | 0-0   | .000 | .000 | .000 | 0 |

LAST HOME RUN: None

### **CAREER FIELDING RECORD**

| M.L. Fie | lding  | Position | PCT   | G | PO | Α | E | TC | DP |  |
|----------|--------|----------|-------|---|----|---|---|----|----|--|
|          | Career | Pitcher  | 1.000 | 6 | 0  | 1 | 0 | 1  | 0  |  |

### **CAREER TRANSACTIONS**



Selected by Atlanta in the fifth round of the 2016 First-Year Player Draft, signed by Braves scout Billy Best.



Signed by San Francisco to a minor league contract on March 31, 2021.



Placed on the 60-day injured list from June 26-October 30, 2020 (right shoulder impingement).



**BATS/THROWS** 

SIGNED THROUGH

R/R

2022

2022 OPENING DAY AGE 125

**OPTIONS USED 11/3** 

HOW OBTAINED I SELECTED BY THE GIANTS IN THE 4TH ROUND OF THE 2014 DRAFT

PITCH REPERTOIRE | 4-SEAM FB, SLIDER, CHANGEUP, CUTTER, SINKER

# Orange october

Fired 7.2 scoreless innings with no walks and 10 strikeouts in his playoff debut, Game 1 of the 2021 NLDS vs. Los Angeles-NL. In doing so, Webb became the fourth Giants pitcher all-time to strike out at least 10 batters in his postseason debut. Overall, Webb was the 11th Giants pitcher to strike out 10 or more batters in a postseason game.

> Furthermore, he became just the second pitcher in MLB history with 7+ scoreless innings, 10+ strikeouts and no walks in his postseason debut. The only other pitcher to do that was Jake Arrieta in the 2015 Wild Card Game.

# YOUNG'N (HOLLA BACK)

Became the youngest Giant to start a winner-take-all postseason game at 24 years, 330 days old when he started Game 5 of the 2021 NLDS.

final 20 starts of the 2021 regular season, second-best in the Majors behind LAD's Walker Buehler

Number of consecutive starts Webb went without taking a loss from May 11, 2021 to the end of the regular season, tying an SF-era record (also Jack Sanford in 1962).

## THE THIRTEENTH FLOOR

Was 6-0 with a 1.96 ERA in 13 games (12 starts) at home in 2021. As a team, the Giants were a perfect 13-0 in those games. If you include the postseason, the Giants went 14-1 in Webb's 15 games (14 starts) at home.

Webb was committed to play collegiately at Cal Poly before signing with the Giants after being drafted in 2014.



### **CAREER MILESTONES**

### MLB DEBUT

August 17, 2019 at ARI

### FIRST MLB HIT (AS A BATTER)

September 28, 2019 vs. LAD

### FIRST MLB WIN

October 3, 2021 vs. SD

**RUNS ALLOWED** 

8, 9/5/19 at STL

5, 8/16/20 vs. OAK

2, 8/25/19 at OAK

17.0, 8/6-8/17/21

HOME RUNS ALLOWED

SCORELESS INNINGS STREAK

WALKS

### CAREER HIGHS AND STREAKS ◀

### **INNINGS PITCHED (STARTER)**

7.1, 8/17/21 vs. NYM

### INNINGS PITCHED (RELIEVER)

5.1, 9/23/20 vs. COL

### MOST STRIKEOUTS

10 (2x), last: 9/2/21 vs. MIL

### HITS ALLOWED

9, 9/7/21 at COL

CAREER TRANSACTIONS <



Selected by San Francisco in the fourth round of the 2014 First-Year Player Draft; signed by Keith Snider.



Placed on the restricted list from May 1-July 28, 2019 (80-game suspension).



Placed on the injured list from April 18-20, 2021 (medical reasons).

August 17, 2019 at ARI

### FIRST MLB HOMER (AS A BATTER)

### 10+ STRIKEOUT GAMES

2, last: 9/2/21 vs. MIL (10)

### WINNING STREAK

FIRST MLB SAVE

None

10 games, 5/11/21-present

### LOSING STREAK

2 games (4x), last: 4/30-5/5/21



Placed on the 10-day injured list from May 20 (retro to May 18)-May 29, 2021 (right shoulder strain).



Placed on the 10-day injured list from June 3 (retro to May 31) - July 9 (right shoulder strain).





Grew up going to both A's and Giants games but mostly A's because his father was a fan. Logan's favorite A's: Tim Hudson, Bobby Crosby and Stephen Vogt (who would catch him in his major league debut with the Giants).



Threw for 3,767 yards with 47 touchdowns and 18 interceptions in his football career at Rocklin (CA) High School. Was the starting quarterback his junior and senior seasons.



Married Sharidan Morales on December 5, 2021 in Sacramento, CA.



He is considered legally blind because of astigmatism, which causes blurred vision. Diagnosed in 3rd or 4th grade when he was having a hard time seeing the ball. Wore glasses until age 11 or 12, which made football difficult, then switched to contacts. He still usually wears glasses when he's not playing ball but only at night.



Underwent Tommy John surgery in June of 2016 and returned a season later in 2017.



His dad Erik played one season on the Serra High baseball team in San Mateo with Barry Bonds.



After having a breakout season in 2021, he was commonly referred to as "Baby Ace".

### **2019 SEASON**

2019 was a roller-coaster ride. It began with an 80-game suspension for PEDs while playing for Double-A Richmond. When he returned, he made stops at every level from Arizona rookie to Low A, Double A, a single start in Triple A, then his Major League debut on August 17 in Phoenix. He became the youngest Giants pitcher to make his debut as a starter since then 20-year-old Madison Bumgarner in September 2009.

### MESS WITH THE BULL AND...

He drinks three Red Bulls before every start. One right before he gets to the field, one before he starts stretching with the trainer, and then one as he finishes his warmup pitches in the bullpen.



Roots for the Sacramento Kings and Oakland Raiders.

### **QUITE A RUN**

Has held opponents to two runs or fewer in 14 consecutive outings between May 11-September 2, 2021. In doing so, he became the first Giant in over a century to boast such a streak since Ferdie Schupp went 16 consecutive starts allowing two runs or fewer between 1916-1917. Only 12 other players in the modern era (since 1901) had a streak of at least 14 such games. See chart below for the full list since 1901

| Player               | Games | Date      | Player             | Games | Date                 |
|----------------------|-------|-----------|--------------------|-------|----------------------|
| Zack Greinke, LAD    | 21    | 2013-2014 | Logan Webb, SF     | 14    | May 11-Sept. 2, 2021 |
| Ryne Stanek, TB      | 19    | 2019      | Wilmer Font, TOR   | 14    | 2019                 |
| Hyun Jin Ryu, LAD    | 17    | 2018-2019 | Diego Castillo, TB | 14    | 2018-2019            |
| Felix Hernandez, SEA | Δ 17  | 2014      | Ryne Stanek, TB    | 14    | 2018                 |
| Ferdie Schupp, NYG   | 16    | 1916-1917 | Greg Maddux, CHC   | 14    | 1993-1994            |
| Mat Latos, SD        | 15    | 2010      | Mike Scott, HOU    | 14    | 1986                 |
| Al Benton, DET       | 15    | 1945      |                    |       |                      |



Clubbed his first career homer on the final day of the 2021 regular season, October 3, against the San Diego Padres off Nabil Crismatt. Webb earned the win that day as the Giants clinched the NL West Division title.



According to KCRA news in Sacramento, many fans and friends of Webb packed into CJ's Pizza Bar & Grill in Rocklin to watch Webb start Game 1 of the 2021 NLDS. The eatery is said to hold a special place in the hearts of Webb and his family.



Webb told *The Athletic* that the day after the 2021 regular season finale he drove back to Rocklin, put on a Maxx Crosby jersey and invited some of his friends over to watch Monday Night Football. His friends tried to talk to him about his upcoming playoff starts but all he wanted to talk about was a high school football game they all played when Webb was the quarterback.

## HANG 10

Webb turned in a 10-game winning streak from May 11, 2021 through the end of the season. The last Giant to win 10 consecutive decisions was Johnny Cueto, who did so from April 26-July 6, 2016.



Webb's favorite snack food are Cheez It crackers.

### 2021 SEASON

- Wrapped up his third Major League season going 11-3 with a 3.03 ERA (50er, 148.1ip) in 27 games (26 starts) for SF.
- The Giants went 22-5 in his regular season starts, going 13-0 at home and 9-5 on the road.
- Went 11-0 with a 2.20 ERA (31er, 131.0ip) and a .213 opposing average over his last 22 starts (including the postseason)...he struck out 142 batters (9.76 SO/9) and held opponents to six homers (0.41 HR/9ip) in that stretch...his 2.40 ERA after May 11 was second-lowest in MLB (min. 20as).
- The stretch also marked 22 consecutive starts without a losing decision, something no Giants pitcher can claim since Carl Hubbell did so from 1936-37.
- Webb went 6-0 with a 1.96 ERA (16er, 73.1ip) in 13 games at Oracle Park...his 1.96 ERA at home was third-lowest in the Majors (min. 65.0ip), trailing PHI's Ranger Suarez (1.51) and LAA's Shohei Ohtani (1.95).
- SF won each of his 12 home starts, the most consecutive team wins in a Giant player's home starts to begin a season since Billy Pierce also led the Giants to win 12 straight in 1962...the stretch also matches the second-longest such stretch in Giants history, trailing only Larry Benton's 14 consecutive home starts without a Giants loss in 1928...the last team to have gone undefeated at home when a player starts was Zack Greinke's Brewers in 2011 (Stats, LLC).
- Allowed nine homers over 148.1 innings, third-fewest in the Majors (min. 110ip)...his 0.55 HR/9ip average was third-best in MLB (min. 110ip), trailing MIL's Corbin Burnes (0.38) and MIA's Trevor Rogers (0.41).

- Had a 62.2% groundball rate, second-best in MLB (min. 110ip)...he also struck out batters out at a solid 26.5% rate.
- Was placed in the IL on June 3 with a right shoulder strain and missed 34 games, returning on July 9...also missed 10 games from May 18-28 with the same injury after feeling soreness following his start on May 17 at Cincinnati.

### **POSTSEASON**

- Made his first career postseason start in Game 1 of the NLDS...earned his first postseason win after throwing 7.2-scoreless innings with just five hits and 10 strikeouts.
- Became the 10th-youngest player to start a postseason game for the Giants in the SF-era and youngest since Madison Bumgarner's World Series appearance in 2012 at 23 years and 85 days old.
- Was just the fourth Giant to strike out at least 10 batters in his first career postseason game, joining Jonathan Sanchez, Tim Lincecum and Carl Hubbell...he was also the first Major Leaguer to strike out 10 or more hitters in their postseason debut since Jacob deGrom struck out 13 in Game 1 of the 2015 NLDS...only 16 players in MLB history have had more than 10 strikeouts in their postseason debut.
- At 24 years, 330 days old, Webb became the youngest pitcher in Giants history to start a winner-take-all postseason game when he started Game 5 of the NLDS on Oct. 14...he limited LA to one run on four hits in 7.0 innings with seven strikeouts.

### WEBB CAREER PITCHING

| Year Club           | W-L   | ERA  | G  | GS | CG-SH | S۷ | IP    | Н   | R   | ER  | HR | НВ | ВВ  | S0  | WP | AVG  |
|---------------------|-------|------|----|----|-------|----|-------|-----|-----|-----|----|----|-----|-----|----|------|
| 2014 AZL Giants-R   | 0-0   | 2.25 | 3  | 1  | 0-0   | 0  | 4.0   | 3   | 2   | 1   | 0  | 0  | 3   | 5   | 0  | .200 |
| 2015 Salem-Keizer-R | 3-6   | 4.92 | 14 | 14 | 0-0   | 0  | 60.1  | 76  | 36  | 33  | 2  | 2  | 16  | 40  | 6  | .315 |
| 2016 Augusta-A      | 2-3   | 6.21 | 9  | 9  | 0-0   | 0  | 42.0  | 54  | 31  | 29  | 7  | 1  | 12  | 30  | 4  | .303 |
| 2017 Salem-Keizer-R | 2-0   | 2.89 | 15 | 0  | 0-0   | 0  | 28.0  | 26  | 10  | 9   | 1  | 1  | 7   | 31  | 7  | .241 |
| 2018 San Jose-A     | 1-3   | 1.82 | 21 | 20 | 0-0   | 0  | 74.0  | 54  | 23  | 15  | 2  | 0  | 36  | 74  | 9  | .207 |
| Richmond-AA         | 1-2   | 3.82 | 6  | 6  | 0-0   | 0  | 30.2  | 30  | 16  | 13  | 4  | 1  | 11  | 26  | 1  | .254 |
| 2019 Richmond-AA    | 1-4   | 2.18 | 8  | 7  | 0-0   | 0  | 41.1  | 41  | 21  | 10  | 2  | 0  | 12  | 47  | 1  | .246 |
| AZL Giants OrR      | 0-0   | 1.80 | 1  | 1  | 0-0   | 0  | 5.0   | 6   | 1   | 1   | 0  | 0  | 0   | 6   | 0  | .333 |
| Augusta-A           | 1-0   | 0.90 | 2  | 1  | 0-0   | 0  | 10.0  | 4   | 1   | 1   | 0  | 1  | 3   | 9   | 1  | .125 |
| Sacramento-AAA      | 0-0   | 1.29 | 1  | 1  | 0-0   | 0  | 7.0   | 7   | 1   | 1   | 0  | 1  | 0   | 7   | 0  | .269 |
| San Francisco       | 2-3   | 5.22 | 8  | 8  | 0-0   | 0  | 39.2  | 44  | 25  | 23  | 5  | 1  | 14  | 37  | 4  | .278 |
| 2020 San Francisco  | 3-4   | 5.47 | 13 | 11 | 0-0   | 0  | 54.1  | 61  | 38  | 33  | 4  | 7  | 24  | 46  | 3  | .288 |
| 2021 San Francisco  | 11-3  | 3.03 | 27 | 26 | 0-0   | 0  | 148.1 | 128 | 53  | 50  | 9  | 8  | 36  | 158 | 2  | .234 |
| Sacramento-AAA      | 0-0   | 4.50 | 1  | 1  | 0-0   | 0  | 2.0   | 1   | 1   | 1   | 0  | 0  | 1   | 1   | 0  | .167 |
| Minor Totals        | 11-18 | 3.37 | 81 | 61 | 0-0   | 0  | 304.1 | 302 | 143 | 114 | 18 | 7  | 101 | 276 | 29 | .258 |
| M.L. Totals         | 16-10 | 3.94 | 48 | 45 | 0-0   | 0  | 242.1 | 233 | 116 | 106 | 18 | 16 | 74  | 241 | 9  | .254 |

### WEBB'S M.L. BATTING

| M.L. Batting | AVG  | G  | AB | R | Н | 2B | 3B | HR | RBI | SH | SF | HP | BB-I | S0 | SB-CS | SLG  | OBP  | OPS  | Ε |
|--------------|------|----|----|---|---|----|----|----|-----|----|----|----|------|----|-------|------|------|------|---|
| Career       | .127 | 48 | 55 | 7 | 7 | 2  | 1  | 1  | 7   | 6  | 0  | 0  | 3-0  | 23 | 0-0   | .255 | .172 | .427 | 0 |

LAST HOME RUN: October 3, 2021 vs. San Diego (off N. Crismatt)

### **CAREER FIELDING RECORD**

| M.L. Fielding |        | Position | PCT   | G  | PO | Α  | E | TC | DP |  |
|---------------|--------|----------|-------|----|----|----|---|----|----|--|
|               | Career | Pitcher  | 1.000 | 48 | 18 | 32 | 0 | 50 | 3  |  |

### **DIVISION SERIES RECORD**

| Year Club, Opp  | W-L | ERA  | G | GS | CG-SH | sv | IP   | Н | R | ER | HR | НВ | BB | S0 | WP | AVG  |
|-----------------|-----|------|---|----|-------|----|------|---|---|----|----|----|----|----|----|------|
| 2021 SF vs. LAD | 1-0 | 0.61 | 2 | 2  | 0-0   | 0  | 14.2 | 9 | 1 | 1  | 0  | 0  | 1  | 17 | 0  | .173 |



@twillvflash

(iii) None **POSITION** 

HEIGHT

WEIGHT

**BATS/THROWS** 

SIGNED THROUGH

185

2022

NON-ROSTER INVITE

FULL NAME | TAYLOR GRANT WILLIAMS

**DOB** | JULY 21, 1991

2022 OPENING DAY AGE | 30

BIRTHPLACE | VANCOUVER, WA, USA

M.L. SERVICE | 3 YEARS, 34 DAYS **OPTIONS USED 14/4** 

HOW OBTAINED | SIGNED TO A MINOR LEAGUE CONTRACT ON MARCH 20, 2022

PITCH REPERTOIRE | SLIDER, FOUR-SEAM FB, SINKER



Born in Vancouver, WA, which is across the Columbia River that separates it from Portland, OR. The city was originally established in 1825 around Fort Vancouver, a fur trading outpost.



Was originally drafted by the Milwaukee Brewers in the fourth round of the 2013 draft out of Kent State University.



Right-handed reliever has appeared in 97 games, all out of the bullpen, since making his Major League debut in 2017. He owns a 9.6 strikeouts per 9.0 innings ratio for his career, having whiffed 105 batters in 98.2 innings.

## *2018 SFASON*

Made the bulk of his 97 Major League appearances in 2018 with Milwaukee when he appeared in 56 games. He also set career bests in innings pitched (53.0) and strikeouts (57).

## 2019-2021 SEASONS

Has only appeared in 36 games at the Majors from 2019-2021. He missed much of the 2021 season while on the 60-day IL with right knee inflammation.



Williams missed the entire 2016 season after undergoing Tommy John surgery on August 11, 2015. The surgery was performed by Dr. William Raasch.



Graduated from Camas High School in Camas, WA. The school's mascot is a Mean Machine and their team name is the Papermakers. Williams also played tennis while in high school.

Spent his freshman year at Washington State before transferring to Mt. Hood Community College as a sophomore. There he played baseball and also lettered in tennis before transferring to Kent State.



Williams transferred to Kent State as a junior for the 2012-2013 season where he posted a  $2.47\,\text{ERA}$ with a 10-1 record in 15 start for the Golden Flashes. He led the conference in strikeouts (110), which were fourth-most in a single-season in team history at the time.



Williams and his wife, Ariana make their offseason home in Phoenix, AZ.



Among the things listed in his collegiate bio at Kent State, Williams said that spiders creep

## **2021 SEASON**

- · Opened the year wtih San Diego in the bullpen and posted a 1.69 ERA (1er, 5.1ip) in five appearances in April before landing on the injured list with right knee inflammation.
- Was on the IL from April 14-September 1 with the right knee inflammation.
- Was then designated for assignment on September 3 and subsequently claimed by Miami on September 6.
- Made six appearances for Miami and posted a 7.11 ERA before being designated for assignment on September



#### **CAREER MILESTONES**

#### MLB DEBUT

September 6, 2017 at CIN (w/MIL)

#### FIRST MLB HIT (AS A BATTER)

July 2, 2018 vs. MIN (w/MIL)

#### FIRST MLB WIN

September 25, 2018 at STL (w/MIL)

#### FIRST MLB SAVE

July 26, 2020 at HOU (w/SEA)

#### **CAREER HIGHS AND STREAKS**

#### INNINGS PITCHED (STARTER)

None

#### INNINGS PITCHED (RELIEVER)

4.0, 5/4/19 vs. NYM (w/MIL)

#### MOST STRIKEOUTS

3 (9x), last: 8/19/20 vs. LAD (w/SEA)

#### HITS ALLOWED

6, 6/4/19 vs. MIA (w/MIL)

## RUNS ALLOWED

8, 6/4/19 vs. MIA (w/MIL)

#### WALKS

3, 4/15/18 at NYM (w/MIL)

#### HOME RUNS ALLOWED

1 (9x), 9/7/21 vs. NYM (w/MIA)

#### SCORELESS INNINGS STREAK

10.1, 5/23-6/12/18

#### 10+ STRIKEOUT GAMES

None

#### **COMPLETE GAMES**

None

#### WINNING STREAK

1 game (3x), last: 8/30/20 (w/SEA)

#### LOSING STREAK

3 games, 5/15-7/20/18 (w/MIL)

#### **CAREER TRANSACTIONS 4**



Selected by Milwaukee in the fourth round of the 2013 First-Year Player Draft; signed by Brewers scout Mike Farrell.



Placed on the 10-day injured list from August 4-14, 2018 (right elbow soreness).



Claimed off waivers by Seattle from Milwaukee on February 21, 2020.



Welcomed by San Diego from Seattle on August 31, 2020. A PTBNL (RHP Matt Brash) later joined the Mariners.



Placed on the 10-day injured list on April 14, 2021 (right knee inflammation)...transferred to the 60-day IL on June 5, 2021...activated on September 1, 2021.



Claimed off waivers by Miami from San Diego on September 6, 2021.



Signed by San Francisco as a minor league free agent on March 20, 2022.

## WILLIAMS CAREER PITCHING Year Club W-L ERA G GS CG-SH SV IP H R ER HR HB BB SO WP AVG

| Year Club              | W-L  | ERA  | G   | GS | CG-SH | S۷    | ΙP         | Н      | R   | ER  | HR | HB | BB | S0  | WP | AVG  |
|------------------------|------|------|-----|----|-------|-------|------------|--------|-----|-----|----|----|----|-----|----|------|
| 2013 Helena-R          | 3-1  | 4.25 | 12  | 6  | 0-0   | 0     | 42.1       | 42     | 22  | 20  | 5  | 2  | 17 | 42  | 9  | .258 |
| 2014 Wisconsin-A       | 8-1  | 2.36 | 22  | 12 | 1-0   | 4     | 107.0      | 78     | 34  | 28  | 4  | 6  | 23 | 112 | 8  | .201 |
| 2014 Brevard CoA       | 1-2  | 4.26 | 5   | 5  | 1-0   | 0     | 25.1       | 29     | 14  | 12  | 4  | 1  | 5  | 25  | 2  | .290 |
| 2015                   |      |      |     |    |       |       | Play: Inju |        |     |     |    |    |    |     |    |      |
| 2016                   |      |      |     |    | - Did | Not I | Play: Inju | ured - |     |     |    |    |    |     |    |      |
| 2017 Biloxi-AA         | 0-2  | 3.09 | 22  | 14 | 0-0   | 0     | 46.2       | 42     | 22  | 16  | 2  | 1  | 21 | 57  | 7  | .243 |
| Milwaukee              | 0-0  | 1.93 | 5   | 0  | 0-0   | 0     | 4.2        | 4      | 1   | 1   | 0  | 0  | 2  | 4   | 0  | .222 |
| 2018 Colo. Springs-AAA | 0-0  | 4.50 | 2   | 0  | 0-0   | 1     | 2.0        | 2      | 1   | 1   | 0  | 0  | 1  | 2   | 0  | .250 |
| Milwaukee              | 1-3  | 4.25 | 56  | 0  | 0-0   | 0     | 53.0       | 53     | 28  | 25  | 6  | 1  | 25 | 57  | 4  | .260 |
| 2019 Milwaukee         | 1-1  | 9.82 | 10  | 0  | 0-0   | 0     | 14.2       | 22     | 17  | 16  | 1  | 2  | 7  | 15  | 1  | .344 |
| San Antonio-AAA        | 3-3  | 2.83 | 46  | 0  | 0-0   | 6     | 54.0       | 40     | 24  | 17  | 8  | 4  | 21 | 57  | 2  | .204 |
| 2020 Seattle           | 1-1  | 5.93 | 14  | 0  | 0-0   | 6     | 13.2       | 12     | 9   | 9   | 1  | 3  | 7  | 19  | 6  | .231 |
| San Diego              | 0-0  | 9.00 | 1   | 0  | 0-0   | 0     | 1.0        | 2      | 1   | 1   | 0  | 0  | 0  | 1   | 0  | .400 |
| 2021 San Diego         | 0-0  | 1.69 | 5   | 0  | 0-0   | 0     | 5.1        | 3      | 1   | 1   | 0  | 2  | 3  | 6   | 0  | .167 |
| El Paso-AAA            | 2-0  | 6.75 | 9   | 0  | 0-0   | 0     | 13.1       | 12     | 10  | 10  | 5  | 3  | 8  | 16  | 0  | .245 |
| Miami                  | 0-0  | 7.11 | 6   | 0  | 0-0   | 0     | 6.1        | 9      | 6   | 5   | 1  | 0  | 5  | 3   | 2  | .346 |
| Minor Totals           | 17-9 | 3.22 | 118 | 37 | 2-0   | 11    | 290.2      | 245    | 127 | 104 | 28 | 17 | 96 | 311 | 28 | .227 |
| A.L. Totals            | 1-1  | 5.93 | 14  | 0  | 0-0   | 6     | 13.2       | 12     | 9   | 9   | 1  | 3  | 7  | 19  | 6  | .231 |
| N.L. Totals            | 2-4  | 5.19 | 83  | 0  | 0-0   | 0     | 85.0       | 93     | 54  | 49  | 8  | 5  | 42 | 86  | 7  | .278 |
| M.L. Totals            | 3-5  | 5.29 | 97  | 0  | 0-0   | 6     | 98.2       | 105    | 63  | 58  | 9  | 8  | 49 | 105 | 13 | .271 |

#### **WILLIAMS' M.L. BATTING**

| M.L. Batting | AVG  | G  | AB | R | Н | 2B | 3B | HR | RBI | SH | SF | HP | BB-I | S0 | SB-CS | SLG  | OBP  | OPS  | Ε |
|--------------|------|----|----|---|---|----|----|----|-----|----|----|----|------|----|-------|------|------|------|---|
| Career       | .200 | 97 | 5  | 0 | 1 | 0  | 0  | 0  | 0   | 0  | 0  | 0  | 0-0  | 4  | 0-0   | .200 | .200 | .400 | 0 |

LAST HOME RUN: None

#### **CAREER FIELDING RECORD**

| M.L. Fi | elding | Position | PCT   | G  | PO | Α  | E | TC | DP |  |
|---------|--------|----------|-------|----|----|----|---|----|----|--|
|         | Career | Pitcher  | 1.000 | 97 | 10 | 10 | 0 | 20 | 1  |  |



*ALEXWOOD #57* 

@awood45

HEIGHT

WEIGHT

214

BATS/THROWS SIGNED THROUGH

R/L

2023

FULL NAME | ROBERT ALEXANDER WOOD

2022 OPENING DAY AGE | 31

BIRTHPLACE | CHARLOTTE, NC, USA

M.L. SERVICE | 8 YEARS, 123 DAYS

OPTIONS USED | 0/3

HOW OBTAINED | SIGNED TO A TWO-YEAR CONTRACT ON DECEMBER 1, 2021

PITCH REPERTOIRE | FOUR SEAM FB, CHANGEUP, CURVE, SINKER





Grew up in Charlotte, NC. Among Charlotte's many notable attractions, some of the most popular include the Carolina Panthers, the Charlotte



Hornets, the NASCAR All-Star Race, the Wells Fargo Championship and the NASCAR Hall of Fame. The popular Chicken n' Biscuits fast food restaurant Bojangles was also founded in Charlotte in 1977.

## CAN I EXTEND MY STAY?

Signed a two-year contract with the Giants on December 1. 2021 that keeps him in San Francisco through 2023. Initially signed with the Giants on a one-year deal on January 14, 2021.

**12-1** 

The Giants record as a team in games that Wood started following a team loss the game before last season.

138.2

The number of innings that Wood pitched during the regular season in 2021 (plus 4.2 more in the postseason). In 2020, Wood only worked 12.2 regular season innings (6.2 postseason innings) with LA. In 2019, Wood only threw 35.2 innings due to injury.

Wood's strikeout total last season, the second-best mark of his career behind a career-best 170 punchouts in 2014 with Atlanta. Wood's 9.9 strikeouts per 9.0 innings rate in 2021 was the best of his career over a full season.

3.30

Has a career 3.30 strikeout-to-walk ratio, striking out 935 against 283 walks in 990.1 inninas.

In nine seasons he is 58-46 with a 3.54 ERA in 164 starts while going 5-2 with a 2.81 ERA in 50 relief appearances.

**JACK OF ALL TRADES** 

SFGIANTS.COM





#### CAREER MILESTONES 4

#### MLB DEBUT

May 30, 2013 vs. TOR (w/ATL)

#### FIRST MLB HIT (AS A BATTER)

July 11, 2014 at CHC (w/ATL)

#### CAREER HIGHS AND STREAKS ◀

#### **INNINGS PITCHED (STARTER)**

8.0 (7x), last: 3/30/18 vs. SF (w/LAD)

#### **INNINGS PITCHED (RELIEVER)**

3.2, 7/12/13 vs. CIN (w/ATL)

#### MOST STRIKEOUTS

13. 5/21/16 at SD (w/LAD)

#### HITS ALLOWED

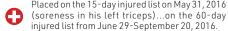
12, 7/25/14 vs. SD (w/ATL)

#### **CAREER TRANSACTIONS**



Selected by Atlanta in the second round of the 2012 First-Year Player Draft; signed by Braves scout Brian Bridges.

Welcomed by Los Angeles-NL from Atlanta as part of a three team trade on July 30, 2015 along with RHP Bronson Arroyo, LHP Luis Avilán, RHP Jim Johnson and IF Jose Peraza. The Dodgers sent RHP Zach Bird, IF Héctor Olivera and LHP Paco Rodriguez to Atlanta. The Dodgers sent RHP Victor Araujo, RHP Kevin Guzman and RHP Jeff Brigham to Miami. The Marlins sent RHP Mat Latos and OF Michael Morse to Los Angeles-NL. Miami sent 2016 Competitive Balance Round A Pick to Atlanta.



- Placed on the 10-day injured list from May 29-June 10, 2017 (left SC joint inflammation).
- Placed on the 10-day injured list from August 22-September 3, 2017 (left SC joint inflammation).
- Placed on the 10-day injured list from August 4-14, 2018 (left adductor tendonitis).

## FIRST MLB WIN

**RUNS ALLOWED** 

July 30, 2013 vs. COL (w/ATL)

9, 7/21/17 vs. ATL (w/LAD)

5, 4/10/17 at CHC (w/LAD)

27.1, 5/2-6/10/17 (w/LAD)

3 (5x), last: 5/27/21 at LAD (w/SF) SCORELESS INNINGS STREAK

**HOME RUNS ALLOWED** 

#### FIRST MLB SAVE

None

#### 10+ STRIKEOUT GAMES

7, last: 7/5/17 vs. ARI (w/LAD) (10)

#### **COMPLETE GAMES**

1, 4/17/14 at PHI (8.0ip) (w/ATL)

#### WINNING STREAK

11 games, 4/15-7/15/17

#### LOSING STREAK

4 games (3x), last: 8/13/19-7/25/20



Welcomed by Cincinnati from Los Angeles-NL with RHP Kyle Farmer, OF Matt Kemp, OF Yasiel Puig and cash on December 21, 2018. IF Jeter Downs, RHP Josiah Gray and RHP Homer Bailey joined the Dodgers in return.



Placed on the 60-day injured list from March 28-July 28, 2019 (back).



Signed by Los Angeles-NL on January 15, 2020 to a one-year Major League contract.



Placed on the 10-day injured list from July 28-September 1, 2020 (left shoulder inflammation). Signed by San Francisco to a Major League contract on January 14, 2021.



Placed on the 10-day injured list from April 1-18, 2021 (spinal ablation procedure).



30-September 18, 2021 (COVID-19 positive test). Signed by San Francisco to a two-year Major League contract through the 2023 season on December 1, 2021...

Placed on the 10-day injured list from August



Finished ninth in the NL Cy Young voting in 2017.



Named the NL Pitcher of the Month for May 2017 after going 5-0 with a 1.27 ERA (4er, 28.1ip) in his five May starts, ending the month with a run of 25.1 scoreless innings.

#### MR. PERFECT

Started the 2017 season 11-0 (April 15-July 15), becoming just the 19th pitcher since 1913 to start a season 11-0 or better and the first since Stephen Strasburg in 2016 (13-0).

## IN THE POSTSEASON

Has appeared in the postseason seventimes: 2013 with Atlanta, 2015, 2016, 2017, 2018, 2020 with the Dodgers and 2021 with the Giants.

Had a no-hit bid through 5.2 innings against the Astros in Game 4 of the World Series in 2018, which marked the longest no-hit bid in World Series history by a Dodger pitcher.

Has made three career postseason starts and his teams are 2-1 in those games. He has appeared in 18 postseason games as a reliever, posting a 3.57 ERA (9er, 22.2ip).



Underwent Tommy John surgery following his senior season of high school at Ardrey Kell in Charlotte, NC. He missed his freshman season at Georgia recovering.



In 2016, he missed 98 games after being placed on the disabled list from May 31-Sept. 19 with left elbow impingement that led to arthroscopic surgery on July 20.



Attended the University of Georgia where he was named second team All-SEC in 2012 after going 7-3 with a 2.73 ERA in 16 games (15 starts). The 2.73 ERA was the best by a Bulldog starter since 1989.



Was originally signed by Braves scout Brian Bridges. Bridges is now one of the Giants National Cross Checkers under Senior Director of Amateur Scouting Michael Holmes.



He and his wife, Suzanna, make their offseason home in Georgia.



When he was a freshman at Georgia, he lived a few doors down from future NFL wide receiver AJ Green.



Describes himself as a superstitious person but has gotten better in recent years. However, he has never, ever intentionally stepped on the foul lines on a baseball diamond.

#### **2021 SEASON**

- Signed a one-year deal with San Francisco on January 14, 2021 and went 10-4 with a 3.83 ERA (59er, 138.2ip) in 26 starts In his first year as a Giant...SF was 19-7 in Wood's 26 starts.
- His 26 starts and 138.1 innings pitched were his most since he made 27 starts and worked 151.2 innings a member of the Dodgers in 2018.
- Reached the double-digit win threshold for the fourth time in his career and for the first time since 2017 when he recorded a career-best 16 victories with LAD.
- His 138.2 innings were a significant jump from 2020 where he threw 12.2 regular-season innings and 6.2 more in the postseason...in 2019 with Cincinnati, Wood was limited to 35.2 innings due to injury.
- Tallied 152 strikeouts, the second-highest total of his career behind his 170 strikeouts in 2014, his second full Major League season...Wood averaged 9.9 K/9ip, the highest rate of his career over a full season...91 of those 152 strikeouts (59.9%) came in at-bats that ended with his slider...Additionally, Wood's 26% strikeout rate and his 27.6% swing and miss rate were the highest of his career over full seasons.
- When Wood took the mound following a Giants loss the game prior, the Giants were 12-1...the only game that Wood started for SF following a loss that the team did not come away with a victory in was August 20 at Oakland after losing to the Mets two days prior in San Francisco.
- Turned in a 1.183 WHIP, his lowest since a careerlow 1.057 WHIP in 2017...overall it's the third-lowest WHIP of his career behind 2017 and 2014 (1.142).

- Was 5-1 with a 1.93 ERA (9er, 42.0ip) with 42 strikeouts in his first seven starts of the season...he pitched at least 5.0 innings and allowed two or fewer runs in each of those seven starts, the longest such stretch of his career.
- Ended the season on a high note, posting a 2.40 ERA (8er, 30.0ip) with 37 strikeouts, five walks and a .230 opponent's BAA over his final six outings from August 15 through the end of the regular season around his time on the IL...the Giants went 5-1 in his final six starts of the campaign.
- In his last eight home starts, Wood was 3-0 with a 2.84 ERA (14er, 44.1ip) with 46 strikeouts while holding opposing hitters to a .195 BAA...the Giants were 8-0 in those starts and did not lose a Wood start at home after June 19 vs. Philadelphia...overall, Wood was 7-2 with a 3.58 ERA (33er, 83.0ip) in 15 starts at home.
- Opened the season on SF's İnjured List after having a spinal ablation procedure on March 16 in Scottsdale by Dr. Allan Rowley to alleviate nerve issues in his lower back.

#### **POSTSEASON**

 Made his third career postseason start and first since 2017 with the Dodgers in Game 3 of the NLDS on October 11 at Dodger Stadium...he logged 4.2 innings and allowed just two hits and two walks in SF's 1-0 victory.

#### **WOOD CAREER PITCHING**

| Year Club           | W-L   | ERA  | G   | GS  | CG-SH | sv | IP    | Н   | R   | ER  | HR | НВ | ВВ  | S0  | WP | AVG  |
|---------------------|-------|------|-----|-----|-------|----|-------|-----|-----|-----|----|----|-----|-----|----|------|
| 2012 Rome-A         | 4-3   | 2.22 | 13  | 13  | 0-0   | 0  | 52.2  | 39  | 18  | 13  | 1  | 2  | 14  | 52  | 1  | .206 |
| 2013 Mississippi-AA | 4-2   | 1.26 | 10  | 10  | 0-0   | 0  | 57.0  | 41  | 10  | 8   | 1  | 1  | 15  | 57  | 1  | .195 |
| Atlanta             | 3-3   | 3.13 | 31  | 11  | 0-0   | 0  | 77.2  | 76  | 29  | 27  | 3  | 1  | 27  | 77  | 4  | .263 |
| Gwinnett-AAA        | 1-0   | 1.80 | 1   | 1   | 0-0   | 0  | 5.0   | 3   | 1   | 1   | 0  | 2  | 2   | 5   | 3  | .200 |
| 2014 Atlanta        | 11-11 | 2.78 | 35  | 24  | 1-0   | 0  | 171.2 | 151 | 58  | 53  | 16 | 6  | 45  | 170 | 5  | .239 |
| Gwinnett-AAA        | 0-0   | 1.04 | 2   | 2   | 0-0   | 0  | 8.2   | 7   | 1   | 1   | 0  | 0  | 4   | 8   | 1  | .233 |
| 2015 Atlanta        | 7-6   | 3.54 | 20  | 20  | 0-0   | 0  | 119.1 | 132 | 50  | 47  | 8  | 2  | 36  | 90  | 5  | .288 |
| Los Angeles-NL      | 5-6   | 4.35 | 12  | 12  | 0-0   | 0  | 70.1  | 66  | 36  | 34  | 7  | 2  | 23  | 49  | 1  | .253 |
| 2016 Los Angeles-NL | 1-4   | 3.73 | 14  | 10  | 0-0   | 0  | 60.1  | 56  | 30  | 25  | 5  | 3  | 20  | 66  | 4  | .245 |
| 2017 Los Angeles-NL | 16-3  | 2.72 | 27  | 25  | 0-0   | 0  | 152.1 | 123 | 50  | 46  | 15 | 6  | 38  | 151 | 2  | .217 |
| 2018 Los Angeles-NL | 9-7   | 3.68 | 33  | 27  | 0-0   | 0  | 151.2 | 143 | 70  | 62  | 14 | 8  | 40  | 135 | 2  | .247 |
| 2019 Louisville-AAA | 0-1   | 5.06 | 3   | 3   | 0-0   | 0  | 5.1   | 8   | 4   | 3   | 0  | 0  | 2   | 7   | 0  | .333 |
| Chattanooga-AA      | 1-0   | 1.50 | 1   | 1   | 0-0   | 0  | 6.0   | 4   | 1   | 1   | 0  | 1  | 0   | 4   | 0  | .190 |
| Cincinnati          | 1-3   | 5.80 | 7   | 7   | 0-0   | 0  | 35.2  | 41  | 25  | 23  | 11 | 1  | 9   | 30  | 0  | .291 |
| 2020 Los Angeles-NL | 0-1   | 6.39 | 9   | 2   | 0-0   | 0  | 12.2  | 17  | 11  | 9   | 2  | 3  | 6   | 15  | 1  | .304 |
| 2021 San Francisco  | 10-4  | 3.83 | 26  | 26  | 0-0   | 0  | 138.2 | 125 | 63  | 59  | 14 | 16 | 39  | 152 | 7  | .236 |
| Minor Totals        | 10-6  | 1.80 | 30  | 30  | 0-0   | 0  | 134.2 | 102 | 35  | 27  | 2  | 6  | 37  | 133 | 6  | .209 |
| M.L. Totals         | 63-48 | 3.50 | 214 | 164 | 1-0   | 0  | 990.1 | 930 | 422 | 385 | 95 | 48 | 283 | 935 | 31 | .249 |

#### **WOOD'S M.L. BATTING**

| M.L. Batting | AVG  | G   | AB  | R | Н  | 2B | 3B | HR | RBI | SH | SF | HP | BB-I | S0  | SB-CS | SLG  | OBP  | OPS  | Ε  |
|--------------|------|-----|-----|---|----|----|----|----|-----|----|----|----|------|-----|-------|------|------|------|----|
| Career       | .083 | 215 | 276 | 8 | 23 | 2  | 0  | 0  | 12  | 33 | 0  | 0  | 14-0 | 171 | 1-1   | .091 | .128 | .218 | 11 |

LAST HOME RUN: None

#### **CAREER FIELDING RECORD**

| M.L. Fie | elding | Position | PCT  | G   | P0 | Α   | E  | TC  | DP |  |
|----------|--------|----------|------|-----|----|-----|----|-----|----|--|
|          | Career | Pitcher  | .930 | 214 | 23 | 123 | 11 | 157 | 8  |  |

#### **DIVISION SERIES RECORD**

| Year Club, Opp   | W-L | ERA   | G | GS | CG-SH | SV | IP   | Н  | R | ER | HR | НВ | BB | S0 | WP | AVG  |
|------------------|-----|-------|---|----|-------|----|------|----|---|----|----|----|----|----|----|------|
| 2013 ATL vs. LAD | 0-0 | 0.00  | 2 | 0  | 0-0   | 0  | 3.1  | 3  | 4 | 0  | 1  | 0  | 0  | 3  | 1  | .214 |
| 2015 LAD vs. NYM | 0-0 | 18.00 | 1 | 0  | 0-0   | 0  | 2.0  | 4  | 4 | 4  | 1  | 0  | 2  | 2  | 0  | .400 |
| 2018 LAD vs. ATL | 0-1 | 9.00  | 2 | 0  | 0-0   | 0  | 1.0  | 3  | 1 | 1  | 1  | 0  | 0  | 1  | 0  | .500 |
| 2021 SF vs. LAD  | 0-0 | 0.00  | 1 | 1  | 0-0   | 0  | 4.2  | 2  | 0 | 0  | 0  | 0  | 2  | 4  | 0  | .133 |
| LDS Totals       | 0-1 | 4.09  | 6 | 1  | 0-0   | 0  | 11.0 | 12 | 9 | 5  | 3  | 0  | 4  | 10 | 1  | .267 |

#### **LEAGUE CHAMPIONSHIP SERIES RECORD**

| Year Club, Opp   | W-L | ERA  | G | GS | CG-SH | sv | IP   | Н  | R | ER | HR | НВ | BB | S0 | WP | AVG  |
|------------------|-----|------|---|----|-------|----|------|----|---|----|----|----|----|----|----|------|
| 2016 LAD vs. CHC | 0-0 | 0.00 | 1 | 0  | 0-0   | 0  | 2.0  | 2  | 0 | 0  | 0  | 1  | 0  | 1  | 0  | .250 |
| 2017 LAD vs. CHC | 0-1 | 5.79 | 1 | 1  | 0-0   | 0  | 4.2  | 4  | 3 | 3  | 3  | 0  | 0  | 7  | 0  | .222 |
| 2018 LAD vs. MIL | 0-0 | 2.70 | 4 | 0  | 0-0   | 0  | 3.1  | 2  | 1 | 1  | 1  | 1  | 3  | 6  | 0  | .167 |
| 2020 LAD vs. ATL | 0-0 | 3.38 | 2 | 0  | 0-0   | 0  | 2.2  | 3  | 1 | 1  | 0  | 1  | 2  | 3  | 0  | .273 |
| LCS Totals       | 0-1 | 3.55 | 8 | 1  | 0-0   | 0  | 12.2 | 11 | 5 | 5  | 4  | 3  | 5  | 17 | 0  | .224 |

#### **WORLD SERIES RECORD**

| Year Club, Opp   | W-L | ERA  | G | GS | CG-SH | SV | IP   | Н | R | ER | HR | HB | BB | S0 | WP | AVG  |
|------------------|-----|------|---|----|-------|----|------|---|---|----|----|----|----|----|----|------|
| 2017 LAD vs. HOU | 0-0 | 1.17 | 2 | 1  | 0-0   | 0  | 7.2  | 1 | 1 | 1  | 1  | 0  | 2  | 6  | 0  | .043 |
| 2018 LAD vs. BOS | 1-0 | 7.71 | 3 | 0  | 0-0   | 0  | 2.1  | 3 | 2 | 2  | 1  | 0  | 1  | 2  | 0  | .333 |
| 2020 LAD vs. TB  | 0-0 | 0.00 | 2 | 0  | 0-0   | 0  | 4.0  | 2 | 0 | 0  | 0  | 0  | 1  | 5  | 0  | .143 |
| WS Totals        | 1-0 | 1.93 | 7 | 1  | 0-0   | 0  | 14.0 | 6 | 3 | 3  | 2  | 0  | 4  | 13 | 0  | .130 |

#### **ALL-STAR GAME RECORD**

| Year Club, Site | W-L | ERA  | G | GS | CG-SH | S۷ | ΙP  | Н | R | ER | HR | HB | BB | S0 | WP | AVG  |
|-----------------|-----|------|---|----|-------|----|-----|---|---|----|----|----|----|----|----|------|
| 2017 NL, Miami  | 0-0 | 9.00 | 1 | 0  | 0-0   | 0  | 1.0 | 2 | 1 | 1  | 0  | 0  | 0  | 0  | 0  | .400 |





#### **CAREER MILESTONES**

| MLB DEBUT            | FIRST MLB HIT | FIRST MLB HOME RUN  |
|----------------------|---------------|---------------------|
| May 25, 2019 vs. ARI |               | May 31, 2019 at BAL |

#### CARFER HIGHS AND STREAKS

| CANEEN MIANS AIND SI NEANS                   |   |  |
|--|---|--|
| <b>HITS</b> 4 (2x), last: 7/28/19 at SD      | <b>RBI</b> 4 (3x), last: 7/16/21 at STL   | <b>ON-BASE STREAK</b><br>20 games, 8/3-8/23/20                 |
| <b>RUNS</b> 4, 7/15/19 at COL                | <b>WALKS</b> 4, 8/1/20 vs. TEX            | <b>GAME-ENDING HITS</b> 2, last: 7/29/20 vs. SD (HR, Bot. 9th) |
| <b>DOUBLES</b> 2 (2x), last: 5/29/21 at LAD  | STRIKEOUTS 4 (3x), last: 7/23/21 vs. PIT  | <b>WALK-OFF RBI</b><br>2, last: 7/29/20 vs. SD (HR, Bot. 9th)  |
| <b>TRIPLES</b> 1 (10x), last: 7/22/21 at LAD | STOLEN BASES 1 (8x), last: 9/25/21 at COL |  |
| HOME RUNS                                    | HITTING STREAK                            |  |
| 3, 8/16/19 at ARI                            | 9 games, 8/12-8/21/20                     |  |

#### **HOME RUN LOG**

| MULTI-HR GAMES (3)                       | PINCH-HIT (2)                      | LEADOFF (1)                      |
|--|------------------------------------|----------------------------------|
| 8/16/19 at ARI (3)                       | 9/26/19 vs. COL (off Jesus Tinoco) | 8/18/20 at LAA (off Dylan Bundy) |
| 7/29/20 vs. SD (2)<br>7/16/21 at STL (2) | 4/5/21 at SD (off Craig Stammen)   | EXTRA-INNING (2)                 |
| //10/21 at 31L (2)                       | INSIDE THE PARK (0)                | 7/21/19 vs. NYM (12th off Robert |

## THREE-HOMER GAMES (1)

8/16/19 at ARI

#### **GRAND SLAMS (1)**

6/21/21 vs. ARI (off Humberto Castellanos)

#### None

**GAME ENDING (2)** 

7/21/19 vs. NYM (off Robert Gsellman) 7/29/20 vs. SD (off Matt Strahm)

Gsellman) 8/16/19 at ARI (11th off Yoan Lopez)

#### **CAREER TRANSACTIONS**



Selected by Baltimore in the 14th round of the 2013 First-Year Player Draft; signed by Orioles scout Adrian Dorsey.



Welcomed by San Francisco from Baltimore on March 23, 2019. RHP Tyler Herb joined the Orioles in return.



Placed on the 10-day injured list from April 28-May 7, 2021 (left oblique strain).



Placed on the 10-day injured list from June 3-12, 2021 (right thumb sprain).

# LONGEST HR DISTANCE

Yastrzemski's 472' two-run home run off the Rockies' Peter Lambert on August 2, 2019 at Coors Field is the hardest hit ball in the Statcast era (since 2015).

## 109.4 MPH | 109.4 N HARDEST BATTED RAIL

Yastrzemski's 109.4 mph home run off the Reds' Luis Castillo on April 13. 2021 at Oracle Park is the hardest hit hall of his career.

Yastrzemski's 109.4 mph home run off the Reds' Luis Castillo on April 13. 2021 at Oracle Park is the hardest hit hall of his career.

He had a 2.7 WAR in 2020. Only MVP candidates Freddie Freeman (3.4), Mookie Betts (3.0) and Fernando Tatis Jr. (2.9) were better in the NL. Yastrzemski also had a 165 OPS+, which ranked fifth. Yastrzemski finished eighth in the NL MVP voting with 81 points.





Also received the 2020 Bill Rigney "Good Guy" award from the Bay Area chapter of the Baseball Writers' Association of America. The "Good Guy" award is presented annually

to A's and Giants players who show extraordinary cooperation with the media.

## IT'S ABOUT TIME...

Made his Major League debut May 25, 2019 after 703 games and 2,600 at bats in the minors and riding more 200,000 miles on buses. He spent four long years in Triple-A, always seemingly on the verge of making the big leagues.

## SINGLE DIGIT FUN

He was offered No. 8 - his grandfather's number for 23 seasons with the Red Sox - but chose No. 5 instead when he was called up to San Francisco.



Posted an .852 OPS and hit 21 homers during his rookie season with SF in 2019. The only other Giant rookie in the SF era (1958-present) to post an .850 OPS and hit at least 20 homers was Orlando Cepeda in 1958.



Became the fifth player in the live-ball era to make his Major League debut in May or later and end up leading his team in homers that season. Yaz was tied for the team lead in homers (21) with Kevin Pillar in 2019.



Clubbed three homers on August 16, 2019 at Arizona, becoming the second Giants rookie in franchise history with a three-homer game. OF Jarrett Parker had the other on September 26, 2015 at Oakland. Yastrzemski's three-homer game came in his 70th career MLB game. His grandfather Carl had one three-homer game in his entire career (May 19, 1976 at Detroit).



Hit 21 homers in 2019, becoming the first Giants rookie to hit 20 or more homers in a season since Dave Kingman hit 29 in 1972.



He hit a combined 33 homers between Triple-A Sacramento and the Giants in 2019. He'd never hit more than 15 in a year entering 2019.



Played collegiately at Vandy and was roommates with current Giants RHP Tyler Beede and C Curt Casali during his time there. Also played with current Major Leaguers Dansby Swanson, Walker Buehler, Tony Kemp, Bryan Reynolds, Sonny Gray and teammate Sam Selman at Vanderbilt.

Graduated from Vanderbilt with a bachelor of sciences degree in crime and society.

## YAZ AND THE MLB DRAFT

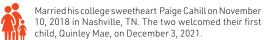
Selected in the 36th round of the 2009 First-Year Player Draft by Boston but did not sign and elected to attend Vanderbilt...was also drafted after his junior season at Vanderbilt by Seattle (30th round, 2012) but returned to school.

Before the 2013 draft, a National League scout told the The New York Times that Yastrzemski "had outstanding makeup but would probably have to overachieve to reach the majors" because his power was limited.

Grandpa Carl, however, countered in the same story that he was 26 before he discovered his own power. "He'll learn to hit with power," he said. "Right now, the main thing is to hit for average and drive in runs.



Drafted by Baltimore in the 14th round in 2013 and signed. Didn't receive an invite to his first big league camp (with the Orioles) until 2019, when he was 28 years old. Traded to the Giants in March 2019 in exchange for minor league pitcher Tyler Herb.





His first concert was the Backstreet Boys when he was eight. He rode in a limo for the first time to the show.



Enjoys golfing in his spare time.



His favorite pizza topping is pepperoni.



Grew up a Patriots fan and his favorite non-baseball athlete is Tom Brady.



Worked with Heart and Armor, a Bay Area organization, in 2021 to connect more deeply with veterans. Yastrzemski and the group had conversations about mental health, resilience, history and taking care of one another.

#### 2021 SEASON

- Hit a career-best 25 homers in his third season with the Giants...previous career-best was 21 as a rookie in 2019...also had a career-best 71 RBI, 28 doubles and 51 walks.
- Became the first Giants outfielder to hit 25 homers since Hunter Pence hit 27 in 2013.
- 56 of his 105 hits (53.3%) went for extra-bases (28 2Bs, three 3Bs, 25 HRs).
- Was the third-fastest Giant to reach 125 career extra base hits (284 games) in team history behind Hall of Famers Orlando Cepeda (269g) and Willie Mays (273g) (Stats, LLC).
- Over his final 23 games over the regular season, Yastrzemski hit .274 with four doubles, four homers, 19 RBI and a .919 OPS.

- Hit .170 (19x112) vs. LHP...hit .284 (19x67) vs. LHP in 2020.
- Batted .204 (22x108) with RISP but was 9-for-hislast-17 (.529) with RISP and 16 RBI...drove in 13 runs over his final 11 games of the regular season.
- Started 119 games for SF and appeared in a teamhigh tying 139 games overall...IF Wilmer Flores also appeared in 139 games.

#### POSTSEASON

 Made his first career postseason roster and appeared in all five of the NLDS games (four starts), going 0-for-13.

#### YASTRZEMSKI CAREER BATTING

| Club           | AVG   | G   | AB   | R  | Н   | 2B   | 3B   | HR   | RBI  | SH  | SF  | HP   | BB-I   | S0         | SB-CS      | SLG        | OBP        | OPS        | E          |
|----------------|---|---|--|--|---|--|--|--|--|---|---|--|--|------------|------------|------------|------------|------------|------------|
| Aberdeen-A     | .273  | 57  | 205  | 28   | 56  | 13   | 4  | 3  | 25   | 0   | 1   | 5  | 24-1   | 44         | 8-8        | .420       | .362       | .782       | 0          |
| Delmarva-A     | .306  | 63  | 258  | 52   | 79  | 14   | 10   | 10   | 44   | 1   | 2   | 6  | 19-1   | 64         | 12-4       | .554       | .365       | .919       | 3          |
| Frederick-A    | .312  | 23  | 93   | 21   | 29  | 7  | 2  | 1  | 19   | 0   | 4   | 2  | 8-0  | 16         | 5-0        | .462       | .364       | .826       | 0          |
| Bowie-AA       | .250  | 43  | 184  | 23   | 46  | 13   | 4  | 3  | 12   | 1   | 0   | 2  | 14-0   | 34         | 1-2        | .413       | .310       | .723       | 3          |
| Bowie-AA       | .246  | 128   | 476  | 63   | 117   | 30   | 6  | 6  | 59   | 1   | 7   | 9  | 43-0   | 100        | 8-7        | .372       | .316       | .688       | 10         |
| Bowie-AA       | .268  | 33  | 127  | 27   | 34  | 5  | 0  | 6  | 27   | 0   | 1   | 0  | 19-1   | 20         | 4-0        | .449       | .361       | .810       | 2          |
| Norfolk-AAA    | .221  | 94  | 339  | 41   | 75  | 21   | 4  | 7  | 32   | 0   | 1   | 3  | 42-2   | 98         | 10-3       | .369       | .312       | .681       | 6          |
| Bowie-AA       | .386  | 20  | 83   | 20   | 32  | 6  | 1  | 6  | 19   | 0   | 2   | 0  | 9-0  | 17         | 1-1        | .699       | .436       | 1.135      | 1          |
| Norfolk-AAA    | .240  | 81  | 271  | 41   | 65  | 15   | 3  | 9  | 41   | 0   | 2   | 3  | 31-1   | 74         | 2-1        | .417       | .322       | .739       | 1          |
| Bowie-AA       | .202  | 27  | 104  | 13   | 21  | 10   | 0  | 1  | 11   | 1   | 1   | 1  | 10-2   | 30         | 2-1        | .327       | .276       | .327       | 2          |
| Norfolk-AAA    | .265  | 94  | 374  | 48   | 86  | 18   | 6  | 9  | 49   | 1   | 1   | 4  | 44-3   | 75         | 6-4        | .441       | .359       | .800       | 8          |
| Sacramento-AAA | .316  | 40  | 136  | 38   | 43  | 11   | 1  | 12   | 25   | 1   | 2   | 2  | 22-1   | 36         | 2-2        | .676       | .414       | 1.090      | 0          |
| San Francisco  | .272  | 107   | 371  | 64   | 101   | 22   | 3  | 21   | 55   | 1   | 3   | 4  | 32-1   | 107        | 2-4        | .518       | .334       | .852       | 4          |
| San Francisco  | .297  | 54  | 192  | 39   | 57  | 14   | 4  | 10   | 35   | 0   | 0   | 3  | 30-2   | 55         | 2-1        | .568       | .400       | .968       | 0          |
| San Francisco  | .224  | 139   | 468  | 75   | 105   | 28   | 3  | 25   | 71   | 1   | 3   | 9  | 51-4   | 131        | 4-0        | .457       | .311       | .768       | 1          |
| r Totals       | .263  | 703   | 2600   | 415  | 683   | 163  | 41   | 73   | 363  | 6   | 24  | 37   | 285-12   | 608        | 61-33      | .441       | .341       | .782       | 36         |
| Totals         | .255  | 300   | 1031   | 178  | 263   | 64   | 10   | 56   | 161  | 2   | 6   | 16   | 113-7  | 293        | 8-5        | .500       | .336       | .836       | 5          |
|                | Bowie-AA<br>Bowie-AA<br>Bowie-AA<br>Norfolk-AAA<br>Bowie-AA<br>Norfolk-AAA<br>Bowie-AA<br>Norfolk-AAA<br>Sacramento-AAA | Aberdeen-A .273 Delmarva-A .306 Frederick-A .312 Bowie-AA .250 Bowie-AA .246 Bowie-AA .2261 Norfolk-AAA .221 Bowie-AA .240 Bowie-AA .240 Bowie-AA .240 Bowie-AA .202 Norfolk-AAA .240 Bowie-AA .202 Norfolk-AAA .265 Sacramento-AAA .316 San Francisco .272 San Francisco .277 San Francisco .224 r Totals .263 | Aberdeen-A 273 57 Delmarva-A 306 63 Frederick-A 312 23 Bowie-AA 250 43 Bowie-AA 268 33 Norfolk-AAA 261 82 Norfolk-AAA 240 81 Bowie-AA 202 27 Norfolk-AAA 265 94 Sacramento-AAA 316 40 San Francisco 272 107 San Francisco 274 139 r Totals 263 703 | Aberdeen-A 273 57 205 Delmarva-A 306 63 258 Frederick-A 312 23 93 Bowie-AA 250 43 184 Bowie-AA 260 33 127 Norfolk-AAA 261 94 339 Norfolk-AAA 261 94 339 Norfolk-AAA 260 81 271 Bowie-AA 260 83 Norfolk-AAA 271 94 374 Norfolk-AAA 386 20 83 Norfolk-AAA 265 94 374 Norfolk-AAA 360 94 374 Norfolk-AAA 265 94 374 San Francisco 272 107 371 San Francisco 274 192 San Francisco 274 139 468 r Totals 263 703 2600 | Aberdeen-A 273 57 205 28 Delmarva-A 306 63 258 52 Frederick-A 312 23 93 21 Bowie-AA 250 43 184 23 Bowie-AA 268 33 127 27 Norfolk-AAA 221 94 339 41 Bowie-AA 386 20 83 20 Norfolk-AAA 240 81 271 41 Bowie-AA 202 27 104 13 Norfolk-AAA 265 94 374 41 Sowie-AA 316 40 136 38 San Francisco 272 107 371 64 San Francisco 274 192 39 Frotals 263 703 2600 415 | Aberdeen-A 273 57 205 28 56 Delmarva-A 306 63 258 52 79 Frederick-A 312 23 93 21 29 Bowie-AA 250 43 184 23 46 Bowie-AA 268 33 127 27 34 Norfolk-AAA 221 94 339 41 75 Bowie-AA 386 20 83 20 32 Norfolk-AAA 240 81 271 41 65 Bowie-AA 265 94 374 48 86 Sacramento-AAA 316 40 136 38 43 San Francisco 272 107 371 64 101 San Francisco 274 192 39 57 San Francisco 274 193 95 7 San Francisco 274 193 95 7 San Francisco 274 193 968 75 105 r Totals 263 703 2600 415 683 | Aberdeen-A 273 57 205 28 56 13  Delmarva-A 306 63 258 52 79 14  Frederick-A 312 23 93 21 29 7  Bowie-AA 250 43 184 23 46 13  Bowie-AA 268 33 127 27 34 5  Norfolk-AAA 261 94 339 41 75 21  Bowie-AA 386 20 83 20 32 6  Norfolk-AAA 240 81 271 41 65 15  Bowie-AA 268 33 127 1 41 65 15  Bowie-AA 386 20 83 20 32 6  Norfolk-AAA 240 81 271 41 65 15  Bowie-AA 386 40 136 38 43 11  San Francisco 272 104 136 38 43 11  San Francisco 274 192 39 57 14  San Francisco 274 192 39 57 145  Frotals 263 703 2600 415 683 163 | Aberdeen-A 273 57 205 28 56 13 4 Delmarva-A 306 63 258 52 79 14 10 Frederick-A 312 23 93 21 29 7 2 Bowie-AA 250 43 184 23 46 13 4 Bowie-AA 268 33 127 27 34 5 0 Norfolk-AAA 260 83 20 32 6 1 Norfolk-AAA 260 81 271 41 65 15 3 Bowie-AA 202 27 104 13 21 10 0 Norfolk-AAA 265 94 374 48 86 18 6 Sacramento-AAA 316 40 136 38 43 11 1 San Francisco 272 107 371 64 101 22 3 San Francisco 274 192 39 57 14 4 San Francisco 224 139 468 75 105 28 3 r Totals 263 703 2600 415 683 163 41 | Aberdeen-A 273 57 205 28 56 13 4 3 Delmarva-A 306 63 258 52 79 14 10 10 Frederick-A 312 23 93 21 29 7 2 1 Bowie-AA 250 43 184 23 46 13 4 3 Bowie-AA 268 33 127 27 34 5 0 6 Bowie-AA 268 33 127 27 34 5 0 6 Norfolk-AAA 221 94 339 41 75 21 4 7 Bowie-AA 386 20 83 20 32 6 1 6 Norfolk-AAA 240 81 271 41 65 15 3 9 Bowie-AA 265 94 374 48 86 18 6 9 Norfolk-AAA 265 94 374 48 86 18 6 9 Norfolk-AAA 316 40 136 38 43 11 1 12 San Francisco 272 107 371 64 101 22 3 21 San Francisco 274 192 39 57 14 4 10 San Francisco 274 139 468 75 105 28 3 25 Frotals 263 703 2600 415 683 163 41 73 | Aberdeen-A 273 57 205 28 56 13 4 3 25  Delmarva-A 306 63 258 52 79 14 10 10 44  Frederick-A 312 23 93 21 29 7 2 1 19  Bowie-AA 250 43 184 23 46 13 4 3 12  Bowie-AA 268 33 127 27 34 5 0 6 59  Bowie-AA 268 33 127 27 34 5 0 6 27  Norfolk-AAA 221 94 339 41 75 21 4 7 32  Bowie-AA 386 20 83 20 32 6 1 6 1 6 19  Norfolk-AAA 202 27 104 13 21 10 0 1 11  Norfolk-AAA 265 94 374 48 86 18 6 9 49  San Francisco 272 107 371 64 101 22 3 21 55  San Francisco 224 139 468 75 105 28 3 25 71  Totals 263 703 2600 415 683 163 41 73 363 | Aberdeen-A 273 57 205 28 56 13 4 3 25 0 Delmarva-A 306 63 258 52 79 14 10 10 44 1 Frederick-A 312 23 93 21 29 7 2 1 19 0 Bowie-AA 250 43 184 23 46 13 4 3 12 1 Bowie-AA 268 33 127 27 34 5 0 6 59 1 Bowie-AA 268 33 127 27 34 5 0 6 27 0 Norfolk-AAA 221 94 339 41 75 21 4 7 32 0 Norfolk-AAA 240 81 271 41 65 15 3 9 41 0 Bowie-AA 268 33 20 32 6 1 6 19 0 Norfolk-AAA 270 27 104 13 21 10 0 1 11 1 Norfolk-AAA 269 4374 48 86 18 6 9 49 1 Norfolk-AAA 265 94 374 48 86 18 6 9 49 1 Norfolk-AAA 265 94 374 48 86 18 6 9 49 1 San Francisco 272 107 371 64 101 22 3 21 55 1 San Francisco 274 192 39 57 14 4 10 35 0 San Francisco 275 54 192 39 57 14 4 10 35 0 San Francisco 274 139 468 75 105 28 3 25 71 1  Totals 263 703 2600 415 683 163 41 73 363 6 | Aberdeen-A 273 57 205 28 56 13 4 3 25 0 1 Delmarva-A 306 63 258 52 79 14 10 10 44 1 2 Frederick-A 312 23 93 21 29 7 2 1 19 0 4 Bowie-AA 250 43 184 23 46 13 4 3 12 1 0 Bowie-AA 268 33 127 27 34 5 0 6 59 1 7 Bowie-AA 268 33 127 27 34 5 0 6 27 0 1 Norfolk-AAA 221 94 339 41 75 21 4 7 32 0 1 Norfolk-AAA 240 81 271 41 65 15 3 9 41 0 2 Norfolk-AAA 202 27 104 13 21 10 0 1 11 1 1 1 Norfolk-AAA 268 34 374 48 86 18 6 9 49 1 1 Norfolk-AAA 269 4374 48 86 18 6 9 49 1 1 Sacramento-AAA 316 40 136 38 43 11 1 12 25 1 2 San Francisco 272 107 371 64 101 22 3 21 55 1 3 Footals 268 703 2600 415 683 163 41 73 363 6 24 | Aberdeen-A 273 57 205 28 56 13 4 3 25 0 1 5 Delmarva-A 306 63 258 52 79 14 10 10 44 1 2 6 Frederick-A 312 23 93 21 29 7 2 1 19 0 4 2 Bowie-AA 250 43 184 23 46 13 4 3 12 1 0 2 Bowie-AA 268 33 127 27 34 5 0 6 59 1 7 9 Bowie-AA 268 33 127 27 34 5 0 6 27 0 1 0 Norfolk-AAA 221 94 339 41 75 21 4 7 32 0 1 3 Bowie-AA 386 20 83 20 32 6 1 6 19 0 2 0 Norfolk-AAA 240 81 271 41 65 15 3 9 41 0 2 3 Bowie-AA 202 27 104 13 21 10 0 1 11 1 1 1 Norfolk-AAA 265 94 374 48 86 18 6 9 49 11 1 1 1 Sacramento-AAA 316 40 136 38 43 11 1 12 25 1 2 2 San Francisco 272 107 371 64 101 22 3 25 71 3 4 San Francisco 274 139 468 75 105 28 3 25 71 3 3 9  Totals 263 703 2600 415 683 163 41 73 363 6 24 37 | Aberdeen-A | Aberdeen-A | Aberdeen-A | Aberdeen-A | Aberdeen-A | Aberdeen-A |

<sup>\*</sup>Led League

#### CAREER FIELDING RECORD

| M.L. Fie | elding | Position   | PCT  | G   | P0  | Α | E | TC  | DP |  |
|----------|--------|------------|------|-----|-----|---|---|-----|----|--|
|          | Career | Outfielder | .991 | 282 | 568 | 7 | 5 | 580 | 2  |  |

#### **DIVISION SERIES RECORD**

| Year Club, Opp  | AVG  | G | AB | R | Н | 2B | 3B | HR | RBI | SH | SF | HP | BB-I | S0 | SB-CS | SLG  | OBP  | OPS  | Е |  |
|-----------------|------|---|----|---|---|----|----|----|-----|----|----|----|------|----|-------|------|------|------|---|--|
| 2021 SE vs. LAD | .000 | 5 | 13 | 0 | 0 | 0  | 0  | 0  | 0   | 0  | 0  | 0  | 0-0  | 4  | 0-0   | .000 | .000 | .000 | 0 |  |

# BEFORE AND AFTER EVERY GAME



# GIANTS PREGAME AND POSTGAME LIVE





## **BASEBALL OPERATIONS**

# GIANT FACTS

The number of new fields at the Giants new Papago Park Complex in Scottsdale, Arizona.

One of the two unique fields has the dimensions of old Candlestick Park while another has the exact dimensions of the Giants current home, Oracle Park. The renovations of the complex were completed prior to Spring Training this year.



230 **Baseball Operations Directory** 

233 **Baseball Operations Bios** 

242 Pro Scouting Staff

244

**Amateur Scouting Staff** 247 International Scouting Staff

Felipe Alou Dominican Academy Staff 250

451 Player Development Staff


257 Papago Park Staff

259 Minor League Affiliates

268 2021 First-Year Player Draft & International Signings

269 First-Round Pick History

271 Minor League Player Bios



1947-2021

A former American League Rookie Pitcher of the Year and 13-year Major League veteran, Dick Tidrow spent 28 seasons in the Giants front office. He came to the organization prior to the 1994 campaign, serving as the club's Major League scout for the American League. Throughout his tenure with the Giants, he held the titles of Special Assistant to the General Manager, Director of Player Personnel, Assistant General Manager for Player Personnel and Senior Vice President and Senior Advisor to the General Manager.

Prior to joining the Giants organization, Tidrow served as a special assignment scout with the New York Yankees from 1985 through 1993. The former right-handed pitcher, nicknamed "Dirt," enjoyed parts of 13 years in the Majors from 1972-84. He was honored as The Sporting News A.L. Rookie Pitcher of the Year as a starter with the Cleveland Indians in 1972, while also capturing pennant and World Series rings as a reliever with the Yankees in 1977 and 1978, respectively. He later pitched for the Cubs, White Sox and Mets.

His lifetime numbers show a 100-94 record with 55 saves and a 3.68 ERA.

The San Francisco native graduated from Mt. Eden High School in 1965 and Chabot Junior College in 1967, both located in Hayward. Tidrow also served in the U.S. Marine Corps from 1968-71.





## **PABLO PEGUERO**

— FOREVER GIANT —

1953-2021

Peguero spent 18th seasons with the Giants organization, overseeing the club's scouting and player development operations in the Dominican Republic. A Dominican native, Peguero had an extensive background in baseball in his island country. Prior to joining the Giants organization, he worked in Scouting and Development in the Dominican with the Los Angeles Dodgers dating back to 1984. He was the GM for different Dominican Winter League clubs, most recently the Gigantes del Cibao. He was also the General Manager of the Dominican Olympic Team in the 1999 Pan Am Games in Winnipeg, Canada.



## **Baseball Operations, Scouting & Player Development**

President of Baseball Operations Farhan Zaidi

| Soniar Advisor to the President of Resobell Operations   | Scott Har  |
|--|--|
| Senior Advisor to the President of Baseball Operations   | Inhn R   |
| lice President & Assistant General Manager   | Jeremy Shell   |
| ice President, Baseball Resources & Development  | Yeshavah Goldfa  |
| lice President, Player Performance & Wellness  |  |
| lice President, Pro Scouting   | Zack Minasi  |
| /ice President, Baseball Analytics   | Paul Bi  |
| Senior Director, Amateur Scouting  | Michael Holm   |
| Senior Director, International Scouting<br>Senior Director, Player Development   | United Baley   |
| Special Assistant, Scouting  | Crain Weissma  |
| special Assistant to Baseball Operations   | Felipe Al  |
| peical Assistant to Baseball Operations  | Ro'n Wot   |
| pecial Assistant to Baseball Operations  | Sam Gean   |
| xecutive Assistant, Baseball Operations & Administra   | ationKaren Sween   |
| Jirector, Player Personnel Administration  |  |
| Director, international operations & Basebatt Administ<br>Director, Montal Health & Wallness, & EAD  | trationJuse Buill  |
| Director International Scouting  | Felix Penus  |
| Director, Software Engineering, Baseball Systems   |  |
| Director, Baseball Analytics   | Michael Schwart  |
| ssistant Director, Player Development  | Josh Herzenbe  |
| Assistant Director, Player Development - Education   | Laura Nun  |
| Manager, Minor League Operations   |  |
| Manager, DR Academy Operations   | Francis Mies   |
| General Manager.  Genior Advisor to the President of Baseball Operations Senior Advisor to the President of Baseball Operations Vice President & Assistant General Manager.  Vice President, Baseball Resources & Development Vice President, Baseball Resources & Development Vice President, Pro Scouting Vice President, Pro Scouting Vice President, Baseball Analytics Senior Director, Amateur Scouting Senior Director, International Scouting Senior Director, International Scouting Senior Director, International Scouting Special Assistant to Baseball Operations Special Assistant to Baseball Operations Special Assistant to Baseball Operations Special Assistant to Baseball Operations Special Assistant to Baseball Operations Special Assistant to Baseball Operations Special Assistant to Baseball Operations Special Assistant to Baseball Operations Special Assistant Operations Special Assistant Special Administration Director, Player Personnel Administration Director, Player Development Special Special Analytics Special Assistant Director, Player Development | Gren Star  |
| Data Scientist   | Brian Hu   |
| Baseball Operations Analyst  | Simon Ri   |
| Data Scientist Baseball Operations Analyst Baseball Operations Associate Analyst Baseball Software Engineer, Baseball Systems Benior Software Engineer, Baseball Systems Benior Software Engineer, Baseball Systems Boftware Engineer, Baseball Systems Berformance Research Scientist Berformance Science Analyst Biomechanist  | Rohanna P <u>a</u> che   |
| Baseball Operations Analyst  | Mark Ferra   |
| Paschall Operations Accosiate Analyst  | Amanda Gla-  |
| Staff Software Engineer Raschall Systems   | Kevin Deggelm  |
| Senior Software Engineer, Baseball Systems   | Alex Ca  |
| Senior Software Engineer, Baseball Systems   | Eddie Elli   |
| oftware Engineer, Baseball Systems   | Jack McGea   |
| oftware Engineer, Baseball Systems   | Rob Bertu  |
| Software Engineer, Baseball Systems<br>Software Engineer, Baseball Systems   |  |
| Performance Research Scientist   | Matt Ch  |
| Performance Science Analyst  | Ericber Jiménez Francis  |
| Biomechanist   | Alek Diffendaf   |
| Coordinator, Baseball Video Systems  | Patrick You  |
| Coordinator, Amateur Scouting  | Michael Navo   |
| Coordinator, International Operations  | John Ko  |
| Coordinator, Minor League Operations   | Nick Horni   |
| Performance Science Analyst Biomechanist Coordinator, Baseball Video Systems Coordinator, Amateur Scouting Coordinator, International Operations Coordinator, Minor League Operations Coordinator, Minor League Video & Technology Assistant, Baseball Operations Assistant, Baseball Operations Assistant, Performance Science Baseball Operations Baseball Operations  | Josh Zimmerm   |
| Assistant, Baseball Operations   | Eleanor Mar  |
| Assistant, Performance Science   | Ni <u>c</u> k Lo   |
|  |  |
| Associate, Baseball Operations<br>Associate, Baseball Video Systems  |  |
| Maior Loopus Chaff   | Atec Namsic  |
|  | D. II. O. I.   |
| ManagerGabe Kapler   | Bullpen Coach Craig Alberr<br>Quality Assurance Coach Nick On<br>Assistant Coach Alyssa Nakk |
| Bench CoachKai Correa<br>Director of PitchingBrian Bannister   | Assistant Coach Alvees Make  |
| Pitching Coach Andrew Railey   | Assistant Coach Taira Hema   |
| Assistant Pitching CoachJ.P. Martinez  | Director, Video Coachina Fernando Pé   |
| Hitting CoachJustin Viele  | Video Coaching Assistant Kit Lars  |
|  | Rullnen Catcher Brant Whit   |
| Director of Hitting/ML Asst Hitting Coach Dustin Lind  | Duttpell Catchel   |
| Director of Hitting/ML Asst Hitting Coach Dustin Lind<br>Assistant Hitting CoachPedro Guerrero   | Bullpen Catcher Alex Bu  |
| Director of Hitting/ML Asst Hitting Coach Dustin Lind Assistant Hitting Coach  | Assistant Coach  |
| II St Dase CoaciiAlitoali Nicilarusoli   | Bullpen Catcher Alex Bullpen Catcher John Yan  |
| Director of Pitching Brian Bannister Pitching Coach Andrew Bailey Assistant Pitching Coach J. P. Martinez Hitting Coach Justin Viele Director of Hitting/ML Asst Hitting Coach Dustin Lind Assistant Hitting Coach Pedro Guerrero Fird Base Coach Mark Hallberg First Base Coach Antoan Richardson  Medical & Training Staff   |  |
| Medical & Training Staff Senior Director, Athletic Training Daye Groeschner  |  |
| Medical & Training Staff Senior Director, Athletic Training Dave Groeschner  | Strength & Conditioning Coach  |
| Medical & Training Staff Senior Director, Athletic Training Daye Groeschner  | Strength & Conditioning Coach  |
| Medical & Training Staff Senior Director, Athletic Training Dave Groeschner Head Team Physician  | Strength & Conditioning Coach  |
| Medical & Training Staff Senior Director, Athletic Training Dave Groeschner Head Team Physician Dr. Anthony Saglimbeni Head Team Orthopedist Dr. Ken Akizuki Feam Physician Dr. Robert Murray Feam Physician Dr. Chris Chung   | Strength & Conditioning Coach  |
| Medical & Training Staff Senior Director, Athletic Training Dave Groeschner Head Team PhysicianDr. Anthony Saglimbeni Head Team Orthopedist  | Strength & Conditioning Coach  |
| Medical & Training Staff Senior Director, Athletic Training  | Strength & Conditioning Coach  |
| Medical & Training Staff Senior Director, Athletic Training Dave Groeschner Head Team Physician  | Strength & Conditioning Coach  |
| Medical & Training Staff Senior Director, Athletic Training  | Strength & Conditioning Coach  |
| Medical & Training Staff Senior Director, Athletic Training  | Strength & Conditioning Coach  |
| Medical & Training Staff Senior Director, Athletic Training  | Strength & Conditioning Coach  |
| Medical & Training Staff  Senior Director, Athletic Training   | Strength & Conditioning Coach  |
| Medical & Training Staff  Senior Director, Athletic Training   | Strength & Conditioning Coach  |
| Medical & Training Staff Senior Director, Athletic Training  | Strength & Conditioning Coach  |
| Medical & Training Staff Senior Director, Athletic Training  | Strength & Conditioning Coach  |
| Medical & Training Staff Senior Director, Athletic Training  | Strength & Conditioning Coach  |

## BASEBALL OPERATIONS, SCOUTING & PLAYER DEVELOPMENT DIRECTORY

| Pro |  |  |
|-----|--|--|
|     |  |  |
|     |  |  |

| Vice President, Pro Scouting | Zack Minasian    | Pro Scout | Ben McDonough |
|------------------------------|------------------|-----------|---------------|
| Pro Scout                    | Brandon Anderson | Pro Scout | Yadalla Mufdi |
| Pro Scout                    | Ellis Burks      | Pro Scout | Ross Pruitt   |
| Pro Scout                    | Keith Champion   | Pro Scout | Steve Riha    |
| Pro Scout                    | Jim D'Àloia      | Pro Scout | Ryan Thompson |
| Pro Scout                    | Steve Decker     | Pro Scout | Shane Turner  |
| Amotour Coauting             |                  |           |               |

#### Amateur Scouting

| Area Scout Area Scout Area Scout Area Scout Area Scout Area Scout Area Scout Area Scout Area Scout Area Scout Area Scout Area Scout Area Scout | John DiCárlo Paul Faulk Jim Gabella Chuck Hensley Jr DJ Jauss Michael Kendall Nick Long James Mouton  |
|--|---|
|  |   |
|  |   |
| Area Scout   |   |
| Area Scout   |   |
|  | Area Scout Area Scout Area Scout Area Scout Area Scout Area Scout Area Scout Area Scout Area Scout Area Scout Area Scout Area Scout Area Scout Area Scout Area Scout Area Scout |

#### **International Scouting**

| Senior Director, International Scoutin | gJoe Salermo      |
|--|-------------------|
| Director, International Scouting       | Felix Peguero     |
| Director, Venezuela Operations         | Ciro Villalobos   |
| International Cross Checker            | Charlie Sullivan  |
| International Cross Checker            | Mike Silvestr     |
| Asst. Dir., DR Scouting                | Jesus Stephens    |
| Dominican Republic Cross Checker.      | Gabriel Elias     |
| Venezuela Cross Checker                | Edgar Fernandez   |
| Dominican Republic Scout               | Abner Abreu       |
| Dom. Rep. Scout & Cuban Specialist     | Ionathan Bautista |
| Dominican Republic Scout               | . Michael Dejesus |
| Dominican Republic Scout               | Luis Polonia Jr.  |
| Venezuela Scout                        | Jonathan Arraiz   |
|  |                   |

| Venezeula Scout<br>Venezuela Scout |                     |
|------------------------------------|---------------------|
| Venezuela Scout                    | Juan Marquez        |
| Venezuela Scout                    | Oscar Montero       |
| Venezuela Scout                    | Robert Moron        |
| Venezuela Scout                    | Ciro Villalobos Jr. |
| VZ Asst. Scout & Data Analyst      |                     |
| Colombia Scout                     | Daniel Mavarez      |
| Nicaragua Scout                    | Sandy Moreno        |
| Panama Scout                       | Rogelio Castillo    |
| Pacific Rim Scout                  | Evan Hsueh          |
| Venezuela Video Associate          | Josmar Martin       |

## Felipe Alou Academy Operations DSI Giants Clubbouse Manager

| DSL Glants Ctubilouse Manager Victor G. Aquillo       |
|---|
| Manager, DR Academy OperationsFrancis Mieses          |
| Coord., International Baseball Operations Joan Cuevas |
| Lead Teacher, Dominican Republic Chantal Tejada       |
| DR ESL & Life Skills InstructorTania Romero           |
| DR Video/Technology Coordinator - Scouting            |
| Carlos Reves  |

DR Video/Technology Coordinator .... Aaron Peniche DR Video/Technology Coordinator ...Luis "Luima" Sanchez Clubhouse Assistant, DR .... Ariel Abad Clubhouse Assistant, DR .... Francisco Ozuna

#### Player Development

| Senior Director, Player Development                                 |                     |
|---|---------------------|
| Minor League Field Coordinator                                      |                     |
| Assistant, Field & Infield Coordinator                              | Jason Wood          |
| Pitching Coordinator  | Justin Lehr         |
| Assistant Pitching Coordinator                                      | Clayton Rapada      |
| Coordinator, Pitching Sciences                                      | Matt Daniels        |
| Rehab Pitching Coordinator  | Matt Yourkin        |
| Hitting Coordinator   | Ed Lucas            |
| Assistant, Hitting Coordinator                                      |                     |
| Coordinator, Latin American Development                             | Hector Borg         |
| Coordinator, Outfield & Baserunning                                 |                     |
| Roving Hitting Coach  |                     |
| Roving Pitching Coach   |                     |
| Special Assistant, Player Development                               |                     |
| Director, Minor League Medical                                      |                     |
| Coordinator, Minor League Medical                                   |                     |
| Coordinator, Minor League Strength & Conditioning                   |                     |
| Assistant Coordinator, Minor League Strength & Conditioning / Rehab | Andy Lyon           |
| Coordinator, Latin American Medical/DSL ATC                         | Aquiles Torrealba   |
| Coordinator, Latin American Strength & Conditioning                 | Sergio Rojas        |
| Assistant Coordinator, Latin American Strength & Conditioning       |                     |
| Physical Therapist  |                     |
| Physical Therapist  |                     |
| Physical Therapist  |                     |
| Minor League Mental Health Coordinator                              | Dr. Emily Cheatum   |
| Mental Health Advocate  |                     |
| Mental Skills Coach   |                     |
| Mental Skills Coach   | Francisco Rodriguez |
|   |                     |

|  |  | Adam Rodrigues  |
|--|--|---|
|  |  | Jen Bath  |
|  |  | Hannah Barrentine Ryan Stiles   |
| Emotional Support Dog  |  |   |
| Papago Park Operations   |  |   |
| Director, Facilities & Field Op  | perations  | Josh Warstler   |
|  |  | Jeff Winson   |
|  |  | Nick Wolcot   |
|  |  | Brad Guzmar   |
|  |  |   |
| Coordinator, Minor League Fi   | ield Operations  | Jayson Cluf   |
|  |  | Owen Breithaup  |
|  |  |   |
|  |  |   |
| Sports Turf Tech II  |  | Marqus O'Bryan  |
|  |  | Patrick Restemaye   |
|  |  | Ben Whitefield  |
| Sports Turf Tech I   |  | Austin Brown  |
| Executive Performance Chef<br>Executive Sous Chef  |  |   |
| Sacramento River Cats (AA  | Α)   |   |
| Manager  |  | Athletic Trainer  |
| Pitching Coach   |  | Athletic Trainer Brian Reinke   |
| Hitting Coach  |  | Strength & Conditioning Coach Eric Woo  |
| Fundamentals Coach   | Jolbert Cabrera  |   |
| Richmond Flying Squirrels  | (AA)   |   |
| Manager  |  | Fundamentals Coach Gary Davenpor  |
| Pitching Coach   |  | Athletic Trainer  |
| Hitting Coach  | Danny Santin   | Strength & Conditioning CoachMatt Jordan  |
|  |  |   |
| Eugene Emeralds (Class-A   |  |   |
| Manager  | Carlos Valderrama  |   |
| Manager  | Carlos Valderrama<br>Alain Quijano                                 | Fundamentals Coach Eliezer Zambrand Athletic Trainer Tim Vigue Strength & Conditioning Coach Nicholas Fajardo   |
| Manager<br>Pitching Coach<br>Hitting Coach   | Carlos Valderrama<br>Alain Quijano                                 | Athletic Trainer Tim Vigue  |
| Manager<br>Pitching Coach<br>Hitting Coach<br>San Jose Giants (Class A)  | Carlos Valderrama<br>Alain Quijano<br>Cory Elasik                  | Athletic Trainer Tim Vigue Strength & Conditioning Coach Nicholas Fajarde                                       |
| Manager<br>Pitching Coach<br>Hitting Coach<br>San Jose Giants (Class A)<br>Manager   | Carlos Valderrama<br>Alain Quijano<br>Cory Elasik<br>Lipso Nava    | Athletic Trainer Tim Vigur Strength & Conditioning Coach Nicholas Fajarde Fundamentals Coach Jeremiah Knacksted |
| Manager<br>Pitching Coach<br>Hitting Coach<br>San Jose Giants (Class A)<br>Manager<br>Pitching Coach   | Carlos Valderrama Alain Quijano Cory Elasik Lipso Nava Dan Runzler | Athletic Trainer  |
| Manager<br>Pitching Coach<br>Hitting Coach<br>San Jose Giants (Class A)<br>Manager<br>Pitching Coach<br>Hitting Coach  | Carlos Valderrama  | Athletic Trainer  |
| Manager<br>Pitching Coach<br>Hitting Coach<br>San Jose Giants (Class A)<br>Manager<br>Pitching Coach<br>Hitting Coach<br>Arizona League Giants Blac<br>Manager   | Carlos Valderrama  | Athletic Trainer  |
| Manager Pitching Coach Hitting Coach San Jose Giants (Class A) Manager Pitching Coach Hitting Coach Arizona League Giants Blac Manager   | Carlos Valderrama  | Athletic Trainer  |
| Manager Pitching Coach Hitting Coach San Jose Giants (Class A) Manager Pitching Coach Hitting Coach Arizona League Giants Blac Manager   | Carlos Valderrama  | Athletic Trainer  |
| Manager Pitching Coach Hitting Coach San Jose Giants (Class A) Manager Pitching Coach Hitting Coach Arizona League Giants Blac Manager Pitching Coach Hitting Coach Hitting Coach  | Carlos Valderrama  | Athletic Trainer  |
| Manager Pitching Coach Hitting Coach San Jose Giants (Class A) Manager Pitching Coach Arizona League Giants Blac Manager Pitching Coach Hitting Coach Hitting Coach Arizona League Giants Orar   | Carlos Valderrama  | Athletic Trainer  |
| Manager Pitching Coach Hitting Coach  San Jose Giants (Class A)  Manager Pitching Coach  Manager Pitching Coach Hitting Coach Hitting Coach  Manager Pitching Coach  Manager  Arizona League Giants Orar  Manager  Manager  Manager  Pitching Coach  |  | Athletic Trainer  |
| Manager Pitching Coach Hitting Coach Manager Pitching Coach Mitching Coach Mitting Coach Manager Manager Mitching Coach Manager  |  | Athletic Trainer  |
| Manager Pitching Coach Hitting Coach Manager Pitching Coach Hitting Coach Hitting Coach Arizona League Giants Blace Manager Pitching Coach Hitting Coach Arizona League Giants Orar Manager Pitching Coach Hitting Coach   |  | Athletic Trainer  |
| Manager Pitching Coach Hitting Coach Manager Pitching Coach Mitching Coach Hitting Coach Mitching Coach Hitting Coach Manager Mitching Coach Mitching Coach Mitching Coach Mitching Coach Mitting Coach  | Carlos Valderrama  | Athletic Trainer  |
| Manager. Pitching Coach. Hitting Coach. San Jose Giants (Class A) Manager. Pitching Coach. Hitting Coach. Pitching Coach.   | Carlos Valderrama  | Athletic Trainer  |
| Manager Pitching Coach Hitting Coach San Jose Giants (Class A) Manager Pitching Coach Hitting Coach Manager Pitching Coach Hitting Coach Hitting Coach Manager Pitching Coach Hitting Coach Hitting Coach Pitching Coach Hitting Coach Hitting Coach Hitting Coach Hitting Coach Dominican Summer League Manager Pitching Coach Hitting Coach Hitting Coach Hitting Coach Hitting Coach  | Carlos Valderrama  | Athletic Trainer  |
| Manager Pitching Coach Hitting Coach San Jose Giants (Class A) Manager Pitching Coach Hitting Coach Manager Pitching Coach Hitting Coach Manager Pitching Coach Hitting Coach Manager Pitching Coach Hitting Coach Hitting Coach Hitting Coach Hitting Coach Hitting Coach Hitting Coach Pitching Coach Pitching Coach Hitting Coach Hitting Coach Hitting Coach Hitting Coach Hitting Coach Hitting Coach   | Carlos Valderrama  | Athletic Trainer  |
| Manager Pitching Coach Hitting Coach San Jose Giants (Class A) Manager Pitching Coach Hitting Coach Manager Pitching Coach Hitting Coach Hitting Coach Manager Pitching Coach Pitching Coach Hitting Coach Dominican Summer League |  | Athletic Trainer  |
| Manager Pitching Coach Hitting Coach San Jose Giants (Class A) Manager Pitching Coach Hitting Coach Manager Pitching Coach Hitting Coach Hitting Coach Manager Pitching Coach Hitting Coach Hitting Coach Pitching Coach Hitting Coach Hitting Coach Hitting Coach Hitting Coach Dominican Summer League Manager Pitching Coach Hitting Coach Hitting Coach Hitting Coach Hitting Coach  | Carlos Valderrama  | Athletic Trainer  |

233

## **Baseball Operations Executives**

Farhan Zaidi

#### President, Baseball Operations

Scott Harris General Manager



#### J.P. Ricciardi >>> Senior Advisor to the President of Baseball Operations

Ricciardi enters his fourth season with the Giants as Senior Advisor to the President of Baseball Operations. Prior to his current role, Ricciardi spent eight seasons as a Special Assistant to then General Manager Sandy Alderson in the New York Mets front office after being appointed to the position on November 2, 2010. From November 14, 2001 through the end of the 2009 season, Ricciardi served as the fourth General Manager in Toronto Blue Jays history.

Ricciardi began the first of his 16 years in the Oakland Athletics organization in 1986, working as a New England Area Scout with the A's while also serving as a minor league instructor. He held that role until he became the A's East Coast Scouting Supervisor following the 1992 season. Ricciardi was named the club's National Crosschecker in 1994.

He became a Special Assistant to the General Manager for the A's in 1996, working under two General Managers in Alderson and Billy Beane. In 1999, Ricciardi was appointed the Director of Player Personnel for Oakland and remained in that role until being named the Blue Jays GM in 2001.

In 2000, Ricciardi was a member of the selection committee for the gold-medal winning 2000 United States Olympic Baseball team and was also part of the 1999 Pan American Baseball selection committee.

The Massachusetts native began his post-baseball playing career as a coach for Shorteason Oneonta of the New York-Penn League in the Yankees organization from 1982-1984 before working as a coach for rookie-level Helena of the Pioneer League in the Brewers organization in 1985. He spent two seasons as an infielder in the New York Mets' organization after signing as a non-drafted free agent, playing for Little Falls (A) of the New York-Penn League in 1980 and Shelby (A) of the South Atlantic League in 1981.

Ricciardi attended St. Leo University where he played baseball and was inducted into the school's Athletic Hall of Fame in 2003. He played baseball for St. Peter-Marian High School and was part of the 1977 High School State Championship team. In 2008, he was inducted into the St. Peter Marian's High School Hall of Fame. Ricciardi also coached boy High School basketball for 11 years at Holy Name High School in Worcester, MA, advancing to the State Finals in Division 1 three times.

Ricciardi and his wife, Diane, have been married for 38 years and have two sons, Dante (25), and Mariano (23). His son, Dante, is currently a scout with the Boston Red Sox and Mariano is currently a player in the Oakland A's system.



#### John Barr >>> Senior Advisor to the President of Baseball Operations

John Barr will begin his 38th season as a baseball executive and his 15th season with the Giants. In December of 2019, Barr was honored as the Scout of the Year for the East Coast region, an award voted on by his peers. Under Barr's guidance, the Giants have drafted players such as 2010 Rookie of the Year and 2012 National League MVP Buster Posey and All-Stars Brandon Crawford and Brandon Belt among many others; (Logan Webb, Tyler Rogers, Austin Slater, Steven Duggar) all of whom contributed to the Giants' successful 2021 season.

The Audubon, NJ, native entered the front office ranks in 1984 with the New York Mets as Administrative Assistant to Minor Leagues and Scouting where he remained until becoming the East Coast Supervisor for the Minnesota Twins in 1988. As Scouting Director for the Baltimore Orioles, (1989-90), Barr was responsible for selecting first rounders Ben McDonald ('89) and Hall of Famer Mike Mussina ('90). He served as Assistant General Manager for the San Diego Padres (1991-93) before returning to the New York Mets (1994-97) as Scouting Director. Barr then spent ten years (1998-2007) with the Los Angeles Dodgers as East Coast Supervisor.

Barr was inducted into the Mid Atlantic Scouts Hall of Fame in November of 2008 and then inducted into the Professional Scouting Hall of Fame during the summer of 2009. He received the "Legends in Scouting Award" in January 2019 at the Professional Baseball Scouts Foundation Awards Dinner. The Rider University graduate resides in Haddonfield, NJ, with his wife, Marianne.



#### Jeremy Shelley → Vice President, Assistant General Manager

Jeremy Shelley enters his 29th season in San Francisco's baseball operations department, currently serving as Vice President and Assistant General Manager. He assists President of Baseball Operations Farhan Zaidi and General Manager Scott Harris with the day-to day operations of the baseball department including roster management, player acquisitions, player evaluations, Major League rules administration and interpretation, contract negotiations and salary arbitration.

During his time with the Giants he has been a part of nine postseason berths, including four World Series appearances and three Championships.

The Concord, CA native began his career for the Giants as a baseball operations intern in 1994. He was hired full-time as Administrative Assistant, Baseball Operations in 1996. Shelley was later promoted to Director, Baseball Operations in 2006, Senior Director, Baseball Operations/Pro Scouting in 2009 and Vice President, Pro Scouting and Player Evaluation in 2013.

He earned a BS in finance from Santa Clara University in 1995. Shelley and his wife, Suzanne, live in San Mateo with their two daughters.



#### Yeshayah Goldfarb → Vice President, Baseball Resources & Development

Yeshayah Goldfarb enters his 22nd season with the Giants. During his tenure he has become an integral part of a baseball operations team and decision making process that has led to seven playoff seasons, four World Series appearances, and three World Series championships. Goldfarb's daily focus is to strategically ensure each hand-picked staff member and player have the resources and support needed to develop and reach their potential.

Goldfarb graduated Cum Laude from the University of California, San Diego. A former pitcher and team captain, he played four seasons with the Tritons and was elected most inspirational Player by his teammates and also presented with the John Roth Memorial Award (Charlie Hustle) by the coaching staff in 2000.

The Berkeley, CA native began his career with the Giants as a scouting intern and video assistant in 2001 and was hired full time after the season as Assistant, Baseball Operations. Entering the 2016 season Goldfarb was promoted from Senior Director, Minor League Operations and Quantitative Analysis to Vice President of Baseball Operations and has now slid over to the new position of Vice President of Baseball Resources and Development. Goldfarb and his wife, Miranda, have a daughter, Eliana, and a son, Ezra, and reside in Oakland, CA.



#### Colin Cahill → Vice President, Player Performance & Wellness

Colin Cahill embarks on his third season with the Giants in 2022 after joining the club in October of 2019 as the VP of Player Performance and Wellness. In his role with the Giants, Cahill works across Baseball Operations to help drive the organization's efforts to capitalize on advances in medicine, sports science, and technology. Prior to the Giants, Cahill spent 20 years working at the intersection of healthcare and technology in the Bay Area and Boston.

Cahill double-majored while attending Stanford University, earning Bachelor's degrees in both Economics and Biological Sciences. He received his Master's in Biological Sciences from Stanford in 2004 and received his MBA from Stanford Business in 2006.

He lives on the Peninsula with his wife and three kids.



#### Zack Minasian → Vice President, Pro Scouting

Zack Minasian was promoted to his current position of Vice President, Pro Scouting in 2022. He begins his fourth season with the Giants after spending the previous 14 seasons in the Milwaukee Brewers organization, most recently holding the position of Special Advisor – Baseball Operations. For six years he was the Club's Director – Professional Scouting and also worked for the Brewers organization as Manager of Minor League Scouting, Personnel/Coordinator of Pro Scouting and as Baseball Operations Assistant. At 27, Minasian took over as the Brewers' Professional Scouting Director, becoming the youngest Scouting Director in baseball. While with the Brewers, Minasian assisted in the Brewers three playoff appearances, most notably ending a 26-year playoff drought in 2008 and a franchise best 96 wins in 2011. While with Milwaukee, Minasian was a part of acquiring players such as: CC Sabathia, Zack Greinke, Carlos Gomez, Josh Hader, Corey Knebel, Jean Segura and Will Smith among others.

Minasian grew up in a Major League clubhouse beginning at age five and worked as a batboy/clubhouse attendant for his father, Zack Sr., who is the longtime clubhouse manager with the Texas Rangers. Minasian's brother, Perry, is the General Manager for the Los Angeles Angels and his brother, Calvin, is the Director of Equipment & Clubhouse Services for the Atlanta Braves. Minasian is godson to late Hall of Fame manager Tommy Lasorda and his wife, Jo.



#### Paul Bien → Vice President, Baseball Analytics

Paul Bien was promoted to his current position of Vice President, Baseball Analytics in 2022. He enters his 11th season with the Giants and iis responsible for overseeing the organization's baseball analytics department in utilizing data and technology to deliver information to Scouting, Player Development, and Major League coaching staffs. He also provides quantitative research and analysis in support of all aspects of Baseball Operations, with a focus on evaluating potential player acquisitions at all levels.

The Palo Alto, CA native began his career with the Giants in 2012 after previous experience with Northrop Grumman and Accenture. Bien graduated with Bachelor's and Master's Degrees in Electrical Engineering from UCLA, and currently resides in San Francisco, CA.



#### Michael Holmes ➤ Senior Director, Amateur Scouting

Michael Holmes was promoted to his current position of Senior Director, Amateur Scouting in 2022 and enters his fourth season with the Giants. He most recently held the title of Assistant Scouting Director for the Oakland Athletics. While with the A's, Holmes and Farhan Zaidi worked together for 10 years.

Holmes began his professional baseball career in 1997, when he was selected by the A's in the 18th round of the draft out of Wake Forest. With the Demon Deacons, Holmes was a four-year standout from 1994-97 and was named the team's MVP in 1996. After spending four seasons pitching in the lower levels of the A's system, Holmes joined the Wake Forest coaching staff in January, 2001. In addition to coaching at Wake Forest, Holmes spent his summer in 2001 as a Pitching Coach for Brewster in the Cape Cod League.

Holmes started his career as the A's Area Scout in the Carolinas and later served as the A's East Coast Cross-Checker before being named Assistant Scouting Director, a position he held since 2009.



#### Joe Salermo ➤ Senior Director, International Scouting

Joe Salermo enters his 26th season in professional baseball and his 14th full season with the San Francisco Giants, currently serving as the Senior Director of International Scouting, a position he was promoted to in 2022. In his role he oversees the scouting and acquisition of International amateur players as well as Cuban amateur and professional players, while also providing coverage with Asian professional baseball leagues and International professional winter leagues.

Salermo's first year as a scout was with the Mets in 1997, working as an associate scout before becoming the South Florida Area Supervisor with the Mets in 1999. Salermo later won the South Florida Scout of the Year award (2007). He first came to the Giants in 2009 as the Latin American Crosschecker, than became International Crosschecker in 2013, and finally in 2015 became Director of International Scouting.

He was born in Manzanillo, Cuba and came to the United States with his family when he was 10 years old. Salermo played baseball at Monmouth University in New Jersey, and graduated from Kean University with a Bachelor's Degree in Education. He now makes his home in Hallandale Beach, FL.



#### Kyle Haines → Senior Director, Player Development

Kyle Haines will embark on his fourth season with the Giants, currently serving as Senior Director of Player Development, a position he was promoted to in 2022. In just the past three years, San Francisco's minor league chain has risen from 28th overall in 2019 to the 15th-best system ranked by *Baseball America* entering the 2022 season. Giants minor league teams have also recently had a run of success with three teams winning championships in the last three seasons - Sacramento River Cats winning the 2019 Triple-A National Championship, Eugene Emeralds winning the 2021 High-A West Championship and the San Jose Giants capturing the 2021 Low-A West Championship.

Haines is also helping transition the Giants' shift to Papago Park in 2022, the teams new minor league spring training and player development complex in Phoenix.

Haines was selected by the Giants in the 31st round of the 2004 draft and played 10 minor league seasons, including five within the Giants organization. In 2017, he served as the manager for the Richmond Flying Squirrels and was named "Best Manager Prospect" in the Eastern League by Baseball America. Haines also managed Salem-Keizer for two seasons (2015–2016) and spent the 2018 year as Assistant Director of Player Development of Instruction.

He graduated from Eastern Illinois University with a Bachelor's Degree in Kinesiology and Sports Management along with a Minor in Business. He also has an Associate's Degree from Olney Central College. His brother, Andy, is the Hitting Coach for the Pittsburgh Pirates.



#### Craig Weissmann → Special Assistant, Scouting

Craig Weissmann enters his fourth season with the Giants as a Special Assistant to Scouting. He has 30 years of Scouting experience and pitched professionally for 11 seasons.

Most recently he was VP of Player Personnel for the Miami Marlins before moving on to the Dodgers for two years as a Special Assignment Scout.

Weissmann attended USIU in San Diego where he received a Bachelor's Degree in International Relations. He and his wife, Katharine, reside in La Costa, CA.



#### Felipe Alou → Special Assistant to Baseball Operations

Felipe Alou, a man whose name is synonymous with the Giants, returns for his 15th season as a Special Assistant to Baseball Operations after serving as the club's field manager from 2003-06.

The organization named their facility in the Dominican Republic after Alou - The Felipe Alou Baseball Academy, which serves as the headquarters of the Giants' Latin American operations and as the educational training and player development home for the team's international prospects.

The Dominican icon continues a long and storied career with the franchise, beginning with his playing days as a member of the original San Francisco Giants club in 1958.

The 2022 campaign will mark Alou's 67th season in professional baseball. Following a distinguished 17-year playing career that ended in 1974, he was appointed a minor league manager in 1976 and remained in uniform each year through the 2006 campaign. In 13 seasons as a Major League manager, the 1994 NL Manager of the Year posted a 1,033-1,021-1 ledger and became just the 53rd skipper since 1900 to register 1,000 wins. The Haina, Dominican Republic native is the first manager of Latin descent to win 1,000 games in the big leagues, and is only the third foreign-born skipper to reach the milestone (Bruce Bochy, France, 1,926-1,944; and Harry Wright, England, 1,000-825).

Alou became the first Dominican-born manager in Major League history when he assumed control of the Montreal Expos on May 22, 1992. Prior to the 2015 season, Alou was elected into the Canadian Baseball Hall of Fame, acknowledging his work with the Expos.

Primarily an outfielder during his playing days, the second Dominican-born player to reach the Majors (following Ozzie Virgil with the 1956 New York Giants) was a three-time All-Star during a 17-year career with the Giants (1958-63), Milwaukee and Atlanta Braves (1964-69), Oakland Athletics (1970-71), New York Yankees (1971-73), Montreal Expos (1973) and Milwaukee Brewers (1974).

Alou, and his wife Lucie, have two children, Valerie and Felipe, Jr. and make their home in Boynton Beach, FL. He's also the father of daughters Maria, Christia, Cheri and Jennifer, along with sons Jose, Moises, Felipe Jose and Luis.

6 SFGIANTS.COM



#### Ron Wotus >>> Special Assistant to Baseball Operations

BASEBALL OPERATIONS

Ron Wotus will begin his 35th year within the Giants organization and his first as Special Assistant to Baseball Operations. In his new role, Wotus serves as a mentor to the coaching staff and players at both the major and minor league levels and provides on field instruction. He attends Giants Spring Training Camp in Scottsdale, AZ and visits the minor league affiliates each year.

Prior to his new role with the organization. Wotus completed his 24th season on the Giants Major League coaching staff last year. The longest-tenured coach in franchise history, he joined the Giants' staff in 1998 and worked under Dusty Baker, Felipe Alou, Bruce Bochy and Gabe Kapler, working as a Bench Coach and Third Base Coach.

Wotus was one of just six individuals since 1900 to serve as a Giants coach for at least 10 years, joining Mark Gardner (15 years, 2003-2017), Larry Jansen (12 years, 1954 and 1961-71), Bob Lillis (11 years, 1986-96), Dave Righetti (18 years, 2000-2017) and Wes Westrum (10 years, 1958-63 and 1968-71).

He has worked with four players that have won NL Gold Gloves under his watch: J.T. Snow (1999, 2000), Omar Vizquel (2005, 2006), Brandon Crawford (2015, 2016, 2017, 2021) and Joe Panik (2016).

Wotus coached at Class-A Clinton (Iowa) in 1990 before managing in San Francisco's minor league system for seven years from 1991-97. His clubs, ranging from Class-A to Triple-A, reached the playoffs in every year but one. He was twice named Manager of the Year, while posting an overall record of 554-412 (.574). Wotus was the manager of Class-A Advanced San Jose Giants (1991-92), Double-A Shreveport Captains (1993-95) and Triple-A Phoenix Firebirds (1996-97). He was named California League Manager of the Year in 1991 after leading San Jose to a 92-44 record. In 1997, he was named Pacific Coast League Manager of the Year after the Firebirds finished 88-55, winning 41 of their final 51 games. Wotus became the Giants Third Base Coach in 1998 under manager Dusty Baker and served as Bench Coach from 1999-2017 under Baker, Felipe Alou and Bruce Bochy.

The Connecticut native has been in professional baseball for just about his entire adult life. The Pirates selected him in the 16th round in 1979 and he enjoyed an 11-year professional career, including parts of the 1983 and 1984 seasons with Pittsburgh. A middle infielder, Wotus went 12-for-58 in parts of two seasons with the Pirates. He made his Major League debut on Sept. 3, 1983 in Atlanta and recorded his first big league hit, a single, off the Dodgers' Orel Hershiser at Los Angeles on July 4, 1984. His final two seasons as a player came with the Giants' Triple-A affiliate in Phoenix in 1988 and 1989.

Wotus graduated from Bacon (Colchester, CT) Academy in 1979. He and his wife, Laurie, reside in Pleasant Hill, CA.



#### Sam Geaney >>> Special Assistant to Baseball Operations

Sam Geaney begins his first year in the Giants organization after having spent the previous seven years with the San Diego Padres (2014-21), leading the organization's player development department. Geaney was named as Director of Player Development on October 20, 2014 and later promoted to Senior Director following the 2018 season. Geaney was tasked with overseeing several top Padres prospects such as Fernando Tatis Jr., Chris Paddack, Ryan Weathers and Dinelson Lamet.

Prior to joining San Diego, Geaney spent the previous nine seasons (2006-14) with the Oakland Athletics and the last three as the club's Coordinator of International Scouting.

Geaney began his career in baseball as an intern for the Athletics' baseball operations department in 2006 before joining the staff full-time in 2007 as an assistant in the scouting department as well as serving as an area scout for Northern California. After being promoted to coordinator of scouting with the A's, he was named the club's Coordinator of International Scouting in January of 2012.

Geaney graduated from the University of California, Berkeley in 2007 with a degree in Political Science.

#### **Baseball Operations Staff**



#### Karen Sweeney ➤➤ Executive Assistant, Baseball Operations & Administration

Karen Sweeney enters her 34th season in the organization. Sweeney started her baseball career with the Giants in 1989 as Assistant to the Scouting Director. In 1993 she started her role as Executive Assistant to the General Manager. In her role as Executive Assistant, Baseball Operations and Administration, Sweeney coordinates many aspects in the day-to-day operations of scouting, player development and front office Major and Minor League baseball operations. She is a native Californian and resides in San Francisco, CA.



#### Clara Ho-Frawley >>> Director, Baseball Personnel Administration

Clara Ho-Frawley enters her 18th season with the Giants' Baseball Operations department after spending her first season with the Legal department. She is responsible for risk management and workers' compensation for players and Baseball Operations' personnel. She oversees Minor League player benefits, MLB's Continuing Education Program (CEP), collaborates in oversight of department financial and budgetary processes, the player education and cultural development program, and supports other areas of Major and Minor league administration. She received her BA in Business with an emphasis in Human Resources and Organizational Behavior at Texas A&M University and earned a Master's in Sport Management from the University of San Francisco. Athletically, she was an NCAA Scholar-athlete, All-American swimmer and USA National Team member. Ho-Frawley resides in the Bay Area with her husband and two sons.



#### Jose Bonilla → Director, International Operations & Baseball Administration

Jose Bonilla enters his 12th season with the Giants and is responsible for day-to-day communication and coordination with international scouting personnel, collaborates in helping oversee the Felipe Alou Academy in the Dominican Republic, while also providing support in a variety of baseball operations related areas. He received his B.A. in Economics from the University of California, San Diego, and received his Master's in Sport Management from the University of San Francisco. Bonilla lives in Fresno with his wife, Caroline and daughter, Jacqueline.



#### Dr. Shana Alexander >>> Director, Mental Health & Wellness, & EAP

Dr. Shana Alexander enters her third year with the Giants as the Director of Mental Health & Wellness & EAP, where she is responsible for off the field mental health needs of players and staff. Alexander earned her Bachelor's Degree from UC Davis and her Master's and Doctorate at Argosy University in Santa Ana, CA. She was trained as a generalist but specializes in sport and health psychology. Alexander has also worked internationally in Sydney, Australia and also in many other diverse settings. She was born in Lawrence, KS but calls Northern California home.



#### Caleb Whang >>> Director, Software Engineering, Baseball Systems

Caleb Whang enters in his seventh season in the Giants front office, and his 35th season as a Giants fan. He is responsible for leading technology initiatives for the Baseball Operations data and application platforms. He was born and raised in San Francisco and currently resides in Southern California with his wife Susan, and their two children, CJ and Olive.



#### Michael Schwartze → Director, Baseball Analytics

Michael Schwartze enters his fifth season with the Giants. He provides research and analysis in support of various areas of Baseball Operations, focusing on support for the Major League team and Player Development staff. The Tacoma, WA native earned a Bachelor of Art's Degree in Economics and Finance from Seattle University and currently resides in San Francisco, CA.



#### Josh Herzenberg → Assistant Director, Player Development

Herzenberg enters his first year with the Giants after a two-year stint with the Lotte Giants of the KBO, most recently as the Director of Research & Development and International Scouting. Prior to his time with Lotte, Herzenberg spent three years in Amateur Scouting and Player Development with the Los Dodgers, serving as an area scouting supervisor and a minor league coach. Herzenberg obtained a Master's degree in Sports Industry Management from Georgetown University and a Bachelor's degree in Business Economics from SUNY Oneonta, where he was a member of the baseball team as a left-handed pitcher. Originally from White Plains, NY, Herzenberg resides in Scottsdale, AZ.



#### Laura Núñez >>> Assistant Director, Player Development - Education

Laura Núñez enters her seventh season with the Giants and is responsible for the academic progress, acculturation and life skills program for all Latin American minor league players in the Dominican Republic and affiliates in the United States. She is a graduate of Universidad Accion Pro-Educacion y Cultura in Santo Domingo, Dominican Republic where she is originally from. She currently resides in Tempe, AZ.



#### Gabriel Alvarez >>> Manager, Minor League Operations

Gabriel Alvarez enters his 16th season with the Giants. He oversees the day-to-day minor league operations, including player education and the acculturation program. Alvarez is a graduate from the University of Southern California. Originally from Anaheim Hills, CA, Alvarez resides in Scottsdale, AZ.

## Yo Miyamoto >>> Manager, Baseball Video Systems



Yo Miyamoto enters his 10th season with the Giants. He manages the capture and use of video by the Major League team and assists the coaching staff with their replay review efforts. Miyamoto also provides technical input on infrastructure and resourcing needs throughout the organization. A Peninsula native, Yo earned his Bachelor's degree in Electrical Engineering from UC San Diego and is wrapping up his Juris Doctor degree at the Concord School of Law.

BASEBALL OPERATIONS STAFF

#### Greg Starek ➤➤ Senior Data Scientist

Greg Starek begins his third season with the Giants after joining the team in August of 2019. Prior to working in baseball with the Giants, Starek led artificial intelligence research and development at Ezoic in Carlsbad, CA from June 2016 until taking his job here with the Giants. He earned his Bachelor's Degree in Biology from UCLA in 2007, his Master's from the University of Basel (Switzerland) in Molecular Biology in 2010 and his PhD, also from Basel, in Theoretical Biophysics in 2014. During his time in Basel, he was the head football coach and offensive coordinator for the city's Basel Meanmachine, leading the team to its first ever Swiss national championship in 2010.



#### Brian Huey >>> Data Scientist

Brian Huey enters his fifth season with the Giants where he works on statistical inference to support Baseball Operations. He holds undergraduate and graduate degrees from University of California, Berkeley. Originally from Pacifica, CA, he currently resides in Oakland, CA with his partner Sarah.



#### Simon Ricci >>> Baseball Operations Analyst

Simon Ricci enters his second full season as a Baseball Operations Analyst with the Giants, where he primarily works on player development and player evaluation with the R&D department. He spent the summer of 2018 as a Baseball Operations Intern with the Houston Astros and the summer of 2019 as an R&D Intern with the Chicago Cubs before joining the Giants in September 2020. Ricci graduated from the California Institute of Technology with a degree in physics, where he also ran on the cross country team and captained the track and field team. A native Chicagoan, he lives in San Francisco.



#### Rohanna Pacheco >>> Baseball Operations Analyst

Rohanna Pacheco enters her second season with the Giants as a Baseball Operations Analyst where she will be supporting the Major League team on in-game strategy and player development. Pacheco was born and raised in Venezuela and graduated from the University of Houston-Victoria with a background in Systems Engineering and Information Systems. She was part of the first class of the MLB Diversity Fellowship Program and later was hired by the Padres. She spent three years in San Diego supporting various departments in Baseball Operations, specifically R&D and Player Development.



#### Mark Ferraro >>> Baseball Operations Analyst

Mark Ferraro enters his second season with the Giants as a Baseball Operations Analyst, supporting the Player Development staff with research and analysis. He obtained a Bachelor of Science degree at Cornell University, a PhD at The University of Texas at Austin, and most recently was a postdoctoral fellow at Sandia National Laboratories. Ferraro is originally from New Jersey and spent the last four years in Albuquerque, NM with his fiancée, Suzy.



#### Jimmy Kerr ➤>> Baseball Operations Analyst

Jimmy Kerr is entering his first season with the Giants as a Baseball Operations Analyst, supporting the Major League staff and working primarily as a hitting analyst. He attended the University of Michigan where he played baseball and got his degree in Industrial and Operations Engineering. Kerr was drafted in 2019 by the Detroit Tigers and made it to High-A in 2021 before retiring to join the Giants staff.



#### Amanda Glazer >>> Baseball Operations Associate Analyst

Amanda Glazer is entering her third season with the Giants in her role as a Baseball Operations Associate Analyst. In her role, she uses statistics and data analysis to support the Baseball Operations staff. A lifelong Giants fan, Glazer earned her Bachelor's degree in Mathematics and Statistics with a minor in Computer Science from Harvard University. Glazer is currently in her third year of a Statistics PhD at UC Berkeley where her research focuses on casual interference. Originally born and raised in Davis, CA, Glazer now lives in Berkeley.



#### Kevin Deggelman → Staff Software Engineer, Baseball Systems

Kevin Deggelman enters his third season with the Giants after joining the team in July of 2019. He is responsible for building out data pipelines and web applications for the baseball operations team. Prior to joining the Giants, Deggelman worked at a variety of tech companies in the Bay Area, and received his Bachelor's Degree in Computer Science from UCLA in 2010. Deggelman currently lives in the Bay Area with his wife and two daughters.



#### Alex Case ➤>> Senior Software Engineer, Baseball Systems

Alex Case enters his sixth season in the Giants front office. He is responsible for building internal web applications and incorporating new technology to support Baseball Operations objectives. Born and raised in the Central Valley, he received a Bachelor's and Master's degree in Computer Science from the University of the Pacific in Stockton, CA. Case currently resides in Stockton with his wife Susana and their son Luca.



#### Eddie Elliott >>> Senior Software Engineer, Baseball Systems

Eddie Elliott enters his first full season with the Giants front office, designing and developing data visualizations to support Baseball Operations. He received a Bachelor's degree in Computer Science from UC Berkeley and a Master's in Visual Studies from MIT. Prior to joining the Giants he produced visuals at MLB, including FieldVision animation and several Baseball Savant graphics. Elliott resides in San Rafael with his wife, Megan, and their son, Levi.



#### Jack McGeary >>> Software Engineer, Baseball Systems

Jack McGeary enters his fourth season with the Giants and his second as a Software Engineer, Baseball Systems. He spent his first two years as a Baseball Operations Analyst, supporting the Major League team on in-game strategy and player development. McGeary is a former Minor League pitcher and Stanford University graduate with a degree in Classics. Born and raised in Boston, McGeary has called California his home for the last decade.



#### Robert Bertucci >>> Software Engineer, Baseball Systems

Robert Bertucci enters his third season with the Giants as a Software Engineer, Baseball Systems. He is responsible for building data pipelines and infrastructure for the Baseball Operations team. Bertucci was a pitcher at MIT during one of the most successful stretches in school history, and he recorded the final out in the team's first ever NEWMAC conference championship. He graduated with a degree in Electrical Engineering and Computer Science. Prior to joining the Giants, he worked for an energy company in Dallas, TX.



#### Krystine Xie >>> Software Engineer, Baseball Systems

Krystine Xie enters her second season with the Giants after joining the organization in August 2021 as a software engineer in Baseball Operations. She holds a BSc. in Kinesiology from McGill University and a Doctor of Physical Therapy degree from University of Melbourne. Prior to joining the Giants, she was a physical therapist and an athletic trainer. She was born and raised in Montreal, QC, and currently resides in Mountain View, CA.



#### Matt Fong >>> Software Engineer, Baseball Systems

Matt Fong enters his fourth season with the Giants after joining the club in April of 2019. He is responsible for building data pipelines and infrastructure for use by the Baseball Operations Analysts. A lifelong Giants fan who grew up in nearby Fremont, CA, Fong graduated from UC Berkeley with a Bachelor's in EECS and Bioengineering (2014) and a Master's in Computer Science (2015). Fong and his wife, Stephanie, currently reside in Sunnyvale, CA.



#### Matt Chan ➤ Performance Research Scientist

Matt (Ming-Sheng) Chan enters his third season with the Giants. Chan's responsibility is to provide thought leadership to the front office on performance science and biomechanics related topics. He works across all departments to integrate baseball analytics, sports science, and biomechanics to identify and maximize baseball talents. Chan is originally from Taiwan, and he completed his Ph.D. from the University of Southern California in Biokinesiology with an emphasis in Biomechanics.



#### Ericber Jiménez Francisco → Performance Science Analyst

Ericber Jiménez enters his second season with the Giants. As a Performance Science Analyst, Dr. Jiménez is responsible for developing biomechanics initiatives within the analytics and player development departments. Dr. Jiménez is closely involved in the biomechanical assessment of players, based on in-game and in-lab data. The Dominican Republic native completed his PhD at the University of Massachusetts Amherst and resides in Phoenix with his wife Yanil.



#### Alek Diffendaffer ➤ Biomechanist

Alek Diffendaffer enters his first full year with the Giants in Baseball Operations. As the biomechanist, Diffendaffer is responsible for evaluating players for performance enhancement and injury prevention using different motion capture systems throughout the organization and providing biomechanical reports back to coaches, coordinators and the front office. Diffendaffer is also responsible for managing and operating the biomechanics laboratories housed in the Papago complex in Arizona. The Colorado native received his Master's degree in Biomechanics from the University of Nebraska at Omaha and resides in Gilbert with his wife and three children.

240 — SFGIANTS.COM



## Patrick Yount >>> Coordinator, Baseball Video Systems



Patrick Yount enters his seventh season with the Giants. He supports the Major League team's replay review efforts and coordinates all aspects of the organization's baseball video systems. The Deerfield Beach, FL native earned his Master's degree in Computer Science from Florida State University and resides in Hercules, CA with his wife, Leah, and children, Eleanor, Thomas, and Benjamin.

BASEBALL OPERATIONS STAFF



#### Mike Navolio >>> Coordinator, Amateur Scouting

Mike Navolio enters his eighth season with the Giants and third season in his current role. He coordinates the draft operations for the Club and helps manage all player information related to scouting, selecting, and signing players eligible for the amateur draft. He serves as a liaison between the front office and the amateur scouting staff through daily communication and administrative support. Navolio was born and raised in Walnut Creek, CA and is a graduate of Cal Poly - San Luis Obispo. He currently resides in Lafayette, CA with his wife, Chelsey and dog, Vino.



#### Jake Koch >>> Coordinator, Minor League Operations

Jake Koch embarks on his third season with the Giants and his first as the Coordinator of Minor League Operations. In 2019, he worked in the Dominican Republic with the Tampa Bay Rays organization working with their International Operations department. From 2016-2018, Koch was a Minor League Video/Advance Scouting Intern with the Cleveland Indians organization and in 2015 he worked as a Minor League Video Intern with the Houston Astros organization. Koch graduated from Xavier University (OH) with a Major in Sports Management & Minor in Business and attended Irvington High School in Fremont, CA. He currently resides in Mesa, AZ with his fiancée Erica.



#### Nicholas Horning >>> Coordinator, Minor League Video & Technology

Nick Horning is beginning his first season with the Giants, his sixth in the industry. He manages all video and technology processes within Player Development from the DR to AAA. Horning graduated from The University of Texas at Austin with a degree in Sport Management where he began his baseball career as a student manager for the Texas Longhorns baseball program. Originally from Fond du Lac, WI, he currently lives in Scottsdale, AZ.



#### Josh Zimmerman >>> Assistant, Baseball Operations

Josh Zimmerman enters his fifth season with the Giants and third in his current role. He is responsible for providing operational support and analysis in the areas of Pro Scouting and Baseball Administration. The Bay Area native graduated from the University of Michigan with a degree in Political Science and was a Student Manager for the Wolverines' baseball team.



#### Eleanor Martin >>> Assistant, Baseball Operations

Eleanor Martin enters her third season with the Giants, first season in current role. She provides support across day-to-day Baseball Operations, with a focus on major league advance, amateur scouting and minor league operations. She graduated from the University of Wisconsin-Madison with a Bachelors in Finance and Risk Management, where she earned Academic All Big-10 honors in rowing. Martin is originally from Evanston, IL and currently resides in San Francisco.



#### Nick Lobb >>> Assistant, Performance Science

Nick is entering is first season with the Giants. He is primarily responsible for coordinating the collection of in-game player tracking data across major and minor league stadiums. He also assists in various biomechanics analysis projects. Lobb is originally from northwest Washington and completed both his undergraduate and Master's degrees at Boise State University in Boise, ID.



#### Kiana Pancino >>> Baseball Operations Fellow

Kiana Pancino enters her second season with the Giants as the Baseball Operations Fellow and provides support throughout the baseball operations department. She graduated from Stanford University with a BS in Engineering, where she earned Pac-12 All-Academic honors in Softball. Pancino is originally from Huntington Beach, CA, where she currently resides.



#### Roland Chandler >>> Associate, Baseball Operations

Roland Chandler is entering his first season with the Giants. In his role he supports the day to day needs of Baseball Operations, with a focus on scouting operations. Prior to the Giants, Roland worked for the Arizona Diamondbacks in Corporate Partnerships & as a part-time scout. He is a native of Oakland, CA who played baseball at Skyline High School before continuing his playing career at Florida A&M University.



#### Alec Rainsford ➤➤ Associate, Baseball Video Systems

Alec Rainsford enters his fourth season with the Giants and his first in the Baseball Video Systems department. In this role he will provide video support for coaches, players, and non-uniform staff throughout the Major League Season. Rainsford played four seasons of baseball at Whitman College and graduated with a degree in Psychology. Raised in Mill Valley, CA, Rainsford currently resides in San Francisco.

#### **Zack Minasian**



#### Brandon Anderson ➤ Pro Scout

Brandon Anderson begins his first season with the San Francisco Giants after spending 2021 as a Hawk-Eye Operator for the Triple-A affiliate of the Boston Red Sox. He was drafted in the 41st round of the 2003 MLB Draft by the Colorado Rockies before playing college baseball at Rowan College of Gloucester County and Georgia College & State University. He went on to play in the Frontier League for six seasons before joining the amateur coaching ranks, most recently at Noble and Greenough School and the Nokona Baseball Club in Massachusetts.



#### Ellis Burks >>> Pro Scout

Ellis Burks enters his fourth season as a Pro Scout after spending the 2018 season as a Special Assistant for Scouting. He served as a Special Instructor for the Giants in 2017 during Spring Training. He was originally acquired by the Giants on July 31, 1998 from the Colorado Rockies in exchange for OF Darryl Hamilton and RHP Jim Stoops. Burks played all or part of 18 seasons in the Majors with Boston (1987-1992), Chicago-AL (1993), Colorado (1994-98), San Francisco (1998-2000), Cleveland (2001-03) and Boston (2004). After the 2005 season, Burks joined the Indians' front office staff as a Special Assistant to the General Manager.



#### Keith Champion → Pro Scout

Keith Champion enters his 41st season in professional baseball and his 11th season with the San Francisco Giants, currently serving as a Pro Scout. Additionally, Champion evaluates talent at the Major League level. Champion signed originally with St. Louis in 1982 and played for three years with the Cardinals organization. He began working as a scout with the Giants in 2012. Over his career he has been inducted to the Granite City, IL Sports Hall of Fame and the Missouri State University Sports Hall of Fame. In 2017, he was inducted into the Greater St. Louis Amateur Baseball Hall of Fame. Champion was born in Granite City, IL and currently lives in Ballwin, MO. He has three children named Claire, Julia, and Christopher.



#### Jim D'Aloia >>> Pro Scout

Jim D'Aloia begins his third season as a Pro Scout with the Giants in 2022 after spending the previous nine seasons in the pro scouting department with the New York Mets. D'Aloia was promoted to Director of Professional Scouting in 2011 before another promotion to Senior Director, Professional Scouting. Prior to his time in New York, D'Aloia served as a Pro Scout with the Blue Jays from 2005-2010 and was Toronto's Pro Scout of the Year in 2009. Prior to his work in pro scouting, he served as the Chief Financial Officer for Robert Wood Johnson Medical School in New Brunswick, NJ. As a player, he was selected in the 33rd round of the 1980 free agent draft and was a member of three minor league championship teams in the Yankees system. He and his wife, Carol, have been married for 34 years and have two children, James, who graduated from The New Jersey Institute of Technology with a Mechanical Engineering Degree, and Michael, who graduated from Rutgers with an Economics Degree. They also have two grandchildren, James and Reese.



#### Steve Decker >>> Pro Scout

Steve Decker enters his 28th season with the Giants organization and his fourth season as a Pro Scout. He began his coaching career in in 2001 with Salem-Keizer, where he spent two seasons before coaching with Triple-A Fresno from 2003-04. Decker made his managerial debut in 2005 with Salem-Keizer, where he remained through the 2007 season. He managed Class-A Advanced San Jose in 2008, Double-A Connecticut in 2009 and Triple-A Fresno from 2010-11. From 2012-2014, Decker worked as the Giants' Coordinator for Instruction and Minor League hitting. He joined the Major League staff in 2015 as a Hitting Coach. As a player, Decker saw action over seven big league seasons with the Giants, Marlins, Rockies and Angels. Decker and his wife, Maite, reside in Keizer, OR, and have one daughter, Hailev.



#### Ben McDonough → Pro Scout

Ben McDonough embarks on his third season as a Pro Scout with the Giants after nearly nine years with the Milwaukee Brewers. In his time with the Brewers, McDonough worked his way from an intern in pro scouting to his most recent position of Pro Scouting Cross Checker, which he had held from November 2017 until being hired by the Giants. He attended the University of Arizona and received a Bachelor of Sciences Degree in Business Management in 2010. McDonough and his wife, Emily, make their offseason home in Phoenix, AZ.



#### Yadalla Mufdi >>> Pro Scout

Yadalla Mufdi begins his first season with the San Francisco Giants after spending the previous three seasons with the Detroit Tigers, most recently holding the position of Major League Scout. Mufdi played two years of baseball at Catawba College before graduating from Barry University with a Bachelors in Sports Management and a Minor in Business Administration. He currently resides in West Palm Beach, Florida with his wife, Diana, and their two daughters, Emma and Mila.







Ross Pruitt joins the Giants for his third season after spending the prior four years working as a Pro and Amateur Scout with the Milwaukee Brewers. He began his time in Milwaukee as a Pro Scout from 2016-2017 before taking a dual role as a Pro/Amateur scout in November, 2017. Prior to his time on the scouting side, he worked as a Minor League Operations Intern with the Brewers from 2014 to early 2015. His career in baseball began with the Houston Astros, where he worked in sales from May 2012-December 2013. He received his Bachelor of Arts Degree in Business Administration and Sports Management from Heidelberg University in Tiffin, OH where he also played baseball.

PRO SCOUTING STAFF

#### Steve Riha >>> Pro Scout

Steve Riha is in his third season as a Pro Scout with San Francisco after a second stint with the Chicago Cubs organization as a scout in 2019. From November 2014-October 2018, Riha was the National Cross Checker for the Milwaukee Brewers. Prior to that role, Riha worked for the Cubs for 14 years from 2000-2014 in various roles that included serving as an Area Scout for Texas and Louisiana from 2000-2005. He served as the Midwest Regional Supervisor from December 2005-2014. Riha earned his Bachelor's Degree in Accounting and Finance from McNeese State University in 1991.



#### Ryan Thompson >>> Pro Scout

Ryan Thompson joined the Giants in October, 2019 and is in his third season with the organization after spending the previous nine years with the Milwaukee Brewers. He served as a Pro Scout with Milwaukee from 2010-2017 before serving as the Pro Scouting Cross Checker with the Brewers from September 2017 until being hired by San Francisco. Prior to his years as a Scout, he played professionally for Houston from 2004-2008, reaching as high Double-A Corpus Christi as a right-handed reliever. Thompson attended Florida Southern College and was a four-year letterman on the baseball team. He graduated with a Bachelor of Science Degree in Graphic Design.



#### Shane Turner >>> Pro Scout

Shane Turner enters his 27th season with the Giants and his fourth season as a Pro Scout. From 2008-2013, Turner served as the Giants Coordinator of Minor League Operations. In this role, Turner traveled to each of the Giants' minor league affiliates to work closely with SF's young players. In his 20-plus years with the Giants, Turner has managed or coached at every level within the Giants' minor league system. The highlight of his managerial career came in 1998 when he led Class A Advanced San Jose to a league-best 83-57 record and the California League Championship, the first ever in San Jose's affiliation with San Francisco. Turner played professionally for 11 years as an infielder in the minor league systems of Chicago-AL, Baltimore, San Francisco, Seattle, Philadelphia and New York-AL. Turner resides in Sinking Spring, PA with his wife Beth and their two children.

#### Michael Holmes



#### Brian Bridges >>> National Cross Checker

Brian Bridges begins his fourth season with San Francisco after joining the organization in early 2019. Prior to joining the Giants, Bridges worked with the Atlanta Braves from 2007-2018 where he began as an Area Supervisor from 2008-2010. From 2011-2014 he served as the Southeast Regional Cross Checker before being promoted to the Director of Amateur Scouting role in October 2014, a role he held until January 2019. Before working for Atlanta, Bridges had stops as a scout with Anaheim (2000-2003) and Florida (2004-2007). He played collegiately at Florida Community College and Florida Southern College. He earned his Bachelor's Degree in Education from Florida Southern College in 1995. Bridges and his wife, Lori, reside in Rome, GA and have three children, Madison, Bo and Bryson.



#### John Castleberry >>> National Cross Checker

John Castleberry enters his 32nd season in professional baseball and his 14th season with the San Francisco Giants, currently serving as a National Cross Checker. His first year as a scout was with the Marlins in 1991 and began working as a scout with the Giants in 2009. Castleberry was inducted into the George Washington University Hall of Fame. His number is retired in the Cape Cod Baseball League for the former Orleans Cardinals now called the Orleans Firebirds. He was named 1985 Coach of the Year in the CCBL and was the Atlantic 10 Coach of the Year in 1989. He was born in Tacoma, WA and currently lives in High Point, NC with his wife of 36 years, Kate.



#### Daniel Murray >>> National Pitching Coordinator

Daniel Murray enters his 25th season in professional baseball and his 12th season with the San Francisco Giants as he begins his fourth year as National Pitching Coordinator. Murray signed originally with the Mets in 1995 and played for nine years with the Mets, Royals, and Rangers organizations. Following his career as a player, he coached four seasons in the Mets organization. He began working as a scout with the Giants in 2011. Murray was born in Garden Grove, CA and currently resides in Prairie Village, KS with his wife, Sarah, and his two daughters.



#### Arnold Brathwaite >>> Northeast Supervisor

Arnold Brathwaite enters his 19th season in professional baseball and his 12th season with the Giants, currently serving as the Northeast Supervisor. Brathwaite's first year as a scout was with the Angels in 2003 and began working as a scout with the Giants in 2011. He was born in St. Croix, United States Virgin Islands and currently lives in Linthicum Heights, MD with his wife, Erin Brathwaite. He has one child named Nikolai.



#### Jim Buckley >>> Southeast Supervisor

Jim Buckley is in his third year with both the Giants organization and in his current role as the Southeast Supervisor. He comes to the Giants from the Kansas City Royals where he was an Area Scout since 2012 in North & Central Florida, as well as South Georgia. Buckley was the signing scout for four players the Royals selected in the first 10 rounds of the 2018 First-Year Player Draft, including their first round selection Brady Singer. He played high school baseball at Park Hill High School (Kansas City), Sienna College (Loudonville, NY), and professionally in the Boston Red Sox organization.



#### Andrew Jefferson ➤➤ Midwest Supervisor

Andrew Jefferson enters his 19th season in professional baseball all with the Giants, currently serving as the Midwest Supervisor. Jefferson was drafted in the 42nd Round by the Giants in 2002 and played for three years with the Giants organization. He began working as a scout with the Giants in 2007 and is credited with the signing of current 40-man roster player Tyler Beede (2014). Jefferson was born in Baltimore, MD and currently lives in St. Louis, MO with his wife, Kristin and daughter, Ava.



#### Matt Woodward ►►► West Supervisor

Matt Woodward enters his 23rd season in professional baseball and his 21st season with the Giants, currently serving as the West Supervisor. He signed originally with the Mariners in 1998 and played for two years with the Mariners organization. He began working as a scout with the Giants in 2002. Woodward was born in Tallahassee, FL and currently lives in Camas, WA with his wife, Stephanie. He has two daughters named Mallory, Maya and a son named Miller.



#### Jose Alou → Territory: South Florida, Puerto Rico, Latin American Cross Checker

Jose Alou enters his 15th season in professional baseball and his ninth with the San Francisco Giants, currently serving as an Area Scout covering South Florida as well as serving as a Latin American Cross Checker on the international side of the organization. Alou signed originally with the Expos in 1984 and played for six years with the Expos organization. He was also a second-round pick in the 1984 draft by the Giants, but did not sign. He began working as a scout with the Giants in 2014. Alou was born in San Francisco, CA and currently lives in Boynton Beach, FL with his wife, Sharon. He has two children named Taylor and Trevor.



Yancy Ayres enters his 16th season in scouting and first with the Giants. Ayres started scouting in 2006 as an Area Scout in Florida for the Oakland A's. He then moved to the Midwest and scouted for the A's through 2015, winning their Scout of the Year award in 2009. In 2015, he began cross checking the Midwest for the San Diego Padres through 2021. Ayres was born in Smith Center, KS before attending high school in Flagstaff, AZ where he went on to earn All-State in both baseball and football. He was drafted by the KC Royals in 1998 after three years playing catcher at Kansas State University. Prior to scouting, he had stints coaching in the Cape Cod League (Falmouth Commodores) and at Emporia State University (2006 DII World Series). He currently lives in Topeka, KS with his wife Jennifer and three daughters, Ellie, Parker, and Baylee.



#### Ray Callari >>> Territory: Eastern Canada, CT, MA, RI, NH, ME, Upstate NY, VT

Ray Callari enters his 19th season in professional baseball and his 15th season with the San Francisco Giants, currently serving as an Area Scout covering Eastern Canada and Upstate NY, VT, NH, ME, RI, MA, CT. Callari signed originally with the Expos in 1990 and played for two years with the Expos organization. He began working as a scout with the Giants in 2008. Prior to joining SF, he worked as a partime scout with the Reds from 2003-06. Callari was born in Montreal, Quebec, Canada and currently lives in Montreal. He has two children named Olivia and Matteo.



#### Brad Cameron → Territory: Southern California

Brad Cameron enters his 26th season in professional baseball and his 15th season with the Giants, currently serving as an Area Scout covering Southern California. Cameron's first year as a scout was with the Indians in 1994. He began working as a scout with the Giants in 2008. Cameron was born in Torrance, CA and currently lives in Los Alamitos, CA with his wife of 39 years, Genny. He has three children: Taylor (Pro Scout for the Texas Rangers), Alex, and Kyle.



#### Larry Casian → Territory: AK, ID, MT, OR, WA, West Canada

Larry Casian enters his 19th season in professional baseball and his seventh full season with the San Francisco Giants, currently serving as an Area Scout covering the Pacific Northwest. Casian signed originally with the Twins in 1987 and played for 12 years with the Twins, Indians, Cubs, Royals, and White Sox organizations. He began working as a scout with the Giants in November, 2015. Casian was born in Lakewood, CA and currently lives in Salem, OR with his wife, Michelle Casian. He has three children named Kayley, Lindsey and Eddy.



#### Todd Coryell >>> Territory: IN, KY, MI, OH

Todd Coryell enters his eighth season in professional baseball, all with the Giants. He currently serves as an Area Scout covering Indiana, Kentucky, Michigan and Ohio. Coryell began working as a scout with the Giants in 2015. He was born in Chelsea, MI and currently lives in Louisville with his wife Annie Coryell. He has one son, Brooks, and a daughter, Mora.



#### John DiCarlo >>> Territory: DE, DC, MD, NJ, PA, VA

John DiCarlo enters his 23rd season with the Giants, currently serving as an Area Scout covering the Northeastern States. DiCarlo began working as a scout with the Giants in 2000 and won the 2011 Mid Atlantic Scouts Association Scout of the Year award. He was born in Bronx, NY and currently lives in Glenwood, NJ with his wife of 28 years, Jane DiCarlo. He has three children named Emily, Nicholas, and Benjamin.



#### Paul Faulk >>> Territory: North Carolina, South Carolina Part Time

Paul Faulk enters his third season with the Giants in 2022. He comes with 30+ years of experience as a Scout, having spent the previous 19 years with the Washington Nationals. Prior to the Nationals, Faulk also worked with the Atlanta Braves, Kansas City Royals, Tampa Bay Rays, New York Yankees, and Cincinnati Reds. He is a member of the North Carolina Baseball Coaches Hall of Fame, the Garner High School Hall of Fame and the Mid-Atlantic Scouts Association Hall of Fame. Before scouting, he was the Head Baseball Coach and Assistant Football Coach at Garner High for nine years. He later moved on to South Brunswick High where he led the team to an undefeated 29-0 record and a 2A state championship in his second year with the program. His overall record as a high school baseball coach is 206-66. He currently resides in Myrtle Beach, SC. He has two sons who are both involved with baseball. His son Tripp is a scout with the Oakland Athletics, and Shane is a senior baseball player at North Carolina A&T.



#### Jim Gabella >>> Territory: North Florida

Jim Gabella enters his 46th season in professional baseball and his ninth season with the Giants, currently serving as an Area Scout covering Central and Northern Florida. Gabella signed originally with the White Sox in 1976 and played for five years with the White Sox and Mariners organizations. He began working as a scout with the Giants in 2014. He was born in Cleveland, OH and currently lives in Deltona, FL with his wife of 38 years, Cindi Gabella. He has one son named Cody, who is a hitting coach in the Cardinals Organization.



#### Chuck Hensley Jr. → Territory: AZ, CO, NM, UT, WY

Chuck Hensley Jr. enters his 43rd season in professional baseball and his 20th season with the Giants, currently serving as an Area Scout covering Arizona, Colorado, Utah, New Mexico, and Wyoming. Chuck signed originally with the Tigers in 1980 and played for 11 years with the Tigers, A's, Brewers, Giants, Braves, Dodgers, and Mariners organizations. He began working as a scout with the Giants in 1991. Over his career he has won the 1998 Scout of the Year award with the Mets. Hensley Jr. was born in Tulare, CA and currently lives in Mesa, AZ with his wife of 29 years, Sandy Hensley. He has two children, Julia and Charlie.



#### DJ Jauss >>> Territory: NC, SC

DJ Jauss enters his fourth season in the amateur scouting department. After covering the Upper Midwest for the last three drafts he now covers North and South Carolina. He played baseball at East Carolina University while completing his undergraduate studies and then played at the University of Massachusetts Amherst while completing his graduate work. Jauss played one season of professional baseball with the Washington Nationals before playing and coaching for two seasons in Germany, two seasons in Australia, and one season in Belgium.



#### Michael Kendall >>> Territory: Southern California, Pacific Rim

Michael Kendall enters his 25th season in professional baseball and his 18th season with the Giants organization. In 2022, he returns to amateur evaluation after a successful stint serving as a Pro Scout. Kendall's first year as a scout was with the Pirates in 1998 and began working as a scout with the Giants in 2005. He is the son of former Major League catcher Fred Kendall and the brother of former Major League catcher Jason Kendall. He is credited with the signing of current 40-man roster player Brandon Crawford (2008). He graduated from San Diego State University (1990-1994), where he played baseball. Kendall was also a coach at The University of Toledo from 1996-1998. He was born in Torrance, CA and currently resides in Rancho Palos Verdes, CA with his wife, Keri. He has two children, Caden and Keira.



#### Nick Long ➤➤ Territory: GA, Eastern TN

Nick Long enters his 14th season in professional baseball and seventh season as an amateur scout. 2022 will mark his first season with the Giants. Long currently serves as the Area Scout covering Georgia and East Tennessee. Prior to joining the Giants he worked six years with the San Diego Padres as the Area Scout in Southern California. Before his scouting career began, he was drafted in 2001 and signed by the (then) Montreal Expos out of HS in his hometown of Columbus, GA and played six years all with the Expos organization. He and his wife, Jessica, currently reside in Atlanta, GA.



#### James Mouton >>> Territory: LA, Southern Texas

James Mouton enters his 16th season in professional baseball and his eighth season with the Giants, currently serving as an Area Scout covering southern Louisiana and southern Texas. Mouton signed originally with the Astros in 1991 and played for eight years with the Astros, Padres, Expos, Brewers, and Diamondbacks organizations. He began working as a scout with the Giants in 2015. He was born in Denver, CO and currently lives in Missouri City, TX with his wife, Lisa Mouton. He has three children named Charles, Kristanna, and Chastin.



#### Jared Schlehuber >>> Territory: Northern Texas, OK

Jared Schlehuber enters his 10th season in professional baseball, his fifth with the Giants. He signed as an undrafted free agent with the Kansas City Royals in 2012, and played three seasons with the Royals. Schlehuber also played two years in the Can-Am League. Following his playing career, he served as a coach on manager Vance Wilson's staff at Northwest Arkansas of the Texas League in 2017. This is Schlehuber's fourth season as an Area Scout, covering Oklahoma, Missouri and Kansas. He and his wife, Alexis, reside in Tulsa, OK.



#### Tom Shafer >>> Territory: IL, IA, MN, ND, SD, WI

Tom Shafer enters his 21st season in professional baseball and 2022 will be his first season with the San Francisco Giants, serving as an Area Scout in the upper Midwest. Prior to the Giants, Shafer also worked with the Seattle Mariners, Houston Astros and Cincinnati Reds. He began working as a scout in 1998 with the Chicago Cubs. He is a graduate of Creighton University, where he was a left-handed pitcher on the Bluejays' 1991 College World Series team. Shafer currently lives in Lockport, IL with his wife, Kristi Shafer and sons, Charlie and Ben.



#### Keith Snider → Territory: N. California, N. Nevada, HI

Keith Snider enters his 33rd season in professional baseball and his 17th season with the Giants, currently serving as an Area Scout covering Northern California, Northern Nevada, and Hawaii. This past January, Snider was honored as the first winner of the organization's inaugural Dick Tidrow Scout of the Year Award, given annually to the San Francisco Giants scout who represents the integrity, character, and work ethic exemplified by Dick Tidrow. Snider's first year as a scout was with the Expos in 1990 and he began working as a scout with the Giants in 2006. He is credited with the signing of current 40-man roster player Austin Slater and Logan Webb. He was born in Stockton, CA and currently lives there with his wife, Mary Louise Sonnenburg.



#### Jeff Wood ⋙ Territory: AL, FL-Panhandle, MS, Western TN

Jeff Wood enters his 23rd season in professional baseball and his eighth season with the San Francisco Giants, currently serving as an Area Scout covering Alabama, Mississippi, and parts of Florida and Western Tennessee. Wood's first year as a scout was with the Rangers in 2004, and began working as a scout with the Giants in September, 2014. He first began his baseball career in the Royals front office in 1998. Wood was born in El Paso, TX and currently lives in Birmingham, AL.

Senior Director, International Scouting

## International Scouting Staff

#### Joe Salermo



#### Felix Peguero >>> Director, International Scouting

Felix Pequero begins his 16th season with the Giants organization. Felix is responsible for the operations in the Dominican Republic, and is also in charge of coordinating the scouting efforts within the country. Peguero also serves as a Cross Checker in Latin America, providing coverage in Venezuela, Panama, Nicaragua, Mexico, Curacao, Colombia, and throughout Latin America. In addition to his Giants duties, Peguero also currently the General Manager/Director of Baseball Operations for the Estrellas Orientales. He originally joined the Giants organization in 2006 as a player coach and then was elevated to an area scout in 2007. He and his wife, Fabiola, reside in Santo Domingo, DR with their sons, Felix Jose (five) and Luis Felipe (three).



#### Ciro Villalobos Sr. >>> Director, Venezuela Operations

Ciro Villalobos Sr. enters his 45th season in professional baseball and his 26th season with the Giants, currently serving as the Director of Venezuela Operations. In his current role, Villalobos is responsible for overseeing the scouting, evaluation, and signing of players as well as the coordination of staff in Venezuela. Villalobos began working as a Venezuela scout with the Giants in 1997, covering amateur international players in his home country. He is credited with the signing of Giants Pablo Sandoval (2003). Villalobos was born in Maracaibo, Zulia, VZ and currently lives in Maracaibo with his wife of 31 years, Zulma. He has four children named Maria Daniela Villalobos, Ciro Daniel Villalobos, Andre Eduardo Villalobos and Santiago Villalobos. His eldest son, Ciro Daniel, is currently working as a Venezuela Scout with the Giants.



#### Charlie Sullivan >>> International Cross Checker

Charlie Sullivan enters his sixth season with the Giants after joining as an International Cross Checker in the summer of 2017. 2022 marks his 23rd season as a scout, after beginning his scouting career in 1999 with the Pittsburgh Pirates. After six years with the Pirates, he spent twelve years as a scout with the Milwaukee Brewers. Sullivan was originally drafted by the Texas Rangers in 1991 from Vanderbilt University and played three seasons as an infielder in the Rangers organization. Originally from Connecticut, Sullivan now lives in South Florida with his wife, Ena, and his two daughters, Claritza and Nathalie.



#### Mike Silvestri >>> International Cross Checker

Mike Silvestri enters his third season with the Giants in 2022, serving as an International Cross Checker. Prior to the Giants, Silvestri held the same role within the Boston Red Sox organization. In 2018, he was a pro scout for the Kansas City Royals and from 2014-February 2018 he was the Director of Latin American Scouting for the Atlanta Braves. He also served in scouting capacities for the New York Mets (2011-2014) and Los Angeles Angels (2002-2010). Prior to his work as a scout he was the Head Baseball Coach at Broward College (FL) from 1999-2001 and also a head baseball coach at Monsignor Edward Pace High School in Miami from 1993-1999. Silvestri received his Bachelor's Degree in Economics from the University of South Florida. He and his wife, Rosalie, reside in South Florida with their two children, Amanda and Rocco.



#### Jesus Stephens >>> Assistant Director, Dominican Republic Scouting

Jesus Stephens enters his 26th season in professional baseball, his 23rd season with the Giants as a Dominican Republic Scout, and his fourth season as the Dominican Republic Cross Checker. Stephens is responsible for cross checking top Dominican amateur players within the country. Stephens signed originally with Tampa Bay in 1996 and played for two years with the Rays organization. He also played for the Giants in 1998. He began working as a scout with the Giants in 2000. He was born in Santo Domingo, Dominican Republic and currently resides in San Pedro de Macoris with his wife, Amneris. He has one child named Reik Allen Stephens Cepeda.



#### Gabriel Elias >>> Dominican Republic Cross Checker

Gabriel Elias enters his 11th season with the Giants as a Dominican Republic Scout. He began working as a scout with the Giants in 2012 and is credited with the signing of current 40-man players Camilo Doval and Randy Rodriguez. Elias also currently serves as an advance scout/ops assistant for the Estrellas Orientales. He graduated from APEC University with a degree in International Business. He was born in Santo Domingo, Dominican Republic and currently resides in Santo Domingo with his wife, Shantalle De Marchena, and his daughter, Amirah Elias.



#### Edgar Fernandez >>> Venezuela Cross Checker

Edgar Fernandez enters his 23rd season in professional baseball and his 16th season with the Giants. The 2022 season marks Fernandez's third as a Cross Checker after serving the previous 14 years as a Venezuela Scout. He is credited with the signing of current 40-man player Kervin Castro. Fernandez's first year as a scout was with the Braves in 1993 and he began working as a scout with the Giants in 2007. He was born in Valencia, Carabobo, Venezuela and currently lives in Valencia with his wife of 16 years, Elena Garcia, and his daughter, Criasay Fernandez.



#### Abner Abreu >>> Dominican Republic Scout

Abner Abreu enters his fifth season with the Giants as a Dominican Republic Scout. Abreu was originally signed by the Cleveland Indians in 2006 and played in the minors until 2012. He ended his career with the Atlanta Braves and then played in Japan for four years with the Seibu Lions (2013 and 2014), Fighting Dogs (2015) and Yomiuri Giants (2016). More recently, he was a batting and outfield coach in his native Dominican Republic. This marks his third season as a scout for a major league organization after joining the Giants late in 2017. Abreu resides in San Pedro de Macoris.



#### Jonathan Bautista ➤➤ Dominican Republic Scout & Cuban Specialist

Jonathan Bautista enters his 17th season in professional baseball and his 14th season with the Giants as a Dominican Republic Scout. Bautista signed originally with the Giants in 2006 and played for three years within Giants organization. He began working as a scout with the Giants in 2009. Bautista was born in the Dominican Republic and currently lives in Santo Domingo with his wife, Maria Elizabeth, and his daughter, Joeliz Marie.



#### Michael Dejesus ➤➤ Dominican Republic Scout

Michael Dejesus enters his sixth season in professional baseball and his first with the Giants as a Dominican Republic Scout. Dejesus previously worked as an area scout with the Boston Red Sox from 2015 to 2019. He received his degree in Marketing from the Universidad Dominican 0&M in Santo Domingo, Dominican Republic. He is originally from Santo Domingo Norte, where he currently resides with his wife, Joelisa, and daughters, Jennifer, Staysi, and Nayalhi.



#### Luis Polonia Jr. >>> Dominican Republic Scout

Luis Polonia Jr. enters his fifth full season with the Giants as a Dominican Republic Scout. Originally signed by the Indians in 2004, Polonia played in the Indians organization for three years. This marks his fourth season as a scout for a major league organization after joining the Giants late in 2017. Polonia is the son of former 12-year big leaguer, Luis Polonia Sr. He was born in Santiago, Dominican Republic and currently resides in Santiago with his wife, Dulce and his children, Amaya and Dylan.



#### Jonathan Arraiz >>> Venezuela Scout

Jonathan Arraiz enters his 29th season in professional baseball and his 17th season with the Giants, currently serving as a Venezuela Scout. Arraiz signed originally with Montreal in 1992 and played for four years with the Expos organization. He began working as a scout with the Giants in 2006. Arraiz was born in Caracas, Venezuela and currently lives in Miranda with his wife of 19 years, Sabelia Bianchi. He has two children named Dorian and Darianna.



#### Jose Beyronti >>> Venezuela Scout

Jose Beyronti enters his third full season as a Venezuela Scout for SF in 2022. A native of Venezuela, Beyronti worked in video for three years prior to becoming a scout. He also worked as a General Assistant for the Agulias del Zulia, who play in the Venezuelan Winter League, for two years. Beyronti graduated from Universidad Dr. Rafael Chacín with a degree in Industrial Engineering. He currently resides in Maracaibo.



#### Carlos Leon → Venezuela Scout

Carlos Leon enters his third season with the Giants as a Venezuela scout. Leon is responsible for covering areas of Venezuela, particularly Gran Caracas. Leon signed originally with the New York Yankees in 2003 and played for four years with the Yankees organization. He continued his playing career with the Bravos de Margarita while studying at La Universidad Rafael Belloso Chacin. He was born in Maracaibo and currently resides in Boyera, Venezuela.



#### Juan Marquez >>> Venezuela Scout

Juan Marquez enters his 27th season in professional baseball and his 19th season with the Giants as a Venezuela Scout. Marquez's first year as a scout was with the Mariners in 1993 and he began working as a scout with the Giants in 2004. He also worked with the Mariners from 1993 to 1998 and the Cardinals from 1999 to 2001. Marquez was born in Barcelona, Anzoategui, Venezuela and currently lives in Puerto La Cruz with his wife of 22 years, Maria Martinez. He has five children named Johanly Marquez, Deliberht Marquez, Isamar Marquez, Manuel Cordoba, and Junior Marquez.



## Oscar Montero >>> Venezuela Scout



Oscar Montero enters his 23rd season in professional baseball and his 11th season with the Giants as a Venezuela Scout. Montero signed originally with Milwaukee in 1996 and played for seven years with the Brewers, Cubs, and Giants organizations. He began working as a scout with the Giants in 2012. Montero was born in Puerto Ordaz, Bolivar, Venezuela and currently lives in Acarigua with his wife Reina Vegas. He has two children named Eduardo Montero and Mathias Montero.

INTERNATIONAL SCOUTING STAFF



#### Robert Moron ➤ Venezuela Scout

Robert Moron enters his fifth full season with the Giants as a Venezuela Scout. Robert was originally signed by the Phillies in 2003. He also played the Aguilas de Zulia, Tigres de Aragua, and Cardenales de Lara of the Venezuelan baseball league. Later, he played for several independent leagues from 2007 to 2015. This will be Moron's fourth year as a scout, covering Venezuela. He resides in Maracaibo, Zulia and has a son, Tomas.



#### Ciro Villalobos Jr. >>> Venezuela Scout

Ciro Villalobos Jr. enters his seventh season in professional baseball, all with the Giants as a Venezuela Scout. Ciro Jr. graduated from the Universidad de Zulia with a degree in Dentistry. Ciro is the son of long-time Venezuela Supervisor, Ciro Villalobos Sr. Villalobos Jr. was born in Maracaibo, Zulia, Venezuela and currently lives in Maracaibo.



#### Andres Navas Loginow ➤➤ Assistant Scout & Data Analyst - Venezuela

Andres Navas Loginow enters his first full season with the Giants. Navas is responsible for providing analytical support to the Venezuelan scouting staff, as well as scouting areas within Venezuela. Navas spent three years in the Bay Area, receiving his degree in Business Administration while attending Diablo Valley College in Pleasant Hill, CA. He is originally from Caracas, Venezuela, where he currently resides.



#### Daniel Mavarez >>> Colombia Scout

Daniel Mavarez enters his 36th season in professional baseball and his 17th season with the Giants as the Colombia Scout. His first year as a scout was with the Braves in 1997 and he spent six seasons with the Padres. He began working as a scout with the Giants in 2006. Mavarez was born in Maracaibo, Venezuela and currently resides in Barranquilla, Colombia with his wife of 26 years, Ivonne Castillo Pilimur. He has three children: Montserrat Mavarez, Pedro Manuel Mavarez, and Jaileen Mavarez.



#### Sandy Moreno >>> Nicaragua Scout

Sandy Moreno enters his 36th season in professional baseball and his 14th full season with the Giants as the Nicaragua Scout. Moreno began working as a scout with the Giants in November, 2008. Over his career he has played for Nicaragua Olympic Team in 1996 (4th Place). He was born in Ciudad Dario, Nicaragua and currently resides in Managua with his wife of 25 years, María José Enríquez. He has three children: Ariel Moreno, Sandy Moreno, and Alexander Moreno.



#### Rogelio Castillo >>> Panama Scout

Rogelio Castillo enters his 11th season in professional baseball and his eighth season with the Giants as the Panama Scout. Castillo signed originally with Arizona in 2001 and played for three years with the Diamondbacks organization. He began working as a scout with the Giants in 2015. Castillo was born in Panama and currently resides there with his wife of 12 years, Isoleth Ortega. He has one child, Angelie Castillo.



#### Evan Hsueh >>> Pacific Rim Scout

Evan Hsueh enters his seventh season in professional baseball and his fourth season with the Giants as a Pacific Rim Scout. Hsueh is responsible for covering areas of the Pacific Rim, including Taiwan, Korea, and Japan. Hsueh previously scouted with the Lamigo Monkeys of the CPBL for three years. He received his International Business Degree from Soochow University in Taiwan, and was born in Taipei, Taiwan, where he currently resides.

## DICK TIDROW SCOUT OF THE YEAR AWARD

In early 2022, the Giants implemented the inaugural Dick Tidrow Scout of the Year Award. The award will be given annually to the San Francisco Giants scout who represents the integrity, character, and work ethic exemplified by Dick Tidrow. Keith Snider, who works in the amateur scouting department, was the first winner of the annual award.

**Year** Winner 2021 Keith Snider

#### **Felipe Alou Dominican Academy Operations**



#### Victor G. Aquino >>> DSL Giants Clubhouse Manager

Victor G. Aquino enters his 22nd season in baseball, all with the Giants, as the DSL Clubhouse Manager. Aquino graduated from the Universidad Organizacion y Metodo in the Dominican Republic with a Bachelor's in Accounting. Aquino currently resides in Santo Domingo, D.R., with his wife, Manuela, and two children, Judith and Victor Jr.



#### Francis Mieses >>> Manager, Dominican Republic Academy Operations

Francis Mieses is entering his seventh season with the Giants. Mieses is responsible for managing the short and long term maintenance of the facilities, including baseball fields, dormitories, and office spaces. Mieses received a Bachelor of Business Administration Degree from the Pontificia Universidad Catolica Madre y Maestra in Santo Domingo, and currently resides in Santo Domingo with his wife, Maria.



#### Joan Cuevas → Coordinator, International Baseball Operations

Joan Cuevas enters his seventh season with the Giants. Cuevas is responsible for assisting with administration of various international tasks, including immigration, player/staff travel, and scouting administration. Cuevas previously worked for MLB Investigations for seven years prior to joining the Giants. He received a Bachelor of Law Degree from the Universidad Iberoamericana with a Master's in Negotiation. Cuevas currently resides in Santo Domingo with his wife, Lorenny.



#### Chantal Tejada >>> Lead Teacher, Dominican Republic

Chantal Tejada enters her first full season with the Giants. She is responsible for teaching English lessons and helping players to be prepared for playing professional baseball. She has a Bachelor's Degree in Business Administration from the Universidad Autónoma de Santo Domingo as well as a Master's degree in Coaching and Human Resources from Camilo José Cela's University in Madrid. She resides in Santo Domingo, Dominican Republic.



#### Tania Romero >>> Dominican Republic ESL & Life Skills Instructor

Tania Romero enters her first season with the Giants. She is responsible for teaching English lessons, Life Skills and helping players develop to be prepared for playing professional baseball. She has a bachelor's degree in Clinical Psychology from Universidad Iberoamericana in Santo Domingo as well as graduate studies in cognitive processes and psychometry. She resides in Santo Domingo, Dominican Republic.



#### Carlos Reyes → DR Video & Technology Coordinator - Scouting

Carlos Reyes is entering his fourth season as Video Coordinator for International Scouting in the Dominican Republic. He is responsible for capturing and managing video from Latin America while also providing support for video and technology for the scouting staff and the DSL club. Reyes has worked in video and baseball operations for three seasons for Estrellas Orientales in the Dominican Winter League, including the 2018-19 championship season. He received a degree in Industrial Engineering from INTEC Santo Domingo. He was born in New York, and currently resides in Santo Domingo.



#### Aaron Peniche >>> DR Video/Technology Coordinator

Aaron Peniche enters his first full season with the Giants. He is responsible for providing the Dominican Summer League Giants clubs with video and technology support throughout the year. Peniche originally signed with the Giants as pitcher in 2018 and pitched before transitioning into his current role over the past year. He resides in Santo Domingo Este, Dominican Republic.



#### Luis "Luima" Sanchez → DR Video/Technology Coordinator

Luis "Luima" Sanchez enters his first full season with the Giants. He is responsible for providing the Dominican Summer League Giants clubs with video and technology support throughout the year. Luima brings with him eight years of Baseball Operations experience between Aguilas Cibaeñas and Gigantes del Cibao in the Dominican Winter League. He has a Bachelor's Degree in Business Administration from Pontificia Universidad Catolica Madre y Maestra in Santiago. He is originally from Santiago, and currently resides in Santo Domingo, Dominican Republic.

Senior Director, Player Development

## **Player Development Staff**

#### **Kyle Haines**



## Tony Diggs >>> Minor League Field Coordinator

Tony Diggs joined the Giants organization in 2020 and serves as the Minor League Field Coordinator. Prior to joining SF, Diggs spent 16 seasons in the Brewers organization in various roles. In addition to his various coaching roles, he was the Assistant Director of Player Development from 2006-13 before transitioning to an Assistant to the Director of Staff and Player Development, assisting with day-to-day administration duties in Phoenix. From 2016-2018 he also served as an outfield and baserunning coordinator. Prior to joining Milwaukee he was a minor league hitting coach in the Cardinals organization from 1998-99 and 2002-03. Additionally, he spent two years as Director of Player Development/Major League Baseball consultant with the International Baseball League of Australia and also consulted for Team Australia during the 2000 Olympics. As a player, he was selected by Milwaukee in the sixth round of the 1989 draft and played eight seasons in the minors with the Brewers (1989-93) and Cardinals (1994-96) as an outfielder reaching as high as Triple-A. He and his wife, Kim, and children, Amber, A.J., Aaron, Andrew, Aidan, Alaina and Addison, reside in Goodyear, AZ.



## Jason Wood >>> Assistant, Field & Infield Coordinator

Jason Wood begins his third season in the Giants organization after spending the past 11 seasons working in the Rangers organization. He managed in the Texas system for each of the last nine years with his last five coming at the Triple-A level. In those nine seasons, he guided his team to the playoffs five different times, including a championship series appearance with Triple-A Round Rock in 2015. In 2014, Wood was tabbed as the Texas League's Manager of the Year after steering Double-A Frisco to a league-best 80 wins. In 2012 and 2013, Baseball America named him the Carolina League's top managerial prospect for his work managing Class A Advanced Myrtle Beach. As a player, Wood played professionally for 18 seasons as an infielder from 1991-2008. He appeared in 153 career Major League games from 1998-2008 with Oakland, Detroit and Florida. He graduated from McLane High School in Fresno, CA and attended Fresno State University. He and his wife, Sissy, have three daughters: Francesca, Daniela and Gemma.



## Justin Lehr >>> Pitching Coordinator

Justin Lehr enters his third season as the club's Minor League Pitching Coordinator and his fifth overall with the Giants. He spent his first two seasons with the Giants as their Rehab Pitching Coordinator. Prior to joining SF, he worked as an Amateur Scout for the Kansas City Royals after serving as a Pro Scout for the Houston Astros until 2014. Lehr last played affiliated baseball with the Reds, pitching from 2008-11 with the Major League club and the Triple-A Louisville Bats. In 2009, Lehr started 11 games and went 5-3 with a 5.37 ERA for Cincinnati, throwing a complete game shutout against the Chicago Cubs on August 5, 2009. He was originally drafted in the eighth round out of USC by the Oakland Athletics in 1999, and pitched in relief for the A's and Milwaukee Brewers. Over his pitching career, he made 77 Major League appearances, totaling 84 strikeouts and a 5.35 ERA in 148.0 innings.



## Clayton Rapada >>> Assistant, Pitching Coordinator

Clayton Rapada embarks on his third season as the club's Assistant Pitching Coordinator and seventh season overall in the Giants organization. Prior to this role, Rapada spent four years as the Pitching Coach with Class-A Augusta after having retired from a 14-year professional playing career. He appeared in parts of seven big league seasons with the Cubs (2007), Tigers (2007-09), Rangers (2010), Orioles (2011), Yankees (2012) and Indians (2013), going 8-0 with a 4.06 ERA in 152 relief appearances. The southpaw made his Major League debut with the Cubs in 2007. He ended his playing career in the Giants' organization in 2015, pitching for Triple-A Sacramento. Overall, his minor league career numbers are 34-27 with a 2.96 ERA in 497 games. A native of Portsmouth, VA, Rapada attended Virginia State University and played on the NCAA Division II Trojans baseball team.



## Matt Daniels >>> Coordinator, Pitching Sciences

Matt Daniels enters his fourth season with the Giants after spending the previous four years as the Head of Pitching at Driveline Baseball, a data-driven player development facility in Seattle, WA. The Richmond, TX native was one of Driveline's first full-time employees and worked with many Major League players, including Adam Ottavino, Trevor Bauer, Tim Lincecum and George Kontos. Daniels began working at Driveline after graduating from The University of Texas Rio Grande Valley in 2014, where he was a finance major and played baseball. As a high school senior, he earned Travis High School Pitcher of the Year, First Team All-District 23-5A, Fort Bend Herald Area Pitcher of the Year, Houston 5A Baseball First-Team and Houston Area Baseball Coaches Association Southwest All-Star accolades.



#### Matt Yourkin → Rehab Pitching Coordinator

Matt Yourkin begins his 10th campaign with the Giants organization and his third as the Rehab Pitching Coordinator. From 2018-2019, Yourkin served as the Pitching Coach at San Jose. In 2013, Yourkin served as a left-handed batting practice pitcher for the Major League squad during the first-half of the season and finished the year working for Salem-Keizer where he'd spend the next five seasons as their Pitching Coach. He was selected by San Francisco from Florida in the Rule 5 Draft on Dec. 11, 2008. Yourkin graduated from Napa (CA) High School where he lettered three years in baseball and two years in football. He attended St. Mary's (CA) College and was later signed by the Marlins as a non-drafted free agent. He currently resides in Gilbert, AZ.



### Ed Lucas >>> Hitting Coordinator

Ed Lucas enters his first season as the Hitting Coordinator after joining the organization in 2021 as the Assistant Hitting Coordinator. Prior to joining San Francisco, Lucas spent the 2020 season with the Milwaukee Brewers as their Hitting Coordinator. In 2019, he was the Player Information Assistant for the Philadelphia Phillies. Lucas spent two season with the Miami Marlins as their Major League Administrative Coach and Replay Coordinator from 2017-2018. Originally an eighth round pick by the Kansas City Royals in 2004, he enjoyed a 13 year playing career for seven different organizations. Lucas made his big league debut in May 2013 for the Marlins and appeared in 163 games over two seasons. He played six different positions, including first base, second base, third base, shortstop, left field and right field. While with Miami he was teammates with current Giant Anthony DeSclafani. He hit his first career home run off Barry Zito at Oracle Park on June 22, 2013. Lucas attended Dartmouth College from 2001-2004 and was named Ivy League Player of the Year in 2004. He currently resides in Jupiter, Florida with his wife Holly and sons Rhodes, Brooks, and Des.



### Jacob Cruz >>> Assistant, Hitting Coordinator

Jacob Cruz begins his first season working in the Giants' minor league chain after a two-year stint on the Milwaukee Brewers coaching staff as Assistant Hitting Coach. Cruz is familiar with the Giants organization, as he was selected by San Francisco in the first round (32nd overall) in the 1994 Draft out of Arizona State University. He broke into the Majors with the Giants in 1996 and spent parts of three seasons with the club before being traded to Cleveland. A former outfielder and first baseman, Cruz also played for the Rockies, Tigers and Reds over his nine-year career in the Majors, compiling a .2417.3317.377 batting line with 19 home runs in 842 plate appearances. Cruz transitioned to coaching in 2010 and worked in the D-backs and Cubs organizations before joining the Pirates' Major League staff as an Assistant Hitting Coach in 2019. He spent one season in Pittsburgh before taking on the same role with the Brewers the last two years.



#### Hector Borg → Coordinator, Latin American Development

Hector Borg will begin his third season as the Coordinator of Latin American Development in 2022 after serving as a Fundamentals Coach for the DSL Giants in 2019. He was the Manager of Salem-Keizer in 2018. He spent 2017 as the Manager of the AZL Giants after spending the previous four seasons as a Coach for Class-A Augusta and spent the 2012 season as an Infield Instructor with Salem-Keizer. He previously coached for four years with the Dominican Summer League Giants. After signing as a non-drafted free agent with San Francisco in 2004, he played four seasons in the minor league system (through 2007). Borg resides in La Romana, DR.



#### Tim Leiper → Coordinator, Outfield & Baserunning

Tim Leiper embarks on his third season with the Giants in 2022 as the Outfield & Baserunning Coordinator. From December 2013 through the 2018 season, Leiper was the Blue Jays First Base Coach. He originally joined the Jays in 2013 as a Senior Advisor in Player Development. His coaching career began with the Mets in 1996 before he joined the Expos in 2000 to manage in their minor league system. In 2003, he managed one season in the Red Sox system before taking the helm of the Orioles triple-A club in 2004. From 2006-2008 he worked in the Pirates system, three as a manager at Double-A. He joined the Marlins in 2009, led Double-A Jacksonville to a 2010 Southern League championship and then served as Florida's roving minor league Defensive Coordinator from 2011-2012. He coached for Canada's 2004 Olympic team and was on Team Canada's coaching staff for each of the four World Baseball Classics. He served on the Baseball Canada staff that won bronze medals at both the 2008 and 2011 Baseball World Cups and the Gold Medal at the 2011 Pan-Am Games. As a player, he played 12 minor league seasons from 1985-1996, hitting .273 with 40 homers and 460 RBI in his career.



#### Lance Burkhart ➤➤ Catching Coordinator

Lance Burkhart begins his second season in the Giants organization and his first in his new role as Catching Coordinator. Last year, Burkhart managed the Arizona Giants. Burkhart spent the previous six seasons (2015-2020) in the Padres Organization. From 2018-2020, he served as a Fielding Coach for Triple-A El Paso. While with the El Paso Chihuahuas he coached alongside his older brother, Morgan. In 2017 he coached the San Antonio Missions. He was named Manager of Class-A Lake Elsinore in 2016 after serving as the hitting coach for Class A Fort Wayne TinCaps in 2015. From 2010-2014 he served as a coach in the independent Atlantic League, first as a Hitting coach for three season then as the Manager in 2014 for the Southern Maryland Blue Crabs. Burkhart was originally a 15th-round selection by Montreal in 1997. He spent eight seasons in affiliated baseball from 1997-2004 with Montreal, Milwaukee, Texas and Baltimore, playing primarily catcher, and finished his playing career in the Atlantic League (2005-2009). He currently resides in St. Louis.



#### Pat Burrell >>> Roving Hitting Coach

Pat Burrell returned to the Giants organization in 2020 and serves as the Roving Hitting Coach after working for NBC Sports Bay Area on Giants pre and post-game in 2019. Burrell served as a Special Assignment Scout for the Giants from 2012-2015, including helping the Giants prepare for opponents during the 2012 and 2014 postseasons. As a player, he played 12 years in the Majors and was a career .253 hitter with 292 home runs and 976 RBI while winning two World Series (one with Philadelphia and one with SF). He spent the first nine seasons of his career with the Phillies before joining the Rays in 2009. He was acquired by the Giants from Tampa Bay in 2010 and hit 18 homers in 96 games for the Giants during the regular season before helping the club to its first World Championship in San Francisco. He last played in the Majors for the Giants in 2011, appearing in 92 games.



## Ryan Vogelsong >>> Roving Pitching Instructor

Ryan Vogelsong enters fourth season as the Giants' Roving Pitching Instructor. The 2011 All-Star appeared in 289 Major League games (179 starts) over 13 seasons between San Francisco (2000-01, 2011-15) and Pittsburgh (2001, 2003-06, 2016). The 2011 Willie Mac Award Winner won two World Series rings with the Giants (2012, 2014). From 2007-09 he played in the Japanese League, playing for the Orix Buffaloes in 2009 and the Hanshin Tigers from 2007-08. Vogelsong attended Kutztown University, where he was named an All-American in 1998 and was inducted into Kutztown University Athletics Hall of Fame October 21, 2005. Ryan and his wife, Nicole, have one son, Ryder.



## Dave Righetti >>> Special Assistant, Player Development

Dave Righetti enters his 24th year with the Giants after joining the organization in 1999 as a Roving Minor League Pitching Instructor. He joined the Major League staff in 2000 as the Pitching Coach, a role he held for 18 seasons. As a player, Righetti made stops with the Yankees (1979, 1981-90), Giants (1991-93), A's (1994), Blue Jays (1994) and White Sox (1995). He began his career as a starter, then converted to a reliever in 1984. He won the American League Rookie of the Year award in 1981 after going 8-4 with a 2.06 ERA. He ended his career with 252 saves, which ranks 35th on Major League Baseball's all-time saves list. Righetti was inducted into the Bay Area Sports Hall of Fame on May 23. 2013. Righetti and his wife, Kandice, have three children (triplets, Nicolette, Natalee and Wesley).



## Dustin Luepker ➤➤ Director, Minor League Medical

Dustin Luepker returned to the Giants organization in 2020 as the club's Minor League Medical Director after spending the previous four seasons as the Head Athletic Trainer on the Miami Marlins MLstaff. All told, Luepker worked in the Marlins system for 11 years beginning in 2009 with Double-A Jacksonville as the Trainer, a post he held through 2011. From 2012-April 2016, Luepker was the Assistant Athletic Trainer on the MLB staff before being promoted to Head Athletic Trainer in April 2016. In his first tour in the Giants organization, Luepker worked at Class A Augusta and Double-A Connecticut for a combined three seasons from 2006-2008. Prior to joining SF, he worked with the Gary Railcats, then of the Independent Northern League. A native of Houston, TX, he graduated from Stephen F. Austin State University with a Bachelor's in Kinesiology and a Master's in Exercise Science. He is a certified athletic trainer, certified strength and conditioning specialist and a corrective exercise specialist. He and his wife, Annie, have one daughter, Camden, and one son, Cole, and reside in Ft. Lauderdale, FL.



## Ryo Watanabe >>> Coordinator, Minor League Medical

Ryo Watanabe returns for his 10th season with the Giants organization and his third as the Coordinator of Minor League Medical. From 2017-2019, Watanabe was the Athletic Trainer with Class-A Advanced San Jose. He graduated from San Jose State University in 2010 with a B.S. in Kinesiology. Watanabe is a certified member of the National Athletic Trainer's Association (NATA). He resides in Tochigi, Japan during the offseason.



#### Andy King >>> Coordinator, Minor League Strength & Conditioning

Andy King is in his 10th year with SF and his second as Coordinator, Minor League Strength & Conditioning. Prior to this role, he spent the previous five years with Triple-ASacramento. He also had stops with Richmond, San Jose and with short-season Salem-Keizer. He previously spent a year and a half as the Athletic Performance Graduate Assistant at the University of Wisconsin-River Falls where he worked with all 19 NCAA teams. King is a 2012 graduate of Hamline University where he earned his B.A. in Exercise & Sports Science with a concentration in Physical Therapy. He's a Certified Strength & Conditioning Specialist through the NSCA.



#### Andy Lyon → Assistant Coordinator, Minor League Strength & Conditioning / Rehab

Andy Lyon embarks on his third season in the Giants organization where he serves as the Assistant Coordinator of Minor League Strength & Conditioning. From 2015-2019, Lyon served as a Minor League Performance Specialist with the Seattle Mariners organization. He earned a Bachelor's Degree from New Mexico State University in Individualized Studies. During his time at NMSU he was a volunteer Strength and Conditioning Intern for the baseball team from August-December 2012. Lyon placed baseball at New Mexico State from 2011-2012 as well. He spent five months as a strength and conditioning intern for olympic sports at the University of Washington in 2014. Lyon received his Master's Degree from Arizona State in Exercise Science and Health Promotion. During his time as ASU he was a strength and conditioning intern for the football team.



### Aguiles Torrealba >>> Coordinator, Latin American Medical/DSL ATC

Aquiles Torrealba enters his fourth year as the Coordinator, Latin American Medical. He spent 2018 as the Head Athletic Trainer with the DSL Giants. From 2016-17, he served as the Assistant Athletic Trainer in Salem-Keizer. Prior to the joining the Giants organization, Torrealba worked with numerous professional players and was the Athletic Trainer for a Venezuelan Winter Ball team in 2015. Torrealba, who grew up in Venezuela, played professionally in the Anaheim Angels organization from 1997-1999. He graduated from Barry University with a double Major in Athletic Trainer and Exercise Physiologist. Torrealba is certified by the NATA and currently resides in Sarasota. FL.



### Sergio Rojas >>> Coordinator, Latin American Strength & Conditioning

Sergio Rojas enters his fifth season with the Giants as the Coordinator of Latin American Strength and Conditioning. Prior to working with the Giants, Rojas was the minor league Strength and Conditioning Coach with the Los Angels from 2012-2017. From 2008-2011, he worked as the Strength and Conditioning Coordinator at Whittier College. From 2005-2007, he worked as a Fitness Director at Pro Results Training in Southern California. Rojas was named the PBSCCS California League Strength and Conditioning Coach of the Year with Angels Class A Advanced affiliate in 2015. He earned a M.S. in Physical Education from Azusa Pacific University in 2008 and a B.S. in Movement and Sports Science in 2005 from University of La Verne. He received the following certifications: CSCS, RSCC, USAW. Rojas is from Corona, CA but now reside in Gilbert, AZ with his wife Jacqueline and three daughters Paisley, Reagan and Sierra.



### Andrea Nuñez → Assistant Coordinator, Latin American Strength & Conditioning

Nuñez enters her second year with the Giants after a three-year stint as the Los Angeles Angeles Arngels and conditioning coach from 2018-2020. She became the first Latina Strength and Conditioning coach in professional baseball when she was hired by the Angels in 2018. Named the Arizona League Strength and Conditioning Coach of the Year in 2019 by the PBSCCS, Nuñez attended New Mexico Highlands University where she played DII NCAA volleyball. She received a BA in Human Performance and Sport. Originally from Ciudad Juarez, Chihuahua, Nuñez resides in El Paso, TX.



#### Frank Perez >>> Physical Therapist

Frank Perez enters his seventh season as a Minor League Physical Therapist with the Giants organization. Prior to his time with the Giants, he was Senior Sports Therapist in New York City working with both professional and student athletes. He is a Sacred Heart University (Fairfield, CT) graduate where he earned a B.S. in Exercise Science and a doctorate of Physical Therapy. Perez currently resides in Scottsdale, AZ with his wife Margarita and daughter Milani.



#### Kyle Belski >>> Physical Therapist

Kyle Belski enters his sixth season as Minor League Physical Therapist with the Giants organization. Prior to his time with the Giants, he was a Sports PT Resident, Residency Faculty Member, and Physical Therapist with Houston Methodist. Belski is a board-certified Sports Physical Therapist and a Fellow of the American Academy of Orthopedic Manual Physical Therapy. He earned a B.S. in Kinesiology and Exercise Science from Southwestern University in Georgetown, TX. While at Southwestern, he received All-Conference honors in 2009 and 2010 as a 1st baseman for the baseball team. He also earned a Doctorate of Physical Therapy from the University of Texas Health Science Center. He currently resides in Scottsdale, AZ.



#### Tom Battaglia >>> Physical Therapist

Tom Battaglia enters his first season as a Minor League Physical Therapist with the Giants Organization. Prior to his time with the Giants, he worked for a year in a fast-paced outpatient orthopedic clinic after finishing PT school. He then completed a year of Sports Residency training in Minneapolis, MN where he had the opportunity to work with high school and collegiate athletes. Tom earned his B.S. and B.A.S in Biology and Exercise/Sport Science from the University of Minnesota – Duluth. He then completed his Doctorate in Physical Therapy from the University of Minnesota. Currently, he resides in Scottsdale, AZ with his wife Laken.



#### Dr. Emily Cheatum >>> Minor League Mental Health Coordinator

Dr. Emily Cheatum begins her second season in the Giants organization as the Minor League Mental Health Coordinator. Cheatum has over 13 years of experience as a psychologist as well as extensive experience working, training, and interest in working with adults and adolescents. Dr. Cheatum is a certified Eating Disorder Specialist (CEDS) and also holds certifications in Parent-Child Interaction Therapy (PCIT), Trauma Focused Cognitive Behavioral Therapy (TF-CBT) and The NeuroSequential Model of Therapeutics (NMT). She is also trained in EMDR and Internal Family Systems (IFS). She loves yoga, has a love-hate relationship with running, enjoys spending time with her four rescue dogs and being out in nature in the mountains of Big Bear Lake.

SFGIANTS.COM



Drew Robinson >>> Mental Health Advocate



Drew Robinson will be entering his first year under the baseball operations side of the San Francisco Giants organization assisting Dr. Shana Alexander and Dr. Emily Cheatum in the mental health & wellness department. He will be in charge of creating a Peer Support Program throughout the organization to help players & staff start their own conversations regarding their mental and emotional wellbeing. Born and raised in Las Vegas, NV, Robinson signed his first professional player contract with the Texas Rangers out of high school and went on to play parts of 12 seasons with Rangers, Cardinals and Giants while spending parts of three seasons in the Major Leagues with the Rangers and Cardinals. In February of 2020, he and ESPN released an E60 documentary on his survived suicide attempt in hopes to end the stigma surrounding mental health. He hopes his story will help people share his passion to be vulnerable with different self-care techniques to avoid getting to a headspace that he experienced



#### Kellen Lee → Mental Skills Coach

that lead to his attempt.

Kellen Lee joins the Giants for his third season in 2022 and will serve as one of two minor league Mental Skills Coaches for the Giants this season. Lee received his Bachelor's Degree from UC San Diego in Communication and Psychology in 2011. Lee also earned his Master's Degree from John F. Kennedy University in Sport Psychology in 2014 and a PhD in Performance Psychology from Grand Canyon University in 2020. Lee is also a Certified Mental Performance Consultant (CMPC) through the Association for Applied Sport Psychology (AASP). Prior to joining the Giants, Lee worked as a Mental Performance Coach with Mentally Perform in the Bay Area since August 2014 while also serving as an adjunct faculty member for various graduate programs in Sport and Performance Psychology. From April 2017 through the end of 2019, he worked for AFSC/Magellan Federal, a government contracting company, where he provided mental skills instruction and coaching for the US Army as a Master Resilience Trainer-Performance Expert.



## Francisco Rodriguez >>> Mental Skills Coach

Francisco Rodriguez begins his third season with the Giants serving as one of two minor league Mental Skills Coaches this season. He received Bachelor's Degree from Stetson University (FL) in International Business in 2002 and from Arizona State University in Psychology in 2017 before he earned his Master's from Barry University in Sport Psychology in 2019. Rodriguez' first season in professional baseball was in 2019 with the Toronto Blue Jays as an Assistant Mental Skills Coach. Rodriguez was born in Santo Domingo, Dominican Republic and currently lives in Mesa, AZ.



## Adam Rodrigues >>> Coordinator, Minor League Nutrition

Adam Rodrigues is entering his third season with the Giants where he will be responsible for the performance nutrition needs within the Giants Minor League system and assisting with the Major League side. Prior to joining the Giants, Rodrigues worked in the NFL with the Oakland Raiders. He received his Master's Degree in Allied Health: Medical Dietetics from The Ohio State University where he worked with a variety of collegiate sports.



#### Jen Bath >>> Instructor, Education & Culture

Jen Bath enters her first season with the Giants as an English Instructor in the Education Department. She is responsible for teaching English lessons and aiding in each player's process to develop culturally and become prepared for playing professional baseball. Bath has a Bachelor's Degree in Spanish from the University of Nebraska - Lincoln, as well as a Master's Degree in Teaching, Learning, and Teacher Education. She is currently working to complete her second Master's Degree from Northern Arizona University in Administration and Leadership. Previously, she was a high school Spanish teacher and coach for 10 years. She currently resides in Phoenix, AZ.



## Hannah Barrentine ➤ Life Skills Instructor

Hannah Barrentine enters her first season with the Giants as a Life Skills Instructor within the Education and Cultural Development department, after working two years for MLB supporting players and former players in their off-field development. Certified in Teaching English as a Second Language, she also holds a BA in Global Studies from Azusa Pacific University and a MA in International Education Management from Middlebury Institute of International Studies. With a passion for international education, language, and cultural exchange, Hannah has spent the last 10 years working and volunteering abroad for several educational organizations and has served as a Peace Corps Volunteer in the Dominican Republic. Originally from Visalia, CA, Hannah currently resides in the Dominican Republic with her husband and beagle puppy, Luna.

#### PLAYER DEVELOPMENT STAFF



#### Ryan Stiles >>> Coordinator, Minor League Clubhouse & Equipment

Ryan Stiles begins his first year in the Giants organization after spending the previous 23 seasons with the Seattle Mariners. Stiles worked nine years as the Mariners Major League Clubhouse Manager, responsible for purchasing and maintaining all club baseball equipment while attending to the day-to-day needs of Mariners players, coaches and staff. He spent the previous 10 seasons as the team's Minor League Equipment Manager and also spent three years working in the Mariners finance department. A Longview, WA native, Stiles graduated from RA Long High School in 1992 and from Central Washington University in 1997. He resides in Phoenix, Ariz., and has two children, Luke and Jack.



## Willie >>> Emotional Support Dog

Willie begins his first season in the Giants organization in 2022 in a newly created role of Emotional Support Dog, the first of its kind in MLB. Willie, an Old English Sheepdog, spent the offseason at Puppy Steps Training in Utah. The plan is for Willie to spend time at each minor league affiliate as he'll travel with Dr. Emily Cheatum when she visits each affiliate during the minor league season.

## Additional Player Development Support Staff

| Intern, Biomechanics     | McKenzie Walsh |
|--------------------------|----------------|
| Intern, Biomechanics     | Sarah Barron   |
| Remote Hawk-Eye Operator | Zev Black      |
| Remote Hawk-Eye Operator | Larry Hayes    |

| Remote Hawk-Eye Operator | Joseph Miglioretto |
|--------------------------|--------------------|
| Remote Hawk-Eye Operator | Zaynah Shaikh      |
| Remote Hawk-Eye Operator | Katie Tigrett      |

## FIELD STAFF



**Papago Park Operations** 

#### Josh Warstler → Director, Facilities & Field Operations

Josh Warstler enters his 12th season with the Giants organization and 20th overall in MLB. Warstler's role involves directly overseeing the Facility Operation of the Papago Baseball Complex, maintaining vendor and maintenance contracts, while also providing Facility and Field Operations support throughout the Minor League System. Warstler also provides oversight on Field Operations at the Felipe Alou Baseball Academy in the Dominican Republic and is responsible for field construction and design. The Indiana native graduated from Michigan State University and currently resides in Chandler, AZ with his wife, Tanya.



## Jeff Winsor ⋙ Senior Manager, Minor League Field Operations

Jeff Winsor enters his ninth season overall with the Giants, with this being his third season in Player Development. As Sr. Manager of Minor League Field Operations, Winsor is responsible for managing the budget and operations for the field operations department at the Papago training facility. Winsor is also responsible for evaluating and consulting with our minor league affiliates regarding field maintenance best practices, coordinating field renovation projects, and serves as the department liaison for the City of Scottsdale. The New Hampshire native is a graduate of the University of Massachusetts and resides in Phoenix with his wife, Caitlin.



## Nick Wolcott ➤ Manager, Facilities & Fleet

Nick Wolcott enters his second season as Manager of Fleet Operations. His main responsibilities include maintaining, preparing, and tracking all aspects of San Francisco Giants at Papago Park's Maintenance Fleet. Wolcott is also involved in specialty field oriented maintenance projects and builds and fabricates projects to help with operational efficiency. He graduated from the Sports Turf Management Program at Michigan State University. Wolcott currently resides in Chandler, AZ with his wife Megan and dog Vedder.



## Brad Guzman → Manager, Minor League Field Operations

Brad Guzman enters his third season with the Giants, with this being his first as Manager of Minor League Field Operations. Guzman is responsible for managing the day to day operation of the playing surfaces at the Papago training facility. The Northwest native is a graduate of the Western Washington University and holds a Turf Management degree from University of California Riverside. Guzman resides in Gilbert, AZ with his wife, Jocelyn, and four-year-old son, Parker.



### Christopher Schwartze ➤ Horticulturist

Christopher Schwartze enters his second season with the Giants Player Development at Papago. As the Horticulturist, Schwartze's duties include maintaining the landscape plants and native restoration area surrounding the facility. Prior to his time with the Giants, Schwartze spent time as a soil researcher working to promote the growth of beneficial algae and microbes in soil. Schwartze graduated from Arizona State University with a B.S. in Applied Biology. The Tacoma, WA native now resides in Tempe, AZ.



## Jayson Cluff → Coordinator, Minor League Field Operations

Jayson Cluff enters his third season with the Giants and his 11th year grounds keeping in the Cactus League. As Coordinator of Minor League Field Operations, he works to get the fields ready for spring training and makes sure Giants players have the best playing surfaces possible. Cluff is an Arizona native and currently resides in Mesa with his wife, Kaitlin, and daughter, Casey.



#### Taurino Santiago >>> Coordinator, Minor League Field Operations

Taurino Santiago enters his second season with the Giants, with this being his first as Coordinator, Minor League Field Operations. In his current role, Santiago supervises the daily set up and maintenance work for the playing surfaces at Papago. Santiago has a background in golf course maintenance and three years prior experience in the Cactus League. Santiago is a native of Oaxaca, Mexico and lives in Phoenix, AZ with his wife, Jessica and their three daughters Elizabeth, Adrianna, Annabel, and their son Taurino.



#### Owen Breithaupt >>> Sports Turf Tech II

Owen Breithaupt enters his second season as a Sports Turf Technician II at Papago. Breithaupt is responsible for the maintenance of the complex related to the playing surfaces. This includes daily set up and repair of all training surfaces along with game preparation. Prior to his role with the Giants, he spent time in the hospitality industry. Breithaupt is a graduate of Southwestern College in Wichita, KS where he earned his MBA. Breithaupt also played three years of baseball as an outfielder for Southwestern serving as captain in his senior season. The Tacoma, WA native now resides in Phoenix, AZ.



### Adam Evans >>> Sports Turf Tech II

Adam Evans enters his second season as a Sports Turf Technician II at Papago. Evans is responsible for the maintenance of the complex related to the playing surfaces. This includes daily set up and repair of all training surfaces along with game preparation. Prior to his role with the Giants, Evans worked in Baseball Field Maintenance for the cities of Tempe and Scottsdale, making this his seventh year in the Cactus League. Evans earned his Baseball Management certificate from Ohio State University. The Craig, CO native now resides in Chandler, AZ.



#### Jacob Fender → Sports Turf Tech II

Jacob Fender enters his second season as a Sports Turf Technician II at Papago. Fender is responsible for the maintenance of the complex related to the playing surfaces. This includes daily set up and repair of all training surfaces along with game preparation. Prior to his role with the Giants, Fender worked in golf course maintenance and minor league baseball with the Spokane Indians, with this being his seventh season of baseball field maintenance. Fender earned his Baseball Management certificate from Ohio State University. The Spokane, WA native now resides in Scottsdale, AZ with his wife, Hannah and their dog Fry.



#### Margus O'Bryant → Sports Turf Tech II

Marqus O'Bryant enters his second season as a Sports Turf Technician II at Papago. O'Bryant is responsible for the maintenance of the complex related to the playing surfaces. Prior to his time with the Giants, O'Bryant spent time as a restoration technician specializing in residential properties. O'Bryant is a graduate of Lourdes University with a bachelor's degree in Business Administration and a minor in Marketing. O'Bryant also played 4 years of Lacrosse for the Grey Wolf's and serving as captain his junior and senior year. The Shaker Heights, OH native now resides in Phoenix, AZ with his qirlfriend, Megan.



## Patrick Restemayer ➤➤ Sports Turf Tech II

Patrick Restemayer enters his second season as a Sports Turf Technician II at Papago. Restemayer is responsible for the maintenance of the complex related to the playing surfaces. This includes daily set up and repair of all training surfaces along with game preparation. Prior to his role with the Giants, Restemayer has a background in golf course maintenance. Restemayer is a graduate of North Dakota State University with a bachelor's degree in Horticulture focused in Turf Management. Restemayer played four years of hockey for the NDSU Bison's. The Park Rapids, MN native now resides in Mesa, AZ.



#### Ben Whitefield >>> Sports Turf Tech II

Ben Whitefield enters his third season as a SportsTurf Technican II at Papago. Whitefield is responsible for the maintenance of the complex related to the playing surfaces. This includes daily set up and repair of all training surfaces along with game preparation. Prior to his role with the Giants, Whitefield comes with background in golf course maintenance. Whitefield is a graduate of NAU with a B.S. degree in Communication. The Los Angeles, CA native now resides in North Scottsdale, AZ.



#### Austin Brown >>> Sports Turf Tech I

Austin Brown enters his first season as a Sports Turf Technician I at Papago. Brown is responsible for the maintenance of the complex related to the playing surfaces. This includes daily set up and repair of all training surfaces along with game preparation. Prior to his role with the Giants, Brown worked in event operations for Prospect Wire Baseball, hosting showcase events around the West Coast. Brown is a graduate of Southwestern College in Wichita, KS where he earned his MBA. Brown played four years of college baseball for Southwestern and played one year for the High Desert Yardbirds, an Independent League team. Brown is a native of Phoenix, AZ.



#### CULINARY NUTRITION STAFF

#### Grant Baker ➤ Executive Performance Chef

Grant Baker joins the Giants organization as the Minor League Executive Player Performance Chef at the new Papago Training Complex in Phoenix Arizona. Prior to joining the Giants, he worked as the Executive Chef for hotels and restaurants across the country, specializing in procurement, training and operation openings for new builds. He is a Johnson & Wales University (Charlotte, NC) graduate where he earned his A.S. in Culinary Arts and Hospitality Management with a focus study on nutrition and food allergies. Originally from Pittsburgh PA, he currently resides in Scottsdale AZ with his wife Stephanie and son Franco.



Richard Avila >>> Executive Performance Chef

## **Additional Culinary Nutrition Staff**

| Sous Chef        | Joel "Max" Maxwell | Front of House SupervisorCody Rubel |
|------------------|--------------------|-------------------------------------|
| Performance Cook | Dawn Thorburg      | Catering Coordinator Hailey James   |
| Performance Cook | Mitchell Smith     |                                     |

258 — SFGIANTS.COM

## Sacramento River Cats · Pacific Coast League

ADDRESS: Sutter Health Park | 400 Ballpark Drive, West Sacramento, CA, 95691

PHONE: (916) 376-4722 WEBSITE: rivercats.com TWITTER: @RiverCats

AFFILIATE SINCE: 2015 2021 RECORD: 52-65 (4th Place, Triple-A West Division)





### Dave Brundage >>> Manager

Dave Brundage will embark on his sixth season as Manager for the Sacramento River Cats in 2022. Two seasons ago, Brundage led the River Cats to a PCL title and a Triple-A National Championship in 2019. He was at the helm of the Lehigh Valley IronPigs in the Philadelphia Phillies' organization from 2013-2017. Prior to 2013, he worked for the Atlanta Braves and led Triple-A Richmond to the International League championship in 2007 en route to being named the organization's Minor League Manager of the Year. He also managed the U.S. team at the 2007 Futures Game. Prior to his time with the Braves, Brundage spent 19 years with the Seattle Mariners as a minor league player, coach and manager. He managed Triple-A Tacoma in 2006 after five years with Double-A San Antonio. In 2003, he was named Baseball America's Minor League Manager of the Year and the Texas League Manager of the Year. In 2001, he managed the West Division in the Texas League All-Star Game. He was originally drafted by the Phillies in the fourth round in 1986 and played two years in their minor league system before being traded to Seattle. Brundage then spent eight seasons playing and pitching in Seattle's system, the final three as a player-coach.



## Garvin Alston → Pitching Coach

Garvin Alston embarks on his third season in the Giants organization and his second as the Pitching Coach with Sacramento. The 2022 season marks his 17th season coaching at the professional level. Alston served as Minnesota's Major League Pitching Coach in 2018 after splitting 2017 between the Padres (Pitching Rehab Coordinator) and A's (Major League Bullpen Coach) organizations. Alston spent most of his coaching career with the A's, serving as a minor league Pitching Coach from 2005-2008. From 2009-14 he was the A's Minor League Rehab Pitching Coordinator and their Minor League Pitching Coordinator in 2015. In 2016 he was Arizona's Major League Bullpen Coach. Alston appeared in six Major League games, all with Colorado in 1996 where he went 1-1 with a 9.00 ERA. He played in the minors from 1992-2003 and went 28-38 with a 4.78 ERA in 239 games (49 starts). Alston and his wife, Natasha, have two children, Garvin Jr. and Jayla. Garvin Jr. is a left-handed pitcher in the White Sox organization.



## Damon Minor >>> Hitting Coach

Damon Minor embarks on his seventh season as the Hitting Coach for Sacramento. He spent the previous five seasons as Triple-A New Orleans' hitting instructor in the Marlins organization. Minor was drafted by the Giants in the 12th round of the 1996 First-Year Player Draft and made his Major League debut in 2000. He batted .232 in 136 games over parts of four seasons and established a career high by playing in 83 games and hitting 10 home runs in 2002, helping the Giants to the National League pennant. Minor played on the University of Oklahoma's national championship squad in 1994. Following his retirement in 2006, he returned to his alma mater as a volunteer hitting instructor for the Sooners and founded the Minor-Foral Baseball Academy. He and his wife, Allison, reside in Edmond, OK.



#### Jolbert Cabrera >>> Fundamentals Coach

Jolbert Cabrera enters his seventh season in the Giants' organization and his fourth as a Fundamentals Coach for Triple-A Sacramento. In 2018, Cabrera served as the Manager of Class-A Augusta. He was the Hitting Coach for the Rookie AZL Giants in 2016 and was Salem-Keizer's Manager in 2017. After a professional playing career that spanned more than 20 years, he spent the previous three seasons as a coach in the Cincinnati Reds organization. An accomplished Major League utility player, Cabrera played in parts of eight seasons with the Indians (1998-2001), Dodgers (2002-03), Mariners (2004) and Reds (2008). He appeared at every infield and outfield position during his Major League career and saw action in the 2001 American League Championship Series as a member of the Indians. Jolbert is the older brother of former big league shortstop Orlando Cabrera. He resides in Scottsdale, AZ.



#### David Getsoff >>> Athletic Trainer

David Getsoff begins his 14th season with the Giants organization, beginning his fifth season with the Sacramento River Cats. He has previously served as the Latin American Coordinator, Assistant Minor League Medical Coordinator, and the Athletic Trainer for several of the other Giants minor league affiliates. He has also spent time with Team South Africa during the World Baseball Classic. He earned his Bachelor's Degree in Athletic Training from Boston University, and his Master's Degree in Exercise Science from Louisiana Tech University . He resides in Gilbert, AZ with his wife, Tory, and children, Zach and Maddy.



#### Brian Reinker → Athletic Trainer

Brian Reinker is joining the San Francisco Giants and Sacramento River Cats for his first year. He previously worked as an athletic trainer in the Angels organization for the Arizona League Angels (2003), Class-A Cedar Rapids (2004), High-A Rancho Cucamonga (2005-06), Double-A Arkansas (2007), Triple-A Salt Lake (2008-2019), Long Beach Alternate Site (2020), and LAA Major League Assistant (2021) during his professional career. Reinker earned an athletic training degree from Capital University in Columbus, Ohio in 2003.



## Eric Wood ⋙ Strength & Conditioning Coach

Eric Wood enters his first season with the Giants and in Sacramento as the Strength and Conditioning Coach. Prior to joining SF, he spent 2020 and 2021 as the Coordinator of Strength and Conditioning, 2016-2020 as the Asst. Coordinator of Strength and Conditioning and 2012-2016 as a Minor League Strength Coach for the San Diego Padres. From 2009-2011 he was a Minor League Strength Coach for the Los Angeles Dodgers. Wood graduated from the University of Northern Colorado in 2005 with a Bachelors Degree in Sport and Exercise Science.

## **Additional Staff**

| Associate Analyst                         | Club Media ContactTBD |
|---|-----------------------|
| Video Technology AssociateJason Fatzinger | Clubhouse Chef        |
| Clubhouse Manager Manny Gaspard           | ·                     |

# Richmond Flying Squirrels • Eastern League

ADDRESS: The Diamond | 3001 N. Boulevard, Richmond, VA, 23230

PHONE: (804) 359-3866 WEBSITE: squirrelsbaseball.com TWITTER: @GoSquirrels

AFFILIATE SINCE: 2003 2021 RECORD: 57-56 (4th Place, Northeast Division)



### Dennis Pelfrey ➤➤ Manager

Dennis Pelfrey embarks on his first season as the manager of the Flying Squirrels after managing the Eugene Emeralds (69-50) to a championship last season in what was his first year in the Giants' organization. Before joining the Giants, Pelfrey guided the Florence Freedom of the Independent Frontier League for five seasons from 2015-2019. In that time, Pelfrey's teams posted four winning seasons, made the playoffs three times and twice appeared in the Frontier League's Championship series. Overall, the Freedom's record in those five seasons was 261-218. He was a coach for the Gary SouthShore RailCats of the American Association from 2011-2014. As a player, Pelfrey was an infielder who played from 1999-2004 in Independent baseball with Rio Grande Valley, Dubois County, Kenosha, Fort Worth and Springfield/Ozark. The Texas native attended Bowie High School in Arlington, TX and played collegiality at Northwood University in Cedar Hill, TX.



## Paul Oseguera >>> Pitching Coach

Paul Oseguera begins his third season as a coach in the Giants organization in 2022 and returns to the organization that drafted him in the 16th round of the 2006 draft out of UCLA. The left-handed pitcher spent four years in the Giants system, reaching as high as Double-A Connecticut in 2008. He played one more season of affiliated ball with Class-A Advanced Stockton in the A's system in 2010 before three seasons of Independent ball with Bridgeport of the Atlantic League (2010-2012). He pitched for two seasons in Japan for Softbank from 2013-2014 and three seasons in the Mexican League (with Reynosa in 2013 and 2014 and Puebla in 2016). In his 11 pro seasons, he went 75-54 with a 3.60 ERA in 207 career games (172 starts).



## Danny Santin → Hitting Coach

Danny Santin embarks on his first season as a hitting coach for the Flying Squirrels after spending all of last season in the same role for the San Jose Giants. He spent the previous two seasons with the Brewers organization, most recently serving as the Assistant Hitting Coordinator in 2020. In 2019, he worked as the hitting coach with the Double-A Biloxi Shuckers. Prior to working with the Brewers, Santin spent five seasons (2014-18) with the Miami Marlins, serving as the hitting coach for the Rookie Gulf Coast League Marlins (2014-17) and Class-A Jupiter (2018). The former catcher was selected by the Seattle Mariners in the 23rd round of the 2003 First-Year Player Draft and spent four seasons in the minors with Seattle (2004-07) and Miami (2007). Santin was born and raised in Miami, FL and still resides there with his wife, Leanne, their son, Anthony, and their daughter, Savannah.



## Gary Davenport >>> Fundamentals Coach

Gary Davenport will begin his 19th season as a coach with the Giants' minor league system. Davenport managed the Salem-Keizer Volcanoes from 2013-2014 and guided the team to the playoffs after posting a 47-29 regular season record in 2013. Prior to that, he spent five years as a Hitting Coach with Class-A Advanced A San Jose (2008-12) after spending his previous two campaigns at Double-A Connecticut (2006-07). Davenport helped San Jose to a California League Championship in 2009 and 2010. He previously served as a roving instructor for both San Jose and Short-Season Salem-Keizer in 2004, while working as a full-time Hitting Coach for the 2005 San Jose team that won the California League Championship. Davenport had a long history of playing and instructing overseas, working in both South Africa and Italy. The former infielder was originally selected by the Giants in the 27th round of the 1981 draft from Santa Clara University. He's the son of former Giants star, Jim Davenport. Gary resides in Roseville, CA with his wife Nancy and they have six children.



## Chris Walsh >>> Athletic Trainer

Chris Walsh begins his first season with the Giants organization and Richmond Flying Squirrels. He previously served as an Athletic Trainer for the St. Louis Cardinals and Aguilas Cibaenas of the Dominican Winter League. He has also spent time as a trainer in professional hockey, and as a medical coordinator for the Pan American Games. Walsh earned his Bachelor's Degree in Kinesiology from Acadia University, his Athletic Therapy Degree from Sheridan College, and is currently enrolled at the Canadian College of Osteopathy. He resides in Hobe Sound, FL with his wife, Kate, and children, Billie, Lily and Jackson.



## Matt Jordan → Strength & Conditioning Coach

Matt Jordan begins his first year in Richmond and his fourth season in the Giants system. Last year he was the strength and conditioning coach for the San Jose Giants, and in 2020 he was slated to work with Salem-Keizer after spending 2019 as the strength & conditioning coach for the DSL Giants. Originally from Kingston, NY, and a former pitcher at Division I Manhattan College, Jordan spent three years developing athletes at the Florida Athletic Development Center in Naples, FL prior to joining the Giants

#### Additional Staff

| Associate Analyst          | Samantha Unger  | Club Media Contact | Trey \           |
|----------------------------|-----------------|--------------------|------------------|
| Video Technology Associate | Jake Mielock    | (trey.wilson@s     | squirrelsbasebal |
| Clubhouse Manager Ja       | son Cassannello |                    |                  |

Wilson ll.com)

## Eugene Emeralds · Northwest League

ADDRESS: PK Park | PO Box 10911, Eugene, OR 97440

PHONE: (541) 342-5367 WEBSITE: milb.com/eugene TWITTER: @EugeneEmeralds
AFFILIATE SINCE: 2021 2021 RECORD: 69-50 (1st Place, High-A West Division; Champions)





### Carlos Valderrama >>> Manager

Carlos Valderrama will lead the 2021 Champion Eugene Emeralds after managing the Arizona Giants last year and spending 2018-19 with Augusta. Valderrama also managed Augusta in 2017 before managing the AZL Giants Black in 2018. From 2014-2016, Valerrama was the Manager of the DSL Giants. The 2022 campaign marks his 14th season as a coach in the organization, as the former Giants' outfielder served as a hitting coach for the summer team for six seasons prior to being manager. The Venezuela native was originally signed by San Francisco as a non-drafted free agent in 1995, playing 11 seasons with organization through 2005. He saw action in seven Major League contests in 2003. He finished his playing career in the Milwaukee Brewers farm system. Valderrama resides in Bachaquero, Zulia, Venezuela.



### Alain Quijano >>> Pitching Coach

Alain Quijano embarks on his third season in the Giants organization in 2022 as the Pitching Coach for Eugene. Prior to joining the Giants', Quijano spent five years working as a Pitching Coach for the Gary SouthShore RailCats of the Independent American Association in Gary, IN. In that same time, he's also served as the Head Baseball Coach at Olive Harvey College, a city college in Chicago, IL and was a Pitching Coach at South Suburban College (IL) from 2018-2020. He's coached at the college level at Grand View University (2008-2010) in Des Moines, IA, lowa Wesleyan College (2010-2011) in Mount Plesant, IA and Moraine Valley Community College (2012-2013) in Palos Heights, IL. As a player, he played nine years of Independent League baseball from 2005-2014 and was 49-53 with a 4.58 ERA in 204 career games (128 starts).



### Cory Elasik >>> Hitting Coach

Cory Elasik enters his third season as a coach in the Giants' organization. Elasik spent two seasons as the AZL Hitting Coach. He spent part of the 2020 season assisting with hitters at the Giants Alternate Site in Sacramento. Before joining the Giants, Elasik was the Hitting Coach and Recruiting Coordinator at St. Johns River State College (2015-2020). He and his wife Brooke reside in Orange Park FI



#### Eliezer Zambrano → Fundamentals Coach

Eliezer Zambrano embarks on his third season as a coach in the Giants organization after serving as a Bullpen Catcher in the Giants system with Double-A Richmond in 2018. A native of San Diego, VZ, Zambrano spent his entire 12 season minor league career in the Giants organization as a catcher where he reached triple-A Sacramento in his final playing season (2017). In his 12 seasons, he batted .227 in 447 games and threw out 30 percent of potential basestealers (119-of-400).



#### Tim Vigue ➤➤ Athletic Trainer

Tim Vigue enters his fourth season with the Giants and his second with Eugene as the Athletic Trainer. Prior to joining SF, he spent five years as the Head Baseball Athletic Trainer ftor Florida International University. He also served as an Athletic Trainer for USA Baseball from 2016-2018, covering the 18U National Team for the Tournament of Stars (2016-17) and the 15U National Team in 2018. In 2013, he served as a seasonal Athletic Trainer for the Atlanta Falcons. He earned his Bachelor's in Athletic Training from the University of South Carolina and his Master's Degree from the University of Louisiana at Monroe.



#### Nicholas Fajardo >>> Strength & Conditioning Coach

Nick Fajardo begins his fourth season in the Giants organization in 2022 and his second at Eugene. Fajardo worked for the AZL Giants in 2019 and 2020. Fajardo previously served as an Assistant Human Performance Coach with Southern Methodist University and as a Strength and Conditioning Intern with The University of North Texas.

#### **Additional Staff**

| Associate AnalystPaul Sirena             | Clubhouse Manager             |
|--|-------------------------------|
| Video Technology Associate Trusten Annin | Club Media Contact Matt Dompe |
|  | (matt@emeraldsbaseball.com)   |

2 SFGIANTS.COM

# San Jose Giants · California League

ADDRESS: Excite Ballpark | P.O. Box 21727, San Jose, CA, 95151

PHONE: (408) 297-1435 WEBSITE: sigiants.com TWITTER: @SJGiants

AFFILIATE SINCE: 1988 2021 RECORD: 76-44 (2nd Place, Low-A West North Division; Champions)



## Lipso Nava >>> Manager

Lipso Nava returns for his 15th year with the Giants organization. 2022 will mark his third different stint as manager of the San Jose Giants and his first since 2018. Last year Nava worked as a Fundamentals Coach for Eugene following two years in the same role for Richmond. He spent 2017 as the Hitting Coach with Richmond and prior to that was the Manager of San Jose in 2016. He also was the Hitting Coach for three years with San Jose. Nava managed Class A Augusta in 2011 and 2012, leading the GreenJackets to the playoffs in 2011. He also spent three seasons (2008-2010) as the Hitting Coach at Augusta. In 2016, Nava was named Manager of the Year in the Venezuelan Winter League, becoming the first Venezuelan manager in the Aguilas del Zulia organization with this award. The former infielder played seven seasons in the minors with the Mariners (1990-94), Red Sox (1995) and Cubs (1997), advancing as high as Triple-A. Nava was originally a 14th round draft pick by the Mariners in 1990. He resides in Saint Cloud, FL with his wife Karla and daughters Valerie and Valeska.



### Dan Runzler → Pitching Coach

Dan Runzler re-joins the Giants organization in a coaching role for the first time in 2022. He spent last year as the Pitching Coach for the Milwaukee Milkmen of the American Association of Independent Professional Baseball. Prior to that he took a job with Sirious Baseball, a youth and high school baseball training organization in Campbell, CA, as the Director of Pitching Development. In 2019, Runzler was the Pitching Coach for the Sugar Land Skeeters and he worked for Cabrillo College in 2018. A ninth round pick by the Giants in 2007, Runzler made his big league debut with San Francisco in 2009 and spent four seasons with SF, earning World Series rings in 2010 and 2012. He posted a 4-2 record with a 3.89 ERA in 97 games (one start) with San Francisco (2009–12) and Pittsburgh (2017).



## Travis Ishikawa >>> Hitting Coach

Travis Ishikawa embarks on his first season as the Hitting Coach for the San Jose Giants after spending the last four years in the same role for the Arizona Rookie League Giants. The former 21st round pick played with the Giants from 2002-2011 and then spent 2011-2014 playing with the Brewers, Orioles, Yankees and Pirates. He re-signed with the Giants in April 2014 and will be remembered by fans for hitting a walk-off, three-run home run to defeat the St. Louis Cardinals in Game 5 of the NLCS. It was his first ever walk-off home run. Ishikawa was re-signed by the Giants in 2016 and played 76 games with Triple-A Sacramento. Ishikawa finished his Major League career with a .255 batting average, 23 home runs, 49 doubles and 137 RBI.



#### Jeremiah Knackstedt → Fundamentals Coach

Jeremiah Knackstedt begins his third season in the Giants organization and his first as the Fundamentals Coach with the SJ Giants. He held the same role for the AZL Giants the last two years. Knackstedt managed the Springfield Sliders of the summer collegiate Prospect League in 2019 and was slated to manage the Terre Haute Rex in the same league in 2020 before taking his role with the Giants. He skippered the St. Louis Rebels in the Metro Collegiate League in 2018 and the Norfolk Bluefish in the Virginia Beach Collegiate Baseball League in 2017. He's also spent time coaching in the Frontier League. As a player he played as a catcher at Greenville (IL) University from 2002-07 and continued playing after college, playing in the Frontier League.



#### Chris Harms >>> Strength & Conditioning Coach

Chris Harms embarks on his third season with the Giants organization in 2022. From 2017-2019, Harms served as a Graduate Assistant Strength & Conditioning Coach at the University of Hawaii. From 2016-2017, he was the Assistant Strength & Conditioning Coach at his alma matter, Occidental College. He graduated from Occidental College in 2014 and also played collegiate baseball there. He also worked at UCLA from 2015-2016 as an Assistant Athletic Performance Coach.

#### Additional Staff

| Associate Analyst                          | Club Media ContactMatt Alongi |
|--|-------------------------------|
| Video Technology AssociateShashwat Chitnis | (mattalongi@sjgiants.com)     |
| Clubhouse Manager Kee Stewart              |                               |

# Arizona Giants Black · Arizona Rookie League (Rookie)

ADDRESS: Giants Baseball Complex | 8045 E. Camelback Road, Scottsdale, AZ, 85251

PHONE: (408) 990-0052 2021 RECORD: 35-24 (2nd Place, AZL East)



### Jose Montilla >>> Manager

Jose Montilla begins his first year as the manager for the Arizona Giants after spending the previous five years as the Manager of the DSL Giants. Prior to managing, he spent six years working as an instructor in the Lara prospect league in the Dominican Republic and he ran his own baseball academy for six years Venezuela. After signing as a non-drafted free agent with the Toronto Blue Jays in 1990, he played five seasons in the minors with the Blue Jays and the Minnesota Twins.



## Michael Couchee → Pitching Coach

Michael Couchee will begin his 11th year with Giants organization and his fifth with the Arizona Giants. He spent the previous four seasons as the Pitching Coach with San Jose and also spent the 2012 season as the Pitching Coach for the Rookie AZL Giants. Couchee was with the Padres' organization for nine years, one as Pitching Coach at Triple-A Portland (2003) and the next eight as their Minor League Pitching Coordinator (2004-11). He served as the California/Anaheim Angels Minor League Pitching Coordinator for 10 years from 1993-2002 following five years as Pitching Coach in their organization. Couchee began his coaching career with Texas' Double-A Tulsa affiliate during the 1986-87 seasons. He was originally selected in the 19th round of the 1980 First-Year Player Draft by the Padres. He pitched briefly in the Majors with the Padres in 1983. He resides in Mesa, AZ with his wife, Lisa, and son, Tyler.



#### Mike McCormack → Hitting Coach

Mike McCormack is in his second season in the Giants organization in 2022 after spending last year as the Arizona Giants Orange hitting coach. McCormack the previous 10 years as an Assistant Coach for Brown University. McCormack also worked as the team's recruiting coordinator, being elevated to that position in 2014. Prior to Brown, he spent the previous four years as an Assistant Coach under Jedd Soto at St. Mary's College of California. After spending his freshman year at the University of Rochester, McCormack transferred to Worcester State University and was a three-year letter winner in the outfield. He was a team captain of the 2008 MASCAC Championship squad and NCAA New England Regional team and was named the University's Male Scholar-Athlete of the Year during that same season. In 2010, McCormack was elected to Worcester State's All-Decade team. He graduated Cum Laude in 2008 with a Bachelor of Science degree in criminal justice. A native of Newburyport, Mass., he resides in Providence, R.I. with his wife, Kelly, and their daughter, Carwyn.



#### Josh Guterman 🍑 Athletic Trainer

Josh Guterman is entering his second season with the Giants and his first covering the Arizona Rookie League. Last season he worked at the Double-A Richmond affiliate. Before joining the Giants he worked with the Colorado Rockies for 12 seasons, working for Casper, Grand Junction, Modesto, and Lancaster. He has also worked as the Assistant Athletic Trainer with Team Israel in the 2017 WBC and the MLB affiliated trainer for Team France in the qualifying round in 2016. He earned his Bachelor's degree in Athletic Training at Linfield University and currently resides in Chandler, AZ along with his son Isaac.



#### Joe Palazzolo >>> Strength & Conditioning Coach

Joe Palazzolo begins his sixth season as a Strength & Conditioning Coach in the Giants organization and first with the AZL Giants. He spent 2017- 2019 in the same capacity for the Salem-Keizer Volcanoes and was slated to spend 2020 with Augusta before the season was shutdown due to COVID-19. Last year, he was the Strength and Conditioning Coach for the Richmond Flying Squirrels. Palazzolo previously served as a Strength & Conditioning Coach in the Arizona Diamondbacks and Miami Marlins organizations. Before entering professional baseball, he served as an Assistant Strength & Conditioning Coach at Aurora University in Illinois.

#### **Additional Staff**

| Associate Analyst          | Mijosluwa Awe |
|----------------------------|---------------|
| Video Technology Associate | Ryant Coffelt |

Clubhouse Manager ...... Jeff Osgood

SFGIANTS.COM

# Arizona Giants Orange · Arizona Rookie League (Rookie)

ADDRESS: Giants Baseball Complex | 8045 E. Camelback Road, Scottsdale, AZ, 85251

PHONE: (408) 990-0052 2021 RECORD: 28-31 (4th Place, AZL East)



### Greg Tagert ➤ Manager

Greg Tagert begins his first year at the helm of the Arizona Giants after having spent the previous 16 seasons (2006-2021) as the manager of the Gary SouthShore Railcats, an independent team in Gary, Indiana. During his tenure with the Railcats, Tagert won three league championships (2005, 2007, 2013) and finished with a .500 winning percentage or better record in every season except two since being named the team's manager in 2005. A two-time Northern League Manager of the Year (2007, 2009), Tagert began his managerial career in 1995. Originally from Vacaville, CA, Tagert worked as a scout for the Detroit Tigers and as a collegiate pitching coach before becoming a professional manager. Tagert and his wife Mary reside in Northwest Indiana. They are the proud parents of sons Ben, Josh, and Sam and daughter Elaine.



## Mario Rodriguez ➤>> Pitching Coach

Mario Rodriguez begins his 10th season as the Pitching Coach for the Arizona League Giants after spending seven seasons in the Giants minor league system as a left-handed pitcher. He originally signed as a non-drafted free agent in 2006 and spent two years pitching for the DSL Giants before coming to the United States in 2008. He had his best year as a Giant in 2011, when he pitched for the Augusta GreenJackets, finishing with an 8-5 record and a 4.28 ERA in 90.1 innings.



### Craig Maddox ➤ Hitting Coach

Craig Maddox enters his third season as a hitting coach with DSL Giants. Originally signed in 2007 by the Detroit Tigers out of Southeastern University, he also spent time in the Atlanta Braves organization in 2009. Playing 13 seasons professionally he played the final five years of his career in the Atlantic League, three of those years working a dual role as a player/hitting coach. In 2016, he founded Prospect Dugout, a digital exposure platform for high school baseball players.



#### Ydwin Villegas >>> Fundamentals Coach

Ydwin Villegas begins his third season as a Fundamentals Coach with the AZL Giants after spending the 2019 campaign as the Bullpen Catcher at San Jose. Villegas, spent his entire minor league playing career with the Giants after signing as a non-drafted free agent out of Venezuela on February 22, 2008. He played seven seasons in the Giants minor league system as an infielder from 2008-2014 and batted .216 with 45 doubles, four homers and 118 RBI in 415 career games. Vilelgas was born in Valencia, VZ.



#### Chris Gorosics >>> Athletic Trainer

Chris Gorosics begins his sixth season as an Athletic Trainer in the Giants organization for the AZL Giants. He graduated from Kent State University with a Bachelor's Degree in Kinesiology and St Peter's College with a Master's Degree in Education. He previously worked as an Athletic Trainer for the Mariners (2000-2006 & 2011-2012) along with serving as Supervisor of Athletic Training and Minor League Rehab Coordinator. Additionally, he worked for the Rangers(2007-2010) as Minor League Rehab Coordinator and Athletic Trainer and also in the Dodgers organization (2013-14). Most recently, Chris worked at Sunrise Mountain High School in Peoria, AZ teaching Sports Medicine and serving as the Athletic Trainer for the school.



## Michelle Kuda ➤➤ Strength & Conditioning Coach

Michelle Kuda begins her first season with the Giants organization. She earned her Bachelor of Science in Kinesiology and a Master of Science in Exercise Science from the University of Rhode Island and is a Certified Strength and Conditioning Specialist through the NSCA. She has previously served as a Strength and Conditioning intern for the Arizona Diamondbacks organization and at Harvard University. She resides in Charlestown, Rhode Island with her fiancé, Matt, and their dog Milo.

#### **Additional Staff**

| Associate Analyst Video Technology Associate |         | Clubhouse Manager TBD |
|--|---------|-----------------------|
|  | SFGIANT | TS.COM 265            |

## DSL Giants 1 · Dominican Summer League (Rookie)



ADDRESS: Felipe Alou Baseball Academy | Tierra Alta, Boca Chica, Dominican Republic 2021 RECORD: 27-27 (4th Place, DSL Northeast)



#### Juan Ciriaco >>> Manager

Juan Ciriaco embarks on his third season as a Manager in the Giants organization, taking the helm of the DSL Giants in 2022. This season marks his fifth overall with SF after serving as a funadmentals coach with San Jose in 2018 and the AZL Giants Black in 2019. He was signed by the San Diego Padres at the age of 19 and had a 15-year career as a professional baseball player, spending most of those years between the double-A and triple-A levels. From 2003-2007 he played for the San Diego Padres. Following the 2007 season, the San Francisco Giants organization selected him in the Rule 5 Draft. Ciriaco played in the Giants organization from 2008-2017 reaching as high as triple-A Sacramento.



### Osiris Matos >>> Pitching Coach

Osiris Matos enters his sixth season as a Pitching Coach with the DSL Giants. Originally signed by the Giants in 2002, he spent 10 seasons playing in the organization. He appeared in parts of two seasons (2008-09) with the big league club, after making his major league debut on July 3, 2008, against the Chicago Cubs Following his career with the Giants, Matos pitched in the Mexican League for four seasons



## Rob Riggins ➤ Hitting Coach

Rob Riggins enters his first year on the coaching staff of the DSL Giants after spending last year working at Heavy Mettle Baseball, a research and data driven player development business, located in the Texas Panhandle. While at Heavy Mettle, Riggins specialized in hitting and pitching mechanics for baseball and softball players. In 2020, he was hired by the Milwaukee Brewers as a Development Coach with the Rocky Mountain Vibes of the Rookie League but after a few weeks of spring training the season was cancelled due to the pandemic. Riggins started coaching pitchers at age 18 and he earned his first high school head coaching job at 22. A Clovis, New Mexico native, he attended Eastern New Mexico University.



#### Hector Ortiz ►►► Coach

Hector Ortiz was signed by the Giants as a shortstop in 1999 and played three seasons in the Dominican Summer League. He's been working with the DSL team since 2003. Ortiz and his wife, Daisy Terma Gomez Matos, reside in Nizao, Bani, Dominican Republic.



#### Christian Fosler >>> Athletic Trainer

Christian Fosler enters his third season with the Giants organization in 2022 and will serve as the Athletic Trainer for the DSL Giants 1. Fosler previously was a graduate assistant athletic trainer at Concord University from August 2017-June 2019 in Athens, WV. He also was an Athletic Training student intern with the Detroit Tigers at the Major League level during the summer of 2016 and again with the Cubs in the summer of 2017 working at their rehab facility. In 2018, he interned at Triple-A Reno in the Diamondbacks organization. Fosler earned his Bachelor's Degree in Athletic Training from Grand Valley State University in Allendale, MI and his Master's from Concord University.



#### Alfonso Tusent >>> Strength & Conditioning Coach

Alfonso Tusent will begin his 13th season in the Giants organization as the Strength & Conditioning coach for the Dominican Summer League Giants. He previously worked for the Seattle Mariners DSL team from 2001-2005 and worked for the DSL Cardinals in 2007.

## **Additional Staff**

| Associate AnalystTBD                    | Clubhouse ManagerVictor Aquino |
|---|--------------------------------|
| Video Technology Associate Carlos Reyes | •                              |

6 SFGIANTS.COM

## DSL Giants 2 · Dominican Summer League (Rookie)



ADDRESS: Felipe Alou Baseball Academy | Tierra Alta, Boca Chica, Dominican Republic 2021 RECORD: 24-28 (7th Place, DSL San Pedro)



### Drew Martinez >>> Manager

Drew Martinez begins his first season as the Manager of the DSL Giants following three seasons as the hitting coach for the Florence Y'alls in the Frontier League (2018, 2019, 2021). Martinez also worked as a minor league Development Coach for the Detroit Tigers in 2020. Martinez was drafted by the Los Angeles Angels in the 10th round of the 2011 draft out of the University of Memphis and played two minor league seasons in the Angels organization and four years independently. Following his playing career, Martinez coached Division I baseball at the University of Memphis in 2017 and was on the coaching staff for Southwest Tennessee Community College as a recruiting coordinator/hitting coach.



## Luis Pino >>> Pitching Coach

Luis Pino begins his third season as a Pitching Coach in the Giants organization in 2022 after a playing career that also began with San Francisco. He was signed by San Francisco as a 17-year-old and played six years in the Giants system, reaching Double-A Richmond in in 2017. He also suited up for five seasons in the Mexican Pacific League for Los Mochis while also playing two years in the Mexican League. Pino was born in Monterrey, México.



### Juan Parra >>> Hitting Coach

Juan Parra begins his ninth season as Hitting Coach with the DSL Giants. The former outfielder was originally signed by the Rangers in 1990 where he played until 1995, working his way from Rookie-Level to Triple-A. He also played for the Mets' organization in 1997 and played for the Piratas De Campeche and Cafeteros De Córdoba in México in 1998 and in Taiwan in 1999. He and his wife, Yasmin, have a daughter and reside in Puerto Plata, DR.



## Lisandro King >>> Fundamentals Coach

Lisandro King enters his eighth season as a DSL Giants Coach. King was originally signed by the Giants in 2003, playing two seasons in the DSL and three seasons between the AZL Giants and Salem Keizer Volcanoes. He resides in La Romana, DR with his wife Iris Violeta Mata Rijo and two children Lisoiris Violeta King Mota and Lisandra Aimar King Mota.



#### Jose Medina >>> Fundamentals Coach

Jose Medina enters his 10th season as a Coach for the Giants Dominican team. The former outfielder spent five seasons in the Giants' minor league system, reaching as high as Class-A. The Dominican Republic native signed as a non-drafted free agent with San Francisco in 2005. He resides in Santo Domingo, Dominican Republic.



#### Pedro Wilson >>> Athletic Trainer

Pedro Wilson begins his 18th season with the DSL Giants as a Trainer. He began his Giants career in 2005 and has contributed as a Strength Coach and Trainer in the DSL. Prior to joining the Giants organization, Wilson worked with numerous professional baseball teams, beginning with the Montreal Expos in 1989 and most recently the St. Louis Cardinals in 2003. Wilson, who grew up in the Dominican Republic, currently resides in Santo Domingo, Dominican Republic with his wife, Charina, and four children



## Chris Collins >>> Strength & Conditioning Coach

Chris Collins is beginning his first year with the Giants in 2022 and will be working in the Dominican Republic. Prior to joining San Francisco, he spent a year and a half as the Strength & Conditioning Coach at Desert Edge High School in Goodyear, AZ while also serving in a part-time role with the Los Angeles Dodgers. From 2017-2020 he served as an Assistant Strength & Conditioning Coach at his alma mater, Bethune-Cookman University in Daytona Beach, FL.

## Additional Staff

| Associate Analyst | TBD | Clubhouse ManagerAriel Abad |
|-------------------|-----|-----------------------------|
| Video             | TBD |                             |

# Giants 2021 First-Year Player Draft

| Rnd (#)  | Name             | Pos | School                           | нт   | WT  | B/T | Birthdate Scout            |
|----------|------------------|-----|----------------------------------|------|-----|-----|----------------------------|
| 1 (14)   | Will Bednar      | RHP | Mississippi State University     | 6-2  | 229 | R/R | 6/13/2000 Jeff Wood        |
| 2 (50)   | Matt Mikulski    | LHP | Fordham University               | 6-4  | 205 | L/L | 5/8/1999 John DiCarlo      |
| 3 (85)   | Mason Black      | RHP | Lehigh University                | 6-3  | 230 | R/R | 12/10/1999 John DiCarlo    |
| 4 (115)  | Eric Silva       | RHP | JSerra Catholic HS (CA)          | 6-1  | 185 | R/R | 10/3/2002 Brad Cameron     |
| 5 (146)  | Rohan Handa      | LHP | Yale University                  | 6-3  | 210 | L/L | 2/28/2000 Ray Callari      |
| 6 (176)  | Seth Lonsway     | LHP | Ohio State University            | 6-3  | 195 | L/L | 10/7/1998 Todd Coryell     |
| 7 (206)  | Nick Sinacola    | RHP | University of Maine              | 6-1  | 190 | L/R | 10/29/1999 Ray Callari     |
| 8 (236)  | Ian Villers      | RHP | University of California         | 6-6  | 245 | R/R | 9/1/2000 Keith Snider      |
| 9 (266)  | Mat Olsen        | RHP | Central Arizona College          | 5-11 | 185 | R/R | 7/8/2000 Chuck Hensley     |
| 10 (296) | Vaun Brown       | OF  | Florida Southern College         | 6-1  | 190 | R/R | 6/23/1998 Jim Gabella      |
|          | Donovan McIntyre | OF  | Marian Catholic HS (IL)          | 6-2  | 165 | L/L | 12/10/2002 DJ Jauss        |
| 12 (356) | Landen Roupp     | RHP | UNC Wilmington                   | 6-2  | 205 | R/R | 9/10/1998 Mark O'Sullivar  |
|          | Jared Dupere     | OF  | Northeastern University          | 5-11 | 200 | L/R | 1/23/1999 Ray Callari      |
| 14 (416) | Tyler Myrick     | RHP | Florida International University | 6-0  | 205 | R/R | 6/25/1998 Jose Alou        |
| 15 (446) | Brooks Baldwin   | SS  | UNC Wilmington                   | 6-2  | 185 | S/R | 8/15/2000 Mark O'Sullivar  |
| 16 (476) | Julian Bosnic    | LHP | University of South Carolina     | 6-3  | 218 | L/L | 12/28/1999 Mark O'Sullivar |
|          | Brett Standlee   | RHP | Oklahoma State University        | 6-4  | 223 | R/R | 9/14/1998 Jared Schlehul   |
| 18 (536) | Hunter Dula      | RHP | Wingate University               | 6-1  | 195 | R/R | 3/8/1999 Paul Faulk        |
| 19 (566) | Irvin Murr       | 3B  | Winter Springs HS (FL)           | 6-4  | 220 | R/R | 3/12/2003 Jim Gabella      |
| 20 (596) | Vance Honeycutt  | SS  | Salisbury HS (NC)                | 6-3  | 190 | R/R | 5/17/2003 Paul Faulk       |

# Giants 2022 International Signings

| Name                                | Pos       | Hometown                                    | Country                | Ht         | Wt         | B/T        | Scout               |
|-------------------------------------|-----------|---|------------------------|------------|------------|------------|---------------------|
| Reckley, Ryan                       | SS        | Nassau                                      | Bahamas                | 5′10       | 160        | S/R        | F. Peguero/Sullivan |
| Gómez, Carlos<br>De La Rosa, Moises | RHP<br>RF | Cartagena, Bolívar<br>San Pedro de Macorís, | Colombia               | 5′11       | 165        | R/R        | Castillo            |
|                                     |           | San Pedro de Macorís                        | Dominican Republic     | 6'2        | 190        | R/R        | Elias               |
| Estrella, Mauricio                  | RHP       | Las Terrenas, Samaná                        | Dominican Republic     | 6'2        | 180        | R/R        | Abreu               |
| Pérez, Álfonso                      | RHP       | Esperanza, Valverde                         | Dominican Republic     | 6'2        | 175        | R/R        | Polonia             |
| Arosemena, Erick                    | CF        | Panamá Oeste                                | Panamá .               | 6'0        | 170        | R/R        | Castillo            |
| Durán, Alessandro                   | С         | Valera, Trujillo                            | Venezuela              | 5′11       | 180        | S/R        | Villalobos Jr.      |
| Jiménez, Audie                      | SS        | Maracaibo, Zulia                            | Venezuela              | 6'0        | 150        | R/R        | Beyronti            |
| Pérez, Juan                         | С         | San Carlos, Cojedes                         | Venezuela              | 6'1        | 180        | R/R        | Moron               |
| Ramos, Miguel                       | RHP       | Maturin, Monagas                            | Venezuela              | 6′1        | 190        | R/R        | Fernandez           |
| Riera, Dennys<br>Yriarte, Deifran   | SS<br>RHP | Barquisimeto, Lara<br>Naiguatá, Vargas      | Venezuela<br>Venezuela | 5′9<br>6′0 | 165<br>180 | R/R<br>R/R | Montero<br>Moron    |

# **Giants First-Round Draft Pick History**

The following is a list of first-round selections by the Giants since the June Draft came into existence in 1965. The chart also shows what year the player broke into the majors and with which club:

| Year | Name                      | Pos | Overall Pick | First Major League Club & Year |
|------|---------------------------|-----|--------------|--------------------------------|
| 2021 | Will Bednar               | RHP | 14           |                                |
| 2020 | Patrick Bailey            | С   | 13           |                                |
| 2019 | Hunter Bishop             | OF  | 10           |                                |
| 2018 | Joey Bart                 | С   | 2            | San Francisco (2020)           |
| 2017 | Heliot Ramos              | OF  | 19           |                                |
| 2016 |                           |     |              |                                |
| 2015 | Phil Bickford             | RHP | 18           | Milwaukee (2020)               |
| 2014 | Chris Shaw                | OF  | 31           | San Francisco (2018)           |
| 2013 | Christian Arroyo          | IF  | 25           | San Francisco (2017)           |
| 2012 | Chris Stratton            | RHP | 20           | San Francisco (2016)           |
| 2011 | Joe Panik                 | IF  | 29           | San Francisco (2014)           |
|      | Kyle Crick                | RHP | 49*          | San Francsico (2017)           |
| 2010 | Gary Brown                | OF  | 24           | San Francisco (2014)           |
| 2009 | Zack Wheeler              | RHP | 6            | New York-NL (2013)             |
| 2008 | Buster Posey              | С   | 5            | San Francisco (2009)           |
|      | Connor Gillaspie          | IF  | 37*          | San Francisco (2008)           |
| 2007 | Madison Bumgarner         | LHP | 10           | San Francisco (2009)           |
|      | Tim Alderson              | RHP | 22*          |                                |
|      | Wendell Fairley           | OF  | 29*          |                                |
|      | NIck Noonan               | IF  | 32*          | San Francisco (2013)           |
|      | Jackson Williams          | С   | 43*          | Colorado (2014)                |
|      | Charlie Culberson         | IF  | 51*          | San Francisco (2012)           |
| 2006 | Tim Lincecum              | RHP | 10           | San Francisco (2007)           |
|      | Emmanuel Burriss          | IF  | 33*          | San Francisco (2008)           |
| 2005 |                           |     |              |                                |
| 2004 |                           |     |              |                                |
| 2003 | David Aardsma             | RHP | 22*          | San Francisco (2004)           |
|      | Craig Whitaker            | RHP | 34*          |                                |
| 2002 | Matt Cain                 | RHP | 25           | San Francisco (2005)           |
| 2001 | Brad Hennessey            | RHP | 21*          | San Francisco (2004)           |
|      | Noah Lowry                | LHP | 30           | San Francisco (2003)           |
|      | Todd Linden               | OF  | 41*          | San Francisco (2003)           |
| 2000 | Boof Bonser               | RHP | 21           | Minnesota (2006)               |
| 1999 | Kurt Ainsworth            | RHP | 24<br>39*    | San Francisco (2001)           |
| 1000 | Jerome Williams           | RHP | 39<br>19*    | San Francisco (2003)           |
| 1998 | Tony Torcato              | IF  |              | San Francisco (2002)           |
|      | Nate Bump                 | RHP | 25<br>29*    | Florida (2003)                 |
|      | Arturo McDowell           | OF  | 38*          |                                |
|      | Chris Jones<br>Jeff Urban | LHP | 41*          |                                |
| 1997 | Jason Grilli              | RHP | 41           | Florida (2000)                 |
| 177/ | Dan McKinley              | OF  | 49*          | (2000)                         |
| 1996 | Matt White                | RHP | 7            |                                |
| 1995 | Joe Fontenot              | RHP | 16           | Florida (1998)                 |
| 1994 | Dante Powell              | OF  | 22*          | San Francisco (1997)           |
| 1774 | Jacob Cruz                | OF  | 32*          | San Francisco (1996)           |
| 1993 | Steve Soderstrom          | RHP | 6            | San Francisco (1996)           |
| 1992 | Calvin Murray             | OF  | 7            | San Francisco (1999)           |
| 1991 | Steve Whitaker            | LHP | 33*          |                                |
| 1990 | Adam Hyzdu                | OF  | 15*          | Pittsburgh (2000)              |
|      | Eric Cristopherson        | С   | 19*          |                                |
|      | Marcus Jensen             | С   | 33*          | San Francsico (1996)           |
| 1989 | Steve Hosey               | OF  | 14           | San Francisco (1992)           |
| 1988 | Royce Clayton             | IF  | 15*          | San Francisco (1991)           |
|      | Ted Wood                  | OF  | 29*          | San Francisco (1991)           |
| 1987 | Mike Remlinger            | LHP | 16           | San Francisco (1991)           |
| 1986 | Matt Williams             | IF  | 3            | San Francisco (1987)           |
|      |                           |     |              |                                |

| Year | Name             | Pos | Overall Pick | First Major League Club & Year |
|------|------------------|-----|--------------|--------------------------------|
| 1985 | Will Clark       | IF  | 2            | San Francisco (1986)           |
| 1984 | Alan Cockrell    | OF  | 9            | Colorado (1996)                |
|      | Terry Mulholland | LHP | 24*          | San Francisco (1986)           |
| 1983 |                  |     |              |                                |
| 1982 | Steve Stanicek   | IF  | 11           | Milwaukee (1987)               |
| 1981 | Mark Grant       | RHP | 15           | San Francisco (1982)           |
| 1980 | Jessie Reid      | IF  | 7            | San Francisco (1987)           |
| 1979 | Scott Garrelts   | RHP | 15*          | San Francisco (1982)           |
|      | Rick Luecken     | RHP | 18           | Kansas City (1989)             |
| 1978 | Bob Cummings     | С   | 7            |                                |
| 1977 | Craig Landis     | IF  | 10           |                                |
| 1976 | Mark Kuecker     | IF  | 11           |                                |
| 1975 | Ted Barnicle     | LHP | 8            |                                |
| 1974 | Terry Lee        | IF  | 19           |                                |
| 1973 | Johnnie LeMaster | IF  | 6            | San Francisco (1975)           |
| 1972 | Rob Dressler     | RHP | 19           | San Francisco (1975)           |
| 1971 | Frank Riccelli   | LHP | 18           | San Francisco (1976)           |
| 1970 | John D'Acquisto  | RHP | 17           | San Francisco (1973)           |
| 1969 | Mike Phillips    | IF  | 18           | San Francisco (1973)           |
| 1968 | Gary Matthews    | OF  | 17           | San Francisco (1972)           |
| 1967 | Dave Rader       | С   | 18           | San Francisco (1971)           |
| 1966 | Bob Reynolds     | RHP | 17           | Montreál (1969)                |
| 1965 | Al Gallagher     | 3B  | 14           | San Francisco (1970)           |

\* Indicates a compensation pick

|      | es a compensation pick   |
|------|--|
| 2011 | Kyle Crick (Giants-1s) - Supplemental Pick for loss of Free Agent Juan Uribe                       |
| 2008 | Conor Gillaspie (Giants-1s) - Supplemental Pick for loss of Free Agent Pedro Feliz                 |
| 2007 | Tim Alderson (Giants-1) - Pick from Dodgers as compensation for Free Agent Jason Schmidt           |
|      | Wendell Fairley (Giants-1) - Pick from Mets as compensation for Free Agent Moises Alou             |
|      | Nick Noonan (Giants-1s) - Supplemental Pick for loss of Free Agent Moises Alou                     |
|      | Jackson Williams (Giants-1s) - Supplemental Pick for loss of Free Agent Jason Schmidt              |
|      | Charlie Culberson (Giants-1s) - Supplemental Pick for loss of Free Agent Mike Stanton              |
| 2006 | Emmanuel Burriss (Giants-1s) - Supplemental Pick for loss of Free Agent Scott Eyre                 |
| 2003 | David Aardsma (Giants-1) - Pick from Astros as compensation for Free Agent Jeff Kent               |
|      | Craig Whitaker (Giants-1s) - Supplemental Pick for loss of Free Agent Jeff Kent                    |
| 2001 | Brad Hennessey (Giants-1) - Pick from Indians as compensation for Free Agent Ellis Burks           |
|      | <b>Todd Linden</b> (Giants-1s) - Supplemental Pick for loss of Free Agent <b>Ellis Burks</b>       |
| 1999 | Jerome Williams (Giants-1s) - Supplemental Pick for loss of Free Agent Jose Mesa                   |
| 1998 | Tony Torcato (Giants-1) - Pick from Astros as compensation for Free Agent Doug Henry               |
|      | Arturo McDowell (Giants-1) - Pick from Devil Rays as compensation for Free Agent Roberto Hernandez |
|      | Chris Jones (Giants-1s) - Supplemental Pick for loss of Free Agent Roberto Hernandez               |
|      | <b>Jeff Urban</b> (Giants-1s) - Supplemental Pick for loss of Free Agent <b>Wilson Alvarez</b>     |
| 1997 | Dan McKinley (Giants-1s) - Supplemental pick for failure to sign 1996 No. 1 c                      |
| 1994 | Dante Powell (Giants-1) - Pick from Rangers as compensation for Free Agent Will Clark              |
|      | Jacob Cruz (Giants-1s) - Supplemental Pick for loss of Free Agent Will Clark                       |
| 1991 | Steve Whitaker (Giants-1s) - Supplemental Pick for loss of Free Agent Brett Butler                 |
| 1990 | Adam Hyzdu (Giants-1) - Pick from Astros as compensation for Free Agent Ken Oberkfell              |
|      | Eric Christopherson (Giants-1) - Pick from Padres as compensation for Free Agent Craig Lefferts    |
|      | Marcus Jensen (Giants-1s) - Supplemental Pick for loss of Free Agent Craig Lefferts                |
| 1988 | Royce Clayton (Giants-1) - Pick from Reds as compensation for Free Agent Eddie Milner              |
|      | <b>Ted Wood</b> (Giants-1s) - Supplemental Pick for loss of Free Agent <b>Chili Davis</b>          |
| 1984 | Terry Mulholland (Giants-1) - Pick from Tigers as compensation for Free Agent Darrell Evans        |
| 1979 | Scott Garrelts (Giants-1) - Pick from Angels as compensation for Free Agent Jim Barr               |

## ACOSTA, Cristian RIGHT-HANDED PITCHER

2022 Giants Minor League Players

Born: September 19, 1999 in San Carlos, VZ

How Obtained: Signed by the Giants as a non-drafted free agent on February 19, 2018 First Pro Year: 2018 Signing Scout(s): Edgar Fernandez

CAREER NOTES

2018: Co-led the DSL Giants in wins with five.

| YR CLUB             | W-L   | ERA  | G  | GS | CG-SHO | SV  | IP       | Н     | R  | ER | HR | НВ | BB | S0 | WP | AVG. |
|---------------------|-------|------|----|----|--------|-----|----------|-------|----|----|----|----|----|----|----|------|
| 2018 DSL Giants-R   | 5-0   | 2.81 | 9  | 0  | 0-0    | 2   | 16.0     | 12    | 6  | 5  | 0  | 0  | 10 | 12 | 3  | .222 |
| 2019 DSL Giants-R   | 3-4   | 3.69 | 25 | 0  | 0-0    | 0   | 39.0     | 43    | 23 | 16 | 3  | 0  | 8  | 39 | 6  | .274 |
| 2020                |       |      |    |    | -      | DNF | P: No Se | eason | -  |    |    |    |    |    |    |      |
| 2021 ACL Giants-OrI | ₹ 3-2 | 7.17 | 14 | 0  | 0-0    | 0   | 21.1     | 17    | 18 | 17 | 4  | 1  | 11 | 31 | 0  | .210 |
| Minor League Totals | 11-6  | 4.48 | 48 | 0  | 0-0    | 2   | 76.1     | 72    | 47 | 38 | 7  | 1  | 29 | 82 | 9  | .247 |

**WT:** 170

WT: 190

**WT:** 195

WT: 246

**HT:** 6-0

**HT:** 6-5

**HT:** 6-2

HT: 6-3

College: Northwestern State (LA)

B/T: Right/Right

B/T: Right/Right

B/T: Left/Left

B/T: Left/Right

## **ADAMES, Abel RIGHT-HANDED PITCHER**

Born: December 8, 1995 in Fantino, DR

How Obtained: Signed by the Giants as a non-drafted free agent on November 21, 2015

First Pro Year: 2016 Signing Scout(s): Gabriel Elias

| YR CLUB             | W-L | ERA   | G  | GS | CG-SHO | sv   | IP       | Н    | R  | ER | HR | НВ | ВВ | S0  | WP | AVG. |
|---------------------|-----|-------|----|----|--------|------|----------|------|----|----|----|----|----|-----|----|------|
| 2016 DSL Giants-R   | 0-0 | 22.50 | 3  | 0  | 0-0    | 0    | 2.0      | 4    | 5  | 5  | 0  | 0  | 8  | 4   | 1  | .364 |
| 2017 DSL Giants-R   | 4-0 | 1.67  | 26 | 0  | 0-0    | 3    | 37.2     | 24   | 12 | 7  | 0  | 5  | 26 | 33  | 12 | .180 |
| 2018 AZL Giants BlR | 0-0 | 6.06  | 14 | 0  | 0-0    | 0    | 16.1     | 15   | 14 | 11 | 0  | 3  | 18 | 9   | 5  | .254 |
| 2019 Salem-Keizer-A | 2-0 | 6.55  | 16 | 0  | 0-0    | 0    | 22.0     | 25   | 20 | 16 | 0  | 5  | 12 | 22  | 4  | .281 |
| 2020                |     |       |    |    |        | -DNF | P: No Se | ason | -  |    |    |    |    |     |    |      |
| 2021 ACL Giants BlR | 0-0 | 0.00  | 1  | 0  | 0-0    | 0    | 1.0      | 0    | 0  | 0  | 0  | 0  | 0  | 2   | 0  | .000 |
| San Jose-A          | 3-0 | 3.86  | 17 | 0  | 0-0    | 0    | 30.1     | 29   | 15 | 13 | 2  | 1  | 17 | 37  | 1  | .252 |
| Minor League Totals | 9-0 | 4.28  | 77 | 0  | 0-0    | 3    | 109.1    | 97   | 66 | 52 | 2  | 14 | 81 | 107 | 23 | .237 |

## **ADKINS, Kwan OUTFIELDER**

Born: October 2, 1996 in Port Allen, LA

High School: Brusly (LA) HS

How Obtained: Giants 30th-round selection in the 2018 First-Year Player Draft

First Pro Year: 2018

Signing Scout(s): James Mouton

**CAREER NOTES** 

College: Played four years at Northwestern State University...his 77 hits as a senior are tied for ninth in the school's single-season history...played wide receiver for the football team his senior year.

| YR   | CLUB            | AVG  | G   | AB  | R  | Н  | 2B | 3B  | HR    | RBI   | SH   | SF  | HP | BB-I | S0  | SB-CS | SLG  | OBP  | OPS  | Ε |
|------|-----------------|------|-----|-----|----|----|----|-----|-------|-------|------|-----|----|------|-----|-------|------|------|------|---|
| 2018 | AZL Giants BlR  | .189 | 35  | 95  | 21 | 18 | 2  | 2   | 1     | 12    | 1    | 0   | 5  | 21-1 | 32  | 6-2   | .284 | .364 | .648 | 3 |
| 2019 | Salem-Keizer-A  | .269 | 45  | 160 | 30 | 43 | 7  | 2   | 4     | 19    | 4    | 0   | 2  | 17-0 | 51  | 10-6  | .413 | .346 | .759 | 2 |
| 2020 |                 |      |     |     |    |    |    | - D | NP: I | No Se | asor | ٦ - |    |      |     |       |      |      |      |   |
| 2021 | ACL Giants-OrR  | .299 | 26  | 67  | 17 | 20 | 2  | 1   | 5     | 18    | 0    | 1   | 3  | 10-0 | 28  | 4-2   | .582 | .407 | .989 | 0 |
|      | Eugene-A        | .244 | 18  | 41  | 11 | 10 | 3  | 0   | 1     | 2     | 0    | 0   | 1  | 6-0  | 16  | 5-1   | .390 | .354 | .744 | 1 |
| Mino | r League Totals | .251 | 124 | 363 | 79 | 91 | 14 | 5   | 11    | 51    | 5    | 1   | 11 | 54-1 | 127 | 25-11 | .408 | .364 | .772 | 6 |

## **ADON, Melvin RIGHT-HANDED PITCHER**

Born: June 9, 1994 in Santo Domingo, DR

How Obtained: Signed by the Giants as a minor league free agent on December 4, 2020

First Pro Year: 2015 Signing Scout(s): Jesus Stephens

#### **CAREER NOTES**

2020: Underwent a right shoulder labrum repair during the 2020-2021 offseason after suffering the injury while playing for the Toros del Este in the DWL...2019: Named a Mid-Season Eastern League All-Star with Double-A Richmond...prior to the season, was in Major League Spring Training for the first time in his career... 2018: Participated in the Arizona Fall League playing for Scottsdale and was named an AFL Rising Star and to the AFL All-Prospect Team.

| YR CLUB             | W-L   | ERA   | G   | GS | CG-SHO | S۷   | IP       | Н      | R   | ER  | HR | нв | BB  | SO  | WP | AVG. |
|---------------------|-------|-------|-----|----|--------|------|----------|--------|-----|-----|----|----|-----|-----|----|------|
| 2015 DSL Giants-R   | 4-0   | 2.48  | 14  | 14 | 0-0    | 0    | 69.0     | 57     | 23  | 19  | 2  | 3  | 21  | 54  | 10 | .223 |
| 2016 Salem-Keizer-A | 5-5   | 5.48  | 14  | 14 | 0-0    | 0    | 67.1     | 85     | 53* | 41  | 3  | 2  | 34  | 55  | 15 | .317 |
| 2017 Augusta-A      | 3-11  | 4.35  | 23  | 19 | 0-0    | 0    | 99.1     | 110    | 65  | 48  | 5  | 6  | 35  | 89  | 10 | .277 |
| 2018 San Jose-A     | 2-5   | 4.87  | 16  | 15 | 0-0    | 0    | 77.2     | 82     | 46  | 42  | 6  | 7  | 34  | 71  | 6  | .278 |
| AZL-Giants-OrF      | R 0-1 | 7.71  | 2   | 0  | 0-0    | 0    | 4.2      | 9      | 5   | 4   | 0  | 0  | 3   | 8   | 1  | .409 |
| 2019 Richmond-AA    | 2-6   | 2.60  | 36  | 0  | 0-0    | 14   | 45.0     | 38     | 20  | 13  | 2  | 1  | 26  | 59  | 9  | .238 |
| Sacramento-AA       | 4 0-1 | 13.94 | 12  | 0  | 0-0    | 0    | 10.1     | 16     | 17  | 16  | 1  | 0  | 8   | 18  | 2  | .340 |
| 2020                |       |       |     |    |        | -DNF | P: No S  | eason  | -   |     |    |    |     |     |    |      |
| 2021                |       |       |     |    |        | - D  | NP: Inju | ured - |     |     |    |    |     |     |    |      |
| Minor Totals        | 16-29 | 4.41  | 117 | 62 | 0-0    | 14   | 373.1    | 397    | 229 | 183 | 19 | 19 | 161 | 354 | 53 | .275 |
|                     |       |       |     |    |        |      |          |        |     |     |    |    |     |     |    |      |

#### **ALDRETE, Carter INFIELDER**

HT: 6-2

WT: 205

B/T: Right/Right

Born: October, 1997 in Monterey, CA

High School: Monterey (CA) HS

College: Arizona State University

How Obtained: Giants 15th-round selection in the 2019 First-Year Player Draft

Signing Scout(s): Chuck Hensley Jr. First Pro Year: 2019

**CAREER NOTES** 

College: Set a career-high in hits (57), runs (35), RBI (45), home runs (nine), doubles (13) and slugging (.474) in his final season with Arizona State in 2019...Personal: His father, Rich, played six seasons in the minors for the Giants (1987-1991) and Cardinals (1992)....uncle, Mike, was originally drafted by SF and played three of his 10 Major League seasons with the Giants from 1986-1988...Mike is now the first base coach with the Oakland A's.

| YR CLUB  | AVG   | G   | AB  | R  | Н   | 2B | 3B | HR | RBI | SH | SF | HP | BB-I | S0  | SB-CS | SLG  | OBP  | OPS  | Ε  |
|--|-------|-----|-----|----|-----|----|----|----|-----|----|----|----|------|-----|-------|------|------|------|----|
| 2019 AZL Giants-Bl   | R.258 | 19  | 66  | 8  | 17  | 3  | 0  | 1  | 7   | 0  | 2  | 1  | 13-0 | 14  | 1-1   | .348 | .378 | .727 | 4  |
| Salem-Keizer-A   | .257  | 28  | 101 | 12 | 26  | 5  | 1  | 3  | 16  | 0  | 2  | 1  | 14-0 | 29  | 1-0   | .416 | .347 | .763 | 3  |
| Salem-Keizer-A .257 28 101 12 26 5 1 3 16 0 2 1 14-0 29 1-0 .416 .347 .763 3 2020 - DNP: No Season - |       |     |     |    |     |    |    |    |     |    |    |    |      |     |       |      |      |      |    |
| 2021 Eugene-A  | .240  | 81  | 262 | 36 | 63  | 13 | 0  | 9  | 44  | 2  | 1  | 1  | 22-1 | 90  | 8-3   | .393 | .301 | .694 | 6  |
| Minor League Totals  | .247  | 128 | 429 | 56 | 106 | 21 | 1  | 13 | 67  | 2  | 5  | 3  | 49-1 | 133 | 10-4  | .392 | .325 | .717 | 13 |

#### **ALIFONSO, Jose INFIELDER**

HT: 5-8

**WT:** 165

B/T: Right/Right

How Obtained: Signed as a minor league free agent on September 7, 2021

First Pro Year: Signed for 2022

Signing Scout(s): Gabriel Elias

## ANDREWS, Tanner RIGHT-HANDED PITCHER

Born: September 16, 2003 in Santo Domingo Este, DR

HT: 6-3

WT: 220

B/T: Right/Right

Born: November 15, 1995 in Rochester, IN

High School: Tippecanoe Valley (IN) HS

College: Purdue University

How Obtained: Welcomed by the Giants from Atlanta in exchange for cash considerations on December 9, 2021

First Pro Year: 2018 Signing Scout(s): Eric Brock (Miami)

**CAREER NOTES** 

2021: Appeared in just four games for Double-A Pensacola before undergoing Tommy John surgery on July 7...was selected by Atlanta from Miami in the Minor League phase of the 2021 Rule 5 draft...2018: Was the Marlins' 10th round selection in the 2018 First-Year Player Draft... College: Received Academic All-Big Ten honors and Big Ten Pitcher of the Week honors as junior...as a senior, was a Big Ten Sportsmanship Honoree and joined fellow Giant Tristan Beck as the only pitchers to shut out Michigan in 2018.

| R CLUB              | W-L  | ERA   | G  | GS | CG-SHO | S۷ | IP     | Н     | R     | ER | HR | НВ | ВВ | S0  | WP | AVG. |
|---------------------|------|-------|----|----|--------|----|--------|-------|-------|----|----|----|----|-----|----|------|
| 2018 GCL Marlins-R  | 0-0  | 0.00  | 1  | 0  | 0-0    | 1  | 1.0    | 2     | 0     | 0  | 0  | 0  | 0  | 0   | 0  | .400 |
| 2018 Batavia-A      | 2-0  | 3.72  | 12 | 2  | 0-0    | 0  | 29.0   | 29    | 14    | 12 | 3  | 0  | 5  | 25  | 2  | .254 |
| 2019 Clinton-A      | 8-5  | 3.52  | 22 | 18 | 0-0    | 2  | 128.0  | 100   | 55    | 50 | 7  | 4  | 38 | 110 | 16 | .212 |
| Jupiter-A           | 0-0  | 0.00  | 1  | 0  | 0-0    | 0  | 0.2    | 0     | 0     | 0  | 0  | 0  | 1  | 0   | 0  | .000 |
| 2020                |      |       |    |    |        |    | - DNP: | No Se | eason | -  |    |    |    |     |    |      |
| 2021 Pensacola-AA   | 0-0  | 11.12 | 4  | 0  | 0-0    | 0  | 5.2    | 5     | 7     | 7  | 3  | 1  | 1  | 9   | 1  | .227 |
| Minor League Totals | 10-5 | 3.78  | 40 | 20 | 0-0    | 3  | 164.1  | 136   | 76    | 69 | 13 | 5  | 45 | 144 | 19 | .221 |

#### ANZA, Rajean CATCHER

HT: 5-11 WT: 160

B/T: Right/Right

Born: May 18, 2003 in El Tocuyo, VZ

How Obtained: Signed by the Giants as a non-drafted free agent on July 2, 2019

First Pro Year: 2020 Signing Scout(s): Oscar Montero

| YR CLUB         | AVG         | G  | AB | R | Н  | 2B | 3B | HR    | RBI   | SH   | SF  | HP | BB-I | S0 | SB-CS | SLG  | OBP  | OPS  | Е |
|-----------------|-------------|----|----|---|----|----|----|-------|-------|------|-----|----|------|----|-------|------|------|------|---|
| 2020            |             |    |    |   |    |    | D  | NP: N | lo Se | ason | - 1 |    |      |    |       |      |      |      |   |
| 2021 DSL Giants | s Or-R. 196 | 20 | 56 | 6 | 11 | 4  | 0  | 0     | 8     | 0    | 3   | 0  | 10-0 | 12 | 3-0   | .268 | .304 | .572 | 4 |
| Minor League To | otals 196   | 20 | 56 | 6 | 11 | 4  | 0  | 0     | 8     | 0    | 3   | 0  | 10-0 | 12 | 3-0   | .268 | .304 | .572 | 4 |

#### AROSEMENA, Erick OUTFIELDER

**HT:** 6-0

**WT:** 170

B/T: Right/Right

Born: April 2, 2005 in Panamá Oeste, PA

How Obtained: Signed by the Giants as a non-drafted free agent on January 15, 2022

First Pro Year: Signed for 2022 Signing Scout(s): Rogelio Castillo

**HT:** 5-11 **WT:** 150 **B/T:** Right/Right

B/T: Right/Right

B/T: Right/Right

B/T: Right/Right

B/T: Right/Right

B/T: Right/Right

# ARRIETA, Randy OUTFIELDER

Born: November 1, 2003 in Palmarito, VZ

How Obtained: Signed by the Giants as a non-drafted free agent on January 15, 2021

First Pro Year: 2021 Signing Scout(s): Ciro Villalobos Jr.

| YR   | CLUB AVG              | G  | AB | R  | Н  | 2B | 3B | HR | RBI | SH | SF | HP | BB-I | S0 | SB-CS | SLG  | OBP  | OPS  | Е |
|------|-----------------------|----|----|----|----|----|----|----|-----|----|----|----|------|----|-------|------|------|------|---|
| 2021 | DSL Giants Bl-R222    | 17 | 45 | 11 | 10 | 1  | 0  | 0  | 0   | 0  | 0  | 3  | 8-0  | 19 | 5-2   | .244 | .375 | .619 | 2 |
|      | DSL Giants Or-R154    | 5  | 13 | 2  | 2  | 1  | 0  | 0  | 1   | 0  | 0  | 0  | 3-0  | 8  | 1-0   | .231 | .313 | .544 | 2 |
| Mino | or League Totals .207 | 22 | 58 | 13 | 12 | 2  | 0  | 0  | 1   | 0  | 0  | 3  | 11-0 | 27 | 6-2   | .241 | .361 | .602 | 4 |

HT: 6-1

**WT:** 170

**HT:** 5-10 **WT:** 150

WT: 185

WT: 195

WT: 162

**HT:** 6-0

HT: 5-9

HT: 6-4

#### ARTEAGA, Aeverson INFIELDER

Born: March 16, 2003 in Chirgua, VZ

How Obtained: Signed by the Giants as a non-drafted free agent on July 2, 2019

**First Pro Year:** 2020 **Signing Scout(s):** Edgar Fernandez

#### **CAREER NOTES**

**2022:** Enters the season as the Giants ninth-best prospect according to *Baseball America*...**2021:** Led all Arizona Complex League players with 44 RBI and was second in runs (42), hits (58) and third in homers (nine).

| YR CLUB             | AVG    | G  | AB  | R  | Н  | 2B | 3B  | HR  | RBI   | SH    | SF  | HP | BB-I | S0 | SB-CS | SLG  | OBP  | OPS  | Ε |
|---------------------|--------|----|-----|----|----|----|-----|-----|-------|-------|-----|----|------|----|-------|------|------|------|---|
| 2020                |        |    |     |    |    |    | - D | NP: | No Se | easoi | า - |    |      |    |       |      |      |      |   |
| 2021 ACL Giants Or  | R .294 | 56 | 197 | 42 | 58 | 12 | 1   | 9   | 43    | 0     | 4   | 2  | 23-0 | 69 | 8-0   | .503 | .367 | .870 | 9 |
| San Jose-A          | .000   | 1  | 3   | 0  | 0  | 0  | 0   | 0   | 0     | 0     | 0   | 0  | 0-0  | 1  | 0-0   | .000 | .000 | .000 | 0 |
| Minor League Totals | .290   | 57 | 200 | 42 | 58 | 12 | 1   | 9   | 43    | 0     | 4   | 2  | 23-0 | 70 | 8-0   | .495 | .362 | .857 | 9 |

## **ASTUDILLO, Jose INFIELDER**

Born: February 27, 2004 in Punta de Mata, VZ

**How Obtained:** Signed by the Giants as a non-drafted free agent on January 15, 2021 **First Pro Year:** 2021 **Signing Scout(s):** Juan Marquez

YR CLUB AVG 2B 3B HR RBI SH SF HP BB-I SO SB-CS SLG OBP OPS G AB R н 2021 DSL Giants Bl.-R .208 21 5-0 5 3-0 .264 .283 .547

#### **AUERBACH, Brett W. CATCHER**

# MAJOR LEAGUE INVITE

#### AVILA, Nick RIGHT-HANDED PITCHER

Born: July 25, 1997 in Modesto, CA

High School: Turlock (CA) HS College: San Joaquin Delta College/ Long Beach State

How Obtained: Giants 26th-round selection in the 2019 First-Year Player Draft

First Pro Year: 2019 Signing Scout(s): Brad Cameron

#### **CAREER NOTES**

**College:** In his only season at Long Beach State (2019), he posted a 3.19 ERA as a starter during league play (seven starts) while holding opposing batters to a .224 average...made 16 of his 18 appearances as a starter in 2018 with San Joaquin Delta College and went 10-2 as a sophomore with a 3.41 ERA in a team-best 95.0 innings pitched with 72 strikeouts for the Mustangs...worked primarily as a reliever as a freshman in 2017 with just one start in 18 appearances... went 1-2 with one save and a 1.63 ERA and pitched 27.2 innings with 37 strikeouts while holding opponents to a .239 average...**High School:** Had a 2.33 ERA in his final two high school seasons for the Bulldogs...made eight starts as a senior in 2015, going 4-3 with a 1.72 ERA...pitched 40.2 innings including three complete games, collecting 46 strikeouts.

| YR CLUB             | W-L | ERA  | G  | GS | CG-SHO | S۷    | IP      | Н     | R  | ER | HR | НВ | ВВ | S0 | WP | AVG. |
|---------------------|-----|------|----|----|--------|-------|---------|-------|----|----|----|----|----|----|----|------|
| 2019 AZL Giants OrR | 0-2 | 1.11 | 9  | 8  | 0-0    | 0     | 24.1    | 19    | 8  | 3  | 1  | 0  | 6  | 11 | 0  | .216 |
| Salem-Keizer-A      | 0-0 | 0.00 | 1  | 1  | 0-0    | 0     | 4.0     | 2     | 0  | 0  | 0  | 0  | 2  | 3  | 0  | .143 |
| 2020                |     |      |    |    | -      | - DNI | P: No S | eason | -  |    |    |    |    |    |    |      |
| 2021 Eugene-A       | 5-7 | 6.51 | 25 | 7  | 0-0    | 0     | 76.0    | 95    | 59 | 55 | 12 | 1  | 27 | 78 | 6  | .307 |
| Minor League Totals | 5-9 | 5.00 | 35 | 16 | 0-0    | 0     | 104.1   | 116   | 67 | 58 | 13 | 1  | 35 | 92 | 6  | .282 |

## **AZOR, Anderson RIGHT-HANDED PITCHER**

Born: October 9, 2003 in La Romana, DR

How Obtained: Signed by the Giants as a non-drafted free agent on January 15, 2021

First Pro Year: 2021 Signing Scout(s): Abner Abreu

| YR CLU   | IB           | W-L | ERA  | G  | GS | CG-SHO | sv | ΙP   | Н  | R  | ER | HR | HB | BB | S0 | WP | AVG. |
|----------|--------------|-----|------|----|----|--------|----|------|----|----|----|----|----|----|----|----|------|
| 2021 DSL | . Giants BlR | 2-1 | 6.41 | 15 | 0  | 0-0    | 0  | 19.2 | 29 | 22 | 14 | 2  | 3  | 7  | 14 | 8  | .312 |

#### **BAILEY. Patrick CATCHER**

WT: 210 HT: 6-1

B/T: Switch/Right

#### MAJOR LEAGUE INVITE

#### BATES, Solomon RIGHT-HANDED PITCHER

**HT:** 6-2

WT: 210

B/T: Right/Right

Born: March 16, 1997 in Victorville, CA

High School: Oak Hills (CA) HS

College: University of Southern California

How Obtained: Giants eighth-round selection in the 2018 First-Year Player Draft First Pro Year: 2018

Signing Scout(s): Charles Fick

#### **CAREER NOTES**

2018: Led Salem-Keizer with six wins, a mark tied for second in the Northwest League... College: Played three seasons at USC...in 2018, after transitioning from the bullpen to being a starter midway through the season, Bates led the starting rotation with a 3.14 ERA, allowing 28 runs in 77.1 innings, making nine starts in 18 appearances.

| YR CLUB             | W-L  | ERA  | G  | GS | CG-SHO | sv    | ΙP       | Н     | R  | ER | HR | НВ | BB | S0  | WP | AVG. |
|---------------------|------|------|----|----|--------|-------|----------|-------|----|----|----|----|----|-----|----|------|
| 2018 Salem-Keizer-A | 6-0  | 4.88 | 13 | 0  | 0-0    | 0     | 27.2     | 26    | 17 | 15 | 2  | 3  | 14 | 45  | 2  | .245 |
| 2019 Augusta-A      | 4-3  | 3.81 | 13 | 0  | 0-0    | 0     | 26.0     | 29    | 12 | 11 | 4  | 0  | 3  | 41  | 2  | .279 |
| San Jose-A          | 1-0  | 4.41 | 9  | 0  | 0-0    | 0     | 16.1     | 16    | 9  | 8  | 1  | 0  | 7  | 17  | 3  | .250 |
| AZL Giants OrR      | 0-0  | 0.00 | 1  | 0  | 0-0    | 0     | 1.0      | 0     | 0  | 0  | 0  | 0  | 0  | 2   | 0  | .000 |
| 2020                |      |      |    |    |        | - DNF | P: No Se | eason | -  |    |    |    |    |     |    |      |
| 2021 Eugene-A       | 2-2  | 4.76 | 32 | 2  | 0-0    | 0     | 51.0     | 53    | 30 | 27 | 4  | 3  | 26 | 62  | 8  | .266 |
| Minor League Totals | 13-5 | 4.50 | 68 | 2  | 0-0    | 0     | 122.0    | 124   | 68 | 61 | 11 | 6  | 50 | 167 | 15 | .261 |

## **BAUTISTA, Saul OUTFIELDER**

**HT:** 6-0 **WT:** 145 B/T: Switch/Right

Born: April 20, 2004 in La Vega, DR

How Obtained: Signed by the Giants as a non-drafted free agent on January 15, 2021

First Pro Year: 2021 Signing Scout(s): Luis Polonia Jr.

| YR  | CLUB AVG            | G  | AB  | R  | Н  | 2B | 3B | HR | RBI | SH | SF | HP | BB-I | S0 | SB-CS | SLG  | OBP  | OPS  | Е |
|-----|---------------------|----|-----|----|----|----|----|----|-----|----|----|----|------|----|-------|------|------|------|---|
| 202 | DSL Giants OrR .194 | 38 | 108 | 14 | 21 | 5  | 0  | 1  | 10  | 0  | 0  | 0  | 11-0 | 49 | 5-1   | .269 | .269 | .538 | 2 |

#### **BECK, Tristan RIGHT-HANDED PITCHER**

HT: 6-3

WT: 180

B/T: Right/Right

Born: June 24, 1996 in Corona, CA

High School: Corona (CA) HS College: Stanford

How Obtained: Welcomed by the Giants from Atlanta along with RHP Daniel Winkler on July 31, 2019. RHP Mark

Melancon joined Atlanta in return.

First Pro Year: 2018 Signing Scout(s): Jim Blueberg (Atlanta)

#### **CAREER NOTES**

2019: Struck out 90 batters in 81.1 minor league innings between the Braves and Giants organizations...ranked the Giants #18 prospect according to MLB.com and was selected to participate in the Arizona Fall League after the season... had six starts with the Scottsdale Scorpions and went 1-2 with a 3.63 ERA (9er, 22.1ip) with 23 strikeouts over those 22.1 innings... College: Was drafted by Atlanta in the fourth round of the 2018 First-Year Player Draft as a junior... received All-Pac-12 honors that year, going 8-4 with a 2.98 ERA (30er, 90.2ip) over 15 starts...was drafted by the New York Yankees in the 29th round of the 2017 MLB Draft as a sophomore despite not playing all season due to an injury (a stress fracture in his back)...in 2016, became just the third Stanford freshman to start Opening Day since 1988 and the first Cardinal with 11 strikeouts in a game (April 22 vs. Arizona State)...led Stanford starters in ERA (2.48) and strikeouts (76) and was top 10 in the Pac-12 in both categories...struck out eight or more batters five times that year and allowed the second-fewest home runs (two) and doubles (five) in the Pac-12...High School: Was drafted by Milwaukee in the 34th round of the 2015 MLB First-Year Player Draft from Corona HS...as a senior, was named the 2015 Corona High School Male Athlete of the Year and earned 2015 First-Team All-State and All-Section honors...overall, threw two nohitters and a 10-inning one-hitter...was also a two-year starting quarterback during high school.

| YR CLUB             | W-L | ERA  | G  | GS | CG-SHO | s۷ | IP      | Н     | R  | ER | HR | НВ | ВВ | S0  | WP | AVG. |
|---------------------|-----|------|----|----|--------|----|---------|-------|----|----|----|----|----|-----|----|------|
| 2018 GCL Braves-R   | 0-0 | 0.00 | 3  | 1  | 0-0    | 0  | 4.2     | 4     | 0  | 0  | 0  | 0  | 2  | 7   | 0  | .235 |
| 2019 GCL Braves-R   | 0-0 | 4.00 | 2  | 2  | 0-0    | 0  | 9.0     | 9     | 6  | 4  | 0  | 0  | 4  | 14  | 2  | .257 |
| Florida-A           | 2-2 | 5.65 | 8  | 8  | 0-0    | 0  | 36.2    | 45    | 25 | 23 | 2  | 0  | 14 | 39  | 0  | .313 |
| San Jose-A          | 3-2 | 2.27 | 6  | 6  | 0-0    | 0  | 35.2    | 33    | 9  | 9  | 1  | 1  | 13 | 37  | 2  | .250 |
| 2020                |     |      |    |    | -      | DN | P: No S | eason | -  |    |    |    |    |     |    |      |
| 2021 Richmond-AA    | 2-2 | 5.89 | 4  | 4  | 0-0    | 0  | 18.1    | 20    | 13 | 12 | 4  | 1  | 7  | 17  | 0  | .274 |
| ACL Giants BlR      | 0-3 | 7.71 | 6  | 6  | 0-0    | 0  | 11.2    | 17    | 11 | 10 | 0  | 0  | 6  | 17  | 0  | .333 |
| San Jose-A          | 2-0 | 4.91 | 2  | 0  | 0-0    | 0  | 7.1     | 9     | 5  | 4  | 1  | 0  | 1  | 5   | 0  | .290 |
| Minor League Totals | 9-9 | 4.52 | 31 | 27 | 0-0    | 0  | 123.1   | 137   | 69 | 62 | 8  | 2  | 47 | 136 | 4  | .284 |

#### **BEDNAR, WILL** RIGHT-HANDED PITCHER HT: 6-2 WT: 229 B/T: Right/Right

Born: June 13, 2000 in Pittsburgh, PA

High School: Mars Area (PA) HS College: Mississippi State How Obtained: Giants first-round selection in the 2021 First-Year Player Draft First Pro Year: 2021 Signing Scout(s): Jeff Wood

**CAREER NOTES** 

2022: Enters the season as the Giants sixth-best prospect according to Baseball America...College: Went 9-1 with a 3.12 ERA (32er, 92.1ip) in 19 games (16 starts) for Mississippi State in 2021 as the Bulldogs captured their first-ever College World Series title...was the winning pitcher in the clinching game vs. Vanderbilt after twirling 6.0 hitless innings with three walks and four strikeouts...he also notched 139 strikeouts as a sophomore in 2021, tied for sixth-most in Division 1....Personal: His older brother, David, is currently a reliever for the Pirates.

| YR CLUB             | W-L | ERA  | G | GS | CG-SHO | sv | IP  | Н | R | ER | HR | НВ | BB | S0 | WP | AVG. |
|---------------------|-----|------|---|----|--------|----|-----|---|---|----|----|----|----|----|----|------|
| 2021 ACL Giants OrR | 0-0 | 0.00 | 2 | 2  | 0-0    | 0  | 2.0 | 0 | 0 | 0  | 0  | 0  | 1  | 3  | 0  | .000 |
| San Jose-A          | 0-0 | 1.80 | 2 | 2  | 0-0    | 0  | 5.0 | 6 | 2 | 1  | 0  | 1  | 0  | 3  | 1  | .273 |
| Minor League Totals | 0-0 | 1.29 | 4 | 4  | 0-0    | 0  | 7.0 | 6 | 2 | 1  | 0  | 1  | 1  | 6  | 1  | .214 |

HT: 6-4

WT: 215

WT: 155

WT: 165

B/T: Right/Right

B/T: Right/Right

B/T: Right/Right

### BELL-SANTANA, George OUTFIELDER

Born: May 8, 1998 in La Romana, DR High School: -College: Connors State (OK)

How Obtained: Giants 13th-round selection in the 2018 First-Year Player Draft

First Pro Year: 2018 Signing Scout(s): Jared Schlehuber

#### **CAREER NOTES**

2018: Had a 19-game hitting streak, the second-longest hitting streak in the Arizona League...College: Played college ball at Connors State College in Oklahoma...as a sophomore in 2018, Bell slashed .360/.484/.512 with five homers, 51 RBIs and nine steals in 57 games to lead Connors State to a 49-9 season...Personal: Is the son of former Major Leaguer George Bell and has seven brothers...his brother, George Bryner Bell, is a prospect in the Oakland Athletics organization.

| YR CLUB AVG              | G   | AB  | R  | Н   | 2B | 3B  | HR  | RBI   | SH   | SF  | НР | BB-I | S0  | SB-CS | SLG  | ОВР  | OPS  | Ε  |
|--------------------------|-----|-----|----|-----|----|-----|-----|-------|------|-----|----|------|-----|-------|------|------|------|----|
| 2018 AZL Giants OrR .285 | 45  | 158 | 22 | 45  | 4  | 1   | 0   | 20    | 1    | 4   | 1  | 16-0 | 39  | 9-1   | .323 | .346 | .669 | 6  |
| 2019 AZL Giants BlR .234 | 28  | 94  | 14 | 22  | 4  | 1   | 3   | 17    | 0    | 0   | 3  | 11-0 | 19  | 2-0   | .394 | .333 | .727 | 2  |
| Salem-Keizer-A .149      | 11  | 47  | 3  | 7   | 3  | 0   | 0   | 2     | 0    | 0   | 0  | 3-0  | 13  | 1-3   | .213 | .200 | .413 | 1  |
| 2020                     |     |     |    |     |    | - D | NP: | No Se | asoı | ٦ - |    |      |     |       |      |      |      |    |
| 2021 ACL Giants OrR .220 | 49  | 141 | 19 | 31  | 6  | 1   | 4   | 20    | 1    | 0   | 4  | 17-0 | 58  | 4-2   | .362 | .321 | .683 | 2  |
| Minor League Totals .239 | 133 | 440 | 58 | 105 | 17 | 3   | 7   | 59    | 2    | 4   | 8  | 47-0 | 129 | 16-6  | .339 | .321 | .660 | 11 |

## **BERICOTO, Victor OUTFIELDER**

Born: December 3, 2001 in Maracay, VZ

How Obtained: Signed by the Giants as a non-drafted free agent on July 2, 2018

Signing Scout(s): Neriel Morillo

2019: Named a DSL All-Star by Baseball America....his .472 OBP was second-best in the Dominican League and his .344 batting average was eighth-best....was promoted to the AZL Giants Orange prior to the postseason.

| YR   | CLUB            | AVG    | G  | AB  | R  | Н  | 2B | 3B  | HR    | RBI   | SH   | SF  | HP | BB-I | S0 | SB-CS | SLG   | OBP   | OPS   | Ε |
|------|-----------------|--------|----|-----|----|----|----|-----|-------|-------|------|-----|----|------|----|-------|-------|-------|-------|---|
| 2019 | DSL Giants-R    | .344   | 60 | 227 | 58 | 78 | 15 | 1   | 5     | 41    | 0    | 1   | 3  | 53-0 | 56 | 10-2  | .485  | .472  | .956  | 8 |
|      | AZL Giants OrF  | 273    | 5  | 22  | 3  | 6  | 1  | 0   | 0     | 4     | 0    | 0   | 0  | 0-0  | 6  | 3-0   | .318  | .273  | .591  | 0 |
| 2020 |                 |        |    |     |    |    |    | - D | NP: I | No Se | asor | ٦ - |    |      |    |       |       |       |       |   |
| 2021 | ACL Giants BlF  | 294    | 6  | 17  | 4  | 5  | 0  | 0   | 2     | 6     | 0    | 0   | 0  | 1-0  | 6  | 0-0   | .647  | .333  | .980  | 0 |
|      | ACL Giants OrF  | R1.000 | 1  | 1   | 1  | 1  | 1  | 0   | 0     | 1     | 0    | 0   | 0  | 0-0  | 0  | 0-0   | 2.000 | 1.000 | 3.000 | 0 |
| Mino | r League Totals | .337   | 72 | 267 | 66 | 90 | 17 | 1   | 7     | 52    | 0    | 1   | 3  | 54-0 | 68 | 13-2  | .487  | .452  | .939  | 8 |

#### BERMUDEZ, Luis RIGHT-HANDED PITCHER

Born: June 10, 2004 in Bejuma, VZ

How Obtained: Signed by the Giants as a non-drafted free agent on December 10, 2021 First Pro Year: Signed for 2022 Signing Scout(s): Oscar Montero

HT: 6-0

HT: 6-1

### BERROA, Prelander RIGHT-HANDED PITCHER

HT: 5-11 WT: 170

B/T: Right/Right

Born: April 18, 2000 in Santo Domingo, DR

**How Obtained:** Welcomed by the Giants from Minnesota along with OF Jaylin Davis and RHP Kai-Wei Teng on July 31, 2019. RHP Sam Dyson joined Minnesota in return.

First Pro Year: 2017 Signing Scout(s): Fred Guerrero (Minnesota)

#### **CAREER NOTES**

**2021:** Was named Low-A West Pitcher of the Week for July 25-31 after throwing 6.0 innings of one-hit baseball with nine strikeouts vs. Stockton...**2018:** Named Twins Minor League Pitcher of the Week for the week of August 12-19 after throwing 5.0 shutout innings with one hit and nine strikeouts vs. GCL Orioles...**2016:** Signed by Minnesota as a non-drafted free agent on July 2, 2016.

| YR CLUB             | W-L  | ERA   | G  | GS | CG-SHO | sv    | IP       | Н     | R   | ER | HR | НВ | BB  | S0  | WP | AVG. |
|---------------------|------|-------|----|----|--------|-------|----------|-------|-----|----|----|----|-----|-----|----|------|
| 2017 DSL Twins-R    | 2-0  | 5.60  | 9  | 3  | 0-0    | 0     | 17.2     | 26    | 17  | 11 | 0  | 1  | 11  | 16  | 2  | .361 |
| 2018 GCL Twins-R    | 2-0  | 2.29  | 9  | 8  | 0-0    | 0     | 39.1     | 31    | 17  | 10 | 0  | 2  | 15  | 38  | 5  | .217 |
| Elizabethton-A      | 0-0  | 11.57 | 1  | 0  | 0-0    | 0     | 2.1      | 2     | 3   | 3  | 0  | 0  | 3   | 3   | 0  | .250 |
| 2019 Elizabethton-A | 2-1  | 4.55  | 7  | 7  | 0-0    | 0     | 31.2     | 29    | 19  | 16 | 4  | 1  | 16  | 37  | 5  | .244 |
| AZL Giants OrR      | 1-0  | 0.00  | 1  | 0  | 0-0    | 0     | 3.0      | 1     | 0   | 0  | 0  | 0  | 1   | 7   | 0  | .111 |
| Salem-Keizer-A      | 0-1  | 9.56  | 4  | 4  | 0-0    | 0     | 16.0     | 17    | 18  | 17 | 2  | 3  | 9   | 11  | 3  | .274 |
| 2020                |      |       |    |    |        | - DNF | P: No Si | easor | ) - |    |    |    |     |     |    |      |
| 2021 San Jose-A     | 5-6  | 3.56  | 24 | 24 | 0-0    | 0     | 98.2     | 79    | 52  | 39 | 13 | 4  | 53  | 135 | 10 | .220 |
| Minor League Totals | 12-8 | 4.14  | 55 | 46 | 0-0    | 0     | 208.2    | 185   | 126 | 96 | 19 | 11 | 108 | 247 | 25 | .240 |

#### **BISHOP, Hunter OUTFIELDER**

**WT:** 210

B/T: Left/Right

**Born:** June 25, 1998 in San Carlos, CA **High School:** Junipero Serra (CA) HS

**High School:** Junipero Serra (CA) HS **College:** Arizona State University **How Obtained:** Giants first-round selection (10th overall) in the 2019 First-Year Player Draft

First Pro Year: 2019

Signing Scout(s): Chuck Hensley Jr.

HT: 6-5

#### **CAREER NOTES**

2021: Selected to participate in the Arizona Fall League and hit .262 (11x42) with five doubles and eight RBI in 14 games for the Scottsdale Scorpions...had entered the season as the Giants sixth-best prospect according to Baseball America...2020: Ranked as the Giants #4 prospect and the #77 overall prospect according to MLB Pipeline...spent part of the season at the Giants Alternate Training Site...College: Was named Perfect Game and D1Baseball's Midseason Player of the Year in 2019...was ranked in the top five of the PAC-12 in average (.342), slugging (.742), on-base percentage (.479), runs (67), RBI (63), hits (76), homers (22), triples (four), total bases (163) and walks (50) in the 2019 season... ranked fifth nationally in home runs and Top 30 in homers, slugging, runs, RBI and total bases...was the first Sun Devil to be taken in the first round since 2012 and the first top-10 pick since Mike Leake went eighth overall in 2009...High School: Was drafted by San Diego in the 24th round of the First-Year Player Draft but chose to attend Arizona State University...played both baseball and football while at Serra...was a part of two state championship teams, the 2015 WCAL Football Champions and the 2016 WCAL Baseball Champions...tabbed as the WCAL Player of the Year in 2016... was also first-team All-WCAL as a wide receiver as a senior...Personal: His brother, Braden, was drafted in the third round by Seattle of the 2015 First-Year Player Draft and currently plays in their minor league system.

| YR CLUB             | AVG  | G  | AB  | R  | Н  | 2B | 3B | HR    | RBI   | SH   | SF  | HP | BB-I | S0 | SB-CS | SLG  | OBP  | OPS   | Ε |
|---------------------|------|----|-----|----|----|----|----|-------|-------|------|-----|----|------|----|-------|------|------|-------|---|
| 2019 AZL Giants OrR | .250 | 7  | 20  | 4  | 5  | 3  | 0  | 1     | 3     | 0    | 0   | 0  | 9-0  | 11 | 2-0   | .550 | .483 | 1.033 | 0 |
| Salem-Keizer-A      | .224 | 25 | 85  | 21 | 19 | 1  | 1  | 4     | 9     | 0    | 1   | 2  | 29-1 | 28 | 6-2   | .400 | .427 | .827  | 0 |
| 2020                |      |    |     |    |    |    | D  | NP: N | lo Se | ason | - 1 |    |      |    |       |      |      |       |   |
| 2021 Eugene-A       | .167 | 3  | 12  | 1  | 2  | 1  | 0  | 0     | 1     | 0    | 0   | 1  | 2-0  | 4  | 0-0   | .250 | .333 | .583  | 0 |
| ACL Giants BlR      | .160 | 11 | 25  | 5  | 4  | 1  | 0  | 0     | 3     | 0    | 1   | 1  | 5-0  | 11 | 1-1   | .200 | .313 | .513  | 1 |
| San Jose-A          | .000 | 2  | 8   | 1  | 0  | 0  | 0  | 0     | 0     | 0    | 0   | 0  | 1-0  | 7  | 0-0   | .000 | .111 | .111  | 0 |
| Minor League Totals | .200 | 48 | 150 | 32 | 30 | 6  | 1  | 5     | 16    | 0    | 2   | 4  | 46-1 | 61 | 8-3   | .353 | .396 | .749  | 1 |

#### **BLACK, Mason RIGHT-HANDED PITCHER**

HT: 6-3

WT: 230

B/T: Right/Right

Born: December 10, 1999 in Scranton, PA

High School: Valley View (PA) HS

College: Lehigh University

**How Obtained:** Giants third-round selection in the 2021 First-Year Player Draft

First Pro Year: Signed for 2022 Signing Scout(s): John DiCarlo

**CAREER NOTES** 

**College:** Became the highest-drafted pitcher in program history and the third Lehigh player drafted in the top three rounds in the last 15 years...went 7-3 with a 3.11 ERA in 13 starts for Lehigh in 2021, throwing four complete games (two shutouts) and striking out 95 batters over 72.1 innings.

**BLANDINO. Alex INFIELDER** 

HT: 6-0 WT: 190

B/T: Right/Right

**MAJOR LEAGUE INVITE** 

**BONE, Rodolfo CATCHER** HT: 5-11 WT: 170 B/T: Right/Right

Born: March 22, 2000 in Masaya, NI

How Obtained: Signed by the Giants as a non-drafted free agent on July 2, 2017

First Pro Year: 2018 Signing Scout(s): Sandy Moreno

| YR CLUB              | AVG  | G  | AB  | R  | Н  | 2B | 3B  | HR  | RBI   | SH   | SF  | HP | BB-I | S0 | SB-CS | SLG  | OBP  | OPS  | Ε |
|----------------------|------|----|-----|----|----|----|-----|-----|-------|------|-----|----|------|----|-------|------|------|------|---|
| 2018 DSL Giants-R    | .317 | 24 | 63  | 10 | 20 | 3  | 2   | 0   | 12    | 0    | 2   | 3  | 9-0  | 12 | 1-0   | .429 | .416 | .844 | 3 |
| 2019 AZL Giants Or.R | .240 | 28 | 100 | 12 | 24 | 5  | 1   | 1   | 9     | 1    | 1   | 1  | 8-0  | 23 | 2-0   | .340 | .300 | .640 | 5 |
| 2020                 |      |    |     |    |    |    | - D | NP: | No Se | asoı | n - |    |      |    |       |      |      |      |   |
| 2021 San Jose-A      | .238 | 27 | 63  | 7  | 15 | 3  | 1   | 2   | 7     | 2    | 2   | 3  | 3-0  | 15 | 1-1   | .413 | .296 | .709 | 0 |
| Minor League Totals  | .261 | 79 | 226 | 29 | 59 | 11 | 4   | 3   | 28    | 3    | 5   | 7  | 20-0 | 50 | 4-1   | .385 | .333 | .718 | 8 |

## **BONILLA, Jason RIGHT-HANDED PITCHER**

WT: 165 B/T: Right/Right **HT:** 6-0

Born: August 30, 1998 in Puerto Plata, DR

How Obtained: Signed by the Giants as a non-drafted free agent on August 21, 2018 First Pro Year: 2019 Signing Scout(s): Gabriel Elias

#### **CAREER NOTES**

2019: Led the DSL Giants in innings pitched with 56.0.

| YR CLUB              | W-L | ERA  | G  | GS | CG-SHO | sv  | IP       | Н     | R  | ER | HR | НВ | BB | S0 | WP | AVG. |
|----------------------|-----|------|----|----|--------|-----|----------|-------|----|----|----|----|----|----|----|------|
| 2019 DSL Giants-R    | 1-4 | 3.21 | 14 | 14 | 0-0    | 0   | 56.0     | 55    | 29 | 20 | 1  | 1  | 25 | 50 | 8  | .257 |
| 2020                 |     |      |    |    | -      | DNF | P: No Se | eason | -  |    |    |    |    |    |    |      |
| 2021 ACL Giants Bl.R | 1-2 | 5.57 | 17 | 0  | 0-0    | 0   | 21.0     | 15    | 17 | 13 | 0  | 4  | 15 | 39 | 10 | .208 |
| Minor League Totals  | 2-6 | 3.86 | 31 | 14 | 0-0    | 0   | 77.0     | 70    | 46 | 33 | 1  | 5  | 40 | 89 | 18 | .245 |
|                      |     |      |    |    |        |     |          |       |    |    |    |    |    |    |    |      |

## BRICKHOUSE, Bryan INFIELDER

**HT:** 5-11 **WT:** 155 B/T: Left/Left

#### MAJOR LEAGUE INVITE

#### **BROWN, Marvin** LEFT-HANDED PITCHER **WT:** 177 HT: 6-1 B/T: Left/Left

Born: May 21, 2001 in San Miguelito, PAN

How Obtained: Signed by the Giants as a non-drafted free agent on January 22, 2019 First Pro Year: 2019 Signing Scout(s): Sandy Moreno

| TK CLUB              | W-L | EKA  | U  | ບວ | CO-200 | ٥v    | IP       | п     | ĸ  | EK | пк | пр | DD | 30 | WP | AVU. |
|----------------------|-----|------|----|----|--------|-------|----------|-------|----|----|----|----|----|----|----|------|
| 2019 DSL Giants-R    | 1-4 | 5.10 | 16 | 9  | 0-0    | 0     | 47.2     | 51    | 37 | 27 | 5  | 3  | 20 | 46 | 7  | .283 |
| 2020                 |     |      |    |    | -      | - DNF | P: No Se | eason | -  |    |    |    |    |    |    |      |
| 2021 ACL Giants Bl.R | 2-0 | 3.38 | 8  | 0  | 0-0    | 0     | 13.1     | 12    | 6  | 5  | 0  | 1  | 8  | 20 | 1  | .240 |
| Minor League Totals  | 3-4 | 4.72 | 24 | 9  | 0-0    | 0     | 61.0     | 63    | 43 | 32 | 5  | 4  | 28 | 66 | 8  | .274 |

#### **BROWN, Vaun OUTFIELDER**

**HT:** 6-1 **WT:** 190 B/T: Right/Right

Born: June 23, 1998 in Sarasota, FL

How Obtained: Giants 10th-round selection in the 2021 First-Year Player Draft High School: Sarasota (FL) HS College: Florida Southern First Pro Year: 2021 Signing Scout(s): Jim Gabella

#### CAREER NOTES

2021: Led ACL Orange hitters with a 1.100 OPS while his .354 average was second-best...his 1.110 OPS ranked third in all Arizona Complex League (min. 70ABs)...College: Hit a conference-leading 13 home runs as a senior in 2021, tallying 43 hits and scoring 40 runs...also led the Moccasins in batting average (.387), RBI (31), slugging (.793), OPS (1.255) and stolen bases (nine)...he was named the Sunshine State Conference Player of the Year and made both the All-South Region first team and the NCAA Division II All-American Second Team.

| YR  | CLUB              | AVG  | G  | AB | R  | Н  | 2B | 3B | HR | RBI | SH | SF | HP | BB-I | S0 | SB-CS | SLG  | OBP  | OPS   | Е |
|-----|-------------------|------|----|----|----|----|----|----|----|-----|----|----|----|------|----|-------|------|------|-------|---|
| 202 | I ACL Giants Or.R | .354 | 25 | 79 | 24 | 28 | 7  | 4  | 2  | 14  | 0  | 0  | 12 | 7-0  | 29 | 8-1   | .620 | .480 | 1.100 | 1 |

#### CABELLO, Brayan RIGHT-HANDED PITCHER **HT:** 6-0 WT: 155 B/T: Right/Right

Born: December 6, 2003 in Cumana, VZ

How Obtained: Signed by the Giants as a non-drafted free agent on August 3, 2021 First Pro Year: Signed for 2022 Signing Scout(s): Juan Marquez **CAMACHO, Jhosward INFIELDER** 

HT: 5-10 WT: 146 B/T: Switch/Right

Born: July 9, 2004 in Calobozo, VZ

How Obtained: Signed by the Giants as a non-drafted free agent on January 15, 2021

First Pro Year: 2021 Signing Scout(s): Robert Moron

R н 2B 3B HR RBI SH SF HP BB-I SO SB-CS SLG OBP OPS G AB .647 2021 DSI Giants Or R 265 43 151 22 /<sub>1</sub>∩ 6 22 Λ 3 Λ 11-0 30 10-2 338 309

CANAS, Jilber RIGHT-HANDED PITCHER

**HT:** 6-2 **WT:** 170

B/T: Right/Right

Born: February 22, 2002 in Merida, VZ

How Obtained: Signed by the Giants as a non-drafted free agent on August 3, 2021

First Pro Year: Signed for 2022 Signing Scout(s): Oscar Montero

CARABALLO, Jan RIGHT-HANDED PITCHER

**HT:** 6-6 **WT:** 181 **B/T:** Right/Right

Born: October 20, 2003 in Bajos de Haina, DR

How Obtained: Signed by the Giants as a non-drafted free agent on January 15, 2021

First Pro Year: 2021 Signing Scout(s): Jonathan Bautista

VR CITIE W-L ERA G GS CG-SHO SV н R ER RR S0 WP AVG. 2021 DSL Giants Bl.-R 3-2 6.30 15 288 Λ N-N 20.0 23 18 14 13 15 5

CARASITI, Matt RIGHT-HANDED PITCHER HT: 6-2 WT: 205 B/T: Right/Right

**MAJOR LEAGUE INVITE** 

CARDOZO, Gustavo INFIELDER

HT: 6-1 WT: 160 B/T: Right/Right

Born: October 9, 2003 in Maracaibo, VZ

How Obtained: Signed by the Giants as a non-drafted free agent on January 15, 2021

First Pro Year: 2021 Signing Scout(s): Ciro Villalobos Jr.

2B 3B HR RBI SH SF HP BB-I YR CLUB AVG G SO SB-CS SLG OBP OPS E ΔB R н 2021 DSL Giants Bl.-R .300 42 130 39 0 0 0 16 8-3 .392 18 10 1 11 1 15-0 .377 .769

CARROLL, Cody RIGHT-HANDED PITCHER

HT: 6-5 WT: 230 B/T: Right/Right

**MAJOR LEAGUE INVITE** 

CASSIANI, Estanlin OUTFIELDER HT: 5-11 WT: 155 B/T: Left/Left

Born: December 30, 2002 in Maracaibo, VZ

**How Obtained:** Signed by the Giants as a non-drafted free agent on November 13, 2019

First Pro Year: 2021 Signing Scout(s): Ciro Villalobos Jr.

YR CLUB 2B 3B HR RBI SH SF HP BB-I SO SB-CS SLG OBP OPS E AVG G AB R Н DNP: No Season -2020 2021 DSL Giants Bl.-R .290 19 62 .419 353 14 18 3-0 10-1 0 4 Minor League Totals .290 19 62 14 18 3 3-0 10-1 .419

CASTILLO, Javier CATCHER HT: 6-1 WT: 170 B/T: Right/Right

Born: 11/14/2003 in Cumana, VZ

How Obtained: Signed by the Giants as a non-drafted free agent on January 15, 2021

First Pro Year: 2021 Signing Scout(s): Ciro Villalobos Jr.

CLUB AVG G AB R н 2B 3B HR RBI SH SF HP BB-I SO SB-CS SLG OBP OPS Ε 2021 DSL Giants Bl.-R .303 33 3 3-0 1-0 394 368 .762 13 10 3 0 0 5 0 7 DSL Giants Or.-R.143 14 0 0 Λ 1-0 0-0 214 200 414 1-0 Minor League Totals .255 17 47 5 12 4 n U 4-0 11 .340 .321 .619 2 1

B/T: Left/Left

B/T: Right/Right

B/T: Right/Right

#### **CASTILLO, Leandro RIGHT-HANDED PITCHER** WT: 160 HT: 6-1 B/T: Right/Right

Born: July 1, 2002 in Maracay, VZ

How Obtained: Signed by the Giants as a non-drafted free agent on July 22, 2019

First Pro Year: 2020 Signing Scout(s): Neriel Morillo

| YR   | CLUB            | W-L | ERA  | G  | GS | CG-SHO | SV  | IP      | Н    | R  | ER | HR | HB | BB | S0 | WP | AVG. |
|------|-----------------|-----|------|----|----|--------|-----|---------|------|----|----|----|----|----|----|----|------|
| 2020 |                 |     |      |    |    | -      | DNF | : No Se | ason | -  |    |    |    |    |    |    |      |
|      | DSL Giants BlR  |     |      |    |    |        |     |         |      |    |    |    |    |    |    | 4  | .203 |
| Mino | r League Totals | 2-2 | 3.92 | 15 | 0  | 0-0    | 3   | 20.2    | 14   | 10 | 9  | 1  | 2  | 13 | 19 | 4  | .203 |

HT: 5-11 WT: 170

**WT:** 170

WT: 160

WT: 175

**HT:** 6-0

## **CASTILLO, Luis** LEFT-HANDED PITCHER

Born: August 24, 2002 in Barquisimeto, VZ

How Obtained: Signed by the Giants as a non-drafted free agent on August 24, 2018

First Pro Year: 2019 Signing Scout(s): Neriel Morillo

| YR CLUB             | W-L | ERA  | G  | GS | CG-SHO | S۷  | IP       | Н     | R  | ER | HR | НВ | ВВ | S0 | WP | AVG. |
|---------------------|-----|------|----|----|--------|-----|----------|-------|----|----|----|----|----|----|----|------|
| 2019 DSL Giants-R   | 1-5 | 5.06 | 14 | 14 | 0-0    | 0   | 53.1     | 57    | 38 | 30 | 6  | 4  | 28 | 52 | 5  | .273 |
| 2020                |     |      |    |    | -      | DNF | P: No Se | eason | -  |    |    |    |    |    |    |      |
| 2021 DSL Giants BlR | 0-2 | 8.10 | 15 | 1  | 0-0    | 1   | 16.2     | 15    | 18 | 15 | 1  | 2  | 11 | 16 | 1  | .227 |
| Minor League Totals | 1-7 | 5.79 | 29 | 15 | 0-0    | 1   | 70.0     | 72    | 56 | 45 | 7  | 6  | 39 | 68 | 6  | .262 |

## CASTILLO, Wilkelma RIGHT-HANDED PITCHER

Born: January 6, 2000 in Valencia, VZ

How Obtained: Signed by the Giants as a non-drafted free agent on March 10, 2018

First Pro Year: 2018 Signing Scout(s): Edgar Fernandez

| YR CLUB             | W-L | ERA  | G  | GS | CG-SHO | S۷  | IP       | Н     | R  | ER | HR | НВ | BB | S0  | WP | AVG. |
|---------------------|-----|------|----|----|--------|-----|----------|-------|----|----|----|----|----|-----|----|------|
| 2018 DSL Giants-R   | 0-0 | 6.75 | 7  | 0  | 0-0    | 1   | 12.0     | 11    | 10 | 9  | 0  | 1  | 4  | 10  | 2  | .256 |
| 2019 AZL Giants OrR | 3-1 | 5.26 | 13 | 5  | 0-0    | 1   | 39.1     | 41    | 25 | 23 | 1  | 3  | 21 | 48  | 10 | .261 |
| 2020                |     |      |    |    | -      | DNF | P: No Se | eason | -  |    |    |    |    |     |    |      |
| 2021 San Jose-A     | 3-0 | 3.69 | 28 | 0  | 0-0    | 1   | 39.0     | 25    | 18 | 16 | 5  | 4  | 18 | 46  | 2  | .181 |
| Minor League Totals | 6-1 | 4.78 | 48 | 5  | 0-0    | 3   | 90.1     | 77    | 53 | 48 | 6  | 8  | 43 | 104 | 14 | .228 |

## **CHIRES, Samir RIGHT-HANDED PITCHER**

Born: September 17, 2003 in Ciudad Bolivar, VZ

How Obtained: Signed by the Giants as a non-drafted free agent on January 15, 2021

First Pro Year: 2021 Signing Scout(s): Robert Moron

| YR   | CLUB           | W-L | ERA  | G  | GS | CG-SHO | S۷ | IΡ   | Н  | R  | ER | HR | HB | BB | S0 | WP | AVG. |
|------|----------------|-----|------|----|----|--------|----|------|----|----|----|----|----|----|----|----|------|
| 2021 | DSL Giants BlR | 2-0 | 3.33 | 13 | 3  | 0-0    | 0  | 27.0 | 37 | 14 | 10 | 1  | 0  | 6  | 12 | 4  | .336 |

#### CIVADA, Odue RIGHT-HANDED PITCHER

**WT:** 165 B/T: Right/Right **HT:** 6-1

Born: April 5, 2002 in Maracaibo, VZ

How Obtained: Signed by the Giants as a non-drafted free agent on July 2, 2018

First Pro Year: 2019 Signing Scout(s): Ciro Villalobos Jr.

| YR CLUB              | W-L | ERA  | G  | GS | CG-SHO | S۷  | IP       | Н     | R  | ER | HR | HB | BB | S0 | WP | AVG. |
|----------------------|-----|------|----|----|--------|-----|----------|-------|----|----|----|----|----|----|----|------|
| 2019 DSL Giants-R    | 1-4 | 8.20 | 14 | 3  | 0-0    | 0   | 26.1     | 33    | 32 | 24 | 1  | 1  | 25 | 16 | 6  | .324 |
| 2020                 |     |      |    |    | -      | DNF | P: No Se | eason | -  |    |    |    |    |    |    |      |
| 2021 ACL Giants BI-R | 1-4 | 7.86 | 10 | 4  | 0-0    | 0   | 26.1     | 36    | 24 | 23 | 5  | 3  | 10 | 40 | 6  | .321 |
| Minor League Totals  | 2-8 | 8.03 | 24 | 7  | 0-0    | 0   | 52.2     | 69    | 56 | 47 | 6  | 4  | 35 | 56 | 12 | .322 |

## **CORONIL, Victor CATCHER**

**HT:** 6-0 B/T: Right/Right

Born: September 7, 2002 in Maracay, VZ

How Obtained: Signed by the Giants as a non-drafted free agent on July 2, 2019

First Pro Year: 2020 Signing Scout(s): Neriel Morillo

| YR   | CLUB | AVG | G | AB | R | Н | 2B | 3B  | HR   | RBI     | SH    | SF  | HP | BB-I | S0 | SB-CS | SLG | OBP | OPS | Ε |
|------|------|-----|---|----|---|---|----|-----|------|---------|-------|-----|----|------|----|-------|-----|-----|-----|---|
| 2020 |      |     |   |    |   |   |    | - [ | NP:  | No Se   | easoi | n - |    |      |    |       |     |     |     |   |
| 2021 |      |     |   |    |   |   |    |     | - DN | IP: Inj | ury - |     |    |      |    |       |     |     |     |   |

**WT:** 195

B/T: Left/Left

B/T: Right/Right

B/T: Right/Right

HT: 6-2

HT: 6-4

**WT:** 215

**WT:** 178

HT: 6-1

## **CORRY, Seth LEFT-HANDED PITCHER**

**Born:** November 3, 1998 in Cedar City, UT **High School:** Lone Peak (UT) HS

**How Obtained:** Giants third-round selection in the 2017 First-Year Player Draft

First Pro Year: 2017 Signing Scout(s): Chuck Hensley

#### **CAREER NOTES**

2021: Played for the Scottsdale Scorpions in the Arizona Fall League and went 1-1 with a 3.09 ERA (4er, 11.2ip) over six starts...held batters to a combined four hits (.105 opposing avg) and struck out 17...entered the 2021 season ranked as the Giants ninth-best prospect according to Baseball America...2020: Ranked as the Giants #5 prospect according to MLB Pipeline...2019: Was named Baseball America's low-A Pitcher of the Year in addition to a slew of other accolades that included being named a Baseball America Minor League All-Star and a Baseball America Low Class-A All-Star... pitched 32.0 straight scoreless innings from July 13-August 16...did not allow an earned run in 13 of his 26 starts and in five of his six July outings...ended the year ranked as the Giants' No. 9 prospect after entering the year at No. 26 according to MLB.com...was named the South Atlantic League's Most Outstanding Pitcher, a Mid-Season and Post-Season SAL All-Star, MiLB.com's SAL Player of the Month (July) and a two-time Pitcher of the Week twice in the SAL... led all of Class A in ERA (1.76), strikeouts (172) and opposing average (.171)...his WHIP (1.07) and winning percentage (.750) were tops in the South Atlantic League as he struck out 172 in 122.2 innings, including a career-best 12 in 5.0 scoreless innings with just two hits in his August 10 start at Rome...Personal: Was committed to BYU before signing with SF.

| YR CLUB             | W-L   | ERA  | G  | GS | CG-SHO | S۷    | IP      | Н     | R   | ER  | HR | НВ | ВВ  | S0  | WP | AVG. |
|---------------------|-------|------|----|----|--------|-------|---------|-------|-----|-----|----|----|-----|-----|----|------|
| 2017 AZL Giants-R   | 0-2   | 5.55 | 13 | 10 | 0-0    | 0     | 24.1    | 14    | 18  | 15  | 1  | 2  | 22  | 21  | 3  | .163 |
| 2018 AZL Giants OrR | 3-1   | 2.61 | 9  | 9  | 0-0    | 0     | 38.0    | 38    | 18  | 11  | 1  | 2  | 17  | 42  | 9  | .260 |
| Salem-Keizer-A      | 1-2   | 5.49 | 5  | 5  | 0-0    | 0     | 19.2    | 14    | 15  | 12  | 1  | 1  | 15  | 17  | 2  | .200 |
| 2019 Augusta-A      | 9-3   | 1.76 | 27 | 26 | 0-0    | 0     | 122.2   | 73    | 35  | 24  | 4  | 14 | 58  | 172 | 13 | .171 |
| 2020                |       |      |    |    | -      | - DNI | P: No S | eason | -   |     |    |    |     |     |    |      |
| 2021 Eugene-A       | 3-3   | 5.99 | 19 | 19 | 0-0    | 0     | 67.2    | 53    | 50  | 45  | 4  | 15 | 63  | 100 | 10 | .226 |
| Minor League Totals | 16-11 | 3.54 | 73 | 69 | 0-0    | 0     | 272.1   | 192   | 136 | 107 | 11 | 34 | 175 | 352 | 37 | .199 |

#### **CRAWFORD, Brooks RIGHT-HANDED PITCHER**

Born: August 19, 1996 in Athens, GA
High School: Oconee County (GA) HS
College: Clemson University
How Obtained: Giants 29th-round selection in the 2019 First-Year Player Draft

First Pro Year: 2019 Signing Scout(s): Tim Osbourne

#### **CAREER NOTES**

**2021:** Went 6-1 with a 1.96 ERA over 32 appearances with San Jose...his six wins were tied for third-most on the team while his four saves were tied for second-most...**College:** Had an 8-2 record and a 3.24 ERA in 16 starts as a junior in 2018...co-led the ACC with six wins and led the Tigers in wins (eight) and innings pitched (80.2)...Clemson went 14-2 in his 16 starts...as a sophomore (2017), had a 4-0 record with a team-leading 1.23 ERA over 17 relief appearances before missing the second half of the season due to an injury...had a 3-0 record, a save and a 3.66 ERA in 26 appearances (two starts) as a freshman in 2016...**High School:** Awarded the Athens Banner-Herald Player-of-the-Year as a senior... received All-Region honors as a sophomore, junior and senior...won the team's best pitcher award as a sophomore and senior and team's best hitter as a junior and senior.

| YR CLUB             | W-L | ERA  | G  | GS | CG-SHO | SV  | IP       | Н     | R  | ER | HR | HB | BB | S0 | WP | AVG. |
|---------------------|-----|------|----|----|--------|-----|----------|-------|----|----|----|----|----|----|----|------|
| 2019 AZL Giants BlR | 0-1 | 6.14 | 12 | 0  | 0-0    | 3   | 14.2     | 12    | 14 | 10 | 1  | 1  | 7  | 0  | 14 | .226 |
| 2020                |     |      |    |    | -      | DNF | P: No Se | eason | -  |    |    |    |    |    |    |      |
| 2021 San Jose-A     | 6-1 | 1.96 | 32 | 0  | 0-0    | 4   | 46.0     | 38    | 12 | 10 | 2  | 4  | 7  | 57 | 4  | .221 |
| Minor League Totals | 6-2 | 2.97 | 44 | 0  | 0-0    | 7   | 60.2     | 50    | 26 | 20 | 3  | 5  | 14 | 71 | 5  | .222 |

#### **CRUZ, Jose RIGHT-HANDED PITCHER**

**Born:** May 18, 2000 in Santo Domingo, DR **How Obtained:** Signed by the Giants as a non-drafted free agent on July 2, 2017

First Pro Year: 2018 Signing Scout(s): Gabriel Elias

CAREER NOTES

2018: Led the DSL Giants in saves with five.

| YR   | CLUB             | W-L | ERA  | G  | GS | CG-SHO | sv    | IP       | Н     | R  | ER | HR | НВ | ВВ | S0  | WP | AVG. |
|------|------------------|-----|------|----|----|--------|-------|----------|-------|----|----|----|----|----|-----|----|------|
| 2018 | B DSL Giants-R   | 2-2 | 4.88 | 20 | 0  | 0-0    | 5     | 31.1     | 27    | 21 | 17 | 4  | 3  | 15 | 31  | 5  | .229 |
| 2019 | AZL Giants BlR   | 2-3 | 4.50 | 14 | 3  | 0-0    | 1     | 46.0     | 41    | 25 | 23 | 1  | 6  | 29 | 45  | 10 | .237 |
| 2020 | )                |     |      |    |    |        | - DNI | P: No Se | eason | -  |    |    |    |    |     |    |      |
| 202  | ACL Giants BlR   | 3-1 | 4.44 | 19 | 0  | 0-0    | 5     | 24.1     | 24    | 16 | 12 | 0  | 2  | 9  | 42  | 4  | .258 |
| Min  | or League Totals | 7-6 | 4.60 | 53 | 3  | 0-0    | 11    | 101.2    | 92    | 62 | 52 | 5  | 11 | 53 | 118 | 19 | .240 |

SFGIANTS.COM

HT: 6-3

WT: 215

WT: 205

HT: 6-0

B/T: Right/Right

B/T: Left/Left

#### DABOVICH, R.J. RIGHT-HANDED PITCHER

Born: January 11, 1999 in Pueblo, CO

High School: Pueblo West (CO) HS College: Arizona State University (AZ)/Central Arizona (AZ)

How Obtained: Giants fourth-round selection in the 2020 First-Year Player Draft

First Pro Year: 2020 Signing Scout(s): Chuck Hensley Jr.

#### **CAREER NOTES**

2021: Struck out 62 hitters over 32.1 innings in 31 appearances between High-A Eugene and Double-A Richmond... his 17.3 SO/9 average ranked second in among all MiLB pitchers (min. 30g)...was selected to play in the Arizona Fall League and went 1-0 with a 1.69 ERA (2er, 10.2ip) in nine relief appearances for the Scottsdale Scorpions...struck out 15 hitters and allowed a combined four hits (.114 opposing avg.)...College: Posted a 0.77 ERA (1er, 11.2ip) with 17 strikeouts and four saves over nine games before the 2020 season was canceled...in 2019, he posted a 7-1 record with a 4.75 ERA (28er, 53.0ip) in 16 games (nine starts)... was teammates with Giants' 2019 first round pick, Hunter Bishop, while at Arizona State... played one season at Central Arizona College in 2018 and went 9-3 with a 1.81 ERA...High School: Was ranked as the No. 9 overall player in the state of Colorado and the No. 5 right-handed pitcher in the state coming out of high school.

| YR   | CLUB            | W-L   | ERA  | G  | GS | CG-SHO | S۷  | IP      | Н     | R  | ER | HR | НВ | ВВ | S0 | WP | AVG. |
|------|-----------------|-------|------|----|----|--------|-----|---------|-------|----|----|----|----|----|----|----|------|
| 2020 |                 |       |      |    |    | -      | DNF | : No Se | eason | -  |    |    |    |    |    |    |      |
| 2021 | Eugene-A        | 0-0   | 1.42 | 11 | 0  | 0-0    | 4   | 12.2    | 2     | 2  | 2  | 2  | 0  | 6  | 28 | 0  | .050 |
|      | Richmond-AA     | 1 - 1 | 3.66 | 20 | 0  | 0-0    | 6   | 19.2    | 13    | 9  | 8  | 1  | 1  | 7  | 34 | 2  | .178 |
| Mino | r League Totals | 1-1   | 2.78 | 31 | 0  | 0-0    | 10  | 32.1    | 15    | 11 | 10 | 3  | 1  | 13 | 62 | 2  | .133 |

## **DAHLBERG, Jake LEFT-HANDED PITCHER**

Born: December 1, 1993 in Vancouver, WA

How Obtained: Signed by the Giants to a minor league contract on July 24, 2021

High School: College: University of Illinois at Chicago

First Pro Year: 2017 Signing Scout(s): --

#### **CAREER NOTES**

2021: Started the 2021 season with the Chicago Dogs Independent Baseball Club...made nine starts and six relief appearances while posting a 3.05 ERA and a 0.98 WHIP...his 76 strikeouts led all American Association pitchers, and his 3.05 ERA ranked third in the league...was also named High-A West Pitcher of the Week with Eugene for the week of August 8-14...earned the win on August 7 vs. Tri-City after throwing 6.0-scoreless innings with two hits and nine strikeouts...College: Selected by St. Louis in the 21st round (634th overall) of the 2017 First-Year Player Draft.

| YR CLUB              | W-L   | ERA  | G  | GS | CG-SHO | S۷ | IP    | Н   | R   | ER  | HR | НВ | ВВ | S0  | WP | AVG. |
|----------------------|-------|------|----|----|--------|----|-------|-----|-----|-----|----|----|----|-----|----|------|
| 2017 Johnson City-R  | 2-0   | 4.96 | 19 | 0  | 0-0    | 0  | 32.2  | 34  | 21  | 18  | 4  | 0  | 10 | 32  | 3  | .256 |
| 2018 State College-A | 1-2   | 2.15 | 9  | 8  | 0-0    | 0  | 50.1  | 45  | 13  | 12  | 1  | 0  | 10 | 44  | 1  | .245 |
| Peoria-A             | 4-3   | 2.87 | 7  | 7  | 1-1    | 0  | 47.0  | 48  | 16  | 15  | 1  | 0  | 9  | 33  | 2  | .270 |
| 2019 Chicago-Ind     | 9-6   | 4.49 | 19 | 18 | 1-0    | 0  | 110.1 | 109 | 66  | 55  | 7  | 1  | 31 | 100 | 4  |      |
| 2020 Chicago-Ind     | 4-4   | 5.52 | 13 | 11 | 0-0    | 0  | 58.2  | 85  | 41  | 36  | 12 | 3  | 16 | 45  | 2  |      |
| 2021 Chicago-Ind     | 6-2   | 3.05 | 15 | 9  | 1-1    | 0  | 62.0  | 50  | 24  | 21  | 4  | 3  | 11 | 76  | 3  |      |
| Eugene-A             | 2-5   | 6.60 | 10 | 10 | 0-0    | 0  | 46.1  | 60  | 37  | 34  | 8  | 2  | 9  | 61  | 1  | .308 |
| Sacramento-AA        | A 1-0 | 0.00 | 2  | 1  | 0-0    | 0  | 9.0   | 2   | 0   | 0   | 0  | 1  | 0  | 10  | 0  | .069 |
| Minor League Totals  | 10-10 | 3.84 | 47 | 26 | 1-1    | 0  | 185.1 | 189 | 87  | 79  | 14 | 3  | 38 | 180 | 7  | .263 |
| Independent League   | 19-12 | 4.36 | 47 | 38 | 2-1    | 0  | 231.0 | 244 | 131 | 112 | 23 | 7  | 58 | 221 | 9  |      |

## **DEAN, Austin OUTFIELDER**

HT: 6-0 WT: 215 B/T: Right/Right

#### **MAJOR LEAGUE INVITE**

#### **DE JESUS, Enmanuel** LEFT-HANDED PITCHER HT: 6-3 WT: 190 B/T: Left/Left

## MAJOR LEAGUE INVITE

#### **DE JESUS, Larry OUTFIELDER HT:** 6-1 WT: 160 B/T: Right/Right

Born: October 19, 2002 in Partido, DR

How Obtained: Signed by the Giants as a non-drafted free agent on July 20, 2019

First Pro Year: 2020 Signing Scout(s): Luis Polonia Jr.

| YR   | CLUB | W-L | ERA | G | GS | CG-SHO | sv   | IP      | Н    | R | ER | HR | НВ | ВВ | S0 | WP | AVG. |  |
|------|------|-----|-----|---|----|--------|------|---------|------|---|----|----|----|----|----|----|------|--|
| 2020 | )    |     |     |   |    |        | ם אם | · NIo C | 2200 | _ |    |    |    |    |    |    |      |  |

2020 DNP: No Season 2021 - DNP: Injured - **DE LA CRUZ, Lisander RIGHT-HANDED PITCHER** 

HT: 6-2 WT: 185 B/T: Right/Right

Born: August 16, 2001 in La Victoria, DR

How Obtained: Signed by the Giants as a non-drafted free agent on July 2, 2019

First Pro Year: 2020 Signing Scout(s): Gabriel Elias

YR CLUB W-L ERA G GS CG-SHO SV ΙP н ER HR BB S0 WP AVG. HB 2020 - DNP: No Season 2021 ACL Giants Bl.-R 2-1 6.07 15 n 292 37 20 20 37 13 296 Minor League Totals 2-1 6.07 15 0-0 29.2 37 26 20 2 3 20 37 13 .296

DE LA ROSA, Moises RIGHT-HANDED PITCHER HT: 6-2 WT: 190 B/T: Right/Right

Born: November 29, 2004 in San Pedro de Macorís, DR

**How Obtained:** Signed by the Giants as a non-drafted free agent on January 15, 2022 **First Pro Year:** Signed for 2022 **Signing Scout(s):** Gabriel Elias

**DELAPLANE, Sam RIGHT-HANDED PITCHER HT:** 5-11 **WT:** 175 **B/T:** Right/Right

**MAJOR LEAGUE INVITE** 

**DUARTE, Pavel LEFT-HANDED PITCHER**HT: 6-1 WT: 164 B/T: Left/Left

Born: October 29, 2003 in Sanchez, DR

**How Obtained:** Signed by the Giants as a non-drafted free agent on January 15, 2021 **First Pro Year:** 2021 **Signing Scout(s):** Luis Polonia Jr.

CLUB W-L ERA G GS CG-SHO SV ID P FR HP HR RR SO WP AVG. 2021 DSL Giants Or.-R 0-0 19.1 4.66 10 17 14 10 3 6 19 224

DUES, Damon INFIELDER

HT: 6-0 WT: 180 B/T: Left/Right

Born: June 21, 1998 in Dayton, OH

High School: Vandalia-Butler (OH) HS

College: Wright State University
How Obtained: Signed by the Giants as a non-drafted free agent on August 8, 2021
First Pro Year: 2021

Signing Scout(s): Todd Coryell

**CAREER NOTES** 

**College:** Started all 48 games for Wright State in 2021 an hit .335 with eight 2Bs, three 3Bs and four home runs...was named Second Team All-Horizon League and Horizon League Academic Honor Roll...also named to NCAA Division I East All-Region Second Team and the Horizon League Tournament MVP.

AVG G AB R Н 2B 3B HR RBI SH SF HP BB-I SO SB-CS SLG OBP OPS 2021 ACL Giants Or.-R .256 28 15 20 3 0 11 Λ 2 4 14-0 22 2-3 .321

DULA. Hunter RIGHT-HANDED PITCHER HT: 6-1 WT: 195 B/T: Left/Right

Born: March 8, 1999 in Troutman, NC

High School: South Iredell (NC) HS

College: Wingate University

How Obtained: Giants 18th-round selection in the 2021 First-Year Player Draft

First Pro Year: 2021

Signing Scout(s): Paul Faulk

**CAREER NOTES** 

College: Went 7-2 with a 3.38 ERA while striking out 68 batters in 64.0 innings through 12 appearances (11 starts) for

Wingate as a senior.

 YR
 CLUB
 W-L
 ERA
 G
 GS
 CG-SHO
 SV
 IP
 H
 R
 ER
 HR
 HB
 BB
 SO
 WP
 AVG.

 2021
 ACL Giants BL-R
 0-1
 1.80
 10
 0
 0-0
 1
 10.0
 6
 2
 2
 0
 1
 4
 17
 1
 .171

DUPERE, Jared OUTFIELDER HT: 5-11 WT: 200 B/T: Left/Right

Born: January 23, 1999 in Amesbury, MA

High School: Amesbury / Governor's Academy (MA) HS College: Northeastern University

How Obtained: Giants 13th-round selection in the 2021 First-Year Player Draft

First Pro Year: 2021 Signing Scout(s): Ray Callari

**CAREER NOTES** 

College: Named 2021 CAA Player of the Year at Northwestern, batting .343 with 60 runs scored, 21 home runs and 50 RBI in 48 games... his 21 homers broke the single-season school record and ranked fourth overall in the country.

CLUB R н 2B 3B HR RBI SH SF HP BB-I SO SB-CS SLG OBP OPS E 2021 ACL Giants BL-R .263 29 95 21 25 6 2 15 Λ Λ Λ 12-N 36 5-0 411 .346 757

SFGIANTS.COM

**HT:** 6-0

WT: 210

B/T: Right/Right

**DURÁN, Alessandro CATCHER** HT: 5-11 WT: 180 B/T: Switch/Right

Born: October 29, 2003 in Valera, VZ

How Obtained: Signed by the Giants as a non-drafted free agent on January 15, 2022

First Pro Year: Signed for 2022 Signing Scout(s): Ciro Villalobos Jr.

**EMERY, Robert CATCHER** 

Born: October 22, 1996 in San Francisco, CA

High School: St. Ignatius (CA) HS College: Dartmouth / University of San Francisco

How Obtained: Signed by the Giants as a non-drafted free agent on June 24, 2020 First Pro Year: 2020 Signing Scout(s): Keith Snider

**CAREER NOTES** 

2021: Missed a portion of the season with a right fifth Metacarpal fracture... High School: Was a three-year letterman and two-time captain at St. Ignatius College Prep for coach Matthew Stecher... College: Spent his first year of eligibility at Dartmouth before returning to the Bay Area to attend USF...was a two-time Buster Posey Watch List honoree (2019 and 2020) at USF while finishing his Dons career with a .310 average in 96 games (77 starts) ...hit .381 with four doubles, two home runs, and a .991 OPS in 17 games played during a shortened 2020 campaign...named second-team All-WCC after hitting .320, including a .479 slugging percentage and a .865 OPS, as a junior on the Hilltop.

| YR CLUB             | AVG  | G  | AB | R  | Н  | 2B | 3B  | HR    | RBI   | SH   | SF  | HP | BB-I | S0 | SB-CS | SLG  | OBP  | OPS   | Ε |
|---------------------|------|----|----|----|----|----|-----|-------|-------|------|-----|----|------|----|-------|------|------|-------|---|
| 2020                |      |    |    |    |    |    | - D | NP: I | No Se | asor | า - |    |      |    |       |      |      |       |   |
| 2021 San Jose-A     | .294 | 5  | 17 | 2  | 5  | 1  | 0   | 2     | 2     | 0    | 0   | 0  | 2-0  | 2  | 0-1   | .706 | .368 | 1.074 | 0 |
| Eugene-A            | .333 | 23 | 72 | 10 | 24 | 3  | 0   | 2     | 11    | 0    | 0   | 4  | 8-0  | 16 | 0-0   | .458 | .429 | .887  | 4 |
| Minor League Totals | .326 | 28 | 89 | 12 | 29 | 4  | 0   | 4     | 13    | 0    | 0   | 4  | 10-0 | 18 | 0-1   | .506 | .417 | .923  | 4 |

#### **ESPINAL, Raynel RIGHT-HANDED PITCHER** HT: 6-3 WT: 215 B/T: Right/Right

#### **MAJOR LEAGUE INVITE**

## ESPINOZA, Daniel LEFT-HANDED PITCHER

B/T: Left/Left

HT: 6-0

WT: 168

Born: November 25, 2003 in Maracay, VZ

How Obtained: Signed by the Giants as a non-drafted free agent on January 15, 2021 First Pro Year: 2021 Signing Scout(s): Robert Moron

CLUB W-L ERA G GS CG-SHO SV ΙP н R FR HR НВ BB S0 WP AVG. 2021 DSL Giants Bl.-R 0-0 15.19 0-0 5.1 17 273 6

#### ESTRADA, Ricardo LEFT-HANDED PITCHER

**HT:** 6-0 WT: 170 B/T: Left/Left

Born: June 25, 2002 in Chihuahua, MX

How Obtained: Signed by the Giants as a non-drafted free agent on January 15, 2021

First Pro Year: 2021 Signing Scout(s): Craig Weissmann

CLUB W-L ERA ΙP WP GS CG-SHO SV н ER HR BB S<sub>0</sub> AVG. 2021 DSL Giants Bl.-R 1-5 3.05 10 10 0-0 38.1 30 21 13 23 38 216

#### ESTRELLA, Fernando RIGHT-HANDED PITCHER HT: 6-2 WT: 145 B/T: Right/Right

Born: May 30, 2003 in Monte Cristi, DR

How Obtained: Signed by the Giants as a non-drafted free agent on September 30, 2021 Signing Scout(s): Gabriel Elias First Pro Year: Signed for 2022

#### **ESTRELLA, Mauricio RIGHT-HANDED PITCHER** HT: 6-2 WT: 180 B/T: Right/Right

Born: April 15, 2004 in Las Terrenas, DR

How Obtained: Signed by the Giants as a non-drafted free agent on January 15, 2022 First Pro Year: Signed for 2022 Signing Scout(s): Abner Abreu

283

### FEHMEL, Bryce RIGHT-HANDED PITCHER

**HT:** 6-2 **WT:** 205

B/T: Right/Right

Born: December 16, 1996 in Agoura Hills, CA

**High School:** Agoura Hills (CA) HS **College:** Oregon State University

How Obtained: Giants 21st-round selection in the 2019 First-Year Player Draft

First Pro Year: 2019 Signing Scout(s): Larry Casian

**CAREER NOTES** 

**2021:** Underwent elbow surgery and missed the entire season...**College:** Made 16 starts and went 7-3 with a 3.53 ERA in 99.1 innings with 71 strikeouts as a senior...in his junior year (2018), went 10-1 with a 3.19 ERA in 20 games, all starts, with 64 strikeouts in 113 innings....earned All-Pac-12 First Team honors as a junior and All-Pac-12 Honorable Mention as a freshman and senior.

| YR   | CLUB            | W-L | ERA  | G | GS | CG-SHO | S۷  | IP       | Н     | R | ER | HR | НВ | ВВ | S0 | WP | AVG. |
|------|-----------------|-----|------|---|----|--------|-----|----------|-------|---|----|----|----|----|----|----|------|
| 2019 | AZL Giants BlR  | 0-1 | 1.29 | 7 | 7  | 0-0    | 0   | 14.0     | 11    | 4 | 2  | 0  | 0  | 0  | 13 | 1  | .200 |
|      | Salem Keizer-A  | 0-0 | 9.00 | 1 | 0  | 0-0    | 0   | 2.0      | 4     | 2 | 2  | 1  | 0  | 1  | 2  | 0  | .400 |
| 2020 |                 |     |      |   |    | -      | DNF | P: No Se | eason | - |    |    |    |    |    |    |      |
| 2021 |                 |     |      |   |    |        | - D | NP: Inju | ury - |   |    |    |    |    |    |    |      |
| Mino | r League Totals | 0-1 | 2.25 | 8 | 7  | 0-0    | 0   | 16.0     | 15    | 6 | 4  | 1  | 0  | 1  | 15 | 1  | .231 |

#### FELIZ, Ankeily RIGHT-HANDED PITCHER

**Born:** June 27, 2003 in Sabana Grande de Boya, DR **How Obtained:** Signed by the Giants as a non-drafted free agent on July 20, 2021

First Pro Year: Signed for 2022 Signing Scout(s): Gabriel Elias

#### FENTER, Gray OUTFIELDER

HT: 6-3 WT: 210

**HT:** 6-1

WT: 185

B/T: Left /Right

B/T: Right/Right

#### **MAJOR LEAGUE INVITE**

#### FERRER, Brayan CATCHER

**HT:** 6-0 **WT:** 170 **B/T:** Switch/Right

Born: December 26, 2003 in Maturin, VZ

**How Obtained:** Signed by the Giants as a non-drafted free agent on January 15, 2021 **First Pro Year:** 2021 **Signing Scout(s):** Juan Marquez

 YR
 CLUB
 AVG
 G
 AB
 R
 H
 2B
 3B
 HR
 RBI
 SH
 SF
 HP
 BB-I
 SO
 SB-CS
 SLG
 OBP
 OPS
 E

 2021
 DSL Giants BL-R.231
 25
 78
 9
 18
 6
 0
 0
 18
 0
 2
 2
 6-0
 18
 0-0
 .308
 .295
 .603
 2

## FITZGERALD, Tyler INFIELDER

**HT:** 6-3 **WT:** 205 **B/T:** Right/Right

Born: September 15, 1997 in Springfield, IL

High School: Rochester (IL) HS College: University of Louisville

How Obtained: Giants fourth-round selection in 2019 First-Year Player Draft

First Pro Year: 2019 Signing Scout(s): Todd Coryell

#### CAREER NOTES

**2021:** Named the Giants' MiLB.com Organization All-Star as a second-baseman with Eugene...also received High-A West Offensive Player of the Week honors for June 27 after going 9-for-21 (.429) with two 2Bs, three HRs and five RBI in six games vs. Vancouver between June 22-27...led the Emeralds in doubles (28) and RBI (65) and was second in homers (19)...his 28 doubles were tied for third-most in all High-A...**College:** Named to the 2019 All-Louisville Regional Team and the 2019 All-ACC Third Team...led Louisville in hits (84), RBI (65), and total bases (129) while hitting .315...was teammates with Giants' second-round pick Logan Wyatt...**High School:** Was selected by Boston in the 30th round of the 2016 draft but did not sign and attended Louisville...was the Gatorade Illinois Player of the Year in 2016 after hitting .500 with 15 doubles, nine homers, 42 stolen bases, 31 RBI and 34 walks during his senior season...**Personal:** His father, Mike, appeared in 13 games for the Cardinals in 1988 and played a total of seven seasons professionally as an infielder after being a first-round pick (20th overall) by St. Louis in the 1984 June draft (secondary phase)...his older brother, also Mike, was a 27th round pick by the Padres in the 2014 draft and played one season in the Padres organization.

| YR  | CLUB             | AVG  | G   | AB  | R   | Н   | 2B | 3B  | HR  | RBI   | SH   | SF  | HP | BB-I | S0  | SB-CS | SLG  | OBP  | OPS  | Е  |
|-----|------------------|------|-----|-----|-----|-----|----|-----|-----|-------|------|-----|----|------|-----|-------|------|------|------|----|
| 201 | 9 AZL Giants BlR | .273 | 3   | 11  | 2   | 3   | 1  | 0   | 1   | 5     | 0    | 1   | 0  | 1-0  | 0   | 0-0   | .636 | .308 | .944 | 1  |
|     | Salem-Keizer-A   | .284 | 26  | 102 | 20  | 29  | 11 | 2   | 0   | 16    | 0    | 0   | 1  | 15-0 | 24  | 2-1   | .431 | .381 | .813 | 8  |
|     | Augusta-A        | .264 | 19  | 72  | 11  | 19  | 3  | 0   | 0   | 9     | 2    | 1   | 0  | 8-0  | 17  | 4-0   | .306 | .333 | .639 | 2  |
| 202 | 0                |      |     |     |     |     |    | - D | NP: | No Se | asoı | n - |    |      |     |       |      |      |      |    |
| 202 | 1 Eugene-A       | .262 | 103 | 382 | 71  | 100 | 28 | 2   | 19  | 65    | 2    | 1   | 9  | 38-0 | 139 | 12-4  | .495 | .342 | .837 | 10 |
| Min | or League Totals | .266 | 151 | 567 | 104 | 151 | 43 | 4   | 20  | 95    | 4    | 3   | 10 | 62-0 | 180 | 18-5  | .462 | .347 | .809 | 21 |

FLORES, Junior J. RIGHT-HANDED PITCHER HT: 6-1 WT: 170 B/T: Right/Right

Born: February 13, 2002 in Valle de la Pascua, VZ

How Obtained: Signed by the Giants as a free agent in August 28, 2020

First Pro Year: 2021 Signing Scout(s): Robert Moron

YR CLUB CG-SHO SV ΙP н вв S0 WP AVG. W-L ERA G GS R ER HB HR 2021 DSL Giants Or.-R 2-1 3.50 Λ 18.0 10 17 25 .154

**HT:** 6-0

HT: 5-11

HT: 6-1

HT: 6-2

WT: 175

WT: 185

WT: 162

WT: 165

B/T: Right/Right

B/T: Right/Left

B/T: Right/Right

B/T: Right/Right

## FLORES, Ronaldo CATCHER

Born: May 17, 2002 in Maracay, VZ

How Obtained: Signed by the Giants as a non-drafted free agent on August 13, 2018

First Pro Year: 2019 Signing Scout(s): Edgar Fernandez

CLUB 2B 3B HR RBI SH SF HP BB-I AVG G AB R н SO SB-CS SLG OBP OPS 2019 DSL Giants-R .325 51 191 34 35 0 9-0 29 1-1 .408 .370 .778 62 2020 DNP: No Season 2021 ACL Giants Bl.-R .280 38 118 13 33 7 1 0 12 0 2 3 5-0 28 0-0 .356 .320 .676 4 San Jose-A .000 3 0 0 0 0 0 0 0 0 0 0-0 1 0-0 .000 000 .000 0 Minor League Totals .304 90 312 47 95 14 1 3 47 0 10 14-0 58 1-1 .385 .348 .733 15 6

## FORNER, Tyler W. OUTFIELDER

Born: October 18, 2001 in Vancouver, WA

High School: Camas HS (WA)

**How Obtained:** Signed by the Giants as a non-drafted free agent on June 19, 2020 **First Pro Year:** 2020 **Signing Scout(s):** Larry Casian

#### **CAREER NOTES**

**High School:** Was a two-sport athlete at Camas High School in Camas, WA, located just north of Portland, OR...as a baseball player, he earned first-team all-4A Greater St. Helen's League honors as an outfielder and all-state accolades as a linebacker in 2019...helped lead the Camas football team to a state championship in football in 2019.

| YR   | CLUB            | AVG  | G  | AB | R | Н  | 2B | 3B  | HR    | RBI   | SH   | SF | HP | BB-I | S0 | SB-CS | SLG  | OBP  | OPS  | Е |
|------|-----------------|------|----|----|---|----|----|-----|-------|-------|------|----|----|------|----|-------|------|------|------|---|
| 2020 |                 |      |    |    |   |    |    | - D | NP: I | No Se | asor | ۱- |    |      |    |       |      |      |      |   |
| 2021 | ACL Giants BlF  | .211 | 36 | 71 | 5 | 15 | 3  | 1   | 0     | 9     | 1    | 3  | 1  | 9-0  | 28 | 0-1   | .282 | .298 | .580 | 2 |
|      |                 |      |    |    |   |    |    |     |       |       |      |    |    |      |    |       |      |      |      |   |
| Mino | r League Totals | .211 | 36 | 71 | 5 | 15 | 3  | 1   | 0     | 9     | 1    | 3  | 1  | 9-0  | 28 | 0-1   | .282 | .298 | .580 | 2 |

## FRANCISCO, Javier A. INFIELDER

Born: November 11, 2002 in Santo Domingo, DR

**How Obtained:** Signed by the Giants as a non-drafted free agent in March 16, 2020 **First Pro Year:** 2020 **Signing Scout(s):** Abner Abreu

(R CLUB AVG G AB R H 2B 3B HR RBI SH SF HP BB-I SO SB-CS S

| YK   | CLUB            | AVG    | G  | AB | ĸ  | н  | ZB | 38  | нк  | KBI   | эн   | >r | HP | BB-I | 50 | 2B-C2 | SLU  | UBP  | UPS  | E |
|------|-----------------|--------|----|----|----|----|----|-----|-----|-------|------|----|----|------|----|-------|------|------|------|---|
| 2020 | )               |        |    |    |    |    |    | - [ | NP: | No Se | easo | n- |    |      |    |       |      |      |      |   |
| 2021 | DSL Giants BlF  | 188. 5 | 32 | 85 | 11 | 16 | 3  | 2   | 2   | 15    | 0    | 2  | 6  | 13-0 | 18 | 1-0   | .341 | .330 | .671 | 4 |
| Mino | r League Totals | .188   | 32 | 85 | 11 | 16 | 3  | 2   | 2   | 15    | 0    | 2  | 6  | 13-0 | 18 | 1-0   | .341 | .330 | .671 | 4 |
|      |                 |        |    |    |    |    |    |     |     |       |      |    |    |      |    |       |      |      |      |   |

## FRANCO, Marlon RIGHT-HANDED PITCHER

**Born:** September 18, 2002 in Cumanacoa, VZ **How Obtained:** Signed by the Giants as a non-drafted free agent on November 13, 2019

First Pro Year: 2020 Signing Scout(s): Robert Moron

| YR CLUB             | W-L | ERA  | G  | GS | CG-SHO | SV  | IP      | Н     | R  | ER | HR | HB | BB | S0 | WP | AVG. |
|---------------------|-----|------|----|----|--------|-----|---------|-------|----|----|----|----|----|----|----|------|
| 2020                |     |      |    |    | -      | DNF | : No Se | eason | -  |    |    |    |    |    |    |      |
| 2021 DSL Giants OrR | 2-1 | 5.52 | 12 | 0  | 0-0    | 0   | 14.2    | 15    | 13 | 9  | 3  | 2  | 7  | 17 | 2  | .259 |
| Minor League Totals | 2-1 | 5.52 | 12 | 0  | 0-0    | 0   | 14.2    | 15    | 13 | 9  | 3  | 2  | 7  | 17 | 2  | .259 |

HT: 6-3

WT: 200

HT: 5-11 WT: 205

**HT:** 5-11 **WT:** 155

**WT:** 215

HT: 6-5

B/T: Left/Left

B/T: Right/Right

B/T: Right/Right

B/T: Right/Right

#### FRECHETTE, Garrett INFIELDER

**Born:** December 31, 2000 in Vista, CA **High School:** Orange Lutheran (CA) HS

How Obtained: Giants fifth-round selection in the 2019 First-Year Player Draft

First Pro Year: 2019 Signing Scout(s): Brad Cameron

#### **CAREER NOTES**

2021: Hit .331 with the ACL Giants Orange, second-best among all Arizona Complex League hitters...his 13 doubles were tied for fifth-most.

| YR CLUB       | AVG         | G   | AB  | R  | Н   | 2B | 3B  | HR  | RBI   | SH   | SF  | HP | BB-I | S0  | SB-CS | SLG  | OBP  | OPS  | Е  |
|---------------|-------------|-----|-----|----|-----|----|-----|-----|-------|------|-----|----|------|-----|-------|------|------|------|----|
| 2019 AZL Gian | ts BlR .290 | 39  | 145 | 23 | 42  | 7  | 2   | 0   | 20    | 0    | 2   | 7  | 11-0 | 35  | 1-0   | .366 | .364 | .729 | 6  |
| 2020          |             |     |     |    |     |    | - D | NP: | No Se | asoı | ٦ - |    |      |     |       |      |      |      |    |
| 2021 ACL Gian | ts OrR .331 | 50  | 169 | 20 | 56  | 13 | 1   | 1   | 28    | 0    | 2   | 4  | 13-0 | 52  | 2-0   | .438 | .388 | .826 | 7  |
| San Jose      | -A .219     | 31  | 114 | 12 | 25  | 3  | 1   | 1   | 12    | 0    | 1   | 1  | 7-0  | 39  | 1-0   | .289 | .268 | .557 | 5  |
| Minor League  | Totals .287 | 120 | 428 | 55 | 123 | 23 | 4   | 2   | 60    | 0    | 5   | 12 | 31-0 | 126 | 4-0   | .374 | .349 | .723 | 18 |

### FREED, Harrison OUTFIELDER

Born: May 13, 1998 in Carmel, IN

**High School:** Westfield (IN) HS **College:** Butler University

How Obtained: Giants 13th-round selection in the 2019 First-Year Player Draft

First Pro Year: 2019 Signing Scout(s): Kevin Christman

#### CAREER NOTES

College: Named First Team All-Big East and set a school record in hits in a single-season (82) and total bases (149)... led the Big East in RBI (73), slugging (.683), home runs (17), total bases (149) and hits (82)...ranked 10th in the NCAA in RBI, 25th in slugging and 28th in home runs...led the Bulldogs in batting average (.376).

| YR CLUB             | AVG    | G   | AB  | R  | Н   | 2B | 3B  | HR  | RBI   | SH   | SF  | HP | BB-I | S0  | SB-CS | SLG  | OBP  | OPS   | Е |
|---------------------|--------|-----|-----|----|-----|----|-----|-----|-------|------|-----|----|------|-----|-------|------|------|-------|---|
| 2019 AZL Giants Bl  | R .440 | 6   | 25  | 6  | 11  | 3  | 0   | 1   | 7     | 0    | 1   | 1  | 3-0  | 4   | 1-0   | .680 | .500 | 1.180 | 1 |
| Salem-Keizer-A      | 4 .236 | 42  | 165 | 22 | 39  | 12 | 0   | 6   | 19    | 0    | 0   | 2  | 12-0 | 53  | 1-0   | .418 | .296 | .714  | 2 |
| 2020                |        |     |     |    |     |    | - D | NP: | No Se | asoı | n - |    |      |     |       |      |      |       |   |
| 2021 San Jose-A     | .233   | 70  | 236 | 27 | 55  | 8  | 0   | 8   | 38    | 0    | 0   | 11 | 20-1 | 78  | 2-1   | .369 | .322 | .691  | 4 |
| Minor League Totals | .246   | 118 | 426 | 55 | 105 | 23 | 0   | 15  | 64    | 0    | 1   | 14 | 35-1 | 135 | 4-1   | .406 | .324 | .730  | 7 |

#### FRIAS, Luis OUTFIELDER

Born: August 7, 2004 in Santo Domingo Norte, DR

How Obtained: Signed by the Giants as non-drafted free agent on July 27, 2021

First Pro Year: Signed for 2022 Signing Scout(s): Gabriel Elias

#### FRISBEE, Matt RIGHT-HANDED PITCHER

Born: November 18, 1996 in Candler, NC

High School: Enka (NC) HS College: UNC Greensboro

How Obtained: Giants 15th-round selection in 2018 First-Year Player Draft

First Pro Year: 2018 Signing Scout(s): Donnie Suttles

#### **CAREER NOTES**

**2021:** Earned Northeast Pitcher of the Month honors with Richmond in May...was also named AA Northeast Pitcher of the Week for the week of May 16 after pitching 6.0 innings of no-hit baseball with six strikeouts in his May 13 start at Harrisburg...**2019:** Pitched his first career complete game on May 26 at Visalia, allowing three earned runs with 10 strikeouts...led San Jose in wins (nine), ERA (3.17), innings pitched (116.1) and strikeouts (131)... **College:** Played three seasons at UNC Greensboro...was the Southern Conference Pitcher of the Year in 2018...just the fifth pitcher in UNCG history to record over 100 strikeouts during a season...was second all-time with 116 strikeouts during the year... finished 25th in the nation in strikeouts.

| YR CLUB             | W-L    | ERA  | G  | GS | CG-SHO | S۷    | IP       | Н     | R   | ER  | HR | НВ | BB | S0  | WP | AVG. |
|---------------------|--------|------|----|----|--------|-------|----------|-------|-----|-----|----|----|----|-----|----|------|
| 2018 Salem-Keizer   | 4-1    | 2.96 | 20 | 0  | 0-0    | 0     | 27.1     | 18    | 12  | 9   | 1  | 0  | 13 | 36  | 5  | .18  |
| 2019 Augusta-A      | 0-1    | 2.81 | 4  | 2  | 0-0    | 0     | 16.0     | 11    | 5   | 5   | 3  | 1  | 6  | 23  | 2  | .196 |
| San Jose-A          | 9-8    | 3.17 | 22 | 20 | 1-0    | 0     | 116.1    | 102   | 47  | 41  | 12 | 6  | 22 | 131 | 5  | .231 |
| 2020                |        |      |    |    |        | - DNI | P: No Si | eason | -   |     |    |    |    |     |    |      |
| 2021 Richmond (AA)  | 5-4    | 3.77 | 11 | 11 | 0-0    | 0     | 59.2     | 47    | 28  | 25  | 11 | 2  | 10 | 65  | 0  | .213 |
| Sacramento (AAA     | 4) 1-6 | 7.64 | 11 | 9  | 0-0    | 0     | 53.0     | 77    | 50  | 45  | 16 | 2  | 18 | 46  | 0  | .329 |
| Minor League Totals | 19-20  | 4.13 | 68 | 42 | 1-0    | 0     | 272.1    | 255   | 142 | 125 | 43 | 11 | 69 | 301 | 12 | .243 |

## GAMBOA, Arquimedes RIGHT-HANDED PITCHER

**HT:** 6-5 **WT:** 215 **B/T:** Right/Right

**MAJOR LEAGUE INVITE** 

#### HT: 6-0 WT: 186 B/T: Right/Right

WT: 175

Born: May 10, 2002 in San Miguelito, PA

GARCIA, Jorge RIGHT-HANDED PITCHER

How Obtained: Signed by the Giants as non-drafted free agent on July 12, 2018

First Pro Year: 2019 Signing Scout(s): Rogelio Castillo

YR CLUB CG-SHO SV ΙP н R ER вв S0 WP AVG. W-L ERA G GS HR HB 2019 DSL Giants-R 4-N 3 46 13 10 0-0 52.0 57 27 20 3 3 7 41 6 273 2020 DNP: No Season 2021 ACL Giants Bl.-R 2-2 5.04 /, n-n N 25.0 22 14 1/ 6 31 /, 2/12 Minor League Totals 6-2 3.97 19 14 0-0 O 77.0 79 41 34 13 72 10 .263

# GASKINS, Najee OUTFIELDER

Born: September 7, 1997 in Vail, AZ

High School: Cienega High School (CA) College: Arizona Western CC / St. Cloud State University

How Obtained: Giants 20th-round selection in 2019 First-Year Player Draft

First Pro Year: 2019 Signing Scout(s): DJ Jauss

#### **CAREER NOTES**

2019: Led the AZL Orange with 19 stolen bases and was tied for sixth best in all Arizona League... College: As a junior, batted .360 with 12 doubles, five triples, six home runs, 28 RBI and a .571 slugging percentage.

| YR   | CLUB            | AVG    | G  | AB  | R  | Н  | 2B | 3B  | HR    | RBI   | SH   | SF  | HP | BB-I | S0 | SB-CS | SLG  | OBP  | OPS  | Е |
|------|-----------------|--------|----|-----|----|----|----|-----|-------|-------|------|-----|----|------|----|-------|------|------|------|---|
| 2019 | AZL Giants OrF  | 340    | 36 | 106 | 27 | 36 | 8  | 2   | 0     | 7     | 1    | 0   | 7  | 20   | 19 | 19-2  | .453 | .474 | .927 | 1 |
| 2020 |                 |        |    |     |    |    |    | - D | NP: I | No Se | asor | ٦ - |    |      |    |       |      |      |      |   |
| 2021 | ACL Giants BlF  | R .241 | 19 | 58  | 6  | 14 | 1  | 1   | 2     | 4     | 0    | 1   | 0  | 4-1  | 20 | 2-2   | .397 | .286 | .683 | 0 |
|      | San Jose-A      | .281   | 15 | 57  | 8  | 16 | 3  | 0   | 1     | 6     | 1    | 0   | 2  | 2-0  | 14 | 1-0   | .386 | .328 | .714 | 0 |
| Mino | r League Totals | .299   | 70 | 221 | 41 | 66 | 12 | 3   | 3     | 17    | 2    | 1   | 9  | 26-1 | 53 | 22-4  | .421 | .393 | .814 | 1 |

## **GATES, Evan RIGHT-HANDED PITCHER**

Born: January 13, 1998 in Roseville, MI

High School: Roseville (MI) HS College: North Carolina A&T How Obtained: Signed by the Giants as non-drafted free agent on July 23, 2021 First Pro Year: 2021 Signing Scout(s): Paul Faulk

ΙP YR CLUB GS CG-SHO SV Н BB S0 WP AVG. ERA 2021 ACL Giants Bl.-R 1-1 4.50 0 0 10.0 12 5 3 2 14 2 300 6 0

## **GAVIN, John LEFT-HANDED PITCHER**

College: Fullerton (CA)

HT: 6-6

HT: 6-0

**HT:** 6-0

WT: 230

**WT:** 210

B/T: Right/Left

B/T: Right/Right

B/T: Right/Right

Born: October 10, 1995 in San Francisco, CA

High School: St. Francis (CA) HS

How Obtained: Giants eighth-round selection in 2017 First-Year Player Draft

Signing Scout(s): Brad Cameron First Pro Year: 2017

### **CAREER NOTES**

2021: Missed the season after undergoing elbow surgery...2018: Tabbed as a MiLB.com Organizational All-Star...earned a spot on the Mid-Season SAL All-Star team and was named Pitcher of the Week on June 24 for his start against the Rome Braves in which he pitched 7.0 shutout innings...Personal: Was born in San Francisco and attended St. Francis High School in Mountain View...selected in the 39th round of the 2014 First-Year Player Draft by Milwaukee but did not sign and attended Fullerton.

| YR CLUB             | W-L   | ERA  | G  | GS | CG-SHO | S۷    | IP       | Н      | R   | ER | HR | НВ | BB | S0  | WP | AVG. |  |
|---------------------|-------|------|----|----|--------|-------|----------|--------|-----|----|----|----|----|-----|----|------|--|
| 2017 AZL Giants-R   | 2-1   | 0.00 | 12 | 0  | 0-0    | 1     | 16.0     | 8      | 2   | 0  | 0  | 1  | 7  | 22  | 0  | .151 |  |
| 2018 Augusta-A      | 5-5   | 2.08 | 20 | 20 | 1-1    | 0     | 95.0     | 54     | 26  | 22 | 8  | 4  | 37 | 111 | 9  | .167 |  |
| San Jose-A          | 1-2   | 5.60 | 6  | 6  | 0-0    | 0     | 27.1     | 30     | 19  | 17 | 7  | 2  | 10 | 28  | 0  | .278 |  |
| 2019 San Jose-A     | 2-8   | 5.38 | 34 | 8  | 0-0    | 1     | 82.0     | 92     | 55  | 49 | 6  | 8  | 45 | 87  | 7  | .282 |  |
| 2020                |       |      |    |    |        | - DNI | P: No Si | eason  | -   |    |    |    |    |     |    |      |  |
| 2021                |       |      |    |    |        | - D   | NP: Inju | ıred - |     |    |    |    |    |     |    |      |  |
| Minor League Totals | 10-16 | 3.59 | 72 | 34 | 1-1    | 2     | 220.1    | 184    | 102 | 88 | 21 | 15 | 99 | 248 | 16 | .227 |  |

#### GAZO, Carlos RIGHT-HANDED PITCHER

HT: 5-11 WT: 170

B/T: Right/Right

Born: November 29, 2003 in Rivas, NI

How Obtained: Signed by the Giants as non-drafted free agent on July 3, 2021

First Pro Year: Signed for 2022 Signing Scout(s): Sandy Moreno

**GENOVÉS, Ricardo CATCHER** 

**HT:** 6-2 WT: 254 B/T: Right/Right

**MAJOR LEAGUE INVITE** 

### GIGLIOTTI, Michael OUTFIELDER

HT: 6-1 WT: 180 B/T: Left/Left

Born: February 14, 1996 in Fort Lauderdale, FL

High School: Archbishop McCarthy (FL) HS College: Lipscomb (TN)

How Obtained: Selected by the Giants from Tampa in the Minor League phase of the 2021 Rule 5 Draft
First Pro Year: 2017
Signing Scout(s): Nick Hamilton (Kansas City)

#### **CAREER NOTES**

2021: Was selected from Tampa by the Giants in the Minor League phase of the 2021 Rule 5 Draft...2020: Was the PTBNL in the June 21 trade between the Rays and the Royals (Tampa traded the unrestricted rights to Rule 5 Draft selection RH Stephen Woods Jr. to Kansas City for a PTBNL)...2019: Named an Appalachian League Midseason All-Star and an MiLB.com Organization All-Star...ranked first in stolen bases(29) in the South Atlantic League at the time of his promotion (June 16) and was fourth among Royals farmhands with 36 steals overall...2017: Named a Baseball America Rookie All-Star and an Appalachian League All-Star in his pro debut...ranked among Appalachian League leaders in steals (15, third), OBP (.442, third), walks (32, third) and batting average (.329, sixth)...homered twice in his professional debut on June 22 vs. Kingsport...ranked second among Royals farmhands with a .420 OBP (min. 275 PA)...was selected by Kansas City in the fourth round of the 2017 First-Year Player Draft out of Lipscomb University... College: Named Atlantic Sun Conference Co-Defensive Player of the Year as a junior and earned his third consecutive Second Team All-Conference selection, batting .282/.447/.406 with 60 runs, 18 extra-base hits, 17 RBI, 51 walks and 31 stolen bases, which led the ASUN Conference and ranked tied for sixth in the country...2016: Named recipient of the Robert A. McNeese Award, given to the Cape Cod's top pro prospect, after he hit .310/.404/.426 with 31 runs, eight 2Bs, two HRs, 18 RBI and 11 SB for the Falmouth Commodores.

| YR CLUB             | AVG   | G   | ΑВ  | R   | Н   | 2B | 3В | HR | RBI | SH | SF | НР | BB-I  | S0  | SB-CS | SLG  | ОВР  | OPS   | Ε |
|---------------------|-------|-----|-----|-----|-----|----|----|----|-----|----|----|----|-------|-----|-------|------|------|-------|---|
| 2017 Burlington-R   | .329  | 42  | 155 | 30  | 51  | 8  | 3  | 3  | 30  | 1  | 2  | 1  | 32-0  | 21  | 15-5  | .477 | .442 | .919  | 1 |
| Lexington-A         | .302  | 22  | 86  | 14  | 26  | 5  | 1  | 1  | 8   | 2  | 1  | 3  | 8-0   | 20  | 7-5   | .419 | .378 | .797  | 0 |
| 2018 Lexington-A    | .235  | 6   | 17  | 3   | 4   | 1  | 0  | 1  | 2   | 1  | 0  | 0  | 6-0   | 5   | 1-0   | .471 | .435 | .906  | 1 |
| 2019 Lexington-A    | .309  | 59  | 236 | 42  | 73  | 19 | 1  | 1  | 23  | 5  | 3  | 8  | 27-0  | 49  | 29-7  | .411 | .394 | .805  | 0 |
| Wilmington-A        | .184  | 24  | 87  | 8   | 16  | 2  | 1  | 0  | 5   | 2  | 0  | 2  | 8-0   | 23  | 5-3   | .230 | .268 | .498  | 1 |
| AZL Royals-R        | .429  | 4   | 14  | 3   | 6   | 1  | 0  | 0  | 2   | 1  | 0  | 0  | 3-0   | 3   | 2-0   | .500 | .529 | 1.029 | 0 |
| 2021 FCL Rays-R     | .333  | 6   | 15  | 5   | 5   | 3  | 1  | 1  | 6   | 0  | 1  | 3  | 7-0   | 4   | 2-0   | .867 | .577 | 1.444 | 1 |
| Bowling Green-      | A.203 | 21  | 64  | 15  | 13  | 3  | 0  | 3  | 10  | 0  | 0  | 1  | 9-0   | 24  | 4-1   | .391 | .311 | .702  | 0 |
| Minor League Totals | .288  | 184 | 674 | 120 | 194 | 42 | 7  | 10 | 86  | 12 | 7  | 18 | 100-0 | 149 | 65-21 | .415 | .390 | .805  | 4 |

## **GLOWENKE, Jimmy INFIELDER**

**HT:** 5-11 **WT:** 186 **B/T:** Right/Right

Born: June 5, 1999 in Chicago, IL

High School: Marcus High School (TX) College: Dallas Baptist University (TX)

How Obtained: Giants fourth selection (68th overall) in 2020 First-Year Player Draft

First Pro Year: 2020 Signing Scout(s): Todd "Tiny" Thomas

### **CAREER NOTES**

**2021:** Among San Jose players, ranked second in doubles (25) and hits (92), was third in RBI (51) and tied for fourth in homers (13)...**College:** A two-time All-Missouri Valley Conference First Team Selection (2018-19)...in his sophomore year he finished the year in the top 10 in nine offensive categories in the MVC including second in doubles (16), third in hits (80) and on-base percentage (.429) and fourth in batting average (.328)...he compiled one of the most decorated freshman seasons in school history after being named a consensus Freshman All-American by five publications...was also tabbed as the Freshman of the Year and Defensive Player of the Year in the Missouri Valley Conference.

| YR CLUB             | AVG  | G  | AB  | R  | Н  | 2B | 3B  | HR    | RBI   | SH    | SF  | HP | BB-I | S0  | SB-CS | SLG  | OBP  | OPS  | Ε |
|---------------------|------|----|-----|----|----|----|-----|-------|-------|-------|-----|----|------|-----|-------|------|------|------|---|
| 2020                |      |    |     |    |    |    | - D | NP: I | No Se | easoi | า - |    |      |     |       |      |      |      |   |
| 2021 San Jose-A     | .256 | 97 | 360 | 61 | 92 | 25 | 2   | 13    | 51    | 0     | 1   | 15 | 49-1 | 100 | 3-3   | .444 | .367 | .811 | 9 |
| Minor League Totals | .256 | 97 | 360 | 61 | 92 | 25 | 2   | 13    | 51    | 0     | 1   | 15 | 49-1 | 100 | 3-3   | .444 | .367 | .811 | 9 |

### GOMEZ, Carlos RIGHT-HANDED PITCHER HT: 5-11 WT: 165 B/T: Right/Right

Born: December 24, 2004 in Cartagena, CO

**How Obtained:** Signed by the Giants as non-drafted free agent on January 15, 2022

First Pro Year: Signed for 2022 Signing Scout(s): Rogelio Castillo

B/T: Right/Right

**B/T:** Switch/Right

B/T: Right/Right

B/T: Right/Right

GOMEZ, Jesus LEFT-HANDED PITCHER HT: 6-2 WT: 180 B/T: Left/Left

Born: April 1, 2001 in Cagua, VZ

How Obtained: Signed by the Giants as a non-drafted free agent on July 2, 2017

First Pro Year: 2018 Signing Scout(s): Edgar Fernandez

**CAREER NOTES** 

**2019:** Recorded 63 strikeouts, a team-leading mark and tied for third most in the Arizona League... **2018:** Co-led the DSL Giants with five wins...struck out six batters in just 2.2 innings on June 12 and eight batters in 3.0 innings on August 23.

| YR CLUB             | W-L  | ERA  | G  | GS | CG-SHO | SV    | IP       | Н     | R  | ER | HR | HB | BB | S0  | WP | AVG. |
|---------------------|------|------|----|----|--------|-------|----------|-------|----|----|----|----|----|-----|----|------|
| 2018 DSL Giants-R   | 5-0  | 2.68 | 17 | 4  | 0-0    | 3     | 43.2     | 32    | 16 | 13 | 2  | 3  | 25 | 60  | 6  | .209 |
| 2019 AZL Giants OrR | 4-1  | 3.83 | 13 | 12 | 0-0    | 0     | 54.0     | 42    | 24 | 23 | 6  | 4  | 22 | 63  | 6  | .215 |
| 2020                |      |      |    |    | -      | - DNF | P: No Se | eason | -  |    |    |    |    |     |    |      |
| 2021 ACL Giants OrR | 1-3  | 4.24 | 12 | 1  | 0-0    | 1     | 23.1     | 20    | 11 | 11 | 2  | 0  | 11 | 34  | 0  | .244 |
| Minor League Totals | 10-4 | 3.50 | 42 | 17 | 0-0    | 4     | 121.0    | 94    | 51 | 47 | 10 | 7  | 58 | 157 | 12 | .219 |

## GONZALEZ, Cesar CATCHER

Born: May 8, 2001 in Villa de Cura, VZ

How Obtained: Signed by Giants as a non-drafted free agent on October 13, 2017

First Pro Year: 2018 Signing Scout(s): Edgar Fernandez

| YR CLUB             | AVG  | G  | AB  | R  | Н  | 2B | 3B  | HR  | RBI   | SH    | SF  | HP | BB-I | S0 | SB-CS | SLG  | OBP  | OPS   | E |
|---------------------|------|----|-----|----|----|----|-----|-----|-------|-------|-----|----|------|----|-------|------|------|-------|---|
| 2018 DSL Giants -R  | .270 | 16 | 37  | 13 | 10 | 4  | 1   | 2   | 9     | 0     | 0   | 4  | 7-0  | 15 | 0-0   | .595 | .438 | 1.033 | 2 |
| 2019 AZL Giants BlF | 200  | 17 | 60  | 4  | 12 | 2  | 0   | 0   | 7     | 0     | 0   | 0  | 4-0  | 19 | 0-0   | .233 | .250 | .483  | 1 |
| 2020                |      |    |     |    |    |    | - D | NP: | No Se | easor | n - |    |      |    |       |      |      |       |   |
| 2021 ACL Giants BlR | .227 | 7  | 22  | 1  | 5  | 3  | 0   | 0   | 3     | 0     | 0   | 0  | 0-0  | 8  | 0-0   | .364 | .227 | .591  | 0 |
| ACL Giants OrR      | .275 | 13 | 40  | 4  | 11 | 2  | 1   | 1   | 6     | 0     | 1   | 0  | 2-0  | 14 | 0-0   | .450 | .302 | .752  | 3 |
| Minor League Totals | .239 | 53 | 159 | 22 | 38 | 11 | 2   | 3   | 25    | 0     | 1   | 4  | 13-0 | 56 | 0-0   | .390 | .311 | .701  | 6 |

## **GONZALEZ, Diego CATCHER**

Born: September 22, 2003 in Cabimas, VZ

Born: June 15, 2002 in San Felipe, VZ

How Obtained: Signed by Giants as a non-drafted free agent on January 15, 2021

First Pro Year: 2021 Signing Scout(s): Jose Beyronti

| YR  | CLUB               | AVG  | G  | AB | ĸ | н  | 2B | 3B | нк | KBI | SH | SF | нР | RR-I | 50 | SB-CS | SLG  | ORP  | OPS  | E |
|-----|--------------------|------|----|----|---|----|----|----|----|-----|----|----|----|------|----|-------|------|------|------|---|
| 202 | DSL Giants Bl -R . | .270 | 17 | 37 | 5 | 10 | 4  | 0  | 0  | 8   | 0  | 0  | 0  | 1-0  | 5  | 1-1   | .378 | .289 | .667 | 1 |

## GONZALEZ, Jose G. RIGHT-HANDED PITCHER

**HT:** 6-1 **W** 

**HT:** 6-1

**HT:** 5-11 **WT:** 180

**HT:** 5-11 **WT:** 155

WT: 180

WT: 170

**How Obtained:** Signed by the Giants as a non-drafted free agent on October 6, 2020

First Pro Year: 2021 Signing Scout(s): Oscar Montero

| YR   | CLUB           | W-L | ERA  | G  | GS | CG-SHO | S۷ | IP   | н  | R  | ER | HR | HB | BB | S0 | WP | AVG. |
|------|----------------|-----|------|----|----|--------|----|------|----|----|----|----|----|----|----|----|------|
| 2021 | DSL Giants OrR | 3-2 | 5.60 | 14 | 0  | 0-0    | 1  | 17.2 | 17 | 13 | 11 | 1  | 3  | 16 | 21 | 11 | .254 |

# GONZÁLEZ, Luis INFIELDER HT: 6-4 WT: 206 B/T: Right/Right

#### **MAJOR LEAGUE INVITE**

### GONZALEZ, Moises RIGHT-HANDED PITCHER HT: 6-2 WT: 175 B/T: Right/Right

Born: October 25, 2002 in Cua, VZ

Born: April 4, 2002 in Cumaná, VZ

**How Obtained:** Signed by the Giants as a non-drafted free agent on December 10, 2021 **First Pro Year:** Signed for 2022 **Signing Scout(s):** Jonathan Arraiz

## GONZALEZ, Victor RIGHT-HANDED PITCHER

**How Obtained:** Signed by the Giants as a non-drafted free agent on July 2, 2019

First Pro Year: 2020 Signing Scout(s): Neriel Morillo

| YR   | CLUB             | W-L   | ERA   | G  | GS | CG-SHO | S۷  | IP     | Н    | R     | ER | HR | нв | ВВ | S0 | WP | AVG. |
|------|------------------|-------|-------|----|----|--------|-----|--------|------|-------|----|----|----|----|----|----|------|
| 2020 | )                |       |       |    |    |        | - [ | NP: No | Seas | son - |    |    |    |    |    |    |      |
| 2021 | DSL Giants OrB   | L 0-0 | 10.32 | 12 | 0  | 0-0    | 0   | 11.1   | 13   | 15    | 13 | 0  | 3  | 16 | 12 | 4  | .283 |
| Mino | or League Totals | 0-0   | 10.32 | 12 | 0  | 0-0    | 0   | 11.1   | 13   | 15    | 13 | 0  | 3  | 16 | 12 | 4  | .283 |

289

**GRULLON, Johnny A.** LEFT-HANDED PITCHER

HT: 6-0 WT: 170 B/T: Left/Left

Born: July 4, 2002 in Santo Domingo, DR

**How Obtained:** Signed by the Giants as a non-drafted free agent on March 2, 2020.

First Pro Year: 2020 Signing Scout(s): Gaby Elias

YR CLUB W-L ERA G GS CG-SHO SV ΙP н ER HR нв BB S0 WP AVG. 2020 - DNP: No Season -2021 DSL Giants Bl.-R 2-2 4 75 8 0 30.1 26 16 10 234 Minor League Totals 2-2 4.75 8 8 0-0 n 30.1 26 19 16 3 10 27 234

**GUDINO, Norwith RIGHT-HANDED PITCHER** 

HT: 6-2 WT: 200 B/T: Right/Right

MAJOR LEAGUE INVITE

**GUZMAN, Brian OUTFIELDER** 

**HT:** 6-1 **WT:** 192 **B/T:** Right/Right

Born: May 13, 2004 in Caracas, VZ

How Obtained: Signed by the Giants as a non-drafted free agent on January 15, 2021

First Pro Year: 2021 Signing Scout(s): Robert Moron

YR CLUB AVG G AB 2B 3B HR RBI SH SF HP BB-I SO SB-CS SLG 2021 DSI Giants Or.-R .205 39 14 6 8 Λ Λ Λ 3 Λ 0 1 6-0 18 1-0 .205 .326 .531

**GUZMAN, Jorge RIGHT-HANDED PITCHER** 

**HT:** 6-1 **WT:** 246 **B/T:** Right/Right

Born: January 28, 1996 in Las Matas de Santa Cruz, DR

How Obtained: Signed by the Giants as a non-drafted free agent on February 1, 2022

First Pro Year: 2015 Signing Scout(s): 0z Ocampo, R. Ocumanrez and F. Mojica (Houston)

**CAREER NOTES** 

2018: Ranked ninth in Florida State League in strikeouts (101) and was named a Florida State League Midseason All-Star...participated in the SiriusXM All-Star Futures Game and had one strikeout in 0.2 scoreless inning...2017: Named Baseball America Short-Season All-Star with Staten Island...was acquired by Miami with IF Starlin Castro and IF José Devers from New York-AL in exchange for OF Giancarlo Stanton on December 11...2016: Acquired by New York-AL with RHP Albert Abreu from Houston in exchange for C Brian McCann on November 17...2014: Signed by Houston as an international free agent on June 15.

| YR CLUB              | W-L   | ERA   | G  | GS | CG-SHO | S۷ | IP    | Н   | R   | ER  | HR | HB | BB  | S0  | WP | AVG. |
|----------------------|-------|-------|----|----|--------|----|-------|-----|-----|-----|----|----|-----|-----|----|------|
| 2015 DSL Astros OrR  | 0-2   | 7.43  | 4  | 4  | 0-0    | 0  | 13.1  | 19  | 13  | 11  | 1  | 3  | 8   | 8   | 0  | .322 |
| DSL Astros BlR       | 2-1   | 4.91  | 9  | 7  | 0-0    | 0  | 33.0  | 36  | 29  | 18  | 1  | 3  | 15  | 19  | 12 | .255 |
| GCL Astros-R         | 1 - 1 | 2.00  | 4  | 1  | 0-0    | 0  | 9.0   | 8   | 5   | 2   | 0  | 0  | 7   | 2   | 3  | .258 |
| 2016 GCL Astros-R    | 1-1   | 3.12  | 7  | 4  | 0-0    | 0  | 17.1  | 4   | 7   | 6   | 0  | 2  | 10  | 25  | 4  | .071 |
| Greeneville-R        | 2-3   | 4.76  | 6  | 4  | 0-0    | 0  | 22.2  | 25  | 15  | 12  | 1  | 1  | 7   | 29  | 8  | .272 |
| 2017 Staten Island-A | 5-3   | 2.30  | 13 | 13 | 1-0    | 0  | 66.2  | 51  | 21  | 17  | 4  | 2  | 18  | 88  | 6  | .212 |
| 2018 Jupiter-A       | 0-9   | 4.03  | 21 | 21 | 0-0    | 0  | 96.0  | 84  | 49  | 43  | 7  | 4  | 64  | 101 | 16 | .239 |
| 2019 Jacksonville-AA | 7-11  | 3.50  | 25 | 24 | 1-0    | 0  | 138.2 | 96  | 54  | 54  | 13 | 7  | 71  | 127 | 9  | .201 |
| 2020 <b>Miami</b>    | 0-0   | 18.00 | 1  | 0  | 0-0    | 0  | 1.0   | 2   | 2   | 2   | 2  | 1  | 1   | 0   | 0  | .400 |
| 2021 Jacksonville-AA | 0-1   | 3.52  | 9  | 0  | 0-0    | 4  | 15.1  | 14  | 8   | 6   | 1  | 0  | 9   | 20  | 0  | .230 |
| Miami                | 0-0   | 32.40 | 2  | 0  | 0-0    | 0  | 1.2   | 4   | 6   | 6   | 0  | 0  | 6   | 3   | 0  | .444 |
| Minor League Totals  | 18-32 | 3.69  | 98 | 78 | 2-0    | 4  | 412.0 | 337 | 201 | 169 | 28 | 22 | 209 | 419 | 58 | .223 |
| Major League Totals  | 0-0   | 27.00 | 3  | 0  | 0-0    | 0  | 2.2   | 6   | 8   | 8   | 2  | 1  | 7   | 3   | 0  | .429 |

#### HANDA, Rohan LEFT-HANDED PITCHER

**Born:** February 28, 2000 in Charlotte, NC **How Obtained:** Giants fifth-round selection in the 2021 First-Year Player Draft

High School: Cannon School (NC) College: Yale

First Pro Year: 2021 Signing Scout(s): Ray Callari

**CAREER NOTES** 

**2021:** Became fourth-highest draft pick in Yale history...made a total of 20 appearances for the Bulldogs in two seasons between 2019-2020...also pitched for the Mystic Schooners of the New England Collegiate Baseball League during the summer, posting a 0.52 ERA with 25 strikeouts, eight walks and nine hits allowed in 17.0 innings.

HT: 6-3

WT: 210

B/T: Left/Left

HT: 6-2 WT: 200 B/T: Right/Left

WT: 195

WT: 205

HT: 6-3

B/T: Right/Right

B/T: Right/Right

**Born:** August 12, 2001 in San Jose, CA **High School:** De La Salle HS (CA)

HARRISON, Kyle LEFT-HANDED PITCHER

How Obtained: Giants third-round selection in the 2020 First-Year Player Draft

First Pro Year: 2020 Signing Scout(s): Keith Snider

**CAREER NOTES** 

2022: Enters the season as the Giants fifth-best prospect according to Baseball America...2021: Named MiLB.com Organization All-Star...also received Low-A West Pitcher of the Week honors for the week of June 20 after striking out a combined 18 batters over his previous two starts (10.0ip) while allowing two runs on six hits (1.80 ERA) in the stretch... ranked second among all Low-A pitchers with 157 strikeouts and averaged 14.32 strikeouts-per-nine, fourth-best among all MiLB players (min. 75ip)...entered the season ranked as the Giants fifth-best prospect according to Baseball America...2020: Ranked 63rd by MLB Pipeline among top draft prospects...High School: Went 21-1 with a 1.19 ERA and 192 strikeouts in his high school career... in 2019, he had the top ERA in the 2019 WBSC U-18 Baseball World Cup while pitching for Team USA...Personal: His maternal grandfather, Skip Guinn, pitched parts of three seasons with the Atlanta Braves and Houston Astros between 1968-71.

| YR CLUB             | W-L | ERA  | G  | GS | CG-SHO | SV  | IP      | Н     | R  | ER | HR | НВ | BB | S0  | WP | AVG. |
|---------------------|-----|------|----|----|--------|-----|---------|-------|----|----|----|----|----|-----|----|------|
| 2020                |     |      |    |    | -      | DNP | : No Se | eason | -  |    |    |    |    |     |    |      |
| 2021 San Jose-A     | 4-3 | 3.19 | 23 | 23 | 0-0    | 0   | 98.2    | 86    | 43 | 35 | 3  | 15 | 52 | 157 | 4  | .232 |
| Minor League Totals | 4-3 | 3.19 | 23 | 23 | 0-0    | 0   | 98.2    | 86    | 43 | 35 | 3  | 15 | 52 | 157 | 4  | .232 |

### **HELVEY, Clay RIGHT-HANDED PITCHER**

Born: February 14, 1997 in Charlotte, NC

High School: Fort Mill (SC) HSCollege: Tampa (FL)/St. Johns River State (FL)/Charleston (SC)

How Obtained: Giants 22nd-round selection in the 2018 First-Year Player Draft

First Pro Year: 2018 Signing Scout(s): Jim Gabella

**CAREER NOTES** 

**2021:** Led San Jose with 10 saves and ranked fifth among all Low-A pitchers...**College:** Pitched in six games as a freshman at College of Charleston...transferred to St. Johns River State College...after one season, transferred again to the University of Tampa, where he finished his college career.

| YR CLUB             | W-L  | ERA  | G  | GS | CG-SHO | S۷  | IP       | Н     | R  | ER | HR | НВ | BB | S0  | WP | AVG. |
|---------------------|------|------|----|----|--------|-----|----------|-------|----|----|----|----|----|-----|----|------|
| 2018 AZL Giants OrR | 1-3  | 9.43 | 14 | 0  | 0-0    | 0   | 21.0     | 36    | 23 | 22 | 2  | 2  | 14 | 16  | 4  | .400 |
| 2019 San Jose-A     | 1-0  | 2.25 | 2  | 0  | 0-0    | 0   | 4.0      | 5     | 1  | 1  | 0  | 0  | 3  | 2   | 0  | .333 |
| Salem-Keizer-A      | 1-2  | 4.84 | 14 | 1  | 0-0    | 4   | 35.1     | 35    | 25 | 19 | 1  | 2  | 25 | 41  | 6  | .265 |
| 2020                |      |      |    |    | -      | DNF | P: No Si | eason | -  |    |    |    |    |     |    |      |
| 2021 San Jose-A     | 3-5  | 3.06 | 39 | 0  | 0-0    | 10  | 53.0     | 38    | 22 | 18 | 4  | 2  | 20 | 83  | 7  | .200 |
| Minor League Totals | 6-10 | 4.76 | 69 | 1  | 0-0    | 14  | 113.1    | 114   | 71 | 60 | 7  | 6  | 62 | 142 | 17 | .267 |

### **HEYWARD, Jacob OUTFIELDER**

Born: August 1, 1995 in McDonough, GA

**High School:** Eagle's Landing (TX) HS **College:** University of Miami **How Obtained:** Giants 18th-round selection in the 2016 First-Year Player Draft

First Pro Year: 2016 Signing Scout(s): Jose Alou

riistrio leai. 2010

#### CAREER NOTES

2019: Named a Mid-Season Eastern League All-Star and was named the game's Most Valuable Player after hitting a leadoff home run in the 6th inning...appeared in 12 games for Scottsdale during the Arizona Fall League...hit .184 with four doubles, one triple, one homer and four RBI... 2018: Finished second in the CAL with 61 walks...College: Played three seasons at the University of Miami..had a heroic performance against Arkansas at the 2015 College World Series, finishing 3-for-3 with a two-run home run and walk-off single in bottom of ninth inning...Personal: Is the brother of Jason Heyward...was selected by Atlanta in the 38th round of the 2013 First-Year Player Draft but did not sign and attended Miami.

| YR CLUB             | AVG   | G   | AB   | R   | Н   | 2B | 3B  | HR  | RBI   | SH   | SF  | HP | BB-I  | S0  | SB-CS | SLG   | OBP  | OPS   | Е  |
|---------------------|-------|-----|------|-----|-----|----|-----|-----|-------|------|-----|----|-------|-----|-------|-------|------|-------|----|
| 2016 AZL Giants-R   | .337  | 28  | 95   | 27  | 32  | 10 | 5   | 1   | 21    | 0    | 1   | 5  | 24-1  | 30  | 10-2  | .579  | .488 | 1.067 | 1  |
| Salem-Keizer-A      | .286  | 4   | 14   | 4   | 4   | 2  | 0   | 0   | 4     | 0    | 0   | 1  | 3-0   | 3   | 1-0   | .429  | .444 | .873  | 0  |
| 2017 Augusta-A      | .223  | 107 | 359  | 40  | 80  | 16 | 0   | 10  | 45    | 2    | 1   | 8  |       | 110 | 5-6   | .351  | .317 | .668  | 8  |
| 2018 San Jose-A     | .258  | 112 | 407  | 61  | 105 | 26 | 1   | 12  | 47    | 1    | 4   | 4  | 61-1  | 104 | 14-8  | .415  | .357 | .772  | 3  |
| Sacramento-AA       | A.400 | 2   | 5    | 1   | 2   | 1  | 0   | 0   | 0     | 0    | 0   | 0  | 1-0   | 3   | 0-0   | .600  | .500 | 1.100 | 0  |
| 2019 Richmond-AA    | .209  | 125 | 383  | 46  | 80  | 20 | 0   | 10  | 46    | 0    | 3   | 10 | 000   | 147 | 10-7  | .339  | .357 | .697  | 4  |
| Sacramento-AA       | A.400 | 2   | 5    | 4   | 2   | 0  | 0   | 1   | 1     | 0    | 0   | 0  | 3-0   | 2   | 0-0   | 1.000 | .625 | 1.625 | 0  |
| 2020                |       |     |      |     |     |    | - D | NP: | No Se | asor | ٦ - |    |       |     |       |       |      |       |    |
| 2021 Richmond-AA    | .208  | 74  | 202  | 35  | 42  | 12 | 0   | 12  | 24    | 0    | 1   | 9  | 34-0  | 71  | 2-3   | .446  | .346 | .792  | 3  |
| Minor League Totals | .236  | 454 | 1470 | 218 | 347 | 87 | 6   | 46  | 188   | 3    | 10  | 37 | 248-2 | 470 | 42-27 | .397  | .358 | .755  | 19 |

291

### HILDENBERGER, Trevor RIGHT-HANDED PITCHER

HT: 6-2 WT: 205

B/T: Right/Right

Born: December 15, 1990 In Mountain View, CA

High School: Archbishop Mitty (CA) HS

College: University of California, Berkeley

How Obtained: Signed by the Giants as a minor league free agent on November 28, 2021

First Pro Year: 2014 Signing Scout(s): Elliott Strankman (Minnesota)

### **CAREER NOTES**

2020: Signed by the New York Mets as a minor league free agent on November 30...had been signed by the Boston Red Sox as a minor league free agent on January 4.....2018: Appeared in 73 games with Minnesota, fourth-most among all AL pitchers...2017: Recipient of the 2017 Twins Outstanding Rookie Award....2016: Named a Twins MiLB. com Organizational All-Star as well as a SOU Mid-Season All-Star with Chattanooga...posted a 0.75 ERA in 38 games between Single-A and Double-A.....2015: Was a Twins MiLB.com Organizational All-Star...named both a MID Mid-Season All-Star and Baseball America Low Class A All-Star with Cedar Rapids...2014: Named a GCL All-Star after making his professional debut with the GCL Twins...was selected by Minnesota in the 22nd round of the First-Year Player Draft...College: Tied a Cal single-season record with 10 saves as a senior in 2014, going 3-3, 2.83 ERA with 48 strikeouts and 11 walks in 47.2 innings...received both honorable mention All-Pac-12 and honorable mention Pac-12 All-Academic honors that year... Personal: Bay Area native, is a San Francisco 49ers and San Jose Sharks fan.

| YR CLUB             | W-L   | ERA   | G   | GS | CG-SHO | S۷   | IP      | Н     | R   | ER | HR | НВ | BB | S0  | WP | AVG. |
|---------------------|-------|-------|-----|----|--------|------|---------|-------|-----|----|----|----|----|-----|----|------|
| 2014 GCL Twins-R    | 1-4   | 2.57  | 23  | 0  | 0-0    | 10   | 28.0    | 27    | 12  | 8  | 1  | 1  | 5  | 30  | 0  | .243 |
| Elizabethton-R      | 0-0   | 0.00  | 1   | 0  | 0-0    | 0    | 1.0     | 0     | 0   | 0  | 0  | 0  | 0  | 2   | 0  | .000 |
| 2015 Cedar Rapids-A | 2-1   | 0.80  | 28  | 0  | 0-0    | 14   | 45.0    | 24    | 6   | 4  | 0  | 1  | 5  | 59  | 2  | .153 |
| Fort Myers-A        | 1 - 1 | 3.32  | 13  | 0  | 0-0    | 3    | 19.0    | 15    | 7   | 7  | 0  | 1  | 2  | 21  | 2  | .231 |
| 2016 Fort Myers-A   | 1 - 1 | 0.96  | 6   | 0  | 0-0    | 3    | 9.1     | 11    | 2   | 1  | 0  | 0  | 0  | 8   | 0  | .282 |
| Chattanooga-AA      | 2-3   | 0.70  | 32  | 0  | 0-0    | 16   | 38.2    | 21    | 4   | 3  | 2  | 1  | 6  | 45  | 0  | .157 |
| 2017 Rochester-AAA  | 2-1   | 2.05  | 21  | 0  | 0-0    | 6    | 30.2    | 27    | 7   | 7  | 1  | 1  | 8  | 35  | 1  | .235 |
| Minnesota           | 3-3   | 3.21  | 37  | 0  | 0-0    | 1    | 42.0    | 38    | 15  | 15 | 4  | 4  | 6  | 44  | 1  | .241 |
| 2018 Minnesota      | 4-6   | 5.42  | 73  | 0  | 0-0    | 7    | 73.0    | 75    | 46  | 44 | 12 | 2  | 26 | 70  | 2  | .263 |
| 2019 Minnesota      | 2-2   | 10.47 | 22  | 0  | 0-0    | 1    | 16.1    | 30    | 19  | 19 | 2  | 3  | 7  | 15  | 1  | .395 |
| Rochester-AAA       | 1-0   | 4.74  | 14  | 0  | 0-0    | 2    | 19.0    | 19    | 11  | 10 | 2  | 1  | 4  | 15  | 1  | .260 |
| GCL Twins-R         | 0-0   | 2.25  | 3   | 0  | 0-0    | 0    | 4.0     | 4     | 1   | 1  | 0  | 0  | 0  | 4   | 0  | .235 |
| 2020                |       |       |     |    |        | - DN | P: No S | eason | - 1 |    |    |    |    |     |    |      |
| 2021 New York-NL    | 0-0   | 15.43 | 2   | 0  | 0-0    | 0    | 2.1     | 3     | 4   | 4  | 1  | 1  | 3  | 4   | 1  | .300 |
| Syracuse-AAA        | 0-1   | 6.75  | 2   | 0  | 0-0    | 0    | 2.2     | 2     | 3   | 2  | 0  | 0  | 4  | 6   | 1  | .182 |
| Sacramento-AA       | A 2-1 | 4.70  | 20  | 2  | 0-0    | 0    | 23.0    | 18    | 13  | 12 | 1  | 6  | 13 | 23  | 2  | .217 |
| Minor League Totals | 12-13 | 2.25  | 163 | 2  | 0-0    | 54   | 220.1   | 168   | 66  | 55 | 7  | 12 | 47 | 248 | 9  | .208 |
| Major League Totals | 9-11  | 5.52  | 134 | 0  | 0-0    | 9    | 133.2   | 146   | 84  | 82 | 19 | 10 | 42 | 133 | 5  | .276 |

### HILSON, P.J. OUTFIELDER

**HT:** 5-11 **WT:** 175

B/T: Right/Right

Born: August 25, 2000 in Jonesboro, AR

High School: Nettleton (AR) HS

How Obtained: Giants sixth-round selection in the 2018 First-Year Player Draft

First Pro Year: 2018 Signing Scout(s): Jared Schlehuber

#### **CAREER NOTES**

2018: Was the first high schooler selected by the Giants in the draft...played the outfield and pitched in high school.

| YR  | CLUB             | AVG  | G   | AB  | R  | Н  | 2B | 3B  | HR  | RBI   | SH   | SF  | HP | BB-I | S0  | SB-CS | SLG  | OBP  | OPS  | Ε  |
|-----|------------------|------|-----|-----|----|----|----|-----|-----|-------|------|-----|----|------|-----|-------|------|------|------|----|
| 201 | 8 AZL Giants OrR | .186 | 45  | 161 | 25 | 30 | 6  | 3   | 4   | 19    | 0    | 0   | 7  | 14-1 | 67  | 5-2   | .335 | .280 | .616 | 5  |
| 201 | 9 AZL Giants OrR | .220 | 35  | 127 | 23 | 28 | 6  | 2   | 2   | 15    | 0    | 1   | 5  | 12-0 | 53  | 13-2  | .346 | .310 | .657 | 3  |
| 202 | 0                |      |     |     |    |    |    | - D | NP: | No Se | asoı | n - |    |      |     |       |      |      |      |    |
| 202 | 1 ACL Giants OrR | .196 | 43  | 112 | 26 | 22 | 7  | 1   | 0   | 8     | 0    | 1   | 7  | 18-0 | 49  | 7-2   | .277 | .341 | .618 | 2  |
| Min | or League Totals | 200  | 123 | ፈበበ | 74 | RΠ | 19 | 6   | 6   | 42    | U    | 2   | 19 | 44-1 | 169 | 25-6  | 323  | 308  | 631  | 10 |

**HUANG, Wei-Chieh RIGHT-HANDED PITCHER** 

**HT:** 6-2 **WT:** 175 B/T: Right/Right

MAJOR LEAGUE INVITE

JAVIER, Melvin RIGHT-HANDED PITCHER

HT: 6-5 **WT:** 190 B/T: Right/Right

Born: April 25, 2003 in Santo Domingo Norte, DR

How Obtained: Signed by the Giants as a non-drafted free agent on September 30, 2021

First Pro Year: Signed for 2022 Signing Scout(s): Luis Polonia Jr.

#### HT: 6-3 WT: 170 B/T: Right/Right

Born: September 2, 1997 in Phoenix, AZ

JENSEN, William (Wil) RIGHT-HANDED PITCHER

High School: Cottonwood HS (Salt Lake City, UT) College: Pepperdine University How Obtained: Signed by the Giants as a minor league free agent on June 23, 2020

First Pro Year: 2020 Signing Scout(s): Chuck Fick

#### **CAREER NOTES**

2021: Ranked second at San Jose in wins (seven) and innings pitched (102.2)...his 102.2 innings were third-most in all Low-A... College: Attended Pepperdine and became the Friday night starter as a sophomore in 2018... was 5-0 with a nation-leading 0.74 ERA before undergoing Tommy John surgery...made three appearances for the Waves in 2019 coming back from Tommy John...was selected by Oakland in the 28th round of the 2019 First-Year Player Draft but elected to return for his senior season...during the abbreviated 2020 season he recorded 26 strikeouts while walking six in 24.2 innings with a 2.19 ERA in four appearances... High School: Was an all-state selection as a junior and senior at Cottonwood HS in Salt Lake City...went 7-2 with a 1.00 ERA and a .395 batting average as a senior.

| YR CLUB             | W-L | ERA  | G  | GS | CG-SHO | S۷ | IP       | Н     | R  | ER | HR | НВ | ВВ | S0  | WP | AVG. |
|---------------------|-----|------|----|----|--------|----|----------|-------|----|----|----|----|----|-----|----|------|
| 2020                |     |      |    |    | -      | DN | P: No Se | eason | -  |    |    |    |    |     |    |      |
| 2021 San Jose-A     | 7-3 | 3.59 | 23 | 19 | 0-0    | 0  | 102.2    | 96    | 46 | 41 | 12 | 2  | 25 | 109 | 5  | .242 |
| Minor League Totals | 7-3 | 3.59 | 23 | 19 | 0-0    | 0  | 102.2    | 96    | 46 | 41 | 12 | 2  | 25 | 109 | 5  | .242 |

**HT:** 6-0

**HT:** 6-0

HT: 6-1

WT: 150

**WT:** 150

WT: 180

B/T: Right/Right

B/T: Right/Right

B/T: Switch/Right

## JIMENEZ, Audie INFIELDER

Born: December 16, 2004 in Maracaibo, VZ How Obtained: Signed by the Giants as a non-drafted free agent on January 15, 2022

First Pro Year: Signed for 2022 Signing Scout(s): Jose Beyronti

### JIMENEZ, Rolfi RIGHT-HANDED PITCHER

Born: October 8, 2002 in Sabana De La Mar, VZ

How Obtained: Signed by the Giants as a non-drafted free agent on July 19, 2019 Signing Scout(s): Abner Abreu First Pro Year: 2020

### CAREER NOTES

2021: Led the DSL Giants Orange with four wins and was second in innings pitched (46.0).

| YR CLUB             | W-L | ERA  | G  | GS | CG-SHO | S۷    | IP      | н     | R  | ER | HR | нв | BB | SO | WP | AVG. |
|---------------------|-----|------|----|----|--------|-------|---------|-------|----|----|----|----|----|----|----|------|
| 2020                |     |      |    |    | -      | - DNF | : No Se | eason | -  |    |    |    |    |    |    |      |
| 2021 DSL Giants OrR | 4-1 | 2.35 | 11 | 11 | 0-0    | 0     | 46.0    | 46    | 21 | 12 | 3  | 5  | 17 | 37 | 9  | .260 |
| Minor League Totals | 4-1 | 2.35 | 11 | 11 | 0-0    | 0     | 46.0    | 46    | 21 | 12 | 3  | 5  | 17 | 37 | 9  | .260 |

## JOHNSON, Bryce OUTFIELDER

Born: October 27, 1995 in Houston, TX High School: Cypress Ranch (TX) HS College: Sam Houston State (TX)

How Obtained: Giants sixth-round selection in the 2017 First-Year Player Draft

First Pro Year: 2017 Signing Scout(s): Todd Thomas

### **CAREER NOTES**

2021: Named AAA West Offensive Player of the Week on May 9 after starting the season with an 8-for-14 (.571) effort for Sacramento with three 2Bs, two HRs and four RBI in his first four contests of the year...2018: Won a Rawlings Gold Glove after he recorded a perfect 1.000 fielding percentage in 112 games, handling 219 total chances...2017: Was a NWL Post-Season All-Star... College: Played three seasons at Sam Houston State... helped the Bearkats reach their first NCAA Division I Super Regional in team history and was named to the NCAA Lubbock All-Tournament Team after hitting .353 (6-for-17) with four RBI in 2017...his 67 career steals were fourth-most in program history.

| YR CLUB             | AVG  | G   | AB   | R   | Н   | 2B | 3B  | HR    | RBI   | SH   | SF  | HP | BB-I  | S0  | SB-CS  | SLG  | OBP  | OPS  | E |
|---------------------|------|-----|------|-----|-----|----|-----|-------|-------|------|-----|----|-------|-----|--------|------|------|------|---|
| 2017 Salem-Keizer-A | .329 | 57  | 222  | 41  | 73  | 5  | 2   | 0     | 16    | 0    | 1   | 10 | 17-0  | 52  | 25-10  | .369 | .400 | .769 | 0 |
| 2018 San Jose-A     | .249 | 116 | 441  | 62  | 110 | 18 | 6   | 1     | 35    | 7    | 2   | 7  | 54-0  | 116 | 31-4   | .324 | .339 | .664 | 0 |
| 2019 San Jose-A     | .265 | 68  | 260  | 39  | 69  | 9  | 6   | 2     | 26    | 0    | 2   | 3  | 39-0  | 71  | 18-8   | .369 | .365 | .734 | 1 |
| Richmond-AA         | .243 | 60  | 210  | 29  | 51  | 14 | 1   | 3     | 18    | 0    | 1   | 1  | 24-1  | 55  | 8-7    | .362 | .322 | .684 | 2 |
| 2020                |      |     |      |     |     |    | - D | NP: I | No Se | asor | n - |    |       |     |        |      |      |      |   |
| 2021 Sacramento-AAA | .286 | 100 | 353  | 65  | 101 | 15 | 5   | 9     | 44    | 1    | 1   | 4  | 48-1  | 108 | 30-4   | .433 | .377 | .810 | 4 |
| Minor League Totals | .272 | 401 | 1486 | 236 | 404 | 61 | 20  | 15    | 139   | 8    | 7   | 25 | 182-2 | 402 | 112-33 | .370 | .359 | .729 | 7 |

### JULIANA, Richgelon OUTFIELDER

HT: 6-0

**WT:** 170

B/T: Right/Right

Born: May 30, 2000 in Willemstad, CX

How Obtained: Signed by the Giants as a non-drafted free agent on July 6, 2017

First Pro Year: 2018 Signing Scout(s): Philip Elhage

| YR CLUB             | AVG     | G   | AB  | R  | Н  | 2B | 3B  | HR  | RBI   | SH  | SF  | HP | BB-I | S0  | SB-CS | SLG  | OBP  | OPS  | Ε |
|---------------------|---------|-----|-----|----|----|----|-----|-----|-------|-----|-----|----|------|-----|-------|------|------|------|---|
| 2018 DSL Giants-R   | .261    | 59  | 211 | 39 | 55 | 9  | 7   | 3   | 35    | 1   | 1   | 3  | 35-0 | 67  | 9-4   | .412 | .372 | .784 | 1 |
| 2019 AZL Giants Bl  | R .217  | 30  | 92  | 12 | 20 | 3  | 1   | 0   | 8     | 0   | 1   | 0  | 22-0 | 35  | 3-3   | .272 | .365 | .637 | 4 |
| 2020                |         |     |     |    |    |    | - D | NP: | No Se | aso | n - |    |      |     |       |      |      |      |   |
| 2021 ACL Giants Bl. | -R .229 | 16  | 35  | 6  | 8  | 1  | 0   | 0   | 2     | 0   | 0   | 0  | 7-0  | 15  | 0-0   | .257 | .357 | .614 | 1 |
| Minor League Tota   | ls .246 | 105 | 338 | 57 | 83 | 13 | 8   | 3   | 45    | 1   | 2   | 3  | 64-0 | 117 | 12-7  | .358 | .369 | .727 | 6 |

**KEMLAGE, Joe LEFT-HANDED PITCHER** 

HT: 6-1 WT: 220

B/T: Switch/Left

Born: January 19, 1999 in Plymouth, MA

High School: Carver (MA) HS College: American International College (MA)

How Obtained: Signed by the Giants as a non-drafted agent on August 10, 2021

First Pro Year: 2021 Signing Scout(s): Paul Faulk

| YR CLUB             | W-L | ERA  | G | GS | CG-SHO | SV | IP  | Н | R | ER | HR | HB | BB | S0 | WP | AVG. |
|---------------------|-----|------|---|----|--------|----|-----|---|---|----|----|----|----|----|----|------|
| 2021 ACL Giants BlR | 1-0 | 1.42 | 5 | 0  | 0-0    | 0  | 6.1 | 5 | 4 | 1  | 0  | 2  | 0  | 9  | 1  | .179 |

### KING, Haydn M. LEFT-HANDED PITCHER

**HT:** 6-2

WT: 205

B/T: Left/Left

Born: November 14, 1998 in Santa Cruz, CA

High School: Archbishop Mitty (CA) HS

College: USF / UNLV

How Obtained: Signed by the Giants as a non-drafted agent on July 28, 2020

First Pro Year: 2020 Signing Scout(s): Chuck Fick

#### **CAREER NOTES**

College: Made 11 appearances on the mound for USF as a freshman before transferring to UNLV...redshirted in 2019 before suiting up for the Rebels in an abbreviated 2020 campaign... in eight relief outings in 2020 he tossed a combined 14.1 innings with nine strikeouts and a 3.14 ERA... High School: Was selected by Oakland in the 39th round of the 2017 First-Year Player Draft but chose to go to USF...Personal: His father, Matthew, played baseball collegiately at Cal and Cal Poly while his mother was an All-American swimmer at San Jose State...his uncle, Marc, played professionally in the Expos organization, suiting up during the 1986 season for the GCL Expos.

| YR CLUB             | W-L | ERA  | G  | GS | CG-SHO | S۷  | IP      | Н     | R  | ER | HR | HB | BB | S0 | WP | AVG. |
|---------------------|-----|------|----|----|--------|-----|---------|-------|----|----|----|----|----|----|----|------|
| 2020                |     |      |    |    | -      | DNF | : No Se | eason | -  |    |    |    |    |    |    |      |
| 2021 San Jose-A     | 2-2 | 5.31 | 22 | 1  | 0-0    | 0   | 39.0    | 38    | 24 | 23 | 6  | 0  | 21 | 35 | 3  | .255 |
| Minor League Totals | 2-2 | 5.31 | 22 | 1  | 0-0    | 0   | 39.0    | 38    | 24 | 23 | 6  | 0  | 21 | 35 | 3  | .255 |

KRIZAN, Jason INFIELDER HT: 6-2 WT: 178 B/T: Right/Right

#### MAJOR LEAGUE INVITE

## LABOUR, Franklin OUTFIELDER

HT: 6-1

WT: 190

B/T: Right/Right

Born: May 11, 1998 in Santo Domingo, DR

How Obtained: Signed by the Giants as a non-drafted free agent on July 2, 2015

Signing Scout(s): Gabriel Elias First Pro Year: 2016

### **CAREER NOTES**

2021: Named High-A West Offensive Player of the Week for June 20 with Eugene after going 5-for-9 with three homers and nine RBI in a four-game series vs. Hillsborg from June 16-20...his 58 RBI overall were tied for second-most among the Emeralds, while his 13 homers and 16 doubles both ranked fourth...2019: Was named the Short-Season Player of the Year by Baseball America...was also named the publication's Short-Season All-Star as a designated hitter, finishing the year with a league-leading .639 slugging average and 14 home runs in only 41 games before being promoted to Class-A Augusta...tabbed a Mid-Season and Post-Season NWL All-Star...was the Northwest League Player of the Month following his July performance and earned Player of the Week honors from July 7-14....named the Giants #20 prospect by MLB.com following the season.

| YR CLUB             | AVG  | G   | AB   | R   | Н   | 2B | 3B  | HR  | RBI   | SH  | SF  | HP | BB-I  | S0  | SB-CS | SLG  | OBP  | OPS   | Е  |
|---------------------|------|-----|------|-----|-----|----|-----|-----|-------|-----|-----|----|-------|-----|-------|------|------|-------|----|
| 2016 DSL Giants-R   | .242 | 61  | 194  | 30  | 47  | 9  | 0   | 1   | 20    | 1   | 3   | 7  | 21-1  | 38  | 4-0   | .304 | .333 | .637  | 1  |
| 2017 DSL Giants-R   | .317 | 55  | 186  | 35  | 59  | 10 | 4   | 5   | 35    | 0   | 3   | 6  | 26-0  | 30  | 13-8  | .495 | .412 | .906  | 2  |
| 2018 AZL Giants BlF | .269 | 37  | 130  | 23  | 35  | 14 | 2   | 1   | 20    | 0   | 0   | 5  | 18-0  | 40  | 7 - 1 | .431 | .379 | .810  | 4  |
| 2019 Salem-Keizer-A | .307 | 41  | 166  | 37  | 51  | 9  | 2   | 14  | 34    | 0   | 0   | 5  | 18-0  | 43  | 2-1   | .639 | .392 | 1.030 | 2  |
| Augusta-A           | .215 | 31  | 107  | 16  | 23  | 6  | 0   | 1   | 11    | 0   | 0   | 2  | 8-0   | 40  | 0-0   | .299 | .282 | .581  | 1  |
| 2020                |      |     |      |     |     |    | - D | NP: | No Se | ose | n - |    |       |     |       |      |      |       |    |
| 2021 Eugene-A       | .223 | 100 | 318  | 60  | 71  | 16 | 6   | 13  | 58    | 0   | 4   | 5  | 65-0  | 123 | 13-8  | .434 | .360 | .794  | 5  |
| Minor League Totals | .260 | 325 | 1101 | 201 | 286 | 64 | 14  | 35  | 178   | 1   | 10  | 30 | 156-1 | 314 | 39-18 | .439 | .364 | .803  | 15 |

SFGIANTS.COM

LABRADOR, Jorge RIGHT-HANDED PITCHER HT: 6-1 WT: 180 B/T: Right/Right

Born: March 9, 1999 in Santa Bárbara del Zulia, VZ

How Obtained: Signed by the Giants as a non-drafted free agent on July 2, 2015

First Pro Year: 2016 Signing Scout(s): Ciro Villalobos

**CAREER NOTES** 

2019: Led the Arizona Giants Orange with three saves.

| W-L     | ERA                            | G   | GS  | CG-SHO  | S۷  | IP  | Н   | R   | ER  | HR  | НВ  | BB  | S0  | WP  | AVG.  |
|---------|--------------------------------|---|---|---|---|---|---|---|---|---|---|---|---|---|---|
| 0-3     | 9.25                           | 13  | 4   | 0-0   | 0   | 24.1  | 38  | 26  | 25  | 3   | 1   | 21  | 17  | 5   | .349  |
| 4-5     | 3.15                           | 26  | 0   | 0-0   | 0   | 40.0  | 38  | 25  | 14  | 2   | 6   | 14  | 23  | 6   | .245  |
| 0-0     | 15.88                          | 3   | 1   | 0-0   | 0   | 5.2   | 8   | 10  | 10  | 2   | 1   | 6   | 7   | 2   | .320  |
| 3-0     | 4.33                           | 11  | 0   | 0-0   | 0   | 27.0  | 26  | 16  | 13  | 1   | 0   | 4   | 25  | 4   | .241  |
| 3-0     | 2.38                           | 10  | 0   | 0-0   | 3   | 22.2  | 21  | 7   | 6   | 0   | 3   | 6   | 30  | 2   | .241  |
| 0-1     | 4.38                           | 8   | 0   | 0-0   | 1   | 12.1  | 12  | 7   | 6   | 0   | 2   | 4   | 16  | 2   | .240  |
|         |                                |   |   | -   | DNF   | : No Se   | eason   | -   |   |   |   |   |   |   |   |
| 2-0     | 7.36                           | 15  | 0   | 0-0   | 0   | 18.1  | 14  | 16  | 15  | 3   | 9   | 20  | 22  | 1   | .212  |
| 1-0     | 5.94                           | 14  | 0   | 0-0   | 2   | 16.2  | 15  | 11  | 11  | 0   | 3   | 12  | 35  | 4   | .231  |
| 13-9    | 5.39                           | 100   | 5   | 0-0   | 6   | 167.0   | 172   | 118   | 100   | 11  | 25  | 87  | 175   | 26  | .259  |
| 2 2 2 1 | -3<br> -5<br> -0<br> -0<br> -1 | 9.25<br>1-5 3.15<br>1-0 15.88<br>1-0 4.33<br>1-0 2.38<br>1-1 4.38<br>1-0 7.36<br>1-0 5.94 | 9.25 13<br>1-5 3.15 26<br>1-0 15.88 3<br>1-0 4.33 11<br>1-0 2.38 10<br>1-1 4.38 8<br>1-0 7.36 15<br>1-0 5.94 14 | 1-3 9.25 13 4<br>1-5 3.15 26 0<br>1-0 15.88 3 1<br>1-0 4.33 11 0<br>1-0 2.38 10 0<br>1-1 4.38 8 0<br>1-0 7.36 15 0<br>1-0 5.94 14 0 | 1-3 9.25 13 4 0-0<br>1-5 3.15 26 0 0-0<br>1-0 15.88 3 1 0-0<br>1-0 4.33 11 0 0-0<br>1-0 2.38 10 0 0-0<br>1-1 4.38 8 0 0-0<br>1-0 7.36 15 0 0-0<br>1-0 5.94 14 0 0-0 | 1-3 9.25 13 4 0-0 0<br>1-5 3.15 26 0 0-0 0<br>1-0 15.88 3 1 0-0 0<br>1-0 4.33 11 0 0-0 0<br>1-0 2.38 10 0 0-0 3<br>1-1 4.38 8 0 0-0 1<br>1-0 7.36 15 0 0-0 0<br>1-0 5.94 14 0 0-0 2 | 1-3 9.25 13 4 0-0 0 24.1<br>1-5 3.15 26 0 0-0 0 40.0<br>1-0 15.88 3 1 0-0 0 5.2<br>1-0 4.33 11 0 0-0 0 27.0<br>1-0 2.38 10 0 0-0 3 22.2<br>1-1 4.38 8 0 0-0 1 12.1<br>- DNP: No Si<br>1-0 7.36 15 0 0-0 0 18.1<br>-0 5.94 14 0 0-0 2 16.2 | 1-3 9.25 13 4 0-0 0 24.1 38<br>1-5 3.15 26 0 0-0 0 40.0 38<br>1-0 15.88 3 1 0-0 0 5.2 8<br>1-0 4.33 11 0 0-0 0 27.0 26<br>1-0 2.38 10 0 0-0 3 22.2 21<br>1-1 4.38 8 0 0-0 1 12.1 12<br>- DNP: No Season<br>1-0 7.36 15 0 0-0 0 18.1 14<br>1-0 5.94 14 0 0-0 2 16.2 15 | 1-3 9.25 13 4 0-0 0 24.1 38 26<br>1-5 3.15 26 0 0-0 0 40.0 38 25<br>1-0 15.88 3 1 0-0 0 5.2 8 10<br>1-0 4.33 11 0 0-0 0 27.0 26 16<br>1-0 2.38 10 0 0-0 3 22.2 21 7<br>1-1 4.38 8 0 0-0 1 12.1 12 7<br>- DNP: No Season -<br>1-0 7.36 15 0 0-0 0 18.1 14 16<br>1-0 5.94 14 0 0-0 2 16.2 15 11 | 1-3 9.25 13 4 0-0 0 24.1 38 26 25<br>1-5 3.15 26 0 0-0 0 40.0 38 25 14<br>1-0 15.88 3 1 0-0 0 5.2 8 10 10<br>1-0 4.33 11 0 0-0 0 27.0 26 16 13<br>1-0 2.38 10 0 0-0 3 22.2 21 7 6<br>1-1 4.38 8 0 0-0 1 12.1 12 7 6<br>- DNP: No Season -<br>1-0 7.36 15 0 0-0 0 18.1 14 16 15<br>1-0 5.94 14 0 0-0 2 16.2 15 11 11 | 1-3 9.25 13 4 0-0 0 24.1 38 26 25 3<br>1-5 3.15 26 0 0-0 0 40.0 38 25 14 2<br>1-0 15.88 3 1 0-0 0 5.2 8 10 10 2<br>1-0 4.33 11 0 0-0 0 27.0 26 16 13 1<br>1-0 2.38 10 0 0-0 3 22.2 21 7 6 0<br>1-1 4.38 8 0 0-0 1 1 12.1 12 7 6 0<br>- DNP: No Season -<br>1-0 7.36 15 0 0-0 0 18.1 14 16 15 3<br>1-0 5.94 14 0 0-0 2 16.2 15 11 11 0 | 1-3 9.25 13 4 0-0 0 24.1 38 26 25 3 1 1 1-5 3.15 26 0 0-0 0 40.0 38 25 14 2 6 1-0 15.88 3 1 0-0 0 5.2 8 10 10 2 1 1 1 1 1 1 0 3 1 1 1 1 1 0 1 3 1 1 1 1 | 1-3 9.25 13 4 0-0 0 24.1 38 26 25 3 1 21<br>1-5 3.15 26 0 0-0 0 40.0 38 25 14 2 6 14<br>1-0 15.88 3 1 0-0 0 5.2 8 10 10 2 1 6<br>1-0 4.33 11 0 0-0 0 27.0 26 16 13 1 0 4<br>1-0 2.38 10 0 0-0 3 22.2 21 7 6 0 3 6<br>1-1 4.38 8 0 0-0 1 12.1 12 7 6 0 2 4<br>- DNP: No Season -<br>1-0 7.36 15 0 0-0 0 18.1 14 16 15 3 9 20<br>1-0 5.94 14 0 0-0 2 16.2 15 11 11 0 3 12 | 1-3 9.25 13 4 0-0 0 24.1 38 26 25 3 1 21 17 1-5 3.15 26 0 0-0 0 40.0 38 25 14 2 6 14 23 1-0 15.88 3 1 0-0 0 5.2 8 10 10 2 1 6 7 1-0 15.88 3 1 0 0 0 0 27.0 26 16 13 1 0 4 25 1-0 2.38 10 0 0 0-0 3 22.2 21 7 6 0 3 6 30 1-1 4.38 8 0 0-0 1 12.1 12 7 6 0 2 4 16 1-0 NP: No Season - 1-0 7.36 15 0 0-0 0 18.1 14 16 15 3 9 20 22 1-0 5.94 14 0 0-0 2 16.2 15 11 11 0 3 12 35 | 1-3 9.25 13 4 0-0 0 24.1 38 26 25 3 1 21 17 5 1-5 3.15 26 0 0-0 0 40.0 38 25 14 2 6 14 23 6 1-0 15.88 3 1 0-0 0 5.2 8 10 10 2 1 6 7 2 16 14 15 16 15 3 1 0 0 0 0 27.0 26 16 13 1 0 4 25 4 16 0 2.38 10 0 0 0-0 3 22.2 21 7 6 0 3 6 30 2 11 4.38 8 0 0-0 1 12.1 12 7 6 0 2 3 6 0 2 4 16 2 - DNP: No Season - 1-0 7.36 15 0 0-0 0 18.1 14 16 15 3 9 20 22 1 1 0 7 0 5.94 14 0 0 0-0 2 16.2 15 11 11 0 3 12 35 4 |

## LADERA, Oswaldo OUTFIELDER

Born: February 14, 2003 in La Guaira, VZ

How Obtained: Signed by the Giants as a non-drafted free agent on July 2, 2019

First Pro Year: 2020 Signing Scout(s): Robert Moron

| YR   | CLUB            | AVG  | G  | AB | R | Н  | 2B | 3B  | HR  | RBI   | SH   | SF  | HP | BB-I | S0 | SB-CS | SLG  | OBP  | OPS  | Ε |
|------|-----------------|------|----|----|---|----|----|-----|-----|-------|------|-----|----|------|----|-------|------|------|------|---|
| 2020 |                 |      |    |    |   |    |    | - D | NP: | No Se | asor | ۱ - |    |      |    |       |      |      |      |   |
| 2021 | DSL Giants BlR  | .167 | 31 | 84 | 8 | 14 | 2  | 1   | 1   | 5     | 0    | 1   | 1  | 6-0  | 28 | 1-3   | .250 | .228 | .478 | 1 |
| Mino | r League Totals | .167 | 31 | 84 | 8 | 14 | 2  | 1   | 1   | 5     | 0    | 1   | 1  | 6-0  | 28 | 1-3   | .250 | .228 | .478 | 1 |

**WT:** 170

WT: 187

**WT:** 170

**WT:** 165

**HT:** 6-2

HT: 6-3

**HT:** 6-2

**HT:** 6-0

B/T: Right/Right

B/T: Right/Right

B/T: Switch/Right

## LAYA, Derwin INFIELDER

Born: September 15, 2003 in La Sabana, VZ

**How Obtained:** Signed by the Giants as a non-drafted free agent on January 15, 2021

First Pro Year: 2021 Signing Scout(s): Oscar Montero

| YR   | CLUB           | AVG  | G  | AB  | R  | Н  | 2B | 3B | HR | RBI | SH | SF | HP | BB-I | S0 | SB-CS | SLG  | OBP  | OPS  | Е  |
|------|----------------|------|----|-----|----|----|----|----|----|-----|----|----|----|------|----|-------|------|------|------|----|
| 2021 | DSL Giants OrR | .262 | 40 | 130 | 27 | 34 | 10 | 0  | 3  | 20  | 0  | 0  | 5  | 18-0 | 26 | 1-2   | .408 | .373 | .781 | 10 |

### LAYER, Abdiel INFIELDER

Born: August 9, 1998 in San Juan, PR

**High School:** Colegio Angel David (PR) HS **College:** Miami-Dade (FL) **How Obtained:** Giants 40th-round selection in the 2018 First-Year Player Draft

First Pro Year: 2018 Signing Scout(s): Jose Alou

**CAREER NOTES** 

**2018:** Led the AZL Giants Black in batting average (.289)...**Personal:** Was drafted by the Brewers in the 13th round in 2017.

| YR CLU    | B AVG            | G   | AB  | R  | Н   | 2B | 3B  | HR  | RBI   | SH   | SF  | HP | BB-I | S0  | SB-CS | SLG  | OBP  | OPS  | Ε  |
|-----------|------------------|-----|-----|----|-----|----|-----|-----|-------|------|-----|----|------|-----|-------|------|------|------|----|
| 2018 AZL  | Giants Bl-R .289 | 43  | 159 | 24 | 46  | 9  | 2   | 3   | 25    | 1    | 0   | 2  | 15-0 | 43  | 9-2   | .428 | .358 | .786 | 7  |
| Augu      | ısta-A .000      | 4   | 11  | 1  | 0   | 0  | 0   | 0   | 0     | 0    | 0   | 0  | 2-0  | 6   | 0-1   | .000 | .154 | .154 | 0  |
| 2019 AZL  | Giants Or-R .292 | 40  | 154 | 24 | 45  | 10 | 4   | 5   | 30    | 1    | 2   | 0  | 12-0 | 48  | 9-3   | .506 | .339 | .846 | 4  |
| Sale      | m-Keizer-A .182  | 3   | 11  | 2  | 2   | 1  | 0   | 0   | 1     | 0    | 0   | 0  | 1-0  | 2   | 0-0   | .273 | .250 | .523 | 0  |
| 2020      |                  |     |     |    |     |    | - D | NP: | No Se | asoı | n - |    |      |     |       |      |      |      |    |
| 2021 San. | Jose-A .212      | 84  | 307 | 46 | 65  | 11 | 3   | 13  | 46    | 2    | 1   | 3  | 22-0 | 123 | 7-1   | .394 | .270 | .664 | 14 |
| Minor Lea | gue Totals .246  | 174 | 642 | 97 | 158 | 31 | 9   | 21  | 102   | 4    | 3   | 5  | 52-0 | 222 | 25-7  | .421 | .306 | .727 | 25 |
|           |                  |     |     |    |     |    |     |     |       |      |     |    |      |     |       |      |      |      |    |

## LEMOS, Yeison INFIELDER

Born: September 6, 2002 in Azua, DR

How Obtained: Signed by the Giants as a non-drafted free agent on July 2, 2019

First Pro Year: 2020 Signing Scout(s): Jonathan Bautista

| YR   | CLUB            | AVG  | G  | AB  | R  | Н  | 2B | 3B  | HR    | RBI   | SH   | SF | HP | BB-I | S0 | SB-CS | SLG  | OBP  | OPS  | Е  |
|------|-----------------|------|----|-----|----|----|----|-----|-------|-------|------|----|----|------|----|-------|------|------|------|----|
| 2020 |                 |      |    |     |    |    |    | - D | NP: I | No Se | asor | -  |    |      |    |       |      |      |      |    |
| 2021 | DSL Giants BlR  | .225 | 44 | 151 | 32 | 34 | 8  | 2   | 5     | 29    | 0    | 1  | 4  | 14-1 | 49 | 5-0   | .404 | .306 | .710 | 10 |
| Mino | r League Totals | .225 | 44 | 151 | 32 | 34 | 8  | 2   | 5     | 29    | 0    | 1  | 4  | 14-1 | 49 | 5-0   | .404 | .306 | .710 | 10 |

295

B/T: Right/Right

### LESPE, Wueslly INFIELDER

**HT:** 6-0 **WT:** 165 **B/T:** Left/Right

Born: April 23, 2003 in Maracay, VZ

How Obtained: Signed by the Giants as a non-drafted free agent on July 2, 2019

First Pro Year: 2020 Signing Scout(s): Neriel Morillo

YR CLUB G AB R н 2B 3B HR RBI SH SF HP BB-I SO SB-CS SLG OBP OPS Ε 2020 - DNP: No Season -2021 DSL Giants Or.-R .244 31 78 16 2 14 N 18-0 29 386 Minor League Totals .244 31 78 16 19 1 2 2 14 O 3 2 18-0 29 5-2 .385 .386 .771

### **LLOVERA, Mauricio RIGHT-HANDED PITCHER**

HT: 5-11 WT: 224 B/T: Right/Right

#### MAJOR LEAGUE INVITE

### LONSWAY, Seth LEFT-HANDED PITCHER

**HT:** 6-3 **WT:** 195 **B/T:** Left/Left

Born: October 7, 1998 in St. Mary's, OH

**High School:** Celina (OH) HS **College:** Ohio State **How Obtained:** Giants sixth-round selection in the 2021 First-Year Player Draft

First Pro Year: 2021 Signing Scout(s): Todd Coryell

#### **CAREER NOTES**

**College:** Led the Buckeyes with 98 strikeouts in 68.0 innings in 2021 as a junior...ranked fourth in the Big Ten conference and 20th nationally in strikeouts-per-nine at 12.97 K/9.0ip, while also allowing the second-fewest hits-per-nine of any Big Ten pitcher at 5.29 H/9.0ip...had a career-best game vs. Indiana on April 3, striking out a career-high 17 batters in a 7.0-inning, two-hit shutout.

| YR   | CLUB           | W-L | ERA  | G | GS | CG-SHO | S۷ | ΙP  | Н | R | ER | HR | HB | BB | S0 | WP | AVG. |
|------|----------------|-----|------|---|----|--------|----|-----|---|---|----|----|----|----|----|----|------|
| 2021 | ACL Giants OrR | 0-0 | 7.20 | 4 | 4  | 0-0    | 0  | 5.0 | 5 | 4 | 4  | 1  | 0  | 0  | 10 | 0  | .250 |

## LOPEZ, Carlos LEFT-HANDED PITCHER

**HT:** 6-0 **WT:** 165 **B/T:** Left/Left

Born: August 31, 2002 in Morón, VZ

**How Obtained:** Signed by the Giants as a non-drafted free agent on November 13, 2019 **First Pro Year:** 2020 **Signing Scout(s):** Ciro Villalobos Jr.

| YR (   | CLUB           | W-L | ERA  | G  | GS | CG-SHO | SV  | IP      | Н     | R | ER | HR | HB | BB | S0 | WP | AVG. |
|--------|----------------|-----|------|----|----|--------|-----|---------|-------|---|----|----|----|----|----|----|------|
| 2020   |                |     |      |    |    | -      | DNF | : No Se | eason | - |    |    |    |    |    |    |      |
| 2021 [ | OSL Giants OrR | 1-2 | 3.66 | 14 | 0  | 0-0    | 1   | 19.2    | 11    | 9 | 8  | 0  | 3  | 12 | 27 | 2  | .175 |
| Minor  | League Totals  | 1-2 | 3.66 | 14 | 0  | 0-0    | 1   | 19.2    | 11    | 9 | 8  | 0  | 3  | 12 | 27 | 2  | .175 |

### **LUCIANO, Marco INFIELDER**

HT: 6-1 WT: 206 B/T: Right/Right

Born: September 10, 2001 in San Francisco de Macoris, DR

How Obtained: Signed by the Giants as a non-drafted free agent on July 2, 2018

First Pro Year: 2019 Signing Scout(s): Jonathan Bautista

#### CAREER NOTES

2022: Enters the season as the Giants top prospect according to Baseball America and the 17th-best prospect in the minors according to the same publication...2021: Played for the National League in the 2021 SiriusXM All-Star Futures Game...was also named MILB.com Organization All-Star and Low-A West Player of the Week on July 4 with San Jose ...2020: Ranked as the Giants #2 prospect and the #37 overall prospect according to MLB Pipeline...spent the season at the Giants Alternate Training Site...2019: Receiv... Suited up for the Scottsdale Scorpions in the Arizona Fall League following his 2021 season. Batted .253 (19-for-75) with three homers, 13 RBI and a .729 OPS in 21 games. Went 11-for-36 (.306) over his final 10 games. ed Baseball America Rookie-level All-Star honors as the DH after a standout first season of professional baseball...finished among the AZL league leaders in runs scored (46, 1st), homers (10, T-4th), RBI (38, T-6th), OBP (.438, 3rd), SLG (.616, 5th), OPS (1.054, 4th) and total bases (90, T-9th)...earned a late-season promotion to short-season Salem-Keizer where he appeared in nine games and hit four doubles while driving in four runs...International: Was ranked as the No. 2 international prospect in the 2018 class by Baseball America...ranked by Baseball America as the Giants No. 2 prospect in the system entering the 2019 season.

| YR CLUB             | AVG  | G   | AB  | R   | Н   | 2B | 3B  | HR  | RBI   | SH    | SF  | HP | BB-I | S0  | SB-CS | SLG  | OBP  | OPS   | Е  |
|---------------------|------|-----|-----|-----|-----|----|-----|-----|-------|-------|-----|----|------|-----|-------|------|------|-------|----|
| 2019 AZL Giants OrF | 322. | 38  | 146 | 46  | 47  | 9  | 2   | 10  | 38    | 0     | 1   | 4  | 27-0 | 39  | 8-6   | .616 | .438 | 1.055 | 11 |
| Salem-Keizer-A      | .212 | 9   | 33  | 6   | 7   | 4  | 0   | 0   | 4     | 0     | 0   | 0  | 5-0  | 6   | 1-0   | .333 | .316 | .649  | 2  |
| 2020                |      |     |     |     |     |    | - D | NP: | No Se | easoi | n - |    |      |     |       |      |      |       |    |
| 2021 San Jose-A     | .278 | 70  | 266 | 52  | 74  | 14 | 3   | 18  | 57    | 0     | 1   | 3  | 38-0 | 68  | 5-5   | .556 | .373 | .929  | 15 |
| Eugene-A            | .217 | 36  | 129 | 16  | 28  | 3  | 2   | 1   | 14    | 0     | 3   | 3  | 10-0 | 54  | 1-0   | .295 | .283 | .578  | 7  |
| Minor League Totals | .272 | 153 | 574 | 120 | 156 | 30 | 7   | 29  | 113   | 0     | 5   | 10 | 80-0 | 167 | 15-11 | .500 | .368 | .868  | 35 |

B/T: Right/Right

B/T: Left/Left

B/T: Right/Right

### LUMBERT, Evan RIGHT-HANDED PITCHER HT: 6-0 WT: 175 B/T: Left/Right

**Born:** May 10, 1996 in Orlando, FL

**High School:** Boone (FL) HS **College:** Florida Gulf Coast University

**How Obtained:** Giants 24th-round selection in the 2019 First-Year Player Draft **First Pro Year:** 2019 **Signing Scout(s):** Jose Alou

**CAREER NOTES** 

**College:** As a senior, appeared in 14 games (13 starts) and finished the season 6-3 with a 3.95 ERA...became the Saturday starter in FGCU's weekend rotation and took a perfect game into 7.0 innings at No. 5 Florida...posted an ERA under 2.00 through his first five games....as a junior, went 6-3 with a 3.11 ERA, striking out 66 over 63.2 innings.

| YR CLUB             | W-L | ERA  | G  | GS | CG-SHO | sv  | IP       | Н    | R  | ER | HR | HB | BB | S0 | WP | AVG. |
|---------------------|-----|------|----|----|--------|-----|----------|------|----|----|----|----|----|----|----|------|
| 2019 AZL Giants-R   | 0-0 | 0.00 | 1  | 0  | 0-0    | 0   | 2.0      | 2    | 0  | 0  | 0  | 1  | 0  | 0  | 0  | .286 |
| 2019 AZL Giants OrR | 3-0 | 1.80 | 7  | 0  | 0-0    | 1   | 10.0     | 7    | 3  | 2  | 0  | 0  | 8  | 7  | 3  | .212 |
| 2020                |     |      |    |    | -      | DNF | P: No Se | ason | -  |    |    |    |    |    |    |      |
| 2021 ACL Giants OrR | 2-2 | 1.59 | 15 | 0  | 0-0    | 2   | 22.2     | 18   | 10 | 4  | 2  | 5  | 11 | 25 | 1  | .234 |
| Minor League Totals | 5-2 | 1.56 | 23 | 0  | 0-0    | 3   | 34.2     | 27   | 13 | 6  | 2  | 6  | 19 | 32 | 4  | .231 |

**HT:** 6-3

**HT:** 6-1

WT: 205

WT: 188

WT: 187

## MADISON, Ben RIGHT-HANDED PITCHER

Born: September 15, 1997 in Benton, AR
High School: Benton (AR) HS

College: Crowder (MO) / Central Baptist (AR)

How Obtained: Giants ninth-round selection in the 2018 First-Year Player Draft

First Pro Year: 2018 Signing Scout(s): Jared Schlehuber

#### **CAREER NOTES**

**College:** Started his college career at Crowder College before transferring to Central Baptist College...he became the first player to be drafted from CBC...was the NCAA Central Region Pitcher of the Year in 2018 and led NAIA in strikeouts with 172 and strikeouts per 9.0 innings (16.01).

| YR CLUB             | W-L | ERA  | G  | GS | CG-SHO | S۷    | IP       | Н     | R  | ER | HR | HB | BB | S0 | WP | AVG. |
|---------------------|-----|------|----|----|--------|-------|----------|-------|----|----|----|----|----|----|----|------|
| 2018 AZL Giants OrR | 0-0 | 3.38 | 9  | 9  | 0-0    | 0     | 16.0     | 14    | 9  | 6  | 0  | 1  | 9  | 23 | 2  | .226 |
| 2019 Augusta-A      | 4-0 | 4.58 | 8  | 0  | 0-0    | 0     | 19.2     | 16    | 11 | 10 | 1  | 2  | 7  | 19 | 5  | .219 |
| Salem-Keizer-A      | 2-0 | 1.95 | 15 | 0  | 0-0    | 1     | 27.2     | 18    | 8  | 6  | 0  | 3  | 16 | 33 | 8  | .194 |
| 2020                |     |      |    |    |        | - DNF | P: No Si | eason | -  |    |    |    |    |    |    |      |
| 2021                |     |      |    |    |        | - D   | NP: Inj  | ury - |    |    |    |    |    |    |    |      |
| Minor League Totals | 6-0 | 3.13 | 32 | 9  | 0-0    | 1     | 63.1     | 48    | 28 | 22 | 1  | 6  | 32 | 75 | 15 | .211 |

### MADURO, Jediael OUTFIELDER

Born: December 26, 2003 in Willemstad, CW

**How Obtained:** Signed by the Giants as a non-drafted free agent on January 15, 2021

First Pro Year: 2021 Signing Scout(s): Rogelio Castillo

| YK   | CLUB           | AVG  | G  | AB | ĸ  | н  | 28 | 3B | HK | KBI | SH | SF | HP | RR-I | SU | SB-CS | SLG  | ORP  | OPS  | E |
|------|----------------|------|----|----|----|----|----|----|----|-----|----|----|----|------|----|-------|------|------|------|---|
| 2021 | DSL Giants OrR | .250 | 29 | 84 | 14 | 21 | 3  | 0  | 1  | 17  | 0  | 1  | 2  | 20-0 | 16 | 2-1   | .321 | .402 | .723 | 2 |

#### MALAVE, German J. RIGHT-HANDED PITCHER

Born: October 23, 2000 in Cumaná, VZ

How Obtained: Signed by the Giants as a non-drafted free agent on August 25, 2020

First Pro Year: 2021 Signing Scout(s): Jonathan Arraiz

| YR   | CLUB           | W-L | ERA  | G | GS | CG-SHO | sv | IP   | Н  | R  | ER | HR | HB | BB | S0 | WP | AVG. |
|------|----------------|-----|------|---|----|--------|----|------|----|----|----|----|----|----|----|----|------|
| 2021 | DSL Giants OrR | 1-2 | 3.46 | 9 | 7  | 0-0    | 0  | 26.0 | 24 | 21 | 10 | 0  | 4  | 16 | 23 | 4  | .238 |

## MALDONADO, Gerelmi RIGHT-HANDED PITCHER HT: 6-2 WT: 170 B/T: Right/Right

Born: December 21, 2003 in Palo Negro, VZ

**How Obtained:** Signed by the Giants as a non-drafted free agent on January 15, 2021 **First Pro Year:** 2021 **Signing Scout(s):** Robert Moron

| YR  | CLUB           | W-L | ERA  | G  | GS | CG-SHO | S۷ | IΡ   | н  | ĸ  | ER | HK | HB | BB | SU | WP | AVG. |  |
|-----|----------------|-----|------|----|----|--------|----|------|----|----|----|----|----|----|----|----|------|--|
| 202 | DSL Giants BlR | 2-1 | 5.22 | 13 | 6  | 0-0    | 0  | 29.1 | 25 | 19 | 17 | 0  | 5  | 17 | 30 | 1  | .227 |  |

### MANZANO, Mikell RIGHT-HANDED PITCHER

**HT:** 6-0 **WT:** 140

B/T: Right/Right

Born: November 30, 2002 in Ocumare del Tuy, VZ

How Obtained: Signed by the Giants as a non-drafted free agent on July 2, 2019

First Pro Year: 2020 Signing Scout(s): Abner Abreu

**CAREER NOTES** 

**2021:** His 70 strikeouts were eighth-most in all Dominican Summer League...also led the DSL Giants Orange in strikeouts, innings pitched (48.1) and WHIP (1.14).

| YR   | CLUB             | W-L | ERA  | G  | GS | CG-SHO | sv  | IP     | Н     | R  | ER | HR | НВ | BB | S0 | WP | AVG. |
|------|------------------|-----|------|----|----|--------|-----|--------|-------|----|----|----|----|----|----|----|------|
| 2020 | )                |     |      |    |    | -      | DNF | : No S | eason | -  |    |    |    |    |    |    |      |
| 2021 | DSL Giants OrR   | 3-4 | 3.54 | 12 | 11 | 0-0    | 0   | 48.1   | 50    | 30 | 19 | 3  | 0  | 5  | 70 | 1  | .249 |
| Mino | or League Totals | 3-4 | 3.54 | 12 | 11 | 0-0    | 0   | 48.1   | 50    | 30 | 19 | 3  | 0  | 5  | 70 | 1  | .249 |

### MARCIANO, Joey LEFT-HANDED PITCHER

**HT:** 6-5 **WT:** 250

B/T: Left/Left

Born: January 11, 1995 in Carbondale, IL

How Obtained: Giants 36th-round selection in the 2017 First-Year Player Draft

High School: Roberto Clemente (IL) HS College: Southern Illinois (IL) / John A. Logan (IL)

First Pro Year: 2017 Signing Scout(s): Todd Coryell

**CAREER NOTES** 

2021: Had retired during the 2019 season but returned to professional baseball ahead of last year and spent the season with Double-A Richmond...combined with starter Matt Frisbee and fellow relievers Matt Seelinger and Patrick Ruotolo to throw the first nine-inning no hitter in Richmond Flying Squirrels history on May 14, 2021 at Harrisburg...2018: Named a SAL Mid-Season All-Star...2017: Named a Post-Season AZL All-Star... College: Played two seasons at John A. Logan College before transferring to Southern Illinois University... Personal: Did not start playing baseball until age 15...related to boxer Rocky Marciano.

| YR CLUB             | W-L   | ERA  | G   | GS | CG-SHO | S۷   | IP      | Н      | R   | ER | HR | НВ | ВВ | S0  | WP | AVG. |
|---------------------|-------|------|-----|----|--------|------|---------|--------|-----|----|----|----|----|-----|----|------|
| 2017 AZL Giants-R   | 4-1   | 1.57 | 15  | 3  | 0-0    | 0    | 28.2    | 22     | 10  | 5  | 1  | 1  | 12 | 26  | 2  | .212 |
| 2018 Augusta-A      | 4-3   | 2.58 | 15  | 14 | 0-0    | 0    | 80.1    | 74     | 30  | 23 | 3  | 1  | 22 | 71  | 7  | .246 |
| San Jose-A          | 1-4   | 8.33 | 13  | 4  | 0-0    | 0    | 31.1    | 35     | 30  | 29 | 11 | 1  | 15 | 26  | 1  | .280 |
| 2019 San Jose-A     | 2-1   | 4.75 | 27  | 0  | 0-0    | 1    | 41.2    | 40     | 28  | 22 | 4  | 1  | 23 | 46  | 3  | .248 |
| 2020                |       |      |     |    |        | - DI | NP: Ret | ired - |     |    |    |    |    |     |    |      |
| 2021 Richmond-AA    | 3-4   | 3.09 | 39  | 0  | 0-0    | 4    | 46.2    | 38     | 22  | 16 | 4  | 0  | 16 | 59  | 1  | .220 |
| Minor League Totals | 14-13 | 3.74 | 109 | 21 | 0-0    | 5    | 228.2   | 209    | 120 | 95 | 23 | 4  | 88 | 228 | 14 | .242 |

#### MARTE, Melvin RIGHT-HANDED PITCHER

HT: 6-2

**WT:** 178

B/T: Right/Right

Born: July 15, 2000 in Villa Tapia, DR

How Obtained: Signed by the Giants as a non-drafted free agent on July 2, 2018

First Pro Year: 2019 Signing Scout(s): Luis Polonia Jr.

**CAREER NOTES** 

2021: Missed the entire season with a right shoulder injury.

| YR CLUB             | W-L | ERA  | G  | GS | CG-SHO | S۷  | IP       | Н     | R  | ER | HR | НВ | ВВ | S0 | WP | AVG. |
|---------------------|-----|------|----|----|--------|-----|----------|-------|----|----|----|----|----|----|----|------|
| 2019 DSL Giants-R   | 2-3 | 3.08 | 23 | 0  | 0-0    | 2   | 38.0     | 36    | 19 | 13 | 0  | 2  | 17 | 35 | 10 | .240 |
| 2020                |     |      |    |    | -      | DNF | P: No Se | eason | -  |    |    |    |    |    |    |      |
| 2021                |     |      |    |    |        | - D | NP: Inj  | ury - |    |    |    |    |    |    |    |      |
| Minor League Totals | 2-3 | 3.08 | 23 | 0  | 0-0    | 2   | 38.0     | 36    | 19 | 13 | 0  | 2  | 17 | 35 | 10 | .240 |

### MARTÍNEZ, Carlos RIGHT-HANDED PITCHER

**HT:** 6-0 **WT:** 200

B/T: Right/Right

MAJOR LEAGUE INVITE

## MARTINEZ, Jorge RIGHT-HANDED PITCHER

**HT:** 6-0

**WT:** 161

B/T: Right/Right

Born: November 6, 2001 in Barranguilla, Colombia

How Obtained: Signed by the Giants as a non-drafted free agent on July 3, 2019

First Pro Year: 2020 Signing Scout(s): Daniel Mavarez

| YR CLUB             | W-L | ERA  | G | GS | CG-SHO | S۷  | IP      | Н     | R  | ER | HR | HB | BB | S0 | WP | AVG. |
|---------------------|-----|------|---|----|--------|-----|---------|-------|----|----|----|----|----|----|----|------|
| 2020                |     |      |   |    | -      | DNF | : No Se | eason | -  |    |    |    |    |    |    |      |
| 2021 DSL Giants BlR | 0-4 | 4.50 | 7 | 7  | 0-0    | 0   | 26.0    | 27    | 20 | 13 | 0  | 3  | 11 | 27 | 6  | .270 |
| Minor League Totals | 0-4 | 4.50 | 7 | 7  | 0-0    | 0   | 26.0    | 27    | 20 | 13 | 0  | 3  | 11 | 27 | 6  | .270 |

B/T: Right/Right

B/T: Left/Right

B/T: Left/Left

MARTINEZ, Rafael RIGHT-HANDED PITCHER HT: 6-0 WT: 160 B/T: Right/Right

Born: April 18, 2000 in Bolivar, VZ

How Obtained: Signed by the Giants as a non-drafted free agent on July 2, 2016

First Pro Year: 2017 Signing Scout(s): Jonathan Arraiz

YR CLUB W-L ERA G GS CG-SHO SV ΙP н R ER HR нв BB S0 WP AVG. 2017 - DNP: Injured -2018 DSL Giants-R 2-0 3.00 3 0 0-0 3.0 1 0 0 3 2 1 .091 2019 DSL Giants-R 2-3 4.06 14 7 0-0 N 37.2 36 24 17 1 4 14 32 9 .254 DNP: No Season 9 2021 ACL Giants Bl.-R 2-6 7 88 13  $\cap$ Λ 48 N 64 4.7 1,2 Ω 4 28 55 5 300 Minor League Totals 6-9 6.09 16 0-0 O 88.2 101 72 60 10 45 89 15 .281

## MARTORANO, Brandon CATCHER HT: 6-2 WT: 198

Born: January 6, 1998 in Marlboro, NJ

**High School:** Christian Brothers Academy (NY) **College:** UNC Chapel Hill **How Obtained:** Giants 16th-round selection in the 2019 First-Year Player Draft

First Pro Year: 2019 Signing Scout(s): Mark O'Sullivan

### **CAREER NOTES**

High School: Was originally drafted by Arizona in the 30th round of the 2016 First-Year Player Draft before attending UNC Chapel Hill...won a gold medal with USA Baseball in 2013.

| YR CLUB        | AVG         | G  | AB  | R  | Н  | 2B | 3B  | HR  | RBI   | SH    | SF  | HP | BB-I | S0  | SB-CS | SLG   | OBP   | OPS   | Ε |
|----------------|-------------|----|-----|----|----|----|-----|-----|-------|-------|-----|----|------|-----|-------|-------|-------|-------|---|
| 2019 AZL Giant | s-BlR.238   | 5  | 21  | 4  | 5  | 1  | 1   | 1   | 3     | 0     | 0   | 0  | 0-0  | 10  | 0-0   | .524  | .238  | .762  | 0 |
| Salem-Ke       | izer-A .260 | 29 | 96  | 13 | 25 | 3  | 0   | 3   | 22    | 1     | 2   | 0  | 17-0 | 36  | 1-0   | .385  | .365  | .751  | 1 |
| 2020           |             |    |     |    |    |    | - D | NP: | No Se | easoi | n - |    |      |     |       |       |       |       |   |
| 2021 Eugene-A  | .333        | 25 | 75  | 17 | 25 | 5  | 3   | 2   | 8     | 0     | 1   | 3  | 16-0 | 27  | 4-0   | .560  | .463  | 1.023 | 2 |
| Richmond       | -AA .176    | 38 | 119 | 14 | 21 | 4  | 0   | 6   | 20    | 0     | 2   | 2  | 21-0 | 44  | 2-0   | .361  | .306  | .667  | 3 |
| Sacramento     | 000.1 AAA-c | 1  | 1   | 1  | 1  | 0  | 0   | 1   | 1     | 0     | 0   | 0  | 0-0  | 0   | 0-0   | 4.000 | 1.000 | 5.000 | 0 |
| Minor League T | otals .247  | 98 | 312 | 49 | 77 | 13 | 4   | 13  | 54    | 1     | 5   | 5  | 54-0 | 117 | 7-0   | .439  | .362  | .801  | 6 |

**HT:** 6-1

HT: 6-3

**WT:** 200

WT: 220

### MATHENY, Shane INFIELDER

Born: June 5, 1996 in Bremerton, WA

#### **CAREER NOTES**

**College:** Played three seasons at Washington State University...made the All-Pac 12 team as a junior...started all 56 games as a freshman.

| YR CLUB             | AVG  | G   | AB  | R   | Н   | 2B | 3B  | HR  | RBI   | SH   | SF  | HP | BB-I  | S0  | SB-CS | SLG  | OBP  | OPS  | Е  |
|---------------------|------|-----|-----|-----|-----|----|-----|-----|-------|------|-----|----|-------|-----|-------|------|------|------|----|
| 2017 Salem-Keizer-A | .284 | 34  | 102 | 13  | 29  | 5  | 0   | 0   | 12    | 0    | 0   | 1  | 15-0  | 20  | 4-2   | .333 | .381 | .715 | 7  |
| 2018 Augusta-A      | .205 | 92  | 317 | 38  | 65  | 4  | 2   | 6   | 33    | 0    | 5   | 5  | 36-1  | 109 | 2-4   | .287 | .292 | .579 | 5  |
| 2019 Augusta-A      | .212 | 92  | 339 | 44  | 72  | 16 | 2   | 7   | 43    | 1    | 4   | 4  | 42-1  | 112 | 1 - 1 | .333 | .303 | .637 | 16 |
| San Jose-A          | .316 | 14  | 57  | 10  | 18  | 3  | 0   | 3   | 9     | 0    | 0   | 0  | 4-0   | 14  | 0-0   | .526 | .361 | .887 | 1  |
| 2020                |      |     |     |     |     |    | - D | NP: | No Se | asoı | n - |    |       |     |       |      |      |      |    |
| 2021 Richmond-AA    | .207 | 58  | 174 | 26  | 36  | 10 | 1   | 4   | 16    | 1    | 2   | 1  | 33-0  | 67  | 3-1   | .345 | .333 | .678 | 5  |
| Minor League Totals | .222 | 290 | 989 | 131 | 220 | 38 | 5   | 20  | 113   | 2    | 11  | 11 | 130-2 | 322 | 10-8  | .332 | .316 | .648 | 34 |
|                     |      |     |     |     |     |    |     |     |       |      |     |    |       |     |       |      |      |      |    |

## MATHISEN, Wyatt OUTFIELDER

**MAJOR LEAGUE INVITE** 

MATOS, Luis OUTFIELDER

HT: 6-1

HT: 6-2

**HT:** 6-2

HT: 6-2

WT: 170

**WT:** 180

**WT:** 165

WT: 160

B/T: Right/Right

B/T: Left/Right

B/T: Right/Right

B/T: Left/Left

Born: January 28, 2002 in Valera, VZ

How Obtained: Signed by the Giants as a non-drafted free agent on July 2, 2018

First Pro Year: 2019 Signing Scout(s): Edgar Fernandez

**CAREER NOTES** 

**2022:** Enters the season as the third-best prospect in the Giants system according to *Baseball America*...**2021:** Led all Low-A batters in RBI (86), doubles (35), hits (141), total bases (223) and extra-base hits (51) and ranked second in runs (84) and seventh in batting average (.313)...named an MiLB.com Organization All-Star...also received Low-A West Offensive Player of the Week honors for the week of August 1...**2019:** Started at the DSL Giants and earned a promotion stateside to the AZL Giants at the end of their season...his .362 average was third-best in the Dominican League and sixth-best in all rookie-level, while his 25 combined doubles were most among players in the rookie level...led the DSL Giants in average (.362), hits (85), RBI (47), stolen bases (20), doubles (24), runs (65), OPS (1.050), slugging (.570) and OBP (.550)...is ranked the Giants No. 25 prospect according to *MLB.com*.

| YR CLUB      | AVG          | G   | AB  | R   | Н   | 2B | 3B  | HR  | RBI   | SH   | SF  | HP | BB-I | S0 | SB-CS | SLG  | OBP  | OPS   | Ε |
|--------------|--------------|-----|-----|-----|-----|----|-----|-----|-------|------|-----|----|------|----|-------|------|------|-------|---|
| 2019 DSL Gia | ints-R .362  | 55  | 235 | 60  | 85  | 24 | 2   | 7   | 47    | 0    | 4   | 12 | 19-0 | 30 | 20-2  | .570 | .430 | 1.000 | 2 |
| AZL Gia      | nts OrR .438 | 5   | 16  | 5   | 7   | 1  | 0   | 0   | 1     | 0    | 0   | 3  | 1-0  | 1  | 1 - 1 | .500 | .550 | 1.050 | 0 |
| 2020         |              |     |     |     |     |    | - D | NP: | No Se | asoı | n - |    |      |    |       |      |      |       |   |
| 2021 San Jos | e-A .313     | 109 | 451 | 84  | 141 | 35 | 1   | 15  | 86    | 0    | 5   | 7  | 28-0 | 61 | 21-5  | .494 | .358 | .852  | 6 |
| Minor Leagu  | Totals: .332 | 169 | 702 | 149 | 233 | 60 | 3   | 22  | 134   | 0    | 9   | 22 | 48-0 | 92 | 42-8  | .520 | .388 | .908  | 8 |

### McCRAY, Grant OUTFIELDER

**Born:** December 7, 2000 in Billings, MT **High School:** Lakewood Ranch (FL) HS

How Obtained: Giants third-round selection in the 2019 First-Year Player Draft

First Pro Year: 2019 Signing Scout(s): Jim Gabella

**CAREER NOTES** 

2019: Hit .270 with five doubles, 11 RBI and 17 stolen bases in his first professional season with the AZL Giants-Black.

| YR   | CLUB             | AVG  | G  | AB  | R  | Н  | 2B | 3B  | HR  | RBI   | SH   | SF  | HP | BB-I | S0  | SB-CS | SLG  | OBP  | OPS  | Ε |
|------|------------------|------|----|-----|----|----|----|-----|-----|-------|------|-----|----|------|-----|-------|------|------|------|---|
| 2019 | AZL Giants BlF   | .270 | 48 | 185 | 43 | 50 | 5  | 2   | 1   | 11    | 1    | 1   | 3  | 30-0 | 54  | 17-13 | .335 | .379 | .714 | 3 |
| 2020 |                  |      |    |     |    |    |    | - D | NP: | No Se | asor | ٦ - |    |      |     |       |      |      |      |   |
| 2021 | ACL Giants OrF   | 309  | 21 | 55  | 16 | 17 | 3  | 1   | 1   | 6     | 0    | 1   | 0  | 9-0  | 20  | 3-1   | .455 | .400 | .855 | 0 |
|      | San Jose-A       | .250 | 24 | 80  | 8  | 20 | 2  | 2   | 2   | 12    | 1    | 1   | 0  | 6-0  | 30  | 4-1   | .400 | .299 | .699 | 2 |
| Mino | r League Totals: | .272 | 93 | 320 | 67 | 87 | 10 | 5   | 4   | 29    | 2    | 3   | 3  | 45-0 | 104 | 24-15 | .372 | .364 | .736 | 5 |

## McDONALD, Trevor RIGHT-HANDED PITCHER

**Born:** February 26, 2001 in Mobile, AL **High School:** George County (MS) HS

**How Obtained:** Giants 11th-round selection in the 2019 First-Year Player Draft **First Pro Year:** 2019 **Signing Scout(s):** Jeff Wood

CAREER NOTES

**2021:** Led the ACL Giants Orange in innings pitched (67.2) and co-led the team in strikeouts (69)...**Personal:** Was originally committed to play at the University of South Alabama prior to signing with the Giants.

| YR CLUB             | W-L | ERA   | G  | GS | CG-SHO | S۷    | IP       | Н     | R  | ER | HR | НВ | ВВ | S0 | WP | AVG. |
|---------------------|-----|-------|----|----|--------|-------|----------|-------|----|----|----|----|----|----|----|------|
| 2019 AZL Giants BlR | 0-0 | 2.25  | 3  | 3  | 0-0    | 0     | 4.0      | 2     | 1  | 1  | 0  | 0  | 2  | 8  | 0  | .143 |
| 2020                |     |       |    |    |        | - DNF | P: No Se | eason | -  |    |    |    |    |    |    |      |
| 2021 ACL Giants OrR | 2-3 | 3.86  | 15 | 13 | 0-0    | 0     | 67.2     | 67    | 35 | 29 | 3  | 10 | 31 | 69 | 15 | .266 |
| San Jose-A          | 0-1 | 10.13 | 1  | 1  | 0-0    | 0     | 2.2      | 4     | 7  | 3  | 1  | 2  | 3  | 2  | 1  | .333 |
| Minor League Totals | 2-4 | 4.00  | 19 | 17 | 0-0    | 0     | 74.1     | 73    | 43 | 33 | 4  | 12 | 36 | 79 | 16 | .263 |

### McINTYRE, Donovan OUTFIELDER

**Born:** December 10, 2002 in Chicago, IL **High School:** Marian Catholic (IL) HS

**How Obtained:** Giants 11th-round selection in the 2021 First-year Player Draft. **First Pro Year:** 2021 **Signing Scout(s):** DJ Jauss

**CAREER NOTES** 

High School: Was named to the Class 3A Illinois High School Baseball Coaches Association All-State team in 2021.

YR CLUB AVG G AB R H 2B 3B HR RBI SF HP BB-I SO SB-CS SLG OBP OPS E

SFGIANTS.COM

HT: 6-0 WT: 190 B/T: Left/Left

WT: 162

WT: 205

B/T: Right/Right

B/T: Left/Left

**HT:** 6-3

MEDINA, Nomar LEFT-HANDED PITCHER Born: November 23, 2002 in Santo Domingo, DR

How Obtained: Signed by the Giants as a non-drafted free agent on September 11, 2020

First Pro Year: 2021 Signing Scout(s): Jonathan Bautista

YR CLUB CG-SHO SV н R вв AVG. W-L ERA G GS ER HR HB S<sub>0</sub> WP 2021 ACL Giants Or.-R 2-1 2 57 35.0 3/ 12 10 12 37 258

MINOR LEAGUE BIOS

### **MERCEDES, Manuel RIGHT-HANDED PITCHER**

Born: September 21, 2002 in Monte Plata, DR

How Obtained: Signed by the Giants as a non-drafted free agent on July 2, 2019

First Pro Year: 2020 Signing Scout(s): Luis Polonia Jr. & Gabriel Elias

| YR CLUB             | W-L | ERA  | G  | GS | CG-SHO | sv  | IP      | Н     | R  | ER | HR | НВ | ВВ | S0 | WP | AVG. |
|---------------------|-----|------|----|----|--------|-----|---------|-------|----|----|----|----|----|----|----|------|
| 2020                |     |      |    |    | -      | DNF | : No Se | eason | -  |    |    |    |    |    |    |      |
| 2021 ACL Giants OrR | 3-3 | 5.11 | 14 | 13 | 0-0    | 0   | 56.1    | 61    | 38 | 32 | 5  | 7  | 25 | 62 | 7  | .277 |
| Minor League Totals | 3-3 | 5.11 | 14 | 13 | 0-0    | 0   | 56.1    | 61    | 38 | 32 | 5  | 7  | 25 | 62 | 7  | .277 |

### MIKULSKI, Matt LEFT-HANDED PITCHER

Born: May 8, 1999 in Mohegan Lake, NY

High School: Lakeland (NY)/ Kennedy Catholic (NY) HS College: Fordham University How Obtained: Giants second-round selection in the 2021 First-year Player Draft

First Pro Year: 2021 Signing Scout(s): John DiCarlo

### **CAREER NOTES**

2022: Enters the season ranked as the Giants seventh-best prospect according to Baseball America...College: Became the second-highest drafted player out of Fordham behind Pete Harnisch - a 1987 supplemental first-round pick selection by Baltimore (No. 27 overall)...made 11 starts for Fordham in 2021, going 9-0 with a 1.45 ERA while striking out 124 of the 265 batters he faced (46.8%) over 68.1 innings...was named both a Golden Spikes Award semifinalist and the Atlantic 10 Pitcher of the Year.

| YR  | CLUB             | W-L | ERA  | G | GS | CG-SHO | S۷ | ΙP  | Н | R | ER | HR | HB | BB | S0 | WP | AVG. |
|-----|------------------|-----|------|---|----|--------|----|-----|---|---|----|----|----|----|----|----|------|
| 202 | I ACL Giants BlR | 0-0 | 1.80 | 4 | 4  | 0-0    | 0  | 5.0 | 4 | 2 | 1  | 0  | 0  | 3  | 5  | 1  | .235 |

# MILLAN, Antonio LEFT-HANDED PITCHER

WT: 165

**HT:** 6-2

HT: 5-9

Born: January 14, 2003 in Puerto La Cruz, VZ

How Obtained: Signed by the Giants as a non-drafted free agent on August 3, 2021

First Pro Year: Signed for 2022 Signing Scout(s): Oscar Montero

### MONEGRO, Roberto RIGHT-HANDED PITCHER

WT: 140

**HT:** 5-10 **WT:** 150

B/T: Right/Right

B/T: Left/Right

B/T: Left/Left

Born: November 15, 2001 in San Pedro de Macoris, DR

How Obtained: Signed by the Giants as a non-drafted free agent on July 2, 2018

First Pro Year: 2019 Signing Scout(s): Jesus Stephens

#### **CAREER NOTES**

2021: Was converted into a pitching role and made 14 appearances in the mound for the DSL Giants Orange.

| YR   | CLUB            | AVG  | G  | AB  | R  | Н  | 2B | 3B  | HR  | RBI   | SH   | SF  | HP | BB-I | SO | SB-CS | SLG  | OBP  | OPS  | Е  |
|------|-----------------|------|----|-----|----|----|----|-----|-----|-------|------|-----|----|------|----|-------|------|------|------|----|
| 2019 | DSL Giants-R    | .239 | 51 | 184 | 33 | 44 | 6  | 3   | 0   | 17    | 0    | 0   | 4  | 26-0 | 57 | 3-1   | .304 | .346 | .650 | 25 |
| 2020 |                 |      |    |     |    |    |    | - D | NP: | No Se | asor | n - |    |      |    |       |      |      |      |    |
| Mino | r League Totals | .239 | 51 | 184 | 33 | 44 | 6  | 3   | 0   | 17    | 0    | 0   | 4  | 26-0 | 57 | 3-1   | .304 | .346 | .650 | 25 |
|      | -               |      |    |     |    |    |    |     |     |       |      |     |    |      |    |       |      |      |      |    |

| , | YR   | CLUB           | W-L | ERA  | G  | GS | CG-SHO | S۷ | ΙP   | Н  | R  | ER | HR | ΗВ | BB | S0 | WP | AVG. |  |
|---|------|----------------|-----|------|----|----|--------|----|------|----|----|----|----|----|----|----|----|------|--|
|   | 2021 | DSL Giants OrR | 2-2 | 4.19 | 14 | 0  | 0-0    | 1  | 19.1 | 18 | 10 | 9  | 3  | 0  | 3  | 22 | 4  | .240 |  |

### **MONTERO, Eduardo CATCHER**

Born: October 26, 2003 in Acarigua, VZ

How Obtained: Signed by the Giants as a non-drafted free agent on January 15, 2021

First Pro Year: 2019 Signing Scout(s): Oscar Moreno

| TR CLUB AVU                | U  | AD | ĸ | п | ZD | 3D | пк | KDI | эп | эг | пР | DD-I | 30 | 30-63 | SLU   | UDP  | UPS   | _ |
|----------------------------|----|----|---|---|----|----|----|-----|----|----|----|------|----|-------|-------|------|-------|---|
| 2021 DSL Giants OrR .189   | 14 | 37 | 4 | 7 | 2  | 0  | 0  | 6   | 0  | 0  | 0  | 7-0  | 7  | 0-0   | .243  | .318 | .561  | 2 |
| DSL Giants BlR .500        | 1  | 2  | 1 | 1 | 1  | 0  | 0  | 2   | 0  | 0  | 0  | 0-0  | 0  | 0-0   | 1.000 | .500 | 1.500 | 0 |
| Minor League Totals .205 1 | 15 | 39 | 5 | 8 | 3  | 0  | 0  | 8   | 0  | 0  | 0  | 7-0  | 7  | 0-0   | .282  | .326 | .608  | 2 |

**MORA, Edison INFIELDER** 

HT: 6-2

**WT:** 165

B/T: Right/Right

Born: August 13, 2000 in Villalba, PR

How Obtained: Giants seventh-round selection in the 2018 First-Year Player Draft

First Pro Year: 2018 Signing Scout(s): Junior Roman

YR G AB R н 2B 3B HR RBI SH SF HP BB-I SO SB-CS SLG OBP AVG OPS Е 9-0 .178 2018 AZL Giants Or.-R .156 37 135 16 21 3 Λ 6 Λ n 2 53 2-1 22/ /<sub>1</sub>02 1 / 2019 AZL Giants Or.-R .250 132 24 33 5 n 12 N 3 1 15-0 37 11-2 303 325 628 6 2020 NNP: No Season 2021 ACL Giants Or.-R .273 30 19 U 6 12-0 23 8-0 400 372 San Inse-A 2/12 31 QQ 19 2/ 2 13-N 31 ∩ - 1 333 3/18 681 Minor League Totals .227 137 476 84 108 14 5 3 48 4 13 49-0 144 21-4 .296 .314 .610 25

MORA, Miguel RIGHT-HANDED PITCHER

**HT:** 6-2 **WT:** 187

B/T: Right/Right

Born: November 4, 2001 in Sosúa, DR

**How Obtained:** Signed by the Giants as a non-drafted free agent on December 13, 2019 **First Pro Year:** 2020 **Signing Scout(s):** Abner Abreu

YR CLUB W-L ERA G GS CG-SHO SV ΙP н FR HR BB S0 WP AVG. 2020 - DNP: No Season -2021 DSL Giants Or.-R 3.09 10 0 43.2 28 4 181 5 47 Minor League Totals 2-2 3.09 10 10 **N-N** n 43.2 28 20 15 16 .181

**MORALES, Lazaro OUTFIELDER** 

HT: 5-11 WT: 160

B/T: Right/Right

Born: April 16, 2004 in Ciudad Habana, CU

**How Obtained:** Signed by the Giants as a non-drafted free agent on December 14, 2021 **First Pro Year:** Signed for 2022 **Signing Scout(s):** Charlie Sullivan

MORENO, Angel RIGHT-HANDED PITCHER

**HT:** 6-2 **WT:** 170

B/T: Right/Right

Born: February 22, 2001 in Santo Domingo Norte, DR

How Obtained: Signed by the Giants as a non-drafted free agent on July 2, 2019

First Pro Year: 2020 Signing Scout(s): Luis Polonia Jr.

YR CLUB GS CG-SHO SV IP ER HR вв S0 WP AVG. W-L ERA G н HB 2020 DNP: No Season -2021 DSL Giants Bl.-R 1-0 5.57 0-0 21.0 19 13 12 250 N 6 17 5.57 **n-n** Minor League Totals 1-0 21.0 19 13 13 n 12 250

MORENO, Luis RIGHT-HANDED PITCHER

**HT:** 6-2

**WT:** 174

B/T: Right/Right

Born: August 3, 1998 in Santa Rosa, CO

How Obtained: Signed by the Giants as a non-drafted free agent on October 1, 2016

First Pro Year: 2017 Signing Scout(s): Daniel Mavarez

CAREER NOTES

2018: Threw the only complete game in the Arizona League, a 7.0-inning shutout against the Dodgers.

W-L ERA GS CG-SHO SV ΙP R FR HR HR RR SN WP CLUB G н AVG. 2017 DSL Giants-R 4-1 3 23 13 13 n-n N 64.0 61 31 23 4 2 19 38 245 2018 AZL Giants Bl.-R 4-2 2 91 13 9 1 - 1 1 58 2 61 26 19 2 3 13 58 6 264 0 0 Salem-Keizer-A 0-0 9 00 N-N 0 2.0 2 2 2 0 Λ 1 250 0-0 12 2019 AZL Giants Or.-R 3-2 3.33 7 27.0 33 10 3 8 18 3 317 Salem-Keizer-A 2-1 10.61 7 0-0 0 28.0 35 33 7 18 2 363 DNP: No Season 2020 2021 San Jose-A 8.74 0 0-0 0 11.1 13 12 10 268 ACL Giants Or.-R 4-1 2.66 14 4 N-N 40.2 26 14 12 51 183 Minor League Totals 18-8 4.27 33 1-1 231.2 239 133 110 18 15 71 193 18 .266

MORILLO, Juan I. RIGHT-HANDED PITCHER

HT: 5-10 WT: 145 B

B/T: Right/Right

Born: November 1, 2002 in Azua, DR

**How Obtained:** Signed by the Giants as a non-drafted free agent on October 5, 2020 **First Pro Year:** 2021 **Signing Scout(s):** Gabriel Elias

W-L ERA G GS CG-SHO SV FR RR SN WP ΔVG 2021 DSL Giants Or.-R 1-2 11.08 14 n 286 0-0 13.0 14 16 16 17 17 9

SFGIANTS.COM

B/T: Right/Right

B/T: Right/Right

B/T: Left/Left

#### **MORREALE, Nick RIGHT-HANDED PITCHER** HT: 6-5 WT: 220 B/T: Right/Right

Born: July 27, 19967 in Minneapolis, MN

High School: St. Thomas Academy (MN) College: Georgetown University

How Obtained: Giants 14th-round selection in the 2019 First-year Player Draft

First Pro Year: 2019 Signing Scout(s): John DiCarlo

#### **CAREER NOTES**

College: Ranked second on the team with 59 strikeouts as a sophomore...appeared in a program-record 30 games on the mound as a freshman ...had six-consecutive appearances without allowing an earned run...High School: Was a two-year starter at St. Thomas Academy, serving as a team captain his senior year before spending a post graduate year at the IMG Academy...named the IMG Academy's best pitcher in 2016 year after posting a 1.30 ERA and 79 strikeouts in 50 innings pitched...in the classroom, was a six-time recipient of the Eagle Award for having a 3.67 GPA or higher.

| YR CLUB             | W-L | ERA  | G  | GS | CG-SHO | S۷    | IP       | Н     | R  | ER | HR | НВ | ВВ | S0 | WP | AVG. |
|---------------------|-----|------|----|----|--------|-------|----------|-------|----|----|----|----|----|----|----|------|
| 2019 AZL Giants OrR | 0-0 | 1.52 | 9  | 7  |        | -     |          |       |    | 4  | 0  | 0  | 8  | 24 | 2  | .165 |
| 2020                |     |      |    |    | -      | - DNF | P: No Se | eason | -  |    |    |    |    |    |    |      |
| 2021 Eugene-A       | 2-0 | 6.27 | 9  | 3  | 0-0    | 0     | 18.2     | 18    | 14 | 13 | 1  | 0  | 11 | 24 | 3  | .247 |
| ACL Giants OrR      | 0-0 | 1.46 | 7  | 7  | 0-0    | 0     | 12.1     | 10    | 2  | 2  | 0  | 0  | 4  | 20 | 1  | .213 |
| Minor League Totals | 2-0 | 3.13 | 25 | 17 | 0-0    | 0     | 54.2     | 41    | 20 | 19 | 1  | 0  | 23 | 68 | 6  | .206 |

HT: 6-2

HT: 6-3

WT: 165

**WT:** 170

HT: 5-10 WT: 158

### MOTA, Ismael RIGHT-HANDED PITCHER

Born: August 4, 2001 in San Pedro de Macoris, DR How Obtained: Signed by the Giants as a non-drafted free agent on July 2, 2019

First Pro Year: 2020 Signing Scout(s): Ciro Villalobos Jr. & Abner Abreu

| YR   | CLUB            | W-L | ERA  | G | GS | CG-SHO | S۷ | IP     | Н     | R      | ER | HR | НВ | BB | S0 | WP | AVG. |
|------|-----------------|-----|------|---|----|--------|----|--------|-------|--------|----|----|----|----|----|----|------|
| 2020 | 1               |     |      |   |    |        |    | - DNP: | No Se | ason · | -  |    |    |    |    |    |      |
| 2021 | DSL Giants BlR  | 1-2 | 5.71 | 9 | 1  | 0-0    | 0  | 17.1   | 18    | 13     | 11 | 3  | 4  | 3  | 17 | 2  | .281 |
| Mino | r League Totals | 1-2 | 5.71 | 9 | 1  | 0-0    | 0  | 17.1   | 18    | 13     | 11 | 3  | 4  | 3  | 17 | 2  | .281 |

## **MULLINGS, Jose RIGHT-HANDED PITCHER**

Born: December 22, 1999 in Maturín, VZ

How Obtained: Signed by the Giants as a non-drafted free agent on October 24, 2018 First Pro Year: 2019 Signing Scout(s): Juan Marquez

| YR CLUB             | W-L | ERA  | G  | GS | CG-SHO | sv  | IP       | Н     | R  | ER | HR | НВ | BB | S0 | WP | AVG. |
|---------------------|-----|------|----|----|--------|-----|----------|-------|----|----|----|----|----|----|----|------|
| 2019 DSL Giants-R   | 2-2 | 4.56 | 14 | 14 | 0-0    | 0   | 53.1     | 56    | 35 | 27 | 3  | 2  | 17 | 66 | 11 | .264 |
| 2020                |     |      |    |    | -      | DNF | P: No Se | eason | -  |    |    |    |    |    |    |      |
| 2021 ACL Giants BlR | 3-2 | 3.58 | 9  | 1  | 0-0    | 1   | 27.2     | 31    | 19 | 11 | 3  | 1  | 12 | 27 | 3  | .272 |
| Minor League Totals | 5-4 | 4.22 | 23 | 15 | 0-0    | 1   | 81.0     | 87    | 54 | 38 | 6  | 3  | 29 | 93 | 14 | .267 |

#### MUNGUIA, Ismael OUTFIELDER

Born: October 19, 1998 in Chinandega, NI

How Obtained: Signed by the Giants as a non-drafted free agent on July 25, 2015

First Pro Year: 2016 Signing Scout(s): Sandy Moreno

#### CARFFR NOTES

2021: Led all High-A hitters in batting average (.336) and ranked 11th in all MiLB...was named MiLB.com Organization All-Star and High-A West Offensive Player of the Week for August 8... 2017: His .331 average was fifth-best in the AZL...also struck out once every 9.11 plate appearances, the third-lowest strikeouts per plate appearance ratio among qualified hitters in the AZL.

| YR CLUB             | AVG  | G   | AB   | R   | Н   | 2B | 3B | HR   | RBI   | SH  | SF  | HP | BB-I | S0  | SB-CS | SLG  | OBP  | OPS  | Ε  |
|---------------------|------|-----|------|-----|-----|----|----|------|-------|-----|-----|----|------|-----|-------|------|------|------|----|
| 2016 DSL Giants-R   | .274 | 62  | 237  | 35  | 65  | 13 | 4  | 0    | 26    | 3   | 1   | 2  | 30-0 | 15  | 8-8   | .363 | .359 | .722 | 2  |
| 2017 AZL Giants-R   | .331 | 42  |      | 31  |     | 7  | 4  | 1    | 19    | 3   | 1   | 0  | 17-2 | 18  | 8-4   | .458 | .398 | .855 | 0  |
| 2018 AZL Giants OrR | .345 | 15  | 58   | 11  | 20  | 6  | 3  | 0    | 4     | 0   | 0   | 1  | 4-0  | 6   | 0-1   | .552 | .397 | .949 | 0  |
| Augusta-A           | .226 | 37  | 133  | 9   | 30  | 1  | 3  | 1    | 17    | 5   | 2   | 1  | 6-0  | 22  | 2-0   | .301 | .261 | .561 | 2  |
| 2019 Augusta-A      | .286 | 100 | 388  | 67  | 111 | 22 | 5  | 1    | 39    | 4   | 1   | 10 | 24-0 | 41  | 13-5  | .376 | .343 | .719 | 4  |
| 2020                |      |     |      |     |     |    |    | - DN | P: No | Sea | son | -  |      |     |       |      |      |      |    |
| 2021 Eugene-A       |      |     |      |     |     |    |    |      |       |     |     |    | 13-0 |     | 15-5  |      |      |      |    |
| Minor League Totals | .298 | 337 | 1291 | 210 | 385 | 71 | 22 | 12   | 158   | 17  | 10  | 19 | 94-2 | 129 | 46-23 | .415 | .352 | .767 | 10 |

### MURPHY, Ryan RIGHT-HANDED PITCHER

**WT:** 175

HT: 6-1

B/T: Right/Right

Born: October 8, 1999 in Poughkeepsie, NY

High School: Roy C. Ketcham HS (NY)

College: Le Moyne (NY)

How Obtained: Giants fifth-round pick in the 2020 First-Year Player Draft

Signing Scout(s): Ray Callari First Pro Year: 2020

**CAREER NOTES** 

2022: Enters the season as the 10th-best prospect in the Giants organization according to Baseball America...2021: Was named MiLB.com Organization All-Star in his first professional season...received Low-A West Pitcher of the Month honors for his July efforts with San Jose (3-1, 1.74 ERA), followed by a High-A West Pitcher of the Month award in August (2-2, 1.65 ERA) with Eugene upon his promotion..was also the Low-A West Pitcher of the Week on July 4 with San Jose...his 164 strikeouts were third-most in all MiLB, while his 13.75 strikeouts-per-nine average was sixth-best (min. 85ip)...College: In three seasons for the Dolphins, Murphy went 16-9 with a 3.40 ERA working primarily as a starter (29 starts, one relief outing)... in 203.2 collegiate innings, he struck out 215 while walking 44...as a freshman at Le Moyne, Murphy fired a 7.0-inning no-hitter in the second game of a doubleheader at the University of New Haven on April 15, 2018...the no-no was the eighth individual no-hitter in school history and the first by a freshman.

| YR CLUB             | W-L | ERA  | G  | GS | CG-SHO | S۷   | IP       | Н     | R  | ER | HR | НВ | ВВ | S0  | WP | AVG. |
|---------------------|-----|------|----|----|--------|------|----------|-------|----|----|----|----|----|-----|----|------|
| 2020                |     |      |    |    | -      | - DN | P: No Se | eason | -  |    |    |    |    |     |    |      |
| 2021 San Jose-A     | 4-2 | 2.96 | 15 | 15 | 0-0    | 0    | 76.0     | 59    | 33 | 25 | 11 | 2  | 18 | 116 | 7  | .215 |
| Eugene-A            | 2-2 | 1.44 | 6  | 6  | 0-0    | 0    | 31.1     | 13    | 11 | 5  | 1  | 2  | 8  | 48  | 2  | .124 |
| Minor League Totals | 6-4 | 2.52 | 21 | 21 | 0-0    | 0    | 107.1    | 72    | 44 | 30 | 12 | 4  | 26 | 164 | 9  | .189 |

### **MURR, Irvin INFIELDER**

HT: 6-4

WT: 220

B/T: Right/Right

Born: March 12, 2003 in Nashville, TN

High School: Winter Springs (FL) HS

How Obtained: Giants 19th-round selection in the 2021 First-Year Player Draft

First Pro Year: 2021 Signing Scout(s): Jim Gabella

VR CLUB ΔVG G AB 2B 3B HR RBI SH SF HP BB-I SO SB-CS SLG **ORP** NPS 2021 ACL Giants Bl.-R .109 16 3 46 3-0 174

### MYRICK, Tyler RIGHT-HANDED PITCHER

**HT:** 6-0

WT: 205

B/T: Right/Right

Born: June 25, 1998 in Gainesville, FL

High School: Columbia (FL) HS College: Florida International University

How Obtained: Giants 14th-round selection in the 2021 First-Year Player Draft

First Pro Year: 2021 Signing Scout(s): Jose Alou

**CAREER NOTES** 

College: Went 7-4 with a 5.43 ERA in 14 starts in 2021, registering 67 strikeouts in 71.1 innings...he ranks 15th in FIU

history with 191 career strikeouts.

| YR  | CLUB            | W-L | ERA  | G | GS | CG-SHO | SV | ΙP  | Н  | R | ER | HR | HB | BB | S0 | WP | AVG. |  |
|-----|-----------------|-----|------|---|----|--------|----|-----|----|---|----|----|----|----|----|----|------|--|
| 202 | ACL Giants Or-R | 1-1 | 6.43 | 8 | 0  | 0-0    | 1  | 7.0 | 11 | 8 | 5  | 1  | 1  | 1  | 16 | 1  | .333 |  |

### **NUNEZ, David RIGHT-HANDED PITCHER**

**HT:** 5-11 **WT:** 165

B/T: Right/Right

Born: December 13, 2001 in Isla Margarita, VZ

How Obtained: Signed by the Giants as a non-drafted free agent on September 18, 2019

First Pro Year: 2020 Signing Scout(s): Gabriel Elias

| YR   | CLUB             | W-L | ERA  | G | GS | CG-SHO | sv  | IP      | Н     | R | ER | HR | НВ | ВВ | S0 | WP | AVG. |
|------|------------------|-----|------|---|----|--------|-----|---------|-------|---|----|----|----|----|----|----|------|
| 2020 | )                |     |      |   |    | -      | DNF | : No Se | eason | - |    |    |    |    |    |    |      |
| 202  | 1 DSL Giants BlR | 0-0 | 3.00 | 2 | 0  | 0-0    | 1   | 3.0     | 3     | 1 | 1  | 0  | 0  | 2  | 3  | 0  | .250 |
| Mine | or League Totals | 0-0 | 3.00 | 2 | 0  | 0-0    | 1   | 3.0     | 3     | 1 | 1  | 0  | 0  | 2  | 3  | 0  | .250 |

HT: 6-6 WT: 210 B/T: Right/Right

Born: July 31, 1999 in Davenport, FL

High School: Ridge Community (FL) HS

**NURSE, Conner RIGHT-HANDED PITCHER** 

How Obtained: Giants 34th-round selection in the 2017 First-Year Player Draft

First Pro Year: 2017 Signing Scout(s): Jim Gabella

**CAREER NOTES** 

2017: Did not pitch during the 2017 season due to a right rotator cuff strain.

| YR   | CLUB             | W-L   | ERA  | G  | GS | CG-SHO | S۷   | IP       | Н      | R   | ER  | HR | HB | BB  | S0  | WP | AVG. |
|------|------------------|-------|------|----|----|--------|------|----------|--------|-----|-----|----|----|-----|-----|----|------|
| 2017 | ,                |       |      |    |    |        | - D  | NP: Inju | ıred - |     |     |    |    |     |     |    |      |
| 2018 | AZL Giants BlR   | 1-1   | 3.23 | 12 | 11 | 0-0    | 0    | 53.0     | 48     | 27  | 19  | 1  | 3  | 26  | 56  | 5  | .240 |
| 2019 | AZL Giants OrR   | 3-0   | 1.26 | 6  | 6  | 0-0    | 0    | 28.2     | 23     | 8   | 4   | 0  | 0  | 10  | 27  | 2  | .215 |
|      | Salem-Keizer-A   | 2-4   | 5.26 | 9  | 8  | 0-0    | 0    | 39.1     | 41     | 26  | 23  | 6  | 4  | 16  | 32  | 4  | .270 |
| 2020 | )                |       |      |    |    |        | - DN | P: No Si | eason  | -   |     |    |    |     |     |    |      |
| 2021 | Eugene-A         | 6-7   | 4.86 | 23 | 20 | 1-0    | 0    | 113.0    | 112    | 66  | 61  | 21 | 3  | 51  | 114 | 4  | .258 |
| Mino | or League Totals | 12-12 | 4.12 | 50 | 45 | 1-0    | 0    | 234.0    | 224    | 127 | 107 | 28 | 10 | 103 | 229 | 15 | .251 |

**OCHOA, Luis** LEFT-HANDED PITCHER **HT:** 6-0 **WT:** 170 B/T: Left/Left

Born: March 4, 2004 in Calabozo, VZ

How Obtained: Signed by the Giants as a non-drafted free agent on August 3, 2021

First Pro Year: Signed for 2022 Signing Scout(s): Robert Moron

OCHOA, Yonathan R. RIGHT-HANDED PITCHER HT: 6-3 WT: 175 B/T: Right/Right

Born: October 18, 2002 in Valencia, VZ

How Obtained: Signed by the Giants as a non-drafted free agent on October 6, 2020 First Pro Year: 2021

Signing Scout(s): Oscar Montero

YR CLUB W-L ERA GS CG-SHO SV ΙP R вв S0 WP AVG. G н ER HR HB 2021 DSL Giants Bl.-R 1-3 4.45 0-0 32.1 27 18 n 27 .223 16 1

**OLSEN, Mathew RIGHT-HANDED PITCHER** HT: 5-11 WT: 185 B/T: Right/Right

Born: July 8, 2000 in Florence, AZ

High School: Florence (AZ) HS College: Central Arizona JC How Obtained: Giants ninth-round selection in the 2021 First-Year Player Draft

First Pro Year: 2021 Signing Scout(s): Chuck Hensley Jr.

**CAREER NOTES** 

Personal: Appeared in 18 games (16 starts) in 2021 as a junior and went 13-0 with a save and a 2.13 ERA while striking out 133 batters in 88.2 innings (13.50k/9.0ip)...his 13 wins and 16 starts were most in NJCAA and his 133 strikeouts were second-best overall.

W-L GS CG-SHO SV ΙP RR SN WP ΔVG ERA G н R FR HR HB 2021 ACL Giants Or.-R 0-0 0.00 3.0 n N N 0 N 5 .000

**ORTIZ, Luis RIGHT-HANDED PITCHER** HT: 6-3 WT: 245 B/T: Right/Right

**MAJOR LEAGUE INVITE** 

B/T: Right/Right **OSWALT, Corey** RIGHT-HANDED PITCHER **HT:** 6-5 WT: 250

**MAJOR LEAGUE INVITE** 

PAGAN, Kanoa RIGHT-HANDED PITCHER

HT: 6-2 WT: 190

B/T: Right/Right

B/T: Right/Right

Born: September 29, 1998 in Campbell, CA

**High School:** Leigh (CA) HS **College:** Mission College (CA)

How Obtained: Giants 19th-round selection in the 2019 First-Year Player Draft

First Pro Year: 2019 Signing Scout(s): Keith Snider

**CAREER NOTES** 

Personal: Native of the Bay Area (San Jose).

| YR CLUB             | W-L | ERA  | G  | GS | CG-SHO | sv    | IP       | Н     | R  | ER | HR | НВ | ВВ | S0 | WP | AVG. |
|---------------------|-----|------|----|----|--------|-------|----------|-------|----|----|----|----|----|----|----|------|
| 2019 AZL Giants BlR | 0-1 | 6.14 | 10 | 0  | 0-0    | 2     | 14.2     | 15    | 13 | 10 | 0  | 0  | 11 | 21 | 1  | .263 |
| 2020                |     |      |    |    |        | - DNF | P: No Se | eason | -  |    |    |    |    |    |    |      |
| 2021 San Jose-A     | 0-0 | 9.82 | 2  | 0  | 0-0    | 0     | 3.2      | 3     | 4  | 4  | 1  | 0  | 4  | 4  | 2  | .214 |
| ACL Giants BlR      | 0-1 | 1.93 | 5  | 3  | 0-0    | 0     | 4.2      | 4     | 5  | 1  | 1  | 1  | 4  | 2  | 0  | .235 |
| Minor League Totals | 0-2 | 5 87 | 17 | 3  | 0-0    | 2     | 23 0     | 22    | 22 | 15 | 2  | 1  | 19 | 27 | 3  | 250  |

#### PALENCIA, Brayan A. RIGHT-HANDED PITCHER

**HT:** 5-11 **WT:** 142 **B/T:** Right/Right

Born: January 14, 2003 in San Felipe, VZ

**How Obtained:** Signed by the Giants as a non-drafted free agent on October 6, 2020 **First Pro Year:** 2021 **Signing Scout(s):** Oscar Montero

**CAREER NOTES** 

2021: Led the DSL Giants Orange with a 1.96 ERA.

W-L ERA G GS CG-SHO SV ΙP н R ER HR HB RR SN WP AVG. 2021 DSL Giants Or.-R 3-1 1.96 15 0 0-0 18.1 13 4 0 4 23 .197

### PALUMBO, Joseph LEFT-HANDED PITCHER HT: 6-0 WT: 195 B/T: Left/Left

**MAJOR LEAGUE INVITE** 

## PAULINO, Freddery RIGHT-HANDED PITCHER HT: 6-3 WT: 175

Born: September 12, 2000 in Sabana Grande de Palenque, DR

How Obtained: Signed by the Giants as a non-drafted free agent on October 21, 2017

First Pro Year: 2018 Signing Scout(s): Jonathan Bautista

**CAREER NOTES** 

2021: Led the ACL Giants Orange in wins with four.

| YR CLUB     | W-L           | ERA  | G  | GS | CG-SHO | S۷    | IP       | Н     | R  | ER | HR | НВ | ВВ | S0 | WP | AVG. |
|-------------|---------------|------|----|----|--------|-------|----------|-------|----|----|----|----|----|----|----|------|
| 2018 DSL Gi | ants-R 2-2    | 2.31 | 11 | 11 | 0-0    | 0     | 50.2     | 54    | 23 | 13 | 1  | 2  | 15 | 28 | 8  | .273 |
| 2019 AZL Gi | ants BlR 2-3  | 4.12 | 14 | 6  | 0-0    | 0     | 54.2     | 59    | 31 | 25 | 0  | 4  | 19 | 42 | 4  | .274 |
| 2020        |               |      |    |    |        | - DNF | P: No Si | eason | -  |    |    |    |    |    |    |      |
| 2021 ACL Gi | ants BlR 4-1  | 4.97 | 6  | 6  | 0-0    | 0     | 29.0     | 33    | 19 | 16 | 3  | 0  | 10 | 29 | 4  | .277 |
| Minor Leagu | ie Totals 8-6 | 3.62 | 31 | 23 | 0-0    | 0     | 134.1    | 146   | 73 | 54 | 4  | 6  | 44 | 99 | 16 | .274 |

### **PENA, Fabian CATCHER**

HT: 5-11 WT: 205 B/T: Right/Right

Born: October 18, 1996 in Havana, CU

High School: Calusa (FL) HS College: Manhattan (NY)

 $\textbf{How Obtained:} \ \text{Giants 25th-round selection in the 2018 First-Year Player Draft}$ 

First Pro Year: 2018 Signing Scout(s): Mark O'Sullivan

**CAREER NOTES** 

**2018:** Led the AZL Giants Orange in home runs with five...**College:** Played three seasons at Manhattan College and was the MAAC Rookie of the Year in 2016 after hitting .350 with 22 doubles (a school record), two triples, nine home runs and 54 RBI (second in the MAAC)...**Personal:** Moved to America from Cuba at age 14.

| YR CLUB             | AVG  | G    | AB  | R  | Н  | 2B | 3B  | HR  | RBI   | SH    | SF  | HP | BB-I | S0 | SB-CS | SLG  | OBP  | OPS  | Ε  |
|---------------------|------|------|-----|----|----|----|-----|-----|-------|-------|-----|----|------|----|-------|------|------|------|----|
| 2018 AZL Giants OrF | 309  | 28   | 97  | 21 | 30 | 10 | 1   | 5   | 24    | 1     | 1   | 0  | 11-0 | 20 | 0-0   | .588 | .376 | .964 | 4  |
| 2019 San Jose-A     | .222 | 40   | 144 | 15 | 32 | 13 | 0   | 4   | 16    | 1     | 2   | 1  | 9-0  | 31 | 2-1   | .396 | .269 | .665 | 5  |
| 2020                |      |      |     |    |    |    | - D | NP: | No Se | easoi | n - |    |      |    |       |      |      |      |    |
| 2021 Sacramento-AA  | A .1 | 7912 | 39  | 4  | 7  | 2  | 0   | 2   | 7     | 0     | 0   | 0  | 1-0  | 12 | 0-0   | .385 | .200 | .585 | 0  |
| San Jose-A          | .209 | 27   | 91  | 10 | 19 | 5  | 0   | 4   | 13    | 0     | 0   | 1  | 4-0  | 29 | 1-0   | .396 | .250 | .646 | 3  |
| Eugene-A            | .333 | 1    | 3   | 0  | 1  | 0  | 0   | 0   | 0     | 0     | 0   | 0  | 0-0  | 1  | 0-0   | .333 | .333 | .666 | 0  |
| Minor League Totals | .238 | 108  | 374 | 50 | 89 | 30 | 1   | 15  | 60    | 2     | 3   | 2  | 25-0 | 93 | 3-1   | .444 | .287 | .731 | 12 |

PENA, Jean INFIELDER HT: 6-1 WT: 150 B/T: Right/Right

Born: December 22, 2000 in La Vega, DR

How Obtained: Signed by the Giants as a non-drafted free agent on July 2, 2017

First Pro Year: 2018 Signing Scout(s): Gabriel Elias

**CAREER NOTES** 

2018: Was named a DSL Mid-Season All-Star.

| YR CLUB         | AVG       | G   | AB  | R  | Н  | 2B | 3B  | HR    | RBI   | SH   | SF  | HP | BB-I | S0  | SB-CS | SLG  | OBP  | OPS  | Ε  |
|-----------------|-----------|-----|-----|----|----|----|-----|-------|-------|------|-----|----|------|-----|-------|------|------|------|----|
| 2018 DSL Giants | -R .237   | 54  | 190 | 37 | 45 | 6  | 3   | 6     | 33    | 0    | 2   | 5  | 31-0 | 73  | 0-3   | .395 | .355 | .750 | 10 |
| 2019 AZL Giants | BlR .186  | 42  | 145 | 14 | 27 | 2  | 3   | 1     | 13    | 0    | 4   | 2  | 9-0  | 74  | 3-1   | .262 | .238 | .500 | 17 |
| 2020            |           |     |     |    |    |    | - D | NP: I | No Se | asor | ٦ - |    |      |     |       |      |      |      |    |
| 2021 ACL Giants | BlR .182  | 42  | 110 | 13 | 20 | 6  | 0   | 3     | 14    | 0    | 0   | 3  | 26-0 | 56  | 1-2   | .318 | .353 | .671 | 6  |
| Minor League To | tals .207 | 138 | 445 | 64 | 92 | 14 | 6   | 10    | 60    | 0    | 6   | 10 | 66-0 | 203 | 4-6   | .333 | .319 | .652 | 33 |

### PERALTA, Ramon INFIELDER

B/T: Right/Right **HT:** 5-11 **WT:** 165 Born: October 2, 2003 in Mao, DR

How Obtained: Signed by the Giants as a non-drafted free agent on January 15, 2021 First Pro Year: 2021 Signing Scout(s): Gabriel Elias

YR CLUB ΔB R н 2B 3B HR RBI SH SF HP BB-I SO SB-CS SLG OBP OPS 2021 DSL Giants Or.-R .216 49 167 33 36 29-0 48 10-3 .347 .345 .692 15

### PERDOMO, Cesar LEFT-HANDED PITCHER

HT: 6-0 WT: 170 B/T: Left/Left

Born: February 9, 2002 in San Juan de los Morros, VZ

How Obtained: Signed by the Giants as a non-drafted free agent on July 2, 2021

First Pro Year: Signed for 2022 Signing Scout(s): Gabriel Elias

# PEREDA, Jhonny LEFT-HANDED PITCHER

HT: 5-10 WT: 140 B/T: Left/Left

**MAJOR LEAGUE INVITE** 

## PEREZ, Alfonso RIGHT-HANDED PITCHER

**WT:** 175 B/T: Right/Right

Born: August 14, 2005 in Esperanza, DR

How Obtained: Signed by the Giants as a non-drafted free agent on January 15, 2022 First Pro Year: Signed for 2022 Signing Scout(s): Luis Polonia Jr.

### PEREZ, Argenis LEFT-HANDED PITCHER

HT: 5-10 WT: 140 B/T: Left/Left

Born: April 30, 2003 in El Tocuyo, VZ

How Obtained: Signed by the Giants as a non-drafted free agent on July 2, 2019

First Pro Year: 2020 Signing Scout(s): Oscar Montero

CAREER NOTES

2021: His 2.19 ERA ranked second among DSL Giants Orange pitchers.

| YR CLUB             | W-L | ERA  | G  | GS | CG-SHO | S۷  | IP       | Н     | R | ER | HR | HB | BB | S0 | WP | AVG. |
|---------------------|-----|------|----|----|--------|-----|----------|-------|---|----|----|----|----|----|----|------|
| 2020                |     |      |    |    | -      | DNF | P: No Se | eason | - |    |    |    |    |    |    |      |
| 2021 DSL Giants OrR | 1-0 | 2.19 | 11 | 1  | 0-0    | 0   | 24.2     | 19    | 8 | 6  | 2  | 1  | 10 | 24 | 3  | .211 |
| Minor League Totals | 1-0 | 2.19 | 11 | 1  | 0-0    | 0   | 24.2     | 19    | 8 | 6  | 2  | 1  | 10 | 24 | 3  | .211 |

# PEREZ, Jose T. RIGHT-HANDED PITCHER

WT: 180 B/T: Right/Right **HT:** 6-2

**WT:** 180

**HT:** 6-1

Born: August 9, 2003 in Santo Domingo, DR

How Obtained: Signed by the Giants as a non-drafted free agent on January 15, 2021 First Pro Year: 2021 Signing Scout(s): Gabriel Elias

| YK   | CLUB           | W-L | EKA  | G | GS | CG-SHU | SV | IP  | н | ĸ | EK | нк | HR | BB | SU | WP | AVG. |  |
|------|----------------|-----|------|---|----|--------|----|-----|---|---|----|----|----|----|----|----|------|--|
| 2021 | DSL Giants OrR | 0-0 | 2.70 | 4 | 0  | 0-0    | 0  | 3.1 | 4 | 2 | 1  | 0  | 0  | 1  | 3  | 1  | .286 |  |

## **PEREZ, Juan CATCHER**

Born: September 22, 2004 in San Carlos, VZ

How Obtained: Signed by the Giants as a non-drafted free agent on January 15, 2022 First Pro Year: Signed for 2022 Signing Scout(s): Oscar Montero B/T: Right/Right

PEREZ, Onil CATCHER

HT: 6-1 WT: 187

B/T: Right/Right

Born: September 10, 2002 in Santo Domingo Este, DR

How Obtained: Signed by the Giants as a non-drafted free agent on July 2, 2019

First Pro Year: 2019 Signing Scout(s): Gabriel Elias

YR CLUB 2B 3B HR RBI SH SF HP BB-I SO SB-CS SLG G AB R н OBP OPS 2021 DSL Giants Bl.-R .291 36 103 2/ 30 5 n 30-0 15 6-4 398 448 846

### **PERRY, Travis** RIGHT-HANDED PITCHER

**HT:** 6-4

**WT:** 190

B/T: Right/Right

Born: March 8, 1997 in Morristown, NJ

**High School:** Seton Hall (NJ) HS **College:** Indian River (FL) **How Obtained:** Giants 28th-round selection in the 2018 First-Year Player Draft

First Pro Year: 2018 Signing Scout(s): Jose Alou

**CAREER NOTES** 

2021: Co-led all High-A pitchers in wins with 10.

| YR CLUB             | W-L  | ERA  | G  | GS | CG-SHO | sv    | IP       | Н     | R  | ER | HR | НВ | ВВ | S0  | WP | AVG. |
|---------------------|------|------|----|----|--------|-------|----------|-------|----|----|----|----|----|-----|----|------|
| 2018 AZL Giants BlR | 0-1  | 4.15 | 5  | 0  | 0-0    | 2     | 4.1      | 7     | 3  | 2  | 0  | 0  | 1  | 1   | 1  | .368 |
| San Jose-A          | 0-0  | 3.00 | 2  | 0  | 0-0    | 0     | 3.0      | 2     | 1  | 1  | 0  | 1  | 1  | 2   | 0  | .250 |
| AZL Giants OrR      | 2-0  | 3.29 | 10 | 0  | 0-0    | 1     | 13.2     | 9     | 5  | 5  | 1  | 0  | 5  | 12  | 1  | .180 |
| 2019 Salem-Keizer-A | 5-2  | 3.82 | 14 | 9  | 0-0    | 0     | 63.2     | 56    | 31 | 27 | 2  | 10 | 25 | 47  | 10 | .234 |
| 2020                |      |      |    |    | -      | - DNF | P: No Si | eason | -  |    |    |    |    |     |    |      |
| 2021 Eugene-A       | 10-1 | 2.88 | 29 | 2  | 0-0    | 0     | 59.1     | 38    | 25 | 19 | 4  | 10 | 26 | 71  | 4  | .185 |
| Minor League Totals | 17-4 | 3.40 | 59 | 11 | 0-0    | 3     | 143.0    | 111   | 65 | 54 | 7  | 21 | 58 | 131 | 16 | .215 |

### PIERRE, Mauricio OUTFIELDER

**HT:** 6-3

**WT:** 180

B/T: Right/Right

Born: November 23, 2003 in Panama City, PA

How Obtained: Signed by the Giants as a non-drafted free agent on January 15, 2021

First Pro Year: 2021 Signing Scout(s): Rogelio Castillo

YR CLUB AB 2B 3B HR RBI SH SF HP BB-I SO SB-CS SLG 2021 DSL Giants Bl.-R .256 40 133 25 34 7 5 23 0 n 2 14-0 44 6-5 436 336 772

### PINEDA, Melvin RIGHT-HANDED PITCHER

HT: 5-11 WT: 170

B/T: Right/Right

Born: May 4, 2004 in Chivacoa, VZ

How Obtained: Signed by the Giants as a non-drafted free agent on November 11, 2021

First Pro Year: Signed for 2022 Signing Scout(s): Charlie Sullivan

### PLASSMEYER, Michael LEFT-HANDED PITCHER

**HT:** 6-2

**WT:** 197

B/T: Left/Left

Born: November 5, 1996 in St. Louis, MO

How Obtained: Welcomed by the Giants from Tampa Bay on June 11, 2021. RHP Matt Wisler and cash went to Tampa in return

First Pro Year: 2018 Signing Scout(s): Ben Collman (Seattle)

#### **CAREER NOTES**

**2019:** Was named MiLB.com Organization All-Star and awarded FSL Pitcher of the Week for August 4 with Charlotte (Tampa)...**2018:** Named NWL Mid-Season All-Star with Everett (Seattle)...acquired by Tampa from Seattle along with C Mike Zunino and CF Guillermo Heredia in exchange for CF Mallex Smith and Jake Fraley on November 8...selected by Seattle in the fourth-round of the 2018 First Year Player Draft.

| YR (   | CLUB            | W-L   | ERA  | G  | GS | CG-SHO | S۷  | IP     | Н     | R     | ER | HR | НВ | BB | S0  | WP | AVG. |
|--------|-----------------|-------|------|----|----|--------|-----|--------|-------|-------|----|----|----|----|-----|----|------|
| 2018 I | Everett-A       | 0-1   | 2.25 | 13 | 12 | 0-0    | 0   | 24.0   | 16    | 7     | 6  | 1  | 0  | 4  | 44  | 0  | .182 |
| 2019   | Bowling Green-A | 2-1   | 1.23 | 5  | 5  | 0-0    | 0   | 29.1   | 21    | 4     | 4  | 3  | 2  | 7  | 32  | 0  | .208 |
| (      | Charlotte-A     | 7-2   | 2.12 | 19 | 18 | 1-0    | 0   | 101.2  | 89    | 34    | 24 | 5  | 2  | 16 | 76  | 0  | .235 |
| 1      | Durham-AAA      | 0-0   | 0.00 | 1  | 0  | 0-0    | 0   | 1.0    | 0     | 0     | 0  | 0  | 0  | 0  | 1   | 0  | .000 |
| 2020   |                 |       |      |    |    |        | - [ | ONP: N | o Sea | son - |    |    |    |    |     |    |      |
| 2021 I | Montgomery-AA   | 2-1   | 3.64 | 7  | 3  | 0-0    | 0   | 29.2   | 28    | 13    | 12 | 4  | 1  | 7  | 33  | 2  | .241 |
| 1      | Richmond-AA     | 3-9   | 5.08 | 16 | 16 | 0-0    | 0   | 79.2   | 90    | 51    | 45 | 11 | 3  | 16 | 91  | 1  | .284 |
| Minor  | League Totals   | 14-14 | 3 09 | 61 | 54 | 1-0    | n   | 265 1  | 244   | 109   | 91 | 24 | R  | 50 | 277 | 3  | 243  |

### **POLO, Angel CATCHER**

**HT:** 5-11 **WT:** 184

B/T: Right/Right

Born: November 18, 2003 in Repelon, CO

How Obtained: Signed by the Giants as a non-drafted free agent on January 15, 2021

First Pro Year: 2021 Signing Scout(s): Daniel Mavarez

YR CLUB 2B 3B HR RBI SH SF HP BB-I SO SB-CS SLG OBP OPS AVG G AB R н 2021 DSL Giants Or.-R .182 4 11 2 2 Λ 0 0 2 0-0 4 0-0 .182 .308 .490

SFGIANTS.COM

HT: 6-1

HT: 6-3

HT: 6-1

WT: 175

WT: 220

WT: 186

B/T: Left/Right

B/T: Right/Right

### **POMARES, Jairo OUTFIELDER**

Born: August 4, 2000 in Sancti Spiritus, CU

How Obtained: Signed by the Giants as a non-drafted free agent on July 2, 2018

First Pro Year: 2019 Signing Scout(s): Rudy Moretta

#### **CAREER NOTES**

2022: Enters the season as the Giants eighth-best prospect according to Baseball America...2021: Named MiLB.com Organization All-Star for the Giants...was also the Low-A West Player of the Month for July and Low-A West Offensive Player of the Week for June 27 with San Jose...led San Jose in batting average (.372) and OPS (1.122) and was third in doubles (22) and homers (14)...his .334 average overall this year ranked 13th in all MiLB (min. 150AB)...2019: Named an Arizona League Mid-Season All-Star...led the Giants Black in batting average (.338), on-base percentage (.401), slugging (.542),0PS (.943), doubles (10), triples (four) and RBI (33) among players with at least 15 games played...2018: Tabbed as the #11 international prospect at the time of his signing by Baseball America...batted .383/.447/.533 with 16 walks and six strikeouts in 141 plate appearances for the 15U team in Cuba.

| YR   | CLUB            | AVG  | G   | AB  | R  | Н   | 2B | 3B  | HR    | RBI   | SH   | SF  | HP | BB-I | S0  | SB-CS | SLG  | OBP  | OPS   | Ε |
|------|-----------------|------|-----|-----|----|-----|----|-----|-------|-------|------|-----|----|------|-----|-------|------|------|-------|---|
| 2019 | AZL Giants BlF  | .368 | 37  | 155 | 17 | 57  | 10 | 4   | 3     | 33    | 0    | 2   | 0  | 10-0 | 26  | 5-3   | .542 | .401 | .943  | 3 |
|      | Salem-Keizer-A  | .207 | 14  | 58  | 7  | 12  | 3  | 0   | 0     | 4     | 0    | 0   | 3  | 1-0  | 170 | 0     | .259 | .258 | .517  | 0 |
| 2020 |                 |      |     |     |    |     |    | - D | NP: I | No Se | asor | n - |    |      |     |       |      |      |       |   |
| 2021 | San Jose-A      | .372 | 51  | 199 | 45 | 74  | 22 | 0   | 14    | 44    | 0    | 3   | 7  | 15-1 | 54  | 0-0   | .693 | .429 | 1.122 | 4 |
|      | Eugene-A        | .262 | 26  | 103 | 13 | 27  | 5  | 1   | 6     | 15    | 0    | 0   | 0  | 1-0  | 33  | 1-0   | .505 | .269 | .774  | 0 |
| Mino | r League Totals | .330 | 128 | 515 | 82 | 170 | 40 | 5   | 23    | 96    | 0    | 5   | 10 | 27-1 | 130 | 6-3   | .561 | .372 | .933  | 7 |

## **QUINN, Heath OUTFIELDER**

Born: June 7, 1995 in Birmingham, AL

High School: Oak Mountain (AL) HS College: Samford University (AL)

**How Obtained:** Giants third-round selection in the 2016 First-Year Player Draft

First Pro Year: 2016 Signing Scout(s): Jeff Wood

#### **CAREER NOTES**

2018: Named an MiLB.com Organizational All-Star after his season with San Jose...participated in the Arizona Fall League following the season...2017: Missed the first six weeks of the season because of a broken hand suffered while swinging a bat during Spring Training...also missed time due to an injury to his shoulder...2016: Named a Baseball America Short-Season All-Star and a NWL Post-Season All-Star...tabbed as the NWL Player of the Week for the week of July 25-31...finished among the NWL leaders in slugging percentage (.571, 1st), average (.337, 2nd), on-base percentage (.423, 2nd), extra-base hits (29, 2nd), home runs (nine, T-2nd), doubles (19, T-2nd) and total bases (117, 3rd)...College: Was a first-team All-Southern Conference selection, a Baseball America second-team All-American, a third-team All-American by Collegiate Baseball as well as a semifinalist for the Golden Spikes Award during his junior season at Samford...finished the season batting .343 with 21 home runs and a school-record 77 RBI...his selection in the third round (95th pick overall) was the second-highest in Samford's program history at the time.

| YR   | CLUB            | AVG  | G   | AB   | R   | Н   | 2B | 3B  | HR    | RBI   | SH   | SF  | HP | BB-I  | S0  | SB-CS | SLG  | OBP  | OPS   | Е  |
|------|-----------------|------|-----|------|-----|-----|----|-----|-------|-------|------|-----|----|-------|-----|-------|------|------|-------|----|
| 2016 | AZL Giants-R    | .600 | 2   | 5    | 4   | 3   | 1  | 0   | 0     | 0     | 0    | 0   | 2  | 2-0   | 1   | 0-0   | .800 | .778 | 1.578 | 0  |
|      | Salem-Keizer-R  | .337 | 54  | 205  | 37  | 69  | 19 | 1   | 9     | 34    | 0    | 2   | 6  | 26-0  | 50  | 3-0   | .571 | .423 | .994  | 1  |
|      | San Jose-A      | .353 | 4   | 17   | 2   | 6   | 1  | 0   | 0     | 0     | 0    | 0   | 0  | 2-0   | 7   | 0-0   | .412 | .421 | .833  | 0  |
| 2017 | San Jose-A      | .228 | 75  | 272  | 24  | 62  | 9  | 0   | 10    | 29    | 0    | 1   | 4  | 20-0  | 86  | 0-0   | .371 | .290 | .661  | 3  |
| 2018 | San Jose-A      | .300 | 96  | 357  | 53  | 107 | 24 | 0   | 14    | 51    | 0    | 4   | 4  | 42-0  | 98  | 4-1   | .485 | .376 | .861  | 2  |
| 2019 | Richmond-AA     | .206 | 32  | 97   | 6   | 20  | 4  | 1   | 2     | 9     | 0    | 2   | 0  | 14-0  | 35  | 0-0   | .330 | .301 | .631  | 1  |
|      | AZL Giants BlR  | .280 | 7   | 25   | 5   | 7   | 3  | 0   | 2     | 7     | 0    | 0   | 3  | 3-0   | 5   | 0-0   | .640 | .419 | 1.059 | 0  |
|      | San Jose-A      | .289 | 52  | 190  | 17  | 55  | 14 | 2   | 5     | 30    | 0    | 1   | 2  | 22-0  | 59  | 1 - 1 | .463 | .367 | .831  | 3  |
| 2020 |                 |      |     |      |     |     |    | - D | NP: I | No Se | asoı | n - |    |       |     |       |      |      |       |    |
| 2021 | Eugene-A        | .265 | 35  | 117  | 21  | 31  | 5  | 0   | 8     | 22    | 0    | 0   | 4  | 8-0   | 40  | 0-1   | .513 | .333 | .846  | 2  |
|      | Richmond-AA     | .213 | 12  | 47   | 5   | 10  | 1  | 0   | 2     | 5     | 0    | 1   | 0  | 1-0   | 21  | 0-0   | .362 | .224 | .586  | 1  |
| Mino | r League Totals | .278 | 369 | 1332 | 174 | 370 | 81 | 4   | 52    | 187   | 0    | 11  | 25 | 140-0 | 402 | 8-3   | .462 | .355 | .817  | 13 |

### **QUINTAS, Cesar OUTFIELDER**

Born: March 25, 2003 in Valencia, VZ

How Obtained: Signed by the Giants as a non-drafted free agent on July 2, 2019

First Pro Year: 2020 Signing Scout(s): Edgar Fernandez

#### **CAREER NOTES**

2021: Led DSL Giants Orange hitters in batting average (.309) and was second in OPS (.888).

| YR   | CLUB            | AVG  | G  | AB | R  | Н  | 2B | 3B  | HR    | RBI   | SH   | SF  | HP | BB-I | S0 | SB-CS | SLG  | OBP  | OPS  | Е |
|------|-----------------|------|----|----|----|----|----|-----|-------|-------|------|-----|----|------|----|-------|------|------|------|---|
| 2020 |                 |      |    |    |    |    |    | - D | NP: I | No Se | asor | ۱ - |    |      |    |       |      |      |      |   |
| 2021 | DSL Giants OrR  | .309 | 27 | 81 | 21 | 25 | 6  | 0   | 2     | 13    | 0    | 2   | 9  | 10-0 | 16 | 2-0   | .457 | .431 | .888 | 2 |
| Mino | r League Totals | .309 | 27 | 81 | 21 | 25 | 6  | 0   | 2     | 13    | 0    | 2   | 9  | 10-0 | 16 | 2-0   | .457 | .431 | .888 | 2 |

B/T: Right/Right

RAGSDALE, Carson RIGHT-HANDED PITCHER

HT: 6-8 WT: 225 B/T: Right/Right

Born: May 25, 1998 in Wesley Chapel, FL

**High School:** Bishop McLaughlin Catholic HS (FL)

College: University of South Floria How Obtained: Welcomed by the Giants from Philadelphia on January 9, 2021. RHP Sam Coonrod joined the Phillies

in return

First Pro Vear: 2020 Signing Scout(s): Bryce Harman (Philadelphia)

**CAREER NOTES** 

2021: Ranked second in all MiLB in strikeouts with 167...also led Low-A pitchers in innings (113.2) and was tied for the second-most wins (8)...2020: Participated in the Phillies Florida Instructional League. ... College: Missed his junior season at USF while recovering from Tommy John surgery... made 4 starts during a shortened 2020 collegiate season, striking out 37 batters in 19.0 innings... in his final collegiate start on 3/8/20 at No. 1 Florida, recorded 10 strikeouts over 4.0 innings...was selected by Philadelphia in the fourth round of the 2020 First-Year Player Draft.

| YR CLUB             | W-L | ERA  | G  | GS | CG-SHO | S۷  | IP      | Н     | R  | ER | HR | НВ | ВВ | S0  | WP | AVG. |
|---------------------|-----|------|----|----|--------|-----|---------|-------|----|----|----|----|----|-----|----|------|
| 2020                |     |      |    |    | -      | DNI | : No Si | eason | -  |    |    |    |    |     |    |      |
| 2021 San Jose-A     | 8-6 | 4.43 | 24 | 24 | 0-0    | 0   | 113.2   | 107   | 61 | 56 | 13 | 6  | 45 | 167 | 10 | .245 |
| Minor League Totals | 8-6 | 4.43 | 24 | 24 | 0-0    | 0   | 113.2   | 107   | 61 | 56 | 13 | 6  | 45 | 167 | 10 | .245 |

### RAMIREZ, Yoniel RIGHT-HANDED PITCHER

**WT:** 180 **HT**: 6-0 B/T: Right/Right

Born: May 27, 2001 in Azua, DR

How Obtained: Signed by the Giants as a non-drafted free agent on May 28, 2018

First Pro Year: 2018 Signing Scout(s): Jonathan Bautista

| YR CLUB             | W-L | ERA  | G  | GS | CG-SHO | SV    | ΙP       | Н     | R  | ER | HR | НВ | BB | S0 | WP | AVG. |
|---------------------|-----|------|----|----|--------|-------|----------|-------|----|----|----|----|----|----|----|------|
| 2018 DSL Giants-R   | 1-1 | 1.50 | 9  | 0  | 0-0    | 0     | 18.0     | 8     | 3  | 3  | 0  | 2  | 16 | 10 | 8  | .143 |
| 2019 DSL Giants-R   | 6-3 | 4.28 | 19 | 0  | 0-0    | 1     | 33.2     | 34    | 21 | 16 | 1  | 3  | 14 | 33 | 15 | .260 |
| 2020                |     |      |    |    | -      | - DNF | P: No Si | eason | -  |    |    |    |    |    |    |      |
| 2021 ACL Giants BlR | 0-3 | 7.82 | 15 | 1  | 0-0    | 0     | 25.1     | 31    | 23 | 22 | 1  | 5  | 13 | 19 | 8  | .316 |
| Minor League Totals | 7-7 | 4.79 | 43 | 1  | 0-0    | 1     | 77.0     | 73    | 47 | 41 | 2  | 10 | 43 | 62 | 31 | .256 |

### **RAMOS. Jose INFIELDER**

B/T: Right/Right **HT:** 5-11 **WT:** 143

Born: October 25, 2002 in Monteria, CO

How Obtained: Signed by the Giants as a non-drafted free agent on July 2, 2019

First Pro Year: 2020 Signing Scout(s): Daniel Mavarez

| YR   | CLUB             | AVG  | G  | AB | R  | Н  | 2B | 3B  | HR    | RBI   | SH   | SF  | HP | BB-I | S0 | SB-CS | SLG  | OBP  | OPS  | Е  |
|------|------------------|------|----|----|----|----|----|-----|-------|-------|------|-----|----|------|----|-------|------|------|------|----|
| 2020 | )                |      |    |    |    |    |    | - D | NP: I | No Se | asor | n - |    |      |    |       |      |      |      |    |
| 2021 | DSL Giants BlR   | .245 | 30 | 98 | 18 | 24 | 3  | 4   | 3     | 15    | 0    | 0   | 1  | 11-0 | 24 | 6-3   | .449 | .327 | .776 | 11 |
| Mino | or League Totals | .245 | 30 | 98 | 18 | 24 | 3  | 4   | 3     | 15    | 0    | 0   | 1  | 11-0 | 24 | 6-3   | .449 | .327 | .776 | 11 |

### RANGEL, Carlos RIGHT-HANDED PITCHER

**HT:** 6-3 **WT:** 175 B/T: Right/Right

Born: March 4, 2004 in Maracav, VZ

How Obtained: Signed by the Giants as a non-drafted free agent on January 15, 2021 First Pro Year: Signed for 2022 Signing Scout(s): Robert Moron

### RASHI, Taylor RIGHT-HANDED PITCHER

HT: 6-4 WT: 220 B/T: Right/Right

Born: January 15, 1996 in Torrance, CA

High School: West Torrance (CA) HS College: UC Irvine (CA) How Obtained: Giants 23rd-round selection in the 2019 First-Year Player Draft

First Pro Year: 2019 Signing Scout(s): Brad Cameron

**CAREER NOTES** 

College: Named an All-American by the National Collegiate Baseball Writers Association and to the 2019 All-Big West First Team.

| YR CLUB             | W-L | ERA  | G  | GS | CG-SHO | sv  | IP       | Н     | R  | ER | HR | НВ | BB | S0 | WP | AVG. |
|---------------------|-----|------|----|----|--------|-----|----------|-------|----|----|----|----|----|----|----|------|
| 2019 AZL Giants OrR | 2-0 | 1.32 | 9  | 0  | 0-0    | 0   | 13.2     | 11    | 3  | 2  | 1  | 1  | 4  | 20 | 0  | .212 |
| Salem-Keizer-A      | 0-0 | 0.00 | 1  | 0  | 0-0    | 0   | 2.0      | 0     | 0  | 0  | 0  | 0  | 2  | 2  | 0  | .000 |
| 2020                |     |      |    |    | -      | DNF | P: No Se | eason | -  |    |    |    |    |    |    |      |
| 2021 Eugene-A       | 6-3 | 4.44 | 32 | 2  | 0-0    | 2   | 46.2     | 27    | 25 | 23 | 7  | 1  | 22 | 68 | 3  | .164 |
| Minor League Totals | 8-3 | 3 61 | 42 | 2  | 0-0    | 2   | 62 1     | 38    | 28 | 25 | Ω  | 2  | 28 | 90 | 3  | 170  |

HT: 6-0 WT: 202 B/T: Right/Right

B/T: Switch/Right

B/T: Right/Right

B/T: Right/Right

Born: March 4, 2003 in Ciudad Darío, NI

**RAYO, Elian INFIELDER** 

How Obtained: Signed by the Giants as a non-drafted free agent on July 2, 2019

First Pro Year: 2020 Signing Scout(s): Sandy Moreno

YR CLUB AVG 2B 3B HR RBI SH SF HP BB-I SO SB-CS SLG OBP OPS G AB R н E - DNP: No Season 2020 2021 DSL Giants Bl.-R .243 38 115 19 28 2 17 0 24-1 27 365 387 Minor League Totals .243 38 115 19 28 6 1 2 17 0 0 3 24-1 27 1-1 .365 .387 .752

### **RECKLEY, Ryan INFIELDER**

Born: September 6, 2004 in Nassau, BS

How Obtained: Signed by the Giants as a non-drafted free agent on January 15, 2022

Signing Scout(s): Felix Peguero/Mark O'Sullivan First Pro Year: Signed for 2022

#### **CAREER NOTES**

2022: Was ranked ninth on both MLB.com's and Baseball America's top 50 International Prospects Lists for the 2021-2022 signing period.

#### REICH, Austin RIGHT-HANDED PITCHER

B/T: Right/Right WT: 220

WT: 170

WT: 165

**WT:** 160

**HT:** 5-10

HT: 6-4

**HT:** 6-0

HT: 5-9

Born: April 15 15, 1997 in St. Francisville, LA

College: Northwestern State University (GA) High School: Brusly (LA) HS

How Obtained: Signed by the Giants as a non-drafted free agent on June 30, 2019

First Pro Year: 2019 Signing Scout(s): James Mouton/DJ Jauss

## **CAREER NOTES**

2022: Will miss the first 50 games of the season after receiving a 50-game suspension for violating the Minor League Drug Prevention & Treatment Program...he tested positive for Amphetamine, a stimulant in violation of the program...2021: Led Eugene in WHIP (0.61) and was third in ERA (1.56) and opposing average (.137) (min 10gs)...his 1.73 ERA with San Jose was also second best (min 10ip).

| YR CLUB             | W-L | ERA  | G  | GS | CG-SHO | sv  | IP       | Н     | R  | ER | HR | НВ | ВВ | S0  | WP | AVG. |
|---------------------|-----|------|----|----|--------|-----|----------|-------|----|----|----|----|----|-----|----|------|
| 2019 AZL Giants BlR | 0-0 | 9.24 | 11 | 0  | 0-0    | 0   | 12.2     | 20    | 13 | 13 | 0  | 1  | 11 | 17  | 0  | .370 |
| 2020                |     |      |    |    | -      | DNF | P: No Se | eason | -  |    |    |    |    |     |    |      |
| 2021 San Jose-A     | 3-0 | 1.73 | 16 | 0  | 0-0    | 1   | 26.0     | 17    | 5  | 5  | 2  | 2  | 9  | 47  | 0  | .187 |
| Eugene-A            | 2-1 | 1.56 | 18 | 0  | 0-0    | 1   | 34.2     | 16    | 6  | 6  | 1  | 1  | 5  | 51  | 1  | .137 |
| Minor League Totals | 5-1 | 2.95 | 45 | 0  | 0-0    | 2   | 73.1     | 53    | 24 | 24 | 3  | 4  | 25 | 115 | 1  | .202 |

## REYES, Samuel OUTFIELDER

Born: January 27, 2003 in San Diego, VZ

How Obtained: Signed by the Giants as a non-drafted free agent on July 2, 2019

First Pro Year: 2020 Signing Scout(s): Juan Marquez

### **CAREER NOTES**

2021: Ranked second in average (.305) among DSL Giants Orange hitters and was third in doubles (nine) and RBI (18).

| YR   | CLUB            | AVG  | G  | AB  | R  | Н  | 2B | 3B  | HR  | RBI   | SH   | SF  | HP | BB-I | S0 | SB-CS | SLG  | OBP  | OPS  | Ε |
|------|-----------------|------|----|-----|----|----|----|-----|-----|-------|------|-----|----|------|----|-------|------|------|------|---|
| 2020 | )               |      |    |     |    |    |    | - D | NP: | No Se | asor | ٦ - |    |      |    |       |      |      |      |   |
| 2021 | DSL Giants OrR  | .305 | 43 | 131 | 29 | 40 | 9  | 5   | 1   | 18    | 0    | 2   | 13 | 18-1 | 20 | 8-3   | .473 | .433 | .906 | 1 |
| Mino | r League Totals | .305 | 43 | 131 | 29 | 40 | 9  | 5   | 1   | 18    | 0    | 2   | 13 | 18-1 | 20 | 8-3   | .473 | .433 | .906 | 1 |

### **RIERA, Dennys INFIELDER**

Born: February 17, 2005 in Barquisimeto, VZ

How Obtained: Signed by the Giants as a non-drafted free agent on January 15, 2022

First Pro Year: Signed for 2022 Signing Scout(s): Oscar Montero

## RINCONES, Diego OUTFIELDER

**WT:** 175 HT: 6-0

B/T: Right/Right

Born: June 14, 1999 in Bolívar, VZ

How Obtained: Signed by the Giants as a non-drafted free agent on July 2, 2015

First Pro Year: 2016 Signing Scout(s): Edgar Fernandez

### **CAREER NOTES**

2021: Entered the season having the Best Outfield Arm in the Giants system according to Baseball America...2019: Led the GreenJackets in batting average (.295) and was sixth best in the South Atlantic League...hit a team-leading 25 doubles with Augusta...2018: Earned a spot on the Mid-Season and Post-Season NWL All-Star teams and twice being named Player of the Week...went 4-for-5 in the All-Star Game against the Pioneer League, winning the NWL Top Star...2017: Named to the AZL Post-Season All-Star team.

| YR CLUB             | AVG  | G   | AB   | R   | Н   | 2B | 3B  | HR  | RBI   | SH   | SF  | HP | BB-I  | S0  | SB-CS | SLG  | OBP  | OPS  | Е  |
|---------------------|------|-----|------|-----|-----|----|-----|-----|-------|------|-----|----|-------|-----|-------|------|------|------|----|
| 2016 DSL Giants-R   | .244 | 58  | 201  | 27  | 49  | 12 | 1   | 2   | 30    | 2    | 1   | 3  | 29-0  | 32  | 1-0   | .343 | .346 | .689 | 2  |
| 2017 AZL Giants-R   | .308 | 47  | 159  | 19  | 49  | 8  | 1   | 3   | 34    | 0    | 3   | 4  | 14-0  | 20  | 0-1   | .428 | .372 | .800 | 3  |
| 2018 Salem-Keizer-A | .315 | 61  | 257  | 30  | 81  | 15 | 0   | 7   | 34    | 0    | 2   | 8  | 10-0  | 32  | 0-0   | .455 | .357 | .813 | 1  |
| 2019 Augusta-A      | .295 | 105 | 400  | 48  | 118 | 25 | 4   | 5   | 57    | 0    | 7   | 8  | 27-0  | 56  | 0-0   | .415 | .346 | .761 | 9  |
| San Jose-A          | .247 | 19  | 73   | 14  | 18  | 4  | 0   | 2   | 8     | 0    | 0   | 4  | 11-0  | 8   | 0-0   | .384 | .375 | .759 | 2  |
| 2020                |      |     |      |     |     |    | - D | NP: | No Se | asoı | n - |    |       |     |       |      |      |      |    |
| 2021 Eugene-A       | .300 | 25  | 90   | 15  | 27  | 6  | 0   | 5   | 15    | 0    | 1   | 3  | 10-1  | 19  | 0-0   | .533 | .385 | .918 | 0  |
| Richmond-AA         | .290 | 51  | 186  | 31  | 54  | 8  | 1   | 10  | 33    | 0    | 1   | 9  | 16-0  | 37  | 1-0   | .505 | .373 | .878 | 1  |
| Minor League Totals | .290 | 366 | 1366 | 184 | 396 | 78 | 7   | 34  | 211   | 2    | 15  | 39 | 117-1 | 204 | 2-1   | .432 | .359 | .791 | 18 |

### RIVERA, Blake RIGHT-HANDED PITCHER

HT: 6-4 WT: 225 B/T: Right/Right

Born: January 9, 1998 in Smiths Station, AL

High School: Smiths Station (AL) HS

College: Wallace State (AL)

How Obtained: Giants fourth-round selection in the 2018 First-Year Player Draft First Pro Year: 2018

Signing Scout(s): Jeff Wood

#### **CAREER NOTES**

College: Played two seasons at Wallace State...was the 2018 Alabama Community College Conference Pitcher of the Year after going 10-0 with a 1.75 ERA and 98 strikeouts in 67 innings...was the second junior college player and first junior college pitcher selected in the draft...was also selected by the Giants in the 32nd round of the 2017 First-Year Player Draft (after his freshman year) but elected to continue at Wallace State.

| YR CLUB             | W-L | ERA   | G  | GS | CG-SHO | S۷    | IP      | Н     | R  | ER | HR | НВ | ВВ | S0  | WP | AVG. |
|---------------------|-----|-------|----|----|--------|-------|---------|-------|----|----|----|----|----|-----|----|------|
| 2018 Salem-Keizer-A | 0-0 | 6.16  | 9  | 8  | 0-0    | 0     | 19.0    | 20    | 14 | 13 | 2  | 3  | 11 | 14  | 1  | .263 |
| 2019 Augusta-A      | 4-6 | 3.95  | 16 | 15 | 0-0    | 0     | 73.0    | 59    | 38 | 32 | 3  | 2  | 0  | 87  | 16 | .215 |
| AZL Giants OrR      | 0-1 | 18.00 | 2  | 2  | 0-0    | 0     | 2.0     | 4     | 4  | 4  | 0  | 0  | 2  | 0   | 1  | .500 |
| 2020                |     |       |    |    |        | - DNI | P: No S | eason | -  |    |    |    |    |     |    |      |
| 2021 ACL Giants OrR | 3-0 | 2.61  | 5  | 0  | 0-0    | 0     | 10.1    | 8     | 3  | 3  | 1  | 0  | 3  | 14  | 2  | .211 |
| Eugene-A            | 1-2 | 6.43  | 5  | 4  | 0-0    | 0     | 14.0    | 21    | 12 | 10 | 2  | 2  | 5  | 17  | 1  | .350 |
| Minor League Totals | 8-9 | 472   | 37 | 29 | 0-0    | n     | 118 1   | 112   | 71 | 62 | 8  | 7  | 60 | 132 | 21 | 246  |

## **ROBY, Sean INFIELDER**

**WT:** 215 **HT:** 6-2

B/T: Right/Right

Born: July 8, 1998 in Indio, CA

High School: Shadow Hills (CA) HS

College: Arizona Western

How Obtained: Giants 12th-round selection in the 2018 First-Year Player Draft

First Pro Year: 2018 Signing Scout(s): Chuck Hensley

### CAREER NOTES

2021: Co-led Eugene with 19 homers and ranked second in doubles (24) and RBI (58)...College: Walked on at Western Arizona College and was awarded a scholarship his sophomore season...hit 22 home runs, drove in 77 RBI and had a .739 slugging percentage in his final season.

| YR   | CLUB            | AVG  | G   | AB  | R   | Н   | 2B | 3B  | HR  | RBI   | SH   | SF  | HP | BB-I | S0  | SB-CS | SLG  | OBP  | OPS   | Ε  |
|------|-----------------|------|-----|-----|-----|-----|----|-----|-----|-------|------|-----|----|------|-----|-------|------|------|-------|----|
| 2018 | AZL Giants OrF  | .667 | 1   | 3   | 0   | 2   | 0  | 0   | 0   | 0     | 0    | 0   | 0  | 1-0  | 0   | 0-0   | .667 | .750 | 1.417 | 0  |
|      | AZL Giants BlF  | .281 | 44  | 160 | 29  | 45  | 8  | 1   | 5   | 23    | 0    | 3   | 3  | 16-0 | 36  | 0-1   | .438 | .352 | .789  | 0  |
| 2019 | Salem-Keizer-A  | .338 | 37  | 151 | 31  | 51  | 7  | 2   | 2   | 34    | 0    | 1   | 0  | 25-0 | 40  | 1-0   | .450 | .429 | .880  | 3  |
|      | Augusta-A       | .187 | 19  | 75  | 11  | 14  | 5  | 1   | 3   | 13    | 0    | 0   | 0  | 4-0  | 30  | 0-0   | .400 | .228 | .628  | 3  |
| 2020 |                 |      |     |     |     |     |    | - D | NP: | No Se | asor | n - |    |      |     |       |      |      |       |    |
| 2021 | Eugene-A        | .241 | 97  | 373 | 64  | 90  | 24 | 1   | 19  | 58    | 0    | 1   | 4  | 43-0 | 132 | 3-0   | .464 | .325 | .789  | 5  |
| Mino | r League Totals | .265 | 198 | 762 | 135 | 202 | 44 | 5   | 29  | 128   | 0    | 5   | 7  | 89-0 | 238 | 4-1   | .450 | .345 | .795  | 11 |

B/T: Right/Right

B/T: Switch/Right

B/T: Right/Right

B/T: Right/Right

B/T: Right/Right

## **RODRIGUEZ, Anthony INFIELDER**

Born: September 20, 2002 in Charallave, VZ

How Obtained: Signed by the Giants as a non-drafted free agent on July 2, 2019

First Pro Year: 2020 Signing Scout(s): Jonathan Arraiz

YR CLUB AVG 2B 3B HR RBI SH SF HP BB-I SO SB-CS SLG OBP OPS AB R н - DNP: No Season -2020 2021 ACL Giants Or.-R .224 53 165 26 37 4 23 n 29-1 62 5-0 352 704 Minor League Totals .224 53 165 26 37 23 0 1 4 29-1 62 5-0 .352 .352 .704

HT: 6-3

WT: 180

HT: 5-11 WT: 161

WT: 187

**WT:** 145

WT: 160

HT: 6-0

**HT:** 6-1

HT: 6-0

MINOR LEAGUE BIOS

### RODRIGUEZ, Julio RIGHT-HANDED PITCHER

Born: February 10, 2000 in Santa Cruz del Sur, CU

How Obtained: Signed by the Giants as a non-drafted free agent on March 9, 2018 First Pro Year: 2018 Signing Scout(s): Gabriel Elias

#### **CAREER NOTES**

2021: Underwent elbow surgery that led him to miss the season.

| YR CLUB             | W-L    | ERA  | G  | GS | CG-SHO | SV    | IP       | Н     | R  | ER | HR | НВ | BB | S0 | WP | AVG. |
|---------------------|--------|------|----|----|--------|-------|----------|-------|----|----|----|----|----|----|----|------|
| 2018 AZL Giants Or. | -R 3-1 | 2.20 | 8  | 0  | 0-0    | 0     | 16.1     | 11    | 5  | 4  | 0  | 2  | 11 | 15 | 2  | .200 |
| 2019 AZL Giants Or. | -R 1-0 | 4.63 | 9  | 0  | 0-0    | 1     | 11.2     | 10    | 6  | 6  | 0  | 1  | 6  | 13 | 3  | .217 |
| 2020                |        |      |    |    |        | - DNF | P: No Si | eason | -  |    |    |    |    |    |    |      |
| 2021                |        |      |    |    |        | - D   | NP: Inj  | ury - |    |    |    |    |    |    |    |      |
| Minor League Total  | s 4-1  | 3.21 | 17 | 0  | 0-0    | 1     | 28.0     | 21    | 11 | 10 | 0  | 3  | 17 | 28 | 5  | .208 |

## **RODRIGUEZ, Samuel INFIELDER**

Born: October 22, 2003 in Maracay, VZ

How Obtained: Signed by the Giants as a non-drafted free agent on January 15, 2021

First Pro Year: 2021 Signing Scout(s): Robert Moron

CLUB AVG G AB R Н 2B 3B HR RBI SH SF HP BB-I SO SB-CS SLG OBP OPS Е 2021 DSL Giants Or.-R .236 44 29 33 33 .307 140 15 N 2 21-0 11-4 341 .648

## **RODRIGUEZ, Yorlis INFIELDER**

Born: July 20, 1999 in Baracoa, CU How Obtained: Signed by the Giants as a non-drafted free agent on July 2, 2017

First Pro Year: 2018 Signing Scout(s): Gabriel Elias

#### **CAREER NOTES**

2018: Skipped the DSL and started his career in the Arizona League...first time playing competitive baseball in over two years...Amateur: Hit .366/.453/.530 in 161 plate appearances for the Cuba 15U National Team in 2015.

| YR   | CLUB            | AVG  | G   | AB  | R  | Н   | 2B | 3B  | HR  | RBI   | SH   | SF  | HP | BB-I | S0 | SB-CS | SLG  | OBP  | OPS  | Ε  |
|------|-----------------|------|-----|-----|----|-----|----|-----|-----|-------|------|-----|----|------|----|-------|------|------|------|----|
| 2018 | AZL Giants OrR  | .323 | 41  | 155 | 30 | 50  | 9  | 2   | 2   | 26    | 2    | 2   | 5  | 19-0 | 25 | 6-6   | .445 | .409 | .854 | 10 |
| 2019 | Salem-Keizer-A  | .256 | 51  | 195 | 31 | 50  | 10 | 1   | 1   | 14    | 1    | 1   | 5  | 9-0  | 34 | 1-1   | .333 | .305 | .638 | 16 |
|      | AZL Giants BlR  | .250 | 1   | 4   | 1  | 1   | 0  | 0   | 0   | 0     | 0    | 0   | 0  | 0-0  | 0  | 1-0   | .250 | .250 | .500 | 0  |
| 2020 |                 |      |     |     |    |     |    | - D | NP: | No Se | asor | n - |    |      |    |       |      |      |      |    |
| 2021 | ACL Giants BlR  | .316 | 25  | 79  | 11 | 25  | 4  | 1   | 2   | 11    | 0    | 1   | 1  | 7-1  | 16 | 1-1   | .468 | .375 | .843 | 1  |
|      | San Jose-A      | .250 | 27  | 112 | 21 | 28  | 7  | 0   | 4   | 10    | 0    | 0   | 4  | 6-0  | 21 | 0-1   | .420 | .311 | .731 | 6  |
| Mino | r League Totals | .283 | 145 | 545 | 94 | 154 | 30 | 4   | 9   | 61    | 3    | 4   | 15 | 41-1 | 96 | 9-9   | .402 | .347 | .749 | 33 |

## **ROJAS, Jose RIGHT-HANDED PITCHER**

Born: January 2, 2004 in San Antonio de Maturin, VZ

How Obtained: Signed by the Giants as a non-drafted free agent on January 15, 2021 First Pro Year: 2021

Signing Scout(s): Juan Marquez

CLUB CG-SHO SV ΙP BB WP AVG. W-L ERA G GS н R ER HR S<sub>0</sub> 3.69 2021 DSL Giants Bl.-R 2-0 31 2 22 13 13 15 23

## RONDON, Daniel RIGHT-HANDED PITCHER

Born: March 16, 2003 in Higüey, DR How Obtained: Signed by the Giants as a non-drafted free agent on July 2, 2019

Signing Scout(s): Abner Abreu First Pro Year: 2020

| YR   | CLUB            | W-L | ERA  | G | GS | CG-SHO | SV  | IP      | Н     | R  | ER | HR | НВ | BB | S0 | WP | AVG. |
|------|-----------------|-----|------|---|----|--------|-----|---------|-------|----|----|----|----|----|----|----|------|
| 2020 |                 |     |      |   |    | -      | DNF | : No Se | eason | -  |    |    |    |    |    |    |      |
| 2021 | DSL Giants OrR  | 0-3 | 6.87 | 5 | 4  | 0-0    | 0   | 18.1    | 19    | 18 | 14 | 1  | 3  | 10 | 18 | 2  | .268 |
| Mino | r League Totals | 0-3 | 6.87 | 5 | 4  | 0-0    | 0   | 18.1    | 19    | 18 | 14 | 1  | 3  | 10 | 18 | 2  | .268 |

**ROSARIO, Brandy INFIELDER** 

**HT:** 6-0 **WT:** 145 **B/T:** Right/Right

WT: 175

**WT:** 205

HT: 5-11 WT: 185

B/T: Right/Right

B/T: Right/Right

B/T: Right/Right

**HT**: 6-0

**HT:** 6-2

Born: March 24, 2004 in Santiago, DR

How Obtained: Signed by the Giants as a non-drafted free agent on January 15, 2021

First Pro Year: 2021 Signing Scout(s): Luis Polonia Jr.

YR CLUB 2B 3B HR RBI SH SF HP BB-I SO SB-CS SLG OBP OPS G AB R н .246 2021 DSL Giants Or.-R .148 22 61 ρ 3 Λ Λ 5 /ı - N 33  $\cap$ .257 .503

### ROSARIO, Dilan INFIELDER

Born: June 16, 2001 in San Juan, PR

**High School:** Leadership Christian Academy

How Obtained: Giants sixth-round selection in the 2019 First-Year Player Draft

First Pro Year: 2019 Signing Scout(s): Junior Roman

#### **CAREER NOTES**

**Personal:** Was named a 2019 Perfect Game Preseason All-American and named the Perfect Game All-Region First Team...was committed to USC prior to signing with SF.

R н 2B 3B HR RBI SH SF HP BB-I SO SB-CS SLG OBP OPS E AVG G ΔB 2019 AZL Giants Bl. -R.214 47 187 40 2 5 30 0 0 11-0 72 9-3 .364 .254 .617 DNP: No Season -2020 59 316 2021 ACL Giants Bl.-R .209 53 158 21 33 5 3 17 0 19-0 1-3 292 .608 0 Minor League Totals .212 100 345 43 73 14 0 30-0 131 10-6 .342 .272 .614 25

## **ROUPP, Landen RIGHT-HANDED PITCHER**

Born: September 10, 1998 in Rocky Mount, NC

**High School:** Faith Christian (NC) **College:** UNC Wilmington **How Obtained:** Giants 12th-round selection in the 2021 First-Year Player Draft

First Pro Year: 2021 Signing Scout(s): Mark O'Sullivan

#### **CAREER NOTES**

**College:** Was the CAA Pitcher of the Year after going 8-5 with a 2.58 ERA in 16 appearances (15 starts) in 2021...he led his conference with 118 strikeouts and 101.0 innings pitched while ranking third in ERA.

| YR C    | LUB           | W-L | ERA  | G | GS | CG-SHO | SV | IP  | Н | R | ER | HR | НВ | BB | S0 | WP | AVG. |
|---------|---------------|-----|------|---|----|--------|----|-----|---|---|----|----|----|----|----|----|------|
| 2021 A  | CL Giants BlR | 0-0 | 3.00 | 4 | 0  | 0-0    | 0  | 6.0 | 5 | 2 | 2  | 0  | 0  | 1  | 12 | 1  | .227 |
| Sa      | an Jose-A     | 0-0 | 0.00 | 1 | 0  | 0-0    | 0  | 2.0 | 1 | 0 | 0  | 0  | 1  | 0  | 2  | 0  | .143 |
| Minor L | eague Totals  | 0-0 | 2.25 | 5 | 0  | 0-0    | 0  | 8.0 | 6 | 2 | 2  | 0  | 1  | 1  | 14 | 1  | .207 |

### **RUBIO. Frank RIGHT-HANDED PITCHER**

Born: April 23, 1995 in Miami Shores, FL

**High School:** St. Thomas Aquinas (FL) HS **College:** University of Florida

How Obtained: Giants 29th-round selection in the 2017 First-Year Player Draft

First Pro Year: 2017 Signing Scout(s): Jim Gabella

#### **CAREER NOTES**

**2019:** Was named a Mid-Season All-Star for the California League...led San Jose in saves (seven) and ERA (1.89) among players with at least 45.0 innings pitched...posted a 1.64 ERA (2er, 11.0ip) for the Scottsdale Scorpions in the Arizona Fall League...**2018:** Despite splitting time between San Jose and Augusta, he led the SJ Giants in saves with nine...**College:** A walk-on at the University of Florida and helped the team to a College World Series Title in 2017...was on the SEC Academic Honor Roll in each of his four years at Florida...was teammates with current Giants pitcher Shaun Anderson.

| YR CLUB             | W-L  | ERA  | G   | GS | CG-SHO | SV    | IP       | Н     | R  | ER | HR | НВ | ВВ | S0  | WP | AVG. |
|---------------------|------|------|-----|----|--------|-------|----------|-------|----|----|----|----|----|-----|----|------|
| 2017 AZL Giants-R   | 1-0  | 3.45 | 12  | 0  | 0-0    | 0     | 15.2     | 17    | 7  | 6  | 1  | 2  | 1  | 14  | 0  | .262 |
| 2018 Augusta-A      | 0-1  | 1.55 | 17  | 0  | 0-0    | 10    | 29.0     | 23    | 7  | 5  | 0  | 4  | 6  | 32  | 1  | .221 |
| Richmond-AA         | 1-0  | 4.50 | 1   | 0  | 0-0    | 0     | 4.0      | 5     | 2  | 2  | 0  | 0  | 0  | 3   | 0  | .313 |
| San Jose-A          | 2-2  | 5.52 | 24  | 0  | 0-0    | 9     | 31.0     | 36    | 23 | 19 | 3  | 4  | 8  | 23  | 1  | .290 |
| 2019 San Jose-A     | 2-1  | 1.89 | 43  | 0  | 0-0    | 7     | 47.2     | 34    | 13 | 10 | 2  | 5  | 17 | 51  | 3  | .204 |
| Richmond-AA         | 1-2  | 7.11 | 11  | 0  | 0-0    | 0     | 12.2     | 20    | 12 | 10 | 0  | 5  | 4  | 7   | 0  | .351 |
| 2020                |      |      |     |    |        | - DNF | P: No Si | eason | -  |    |    |    |    |     |    |      |
| 2021 Richmond-AA    | 4-3  | 3.56 | 37  | 0  | 0-0    | 0     | 43.0     | 41    | 23 | 17 | 4  | 3  | 7  | 34  | 0  | .248 |
| Minor League Totals | 11-9 | 3 39 | 134 | n  | 0-0    | 26    | 183 N    | 176   | 87 | 69 | 10 | 23 | 43 | 164 | 5  | .252 |

#### RUOTOLO, Patrick RIGHT-HANDED PITCHER HT: 5-10 WT: 250 B/T: Right/Right

Born: January 17, 1995 in Beverly, MA

High School: Peabody Veterans Memorial (MA) HS College: University of Connecticut

How Obtained: Giants 27th-round selection in the 2016 First-Year Player Draft

First Pro Year: 2016 Signing Scout(s): Mark O'Sullivan

#### **CAREER NOTES**

2017; His 17 saves ranked as the third-most in the SAL...College; Posted an American Athletic Conference-best 12 saves for UConn in 2016...finished his career with 20 total saves, which ranks fourth in program history...was teammates with current Giants prospect John Russell in 2016...Personal: Modeled his pitching mechanics after Tim Lincecum.

| YR CLUB             | W-L   | ERA  | G   | GS | CG-SHO | S۷    | IP       | Н     | R  | ER | HR | НВ | BB | S0  | WP | AVG. |
|---------------------|-------|------|-----|----|--------|-------|----------|-------|----|----|----|----|----|-----|----|------|
| 2016 AZL Giants-R   | 0-0   | 0.00 | 4   | 0  | 0-0    | 0     | 5.0      | 3     | 1  | 0  | 0  | 0  | 0  | 7   | 1  | .167 |
| Salem-Keizer-A      | 2-2   | 1.42 | 15  | 0  | 0-0    | 4     | 19.0     | 13    | 5  | 3  | 0  | 1  | 14 | 35  | 2  | .188 |
| 2017 Augusta-A      | 4-2   | 1.68 | 44  | 0  | 0-0    | 17    | 48.1     | 28    | 10 | 9  | 3  | 3  | 12 | 69  | 3  | .167 |
| 2018 San Jose-A     | 3-0   | 1.47 | 14  | 0  | 0-0    | 6     | 18.1     | 12    | 5  | 3  | 0  | 1  | 7  | 26  | 1  | .190 |
| Richmond-AA         | 1 - 1 | 2.42 | 23  | 0  | 0-0    | 4     | 26.0     | 18    | 7  | 7  | 5  | 1  | 10 | 36  | 1  | .194 |
| 2019 AZL Giants BlR | 1-0   | 0.00 | 7   | 0  | 0-0    | 1     | 9.0      | 4     | 0  | 0  | 0  | 0  | 1  | 12  | 2  | .129 |
| San Jose-A          | 0-0   | 1.80 | 6   | 0  | 0-0    | 2     | 10.0     | 8     | 2  | 2  | 0  | 0  | 8  | 12  | 1  | .235 |
| 2020                |       |      |     |    | -      | - DNF | P: No Se | eason | -  |    |    |    |    |     |    |      |
| 2021 Richmond-AA    | 3-1   | 2.68 | 39  | 0  | 0-0    | 11    | 37.0     | 20    | 13 | 11 | 5  | 4  | 5  | 50  | 4  | .155 |
| Minor League Totals | 14-6  | 1.82 | 152 | 0  | 0-0    | 45    | 172.2    | 106   | 43 | 35 | 13 | 10 | 57 | 247 | 15 | .175 |

### RUSSELL, John RIGHT-HANDED PITCHER

HT: 6-3 WT: 185 B/T: Right/Right Born: October 17, 1995 in Hartford, CT

High School: Glastonbury (CT) HS College: Univ. of Connecticut / UConn-Avery Point (CT) How Obtained: Giants 16th-round selection in the 2017 First-Year Player Draft

First Pro Year: 2017 Signing Scout(s): Mark O'Sullivan

#### **CAREER NOTES**

2018: Ranked among SAL leaders for relievers in opponent's batting average (.188, 4th), strikeouts per 9.0ip (10.57, 5th) and fewest walks per 9.0ip (9.68, 5th)...led the GreenJackets in wins with eight...College: Played one season at UConn Avery Point before transferring to UConn proper...was teammates with current Giants prospect Patrick Ruotolo in 2016.

| YR CLUB             | W-L   | ERA  | G  | GS | CG-SHO | S۷    | IP      | Н     | R  | ER | HR | НВ | ВВ | S0  | WP | AVG. |
|---------------------|-------|------|----|----|--------|-------|---------|-------|----|----|----|----|----|-----|----|------|
| 2017 AZL Giants-R   | 1-2   | 1.99 | 16 | 0  | 0-0    | 4     | 22.2    | 13    | 7  | 5  | 1  | 1  | 7  | 37  | 1  | .165 |
| Salem-Keizer-A      | 0-0   | 0.00 | 1  | 0  | 0-0    | 0     | 2.0     | 1     | 0  | 0  | 0  | 0  | 2  | 1   | 2  | .200 |
| 2018 Augusta-A      | 8-5   | 2.49 | 36 | 0  | 0-0    | 7     | 61.1    | 39    | 22 | 17 | 6  | 8  | 19 | 72  | 9  | .188 |
| San Jose-A          | 0-0   | 0.00 | 2  | 0  | 0-0    | 0     | 4.0     | 3     | 0  | 0  | 0  | 2  | 0  | 5   | 0  | .200 |
| 2019 San Jose-A     | 0 - 1 | 5.73 | 9  | 0  | 0-0    | 0     | 11.0    | 11    | 8  | 7  | 1  | 1  | 6  | 18  | 3  | .256 |
| 2020                |       |      |    |    | -      | - DNI | P: No S | eason | -  |    |    |    |    |     |    |      |
| 2021 Eugene-A       | 6-0   | 4.01 | 27 | 1  | 0-0    | 1     | 49.1    | 38    | 26 | 22 | 7  | 2  | 23 | 63  | 2  | .209 |
| Sacramento-AAA      | 4 0-0 | 6.75 | 2  | 0  | 0-0    | 0     | 2.2     | 2     | 2  | 2  | 0  | 0  | 3  | 3   | 0  | .222 |
| Minor League Totals | 15-8  | 3.12 | 93 | 1  | 0-0    | 12    | 153.0   | 107   | 65 | 53 | 15 | 14 | 60 | 199 | 17 | .198 |

## SALAS, Ken RIGHT-HANDED PITCHER

HT: 6-2 WT: 180 B/T: Right/Right

Born: July 30, 2001 in Hato Mayor, DR

How Obtained: Signed by the Giants as a non-drafted free agent on December 20, 2019 First Pro Year: 2020 Signing Scout(s): Gabriel Elias

| YR   | CLUB            | W-L | ERA  | G  | GS | CG-SHO | SV  | IP      | Н     | R  | ER | HR | нв | BB | S0 | WP | AVG. |
|------|-----------------|-----|------|----|----|--------|-----|---------|-------|----|----|----|----|----|----|----|------|
| 2020 |                 |     |      |    |    | -      | DNP | : No Se | eason | -  |    |    |    |    |    |    |      |
| 2021 | DSL Giants BlR  | 0-2 | 6.48 | 11 | 0  | 0-0    | 0   | 8.1     | 10    | 10 | 6  | 0  | 0  | 8  | 11 | 6  | .278 |
| Mino | r League Totals | 0-2 | 6.48 | 11 | 0  | 0-0    | 0   | 8.1     | 10    | 10 | 6  | 0  | 0  | 8  | 11 | 6  | .278 |

## SANCHEZ, Angel RIGHT-HANDED PITCHER

HT: 6-1 **WT:** 164 B/T: Right/Right

Born: December 20, 2002 in Santo Domingo, DR

How Obtained: Signed by the Giants as a non-drafted free agent on January 15, 2021 First Pro Year: 2021 Signing Scout(s): Luis Polonia Jr.

| YR  | CLUB           | W-L | ERA  | G  | GS | CG-SHO | S۷ | IP   | н  | R | ER | HR | нв | BB | SO | WP | AVG. |
|-----|----------------|-----|------|----|----|--------|----|------|----|---|----|----|----|----|----|----|------|
| 202 | DSL Giants BlR | 1-1 | 6.35 | 10 | 0  | 0-0    | 0  | 11.1 | 13 | 8 | 8  | 0  | 2  | 9  | 13 | 5  | .283 |

SANCHEZ, Juan LEFT-HANDED PITCHER

HT: 6-2 WT: 165 B/T: Left/Left

**WT:** 175

**WT:** 220

B/T: Left/Left

B/T: Left/Left

B/T: Right/Right

Born: November 12, 2000 in Carabobo, VZ

How Obtained: Signed by the Giants as a non-drafted free agent on July 2, 2017

First Pro Year: 2018 Signing Scout(s): Edgar Fernandez

**CAREER NOTES** 

2019: Led the Arizona League with seven wins and posted a team-leading 57.1 innings pitched and 14 games played with the AZL Giants Orange...2018: Was a DSL Mid-Season All-Star...led the DSL Giants in innings pitched with 61.0.

| YR CLUB             | W-L   | ERA  | G  | GS | CG-SHO | S۷  | IP       | Н     | R  | ER | HR | НВ | ВВ | S0  | WP | AVG. |
|---------------------|-------|------|----|----|--------|-----|----------|-------|----|----|----|----|----|-----|----|------|
| 2018 DSL Giants-R   | 4-6   | 3.39 | 13 | 13 | 0-0    | 0   | 61.0     | 63    | 30 | 23 | 5  | 1  | 13 | 63  | 2  | .257 |
| 2019 AZL Giants OrR | 7 - 1 | 3.77 | 14 | 8  | 0-0    | 0   | 57.1     | 60    | 29 | 24 | 3  | 3  | 27 | 53  | 1  | .271 |
| 2020                |       |      |    |    | -      | DNF | P: No Se | eason | -  |    |    |    |    |     |    |      |
| 2021 San Jose-A     | 4-2   | 4.97 | 31 | 0  | 0-0    | 1   | 50.2     | 49    | 37 | 28 | 3  | 2  | 13 | 66  | 3  | .249 |
| Minor League Totals | 15-9  | 3.99 | 58 | 21 | 0-0    | 1   | 169.0    | 172   | 96 | 75 | 11 | 6  | 53 | 182 | 6  | .259 |

**HT:** 6-2

**HT:** 6-7

**HT:** 6-2

**WT:** 180

### SANDOVAL, Eliam OUTFIELDER

Born: February 4, 2004 in Santo Domingo, DR

**How Obtained:** Signed by the Giants as a non-drafted free agent on January 15, 2021 **First Pro Year:** 2021 **Signing Scout(s):** Gabriel Elias

| YR   | CLUB AVO             | G  | AB  | R  | Н  | 2B | 3B | HR | RBI | SH | SF | HP | BB-I | S0 | SB-CS | SLG   | OBP  | OPS   | Е |
|------|----------------------|----|-----|----|----|----|----|----|-----|----|----|----|------|----|-------|-------|------|-------|---|
| 2021 | DSL Giants OrR .213  | 34 | 108 | 11 | 23 | 6  | 0  | 2  | 15  | 0  | 0  | 3  | 11-0 | 35 | 4-2   | .324  | .303 | .627  | 2 |
|      | DSL Giants BlR .333  | 4  | 9   | 2  | 3  | 0  | 0  | 2  | 2   | 0  | 0  | 1  | 0-0  | 2  | 0-1   | 1.000 | .400 | 1.400 | 0 |
| Mino | or League Totals .22 | 38 | 117 | 13 | 26 | 6  | 0  | 4  | 17  | 0  | 0  | 4  | 11-0 | 37 | 4-3   | .376  | .311 | .687  | 2 |

### SANTA CRUZ, J. J. LEFT-HANDED PITCHER

Born: January 15, 1996 in Tucson, AZ

High School: Liberty (CA) HS College: Fresno State/ Fresno City (CA) / Bakersfield Col.

How Obtained: Signed by the Giants as a non-drafted free agent on June 18, 2018

First Pro Year: 2018

Signing Scout(s): Keith Snider

**CAREER NOTES** 

**2021:** Missed the season after undergoing elbow surgery... **College:** Played a pair of seasons at Fresno City College and Bakersfield College before transferring to Fresno State.

| YR CLUB             | W-L   | ERA  | G  | GS | CG-SHO | S۷    | IP      | Н     | R  | ER | HR | НВ | BB | S0  | WP | AVG. |
|---------------------|-------|------|----|----|--------|-------|---------|-------|----|----|----|----|----|-----|----|------|
| 2018 AZL Giants BlR | 0-0   | 0.00 | 1  | 0  | 0-0    | 0     | 1.0     | 1     | 0  | 0  | 0  | 0  | 0  | 2   | 0  | .333 |
| AZL Giants OrR      | 0-0   | 0.00 | 2  | 0  | 0-0    | 0     | 3.1     | 1     | 0  | 0  | 0  | 0  | 3  | 3   | 0  | .100 |
| Salem-Keizer-A      | 0-0   | 1.88 | 6  | 0  | 0-0    | 1     | 14.1    | 13    | 4  | 3  | 0  | 0  | 6  | 11  | 1  | .265 |
| Augusta-A           | 0-2   | 2.16 | 11 | 0  | 0-0    | 0     | 16.2    | 12    | 5  | 4  | 2  | 1  | 2  | 16  | 0  | .203 |
| 2019 San Jose-A     | 0-1   | 3.32 | 10 | 0  | 0-0    | 0     | 19.0    | 16    | 7  | 7  | 2  | 1  | 8  | 14  | 1  | .235 |
| Sacramento-AA       | A 0-0 | 9.00 | 2  | 0  | 0-0    | 0     | 2.0     | 2     | 2  | 2  | 0  | 0  | 3  | 3   | 0  | .250 |
| Augusta-A           | 6-1   | 2.74 | 28 | 0  | 0-0    | 2     | 49.1    | 40    | 18 | 15 | 2  | 4  | 14 | 69  | 6  | .211 |
| 2020                |       |      |    |    |        | - DNF | P: No S | eason | -  |    |    |    |    |     |    |      |
| 2021                |       |      |    |    |        | - D   | NP: Inj | ury - |    |    |    |    |    |     |    |      |
| Minor League Totals | 6-4   | 2.64 | 60 | 0  | 0-0    | 3     | 105.2   | 85    | 36 | 31 | 6  | 6  | 36 | 118 | 8  | .220 |

### SANTANA, Rayner CATCHER

Born: August 15, 2002 in Disrito Maracaibo, VZ

How Obtained: Signed by the Giants as a non-drafted free agent on August 15, 2018

First Pro Year: 2019 Signing Scout(s): Daniel Mavarez

| YR CLUB             | AVG  | G  | AB  | R  | Н  | 2B | 3B  | HR    | RBI   | SH    | SF  | HP | BB-I | S0  | SB-CS | SLG  | OBP  | OPS  | Ε  |
|---------------------|------|----|-----|----|----|----|-----|-------|-------|-------|-----|----|------|-----|-------|------|------|------|----|
| 2019 DSL Giants-R   | .294 | 48 | 170 | 31 | 50 | 14 | 0   | 10    | 36    | 0     | 0   | 7  | 37-1 | 58  | 2-3   | .553 | .439 | .992 | 7  |
| 2020                |      |    |     |    |    |    | - D | NP: I | No Se | easoi | n - |    |      |     |       |      |      |      |    |
| 2021 ACL Giants OrR | .320 | 7  | 25  | 1  | 8  | 3  | 0   | 0     | 2     | 0     | 1   | 2  | 0-0  | 9   | 0-1   | .440 | .357 | .797 | 1  |
| ACL Giants BlR      | .208 | 23 | 72  | 8  | 15 | 2  | 0   | 4     | 12    | 0     | 0   | 2  | 6-0  | 37  | 0-0   | .403 | .288 | .691 | 2  |
| Minor League Totals | .273 | 78 | 267 | 40 | 73 | 19 | 0   | 14    | 50    | 0     | 1   | 11 | 43-1 | 104 | 2-4   | .502 | .394 | .896 | 10 |

SFGIANTS.COM

**HT:** 6-1

HT: 6-2

WT: 200

B/T: Right/Right

WT: 177

B/T: Switch/Right

### SANTOS, Ghordy INFIELDER

Born: September 2, 1999 in San Pedro, DR

How Obtained: Signed by the Giants as a non-drafted free agent on July 2, 2016

Signing Scout(s): Jesus Stephens First Pro Year: 2017

#### **CAREER NOTES**

2021: Was rated by Baseball America as being the Best Defensive Infielder in the Giants system entering the year.

| YR   | CLUB            | AVG  | G   | AB  | R   | Н   | 2B | 3B  | HR  | RBI   | SH  | SF  | HP | BB-I  | S0  | SB-CS | SLG  | OBP  | OPS   | Ε  |
|------|-----------------|------|-----|-----|-----|-----|----|-----|-----|-------|-----|-----|----|-------|-----|-------|------|------|-------|----|
| 2017 | DSL Giants-R    | .218 | 52  | 156 | 24  | 34  | 9  | 3   | 1   | 20    | 4   | 1   | 1  | 38-2  | 40  | 15-9  | .333 | .372 | .706  | 20 |
| 2018 | DSL Giants-R    | .220 | 57  | 191 | 49  | 42  | 10 | 1   | 3   | 23    | 1   | 1   | 3  | 52-0  | 49  | 18-4  | .330 | .393 | .723  | 14 |
| 2019 | AZL Giants BlR  | .314 | 21  | 86  | 21  | 27  | 5  | 1   | 1   | 8     | 0   | 0   | 0  | 12-0  | 24  | 10-0  | .430 | .398 | .828  | 6  |
| 2020 |                 |      |     |     |     |     |    | - D | NP: | No Se | aso | n - |    |       |     |       |      |      |       |    |
| 2021 | ACL Giants BlR  | .357 | 10  | 28  | 8   | 10  | 1  | 2   | 2   | 8     | 0   | 0   | 0  | 4-0   | 8   | 1 - 1 | .750 | .438 | 1.188 | 1  |
|      | San Jose-A      | .317 | 24  | 101 | 17  | 32  | 5  | 1   | 1   | 19    | 0   | 0   | 1  | 9-0   | 27  | 5-1   | .416 | .378 | .794  | 7  |
| Mino | r League Totals | .258 | 164 | 562 | 119 | 145 | 30 | 8   | 8   | 78    | 5   | 2   | 5  | 115-2 | 148 | 49-15 | .383 | .387 | .770  | 48 |

## SCHIMPF, Tyler RIGHT-HANDED PITCHER

HT: 6-4 WT: 215 B/T: Right/Right Born: August 7, 1995 in Sacramento, CA

High School: Capital Christian North (CA) HS College: University of Texas How Obtained: Giants 13th-round selection in the 2017 First-Year Player Draft

Signing Scout(s): Todd Thomas

First Pro Year: 2017

#### CAREER NOTES

College: Spent three years at the University of Texas but did not see action his sophomore season...Personal: Was selected by Oakland in the 31st round of the 2014 First-Year Player Draft but did not sign...his cousin, Tyler Waldron, spent six seasons in the Pirates and Cardinals minor league systems...is a Sacramento, CA native.

| YR CLUB             | W-L  | ERA  | G   | GS | CG-SHO | S۷    | IP      | Н     | R   | ER | HR | НВ | ВВ | S0  | WP | AVG. |
|---------------------|------|------|-----|----|--------|-------|---------|-------|-----|----|----|----|----|-----|----|------|
| 2017 Salem-Keizer-A | 0-2  | 4.50 | 15  | 0  | 0-0    | 0     | 24.0    | 29    | 21  | 12 | 3  | 2  | 12 | 25  | 3  | .293 |
| 2018 San Jose-A     | 0-0  | 3.86 | 1   | 0  | 0-0    | 0     | 2.1     | 2     | 1   | 1  | 0  | 0  | 0  | 2   | 1  | .250 |
| Augusta-A           | 4-4  | 5.45 | 24  | 0  | 0-0    | 0     | 38.0    | 38    | 28  | 23 | 1  | 4  | 17 | 44  | 7  | .262 |
| 2019 Augusta-A      | 3-1  | 5.34 | 17  | 1  | 0-0    | 1     | 30.1    | 23    | 18  | 18 | 2  | 2  | 19 | 44  | 7  | .209 |
| Salem-Keizer-A      | 3-0  | 1.07 | 13  | 0  | 0-0    | 2     | 25.1    | 13    | 3   | 3  | 1  | 0  | 13 | 33  | 2  | .151 |
| San Jose-A          | 0-0  | 0.00 | 1   | 0  | 0-0    | 1     | 2.0     | 0     | 0   | 0  | 0  | 0  | 2  | 4   | 0  | .000 |
| 2020                |      |      |     |    |        | - DNF | P: No S | eason | -   |    |    |    |    |     |    |      |
| 2021 Eugene-A       | 1-2  | 4.95 | 31  | 0  | 0-0    | 4     | 43.2    | 30    | 29  | 24 | 7  | 2  | 22 | 69  | 11 | .183 |
| Minor League Totals | 11-9 | 4.40 | 102 | 1  | 0-0    | 8     | 165.2   | 135   | 100 | 81 | 14 | 10 | 85 | 221 | 31 | .218 |

## SCHMITT, Casey INFIELDER

Born: March 1, 1999 in San Diego, CA

High School: Eastlake (CA) HS College: San Diego State University

How Obtained: Giants second-round selection in the 2020 First-Year Player Draft

Signing Scout(s): Brad Cameron First Pro Year: 2020

#### **CAREER NOTES**

2022: Enters the season as having the best infield arm and being the best defensive infielder in the Giants system according to Baseball America...College: Hit .323 with four doubles and nine RBI in 16 games and recorded six saves as the Aztecs closer in the shortened 2020 season...received second-team all-Mountain West recognition in 2019 after finishing the season with a .315 batting average, five home runs, 36 RBI and a .415 on-base percentage... as a freshman he became the first SDSU player since Stephen Strasburg in 2007 to be named a freshman first-team All-American by Baseball America after setting SDSU's single season earned run average record with a 0.28 mark (min. 30ip).

| YR CLUB             | AVG  | G  | AB  | R  | Н  | 2B | 3B  | HR    | RBI   | SH    | SF  | HP | BB-I | S0 | SB-CS | SLG  | OBP  | OPS  | Е |
|---------------------|------|----|-----|----|----|----|-----|-------|-------|-------|-----|----|------|----|-------|------|------|------|---|
| 2020                |      |    |     |    |    |    | - D | NP: I | No Se | easor | n - |    |      |    |       |      |      |      |   |
| 2021 San Jose-A     | .247 | 64 | 251 | 36 | 62 | 14 | 1   | 8     | 29    | 0     | 2   | 5  | 22-0 | 44 | 2-2   | .406 | .318 | .724 | 3 |
| Minor League Totals | .247 | 64 | 251 | 36 | 62 | 14 | 1   | 8     | 29    | 0     | 2   | 5  | 22-0 | 44 | 2-2   | .406 | .318 | .724 | 3 |

**WT:** 185

**WT:** 190

**HT:** 5-11 **WT:** 155

WT: 155

B/T: Right/Right

B/T: Left/Right

B/T: Right/Right

B/T: Right/Right

HT: 6-1

HT: 6-1

SILVA, Eric RIGHT-HANDED PITCHER

**Born:** October 3, 2002 in Baldwin Park, CA **High School:** Junipero Serra (CA) HS

How Obtained: Giants fourth-round selection in the 2021 First-Year Player Draft

First Pro Year: 2021 Signing Scout(s): Brad Cameron

**CAREER NOTES** 

**High School:** Named an All-Trinity League pitcher...helped lead Junipero Serra to a Trinity League championship and Division 1 SoCal Regional championship in 2021 by throwing a complete game and striking out 11 hitters in the regional title game

 YR
 CLUB
 W-L
 ERA
 G
 GS
 CG-SHO
 SV
 IP
 H
 R
 ER
 HR
 HB
 BB
 SO
 WP
 AVG.

 2021 ACL Giants Or.-R
 0-1
 36.00
 2
 0
 0-0
 0
 1.0
 4
 4
 4
 0
 0
 3
 2
 1
 .571

### SINACOLA, Nick RIGHT-HANDED PITCHER

Born: October 29, 1999 in Providence, RI
High School: North Attleboro (MA) HS

High School: North Attleboro (MA) HSCollege: University of MaineHow Obtained: Giants seventh-round selection in the 2021 First-Year Player DraftFirst Pro Year: 2021Signing Scout(s): Ray Callari

**CAREER NOTES** 

**College:** Posted a 9-3 record with a 2.04 ERA his junior year in 2021...struck out a school-record 139 batters in 79.1 innings and threw five complete games (tied for seventh-best nationally) with one shutout...was named a second-team All-American by the National Collegiate Baseball Writers Association and also received a Northeast All-Region first-team nod from the American Baseball Coaches Association...became the first pitcher to ever be named a Collegiate Baseball Newspaper first-team All-American, and was the first Black Bear to be chosen the District I Player of the Year by the NCBWA.

 YR
 CLUB
 W-L
 ERA
 G
 GS
 CG-SHO
 SV
 IP
 H
 R
 ER
 HR
 HB
 BB
 SO
 WP
 AVG.

 2021 ACL Giants BL-R
 0-0
 0.00
 5
 0
 0-0
 0
 6.1
 2
 0
 0
 0
 1
 0
 11
 0
 .091

### SIO, Jean INFIELDER

Born: April 3, 2004 in Nizao, DR

**How Obtained:** Signed by the Giants as a non-drafted free agent on September 30, 2021 **First Pro Year:** Signed for 2022 **Signing Scout(s):** Joe Salermo

### SIVIRA, Anyesber INFIELDER

Born: January 9, 2000 in Sabana de Parra, VZ

How Obtained: Signed by the Giants as a non-drafted free agent on July 2, 2016

First Pro Year: 2017

Signing Scout(s): Oscar Montero

HT: 5-9

| YR CLUB             | AVG  | G   | AB  | R   | Н   | 2B | 3B  | HR  | RBI   | SH   | SF  | HP | BB-I | S0  | SB-CS | SLG  | OBP  | OPS  | Е  |
|---------------------|------|-----|-----|-----|-----|----|-----|-----|-------|------|-----|----|------|-----|-------|------|------|------|----|
| 2017 DSL Giants-R   | .222 | 64  | 194 | 43  | 43  | 6  | 1   | 0   | 20    | 1    | 2   | 15 | 23-0 | 17  | 20-11 | .263 | .346 | .609 | 10 |
| 2018 AZL Giants OrF | .267 | 43  | 161 | 30  | 43  | 11 | 0   | 1   | 14    | 0    | 1   | 16 | 10-0 | 31  | 2-0   | .354 | .367 | .721 | 7  |
| 2019 Augusta-A      | .229 | 76  | 245 | 43  | 56  | 9  | 1   | 2   | 19    | 1    | 2   | 16 | 25-0 | 55  | 5-3   | .298 | .337 | .635 | 6  |
| Richmond-AA         | .000 | 2   | 5   | 1   | 0   | 0  | 0   | 0   | 0     | 0    | 0   | 0  | 2-0  | 4   | 0-0   | .000 | .286 | .286 | 0  |
| 2020                |      |     |     |     |     |    | - D | NP: | No Se | asoı | n - |    |      |     |       |      |      |      |    |
| 2021 ACL Giants OrR | .158 | 9   | 19  | 0   | 3   | 1  | 0   | 0   | 2     | 0    | 0   | 2  | 0-0  | 4   | 1-0   | .211 | .238 | .449 | 0  |
| Minor League Totals | .232 | 194 | 624 | 117 | 145 | 27 | 2   | 3   | 55    | 2    | 5   | 49 | 60-0 | 111 | 28-14 | .296 | .344 | .640 | 23 |

#### SMITH, Armani OUTFIELDER HT: 6-4 WT: 215 B/T: Right/Right

Born: July 19, 1998 in Walnut Creek, CA

High School: De La Salle (CA) HS

College: UC Santa Barbara

How Obtained: Giants seventh-round selection in the 2019 First-Year Player Draft

First Pro Year: 2019

Signing Scout(s): Chuck Fick

CAREER NOTES

**2019:** His .307 batting average with Salem-Keizer was tied for second best and was sixth best in the Northwest League among players with at least 40 games...was named the Northwest League Player of the Week on August 25...**Personal:** Is the nephew of former Yankees starter CC Sabathia...a Bay Area native from Walnut Creek.

| YR   | CLUB             | AVG  | G   | AB  | R  | Н   | 2B | 3B | HR | RBI | SH | SF | HP | BB-I | S0  | SB-CS | SLG  | OBP  | OPS  | Е |
|------|------------------|------|-----|-----|----|-----|----|----|----|-----|----|----|----|------|-----|-------|------|------|------|---|
| 2019 | AZL Giants BlF   | .211 | 5   | 19  | 2  | 4   | 0  | 1  | 0  | 3   | 0  | 0  | 0  | 3-0  | 7   | 1-0   | .316 | .318 | .634 | 0 |
|      | Salem-Keizer-A   | .307 | 43  | 163 | 20 | 50  | 6  | 3  | 4  | 25  | 0  | 2  | 0  | 18-0 | 55  | 2-2   | .454 | .372 | .826 | 1 |
| 2020 | 511 1110 0000011 |      |     |     |    |     |    |    |    |     |    |    |    |      |     |       |      |      |      |   |
| 2021 | San Jose-A       | .339 | 15  | 59  | 12 | 20  | 3  | 1  | 4  | 14  | 0  | 1  | 1  | 2-0  | 11  | 2-0   | .627 | .365 | .992 | 1 |
|      | Eugene-A         | .279 | 69  | 258 | 43 | 72  | 14 | 2  | 8  | 45  | 0  | 1  | 4  | 25-0 | 84  | 4-1   | .442 | .351 | .793 | 3 |
| Min  | or Leanue Totale | 293  | 132 | 499 | 77 | 144 | 23 | 7  | 16 | 87  | n  | 7. | 5  | 48-N | 157 | 9-3   | 4.63 | 358  | 821  | 5 |

SFGIANTS.COM

HT: 6-4 WT: 223 B/T: Right/Right

B/T: Right/Right

B/T: Right/Right

B/T: Right/Right

WT: 160

**WT:** 175

WT: 170

Born: September 14, 1998 in Tulsa, OK

STANDLEE, Brett RIGHT-HANDED PITCHER

High School: Jenks (OK) HS College: Oklahoma State How Obtained: Giants 17th-round selection in the 2021 First-Year Player Draft

First Pro Year: 2021

Signing Scout(s): Jared Schlehuber

YR CLUB W-L ERA G GS CG-SHO SV ΙP н FR HR HR RR SN WP ΔVG 2021 ACL Giants Or.-R 0-0 1.00 9 0 2 9 .156

HT: 6-2

HT: 6-3

HT: 6-1

### SUAREZ, Alexander OUTFIELDER

Born: December 20, 2001 in Valera, VZ

How Obtained: Signed by the Giants as a non-drafted free agent on October 1, 2018

Signing Scout(s): Ciro Villalobos Jr. First Pro Year: 2019

#### **CAREER NOTES**

2021: Led all Arizona Complex hitters in runs (43), hits (60) and was tied for third in stolen bases (16), fourth in doubles (15) and eighth in batting average (.311).

| YR CLUB             | AVG  | G  | AB  | R  | Н  | 2B | 3B  | HR  | RBI   | SH    | SF  | HP | BB-I | S0 | SB-CS | SLG  | OBP  | OPS  | Ε |
|---------------------|------|----|-----|----|----|----|-----|-----|-------|-------|-----|----|------|----|-------|------|------|------|---|
| 2019 DSL Giants-R   | .308 | 12 | 39  | 15 | 12 | 4  | 0   | 1   | 6     | 0     | 1   | 3  | 10-0 | 12 | 2-3   | .487 | .472 | .959 | 0 |
| 2020                |      |    |     |    |    |    | - D | NP: | No Se | easoi | n - |    |      |    |       |      |      |      |   |
| 2021 ACL Giants BlR | .311 | 55 | 193 | 43 | 60 | 15 | 2   | 6   | 25    | 0     | 0   | 11 | 10-0 | 72 | 16-4  | .503 | .379 | .882 | 8 |
| Minor League Totals | .310 | 67 | 232 | 58 | 72 | 19 | 2   | 7   | 31    | 0     | 1   | 14 | 20-0 | 84 | 18-7  | .500 | .397 | .897 | 8 |

## SUAREZ, Willian RIGHT-HANDED PITCHER

Born: March 21, 1998 in Santo Domingo, DR

How Obtained: Signed by the Giants as a non-drafted free agent on July 2, 2015

First Pro Year: 2016 Signing Scout(s): Jonathan Bautista

| YR CLUB             | W-L | ERA   | G  | GS | CG-SHO | S۷  | IP       | Н     | R  | ER | HR | НВ | ВВ | S0  | WP | AVG. |
|---------------------|-----|-------|----|----|--------|-----|----------|-------|----|----|----|----|----|-----|----|------|
| 2016 DSL Giants-R   | 0-0 | 3.38  | 4  | 0  | 0-0    | 0   | 5.1      | 7     | 3  | 2  | 0  | 2  | 4  | 3   | 4  | .304 |
| 2017 DSL Giants-R   | 0-0 | 13.50 | 4  | 0  | 0-0    | 0   | 2.0      | 7     | 5  | 3  | 0  | 2  | 1  | 4   | 0  | .538 |
| 2018 DSL Giants-R   | 3-3 | 5.02  | 17 | 0  | 0-0    | 0   | 28.2     | 21    | 18 | 16 | 4  | 6  | 15 | 26  | 7  | .204 |
| 2019 DSL Giants-R   | 2-2 | 6.68  | 22 | 1  | 0-0    | 2   | 33.2     | 42    | 30 | 25 | 1  | 5  | 23 | 39  | 15 | .304 |
| 2020                |     |       |    |    | -      | DNF | P: No Si | eason | -  |    |    |    |    |     |    |      |
| 2021 ACL Giants OrR | 4-1 | 4.40  | 15 | 0  | 0-0    | 2   | 28.2     | 26    | 18 | 14 | 3  | 4  | 19 | 39  | 7  | .245 |
| Minor League Totals | 9-6 | 5.49  | 62 | 1  | 0-0    | 4   | 98.1     | 103   | 74 | 60 | 8  | 19 | 62 | 111 | 33 | .269 |

### **SUGASTEY, Adrian CATCHER**

Born: October 23, 2002 in Panama City, PAN

How Obtained: Signed by the Giants as a non-drafted free agent on July 2, 2019

First Pro Year: 2021 Signing Scout(s): Rogelio Castillo 2021: Led all Arizona Complex hitters with a .358 batting average and ranked fifth in all MiLB.

AVG G AB R Н 2B 3B HR RBI SH SF HP BB-I SO SB-CS SLG OBP OPS 25 1 12-0 844

2021 ACL Giants Or.-R .358 43 148 26 1-0 .405

#### SWINEY, Nick LEFT-HANDED PITCHER HT: 6-3 WT: 187 B/T: Right/Left

Born: February 12, 1999 in Nashville, TN

High School: Hough (NC) HS College: North Carolina State University (NC)

How Obtained: Giants third selection (67th overall) in the 2020 First-Year Player Draft First Pro Year: 2020 Signing Scout(s): Mark O'Sullivan

## **CAREER NOTES**

2022: Is rated by Baseball America as having the best changeup and curveball in the Giants system entering the season....2021: Averaged 16.14 strikeouts-per-nine (58so, 32.1ip) between ACL Giants Black and Low-A San Jose, eighth-highest in all MiLB (min 30ip)...College: Went 4-0 with a 1.29 ERA (4er, 28.0ip) and struck out 42 batters en route to being named a Collegiate Baseball Second-Team All-American in the shortened 2020 season...over his three seasons in Raleigh, Swiney was 15-1 with a 3.51 ERA (45er, 115.1ip) and 174 strikeouts in 50 games (eight starts) for the Wolfpack...was a teammate of the Giants 2020 first-round selection Patrick Bailey for all three of his seasons on campus at NC State and played with Will Wilson, whom the Giants acquired in December 2019, for his first two seasons on campus.

| YR   | CLUB            | W-L | ERA  | G  | GS | CG-SHO | sv | IP   | Н  | R | ER | HR | НВ | BB | S0 | WP | AVG. |
|------|-----------------|-----|------|----|----|--------|----|------|----|---|----|----|----|----|----|----|------|
| 2021 | San Jose-A      | 0-0 | 0.74 | 7  | 7  | 0-0    | 0  | 24.1 | 16 | 4 | 2  | 0  | 0  | 12 | 42 | 1  | .178 |
|      | ACL Giants BlR  | 0-0 | 1.13 | 5  | 5  | 0-0    | 0  | 8.0  | 7  | 1 | 1  | 0  | 0  | 6  | 16 | 0  | .233 |
| Mino | r League Totals | 0-0 | 0.84 | 12 | 12 | 0-0    | 0  | 32.1 | 23 | 5 | 3  | 0  | 0  | 18 | 58 | 1  | .192 |

## TAGO, Peter RIGHT-HANDED PITCHER

HT: 5-10 WT: 170 B/T: Right/Right

#### MAJOR LEAGUE INVITE

### TENG, Kai-Wei RIGHT-HANDED PITCHER

**HT:** 6-2 **WT:** 247 **B/T:** Right/Right

Born: December 1, 1998 in Taichung, TW

How Obtained: Acquired from Minnesota along with OF Jaylin Davis and RHP Prelander Berroa in exchange for RHP

Sam Dyson on July 31, 2019

First Pro Year: 2018 Signing Scout(s): Cary Broder (Minnesota)

**CAREER NOTES** 

**2021:** Named High-A West Pitcher of the Week on September 12 with Eugene...**2019:** Named the Midwest League Pitcher of the Week for July 14...**Personal:** Signed by Minnesota as a non-drafted free agent on October 20, 2017.

| YR CLUB             | W-L  | ERA  | G  | GS | CG-SHO | SV  | IP       | Н     | R  | ER | HR | НВ | BB | S0  | WP | AVG. |
|---------------------|------|------|----|----|--------|-----|----------|-------|----|----|----|----|----|-----|----|------|
| 2018 GCL Twins-R    | 3-3  | 3.59 | 10 | 9  | 0-0    | 0   | 42.2     | 36    | 17 | 17 | 0  | 4  | 15 | 47  | 5  | .226 |
| 2019 Cedar Rapids-A | 4-0  | 1.60 | 9  | 8  | 0-0    | 0   | 50.2     | 40    | 16 | 9  | 1  | 5  | 14 | 49  | 6  | .212 |
| Augusta-A           | 3-0  | 1.55 | 5  | 5  | 0-0    | 0   | 29.0     | 16    | 8  | 5  | 0  | 3  | 7  | 39  | 2  | .160 |
| 2020                |      |      |    |    | -      | DNF | P: No Se | eason | -  |    |    |    |    |     |    |      |
| 2021 Eugene-A       | 5-6  | 4.33 | 21 | 21 | 1-0    | 0   | 95.2     | 76    | 50 | 46 | 11 | 12 | 53 | 142 | 9  | .218 |
| Minor League Totals | 15-9 | 3.18 | 45 | 43 | 1-0    | 0   | 218.0    | 168   | 91 | 77 | 12 | 24 | 89 | 277 | 22 | .211 |

### **TOFFEY, WILL INFIELDER**

Born: December 31, 1994 in Wareham, MA
High School: Salisbury (MA) HS
College: Vanderbilt

How Obtained: Welcomed by the Giants from New York-NL on July 2, 2021. LHP Anthony Banda joined the Mets in

**HT:** 6-2

**WT:** 205

B/T: Left/Right

return

First Pro Year: 2017 Signing Scout(s): Dillon Tung (Oakland)

CAREER NOTES

2018: Acquired from Oakland along with RHP Bobby Wahl in exchange for RHP Jeurys Familia on July 21, 2018...2017: Selected by Oakland in the fourth round of the 2017 First-Year Player Draft.

| YR CLUB             | AVG   | G   | AB  | R   | Н   | 2B | 3B  | HR   | RBI  | SH   | SF  | HP | BB-I  | S0  | SB-CS | SLG  | OBP  | OPS  | Ε  |
|---------------------|-------|-----|-----|-----|-----|----|-----|------|------|------|-----|----|-------|-----|-------|------|------|------|----|
| 2017 Vermont-A      | .263  | 57  | 209 | 38  | 55  | 11 | 2   | 1    | 22   | 1    | 3   | 2  | 38-0  | 45  | 2-2   | .349 | .377 | .726 | 10 |
| 2018 Stockton-A     | .244  | 48  | 164 | 17  | 40  | 8  | 0   | 5    | 32   | 1    | 2   | 1  | 29-0  | 49  | 0-0   | .384 | .357 | .741 | 13 |
| Binghamton-AA       | .254  | 41  | 134 | 23  | 34  | 12 | 0   | 4    | 19   | 0    | 0   | 1  | 30-0  | 36  | 2-0   | .433 | .394 | .827 | 3  |
| 2019 Binghamton-AA  | .219  | 91  | 269 | 42  | 59  | 18 | 1   | 5    | 27   | 0    | 1   | 3  | 50-1  | 90  | 5-3   | .349 | .347 | .696 | 10 |
| 2020                |       |     |     |     |     |    | - [ | DNP: | No S | easo | n - |    |       |     |       |      |      |      |    |
| 2021 Binghamton-AA  | .178  | 34  | 101 | 18  | 18  | 3  | 0   | 6    | 15   | 0    | 1   | 4  | 17-0  | 47  | 6-0   | .386 | .317 | .703 | 0  |
| Sacramento-AA       | A.270 | 31  | 74  | 15  | 20  | 2  | 0   | 2    | 9    | 3    | 0   | 4  | 13-1  | 39  | 1-0   | .378 | .407 | .785 | 1  |
| Minor League Totals | .238  | 302 | 951 | 153 | 226 | 54 | 3   | 23   | 124  | - 5  | 7   | 15 | 177-2 | 306 | 16-5  | .373 | .363 | .736 | 37 |

### TOM, Ka'ai RIGHT-HANDED PITCHER

**HT:** 5-10 **WT:** 170 **B/T:** Right/Right

### **MAJOR LEAGUE INVITE**

## TOPLIKAR, Trenton RIGHT-HANDED PITCHER

HT: 6-4 WT: 210 B/T: Right/Right

Born: May 21, 1996 in Santee, CA

High School: West Hills (CA) HS College: UC Riverside (CA)

How Obtained: Giants 16th-round selection in the 2018 First-Year Player Draft

First Pro Year: 2018 Signing Scout(s): Brad Cameron

| YR CLUB             | W-L   | ERA  | G  | GS | CG-SHO | sv    | IP      | Н     | R   | ER  | HR | НВ | BB | S0  | WP | AVG. |
|---------------------|-------|------|----|----|--------|-------|---------|-------|-----|-----|----|----|----|-----|----|------|
| 2018 Salem-Keizer-A | 1-2   | 1.23 | 17 | 1  | 0-0    | 0     | 36.2    | 28    | 8   | 5   | 0  | 0  | 10 | 25  | 1  | .206 |
| 2019 San Jose-A     | 3-1   | 3.98 | 15 | 8  | 0-0    | 2     | 54.1    | 45    | 31  | 24  | 3  | 4  | 24 | 50  | 2  | .218 |
| Augusta-A           | 5-2   | 3.62 | 10 | 10 | 0-0    | 0     | 54.2    | 43    | 25  | 22  | 5  | 4  | 19 | 40  | 4  | .218 |
| 2020                |       |      |    |    |        | - DNI | P: No S | eason | -   |     |    |    |    |     |    |      |
| 2021 Richmond-AA    | 2-8   | 4.90 | 22 | 18 | 0-0    | 0     | 93.2    | 108   | 58  | 51  | 14 | 5  | 36 | 86  | 5  | .285 |
| Minor League Totals | 11-13 | 3.84 | 64 | 37 | 0-0    | 2     | 239.1   | 224   | 122 | 102 | 22 | 13 | 89 | 201 | 12 | .244 |

SFGIANTS.COM

HT: 6-1 WT: 185 B/T: Left/Right

**HT:** 5-11 **WT:** 145

Born: September 28, 2000 in San Francisco de Macoris, DR

How Obtained: Signed by the Giants as a non-drafted free agent on July 2, 2017

Signing Scout(s): Rudy Moretta First Pro Year: 2018

#### **CAREER NOTES**

**TORIBIO, Luis INFIELDER** 

2020: Ranked as the Giants #8 prospect according to MLB Pipeline...spent the season at the Giants Alternate Training Site...2019: Named an AZL Post-Season All-Star...led the Giants Orange in hits (55), doubles (15) and walks (45)... entered the season as the Giants' No. 9 prospect according to Baseball America...2018: Was a Mid-Season DSL All-Star... led the DSL Giants in hits (58), home runs (10) and RBI (39)...his 10 HRs were the first double-digit total by a DSL Giant since Ray Duran hit 11 in 2009...Toribo's 10 home runs were tied for third most in the DSL while his one home run every 21.50 at-bats was fourth-best in the DSL.

| YR   | CLUB             | AVG  | G   | AB  | R   | Н   | 2B | 3В  | HR  | RBI   | SH   | SF  | HP | BB-I  | S0  | SB-CS | SLG  | OBP  | OPS  | Ε  |
|------|------------------|------|-----|-----|-----|-----|----|-----|-----|-------|------|-----|----|-------|-----|-------|------|------|------|----|
| 2018 | B DSL Giants-R   | .270 | 64  | 215 | 44  | 58  | 13 | 1   | 10  | 39    | 0    | 1   | 7  | 51-1  | 62  | 4-1   | .479 | .423 | .902 | 19 |
| 2019 | AZL Giants OrF   | 297  | 51  | 185 | 45  | 55  | 15 | 3   | 3   | 33    | 0    | 2   | 2  | 45-0  | 54  | 4-5   | .459 | .436 | .895 | 11 |
|      | Salem-Keizer-A   | .273 | 3   | 11  | 2   | 3   | 1  | 0   | 0   | 0     | 0    | 0   | 0  | 2-0   | 5   | 0-0   | .364 | .385 | .748 | 3  |
| 2020 | )                |      |     |     |     |     |    | - D | NP: | No Se | easo | n - |    |       |     |       |      |      |      |    |
| 2021 | San Jose-A       | .229 | 94  | 340 | 59  | 78  | 20 | 1   | 7   | 39    | 1    | 2   | 2  | 63-0  | 113 | 2-1   | .356 | .351 | .707 | 15 |
| Mino | or League Totals | .258 | 212 | 751 | 150 | 194 | 49 | 5   | 20  | 111   | 1    | 5   | 11 | 161-1 | 234 | 10-7  | .417 | .394 | .811 | 48 |

## TORREALBA, Yeiver INFIELDER

Born: October 26, 2001 in Maracav, VZ

How Obtained: Signed by the Giants as a non-drafted free agent on July 2, 2018

First Pro Year: 2019 Signing Scout(s): Neriel Morillo

| YR CLUB             | AVG    | G  | AB | R  | Н  | 2B | 3B  | HR  | RBI    | SH    | SF  | HP | BB-I | S0 | SB-CS | SLG  | OBP  | OPS  | Ε |
|---------------------|--------|----|----|----|----|----|-----|-----|--------|-------|-----|----|------|----|-------|------|------|------|---|
| 2019                |        |    |    |    |    |    | -   | DNF | : Inju | red - | -   |    |      |    |       |      |      |      |   |
| 2020                |        |    |    |    |    |    | - D | NP: | No Se  | asor  | n - |    |      |    |       |      |      |      |   |
| 2021 ACL Giants Or  | R .256 | 32 | 86 | 17 | 22 | 3  | 2   | 0   | 11     | 1     | 0   | 4  | 18-0 | 30 | 7-1   | .337 | .407 | .744 | 6 |
| Minor League Totals | .256   | 32 | 86 | 17 | 22 | 3  | 2   | 0   | 11     | 1     | 0   | 4  | 18-0 | 30 | 7-1   | .337 | .407 | .744 | 6 |

### TORRES, Christopher RIGHT-HANDED PITCHER

WT: 155

B/T: Right/Right

B/T: Right/Right

Born: July 12, 2004 in Matamoros, MX

How Obtained: Signed by the Giants as a non-drafted free agent on July 2, 2021

First Pro Year: Signed for 2022 Signing Scout(s): Charlie Sullivan

### TORTOLERO, Erasmo RIGHT-HANDED PITCHER

**HT:** 6-1

HT: 6-0

WT: 188

B/T: Right/Right

Born: August 5, 2002 in Yaritagua, VZ

How Obtained: Signed by the Giants as a non-drafted free agent on January 29, 2020

Signing Scout(s): Edgar Fernandez First Pro Year: 2021

| YR   | CLUB           | W-L | ERA  | G | GS | CG-SHO | SV | IP  | Н | R | ER | HR | HB | BB | S0 | WP | AVG. |
|------|----------------|-----|------|---|----|--------|----|-----|---|---|----|----|----|----|----|----|------|
| 2021 | DSL Giants BlR | 0-0 | 1.17 | 6 | 0  | 0-0    | 0  | 7.2 | 6 | 1 | 1  | 0  | 1  | 3  | 3  | 1  | .214 |

### TOSTADO, Frankie OUTFIELDER

**HT:** 6-2

**WT:** 205

B/T: Left/Left

Born: March 31, 1998 in Camarillo, CA

High School: Camarillo (CA) HS

College: Oxnard (CA) How Obtained: Giants 19th-round selection in the 2017 First-Year Player Draft

First Pro Year: 2017 Signing Scout(s): Charles Fick

#### CAREER NOTES

2021: Led Richmond in RBI (63) and ranked second in hits (91) and doubles (18)....2019: Led the GreenJackets in hits (128), home runs (18), RBI (85) and runs (71) and ranked second in the South Atlantic League in RBI...was named the SAL Player of the Week on June 2...2018: Led the AZL Giants Black in hits (48) and RBI (35)...2017: Missed the season recovering from Tommy John surgery.

| YR   | CLUB            | AVG  | G   | AB   | R   | Н   | 2B | 3B  | HR  | RBI    | SH    | SF  | HP | BB-I | S0  | SB-CS | SLG  | OBP  | OPS  | Е  |
|------|-----------------|------|-----|------|-----|-----|----|-----|-----|--------|-------|-----|----|------|-----|-------|------|------|------|----|
| 2017 |                 |      |     |      |     |     |    | -   | DNF | : Inju | red · | -   |    |      |     |       |      |      |      |    |
| 2018 | AZL Giants BlR  | .281 | 43  | 171  | 34  | 48  | 12 | 1   | 3   | 35     | 0     | 2   | 1  | 13-3 | 23  | 2-0   | .415 | .332 | .747 | 2  |
| 2019 | Augusta-A       | .259 | 128 | 494  | 71  | 128 | 17 | 6   | 18  | 85     | 1     | 5   | 5  | 36-2 | 113 | 0-0   | .427 | .313 | .740 | 10 |
| 2020 |                 |      |     |      |     |     |    | - D | NP: | No Se  | asoı  | n - |    |      |     |       |      |      |      |    |
| 2021 | Richmond-AA     | .249 | 100 | 366  | 46  | 91  | 18 | 3   | 14  | 63     | 0     | 3   | 1  | 28-0 | 92  | 1-0   | .429 | .302 | .731 | 9  |
| Mino | r League Totals | .259 | 271 | 1031 | 151 | 267 | 47 | 10  | 35  | 183    | 1     | 10  | 7  | 77-5 | 228 | 3-0   | .426 | .312 | .738 | 21 |

MINOR LEAGUE BIOS TREMARIA, Freddy CATCHER HT: 5-11 WT: 165 B/T: Right/Right Born: April 28, 2003 in La Guaira, VZ How Obtained: Signed by the Giants as a non-drafted free agent on July 2, 2019 First Pro Year: 2020 Signing Scout(s): Robert Moron YR CLUB AVG R 2B 3B HR RBI SH SF HP BB-I SO SB-CS SLG OBP OPS G AB н E - DNP: No Season -2020 2021 DSL Giants Or.-R .169 23 65 n 0 8 n 10-0 22 0-0 246 286 532 Minor League Totals .169 23 65 11 11 5 0 O 8 0 1 1 10-0 22 0-0 .246 .286 .532 **UREÑA, Juanel OUTFIELDER** HT: 5-10 WT: 165 B/T: Right/Right Born: March 2, 2004 in San Cristobal, DR How Obtained: Signed by the Giants as a non-drafted free agent on January 15, 2021 Signing Scout(s): Gabriel Elias First Pro Year: 2021 CLUB AVG G AB R Н 2B 3B HR RBI SH SF HP BB-I SO SB-CS SLG OBP OPS 2021 DSL Giants Bl.-R .198 28 86 0 0 1 22-0 31 9-3 .221 .364 .585 VALENZUELA, Cristofer RIGHT-HANDED PITCHER HT: 6-1 **WT:** 170 B/T: Right/Right Born: October 7, 2001 in Santo Domingo, DR How Obtained: Signed by the Giants as a non-drafted free agent on August 7, 2019 First Pro Year: 2020 Signing Scout(s): Gabriel Elias YR CLUB W-L ERA G GS CG-SHO SV R ER BB S0 WP AVG. 2021 DSL Giants Or.-R 1-4 9.93 11 29.0 10 N-N 38 40 25 21 13 .319 VARGAS, Sonny LEFT-HANDED PITCHER HT: 6-2 WT: 180 B/T: Left/Left Born: November 8, 2000 in Carabobo, VZ How Obtained: Signed by the Giants as a non-drafted free agent on December 18, 2017 First Pro Year: 2018 Signing Scout(s): Edgar Fernandez YR CLUB W-L ERA G GS CG-SHO SV н R ER HR HB BB S0 WP AVG. 2018 DSL Giants-R 11-2 3 12 11  $\cap$ 57 2 1.6 26 20 1 4 1 / /18 /, 211 2019 AZL Giants Bl.-R 2-4 5.03 0-0 53 2 65 46 30 1 20 57 5 289 2020 DNP: No Season 2021 ACL Giants Or.-R 5-5 5 33 10 0-0 54 0 45 36 18 69 226 Minor League Totals 11-11 4.46 44 0-0 165.1 156 108 8 174 26 82 11 52 16 .243 VASQUEZ, Fernando J. RIGHT-HANDED PITCHER **HT:** 5-11 **WT:** 180 B/T: Right/Right Born: December 2, 2001 in Santiago, DR How Obtained: Signed by the Giants as a non-drafted free agent on February 22, 2020 First Pro Year: 2020 Signing Scout(s): Luis Polonia Jr. CLUB YR CG-SHO SV FR WP W-L ERA G GS IΡ н HR HB BB SO AVG. 2020 DNP: No Season -2021 DSL Giants Bl.-R 4-1 5.59 16 Λ N-N 19 1 276 Minor League Totals 4-1 5.59 0 0-0 19.1 21 15 12 2 16 VELASQUEZ, Diego INFIELDER HT: 6-1 WT: 150 B/T: Switch/Right Born: October 1, 2003 in Maracay, VZ How Obtained: Signed by the Giants as a non-drafted free agent on January 15, 2021 First Pro Year: 2021 Signing Scout(s): Robert Moron AVG G AB R Н 2B 3B HR RBI SH SF HP BB-I SO SB-CS SLG OBP OPS Ε 2021 ACL Giants Bl.-R .213 46 34 3 n 160 19 10 3 3 13-0 25 2-1 231 .282 .513 VERBEL, Diego INFIELDER **HT:** 6-0 WT: 162 B/T: Right/Right Born: July 24, 2002 in Sincelejo, COL How Obtained: Signed by the Giants as a non-drafted free agent on October 11, 2018

CLUB 2B 3B HR RBI SH SF HP BB-I SO SB-CS SLG AVG G ΔB R н OBP OPS E 2019 DSL Giants-R .253 46 30 38 15 0 5 31-0 53 4-2 .313 .394 .7072020 - DNP: No Season -9 288 2021 DSL Giants Bl.-R .148 54 R Λ 10-0 25 N-N 510 39 Minor League Totals .225 69 204 46 8 21 0 3 6 41-0 78 4-2 .289 .366 .655

Signing Scout(s): Daniel Mayarez

First Pro Year: 2019

HT: 5-11 WT: 140

WT: 205

**WT:** 170

WT: 245

WT: 141

HT: 6-0

**HT:** 6-0

**HT:** 6-6

HT: 6-2

B/T: Right/Right

B/T: Right/Right

B/T: Left/Left

B/T: Right/Right

B/T: Left/Left

VILLADIEGO, Fabio OUTFIELDER Born: March 13, 2004 in Caracas, VZ

How Obtained: Signed by the Giants as a non-drafted free agent on January 15, 2021

First Pro Year: 2021 Signing Scout(s): Juan Marquez

VR CLUB R 2B 3B HR RBI SH SF HP BB-I SO SB-CS SLG OBP OPS G AB н 34 21 2021 DSL Giants Or.-R .200 85 17 5 13-0 21 4-1 224 337 561

# VILLAR, David INFIELDER

Born: January 27, 1997 in Atlanta, GA

High School: American Heritage (FL) HS College: University of South Florida

How Obtained: Giants 11th-round selection in the 2018 First-Year Player Draft

First Pro Year: 2018 Signing Scout(s): Jim Gabella

#### **CAREER NOTES**

2021: Led the Flying Squirrels in homers (20), doubles (29), hits (106), runs (70), total bases (195) and OPS (.880) and was second in RBI (58)...2019: Led San Jose in runs (68), doubles (24), total bases (178) and walks (40)...2018: Led Salem-Keizer in RBI with 42 and finished third in the NWL in doubles with 22...also finished tied for third in the league in home runs with 13...Personal: Lettered in baseball for five years in high school...made the varsity team as an eighth grader.

| YR   | CLUB            | AVG  | G   | AB   | R   | Н   | 2B | 3B  | HR  | RBI   | SH   | SF  | HP | BB-I  | S0  | SB-CS | SLG  | OBP  | OPS  | Ε  |
|------|-----------------|------|-----|------|-----|-----|----|-----|-----|-------|------|-----|----|-------|-----|-------|------|------|------|----|
| 2018 | AZL Giants BlR  | .316 | 6   | 19   | 3   | 6   | 1  | 0   | 0   | 5     | 0    | 1   | 1  | 4-0   | 5   | 0-0   | .368 | .440 | .808 | 1  |
|      | Salem-Keizer-A  | .279 | 56  | 226  | 36  | 63  | 22 | 0   | 13  | 42    | 0    | 2   | 3  | 16-0  | 67  | 0-0   | .549 | .332 | .881 | 13 |
| 2019 | San Jose-A      | .262 | 113 | 423  | 68  | 111 | 24 | 2   | 13  | 57    | 0    | 7   | 9  | 40-0  | 144 | 4-1   | .421 | .334 | .755 | 10 |
| 2020 | 1               |      |     |      |     |     |    | - D | NP: | No Se | asoı | n - |    |       |     |       |      |      |      |    |
| 2021 | Richmond-AA     | .275 | 106 | 385  | 70  | 106 | 29 | 0   | 20  | 58    | 0    | 0   | 15 | 46-0  | 112 | 5-1   | .506 | .374 | .880 | 19 |
| Mino | r League Totals | .272 | 281 | 1053 | 177 | 286 | 76 | 2   | 46  | 162   | 0    | 10  | 28 | 106-0 | 328 | 9-2   | .479 | .351 | .830 | 43 |

# VILLEGAS, Diego OUTFIELDER

Born: March 23, 2004 in Truiillo, VZ

How Obtained: Signed by the Giants as a non-drafted free agent on January 15, 2021

First Pro Year: 2021 Signing Scout(s): Ciro VIllalobos Jr.

CLUB 2B 3B HR RBI SH SF HP BB-I SO SB-CS SLG OBP OPS н 2021 DSL Giants Bl.-R .202 37 99 16 20 11 2 23 - 121 2-2 .253 .363 .616

# VILLERS, Ian RIGHT-HANDED PITCHER

Born: September 1, 2000 in Walnut Creek, CA

High School: Northgate (CA) HS College: University of California, Berkeley

How Obtained: Giants eighth-round selection in the 2021 First-Year Player Draft

First Pro Year: 2021 Signing Scout(s): Keith Snider

# **CAREER NOTES**

College: Went 4-1 with a 2.84 ERA in a team-leading 29 appearances (five starts) for the Cal Bears in 2021...he struck out 36 batters with 11 walks in 38.0 innings while stranding 11 of his 15 inherited runners...earned an All-Pac-12 Honorable Mention as a junior...Personal: Is a Walnut Creek, CA native.

W-L ERA G GS CG-SHO SV ER HR HB BB SO AVG. 2021 ACL Giants Bl.-R 1-0 2.08 N-N 8 2 Я 2 2 N 12 242

# VINICIO, Esmerlin LEFT-HANDED PITCHER

Born: January 31, 2003 in Villa Mella, DR

First Pro Year: 2020 Signing Scout(s): Abner Abreu

How Obtained: Signed by the Giants as a non-drafted free agent on July 2, 2019

| YR CLUB             | W-L | ERA  | G  | GS | CG-SHO | S۷  | IP      | н     | R  | ER | HR | нв | BB | SU | WP | AVG. |
|---------------------|-----|------|----|----|--------|-----|---------|-------|----|----|----|----|----|----|----|------|
| 2020                |     |      |    |    | -      | DNF | : No Se | eason | _  |    |    |    |    |    |    |      |
| 2021 ACL Giants BlR | 3-3 | 2.64 | 14 | 11 | 0-0    | 0   | 58.0    | 49    | 22 | 17 | 2  | 3  | 29 | 70 | 6  | .240 |
| Minor League Totals | 3-3 | 2.64 | 14 | 11 | 0-0    | 0   | 58.0    | 49    | 22 | 17 | 2  | 3  | 29 | 70 | 6  | .240 |

# WAITES, Cole RIGHT-HANDED PITCHER

HT: 6-3 **WT:** 180 B/T: Right/Right

Born: June 10, 1998 in Lawrenceville, GA

High School: Archer (GA) HS

College: University of West Alabama

How Obtained: Giants 18th-round selection in the 2019 First-Year Player Draft

First Pro Year: 2019 Signing Scout(s): Jeff Wood

**CAREER NOTES** 

2021; Averaged 20.9 strikeouts per nine (31so, 13.1ip) between ACL Giants Orange and San Jose and has given up just one hit in 47 batters faced....College: Earned All-GSC First Team Honors after leading the conference in strikeouts (118)...also set a school record with 286 career strikeouts.

| YR CLUB             | W-L | ERA  | G  | GS | CG-SHO | S۷    | IP       | Н     | R  | ER | HR | НВ | ВВ | S0 | WP | AVG. |
|---------------------|-----|------|----|----|--------|-------|----------|-------|----|----|----|----|----|----|----|------|
| 2019 AZL Giants BlR | 1-1 | 6.23 | 9  | 7  | 0-0    | 0     | 17.1     | 17    | 14 | 12 | 1  | 0  | 13 | 28 | 3  | .254 |
| 2020                |     |      |    |    | -      | - DNF | P: No Se | eason | -  |    |    |    |    |    |    |      |
| 2021 ACL Giants OrR | 1-0 | 0.00 | 3  | 0  | 0-0    | 0     | 3.0      | 0     | 1  | 0  | 0  | 0  | 2  | 7  | 0  | .000 |
| San Jose-A          | 1-0 | 0.87 | 10 | 0  | 0-0    | 2     | 10.1     | 1     | 1  | 1  | 0  | 0  | 4  | 24 | 1  | .031 |
| Minor League Totals | 3-1 | 3.82 | 22 | 7  | 0-0    | 2     | 30.2     | 18    | 16 | 13 | 1  | 0  | 19 | 59 | 4  | .168 |

WALKER, Jeremy RIGHT-HANDED PITCHER

**HT:** 5-10 **WT:** 170

B/T: Right/Right

#### **MAJOR LEAGUE INVITE**

# WALKER, Ryan RIGHT-HANDED PITCHER

HT: 6-2 **WT:** 200 B/T: Right/Right

Born: November 26, 1995 in Arlington, WA

High School: Arlington (WA) HS How Obtained: Giants 31st-round selection in the 2018 First-Year Player Draft

College: Washington State

First Pro Year: 2018

Signing Scout(s): Larry Casian

| YR CLUB             | W-L | ERA  | G  | GS | CG-SHO | S۷    | IP      | Н     | R  | ER | HR | НВ | ВВ | S0  | WP | AVG. |
|---------------------|-----|------|----|----|--------|-------|---------|-------|----|----|----|----|----|-----|----|------|
| 2018 AZL Giants OrR | 0-0 | 1.29 | 4  | 0  | 0-0    | 1     | 7.0     | 5     | 1  | 1  | 0  | 0  | 2  | 9   | 0  | .192 |
| San Jose-A          | 1-0 | 1.69 | 4  | 0  | 0-0    | 0     | 5.1     | 5     | 1  | 1  | 0  | 0  | 2  | 3   | 1  | .250 |
| Salem-Keizer-A      | 1-0 | 3.15 | 12 | 0  | 0-0    | 2     | 20.0    | 18    | 8  | 7  | 3  | 1  | 2  | 19  | 2  | .234 |
| 2019 Augusta-A      | 2-3 | 3.36 | 37 | 0  | 0-0    | 7     | 59.0    | 58    | 28 | 22 | 1  | 2  | 18 | 61  | 9  | .264 |
| 2020                |     |      |    |    |        | - DNI | P: No S | eason | -  |    |    |    |    |     |    |      |
| 2021 Eugene-A       | 1-0 | 4.28 | 31 | 0  | 0-0    | 0     | 40.0    | 39    | 21 | 19 | 4  | 3  | 10 | 56  | 4  | .250 |
| Richmond-AA         | 0-0 | 0.96 | 8  | 0  | 0-0    | 0     | 9.1     | 7     | 1  | 1  | 0  | 0  | 0  | 10  | 0  | .206 |
| Minor League Totals | 5-3 | 3.26 | 96 | 0  | 0-0    | 10    | 140.2   | 132   | 60 | 51 | 8  | 6  | 34 | 158 | 16 | .248 |

# WEBER, Tyler (Ty) RIGHT-HANDED PITCHER

HT: 6-4

WT: 215

B/T: Right/Right

Born: March 19,1998 in Menomonee Falls, WI

High School: Menomonee Falls (WI) HS How Obtained: Signed by the Giants as a non-drafted free agent on June 14, 2020

College: University of Illinois

First Pro Year: 2020

Signing Scout(s): DJ Jauss

# **CAREER NOTES**

College: Led the Illini in innings pitched (78.1) and strikeouts (53) as a freshman in 2017 while serving as a weekend starter for the entire season...made a team-high 15 starts as a sophomore and posted a 3.84 ERA in 82.0 innings... served as the ace of the staff during the abbreviated 2020 season, posting a 1.31 ERA (3er, 20.2ip) with 15 strikeouts as a senior...went 12-13 with a 3.97 ERA in 49 games (47 starts) in his four-year college career...played his senior season at Illinois under pitching coach Mark Allen, who worked in the Giants system as the Minor League Pitching Coordinator in 2019.

| YR CLUB             | W-L   | ERA  | G  | GS | CG-SHO | S۷    | ΙP      | Н     | R  | ER | HR | НВ | ВВ | S0 | WP | AVG. |
|---------------------|-------|------|----|----|--------|-------|---------|-------|----|----|----|----|----|----|----|------|
| 2020                |       |      |    |    | -      | - DNF | : No Se | eason | -  |    |    |    |    |    |    |      |
| 2021 San Jose-A     | 3-4   | 4.50 | 27 | 3  | 0-0    | 0     | 54.0    | 63    | 33 | 27 | 7  | 1  | 8  | 56 | 6  | .286 |
| Sacramento-AA       | 4 0-0 | 5.63 | 3  | 0  | 0-0    | 0     | 8.0     | 8     | 5  | 5  | 3  | 1  | 1  | 5  | 0  | .258 |
| Eugene-A            | 1-0   | 0.00 | 2  | 0  | 0-0    | 0     | 2.0     | 0     | 0  | 0  | 0  | 0  | 3  | 2  | 0  | .000 |
| Minor League Totals | 4-4   | 4.50 | 32 | 3  | 0-0    | 0     | 64.0    | 71    | 38 | 32 | 10 | 2  | 12 | 63 | 6  | .277 |

B/T: Right/Right

B/T: Left/Right

B/T: Left/Left

B/T: Right/Right

HT: 5-10 WT: 165

HT: 6-3

HT: 6-1

**HT:** 6-0

WT: 210

# WHITEMAN, Simon INFIELDER

Born: January 28, 1997 in Trumbull, CT

**High School:** Fairfield College Preparatory School (CT) **College:** Yale University **How Obtained:** Giants ninth-round selection in the 2019 First-Year Player Draft

First Pro Year: 2019 Signing Scout(s): Ray Callari

# **CAREER NOTES**

2021: Led Richmond with 17 stolen bases and ranked second in Eugene with 17 as well...his 18 doubles were also tied for second-most among Richmond batters... 2019: Split the season between Short-Season Salem-Keizer and Augusta and led both teams in stolen bases with 15 and 16, respectively...College: Was named First-Team Academic All-American in 2018 and 2019...led the Ivy League in stolen bases(34) and was second in doubles (17), third in runs (43) and fifth in hits (63) in his junior season (2019)...was named the William Neely Mallory Award as the top male athlete at Yale in 2019.

| YR CLUB             | AVG  | G   | AB  | R   | Н   | 2B | 3B  | HR  | RBI   | SH   | SF  | HP | BB-I  | S0  | SB-CS | SLG  | OBP  | OPS  | Е  |
|---------------------|------|-----|-----|-----|-----|----|-----|-----|-------|------|-----|----|-------|-----|-------|------|------|------|----|
| 2019 Salem-Keizer-A | .279 | 33  | 129 | 28  | 36  | 7  | 1   | 0   | 14    | 1    | 1   | 2  | 25-0  | 23  | 15-8  | .349 | .401 | .750 | 3  |
| Augusta-A           | .269 | 36  | 130 | 25  | 35  | 1  | 0   | 0   | 7     | 1    | 0   | 1  | 20-0  | 36  | 16-3  | .277 | .371 | .648 | 8  |
| 2020                |      |     |     |     |     |    | - D | NP: | No Se | asoı | n - |    |       |     |       |      |      |      |    |
| 2021 Eugene-A       | .268 | 28  | 82  | 12  | 22  | 3  | 1   | 1   | 8     | 3    | 1   | 2  | 19-0  | 32  | 17-2  | .366 | .413 | .779 | 2  |
| Richmond-AA         | .236 | 71  | 267 | 35  | 63  | 18 | 1   | 3   | 23    | 1    | 0   | 5  | 36-0  | 88  | 17-2  | .345 | .338 | .683 | 8  |
| Minor League Totals | .257 | 168 | 608 | 100 | 156 | 29 | 3   | 4   | 52    | 6    | 2   | 10 | 100-0 | 179 | 65-15 | .334 | .369 | .703 | 21 |

# WILLIAMS, Carter OUTFIELDER

Born: January 14, 1998 in Brown Summit, NC

High School: Northeast Guilford HS (NC) College: North Carolina Central University (Durham, NC)

How Obtained: Signed by the Giants as a non-drafted free agent on June 18, 2020

First Pro Year: 2020 Signing Scout(s): Mark O'Sullivan

# **CAREER NOTES**

**College:** In 157 games across four seasons at NCCU he batted.329 with a .477 slugging percentage and .410 on-base percentage, ranking in the top-five in each category in the modern era at NCCU...his 208 career hits were most all-time in NCCU's modern era...also led the Eagles and is in the top-10 in MEAC career records in doubles (43) and runs scored (127).

| YR CLUB             | AVG  | G  | AB  | R  | Н  | 2B | 3B  | HR  | RBI   | SH   | SF  | HP | BB-I | S0 | SB-CS | SLG  | OBP  | OPS  | Е |
|---------------------|------|----|-----|----|----|----|-----|-----|-------|------|-----|----|------|----|-------|------|------|------|---|
| 2020                |      |    |     |    |    |    | - D | NP: | No Se | asor | า - |    |      |    |       |      |      |      |   |
| 2021 San Jose-A     | .262 | 54 | 225 | 29 | 59 | 14 | 4   | 7   | 37    | 2    | 2   | 1  | 13-0 | 49 | 6-3   | .453 | .303 | .756 | 2 |
| Minor League Totals | .262 | 54 | 225 | 29 | 59 | 14 | 4   | 7   | 37    | 2    | 2   | 1  | 13-0 | 49 | 6-3   | .453 | .303 | .756 | 2 |

# WILLIAMS, Taylor RIGHT-HANDED PITCHER

**HT:** 5-11 **WT:** 185 **B/T:** Switch/Right

WT: 200

WT: 184

# **MAJOR LEAGUE INVITE**

# WILLIAMSON, Guillermo OUTFIELDER

Born: March 16, 2004 in Moncolva, MX

Born: March 16, 2004 in Moncolva, M

How Obtained: Signed by the Giants as a non-drafted free agent on July 2, 2021

First Pro Year: Signed for 2022 Signing Scout(s): Charlie Sullivan

# WILSON, WILL INFIELDER

Born: July 21, 1998 in Kings Mountain, NC

High School: Kings Mountain (NC) HS College: North Carolina State University

How Obtained: Acquired from Los Angeles-AL along with IF Zack Cozart in exchange for Player to be Named Later

(LHP Garret Williams) on December 10, 2019

First Pro Year: 2019 Signing Scout(s):--

#### **CAREER NOTES**

**2020:** Spent the season at the Giants Alternate Training Site...**Professional:** Was selected by Los Angeles-AL in the first round (15th overall) of the 2019 First-Year Player Draft...**College:** Finished his junior season at NC State batting .335 with 16 home runs, 57 RBI and .661 slugging percentage....was named First Team All-ACC and tabbed as the ACC Defensive Player of the Year after making just six errors in the regular season...was one of five finalists for the Brooks Wallace Award, given to the nation's top shortstop...overall, he posted a .313 average with 39 home runs and 158 RBI across three seasons with the Wolfpack.

| YR   | CLUB            | AVG  | G   | AB  | R  | Н   | 2B | 3B  | HR    | RBI   | SH   | SF  | HP | BB-I | S0  | SB-CS | SLG  | OBP  | OPS  | Е  |
|------|-----------------|------|-----|-----|----|-----|----|-----|-------|-------|------|-----|----|------|-----|-------|------|------|------|----|
| 2019 | Orem-R          | .275 | 46  | 189 | 23 | 52  | 10 | 3   | 5     | 18    | 0    | 0   | 1  | 14-0 | 47  | 0-0   | .439 | .328 | .768 | 8  |
| 2020 |                 |      |     |     |    |     |    | - D | NP: I | No Se | asor | ٦ - |    |      |     |       |      |      |      |    |
| 2021 | Eugene-A        | .251 | 49  | 195 | 37 | 49  | 14 | 2   | 10    | 26    | 0    | 2   | 3  | 24-0 | 56  | 7-1   | .497 | .339 | .836 | 7  |
|      | Richmond-AA     | .189 | 51  | 196 | 20 | 37  | 8  | 0   | 5     | 22    | 0    | 0   | 3  | 22-0 | 81  | 1-0   | .306 | .281 | .587 | 10 |
| Mino | r League Totals | .238 | 146 | 580 | 80 | 138 | 32 | 5   | 20    | 66    | 0    | 2   | 7  | 60-0 | 184 | 8-1   | .414 | .316 | .730 | 25 |

# WINN, Keaton RIGHT-HANDED PITCHER

HT: 6-4

WT: 205

B/T: Right/Right

Born: February 20, 1998 in Ollie, IA

High School: Pekin (IA) HS

College: Iowa Western (IA)

How Obtained: Giants fifth-round selection in the 2018 First-Year Player Draft

Signing Scout(s): Todd Corryell

First Pro Year: 2018 **CAREER NOTES** 

College: Played two seasons at Iowa Western Community College...was drafted after his freshman season by the Giants in the 20th round of the 2017 draft but did not sign...drafted by Giants again the following year.

| YR CLUB             | W-L  | ERA  | G  | GS | CG-SHO | SV    | IP      | Н     | R  | ER | HR | НВ | BB | S0  | WP | AVG. |
|---------------------|------|------|----|----|--------|-------|---------|-------|----|----|----|----|----|-----|----|------|
| 2018 Salem-Keizer-A | 3-1  | 4.81 | 15 | 5  | 0-0    | 0     | 43.0    | 49    | 33 | 23 | 4  | 4  | 13 | 36  | 2  | .288 |
| 2019 Augusta-A      | 7-7  | 3.32 | 26 | 20 | 0-0    | 0     | 127.1   | 123   | 54 | 47 | 9  | 5  | 26 | 99  | 9  | .255 |
| 2020                |      |      |    |    |        | - DNI | P: No S | eason | -  |    |    |    |    |     |    |      |
| 2021                |      |      |    |    |        | - D   | NP: Inj | ury - |    |    |    |    |    |     |    |      |
| Minor League Totals | 10-8 | 3 70 | 41 | 25 | 0-0    | U     | 170 1   | 172   | 87 | 70 | 13 | 9  | 39 | 135 | 11 | 263  |

# WONG, Jake RIGHT-HANDED PITCHER

**HT:** 6-2 **WT:** 215 B/T: Right/Right

Born: September 3, 1996 in Chandler, AZ

High School: Hamilton (AZ) HS College: Grand Canyon (AZ) How Obtained: Giants third-round selection in the 2018 First-Year Player Draft

First Pro Year: 2018 Signing Scout(s): Chuck Hensley

#### CARFER NOTES

2021: Missed the season after undergoing elbow surgery...2019: Was named the SAL Pitcher of the Week for May 5-12... College: Played three seasons at Grand Canyon University...was GCU's highest draft pick since Tim Salmon (1989)... garnered second team all-WAC honors in 2018...his 3.59 career ERA at GCU is second-best in its Division I history while his 16 wins are fourth-most and his 168 strikeouts are third-most.

| YR CLUB             | W-L | ERA  | G  | GS | CG-SHO | sv  | IP       | Н     | R  | ER | HR | НВ | BB | S0  | WP | AVG. |
|---------------------|-----|------|----|----|--------|-----|----------|-------|----|----|----|----|----|-----|----|------|
| 2018 Salem-Keizer-A | 0-2 | 2.30 | 11 | 11 | 0-0    | 0   | 27.1     | 28    | 8  | 7  | 1  | 2  | 6  | 27  | 3  | .259 |
| 2019 Augusta-A      | 2-1 | 1.99 | 8  | 8  | 0-0    | 0   | 40.2     | 26    | 11 | 9  | 2  | 1  | 11 | 34  | 2  | .186 |
| San Jose-A          | 3-2 | 4.98 | 15 | 15 | 0-0    | 0   | 72.1     | 76    | 45 | 40 | 6  | 5  | 24 | 67  | 7  | .275 |
| 2020                |     |      |    |    | -      | DNF | P: No Se | eason | -  |    |    |    |    |     |    |      |
| 2021                |     |      |    |    |        | - D | NP: Inj  | ury - |    |    |    |    |    |     |    |      |
| Minor League Totals | 5-5 | 3 59 | 34 | 34 | 0-0    | U   | 140 1    | 130   | 64 | 56 | 9  | 8  | 41 | 128 | 12 | .248 |

# WRIGHT, Chris LEFT-HANDED PITCHER

**HT:** 6-1 **WT:** 205 B/T: Left/Left

Born: October 14, 1998 in Providence, RI

High School: Cumberland (RI) HS College: Bryant University How Obtained: Giants 12th-round selection in the 2019 First-Year Player Draft. First Pro Year: 2019 Signing Scout(s): Ray Callari

#### **CAREER NOTES**

2021: Named MiLB.com Organization All-Star and Baseball America Minor League All-Star...his 21 saves were thirdmost in all MiLB and he also led Eugene with a 0.97 ERA...overall, recorded 79 strikeouts in 45.0 innings (15.8so/9ip) with a 1.00 ERA and .126 opposing average between Eugene and San Jose... College: Named to the All-NEC First Team and All-NEC First Reliever...started all 60 games for the Bulldogs at first base and appeared as the teams closer notching an NEC-leading 13 saves.

| YR CLUB             | W-L | ERA  | G  | GS | CG-SHO | SV    | IP       | Н     | R  | ER | HR | НВ | BB | S0 | WP | AVG. |
|---------------------|-----|------|----|----|--------|-------|----------|-------|----|----|----|----|----|----|----|------|
| 2019 AZL Giants BlR | 0-0 | 2.03 | 8  | 5  | 0-0    | 0     | 13.1     | 15    | 4  | 3  | 0  | 0  | 8  | 8  | 2  | .294 |
| 2020                |     |      |    |    | -      | - DNF | P: No Si | eason | -  |    |    |    |    |    |    |      |
| 2021 San Jose-A     | 0-0 | 1.13 | 6  | 0  | 0-0    | 4     | 8.0      | 4     | 1  | 1  | 0  | 0  | 3  | 17 | 1  | .143 |
| Eugene-A            | 4-0 | 0.97 | 31 | 0  | 0-0    | 17    | 37.0     | 15    | 5  | 4  | 2  | 1  | 18 | 62 | 5  | .122 |
| Minor League Totals | 4-0 | 1.23 | 45 | 5  | 0-0    | 21    | 58.1     | 34    | 10 | 8  | 2  | 1  | 29 | 87 | 8  | .168 |

# WRIGHT, Max CATCHER

**HT:** 6-3 **WT:** 215 B/T: Left/Right

Born: January 8, 1998 in Toronto, CA

**High School:** Lawrence Park (Toronto, ON) College: Indiana State How Obtained: Signed by the Giants as a non-drafted free agent on May 21, 2021 First Pro Year: 2021 Signing Scout(s): Todd Coryell

| YR C   | CLUB            | AVG  | G  | AB | R  | Н  | 2B | 3B | HR | RBI | SH | SF | HP | BB-I | S0 | SB-CS | SLG  | OBP  | OPS  | Е |
|--------|-----------------|------|----|----|----|----|----|----|----|-----|----|----|----|------|----|-------|------|------|------|---|
| 2021 A | ACL Giants BI-R | .267 | 19 | 60 | 11 | 16 | 7  | 0  | 1  | 9   | 0  | 1  | 3  | 4-0  | 18 | 1-0   | .433 | .338 | .771 | 1 |
| S      | San Jose-A      | .143 | 3  | 7  | 0  | 1  | 0  | 0  | 0  | 2   | 0  | 1  | 0  | 0-0  | 4  | 0-0   | .143 | .125 | .268 | 0 |
| Minor  | League Totals   | .254 | 22 | 67 | 11 | 17 | 7  | 0  | 1  | 11  | 0  | 2  | 3  | 4-0  | 22 | 1-0   | .403 | .316 | .719 | 1 |

B/T: Right/Right

B/T: Right/Right

**HT:** 6-3 **WT:** 221 **B/T:** Left/Right

**HT:** 5-11 **WT:** 165

WT: 180

HT: 6-0

Born: November 15, 1997 in Louisville, KY

WYATT, Logan INFIELDER

**High School:** North Bullitt (KY) HS **College:** University of Louisville

**How Obtained:** Giants second-round selection in the 2019 First-Year Player Draft

First Pro Year: 2019 Signing Scout(s): Todd Coryell

**CAREER NOTES** 

**College:** Named All-ACC Second Team in 2019 and tied a university single-season record with 69 walks...was teammates with the Giants 2019 fourth-round pick Tyler Fitzgerald.

| YR   | CLUB            | AVG  | G   | AB  | R  | Н   | 2B | 3B  | HR  | RBI   | SH   | SF  | HP | BB-I | S0 | SB-CS | SLG  | OBP  | OPS  | Ε  |
|------|-----------------|------|-----|-----|----|-----|----|-----|-----|-------|------|-----|----|------|----|-------|------|------|------|----|
| 2019 | AZL Giants BlR  | .375 | 7   | 24  | 7  | 9   | 1  | 0   | 0   | 9     | 0    | 1   | 0  | 4-0  | 6  | 0-1   | .417 | .448 | .865 | 0  |
|      | Salem-Keizer-A  | .284 | 18  | 67  | 10 | 19  | 2  | 0   | 2   | 12    | 0    | 0   | 1  | 10-0 | 9  | 0-1   | .403 | .385 | .788 | 2  |
|      | Augusta-A       | .233 | 19  | 60  | 9  | 14  | 3  | 0   | 1   | 9     | 0    | 2   | 2  | 12-0 | 14 | 0-0   | .333 | .368 | .702 | 1  |
| 2020 | _               |      |     |     |    |     |    | - D | NP: | No Se | asor | ٦ - |    |      |    |       |      |      |      |    |
| 2021 | Eugene-A        | .238 | 70  | 227 | 36 | 54  | 8  | 1   | 1   | 24    | 0    | 1   | 3  | 58-0 | 52 | 2-3   | .295 | .398 | .693 | 7  |
|      | ACL Giants OrR  | .242 | 10  | 33  | 7  | 8   | 2  | 0   | 1   | 4     | 0    | 0   | 0  | 2-0  | 10 | 0-0   | .394 | .286 | .680 | 1  |
| Mino | r League Totals | .253 | 124 | 411 | 69 | 104 | 16 | 1   | 5   | 58    | 0    | 4   | 6  | 86-0 | 91 | 2-5   | .333 | .387 | .720 | 11 |

# YEPEZ, Luis RIGHT-HANDED PITCHER

Born: May 7, 2002 in El Tocuyo, VZ

First Pro Year: 2020 Signing Scout(s): Oscar Montero

How Obtained: Signed by the Giants as a non-drafted free agent on July 2, 2019

| YR CLUB             | W-L | ERA  | G  | GS | CG-SHO | sv  | IP     | Н    | R     | ER | HR | НВ | BB | S0 | WP | AVG. |
|---------------------|-----|------|----|----|--------|-----|--------|------|-------|----|----|----|----|----|----|------|
| 2020                |     |      |    |    |        | - [ | NP: No | Seas | son - |    |    |    |    |    |    |      |
| 2021 DSL Giants OrF | 1-0 | 7.58 | 12 | 0  | 0-0    | 0   | 19.0   | 24   | 17    | 16 | 3  | 2  | 12 | 17 | 6  | .316 |
| Minor League Totals | 1-0 | 7.58 | 12 | 0  | 0-0    | 0   | 19.0   | 24   | 17    | 16 | 3  | 2  | 12 | 17 | 6  | .316 |

# YRIARTE, Deifran RIGHT-HANDED PITCHER

Born: December 14, 2004 in Naiguatá, VZ

**How Obtained:** Signed by the Giants as a non-drafted free agent on January 15, 2022 **First Pro Year:** Signed for 2022 **Signing Scout(s):** Robert Moron



# LIVE LOOK-INS AND ANALYSIS ON MLB TONIGHT

LIVE GAMES EVERY WEEK











GO TO FINDMLBNETWORK.COM FOR CHANNEL NUMBER

© 2022 MLB. Major League Baseball trademarks and copyrights are used with permission of Major League Baseball.

Visit MLB.com. Any other marks used herein are trademarks of their respective owners.



# **2021 YEAR IN REVIEW**

GIANT FACTS

107

The number of Giants wins last season, setting a new franchise record surpassing the 106-win 1904 New York Giants club

The 2021 club posted a .600 or better winning percentage in each month of the season, the first NL club to do so since 1942.



330 Year in Review

335 2021 Major League Standings

336 National League Team Statistics

337 2021 Giants Batting & Pitching Statistics

338 2021 Giants Highs & Lows

339 2021 Misc Info

**341** 2021 Day-by-Day

344 2021 Transactions

# POSTSEASON NOTES

NL WEST CHAMPIONS: The 2021 NL West Champion San Francisco Giants concluded their 139th regular season of play by winning their sixth NL West title and first since 2012...overall, it was the Giants' ninth division title since 1969...the Giants took sole possession of first place following their win on May 31 and held it for 121 of 122 days for the remainder of the season, beating out the Los Angeles Dodgers by 1.0 game.

WINNING THE WEST: The Giants won their first NL West title since 2012 and their sixth overall...the Giants have won NL West titles in 1997, 2000, 2003, 2010, 2012 and 2021 since the division was formed in 1994.

OCTOBER BASEBALL: SF participated in postseason play for the first time since 2016 but wound up dropping the NLDS to the Dodgers in five games...it was the 27th time in franchise history (since 1900) the Giants participated in postseason play and the 13th postseason appearance in SF-era history (since 1958).

**POSTSEASON HISTORY:** The Giants are now 100-93-2 all-time in postseason play and 61-52 in the SF-era (since 1958)...they are 19-20-2 (win-lost-split) in 41 postseason series, having gone 17-21 (4-5-0 win-lost-split) in eight trips to the NLDS, 24-15 (5-2-0) in seven trips to the NLCS and 57-57-2 in the World Series (8-12-2).

AN EPIC MATCHUP: According to Elias, the Giants-Dodgers NLDS was their first ever postseason meeting and it was the first time in MLB history (regular season or playoffs) that two teams met after winning at least 105 games.

BLANK SPACES: Both of the Giants wins during the NLDS were shutouts, giving the Giants 27 postseason shutouts during postseason play all-time...those 27 shutouts are second-most in postseason history behind the Yankees 32 such games...the Giants, however, have only played 195 postseason games whereas the Yankees have played in 414...of those 27 shutouts, 14 have been caught by Buster Posey, which is the most by a catcher all-time in the postseason well ahead of Yadier Molina (eight) and Yoqi Berra (seven).

ANOTHER EPIC MATCHUP: Game 5 between the Giants and Dodgers became the fifth winner-take-all postseason game between teams with at least 100 wins all-time...the other four were: Game 7 of the 2017 WS (HOU vs. LAD), Game 5 of the 1977 ALCS (NYY vs. KC), Game 7 of the 1931 World Series (STL vs. PHA) and Game 8 of the 1912 World Series (BOS vs. NYG)...the home team has won two of those five matchups with the visiting team winning each of the last three games.

THAT'S A LOT OF GAMES: Including the five playoff games vs. the Dodgers, the two teams played against one another a total of 24 times...it was the first time in the SF-era (1958-pres.) that the Giants faced the same opponent at least 24 times in a single season (incl. playoffs)...the previous high was 23 games vs. Philadelphia in 1961) and 23 games apiece vs. Chicago-NL and Pittsburgh in 1960...the last time a Giants team played an opponent 24 or more times in a single season prior to 2021 was 1951, when they met the Brooklyn Dodgers 25 times.

LOGAN'S WEBB: RHP Logan Webb had quite a first impression in his first career postseason...the righty went 1-0 and allowed one run in 14.2 innings across his two starts in the NLDS (Game 1 and Game 5)...Webb began his postseason career with 12.2 scoreless innings, the second-longest scoreless streak to begin a postseason career by a Giants pitcher...the only longer streak came from Christy Mathewson, who began his postseason career with the New York Giants by tossing 28.0 scoreless innings from 1905-1911 (Stats, LLC).

THE WOLVERINE: Logan Webb's Game 1 outing (7.2ip, 0r, 0bb, 10so) stands among one of the best postseason debuts in Giants history...he became the fourth Giant to strike out double-digit batters in his first career postseason game and was the only one of the four to not allow a walk...furthermore, Webb became the second

pitcher in Major League history with at least 10 strikeouts, no walks and no runs allowed in his postseason debut... the only other pitcher to put together such an outing was Jake Arrieta in 2015.

| Giants Postseason Debuts with 10+ K — All-Time                            |  |                        |  |  |  |  |  |  |
|---|--|------------------------|--|--|--|--|--|--|
| Starter<br>Logan Webb<br>Jonathan Sanchez<br>Tim Lincecum<br>Carl Hubbell | Game/Date<br>NLDS G1, 10/8/21<br>NLDS G3, 10/10/10<br>NLDS G1, 10/7/10<br>WS G1, 10/3/33 | <b>K's 10</b> 11 14 10 |  |  |  |  |  |  |

BUSTING A MOVE: C Buster Posey went 6-for-20 during the NLDS and is the Giants franchise leader in hits during the postseason (57)...he passed former teammate Pablo Sandoval with his three-hit day in Game 2 of the NLDS... Posey also has played in the most postseason games of any Giant in franchise history (58).

BRYANT THE GIANT: IF/OF Kris Bryant was also one of SF's offensive bright spots during the NLDS, hitting .471 (8-for-17) with one home run and two RBI in the fivegame series...Bryant reached base safely in four of the five games.

**TOUGH STRETCH:** The Giants were held to four runs or fewer in each of the five games during the NLDS...it was only the fourth time in 2021 (regular or postseason) that the Giants were held to four runs or fewer in five straight games...overall, SF scored a total of 10 runs in the five games and batted .182 (29-for-159) in the series...exactly half of the Giants runs in the series were generated with the home run.

YOUNG GUN: With his 2.0 inning save in Game 3, RHP Camilto Doval (24 years, 99 days) became the youngest Giants reliever to earn a save in a postseason game since saves became an official stat in 1969...prior to Doval, the youngest Giant to earn a save was Madison Bumgarner, who was 25 years, 89 days when he notched the save in Game 7 of the 2014 World Series at Kansas City.

# **REGULAR SEASON NOTES**

# **OVERALL TEAM NOTES**

**HOW THE WEST WAS WON:** The Giants clinched the National League West on the season's final day with their franchise-record-setting 107th win...at the beginning of the season, Fangraphs projected the Giants to finish third in the National League West with a 5.7 percent chance of making the playoffs.

WHATA FINISH: When it was all said and done, the Giants won the division by one game over the second place Dodgers...according to Elias, the Giants and Dodgers won on the same day 66 times in 2021 (including the season's final day), which is the third-most all-time by two teams from the same league...the only divisional opponents that did it more often were the Mariners and A's in the AL West in 2001 (67)...additionally it's the third time ever that MLB had two 105+ win teams in the same season and it was the first time they were both in the same league (AL or NL) (ESPN Stats & Info).

SIMPLY ONE OF THE BEST...: The Giants set a new franchise record with 107 wins, surpassing the 1904 New York Giants who went 106-47-5...it was the eighth time that the Giants franchise reached the 100-win mark... the 107 wins were the most by a National League team since the 1986 New York Mets won 108 games, which is tied for the most wins by a National League team in the divisional era (1969-present)...the 1975 Reds also won 108 games...the Giants finished with the best record in the Majors this season at 107-55...the last time they had the best regular season record in MLB was 2000 (97-65).

TICKETS PLEASE!: SF clinched an overall playoff berth following its 9-1 win over the Padres on September 13 and was the first team in the Majors to secure a spot in the postseason this year...it was the earliest date in franchise history that the Giants secured a postseason berth... the

list below does not include 1904 when the Giants won the NL pennant and refused to play in the World Series...the Giants clinched the pennant in fewer than 140 games that season. (Elias)

| Earliest Playott Clinching Dates, Glants History |        |                |        |  |  |  |  |  |
|--|--------|----------------|--------|--|--|--|--|--|
| Year   | Game # | Year           | Game # |  |  |  |  |  |
| 2021 SF Giants                                   | 144    | 1911 NY Giants | 146    |  |  |  |  |  |
| 1912 NY Giants                                   | 145    | 1913 NY Giants | 147    |  |  |  |  |  |
| 1905 NY Giants                                   | 146    | 1933 NY Giants | 147    |  |  |  |  |  |

CONSISTENCY: The Giants became the first National League team with a .600 or better winning percentage in every month of the season since the 1942 Brooklyn Dodgers and are the eighth NL team to do so since 1901.

#### NL, Teams with .600+ Win Pct in Every Month of the Season (since 1901)

| 1902 Pirates<br>1904 NY Giants<br>1905 NY Giants | 1906 Cubs<br>1910 Cubs<br>1917 NY Giants | 1942 BK Dodgers<br>2021 SF Giants* |
|--|--|------------------------------------|
| Stats, LLC                                       |  |                                    |

IF YOU AIN'T FIRST, YOU'RE LAST: SF was the first team in the Majors to reach 40, 50, 60, 70, 80, 90 and 100 wins this season...in the chart below you'll find the last time in Giants history that each of those took place prior to 2021.

# Last Time Giants Were First In MLB to Win Milestones Prior to 2021

| W  | in     | Last Time | Win      | Last Time |
|----|--------|-----------|----------|-----------|
| 40 | ) wins | 2014      | 80 wins  | 1993      |
| 50 | ) wins | 1938      | 90 wins  | 2000      |
| 60 | ) wins | 1993      | 100 wins | 1913      |
| 70 | ) wins | 1993      |          |           |

**TOP LEVEL VIEW:** SF had the best record in the Major Leagues for 125 days in 2021...the chart below courtesy of *Stats, LLC* shows how many days the Giants had the best record in the Majors, National League and the NL West in 2021 and the last time they led each of those, respectively, in team history are in parentheses.

#### Giants, Days with Outright Best Record in NL West/NL/MLB - 2021

| Leading NL West          | Leading NL   | Leading MLB              |
|--------------------------|--------------|--------------------------|
| 151 days<br>(2003 – 182) | 149 days     | 125 ďays<br>(1924 – 144) |
| (2003 – 182)             | (1924 - 154) | (1924 - 144)             |

**ONE FOR THE ROAD:** The Giants were an especially effective team on the road, posting a 53-28 (.654) record away from Oracle Park...that winning percentage was one of the best in franchise history.

# Giants, Road Winning Percentage — All Time

| Year (City)               | Record (Win Pct) |
|---------------------------|------------------|
| 1904 New York             | 50-21 (.704)     |
| 1912 New York             | 54-23 (.701)     |
| 1885 New York             | 34-17 (.667)     |
| 1993 San Francisco        | 53-28 (.654)     |
| 2021 San Francisco        | 53-28 (.654)     |
| 1905 New York             | 51-27 (.654)     |
| Chart courtesy Stats, LLC |                  |

**SMELLS LIKE POTENTIAL:** The Giants played 108 games that were decided by three or fewer runs, the fourthmost in the Majors...SF had the best record in such games of any team in the Majors (67-41, .620)...furthermore, the Giants were 51-30 (.630) in games decided by two or fewer runs, best in the Majors.

GOING STREAKING: SF rattled off a season-best ninegame winning streak from September 5-14...the Giants scored at least six runs and limited opponents to fewer than six runs in each of those nine games...in doing so, they became the first MLB team to score 6+ runs while allowing 6 or fewer runs in nine straight games since the 1939 New York Yankees (Stats, LLC).

**BE A GOLDFISH:** SF finished the season with the best record in the Majors in games following a loss, going 38-17 (.691).

**GETTING DEFENSIVE:** As a team, the Giants were worth 27 outs above average according to Statcast, tied for fifth-most in the Majors with KC behind the Cardinals

(53), Astros (41), Rangers (31), and Rays (29)...for comparison's sake, last year's Giants were worth two outs above average in the shortened season.

**GET LEMONS, MAKE LEMONADE:** The Giants lost a good chunk of their Opening Day roster for long stretches throughout the 2021 season...overall, the Giants lost 1,490 games due to injury this season, 10th-most in the Majors...SF had 37 different players placed on the IL, the third-most in the Majors.

STRENGTH IN NUMBERS: The Giants made 376 transactions from the first day of the season to the final day of the season, the third-most in MLB behind the Mets (393) and Blue Jays (390).

WELCOME TO THE SHOW: Four different Giants made their Major League debuts this season and all were pitchers...they are: RHP Kervin Castro, RHP Camilo Doval, LHP Sammy Long and RHP Gregory Santos.

# **TEAM BATTING NOTES**

ADÍOS PELOTA!: SF hit 241 homers in 2021, the most in franchise history for a single-season and the most in the National League...only the Blue Jays (262) hit more.

WE GOT FIVE ON IT: The Giants had a Major League record 17 different players hit at least five home runs, surpassing the previous mark held by the 2019 Mariners (16)...prior to 2021, the record by a National League club was held by the 2019 Reds, who had 15 such players.

**DOUBLE DIGIT HOMERS:** SF also had 10 different players reach the 10 homer threshold in 2021, most by any NL team and tied for the most in the Majors with the Dodgers, Rays and Yankees...the 10 such players with 10 or more homers was also a new team franchise record with the previous best being nine different players in 2000, 1987, 1958 and 1952.

AND WHEN YOU'RE FIFTEEN...: Additionally, the Giants had seven different players reach the 15-homer mark, the most of any team in Giants history...the previous mark was six different players with 15 or more homers by the 2002 Giants.

YOU MIGHT FEEL A PINCH: The Giants set a new franchise and Major League record with 18 pinch-hit homers, passing the previous mark of 14 set by the 2001 club...the 2016 St. Louis Cardinals held the previous MLB record with 17.

FOOORE: SF turned in a franchise-best 17 games with four or more homers that also was tied for most in the Majors with Toronto...the previous Giants franchise record for 4+ homer games in a single season was 13 by the 1954 Giants...the 17 4+ homer games were secondbest in National League history behind the 2019 Dodgers, who had 22 such games.

**HOME RUN DIFFERENTIAL:** SF's home run differential was +90, which was the best figure in the Majors and tied for the fourth largest differential in the NL all-time.

HOME RUNS WITH MEANING: Of the franchise-record 241 homers hit in 2021, 111 of them either gave the Giants the lead or tied the game (88 go ahead and 23 game tying)...the 111 go-ahead and game-tying homers were the most in the Majors...overall, the 111 such homers accounted for 46.1 percent of SF's homers hit in 2021.

NOT TO NITPICK BUT...: While the Giants offense had one of its most prolific seasons in some areas, the Giants did struggle in some instances... Giants batters drove in a runner from 3rd base with less than two outs 45.1% of the time, the lowest percentage of any team in the Majors... in terms of making productive outs overall, the Giants as a team had the worst percentage of making a productive out (21.9%) of any team in the Majors... Kansas City led the Majors at 32.6 percent...the league average was 26.4 percent.

# **TEAM PITCHING NOTES**

**PITCHING IN:** The Giants pitching staff finished the season with the second-best ERA (3.24) in the Majors behind the Dodgers 3.01 ERA and issued the fewest amount of walks of any team in the Majors (416)...the next closest team, Tampa Bay, issued 436...if you look at full seasons only, the club's 416 walks were the seventh-fewest allowed in the SF-era (1958-present)...the last Giants team to walk fewer batters over a full season was the 2014 club (389).

NO BULL: The Giants bullpen had a 2.99 ERA at season's end, best in the Majors ahead of the Dodgers (3.16) and Rays (3.24)...it marked the lowest ERA posted by a Giants bullpen since 2010 (also 2.99)...they also had the lowest WHIP (1.13) and allowed the fewest walks (189) of any team in the Majors...they permitted only 24 homers, tied for sixth-fewest and fashioned a .222 batting average against, tied for second-lowest in the Majors this year behind the Dodgers (.205).

THE CAT'S PAJAMAS: Jose Alvarez, Jarlín García, Dominic Leone, Zack Littell, Jake McGee and Tyler Rogers all finished the season with at least 50 appearances and an ERA under 3.00...the Giants became the second MLB team in history to have six players with such seasons, matching the 2014 Mariners, which halso featured Leone as one of the six.

RELIEVERS OF THE MONTH: The Giants had two different relievers take home NL Reliever of the Month accolades in 2021...LHP Jake McGee won the award in July, converting all seven of his save chances white not allowing a run in 11.0 innings pitched...rookie RHP Camilo Doval took home September's award after he did not allow a run over his final 14.1 innings with 20 strikeouts and three saves.

YOU GET A WIN AND YOU GET A WIN: SF had 23 different pitchers record at least one win, the highest number in Giants history, surpassing the 2016 club who had 21 different hurlers do so...the 23 different pitchers with at least one win is tied for seventh-most in Major League history...the 2016 Braves hold the MLB record with 28 different players recording at least one victory

**GIMME FIVE:** The Giants had five pitchers who made at least 20 starts this season and each had a win percentage of .500 or better...according to *Stats, LLC*, only three other rotations in franchise history had five such pitchers.

# INDIVIDUAL PLAYER NOTES

THREE'S COMPANY: IF Brandon Crawford, RHP Kevin Gausman and C Buster Posey were all selected to the NL All-Star team for this year's Midsummer Classic in Denver...it was Crawford's third selection (also 2015 and 2018), Posey's seventh (also 2012-2013, 2015-2018) and Gausman's first...Crawford was the only Giant to play in the game as Gausman pitched the day before the break and Posey was dealing with a thumb injury at the time.

I'M HAVIN' A RECORD YEAR...: 13 different Giants tied or set career-bests for homers...IF Brandon Belt (29), IF Brandon Crawford (24), OF Alex Dickerson (13), IF/OF Mauricio Dubón (5), OF Steven Duggar (8), IF/OF Thairo Estrada (7), IF/OF Darin Ruf (16), OF Austin Slater (12), IF Donovan Solano (7), IF/OF Jason Vosler (3), IF/OF LaMonte Wade Jr. (18) and OF Mike Yastrzemski (25) all set new career highs in homers while IF Wilmer Flores (18) matched his previous career best.

DYNAMIC DUO: Both IF Brandon Belt and OF Mike Yastrzemski eclipsed the 25-homer mark in 2021...it was the first time since 2006 (Barry Bonds and Ray Durham) that a pair of Giants teammates hit at least 25 homers... it's only the fifth time since 2000 that at least two Giants players each hit 25 or more homers.

WHO'S ON FIRST?: As a collective unit, Giants first basemen hit .283 with 48 homers,106 RBI and a .969 OPS...the 48 homers were most in the Majors while the .969 OPS was second-best in the Majors behind Toronto's .970 OPS from first basemen.

THE CAPTAIN: IF Brandon Belt enjoyed one of the best seasons of his career despite missing 54 games due to injury...Belt hit a career-best 29 homers in 2021 while

also posting a career best .975 OPS for any season where he's played at least 95 games...18 of Belt's 29 homers came after the All-Star break as he averaged a homer every 8.61 at-bats...that rate was third-best by a Giants player in the SF-era after the break (see full chart below).

YOU DA REAL MVP: IF Brandon Crawford turned in arguably the best season of his career, setting career bests in homers (24), RBI (90), OBP (.373), SLG (.522) OPS (.895), runs scored (79), Fangraphs WAR (5.5) and wRC+ (139)...Crawford led the Giants in go-ahead RBI (21) and was second on the team in game-winning RBI (12) behind LaMonte Wade Jr (13)...on the defensive side of the ball, Crawford was worth 15 outs above average according to Statcast, tied for 7th-best in the Majors...Crawford suited up in 138 games for the Giants and they were 93-45 (.673) in games he played while going 14-10 (.583) in games he didn't.

| Brandon Crawford Among the NL Leaders — 2021            |  |  |  |  |  |  |  |  |  |
|---|--|--|--|--|--|--|--|--|--|
| Category<br>Average<br>RBI<br>OBP<br>SLG<br>OPS<br>wRC+ | Stat (Rank)<br>.298 (9th)<br>90 (T-15th)<br>.373 (9th)<br>.522 (12th)<br>.895 (13th)<br>139 (10th) | Category<br>Fngrphs WAR<br>Bref WAR<br>Adj. OPS+<br>wPA<br>OAA | Stat (Rank) 5.5 (6th) 6.1 (7th) 141 (8th) 3.1 (7th) 15 (T-7th) |  |  |  |  |  |  |

CLUTCH CRAW: Crawford hit a blistering .353 with RISP, fourth best in the Majors, while also hitting .474 in late inning pressure situation with RISP...30 of his 90 RBI this year either gave the Giants the lead or tied the game... the 30 such RBI were seventh-most in the National League...14 of Crawford's career-best 24 homers (58.3%) either gave the Giants a lead or tied the game (nine go-ahead, five game-tying).

GAUS DADDY: RHP Kevin Gausman turned in one of the best first half's in team history, posting a 1.73 ERA in his first 18 starts...his 1.73 ERA was the second-lowest by any qualified Giants pitcher in their first 18 starts since Hal Schumacher posted a 1.39 ERA in his first 18 games in 1933 (Elias)...Gausman went 5-3 with a 4.42 ERA over his 15 starts in the second half of the season but still finished with a career-high in wins and innings pitched, a career-low in ERA and reached the 200 strikeout mark for the first time in his career...Gausman finished among the NL leaders in ERA (2.81, 6th), wins (14, T-5th), strikeouts (227, 4th), games started (33, T-1st), innings pitched (192.0, 5th), average against (.210, 6th) and WHIP (1.04, 7th)...his 492 swings and misses this season were most in the NL and second-most in the Majors only to Toronto's Robbie Ray (527).

THE COMEBACK KID: After opting out in 2020, C Buster Posey returned in 2021 to have one of his best offensive seasons since 2015...Posey's 18 homers were the most he'd hit since 2015 (19) while he finished the year with a .889 OPS, his best total since his MVP season in 2012 when he posted a .957 OPS in 148 games...additionally, Posey crushed left-handed pitching this season with a .368 batting average, fourth-best in the Majors (min. 100 PA vs. LHP).

LATE NIGHT LaMONTE: IF/OF LaMonte Wade Jr. led the team in game-winning RBI (13) while his 19 go-ahead RBI were second-most only to Crawford...Wade had eight go-ahead RBI that put the Giants in the lead in the 8th inning or later, most in the National League and second-most in the Majors only to Aaron Judge's nine...in the 9th inning this year, Wade was 13-for-24 (.565) with one double, one triple one homer and 12 RBI...he had six game-tying or go ahead hits in the 9th inning, the most by any MLB player in a season in the last 40 years according to Stats, LLC.

WEAPON X: RHP Logan Webb enjoyed a breakout campaign in 2021, setting career bests in virtually every category...from May 11 through the end of the regular season, Webb's 2.40 ERA was second-best in the Majors (min. 20 games started) only to LAD's Walker Buehler, who posted a 2.32 ERA in that time...over his final 20 starts of the season, Webb went 10-0 with that 2.40 ERA...the streak of 20 consecutive starts without taking a loss matched an SF-era record (also Jack Sanford in 1962).

# 2021 Injured List Breakdown

| 2021 INJURED LIST BREAKDOWN    |   |                      |  |                        |                 |  |  |  |
|--------------------------------|---|----------------------|--|------------------------|-----------------|--|--|--|
| PLAYER                         | INJURY  | IL TYPE              | ON (RETRO)                               | OFF                    | GAMES<br>MISSED |  |  |  |
| Jose Alvarez                   | Mild Right Ankle Sprain                         | 10-day               | May 13 (May 10)                          | May 20                 | 7               |  |  |  |
| Brandon Belt                   | Left Oblique Strain                             | 10-day               | May 26                                   | Juńe 5_                | 11              |  |  |  |
| Brandon Belt                   | Right Knee Inflammation                         | 10-daý               | June 25 (June 24)                        | August 5               | 34              |  |  |  |
| Brandon Belt<br>Brandon Belt   | Left Thumb Fracture                             | eavement L<br>10-day | ist August 26<br>September 28 (Sept. 27) |                        | 3<br>6          |  |  |  |
| Curt Casali                    | Left Wrist Strain                               | 10-day               | June 1 (May 31)                          | June 12                | 10              |  |  |  |
| Brandon Crawford               | Left Oblique Strain                             | 10-day               | July 19                                  | July 29                | 9               |  |  |  |
| Johnny Cueto                   | Grade 1 Right Lat Strain                        | 10-day               | Aprîl 15                                 | Aprîl 25               | 21              |  |  |  |
| Johnny Cueto                   | Right Flexor Strain                             | 10-day               | August 11 (August 9)                     | August 19              | 13              |  |  |  |
| Johnny Cueto                   | Diaht Elhaus Ctrain                             | 10 day               | August 30                                | August 31              | 1<br>26         |  |  |  |
| Johnny Cueto<br>Sam Delaplane  | Right Elbow Strain<br>Tommy John Surgery        | 10-day<br>60-day     | September 1<br>June 1                    | September 11           | 112             |  |  |  |
| Anthony DeSclafani             | Right Shoulder Fatigue                          | 10-day               | August 4 (August 3)                      | August 13              | 9               |  |  |  |
| Anthony DeSclafani             | Right Ankle Inflammation                        | 10-day               | August 22 (August 19)                    | August 29              | 9<br>8          |  |  |  |
| Alex Dićkerson                 | Right Shoulder Impingement                      | 10-daý               | May 7 (May 6)                            | May 16                 | 8<br>12         |  |  |  |
| Alex Dickerson                 | Upper Back Strain/Tightness                     | 10-day               | June 9                                   | June 21                | 12              |  |  |  |
| Alex Dickerson                 | Right Hamstring Strain                          | 10-daý               | September 4                              | September 23           | 17              |  |  |  |
| Wilmer Flores<br>Wilmer Flores | Right Hamstring Strain<br>Left Hamstring Strain | 10-day<br>10-day     | May 19<br>September 2                    | May 29<br>September 12 | 9<br>9<br>4     |  |  |  |
| Kevin Gausman                  |   |                      | May 4                                    | Jeptember 12           | 4               |  |  |  |
| Kevin Gausman                  |   |                      | August 24                                |                        | 3<br>11         |  |  |  |
| Jarlín García                  | Left Groin Strain                               | 10-day               | April 24_                                | May 3                  | 11              |  |  |  |
| Luis Gonzalez                  | R Shoulder Surgery                              | 60-day               | August 15                                |                        | 45              |  |  |  |
| Scott Kazmir                   | To Repair Torn Labrum<br>Right Hamstring Strain | 10-day               | October 1                                |                        | 3               |  |  |  |
| Tommy La Stella                | Left Hamstring Strain /                         | 60-day               | May 4 (May 3)                            | July 2                 | <del>7</del> 9  |  |  |  |
| Tommy La Stetta                | Right Thumb                                     | oo aay               | May 4 (May 3)                            | July 2                 | , ,             |  |  |  |
| Sammy Long                     | Low Back Strain                                 | 10-day               | July 5 (July 4)                          | July 27                | 16              |  |  |  |
| Evan Longoria                  | Left Shoulder Sprain                            | 60-day               | June 6                                   | Augúst 14              | 58              |  |  |  |
| Evan Longoria                  | Pight hand contusion                            | 10-day               | August 27 (August 21)                    | Contombor 2            | 1<br>10         |  |  |  |
| Evan Longoria<br>Jake McGee    | Right hand contusion                            | 10-day<br>           | August 24 (August 21)<br>April 18        | September 3            | 2               |  |  |  |
| Jake McGee                     | Right Oblique Strain                            | 10-day               | September 17                             | September 27           | 13              |  |  |  |
| Dedniel Núñez                  | Right UCL Sprain (TJ surgery)                   | 60-daý               | March 18                                 | '                      | 162             |  |  |  |
| Buster Posey                   | Left Thumb Contusion                            | 10-day               | July 9 (July 6)                          | July 19                | 7               |  |  |  |
| Jose Quintana<br>Darin Ruf     | Paternity List                                  | Paternity            | September 10<br>September 23 (Sept. 20)  | Contombor 20           | 3<br>9          |  |  |  |
| Donovan Solano                 | Right Oblique Strain<br>Right Calf Strain       | 10-day<br>10-day     | April 22                                 | September 30<br>May 19 | 24              |  |  |  |
| Donovan Solano                 | Positive Covid Test                             |                      | August 26                                | September 17           | 21              |  |  |  |
| Austin Slater                  | Concussion                                      | 7-day                | September 5                              | September 12           | 6               |  |  |  |
| LaMonte Wade Jr.               | Left Oblique Strain                             | 10-dáy               | April 14                                 | <sup>*</sup> May 13    | 25              |  |  |  |
| Tony Watson                    | Left Shoulder Strain                            | 10-day               | September 30 (Sept. 29)                  |                        | 4<br>2<br>15    |  |  |  |
| Logan Webb<br>Alex Wood        | Lower Back Strain                               | 10-day               | April 18<br>March 29                     | April 18               |                 |  |  |  |
| Logan Webb                     | Right Shoulder Strain                           | 10 day               | May 20 (May 18)                          | May 28                 | 10              |  |  |  |
| Logan Webb                     | Right Shoulder Strain                           | 10-day               | June 3 (May31)                           | July 9                 | 33              |  |  |  |
| Alex Wood                      | Positive Covid Test                             | '                    | August 30                                | September 18           | 18              |  |  |  |
| Mike Yastrzemski               | Left Oblique Strain                             | 10-day               | April 28 (April 26)                      | May 6                  | 10              |  |  |  |
| Mike Yastrzemski               | Right Thumb Sprain                              | 10-day               | June 3 (Jüne 2)                          | Juné 12                | 7               |  |  |  |

Pitchers (13): LHP Jose Alvarez, LHP Caleb Baragar, RHP Johnny Cueto, RHP Anthony DeSclafani, LHP Jarlín García, RHP Kevin Gausman, LHP Jake McGee, RHP Reyes Moronta, LHP Wandy

Peralta, RHP Tyler Rogers, RHP Aaron Sanchez, RHP Logan Webb, RHP Matt Wisler

Catchers (2): Curt Casali, Buster Posey

Infielders (6): Brandon Belt, Brandon Crawford, Wilmer Flores, Tommy La Stella, Evan Longoria, Donovan

Solano

Outfielders (5): Alex Dickerson, Mauricio Dubón, Darin Ruf, Austin Slater, Mike Yastrzemski

# PLAYERS USED BREAKDOWN

| PLAYENS USED BREAKDOWN   |   |  |   |  |  |  |  |
|--|---|--|---|--|--|--|--|
| PITCHERS (31)  | THROWS  | POSITION PLAYERS (22)  | POSITION  |  |  |  |  |
| Jose Alvarez Caleb Baragar Tyler Beede John Brebbia Kervin Castro Tyler Chatwood Johnny Cueto Anthony DeSclafani Camilo Doval Jarlín García Kevin Gausman Jay Jackson Scott Kazmir Dominic Leone Zack Littell Sammy Long Jake McGee Conner Menez Reyes Moronta Wandy Peralta José Quintana Tyler Rogers Aaron Sanchez Gregory Santos Sam Selman Jimmie Sherfy Nick Tropeano Tony Watson Logan Webb Matt Wisler Alex Wood | L L R R R R R R R L R R L R R L L L R R L R R R R R R R R L R R L R R L L R R L L R R R R R R R R R R R R L R R L | Joey Bart Brandon Belt Skye Bolt Kris Bryant Curt Casali Brandon Crawford Jaylin Davis Alex Dickerson Mauricio Dubón Steven Duggar Thairo Estrada Wilmer Flores Tommy La Stella Evan Longoria Buster Posey Darin Ruf Austin Slater Donovan Solano Mike Tauchman Jason Vosler LaMonte Wade Jr. Mike Yastrzemski | C IF OF IF/OF C IF OF IF/OF IF IF IF C IF/OF OF IF/OF OF   |  |  |  |

# **2021 GIANTS TEAM STATS (NL RANKS)**

| Games                | 162          | ERA                 | 3.24 (2nd)    |
|----------------------|--------------|---------------------|---------------|
| Record               | 107-54 (1st) | Innings             | 1,455.0 (1st) |
| Average              |              | Hits Allowed        | 1,254 (10th)  |
| Avg. w/RISP          | 256 (5th)    | Runs Allowed        | 594 (14th)    |
| Avg. w/RISP & 2 outs | 222 (10th)   | Earned Runs Allowed | 524 (14th)    |
| Runs Per Game        | 4.96 (2nd)   | Home Runs Allowed   | 151 (15th)    |
| Doubles              | 271 (6th)    | Walks Allowed       | 210 (8th)     |
| Triples              | 25 (5th)     | Strikeouts          | 416 (15th)    |
| Home Runs            | 241 (1st)    | Avg. Against        | 230 (13th)    |
| Stolen Bases         | 66 (8th)     |                     | 58-33         |
| On-Base Pct          | 329 (3rd)    | Starters ERA        | 3.44 (3rd)    |
| Slugging Pct         | 440 (1st)    | Relievers W-L       | 49-22         |
| OPS                  |              | Relievers ERA       | 2.99 (1st)    |
|                      |              | Saves/Chances       | 56/85         |

# **2021 GIANTS TEAM LEADERS**

|                     | Flores/Yastrzemski (139) |
|---------------------|--------------------------|
| Batting Average     | Crawford (.298)          |
| At-Bats             | Crawford (483)           |
| Runs                | Crawford (79)            |
| Hits                | Crawford (144)           |
| Total Bases         | Crawford (252)           |
| Extra Base Hits     | Crawford (57)            |
| Doubles             | Crawford (30)            |
| Triples             | Duggar (5)               |
| Home Runs           | Belt (29)                |
| RBI                 | Crawford (90)            |
| Stolen Bases        | Slater (15)              |
| Walks               | Crawford/Posey (56)      |
| Strikeouts          | Yastrzemski (131)        |
| On-base percentage  | Crawford (.373)          |
| Slugging percentage | Crawford (.522)          |
| OPS                 | Crawford (.895)          |
| Sacrifice Flies     | Crawford (5)             |
| Sacrifice Hits      | DeSclafani (7)           |

| GamesGames Started    | Gausman (33)    |
|-----------------------|-----------------|
| Wins                  |                 |
| Losses                |                 |
| ERA                   |                 |
| Innings Pitched       | Gausman (192.0) |
| Walks                 |                 |
| Strikeouts            |                 |
| Home Runs Allowed     |                 |
| Saves                 |                 |
| Holds                 | Rogers (30)     |
| Quality Starts        | Gausman (20)    |
| Opponents Avg Against | Gausman (.210)  |

334 SFGIANTS.COM

# 2021 Major League Standings

| A.L. East              | W-L               | PCT.      | GB       | номе          | ROAD        | RS             | RA            | DIFF      |
|------------------------|-------------------|-----------|----------|---------------|-------------|----------------|---------------|-----------|
| z-Tampa Bay Rays       | 100-62            | .617      | -        | 52-29         | 48-33       | 857            | 651           | 206       |
| w-Boston Red Sox       | 92-70             | .568      | 8.0      | 49-32         | 43-38       | 829            | 749           | 80        |
| w-New York Yankees     | 92-70             | .568      | 8.0      | 46-35         | 46-35       | 711            | 669           | 42        |
| Toronto Blue Jays      | 91-71             | .562      | 9.0      | 47-33         | 44-38       | 846            | 663           | 183       |
| Baltimore Orioles      | 52-110            | .321      | 48.0     | 27-54         | 25-56       | 659            | 956           | -297      |
| A.L. Central           | W-L               | PCT.      | GB       | HOME          | ROAD        | RS             | RA            | DIFF      |
| y-Chicago White Sox    | 93-69             | .574      | -        | 53-28         | 40-41       | 796            | 636           | 160       |
| Cleveland Indians      | 80-82             | .494      | 13.0     | 40-41         | 40-41       | 717            | 727           | -10       |
| Detroit Tigers         | 77-85             | .475      | 16.0     | 42-39         | 35-46       | 697            | 756           | -59       |
| Kansas City Royals     | 74-88             | .457      | 19.0     | 39-42         | 35-46       | 686            | 788           | -102      |
| Minnesota Twins        | 73-89             | .451      | 20.0     | 38-43         | 35-46       | 729            | 834           | -105      |
| A.L. West              | W-L               | PCT.      | GB       | HOME          | ROAD        | RS             | RA            | DIFF      |
| y-Houston Astros       | 95-67             | .586      | -        | 51-30         | 44-37       | 863            | 658           | 205       |
| Seattle Mariners       | 90-72             | .556      | 5.0      | 46-35         | 44-37       | 697            | 748           | -51       |
| Oakland Athletics      | 86-76             | .531      | 9.0      | 43-38         | 43-38       | 743            | 687           | 56        |
| Los Angeles Angels     | 77-85             | .475      | 18.0     | 40-42         | 37-43       | 723            | 804           | -81       |
| Texas Rangers          | 60-102            | .370      | 35.0     | 36-45         | 24-57       | 625            | 815           | -190      |
| N.L. East              | W-L               | PCT.      | GB       | HOME          | ROAD        | RS             | RA            | DIFF      |
| y-Atlanta Braves       | 88-73             | .547      | -        | 42-38         | 46-35       | 790            | 656           | 134       |
| Philadelphia Phillies  | 82-80             | .506      | 6.5      | 47-34         | 35-46       | 734            | 745           | -11       |
| New York Mets          | 77-85             | .475      | 11.5     | 47-34         | 30-51       | 636            | 668           | -32       |
| Miami Marlins          | 67-95             | .414      | 21.5     | 42-39         | 25-56       | 623            | 701           | -78       |
| Washington Nationals   | 65-97             | .401      | 23.5     | 35-46         | 30-51       | 724            | 820           | -96       |
| N.L. Central           | W-L               | PCT.      | GB       | HOME          | ROAD        | RS             | RA            | DIFF      |
| y-Milwaukee Brewers    | 95-67             | .586      | -        | 45-36         | 50-31       | 738            | 623           | 115       |
| w-St. Louis Cardinals  | 90-72             | .556      | 5.0      | 45-36         | 45-36       | 706            | 672           | 34        |
| Cincinnati Reds        | 83-79             | .512      | 12.0     | 44-37         | 39-42       | 786            | 760           | 26        |
| Chicago Cubs           | 71-91             | .438      | 24.0     | 39-42         | 32-49       | 705            | 839           | -134      |
| Pittsburgh Pirates     | 61-101            | .377      | 34.0     | 37-44         | 24-57       | 609            | 833           | -224      |
| N.L. West              | W-L               | PCT.      | GB       | HOME          | ROAD        | RS             | RA            | DIFF      |
| z-San Francisco Giants | 107-55            | .660      | -        | 54-27         | 53-28       | 804            | 594           | 210       |
| w-Los Angeles Dodgers  | 106-56            | .654      | 1.0      | 58-23         | 48-33       | 830            | 561           | 269       |
| San Diego Padres       | 79-83             | .488      | 28.0     | 45-36         | 34-47       | 729            | 708           | 21        |
| Colorado Rockies       | 74-87             | .460      | 32.5     | 48-33         | 26-54       | 739            | 796           | -57       |
| Arizona Diamondbacks   | 52-110            | .321      | 55.0     | 32-49         | 20-61       | 679            | 893           | -214      |
| w - Clinched Wild Card | x - Clinched Play | off Berth | y - Clin | ched Division | z - Clinche | d Division and | d Best Record | in League |

# *2021 POSTSEASON RESULTS*

# NL Wild Card:

Los Angeles-NL defeats St. Louis (1-0)

# NL Division Series:

Los Angeles-NL defeats San Francisco (3-2) Atlanta defeats Milwaukee (3-1)

# NL Championship Series

Atlanta defeats Los Angeles-NL (4-2)



# AL Wild Card:

Boston defeats New York-AL (1-0)

# **AL Division Series:**Boston defeats Tampa Bay (3-1)

Houston defeats Chicago-AL (3-1)

# AL Championship Series

Houston defeats Boston (4-2)

# World Series

Atlanta defeats Houston (4-2)

# 2021 National League Team Statistics

# **NATIONAL LEAGUE CLUB BATTING**

| Team         | AVG   | G   | AB   | R   | Н    | TB   | 2B  | 3B | HR  | RBI | BB-IBB | S0   | SB  | CS | OBP  | SLG  | OPS  | SAC | SF | HBP | GIDP |
|--------------|-------|-----|------|-----|------|------|-----|----|-----|-----|--------|------|-----|----|------|------|------|-----|----|-----|------|
| Washington   | .258  | 162 | 5385 | 724 | 1388 | 2246 | 272 | 20 | 182 | 686 | 573-43 | 1303 | 56  | 26 | .337 | .417 | .754 | 38  | 31 | 84  | 158  |
| Cincinnati   | .249  | 162 | 5423 | 786 | 1352 | 2339 | 295 | 13 | 222 | 756 | 553-22 | 1425 | 36  | 24 | .328 | .431 | .759 | 35  | 45 | 105 | 129  |
| S.F          | .249  | 162 | 5462 | 804 | 1360 | 2404 | 271 | 25 | 241 | 768 | 602-45 | 1461 | 66  | 14 | .329 | .440 | .769 | 36  | 30 | 64  | 117  |
| Colorado     | .249  | 161 | 5374 | 739 | 1338 | 2227 | 275 | 34 | 182 | 709 | 491-24 | 1356 | 76  | 23 | .317 | .414 | .731 | 48  | 36 | 58  | 98   |
| Los Angele   | s.244 | 162 | 5445 | 830 | 1330 | 2336 | 247 | 24 | 237 | 799 | 613-36 | 1408 | 65  | 17 | .330 | .429 | .759 | 32  | 45 | 104 | 96   |
| Atlanta      | .244  | 161 | 5363 | 790 | 1307 | 2333 | 269 | 20 | 239 | 762 | 549-36 | 1453 | 59  | 19 | .319 | .435 | .754 | 32  | 43 | 67  | 81   |
| St. Louis    | .244  | 162 | 5351 | 706 | 1303 | 2202 | 261 | 22 | 198 | 678 | 478-32 | 1341 | 89  | 22 | .313 | .412 | .725 | 40  | 44 | 86  | 99   |
| San Diego    | .242  | 162 | 5384 | 729 | 1305 | 2160 | 273 | 21 | 180 | 695 | 586-42 | 1324 | 110 | 39 | .321 | .401 | .722 | 36  | 46 | 61  | 121  |
| Philadelphia | a.240 | 162 | 5366 | 734 | 1288 | 2192 | 262 | 24 | 198 | 700 | 564-37 | 1402 | 77  | 19 | .318 | .408 | .726 | 47  | 43 | 67  | 103  |
| New York     | .239  | 162 | 5210 | 636 | 1243 | 2035 | 228 | 18 | 176 | 604 | 495-25 | 1392 | 54  | 26 | .315 | .391 | .705 | 34  | 23 | 94  | 123  |
| Chicago      | .237  | 162 | 5306 | 705 | 1255 | 2162 | 225 | 26 | 210 | 672 | 502-17 | 1596 | 86  | 37 | .312 | .407 | .719 | 40  | 30 | 92  | 133  |
| Pittsburgh   | .236  | 162 | 5336 | 609 | 1261 | 1943 | 240 | 35 | 124 | 570 | 529-24 | 1328 | 60  | 30 | .309 | .364 | .673 | 31  | 37 | 49  | 102  |
| Arizona      | .236  | 162 | 5489 | 679 | 1297 | 2099 | 308 | 31 | 144 | 644 | 537-24 | 1465 | 43  | 16 | .309 | .382 | .692 | 32  | 28 | 54  | 99   |
| Milwaukee    | .233  | 162 | 5362 | 738 | 1251 | 2124 | 255 | 18 | 194 | 700 | 586-26 | 1465 | 82  | 21 | .317 | .396 | .713 | 25  | 35 | 88  | 102  |
| Miami        | .233  | 162 | 5348 | 623 | 1244 | 1990 | 226 | 23 | 158 | 594 | 450-25 | 1553 | 106 | 29 | .298 | .372 | .671 | 30  | 30 | 65  | 95   |

# **NATIONAL LEAGUE CLUB PITCHING**

| Team         | W-L    | ERA  | G   | CG | SHO | HLD | sv | IP     | Н    | R   | ER  | HR  | нв | ВВ  | IBB | S0   | WP | вк | WHIP | AVG  |
|--------------|--------|------|-----|----|-----|-----|----|--------|------|-----|-----|-----|----|-----|-----|------|----|----|------|------|
| Los Angeles  | 106-56 | 3.01 | 162 | 1  | 17  | 112 | 56 | 1452.0 | 1107 | 561 | 486 | 161 | 63 | 486 | 43  | 1599 | 52 | 9  | 1.10 | .207 |
| S.F.         | 107-55 | 3.24 | 162 | 2  | 18  | 114 | 56 | 1455.0 | 1254 | 594 | 524 | 151 | 63 | 416 | 20  | 1425 | 44 | 7  | 1.15 | .230 |
| Milwaukee    | 95-67  | 3.50 | 162 | 2  | 19  | 82  | 44 | 1436.0 | 1156 | 623 | 558 | 168 | 77 | 537 | 19  | 1618 | 60 | 9  | 1.18 | .218 |
| Atlanta      | 88-73  | 3.88 | 161 | 2  | 18  | 113 | 40 | 1410.2 | 1237 | 656 | 608 | 183 | 66 | 516 | 34  | 1417 | 73 | 8  | 1.24 | .234 |
| New York     | 77-85  | 3.90 | 162 | 2  | 8   | 76  | 41 | 1379.1 | 1221 | 668 | 597 | 190 | 70 | 475 | 21  | 1453 | 53 | 1  | 1.23 | .236 |
| Miami        | 67-95  | 3.96 | 162 | 1  | 8   | 75  | 33 | 1415.0 | 1282 | 701 | 622 | 162 | 88 | 529 | 43  | 1381 | 58 | 2  | 1.28 | .241 |
| St. Louis    | 90-72  | 3.98 | 162 | 3  | 15  | 108 | 50 | 1417.0 | 1234 | 672 | 626 | 152 | 85 | 608 | 30  | 1225 | 66 | 4  | 1.30 | .234 |
| San Diego    | 79-83  | 4.10 | 162 | 2  | 11  | 92  | 43 | 1430.0 | 1277 | 708 | 651 | 205 | 87 | 516 | 33  | 1517 | 57 | 2  | 1.25 | .237 |
| Philadelphia | 82-80  | 4.39 | 162 | 5  | 12  | 70  | 36 | 1418.2 | 1321 | 745 | 692 | 200 | 75 | 509 | 37  | 1480 | 49 | 5  | 1.29 | .244 |
| Cincinnati   | 83-79  | 4.40 | 162 | 1  | 8   | 72  | 41 | 1434.1 | 1330 | 760 | 702 | 206 | 64 | 617 | 30  | 1524 | 62 | 8  | 1.36 | .244 |
| Washington   | 65-97  | 4.80 | 162 | 1  | 8   | 97  | 36 | 1394.1 | 1364 | 820 | 743 | 247 | 71 | 548 | 46  | 1346 | 43 | 1  | 1.37 | .254 |
| Colorado     | 74-87  | 4.82 | 161 | 3  | 6   | 74  | 33 | 1397.0 | 1397 | 796 | 748 | 196 | 63 | 539 | 19  | 1269 | 67 | 3  | 1.39 | .260 |
| Chicago      | 71-91  | 4.87 | 162 | 1  | 8   | 74  | 40 | 1412.2 | 1386 | 839 | 765 | 235 | 98 | 596 | 25  | 1358 | 60 | 4  | 1.40 | .255 |
| Pittsburgh   | 61-101 | 5.08 | 162 | 0  | 6   | 79  | 25 | 1396.1 | 1400 | 833 | 788 | 213 | 78 | 606 | 26  | 1312 | 55 | 5  | 1.44 | .260 |
| Arizona      | 52-110 | 5.11 | 162 | 3  | 4   | 68  | 22 | 1417.1 | 1480 | 893 | 804 | 232 | 75 | 555 | 45  | 1238 | 43 | 7  | 1.44 | .267 |

# **NATIONAL LEAGUE CLUB FIELDING**

| Team          | PCT  | G   | PO   | Α    | E   | TC   | DP  | TP | PB |
|---------------|------|-----|------|------|-----|------|-----|----|----|
| Atlanta       | .988 | 161 | 4232 | 1483 | 71  | 5786 | 104 | 0  | 18 |
| Pittsburgh    | .988 | 162 | 4189 | 1378 | 70  | 5637 | 139 | 0  | 2  |
| Colorado      | .987 | 161 | 4191 | 1516 | 73  | 5780 | 140 | 0  | 14 |
| San Francisco | .986 | 162 | 4365 | 1471 | 80  | 5916 | 122 | 0  | 6  |
| San Diego     | .986 | 162 | 4290 | 1399 | 82  | 5771 | 139 | 0  | 11 |
| St. Louis     | .986 | 162 | 4251 | 1514 | 84  | 5849 | 137 | 0  | 7  |
| Chicago       | .985 | 162 | 4238 | 1554 | 87  | 5879 | 149 | 0  | 10 |
| Los Angeles   | .985 | 162 | 4356 | 1303 | 89  | 5748 | 94  | 0  | 12 |
| Cincinnati    | .984 | 162 | 4303 | 1422 | 91  | 5816 | 124 | 1  | 10 |
| Philadelphia  | .984 | 162 | 4256 | 1439 | 94  | 5789 | 142 | 0  | 11 |
| Milwaukee     | .984 | 162 | 4308 | 1331 | 94  | 5733 | 102 | 0  | 10 |
| Washington    | .983 | 162 | 4184 | 1361 | 96  | 5641 | 116 | 0  | 5  |
| New York      | .983 | 162 | 4138 | 1312 | 95  | 5545 | 121 | 0  | 12 |
| Arizona       | .983 | 162 | 4252 | 1374 | 100 | 5726 | 113 | 0  | 15 |
| Miami         | .979 | 162 | 4245 | 1443 | 122 | 5810 | 146 | 0  | 28 |

#### RBI HBP BB-IBB SO SB-CS SLG Player AVG G AB R Н TB 2B 3B HR SH SF OBP OPS GDP Bart, J .333 2 6 1 2 2 0 0 1 0 0 0 0-0 2 0-0 .333 333 667 0 Belt, B .274 97 325 65 89 194 14 2 29 59 0 1 7 48-3 103 3-2 .597 378 .975 9 Bolt, S .000 2 0 n 0 0 n n 0 0 n n 0-0 1 0-0 .000 .000 .000 N 1 .262 83 7 6-0 51 28 49 13 0 0 23-3 .444 .344 .788 3 Bryant, K 187 22 1 1 46 .210 77 200 20 42 70 11 1 5 26 1 0 4 26-4 66 0-0 .350 .313 663 Casali, C 90 Crawford, B .298 138 483 79 144 252 30 3 24 0 5 5 56-6 105 11-3 .522 .373 895 5 0 0 0-0 0-0 Davis, J .111 2 1 n n n n 1 .222 .111 333 1 Dickerson, A .233 111 283 37 66 119 10 2 13 38 0 0 6 23-1 76 1-0 .420 .304 .725 7 9 Dubón, M .240 74 175 20 42 66 5 0 2 1 9-2 41 2-1 .377 .278 655 Duggar, S .257 107 268 45 69 117 14 5 8 35 0 0 2 27-3 88 7-0 .437 .330 .766 33 58 7 22 0 0 9-1 23 1-0 .479 .333 Estrada, T .273 52 121 .813 139 389 57 16 18 53 0 3 41-0 56 1-0 Flores, W .262 102 .447 .335 .782 La Stella, T .250 76 220 26 55 89 11 1 7 27 0 1 1 18-1 26 0-0 .405 .308 .713 .261 81 253 45 122 17 0 13 46 0 2 1 35-4 68 1-1 .482 .351 .833 Longoria, E 66 56 Posey, B .304 113 395 68 120 197 23 n 18 0 2 1 56-5 87 0-0 .499 .390 .889 15 Ruf, D .271 117 262 71 2 0 46-2 2-0 .519 .904 41 136 13 16 43 1 3 87 .385 8 .241 129 274 12 0 28-2 15-2 .320 .744 7 Slater, A 39 66 116 12 32 0 4 84 .423 1 7 2-0 101 307 7 25-2 58 Solano, D .280 35 86 124 17 0 31 1 4 .404 .344 .748 8 Tauchman, M .178 64 152 21 27 43 4 0 4 15 0 0 1 22-0 52 1-3 .283 .286 .569 Ω Tromp, C .222 9 18 1 4 7 0 1 2 0 0 0 0-0 4 0-0 .389 222 611 1 Vosler, J .178 41 73 12 13 26 4 0 3 9 0 1 1 7-1 21 2-0 .356 256 .612 5 Wade Jr., L .253 109 336 52 85 162 3 18 56 4 3 5 33-1 89 6-1 .482 .326 .808 3 Yastrzemski, M.224 75 105 28 25 1 9 51-4 131 4-0 .457 .768 139 468 214 .311 **Team Totals** .249 5,462 1,360 271 241 36 64 1,461 .440 .769 162 804 2,404 25 768 30 602-45 66-14 .329

2021 Official Giants Batting & Pitching Statistics

|               |        |       | _   |     |    |     |     |    |        |       | _   |     |     |    |     |     |       |    |    | OPP  |
|---------------|--------|-------|-----|-----|----|-----|-----|----|--------|-------|-----|-----|-----|----|-----|-----|-------|----|----|------|
| PITCHER       | W-L    | ERA   | G   | GS  | CG | GF  | SH0 | S۷ | IP     | Н     | R   | ER  | HR  | НВ | BB  | IBB | S0    | WP | BK | AVG  |
| Álvarez, J    | 5-2    | 2.37  | 67  | 1   | 0  | 12  | 0   | 0  | 64.2   | 53    | 23  | 17  | 2   | 0  | 19  | 1   | 42    | 1  | 0  | .217 |
| Baragar, C    | 2-1    | 1.57  | 25  | 0   | 0  | 5   | 0   | 2  | 23.0   | 19    | 7   | 4   | 1   | 3  | 12  | 2   | 16    | 0  | 0  | .235 |
| Beede, T      | 0-0    | 27.00 | 1   | 0   | 0  | 0   | 0   | 0  | 1.0    | 2     | 3   | 3   | 0   | 1  | 0   | 0   | 2     | 1  | 0  | .400 |
| Brebbia, J    | 0-1    | 5.89  | 18  | 0   | 0  | 6   | 0   | 0  | 18.1   | 25    | 13  | 12  | 4   | 2  | 4   | 2   | 22    | 0  | 0  | .316 |
| Castro, K     | 1-1    | 0.00  | 10  | 0   | 0  | 4   | 0   | 0  | 13.1   | 13    | 1   | 0   | 0   | 0  | 4   | 1   | 13    | 0  | 0  | .260 |
| Chatwood, T   | 0-1    | 6.75  | 2   | 0   | 0  | 2   | 0   | 0  | 4.0    | 6     | 5   | 3   | 1   | 1  | 1   | 0   | 6     | 0  | 0  | .333 |
| Cueto, J      | 7-7    | 4.08  | 22  | 21  | 0  | 0   | 0   | 0  | 114.2  | 127   | 57  | 52  | 15  | 4  | 30  | 1   | 98    | 0  | 0  | .285 |
| DeSclafani, A | 13-7   | 3.17  | 31  | 31  | 2  | 0   | 2   | 0  | 167.2  | 141   | 61  | 59  | 19  | 2  | 42  | 1   | 152   | 7  | 0  | .225 |
| Doval, C      | 5-1    | 3.00  | 29  | 0   | 0  | 9   | 0   | 3  | 27.0   | 19    | 10  | 9   | 4   | 1  | 9   | 2   | 37    | 2  | 0  | .192 |
| García, J     | 6-3    | 2.62  | 58  | 0   | 0  | 13  | 0   | 1  | 68.2   | 48    | 26  | 20  | 9   | 2  | 18  | 3   | 68    | 2  | 2  | .196 |
| Gausman, K    | 14-6   | 2.81  | 33  | 33  | 0  | 0   | 0   | 0  | 192.0  | 150   | 66  | 60  | 20  | 4  | 50  | 1   | 227   | 7  | 0  | .210 |
| Jackson, J    | 2-1    | 3.74  | 23  | 1   | 0  | 4   | 0   | 0  | 21.2   | 15    | 9   | 9   | 3   | 0  | 12  | 0   | 28    | 0  | 0  | .197 |
| Kazmir, S     | 0-1    | 6.35  | 5   | 4   | 0  | 0   | 0   | 0  | 11.1   | 15    | 9   | 8   | 3   | 0  | 6   | 1   | 10    | 0  | 0  | .313 |
| Leone, D      | 4-5    | 1.51  | 57  | 4   | 0  | 11  | 0   | 2  | 53.2   | 37    | 15  | 9   | 2   | 1  | 22  | 1   | 50    | 2  | 0  | .195 |
| Littell, Z    | 4-0    | 2.92  | 63  | 2   | 0  | 10  | 0   | 2  | 61.2   | 46    | 24  | 20  | 7   | 2  | 24  | 1   | 63    | 3  | 2  | .207 |
| Long, S       | 2-1    | 5.53  | 12  | 5   | 0  | 2   | 0   | 0  | 40.2   | 37    | 27  | 25  | 5   | 3  | 15  | 0   | 38    | 5  | 0  | .237 |
| McGee, J      | 3-2    | 2.72  | 62  | 0   | 0  | 42  | 0   | 31 | 59.2   | 44    | 25  | 18  | 7   | 2  | 10  | 1   | 58    | 0  | 0  | .196 |
| Menez, C      | 1-0    | 3.86  | 8   | 1   | 0  | 0   | 0   | 0  | 14.0   | 16    | 10  | 6   | 2   | 0  | 3   | 0   | 15    | 0  | 0  | .276 |
| Moronta, R    | 0-0    | 2.25  | 4   | 0   | 0  | 0   | 0   | 0  | 4.0    | 1     | 1   | 1   | 1   | 0  | 0   | 0   | 2     | 0  | 0  | .077 |
| Peralta, W    | 2-1    | 5.40  | 10  | 0   | 0  | 6   | 0   | 2  | 8.1    | 11    | 5   | 5   | 1   | 0  | 3   | 0   | 8     | 1  | 1  | .333 |
| Quintana, J   | 0-0    | 4.66  | 5   | 0   | 0  | 0   | 0   | 0  | 9.2    | 8     | 5   | 5   | 3   | 0  | 6   | 1   | 12    | 2  | 1  | .216 |
| Rogers, T     | 7-1    | 2.22  | 80  | 0   | 0  | 18  | 0   | 13 | 81.0   | 74    | 23  | 20  | 5   | 5  | 13  | 0   | 55    | 0  | 0  | .243 |
| Ruf, D        | 0-0    | 18.00 | 1   | 0   | 0  | 1   | 0   | 0  | 1.0    | 3     | 2   | 2   | 0   | 0  | 0   | 0   | 0     | 0  | 0  | .600 |
| Sanchez, A    | 1-1    | 3.06  | 9   | 7   | 0  | 1   | 0   | 0  | 35.1   | 32    | 12  | 12  | 2   | 4  | 15  | 0   | 26    | 0  | 1  | .234 |
| Santos, G     | 0-2    | 22.50 | 3   | 0   | 0  | 1   | 0   | 0  | 2.0    | 5     | 6   | 5   | 3   | 0  | 2   | 0   | 3     | 0  | 0  | .455 |
| Selman, S     | 0-0    | 4.50  | 7   | 0   | 0  | 2   | 0   | 0  | 8.0    | 4     | 4   | 4   | 2   | 1  | 4   | 0   | 8     | 0  | 0  | .143 |
| Sherfy, J     | 1-0    | 4.22  | 10  | 0   | 0  | 4   | 0   | 0  | 10.2   | 9     | 5   | 5   | 2   | 1  | 4   | 0   | 9     | 1  | 0  | .231 |
| Slater, A     | 0-0    | 0.00  | 1   | 0   | 0  | 1   | 0   | 0  | 0.1    | 0     | 0   | 0   | 0   | 0  | 1   | 0   | 0     | 0  | 0  | .000 |
| Tauchman, M   | 0-0    | 9.00  | 1   | 0   | 0  | 1   | 0   | 0  | 1.0    | 3     | 1   | 1   | 0   | 0  | 0   | 0   | 0     | 0  | 0  | .500 |
| Tropeano, N   | 1-0    | 1.50  | 4   | 0   | 0  | 1   | 0   | 0  | 6.0    | 4     | 2   | 1   | 0   | 0  | 2   | 0   | 2     | 1  | 0  | .200 |
| Watson, T     | 4-1    | 2.96  | 26  | 0   | 0  | 0   | 0   | 0  | 24.1   | 15    | 8   | 8   | 1   | 0  | 4   | 0   | 19    | 0  | 0  | .174 |
| Webb, L       | 11-3   | 3.03  | 27  | 26  | 0  | 0   | 0   | 0  | 148.1  | 128   | 53  | 50  | 9   | 8  | 36  | 0   | 158   | 2  | 0  | .234 |
| Wisler, M     | 1-2    | 6.05  | 21  | 0   | 0  | 4   | 0   | 0  | 19.1   | 19    | 13  | 13  | 4   | 0  | 6   | 0   | 26    | 0  | 0  | .253 |
| Wood, A       | 10-4   | 3.83  | 26  | 26  | 0  | 0   | 0   | 0  | 138.2  | 125   | 63  | 59  | 14  | 16 | 39  | 1   | 152   | 7  | 0  | .236 |
| Team Totals   | 107-55 |       | 162 |     | 2  |     | 2   |    | 1455.0 |       | 594 |     | 151 |    | 416 |     | 1,425 |    | 7  |      |
|               |        | 3.24  |     | 162 |    | 162 |     | 56 |        | 1,254 |     | 524 |     | 63 |     | 20  |       | 44 |    | .230 |

# 2021 Giants Single-Game Highs & Lows

# **Individual Batting**

| Longest Hitting Streak14 games, Belt, 6/14-8/10      |
|--|
| Most Runs  |
| Mots Hits  |
| Most RBI   |
|  |
| Most Doubles   |
| Most Triples   |
| Most Home Runs2 (10x), last: Belt, 9/25 at COL       |
| Home Runs, Consec. Gm3 (2x), last: Belt, 9/10-9/13   |
| Grand Slams6, last: Dickerson, 8/2 at ARI            |
| Most Walks 3 (10x), last: Posey, 8/10 vs. ARI        |
| Most Strikeouts                                      |
| Most Total Bases                                     |
| Most Extra-Base Hits3 (3x), last: Duggar, 9/7 at COL |
| Most Stolen Bases                                    |

# **Team Batting**

| Most Runs                    | 19, 5/20 at CIN             |
|------------------------------|-----------------------------|
| Fewest Runs                  | 0 (7x), last: 9/19 vs. ATL  |
| Most Hits                    | 16 (2x), last: 5/29 at LAD  |
| Fewest Hits                  | 2 (2x), last: 5/21 vs. LAD  |
| Most Hits, Inning            | 8, 5/4 at COL (1st inning)  |
| Most Doubles                 | 7, 9/7 at COL               |
| Most Triples                 | 2 (2x), last: 9/7 at COL    |
| Most Home Runs               | 5 (3x), last: 7/31 vs. HOU  |
| Most Extra-Base Hits         | 10, 9/7 at COL              |
| Most Total Bases             | 31(2x), last: 9/6 at COL    |
| Most Stolen Bases            | 3, 4/25 vs. MIA             |
| Most Walks                   | 11, 9/11 at CHC             |
| Most Strikeouts              |                             |
| Most Strikeouts, 9-Inning Ga | me17 (2x), last: 9/8 at COL |
| Most Double Plays Hit Into   | 3 (3x), last: 9/12 at CHC   |

# **Fielding**

| Most Errors, Team          | 3 (2x), last: 9/1 vs. MIL |
|----------------------------|---------------------------|
| Most Errors, Individual    | 2, Solano, 5/29 at LAD    |
| Most Double Plays Turned   | 5, 8/25 at NYM            |
| Consecutive Errorless Gms. | Tm 7 (2x), last: 9/4-9/11 |

# **Individual Pitching**

| Most Runs Allowed  |
|--|
| Longest Winning Streak                                   |
| 3 (2x), last: T. Anderson, 9/9-9/25                      |
| Longest Losing Streak                                    |
| Most IP, Starter 9.0 (2x), last: DeSclafani, 6/11 at WAS |
| Most IP, Reliever 5.0, Long, 6/15 vs. ARI                |
| Consecutive Scoreless IP., Starter                       |
|  |
| Consecutive Scoreless IP, Reliever                       |
| 20.2, Alvarez, 7/10-8/26                                 |

# **Team Pitching**

| Most Runs Allowed              |                            |
|--------------------------------|----------------------------|
| Most Runs Allowed, Inning      |                            |
| Most Hits Allowed              |                            |
| Fewest Hits Allowed            | .2 (3x), last: 9/10 at CHC |
| Most Consecutive Scoreless IP  | 19.0, 4/18-4/20            |
| Most Home Runs Allowed         | 4, 9/21 at SD              |
| Most Strikeouts, 9 innings     | 16, 9/26 at COL            |
| Most Strikeouts, Extra-Innings | 17, 5/14 at PIT            |
| Most Walks, 9-Innings          | 8, 8/3 at ARI              |
| Most Walks, Extra-Innings      | 9, 4/1 at SEA              |
| Fewest Walks                   | 0 (14x), last: 10/1 vs. SD |
| Most Pitchers Used, 9-Innings. | 9, 9/5 vs. LAD             |
| Most Pitchers Used, Extra-Inn. |                            |
|                                |                            |

# **Team Miscellaneous**

| ongest Game Time, Nine-Innings 4:06, 9/15 at SD          |
|--|
| ongest Game Time, Extra-Innings 4:51, 6/23 at LAA        |
| Shortest Game Time, Nine-Innings . 2:10, 6/12 at WAS (1) |
| ongest Game, Innings13, 6/23 at LAA                      |
| ongest Winning Streak                                    |
| ongest Losing Streak 4 (2x), last: 8/29-9/1              |
| argest Paid Attendance, Home41,155, 9/5 vs. LAD          |
| Smallest Paid Attendance, Home3,662, 4/12 vs. CIN        |
|  |

338 SFGIANTS.COM

# **Home Run Chart**

**Grand Slams (6):** Belt, 5/4 at COL (1), Duggar, 5/20 at CIN, Tauchman, 6/8 at TEX, Yastrzemski, 6/15 vs. ARI, Estrada, 7/2 at ARI, Dickerson, 8/2 at ARI

Multi-HR Games (10): Posey, April 20 at PHI; Crawford, June 8 at TEX; Flores, June 20 vs. PHI; Yastrzemski, July 16 at STL; Wade Jr., July 25 vs. PIT; Belt, August 7 at MIL; Bryant, August 16 vs. NYM; Belt, Aug.24 at NYM; Estrada,

Sept. 6 at COL; Belt, Sept. 25 at COL

I

Back-to-Back HRs (9): Belt/Posey, May 4 at COL (G1); Slater/Vosler, May 26 at ARI; Vosler/Wade Jr, June 4 vs. CHC; Vosler/Tromp, June 9 at TEX; Yastrzemski/Flores, June 20 vs. PHI; Posey/Flores, July 19 at LAD; Belt/Bryant, Aug.16 vs. NYM; Belt/Ruf, Aug. 21 at OAK; Wade Jr/Belt, Aug. 24 at NYM

Leadoff HRs (7): Wade Jr., June 6 vs. CHC, Wade Jr, July 25 vs. PIT; Slater, Sept. 2 vs. MIL; Ruf, Sept. 6 at COL; La Stella, September 13 vs. SD; La Stella, Sept. 21 at SD; La Stella, Sept. 24 at COL

Pinch Hit HRs (18): Dickerson, April 1 at SEA; Yastrzemski, April 5 at SD; Slater, April 17 at MIA; Flores, April 20 at PHI; Ruf, April 21 at PHI, Slater, May 26 at ARI; Vosler, June 4 vs. CHC; Flores, June 15 vs. ARI; Dickerson, July 5 vs. STL; Belt, Aug. 8 at MIL; Dickerson, Aug. 11 vs. ARI; Belt, Aug. 16 vs. NYM; Wade Jr, August 21 at OAK; Solano, August 22 at OAK; Estrada, Sept. 15 vs. SD, Solano, Sept. 17 vs. ATL; Slater, Sept. 23 at SD; Slater, October 2 vs. SD

Splash Hit HRs (8): Yastrzemski, April 24 vs. MIA; Crawford, April 27 vs. COL; Duggar, June 15 vs. ARI; Yastrzemski, June 15 vs. ARI; Belt, June 19 vs. PHI; Wade Jr., July 31 vs. HOU; Dickerson, Aug. 11 vs. ARI, Wade Jr., Sept. 17 vs. ATL

Pitcher HRs (1): Webb, October 3 vs. SD

# Walk-Off Wins (5)

| Date             | Notes                               |
|------------------|-------------------------------------|
| June 26 vs. OAK  | Curt Casali double in 10th          |
| Aug. 10 vs. ARI  | Kris Bryant single in 9th           |
| Sept. 3 vs. LAD  | Buster Posey reach on E in 11th     |
| Sept. 17 vs. ATL | Kevin Gausman Sacrifice Fly in 11th |
| Sept. 30 vs. ARI | LaMonte Wade Jr. single in 9th      |
|                  |                                     |

# Walk-Off Losses (10)

| <br>Date April 1at SEA April 17 at MIA April 21at PHI May 4 (G2) at COL May 14 at PIT May 15 at PIT June 9 at TEX July 20 at LAD Aug. 6 at MIL Sept. 23 at SD | Notes Jake Fraley bases loaded walk in 10th Jorge Alfaro two-run double in 10th Andrew Knapp single in 9th Blackmon three-run HR in 7th Polanco sac fly in 11th Stallings two-run HR in 9th Holt single in 11th Smith three-run HR in 9th Tellez single in 10th Caratini FC in 10th |
|---|---|
|   |   |

# Giants Ejections (2)

| Date | Player/Coach | Career# | Inn | Umpire        | Reason              |
|------|--------------|---------|-----|---------------|---------------------|
| 5/5  | Alex Wood    | 3       | 9th | Tony Randazzo | Arguing Check Swing |
| 7/9  | Jose Alvarez | 1       | 4th | David Rackley | Arguing Strike Zone |

# 2021 Record vs. Opponents

| onal Lead | que   | vs. American League   |  |   |  |   |  |
|-----------|---|---|--|---|--|---|--|
| Home `    | Road  | Total   | vs. Team   | Home  | Road   | Total   |  |
| 2-1       | 1-2   | 3-3   | vs. Houston Astros   | 2-1   | 0-0  | 2-1   |  |
| 9-0       | 8-2   | 17-2  | vs. Los Angeles Angels   | 1-1   | 2-0  | 3-1   |  |
| 3-1       | 3-0   | 6-1   | vs. Oakland Athletics  | 2-1   | 2-1  | 4-2   |  |
| 2-1       | 4-0   | 6-1   | vs. Seattle Mariners   | 0-0   | 1-2  | 1-2   |  |
| 8-2       | 7-2   | 15-4  | vs. Texas Rangers  | 2-0   | 1-1  | 3-1   |  |
| 4-5       | 6-4   | 10-9  | Totals   | 7-3   | 6-4  | 13-7  |  |
| 3-1       | 1-2   | 4-3   |  |   |  |   |  |
| 1-3       | 2-1   | 3-4   |  |   |  |   |  |
| 2-1       | 3-0   | 5-1   |  |   |  |   |  |
| 2-1       | 2-1   | 4-2   |  |   |  |   |  |
| 1-2       | 2-2   | 3-4   |  |   |  |   |  |
| 1-2       | 1-2   | 2-4   |  |   |  |   |  |
| 6-4       | 5-4   | 11-8  |  |   |  |   |  |
| 3-0       | 2-2   | 5-2   |  |   |  |   |  |
| 47-24     | 47-24   | 94-48   |  |   |  |   |  |
|           | Home  2-1  9-0  3-1  2-1  8-2  4-5  3-1  1-3  2-1  2-1  1-2  6-4  3-0 | 2-1 1-2<br>9-0 8-2<br>3-1 3-0<br>2-1 4-0<br>8-2 7-2<br>4-5 6-4<br>3-1 1-2<br>1-3 2-1<br>2-1 3-0<br>2-1 2-1<br>1-2 2-2<br>1-2 1-2 1-2<br>1-2 1-2 1-2<br>6-4<br>3-0 2-2 | Home         Road         Total           2-1         1-2         3-3           9-0         8-2         17-2           3-1         3-0         6-1           2-1         4-0         6-1           8-2         7-2         15-4           4-5         6-4         10-9           3-1         1-2         4-3           1-3         2-1         3-4           2-1         3-0         5-1           2-1         2-1         4-2           1-2         2-2         3-4           1-2         2-2         3-4           1-2         2-2         3-4           1-2         1-2         2-2           3-0         2-2         5-2 | Home         Road         Total         vs. Team           2-1         1-2         3-3         vs. Houston Astros           9-0         8-2         17-2         vs. Los Angeles Angels           3-1         3-0         6-1         vs. Oakland Athletics           2-1         4-0         6-1         vs. Seattle Mariners           8-2         7-2         15-4         vs. Texas Rangers           4-5         6-4         10-9         Totals           3-1         1-2         4-3           1-3         2-1         3-4           2-1         3-0         5-1           2-1         2-1         4-2           1-2         2-2         3-4           1-2         2-2         3-4           1-2         2-2         3-4           1-2         2-2         3-4           1-2         2-2         3-4           1-2         2-2         3-4           1-2         2-2         3-4           1-2         2-2         3-4           3-0         2-2         5-2 | Home         Road         Total         vs. Team         Home           2-1         1-2         3-3         vs. Houston Astros         2-1           9-0         8-2         17-2         vs. Los Angeles Angels         1-1           3-1         3-0         6-1         vs. Oakland Athletics         2-1           2-1         4-0         6-1         vs. Seattle Mariners         0-0           8-2         7-2         15-4         vs. Texas Rangers         2-0           4-5         6-4         10-9         Totals         7-3           3-1         1-2         4-3         7-3           1-3         2-1         3-4         7-3           2-1         3-0         5-1         7-3           2-1         2-1         4-2         7-2           1-2         1-2         2-4         7-3           4-5         4-2         7-3         7-3           3-1         2-1         2-1         4-2           2-1         2-1         4-2         7-3           2-1         2-2         2-4         7-3           3-4         3-4         3-4         3-4           2-1         2-1 </td <td>Home         Road         Total         vs. Team         Home         Road           2-1         1-2         3-3         vs. Houston Astros         2-1         0-0           9-0         8-2         17-2         vs. Los Angeles Angels         1-1         2-0           3-1         3-0         6-1         vs. Oakland Athletics         2-1         2-1           2-1         4-0         6-1         vs. Seattle Mariners         0-0         1-2           8-2         7-2         15-4         vs. Texas Rangers         2-0         1-1           4-5         6-4         10-9         Totals         7-3         6-4           3-1         1-2         4-3         1-1         2-0         1-1           3-1         3-2         4-3         1-2         4-3         1-2         1-2           2-1         3-0         5-1         2-1         2-1         4-2         1-2</td> | Home         Road         Total         vs. Team         Home         Road           2-1         1-2         3-3         vs. Houston Astros         2-1         0-0           9-0         8-2         17-2         vs. Los Angeles Angels         1-1         2-0           3-1         3-0         6-1         vs. Oakland Athletics         2-1         2-1           2-1         4-0         6-1         vs. Seattle Mariners         0-0         1-2           8-2         7-2         15-4         vs. Texas Rangers         2-0         1-1           4-5         6-4         10-9         Totals         7-3         6-4           3-1         1-2         4-3         1-1         2-0         1-1           3-1         3-2         4-3         1-2         4-3         1-2         1-2           2-1         3-0         5-1         2-1         2-1         4-2         1-2 |  |

# Giants Scoring by Innings

|           | 1   | 2  | 3  | 4  | 5   | 6  | 7   | 8  | 9  | Extra | Tot |
|-----------|-----|----|----|----|-----|----|-----|----|----|-------|-----|
| Giants    | 116 | 87 | 76 | 71 | 103 | 75 | 104 | 82 | 57 | 33    | 804 |
| Opponents | 78  | 55 | 65 | 63 | 47  | 63 | 78  | 63 | 56 | 26    | 594 |

Giants Most Runs (Inning): 10, 1st, 5/4 at COL Opponents Most Runs (Inning): 7, 3rd, 5/23 vs. LAD

# 2021 Miscellaneous Season Info

# **Record Breakdown**

| Overall               | 107-55 |
|-----------------------|--------|
| Home                  | 54-27  |
| Road                  | 53-28  |
| Day                   |        |
| Night                 |        |
| Current Streak        | W1     |
| Last 5 Games          |        |
| Last 10 Games         |        |
| April                 |        |
| May                   |        |
| June                  |        |
| July                  |        |
| August                |        |
| September             |        |
| October               |        |
| Vs. LHSP              |        |
| Vs. RHSP              |        |
| Series Opener         |        |
| Series Opener at Home |        |
| Series Opener on Road |        |
| By Series             |        |
| By Home Series        |        |
| By Road Series        |        |
| Rubber Games          |        |
| Sweeps/Were Swept     |        |
| Scored First          | 78-15  |
|                       |        |

| Opponent Scored First | 29-40 |
|-----------------------|-------|
| 1-run games           | 31-17 |
| 1 or 2 run games      | 51-30 |
| Comeback Wins         | 43-21 |
| Last AB Wins          | 21-15 |
| Walkoff Wins          | 5-10  |
| Extra Innings         | 10-9  |
| Led After 6           | 76-9  |
| Led After 7           | 81-6  |
| Led After 8           |       |
| Tied After 6          |       |
| Tied After 7          |       |
| Tied After 8          |       |
| Behind After 6        |       |
| Behind After 7        |       |
| Behind After 8        |       |
| Division Games        |       |
| Vs. Other Divisions   |       |
| Vs. A.L. Teams        |       |
| Vs. N.L. Teams        |       |
| Vs. A.L. West         |       |
| Vs. N.L. East         |       |
| Vs. N.L. Central      |       |
| Vs. N.L. West         |       |
| Hit 0 HR              |       |
| HEAT . HD             |       |

SFGIANTS.COM

| Hit 2+ HR                   | .52-17 |
|-----------------------------|--------|
| Scored 3 or Fewer Runs      | .22-38 |
| Scored 4 or More Runs       | .85-17 |
| Scored 5 or More Runs       | .76-15 |
| Allowed 3 or Fewer Runs     | .70-15 |
| Allowed 4 or More Runs      |        |
| Allowed 5 or More Runs      |        |
| More Hits than Opponent     |        |
| Fewer Hits than Opponent    |        |
| Committed No Errors         |        |
| Committed 1 or More Errors  |        |
| Before All-star Game        |        |
| After All-star Game         |        |
| Starter Goes at least 5 inn |        |
| Starter Goes at least 6 inn |        |
| Starter Goes at least 7 inn |        |
| Fewer Hits than Opponent    |        |
| Committed No Errors         |        |
| Committed 1 or More Errors  |        |
| Before All-star Game        |        |
| After All-star Game         |        |
| Starter Goes at least 5 inn |        |
| Starter Goes at least 6 inn |        |
| Starter Goes at least 7 inn | 73-4   |

| 202      | 21 Da        | ay-b   | y-Day            |        |                 |   |                |            |              |                 |
|----------|--------------|--------|------------------|--------|-----------------|---|----------------|------------|--------------|-----------------|
| GM       | Date         | D/N    | OPP              | W/L    | SCORE           | W-L-SV                                      | RECORD         | POS        | GB/GA        | ATT             |
| 1        | 4/1          | N      | at SEA           | L      | 7-8(10)         | Misiewicz-Alvarez                           | 0-1            | T3rd       | -1.0         | 8,174*          |
| 2        | 4/2          | N      | at SEA           | W      | 6-3             | Peralta-Steckenrider-McGee                  | 1 - 1          | T2nd       | -1.0         | 8,392*          |
| 3        | 4/3          | N      | at SEA           | L      | 0-4             | Flexen-Webb-Montero                         | 1-2            | T3rd       | -2.0         | 8,651*          |
|          | 4/4          |        | Off Day          |        |                 |   |                | T2nd       | -1.5         |                 |
| 4        | 4/5          | Ν      | at SD            | W      | 3-2             | Baragar-Stammen-McGee                       | 2-2            | 3rd        | -1.5         | 10,350*         |
| 5        | 4/6          | N      | at SD            | L      | 1-3             | Kela-Wisler-Melancon                        | 2-3            | T3rd       | -2.5         | 10,350*         |
| 6        | 4/7          | D      | at SD            | W      | 3-2(10)         | McGee-Hill-Peralta                          | 3-3            | 3rd        | -1.5         | 10,350*         |
|          | 4/8          |        | Off Day          |        |                 |   |                | 3rd        | -1.5         |                 |
| 7        | 4/9          | D      | COL              | W      | 3-1             | Cueto-Gomber-McGee                          | 4-3            | 3rd        | -1.5         | 7,390           |
| 8        | 4/10         | D      | COL              | W      | 4-3             | Baragar-Bowden-McGee                        | 5-3            | 3rd        | -1.5         | 6,176           |
| 9        | 4/11         | D      | COL              | W      | 4-0             | DeSclafani-Marquez                          | 6-3            | 3rd        | -1.5         | 6,560           |
| 10       | 4/12         | N      | CIN              | L      | 0-3             | Miley-Sanchez-Sims                          | 6-4            | 3rd        | -2.0         | 3,662           |
| 11       | 4/13         | N      | CIN              | W      | 7-6             | Peralta-Perez-McGee                         | 7-4            | 3rd        | -2.0         | 3,673           |
| 12       | 4/14         | D      | CIN              | W      | 3-0             | Cueto-Mahle-McGee                           | 8-4            | 2nd        | -2.0         | 6,409           |
| 10       | 4/15         | N      | Off Day          |        | 1 /             | December 1                                  | 0.5            | 2nd        | -2.5         | F 70/           |
| 13       | 4/16         | N      | at MIA           | L      | 1-4             | Bass-Wisler-García                          | 8-5            | 2nd        | -3.5         | 5,734           |
| 14<br>15 | 4/17         | N<br>D | at MIA           | L<br>W | 6-7 (10)<br>1-0 | Y. García-J. García                         | 8-6<br>9-6     | 2nd        | -4.5<br>-3.5 | 6,014           |
| 16       | 4/18<br>4/19 | N      | at MIA<br>at PHI | W      | 2-0             | Wood-López-Rogers                           | 10-6           | 2nd<br>2nd | -3.0         | 6,129           |
| 17       | 4/17         | N      | at PHI           | W      | 10-7            | Gausman-Anderson-Peralta<br>Alvarez-Brogdon | 11-6           | 2nd        | -2.5         | 9,510<br>10,584 |
| 18       | 4/21         | D      | at PHI           | L      | 5-6             | Neris-Peralta                               | 11-7           | 2nd        | -3.0         | 9,537           |
| 19       | 4/22         | N      | MIA              | W      | 3-0             | Sanchez-Castano-McGee                       | 12-7           | 2nd        | -2.0         | 4,580           |
| 20       | 4/23         | N      | MIA              | W      | 5-3             | Wood-Alcantara                              | 13-7           | 2nd        | -1.0         | 6,657           |
| 21       | 4/24         | N      | MIA              | L      | 2-5             | Floro-Santos                                | 13-8           | 2nd        | -2.0         | 8,282           |
| 22       | 4/25         | D      | MIA              | W      | 4-3             | Webb-Campbell-Rogers                        | 14-8           | 2nd        | -1.0         | 7,572           |
| 23       | 4/26         | N      | COL              | W      | 12-0            | DeSCLAFANI-Gomber                           | 15-8           | T1st       | +2.5         | 4,129           |
| 24       | 4/27         | N      | COL              | L      | 5-7(10)         | Bard-Santos-Estevez                         | 15-9           | T1st       | +2.5         | 5,595           |
| 25       | 4/28         | N      | COL              | W      | 7-3             | Wood-Marquez                                | 16-9           | T1st       | +2.5         | 6,163           |
|          | 4/29         |        | Off Day          |        |                 | ·   |                | 1st        | +0.5         |                 |
| 26       | 4/30         | N      | at SD            | L      | 2-3             | Darvish-Webb-Melancon                       | 16-10          | 1st        | +0.5         | 15,250          |
| 27       | 5/1          | N      | at SD            | L      | 2-6             | Snell-DeSclafani                            | 16-11          | 1st        | +0.5         | 15,250          |
| 28       | 5/2          | D      | at SD            | W      | 7 - 1           | Gausman-Musgrove                            | 17-11          | 1st        | +0.5         | 15,250          |
|          | 5/3          | N      | at COL           |        |                 | Postponed due to weather                    |                | 1st        | +0.5         |                 |
| 29       | 5/4          | D      | at COL           | W      | 12-4 (7)        | Wisler-Marquez                              | 18-11          | 1st        | +1.5         |                 |
| 30       | 5/4          | N      | at COL           | L      | 6-8 (7)         | Bowden-Doval                                | 18-12          | 1st        | +1.5         | 10,213          |
| 31       | 5/5          | D      | at COL           | L      | 5-6             | Gray-Webb-Bard                              | 18-13          | 1st        | +0.5         | 9,521           |
|          | 5/6          |        | Off Day          |        |                 |   |                | 1st        | +0.5         |                 |
| 32       | 5/7          | N      | SD               | W      | 5-4             | Doval-Kela-McGee                            | 19-13          | 1st        | +1.5         | 9,219           |
| 33       | 5/8          | D<br>D | SD               | W      | 7-1             | Gausman-Musgrove                            | 20-13          | 1st        | +2.5         | 9,764           |
| 34<br>35 | 5/9<br>5/10  |        | SD<br>TEX        | L<br>W | 1-11<br>3-1     | Weathers-Cueto                              | 20-14          | 1st        | +1.5         | 10,008          |
| 36       | 5/10         | N<br>D | TEX              | W      | 3-1<br>4-2      | Wood-King-McGee<br>Webb-Lyles-McGee         | 21-14<br>22-14 | 1st<br>1st | +2.0<br>+2.0 | 7,450<br>7,268  |
| 30       | 5/12         | D      | Off Day          | VV     | 4 2             | Webb Lytes Mcoee                            | 22 14          | 1st        | +2.0         | 7,200           |
| 37       | 5/13         | N      | at PIT           | W      | 3-1             | DeSclafani-Crowe-Rogers                     | 23-14          | 1st        | +2.5         | 4,099           |
| 38       | 5/14         | N      | at PIT           | L      | 2-3 (11)        | Oviedo-Baragar                              | 23-15          | 1st        | +1.5         | 6,743           |
| 39       | 5/15         | N      | at PIT           | L      | 6-8             | Rodríguez-McGee                             | 23-16          | 1st        | +0.5         | 7,833           |
| 40       | 5/16         | D      | at PIT           | W      | 4-1             | Wood-Keller-Rogers                          | 24-16          | 1st        | +0.5         | 7,356           |
| 41       | 5/17         | N      | at CIN           | W      | 6-3             | Webb-Gray-Rogers                            | 25-16          | 1st        | +0.5         | 11,004          |
| 42       | 5/18         | N      | at CIN           | W      | 4-2             | DeSclafani-Castitllo-McGee                  | 26-16          | 1st        | +0.5         | 8,745           |
| 43       | 5/19         | N      | at CIN           | W      | 4-0             | Gausman-Miley                               | 27-16          | 1st        | +0.5         | 10,326          |
| 44       | 5/20         | D      | at CIN           | W      | 19-4            | Cueto-Mahle                                 | 28-16          | 1st        | +1.0         | 11,656          |
| 45       | 5/21         | N      | LAD              | L      | 1-2             | Bauer-Wood-Treinen                          | 28-17          | T1st       | +1.0         | 12,753          |
| 46       | 5/22         | D      | LAD              | L      | 3-6             | Buehler-Kazmir-Jansen                       | 28-18          | T2nd       | -1.0         | 13,660          |
| 47       | 5/23         | D      | LAD              | L      | 5-11            | Urias-DeSclafani                            | 28-19          | 3rd        | -2.0         | 13,346          |
|          | 5/24         |        | Off Day          |        |                 |   |                | 3rd        | -1.5         |                 |
| 48       | 5/25         | N      | at ARI           | W      | 8-0             | Gausman-Martin                              | 29-19          | 3rd        | -1.5         | 10,311          |
| 49       | 5/26         | N      | at ARI           | W      | 5-4             | Tropeano-Young-Rogers                       | 30-19          | T2nd       | -1.5         | 8,597           |
| 50       | 5/27         | N      | at LAD           | L      | 3-4             | Gonzalez-Wood-Jansen                        | 30-20          | 3rd        |              | 16,343*         |
| 51       | 5/28         | N      | at LAD           | W      | 8-5(10)         | Rogers-Jansen-J. Garcia                     | 31-20          | T2nd       |              | 17,873*         |
| 52       | 5/29         | N      | at LAD           | W      | 11-6            | Webb-Urias                                  | 32-20          | 2nd        |              | 19,907*         |
| 53       | 5/30         | D      | at LAD           | W      | 5-4             | Gausman-Kershaw-McGee                       | 33-20          | 2nd        |              | 18,155*         |
| 54       | 5/31         | D      | LAA              | W      | 6-1             | Cueto-Bundy                                 | 34-20          | 1st        | +0.5         | 13,144          |
| 55       | 6/1<br>6/2   | N      | LAA<br>Off Day   | L      | 1-8             | Heaney-Wood                                 | 34-21<br>34-21 | 1st<br>1st | +0.5         | 10,546          |
| 56       | 6/3          | N      | ,                | W      | 7-1             | DoSclafani-Davica                           |                |            | +1.0         | 10,737          |
| 56<br>57 | 6/4          | N<br>N | CHC<br>CHC       | W      | 7-1<br>8-5      | DeSclafani-Davies<br>Menez-Arrieta-Rogers   | 35-21<br>36-21 | 1st<br>1st | +1.0<br>+1.0 | 10,737          |
| 58       | 6/5          | N      | CHC              | W      | 4-3             | Gausman-Stewart-Rogers                      | 37-21          | 1st        | +2.0         | 12,792          |
| 59       | 6/6          | D      | CHC              | L      | 3-4             | Hendricks-Cueto-Kimbrel                     | 37-21          | 1st        | +2.0         | 14,089          |
| 57       | 6/7          | U      | Off Day          | L      | 5 4             | Hendricks Caeta Killibret                   | 31 22          | 1st        | +1.5         | 14,007          |
| 60       | 6/8          | N      | at TEX           | W      | 9-4             | Alvarez-Rodriguez                           | 38-22          | 1st        | +2.5         | 24,938          |
| 61       | 6/9          | D      | at TEX           | L      | 3-4(11)         | Martin-McGee                                | 38-23          | 1st        | +2.0         | 25,803          |
|          | 6/10         | N      | at WAS           | _      |                 | Rained Out - Rescheduled 6/12               |                | 1st        | +1.5         | ,               |
|          |              |        |                  |        |                 |   |                |            |              |                 |
|          |              |        |                  |        | CEC             | HANTS COM                                   |                |            |              | 2/1             |

| GM         | Date         | D/N    | OPP                    | W/L      | SCORE      | W-L-SV                                     | RECORD         | POS        | GB/GA ATT                  |
|------------|--------------|--------|------------------------|----------|------------|--|----------------|------------|----------------------------|
| 62         | 6/11         | N      | at WAS                 | W        | 1-0        | DeSCLAFANI-Espino                          | 39-23          | 1st        | +1.5 18,029                |
| 63         | 6/12         | D      | at WAS                 | L        | 0-2 (7)    | Fedde-Gausman-Hand                         | 39-24          | 1st        | +1.0 16,425                |
| 64         | 6/12         | N      | at WAS                 | W        | 2-1(8)     | McGee-Finnegan-Baragar                     | 40-24          | 1st        | +2.0 24,066                |
| 65         | 6/13         | D      | at WAS                 | L        | 0-5        | Ross-Cueto                                 | 40-25          | 1st        | +1.0 21,569                |
| 66         | 6/14         | N      | ARI                    | W        | 5-2        | Wood-Peacock-McGee                         | 41-25          | 1st        | +1.0 9,906                 |
| 67         | 6/15         | N      | ARI                    | W        | 9-8        | Sherfy-Castellanos-Rogers                  | 42-25          | 1st        | +1.0 9,867                 |
| 68         | 6/16         | N      | ARI                    | W        | 13-7       | DeSclafani-Kelly                           | 43-25          | 1st        | +2.0 11,004                |
| 69         | 6/17         | D      | ARI                    | W        | 10-3       | Gausman-Gallen                             | 44-25          | 1st        | +2.5 13,144                |
| 70         | 6/18         | N      | PHI                    | W        | 5-3        | Cueto-Velasquez-McGee                      | 45-25          | 1st        | +2.5 16,170                |
| 71         | 6/19         | D<br>D | PHI                    | L<br>W   | 6-13       | Suárez-García                              | 45-26          | 1st        | +1.5 16,774                |
| 72         | 6/20<br>6/21 | D      | PHI<br>Off Day         | VV       | 11-2       | Long-Eflin                                 | 46-26          | 1st<br>1st | +1.5 18,265<br>+2.0        |
| 73         | 6/22         | N      | Off Day<br>at LAA      | W        | 5-0        | DeSclafani-Heaney                          | 47-26          | 1st        | +3.0 28,354                |
| 74         | 6/23         | D      | at LAA                 | W        | 9-3 (13)   | Leone-Claudio                              | 48-26          | 1st        | +4.0 20,620                |
| , -        | 6/24         |        | Off Day                |          | , 3 (13)   | Econe otadato                              | 40 20          | 1st        | +4.5                       |
| 75         | 6/25         | N      | OAK                    | W        | 2-0        | Cueto-Manaea-McGee                         | 49-26          | 1st        | +4.5 36,928                |
| 76         | 6/26         | N      | OAK                    | W        | 6-5 (10)   | McGee-Smith                                | 50-26          | 1st        | +4.5 33,168                |
| 77         | 6/27         | D      | OAK                    | L        | 2-6        | Irvin-Long                                 | 50-27          | 1st        | +3.5 35,920                |
| 78         | 6/28         | N      | at LAD                 | L        | 2-3        | Bauer-DeSclafani-Jansen                    | 50-28          | 1st        | +2.5 47,835                |
| 79         | 6/29         | N      | at LAD                 | L        | 1-3        | Buehler-Gausman-Jansen                     | 50-29          | 1st        | +1.5 52,342                |
|            | 6/30         |        | Off Day                |          |            |  |                | 1st        | +1.5                       |
| 80         | 7/1          | N      | at ARI                 | L        | 3-5        | Kelly-Cueto-Soria                          | 50-30          | 1st        | +0.5 9,172                 |
| 81         | 7/2          | N      | at ARI                 | W        | 11-4       | Wood-Gallen                                | 51-30          | 1st        | +0.5 12,262                |
| 82         | 7/3          | N      | at ARI                 | W        | 6-5        | Leone-Buchter-McGee                        | 52-30          | 1st        | +0.5 23,689                |
| 83         | 7/4          | N      | at ARI                 | W        | 5-2        | DeSclafani-Smith-Rogers                    | 53-30          | 1st        | +0.5 27,032                |
| 84         | 7/5          | D      | STL                    | L        | 3-5        | Kim-Gausman                                | 53-31          | 1st        | +0.5 32,644                |
| 85         | 7/6          | N      | STL                    | L        | 5-6        | Wainwright-Cueto-Miller                    | 53-32          | 1st        | +0.5 18,785                |
| 86         | 7/7<br>7/8   | N      | STL                    | W        | 5-2        | Wood-Oviedo-McGee                          | 54-32          | 1st        | +1.5 19,067                |
| 87         | 7/9          | N      | Off Day<br>WAS         | W        | 5-3        | García-Clay-McGee                          | 55-32          | 1st<br>1st | +1.0<br>+2.0 27,345        |
| 88         | 7/10         | D      | WAS                    | W        | 10-4       | DeSclafani-Lester                          | 56-32          | 1st        | +2.0 25,901                |
| 89         | 7/11         | D      | WAS                    | W        | 3-1        | Gausman-Fedde-McGee                        | 57-32          | 1st        | +2.0 26,639                |
| 0,         | ,,           |        | ,,,,,                  |          |            | D: 57-32 (BEST RECORD IN MLB)              | 0, 02          | 150        | 2.0 20,007                 |
|            | 7/12         |        | All-Star Bre           | eak      |            |  |                |            |                            |
|            | 7/13         |        | All-Star Ga            |          | r)         |  |                |            |                            |
|            | 7/14         |        | All-Star Bre           |          |            |  |                |            |                            |
| 90         | 7/15<br>7/16 | NI     | All-Star Bre<br>at STL | eak<br>W | 7-2        | Indiana Wainwainh                          | 58-32          | 1_1        | +2.0 33,743                |
| 91         | 7/10         | N<br>N | at STL                 | L        | 1-3        | Jackson-Wainwright<br>Kim-DeSclafani-Reyes | 58-33          | 1st<br>1st | +2.0 33,743<br>+1.0 40,489 |
| 92         | 7/17         | D      | at STL                 | L        | 1-2        | Cabrera-Brebbia-Reyes                      | 58-34          | 1st        | +1.0 29,425                |
| 93         | 7/19         | N      | at LAD                 | W        | 7-2        | García-Gonsolin                            | 59-34          | 1st        | +2.0 50,970*               |
| 94         | 7/20         | N      | at LAD                 | L        | 6-8        | Sherfy-Rogers                              | 59-35          | 1st        | +1.0 42,344                |
| 95         | 7/21         | N      | at LAD                 | W        | 4-2        | Alvarez-Jansen-Rogers                      | 60-35          | 1st        | +2.0 52,076*               |
| 96         | 7/22         | N      | at LAD                 | W        | 5-3        | Alvarez-Jansen-McGee                       | 61-35          | 1st        | +3.0 47,312                |
| 97         | 7/23         | N      | PIT                    | L        | 4-6        | Stratton-Leone-Rodriguez                   | 61-36          | 1st        | +3.0 26,579                |
| 98         | 7/24         | N      | PIT                    | L        | 2-10       | Crowe-Gausman                              | 61-37          | 1st        | +2.0 30,780                |
| 99         | 7/25         | D      | PIT                    | W        | 6-1        | Wood-Brubaker                              | 62-37          | 1st        | +2.0 30,303                |
|            | 7/26         |        | Off Day                |          |            |  |                | 1st        | +2.0                       |
| 100        | 7/27         | N      | LAD                    | W        | 2-1        | Rogers-Treinen-McGee                       | 63-37          | 1st        | +3.0 32,878                |
| 101        | 7/28         | N      | LAD                    | L        | 0-8        | Buehler-DeSclafani                         | 63-38          | 1st        | +2.0 33,728                |
| 102<br>103 | 7/29<br>7/30 | D<br>N | LAD<br>HOU             | W<br>L   | 5-0<br>6-9 | Cueto-Price<br>Valdez-Gausman              | 64-38<br>64-39 | 1st<br>1st | +3.0 35,136<br>+3.0 28,020 |
| 103        | 7/30         | D      | HOU                    | W        | 8-6        | Jackson-Taylor-McGee                       | 65-39          | 1st        | +3.0 27,324                |
| 105        | 8/1          | D      | HOU                    | W        | 5-3        | Webb-L. Garcia-McGee                       | 66-39          | 1st        | +3.0 27,324                |
| 106        | 8/2          | N      | at ARI                 | W        | 11-8(10)   | García-Aguilar                             | 67-39          | 1st        | +3.5 8,904                 |
| 107        | 8/3          | N      | at ARI                 | L        | 1-3        | Bumgarner-Cueto-Clippard                   | 67-40          | 1st        | +3.5 8,809                 |
| 108        | 8/4          | N      | at ARI                 | W        | 7-1        | Gausman-Gallen                             | 68-40          | 1st        | +3.5 8,091                 |
| 109        | 8/5          | D      | at ARI                 | W        | 5-4(10)    | Rogers-Gilbert-McGee                       | 69-40          | 1st        | +4.0 8,773                 |
| 110        | 8/6          | N      | at MIL                 | L        | 1-2(10)    | Suter-Garcia                               | 69-41          | 1st        | +4.0 33,250                |
| 111        | 8/7          | N      | at MIL                 | W        | 9-6(11)    | McGee-Romano                               | 70-41          | 1st        | +4.0 34,155                |
| 112        | 8/8          | D      | at MIL                 | W        | 5-4        | Watson-Boxberger-Littell                   | 71-41          | 1st        | +4.0 38,597                |
| 110        | 8/9          |        | Off Day                | 144      | 0.7        | Line II Berner                             | 70 /1          | 1 .        | . / 0 00 000               |
| 113        | 8/10         | N      | ARI                    | W        | 8-7        | Littell-Peacock                            | 72-41          | 1st        | +4.0 23,802                |
| 114        | 8/11         | N      | ARI                    | W        | 7-2<br>7-0 | Gausman-Kelly                              | 73-41          | 1st        | +4.0 20,037<br>+5.0 24,295 |
| 115<br>116 | 8/12<br>8/13 | N<br>N | COL                    | W        | 7-0<br>5-4 | Webb- Márquez<br>DeSclafani-Gomber-Littell | 74-41<br>75-41 | 1st<br>1st | +5.0 24,295<br>+5.0 36,126 |
| 117        | 8/14         | N      | COL                    | L        | 1-4        | Freeland-Leone-Bard                        | 75-41          | 1st        | +4.0 32,282                |
| 118        | 8/15         | D      | COL                    | W        | 5-2        | Wood-Gray-McGee                            | 76-42          | 1st        | +4.0 33,337                |
| 119        | 8/16         | N      | NYM                    | W        | 7-5        | Gausman-Castro-McGee                       | 77-42          | 1st        | +4.0 23,511                |
| 120        | 8/17         | N      | NYM                    | W        | 3-2        | Webb-Stroman-Leone                         | 78-42          | 1st        | +4.0 23,610                |
| 121        | 8/18         | D      | NYM                    | L        | 2-6 (12)   | Familia-Chatwood                           | 78-43          | 1st        | +3.0 25,360                |
|            | 8/19         |        | Off Day                |          |            |  |                | 1st        | +2.5                       |
|            |              |        |                        |          |            |  |                |            |                            |

| 2021 DAY-BY-DAY |                |        |                   |         |            |  |                |            |       |                    |
|-----------------|----------------|--------|-------------------|---------|------------|--|----------------|------------|-------|--------------------|
| GM              | Date           | D/N    | OPP               | W/L     | SCORE      | W-L-SV                                       | RECORD         | POS        | GB/GA | ATT                |
| 122             | 8/20           | N      | at OAK            | L       | 1-4        | Kaprielian-Wood-Trivino                      | 78-44          | 1st        | +1.5  | 40,133             |
| 123             | 8/21           | D      | at OAK            | W       | 6-5        | Rogers-Trivino-McGee                         | 79-44          | 1st        | +1.5  | 36,230             |
| 124             | 8/22           | D      | at OAK            | W       | 2-1        | Leone-Puk-McGee                              | 80-44          | 1st        | +2.5  | 30,345             |
|                 | 8/23           |        | Off Day           |         |            |  |                | 1st        | +2.5  |                    |
| 125             | 8/24           | N      | at NYM            | W       | 8-0        | Long-Megill                                  | 81-44          | 1st        | +2.5  | 28,558             |
| 126             | 8/25           | N      | at NYM            | W       | 3-2        | Watson-Walker-McGee                          | 82-44          | 1st        | +2.5  | 24,384             |
| 127             | 8/26           | N      | at NYM            | W       | 3-2        | García-Lugo-Rogers                           | 83-44          | 1st        | +2.5  | 25,000             |
| 128             | 8/27           | N      | at ATL            | L       | 5-6        | Minter-Watson-Smith                          | 83-45          | 1st        | +2.5  | 35,586             |
| 129             | 8/28           | N      | at ATL            | W       | 5-0        | Webb-Ynoa                                    | 84-45          | 1st        | +2.5  | 39,558             |
| 130             | 8/29<br>8/30   | D<br>N | at ATL<br>MIL     | L       | 0-9<br>1-3 | Anderson-DeSclafani<br>Burnes- Alvarez-Hader | 84-46<br>84-47 | 1st        | +2.5  | 28,820             |
| 131<br>132      | 8/30           | N<br>N | MIL               | L       | 2-6        | Woodruff-Cueto                               | 84-47          | 1st<br>1st | +0.5  | 23,154<br>20,897   |
| 133             | 9/1            | N      | MIL               | L       | 2-5        | Norris-Leone-Hader                           | 84-49          | 2nd        | -0.5  | 21.189             |
| 134             | 9/2            | D      | MIL               | W       | 5-1        | Rogers-Williams                              | 85-49          | T-1st      | -0.5  | 21,107             |
| 135             | 9/3            | N      | LAD               | W       | 3-2 (11)   | García-Phillips                              | 86-49          | 1 ist      | +1.0  | 39,338             |
| 136             | 9/4            | N      | LAD               | Ľ       | 1-6        | Urías-Jackson                                | 86-50          | T-1st      |       | 41,146*            |
| 137             | 9/5            | D      | LAD               | W       | 6-4        | Littell-Buehler                              | 87-50          | 1st        | +1.0  |                    |
| 138             | 9/6            | D      | at COL            | W       | 10-5       | Gausman-Freeland                             | 88-50          | 1st        | +1.0  | 27,967             |
| 139             | 9/7            | N      | at COL            | W       | 12-3       | Webb-González                                | 89-50          | 1st        | +1.0  | 24,387             |
| 140             | 9/8            | D      | at COL            | W       | 7-4        | Rogers-Estévez-McGee                         | 90-50          | 1st        | +2.0  | 20,358             |
|                 | 9/9            |        | Off Day           |         |            | 9  |                | 1st        | +2.5  |                    |
| 141             | 9/10           | D      | at CHC            | W       | 6-1        | Doval-Megill                                 | 91-50          | 1st        | +2.5  | 29,439             |
| 142             | 9/11           | D      | at CHC            | W       | 15-4       | Gausman-Davies                               | 92-50          | 1st        | +2.5  | 34,723             |
| 143             | 9/12           | D      | at CHC            | W       | 6-5        | Webb-Steele-McGee                            | 93-50          | 1st        | +2.5  | 32,021             |
| 144             | 9/13           | N      | SD                | W       | 9-1        | Littell-Darvish                              | 94-50          | 1st        | +2.5  | 21,078             |
| 145             | 9/14           | N      | SD                | W       | 6-1        | DeSclafani-Arrieta                           | 95-50          | 1st        | +2.5  | 23,192             |
| 146             | 9/15           | N      | SD                | L       | 6-9        | Musgrove-Leone                               | 95-51          | 1st        | +1.5  | 21,212             |
| 147             | 9/16           | D      | SD                | L       | 4-7        | Crismatt-Gausman                             | 95-52          | 1st        | +1.0  | 23,379             |
| 148             | 9/17           | N      | ATL               | W       | 6-5 (11)   | Doval-J. Webb                                | 96-52          | 1st        | +2.0  | 26,644             |
| 149             | 9/18           | N      | ATL               | W       | 2-0        | Littell-Morton-Leone                         | 97-52          | 1st        | +2.0  | 32,058             |
| 150             | 9/19<br>9/20   | D      | ATL               | L       | 0-3        | Fried-DeSclafani-W. Smith                    | 97-53          | 1st        | +1.0  | 32,210             |
| 151             | 9/20           | N      | Off Day<br>at SD  | W       | 6-5        | Watson-Melancon-Rogers                       | 98-53          | 1st<br>1st | +1.0  | 36,439             |
| 152             | 9/22           | N      | at SD             | W       | 8-6        | Doval-Velasquez                              | 99-53          | 1st        | +2.0  | 38,189             |
| 153             | 9/23           | D      | at SD             | L       | 6-7(10)    | Detwiler-Leone                               | 99-54          | 1st        | +1.0  | 31,049             |
| 154             | 9/24           | N      | at COL            | W       | 7-2        | Castro-Goudeau                               | 100-54         | 1st        | +1.0  | 41,613             |
| 155             | 9/25           | N      | at COL            | W       | 7-2        | Watson-Gray                                  | 101-54         | 1st        | +2.0  | 45,063             |
| 156             | 9/26           | D      | at COL            | W       | 6-2        | Doval-Bard                                   | 102-54         | 1st        | +2.0  | 31,043             |
|                 | 9/27           |        | Off Day           |         |            |  |                | 1st        | +2.0  |                    |
| 157             | 9/28           | N      | ARI               | W       | 6-4        | Alvarez-Poppen-Doval                         | 103-54         | 1st        | +2.0  | 28,122             |
| 158             | 9/29           | N      | ARI               | W       | 1-0        | Leone-Ramirez-Doval                          | 104-54         | 1st        | +2.0  | 23,110             |
| 159             | 9/30           | N      | ARI               | W       | 5-4        | Rogers-Mantiply                              | 105-54         | 1st        | +2.0  | 27,503             |
| 160             | 10/1           | N      | SD                | W       | 3-0        | DeSclafani-Avila-Doval                       | 106-54         | 1st        | +2.0  | 33,975             |
| 161             | 10/2           | D      | SD                | L       | 2-3 (10)   | Hill-Castro-Melancon                         | 106-55         | 1st        |       | 40,760*            |
| 162             | 10/3           | D      | SD                | W       | 11-4       | Webb-Knehr                                   | 107-55         | 1st        | +1.0  | 36,901             |
|                 |                |        |                   | FINAL 2 |            | : 107-55 (BEST RECORD IN MLB)                |                |            |       |                    |
|                 |                |        |                   |         |            | /s. Los Angeles-NL                           |                |            |       |                    |
| 1               | 10/8           | N      | LAD               | W       | 4-0        | Webb-Buehler                                 | 1-0            |            |       | 41,934*            |
| 2               | 10/9           | N      | LAD               | L       | 2-9        | Urías-Gausman                                | 1-1            |            |       | 42,275*            |
| 2               | 10/10          | N.     | Off Day           | 147     | 1.0        | Danner Cahana and Daniel                     | 2 1            |            |       | F2 200+            |
| 3<br>4          | 10/11          | N<br>N | at LAD            | W<br>L  | 1-0<br>2-7 | Rogers-Scherzer-Doval<br>Kelly-DeSclafani    | 2-1<br>2-2     |            |       | 53,299*<br>52,935* |
| 4               | 10/12<br>10/13 | IN     | at LAD<br>Off Day | L       | 2-1        | netty-DeSclarani                             | Z-Z            |            |       | 52,735^            |
| 5               | 10/13          | Ν      | LAD               | L       | 1-2        | Jansen-Doval-Scherzer                        | 2-3            |            |       | 42,275*            |

# **JANUARY TRANSACTIONS**

| DATE    | TRANSACTION   |
|---------|---|
| Jan. 4  | LHP Andrew Suarez releasedC Curt Casali signed to a Major League contract   |
| Jan. 9  | RHP Carson Ragsdale acquired from Philadelphia in exchange for RHP Sam Coonrod.   |
| Jan. 14 | LHP Alex Wood signed to a one-year Major League contract  |
| Jan. 15 | IF/OF Arismendy Alcántara and RHP Jay Jackson signed to minor league contracts with an invite to Major League Spring Training   |
| Jan. 20 | LHP Luis González signed to a minor league contract   |
|         | FEBRUARY TRANSACTIONS   |
| DATE    | TRANSACTION   |
| Feb. 4  | IF Tommy La Stella signed to a three-year Major League contractOF Luis Alexander Basabe   |
|         | designated for assignment <b>IF/OF LaMonte Wade Jr.</b> acquired from Minnesota in exchange for <b>RHP</b>  |
|         | Shaun Anderson.   |
| Feb. 6  | RHP Zack Littell and RHP Jimmie Sherfy signed to a minor league contract with an invite to Major  |
|         | League Spring Training  |
| Feb. 11 | OF Luis Alexander Basabe outrighted to Triple-A Sacramento  |
| Feb. 12 | The Giants invited C Patrick Bailey, RHP Tristan Beck, OF Hunter Bishop, RHP Tyler Cyr, RHP   |
|         | Matt Frisbee, C Ricardo Genovés, RHP Sean Hjelle, IF Marco Luciano, OF Joe McCarthy, OF Heliot  |
|         | Ramos, RHP Kai-Wei Teng, IF Will Wilson and IF Logan Wyatt to Major League Spring Training as   |
|         | non-roster invitees   |
| Feb. 16 | RHP Nick Tropeano signed to a minor league contract with an invite to Major League Spring Training  |
| Feb. 17 | <b>LHP Jake McGee</b> signed to a two-year Major League contract with a third-year club option  |
| Feb. 21 | RHP Aaron Sanchez signed to a one-year Major League contractRHP Trevor Gott designated for  |
|         | assignment <b>RHP Shun Yamaguchi</b> signed to a minor league contract with an invite to Major League   |
| Fab 2/  | Spring Training   |
| Feb.26  | RHP Jordan Humphreys claimed off waivers from ClevelandRHP Tyler Beede placed on the 60-day injured list (recovering from Tommy John surgery)RHP Trevor Gott cleared waivers and was outrighted to Triple-A SacramentoGott remains in camp as a non-roster inviteeLHP Scott |
|         | <b>Kazmir</b> signed to a minor league contract with an invite to Major League Spring Training  |

# **MARCH TRANSACTIONS**

| DATE     | TRANSACTION  |
|----------|--|
| March 1  | IF Justin Bour signed to a minor league contract   |
| March 6  | LHP Jose Alvarez signed to a one-year Major League contract with a club option for 2022RHP Jordan Humphreys claimed off waivers by San Diego                                     |
| March 15 | C Joey Bart, OF Alexander Canario, RHP Kervin Castro, OF Jaylin Davis, RHP Camilo Doval, LHP Conner Menez, RHP Gregory Santos and C Chadwick Tromp optioned to minor league camp |
| March 18 | RHP Ashton Goudeau claimed off waivers from BaltimoreRHP Dedniel Núñez placed on the 60-day injured list with a right elbow sprain   |
| March 19 | <b>LHP Phil Pfeifer</b> signed to a minor league contract with an invite to Major League Spring Training   |
| March 20 | OF Steven Duggar optioned to minor league campLHP Anthony Banda, IF Jason Krizan, LHP Sammy Long and OF Heliot Ramos reassigned to minor league camp                             |
| March 24 | LHPSam Selman and IF/OF Jason Vosler optioned to minor league campRHP Silvino Bracho, RHP Rico Garcia, OF Joe McCarthy and LHP Phil Pfeifer reassigned to minor league camp      |
| March 26 | RHP Yunior Marte and RHP Jimmie Sherfy reassigned to minor league camp   |
| March 28 | IF/OF LaMonte Wade Jr. optioned to Triple-A SacramentoLHP Scott Kazmir and RHP Shun Yamaguchi reassigned to minor league camp  |
| March 30 | RHP Trevor Gott, RHP Dominic Leone, RHP Zack Littell and RHP Nick Tropeano reassigned to minor league camp   |

# **APRIL TRANSACTIONS**

| DATE     | TRANSACTION   |
|----------|---|
| April 1  | LHP Alex Wood placed on the 10-day injured list (retro to March 29) with a lower back strain                      |
| April 5  | OF Skye Bolt claimed off waivers from OaklandRHP Ashton Goudeau designated for assignment                         |
| April 11 | IF/OF Thairo Estrada acquired from New York-AL in exchange for cash considerations and was optioned               |
|          | to the Alternate Training Site <b>OF Jaylin Davis</b> was recalled from the Alternate Training Site and placed on |
|          | the 60-day injured list with left knee patella tendinitis RHP Reyes Moronta placed on the 10-day injured          |
|          | list with a right flexor strain IF/OF LaMonte Wade Jr. recalled from the Alternate Training Site                  |
| April 14 | IF/OF LaMonte Wade Jr. placed on the 10-day injured list with a left oblique strain OF Steven Duggar              |
|          | recalled from the Alternate Training Site   |
| April 16 | RHP Johnny Cueto placed on the 10-day injured list (retro to April 15) with a Grade 1 lat strain                  |
|          | RHPCamilo Doval recalled from the Alternate Training Site   |
| April 18 | LHP Alex Wood reinstated from the 10-day injured listC Chadwick Tromp recalled from the Alternate                 |
|          | Training Site <b>LHP Jake McGee</b> and <b>RHP Logan Webb</b> placed on the injured list.                         |
| April 19 | LHP Sam Selman recalled from the Alternate Training SiteRHP Trevor Gott selected to the Major League              |
|          | roster <b>OF Steven Duggar</b> and <b>C Chadwick Tromp</b> optioned to the Alternate Training Site                |
|          | . 1   |

344 SFGIANTS.COM

# **APRIL TRANSACTIONS (CONTINUED)**

2021 TRANSACTIONS

| April 20<br>April 22<br>April 24<br>April 27<br>April 28<br>April 30 | LHP Jake McGee and RHP Logan Webb reinstated from the injured listLHP Sam Selman optioned to the Alternate Training SiteRHP Trevor Gott designated for assignment IF Donovan Solano placed on the 10-day injured list with a right calf strainRHP Gregory Santos recalled from the Alternate Training Site  IF/OF Jason Vosler recalled from the Alternate Training SiteLHP Jarlín García placed on the 10-day injured list with a left groin strain  OF Mike Tauchman acquired from New York-AL in exchange for LHP Wandy Peralta and a PTBNL  OF Mike Tauchman added to the 26-man rosterRHP Gregory Santos optioned to the Alternate Training SiteOF Mike Yastrzemski placed on the 10-day injured list (retro to April 26) with a left oblique strain |
|--|---|
| April 24<br>April 27<br>April 28                                     | from the Alternate Training Site  IF/OF Jason Voster recalled from the Alternate Training SiteLHP Jarlín García placed on the 10-day injured list with a left groin strain  OF Mike Tauchman acquired from New York-AL in exchange for LHP Wandy Peralta and a PTBNL  OF Mike Tauchman added to the 26-man rosterRHP Gregory Santos optioned to the Alternate Training SiteOF Mike Yastrzemski placed on the 10-day injured list (retro to April 26) with a left oblique strain   |
| April 27<br>April 28   | IF/OF Jason Vosler recalled from the Alternate Training SiteLHP Jarlín García placed on the 10-day injured list with a left groin strain  OF Mike Tauchman acquired from New York-AL in exchange for LHP Wandy Peralta and a PTBNL  OF Mike Tauchman added to the 26-man rosterRHP Gregory Santos optioned to the Alternate Training SiteOF Mike Yastrzemski placed on the 10-day injured list (retro to April 26) with a left oblique strain   |
| April 28   | OF Mike Tauchman acquired from New York-AL in exchange for LHP Wandy Peralta and a PTBNL OF Mike Tauchman added to the 26-man rosterRHP Gregory Santos optioned to the Alternate Training SiteOF Mike Yastrzemski placed on the 10-day injured list (retro to April 26) with a left oblique strain  |
| April 30   |   |
|  | LHP Sam Selman recalled from the Alternate Training Site OF Steven Duggar recalled from the Alternate Training SiteRHP Zack Littell selected to the Major League rosterIF/OF Jason Vosler optioned to the Alternate Training SiteOF Skye Bolt designated for assignment   |
|  | MAY TRANSACTIONS  |
| DATE   | TRANSACTION   |
| May 4  | IF Tommy La Stella placed on the 10-day injured list (retro to May 3) with a left hamstring strainIF/OF<br>Jason Vosler recalled from the Alternate Training SiteLHP Conner Menez appointed as the 27th man<br>for both game's of today's doubleheaderRHP Kevin Gausman placed on the injured listC Joey Bart   |
|  | recalled from the Alternate Training Site   |
| May 5  | C Joey Bart optioned to Triple-A Sacramento postgame  |
| May 7  | <b>LHP Jarlín García</b> and <b>OF Mike Yastrzemski</b> reinstated from the injured list <b>OF Alex Dickerson</b> placed on the 10-day injured list (retro to May 6) with a right shoulder impingement  |
| 4ay8   | RHP Kevin Gausman reinstated from the injured listRHP Aaron Sanchez placed on the 10-day injured list (retro to May 5) with right bicep tightness   |
| 1ay 9  | RHP Johnny Cueto reinstated from the 10-day injured listIF/OF Jason Vosler optioned to Triple-A Sacramento  |
| /lay 13  | LHP Jose Alvarez placed on the 10-day injured list (retro to May 10) with a right ankle sprainIF/OF LaMonte Wade Jr. returned from his rehab assignment and reinstated from the 10-day injured list   |
| 1ay 17   | OF Braden Bishop claimed off waivers from Seattle and optioned to Triple-A SacramentoRHP Reyes Moronta transferred to the 60-day injured list   |
| 1ay 18   | RHP Trevor Hildenberger claimed off waivers from New York-AL and optioned to Triple-A Sacramento  IF Tommy La Stella transferred to the 60-day injured list   |
| 1ay 19   | <b>IF Donovan Solano</b> returned from his rehabilitation assignment and reinstated from the 10-day injured list <b>IF Wilmer Flores</b> placed on the 10-day injured list with a right hamstring strain  |
| 1ay 20   | <b>LHP Jose Alvarez</b> reinstated from the 10-day injured list <b>RHP Logan Webb</b> placed on the 10-day injured list (retro to May 18) with a right shoulder strain  |
| 1ay 21   | RHP Nick Tropeano selected from Triple-A SacramentoRHP Camilo Doval optioned to Triple-A SacramentoRHP Trevor Hildenberger designated for assignment  |
| 1ay 22   | LHP Scott Kazmir selected from Triple-A SacramentoLHP Sam Selman optioned to Triple-A SacramentoOF Braden Bishop designated for assignment  |
| 1ay 23   | <b>LHP Sam Selman</b> recalled from Triple-A Sacramento <b>RHP Matt Wisler</b> placed on the Bereavement List   |
| 1ау 26   | OF Braden Bishop and RHP Trevor Hildenberger cleared waivers and were outrighted to Triple-A SacramentoIF Brandon Belt placed on the 10-day injured list a left oblique strainIF/OF Jason Vosler  |
| May 27   | recalled from Triple-A Sacramento  IF/OF Darin Ruf placed on the 10-day injured list with a right hamstring strainIF/OF LaMonte Wade Jr   |
| .a, 27   | recalled from Triple-A SacramentoRHP Matt Wisler reinstated from the Bereavement ListLHP Sam<br>Selman optioned to Triple-A Sacramento  |
| 1ay 29   | RHP Logan Webb and IF Wilmer Flores reinstated from the 10-day injured listRHP Nick Tropeano and IF/OF Jason Vosler optioned to Triple-A Sacramento   |
| ∕lay30   | <b>LHP Caleb Baragar</b> placed on the 10-day injured list (retro to May 29) with left elbow inflammation <b>RHP Nick Tropeano</b> recalled from Triple-A Sacramento  |
| 1ay 31   | LHP Scott Kazmir placed on the Restricted ListLHP Conner Menez recalled from Triple-A Sacramento RHP Sam Delaplane acquired from Seattle in exchange for cash considerations and optioned to Triple-A Sacramento  |
|  | Sacramento  JUNE TRANSACTIONS   |
| ATE  | TRANSACTION   |
| une 1  | RHP Dominic Leone selected from Triple-A SacramentoRHP Nick Tropeano optioned to Triple-A SacramentoRHP Sam Delaplane recalled and placed on the 60-day injured list (recovery from Tommy John surgery)C Curt Casali placed on the 10-day injured list (retro to May 31) with a left wrist strainC Chadwick Tromp recalled from Triple-A SacramentoIF Connor Cannon traded to New York-AL as the PTBNL to complete the Mike Tauchman trade.   |
| une 3  | RHP Logan Webb placed on the 10-day injured list (retro to May 31) with a right shoulder strain OF Mike Yastrzemski placed on the 10-day injured list with a right thumb sprain RHP Nick Tropeano and IF/OF   |
| une 4  | Jason Vosler recalled from Triple-A Sacramento<br>RHP Nick Tropeano optioned to Triple-A Sacramento postgame on June 3 and designated for assignmentLHP Scott Kazmir reinstated from the Restricted List  |
| une 5<br>une 6   | RHP Camilo Doval recalled from Triple-A SacramentoLHP Scott Kazmir designated for assignment  IF Evan Longoria placed on the 10-day injured list with a left shoulder sprainIF/OF Thairo Estrada recalled from Triple-A Sacramento  |

#### JUNE TRANSACTIONS (CONTINUED)

| DATE    | TRANSACTION  |
|---------|--|
| June 8  | IF Brandon Belt reinstated from the 10-day injured list  |
| June 9  | LHP Sammy Long selected from Triple-A SacramentoRHP Jimmie Sherfy selected from Triple-A SacramentoOF Alex Dickerson placed on the 10-day injured list with upper back tightnessRHP Matt Wisler designated for assignment  |
| June 11 | LHP Michael Plassmeyer acquired from Tampa Bay in exchange for RHP Matt Wisler and cash considerationsPlassmeyer will report to Double-A RichmondLHP Caleb Baragar returned from his rehabilitation assignment and reinstated from the 10-day injured listIF/OF Thairo Estrada optioned to Triple-A SacramentoLHP Scott Kazmir cleared waivers and outrighted to Triple-A Sacramento |
| June 12 | OF Mike Yastrzemski reinstated from the 10-day injured list and appointed as the 27th man for both games of today's doubleheaderC Curt Casali reinstated from the 10-day injured list after Game 1C Chadwick Tromp optioned to Triple-A Sacramento after Game 1  |
| June 13 | LHP Caleb Baragar optioned to Triple-A Sacramento postgame on June 12  |
| June 20 | RHP John Brebbia returned from his rehabilitation assignment and reinstated from the 60-day injured listRHP Aaron Sanchez transferred to the 60-day injured listLHP Conner Menez optioned postgame June 19 to Triple-A Sacramento  |
| June 21 | OF Alex Dickerson and IF/OF Darin Ruf returned from their rehabilitation assignments and reinstated from the 10-day injured listIF/OFs Jason Vosler and LaMonte Wade Jr optioned to Triple-A Sacramento  |
| June 25 | IF Brandon Belt placed on the 10-day injured list (retro to June 24) with right knee inflammationIF/OF LaMonte Wade Jr recalled from Triple-A Sacramento   |
| June 29 | <b>IF/OF Thairo Estrada</b> recalled from Triple-A Sacramento <b>IF/OF Mauricio Dubón</b> optioned to Triple-A Sacramento <b>RHP Gregory Santos</b> placed on the Restricted List  |
|         | JULYTRANSACTIONS   |
| DATE    | TRANSACTION  |
| July 1  | <b>OF Mike Tauchman</b> placed on the 10-day injured list (retro to June 30) with a right knee sprain <b>OF Jaylin Davis</b> returned from his rehabilitation assignment and reinstated from the 60-day injured list.  |
| July 5  | LHP Sammy Long placed on the 10-day injured list (retro to July 4) with a low back strainC Chadwick Tromp recalled from Triple-A Sacramento  |
| July 6  | <b>OF Jaylin Davis</b> placed on the 10-day injured list with a left hamstring strain <b>RHP Tyler Beede</b> returned from his rehabilitation assignment and reinstated from the 60-day injured list <b>IF/OF Jason Vosler</b> recalled from Triple-A Sacramento <b>RHP Jimmie Sherfy</b> designated for assignment  |
| July 9  | RHP Logan Webb returned from his rehabilitation assignment and reinstated from the 10-day injured listC Buster Posey placed on the 10-day injured list (retro to July 6) with a left thumb contusion   |
| July 10 | C Joey Bart recalled from Triple-A SacramentoRHP Logan Webb optioned to Triple-A Sacramento  |
| July 11 | <b>LHP Caleb Baragar</b> recalled from Triple-A Sacramento <b>RHPTyler Beede</b> optioned to Triple-A Sacramento   |
| July 12 | C Joey Bart optioned to Triple-A Sacramento postgame on July 11  |
| July 16 | OF Mike Tauchman returned from his rehabilitation assignment and reinstated from the 10-day injured listRHP Kevin Gausman placed on the Family Emergency Medical ListRHP Logan Webb recalled from Triple-A SacramentoIF/OF Jason Vosler optioned to Triple-A SacramentoIF Evan Longoria transferred to the 60-day injured listRHP Jay Jackson selected from Triple-A Sacramento      |
| July 19 | RHP Kevin Gausman reinstated from the Family Medical Emergency List C Buster Posey activated from  |

from Triple-A Sacramento

RHP Zack Littell optioned to Triple-A Sacramento...LHP Sammy Long reinstated from the 10-day injured list

**IF Brandon Crawford** reinstated from the 10-day injured list...**RHP Aaron Sanchez** returned from his rehabilitation assignment and reinstated from the 60-day injured list...**RHP John Brebbia** optioned to Triple-A Sacramento...**OF Mike Tauchman** designated for assignment

IF/OF Kris Bryant acquired from Chicago-NL in exchange for RHP Caleb Kilian and OF Alexander Canario...LHP Tony Watson acquired from Los Angeles-AL in exchange for LHP Sam Selman, RHP Ivan Armstrong and RHP Jose Marte

the 10-day injured list... C Chadwick Tromp and LHP Caleb Baragar optioned to Triple-A Sacramento... IF Brandon Crawford placed on the 10-day injured list with a left oblique strain... IF/OF Jason Vosler recalled

July 31 LHP Tony Watson added to the 26-man active roster...LHP Sammy Long optioned to Triple-A Sacramento

# **AUGUST TRANSACTIONS**

| DAIE   | TRANSACTION   |
|--------|---|
| Aug. 1 | IF/OF Kris Bryant added to the 26-man active rosterIF/OF Jason Vosler optioned to Triple-A Sacramento           |
| Aug. 2 | <b>OF Jaylin Davis</b> returned from his rehabilitation assignment, reinstated from the 10-day injured list and |
|        | optioned to Triple-A Sacramento <b>OF Mike Tauchman</b> cleared waivers and was outrighted to Triple-A          |
|        | Sacramento  |
| Aug. 4 | IF Tommy La Stella returned from his rehabilitation assignment and reinstated from the 60-day injured           |
|        | listRHP Anthony DeSclafani placed on the 10-day injured list (retro to August 3) with right shoulder            |

Aug. 5 IF Brandon Belt returned from his rehabilitation assignment and reinstated from the 10-day injured list... RHP Kevin Gausman placed on the Paternity List

fatigue...LHP Conner Menez designated for assignment

Aug. 7 RHP Zack Littell recalled from Triple-A Sacramento...OF Steven Duggar optioned to Triple-A Sacramento...LHP Conner Menez cleared waivers and outrighted to Triple-A Sacramento

346

July 29

July 30

TD 4 N/C 4 OT/ON

# 2021 TRANSACTIONS AUGUST TRANSACTIONS

| DATE               | TRANSACTION  |
|--------------------|--|
| Aug. 8             | RHP Kevin Gausman reinstated from the Paternity ListRHP John Brebbia recalled from Triple-A SacramentoIF/OF Thairo Estrada optioned to Triple-A SacramentoRHP Aaron Sanchez designated for assignment  |
| Aug. 10            | RHP Camilo Doval recalled from Triple-A SacramentoRHP John Brebbia optioned to Triple-A Sacramento   |
| Aug. 11            | RHP Johnny Cueto placed on the 10-day injured list (retro to August 9) with a right flexor strainIF/OF Thairo Estrada recalled from Triple-A SacramentoOF Luis González claimed off waivers from Chicago-Al  |
| Aug. 13            | RHP Anthony DeSclafani reinstated from the 10-day injured listRHP Camilo Doval optioned to Triple-A SacramentoRHP Aaron Sanchez placed on unconditional release waivers  |
| Aug. 14            | LHP Sammy Long recalled from Triple-A SacramentoIF Evan Longoria returned from his rehabilitation assignment and reinstated from the 60-day injured listIF/OF Thairo Estrada optioned to Triple-A SacramentoRHP Jay Jackson placed on the injured list   |
| Aug. 15            | RHP Jay Jackson reinstated from the injured listLHP Sammy Long optioned to Triple-A Sacramento  OF Luis González recalled from Triple-A Sacramento and placed on the 60-day injured list (right shoulder surgery to repair a torn labrum)  |
| Aug. 17            | RHP Tyler Chatwood selected to the Major League rosterRHP Jay Jackson optioned to Triple-A SacramentoRHP Tyler Beede recalled and placed on the 60-day injured list with a lower back strain   |
| Aug. 22            | IF Evan Longoria placed on the injured listRHP Reyes Moronta returned from his rehabilitation assignment and optioned to Triple-A SacramentoRHP Sammy Long recalled from Triple-A SacramentoRHP Jay Jackson recalled from Triple-A SacramentoRHP Anthony DeSclafani placed on the 10-day injured list (retro to August 19) with right ankle inflammation |
| Aug. 24            | <b>RHP Kevin Gausman</b> placed on the injured list <b>IF Evan Longoria</b> reinstated from the injured list and placed on the 10-day injured list with a right hand contusion   |
| Aug. 25            | RHP Johnny Cueto reinstated from the 10-day injured list   |
| Aug. 26            | IF Brandon Belt placed on the Bereavement ListIF Donovan Solano placed on the injured listC  |
| Aug 27             | Chadwick Tromp and IF/OF Thairo Estrada recalled from Triple-A Sacramento  PHD Kovin Gavement spirits to defeat the injured list. C. Chadwick Tromp estimated to Triple-A Sacramenta.  |
| Aug. 27<br>Aug. 29 | RHP Kevin Gausman reinstated from the injured listC Chadwick Tromp optioned to Triple-ASacramento IF Brandon Belt reinstated from the Bereavement ListRHP Anthony DeSclafani reinstated from the   |
| Aug. 29            | 10-day injured list <b>IF/OF Thairo Estrada</b> optioned to Triple-A Sacramento <b>RHP Tyler Chatwood</b> designated for assignment  |
| Aug. 30            | LHP José Quintana claimed off waivers from Los Angeles-ALRHP Johnny Cueto and LHP Alex Wood placed on the injured listRHP John Brebbia and IF/OF Jason Vosler recalled from Triple-A Sacramento  |
| Aug. 31            | LHP José Quintana added to the 26-man active rosterRHP Johnny Cueto reinstated from the injured listRHP John Brebbia and IF/OF Jason Vosler optioned to Triple-A Sacramento  |

# SEPTEMBER TRANSACTIONS

| DATE     | TRANSACTION  |
|----------|--|
| Sept. 1  | RHP Johnny Cueto placed on the 10-day injured list with a right elbow strainLHP Caleb Baragar, RHP John Brebbia and IF/OF Thairo Estrada recalled from Triple-A Sacramento   |
| Sept. 2  | IF Wilmer Flores placed on the 10-day injured list with a left hamstring strainIF/OF Mauricio Dubón recalled from Triple-A Sacramento  |
| Sept. 3  | IF Evan Longoria reinstated from the 10-day injured listIF/OF Mauricio Dubón optioned to Triple-A Sacramento   |
| Sept. 4  | <b>IF/OF Mauricio Dubón</b> recalled from Triple-A Sacramento <b>OF Alex Dickerson</b> placed on the 10-day injured list with a right hamstring strain   |
| Sept. 5  | <b>LHP Sammy Long</b> optioned to Triple-A Sacramento <b>OF Austin Slater</b> placed on the 7-day injured list with a concussion <b>RHP Camilo Doval</b> and <b>OF Steven Duggar</b> recalled from Triple-A Sacramento |
| Sept. 6  | RHP Kervin Castro recalled from Triple-A SacramentoRHP Jay Jackson optioned to Triple-A Sacramento   |
| Sept. 7  | RHP Jake Jewell claimed off waivers from Los Angeles-NL and optioned to Triple-A Sacramento  |
| Sept. 10 | LHP José Quintana placed on the Paternity ListRHP Jay Jackson recalled from Triple-A Sacramento  |
| Sept. 11 | RHP Jake Jewell cleared waivers and has been outrighted to Triple-A Sacramento   |
| Sept. 12 | <b>OF Austin Slater</b> reinstated from the 7-day injured list <b>IF Wilmer Flores</b> reinstated from the 10-day injured list <b>RHP John Brebbia</b> and <b>LHP Caleb Baragar</b> optioned to Triple-A Sacramento    |
| Sept. 13 | LHP José Quintana reinstated from the Paternity ListIF/OF Mauricio Dubón optioned to Triple-A Sacramento   |
| Sept. 16 | LHP Sammy Long recalled from Triple-A SacramentoRHP Jay Jackson optioned to Triple-A Sacramento  |
| Sept. 17 | RHP Jay Jackson recalled from Triple-A SacramentoIF Donovan Solano returned from his rehabilita-   |

LHP Alex Wood reinstated from the injured list...LHP Sammy Long optioned to Triple-A Sacramento...C

Chadwick Tromp designated for assignment

C Chadwick Tromp claimed off waivers by Atlanta. RHP Reves Moronta cleared waivers and outrighted to

tion assignment and reinstated from the injured list...**LHP Jake McGee** placed 10-day injured list (retro to September 14) with a right oblique strain...**IF/OF Thairo Estrada** optioned to Triple-A Sacramento

Sept. 21 **C Chadiwck Tromp** claimed off waivers by Atlanta... **RHP Reyes Moronta** cleared waivers and outrighted to Triple-A Sacramento

Sept. 22 LHPScott Kazmir selected from Triple-ASacramento...RHPJay Jackson optioned to Triple-ASacramento

Sept. 18

Sept. 23 IF/OF Darin Ruf placed on the 10-day injured list (retro to September 20) with a right oblique strain... OF Alex Dickerson returned from his rehab assignment and reinstated from the 10-day injured list

# **SEPTEMBER TRANSACTIONS (CONTINUED)**

| DAIE     | TRANSACTION  |
|----------|--|
| Sept. 28 | IF Brandon Belt placed on the 10-day injured list (retro to September 27) with a left thumb fracture IF/OF   |
|          | Thairo Estrada recalled from Triple-A Sacramento   |
| Sept. 29 | <b>IF/OF Darin Ruf</b> and <b>RHP Johnny Cueto</b> reinstated from the 10-day injured list <b>LHP Tony Watson</b> placed on the 10-day injured list (retro to September 29) with a left shoulder strain <b>LHP José Quintana</b> designated for assignment |

# **OCTOBER TRANSACTIONS**

| DATE    | TRANSACTION  |
|---------|--|
| Oct. 1  | <b>LHP Scott Kazmir</b> placed on 10-day injured list with a right hamstring strain <b>LHP Sammy Long</b> recalled from Triple-A Sacramento  |
| Oct. 2  | <b>LHP Jake McGee</b> reinstated from the 10-day injured list <b>IF/OF Thairo Estrada</b> optioned to Triple-A Sacramento  |
| Oct. 3  | <b>RHP Jay Jackson</b> recalled from Triple-A Sacramento <b>LHP Sammy Long</b> optioned to Triple-A Sacramento <b>LHP José Quintana</b> cleared waivers and has been outrighted to Triple-A Sacramento |
| Oct. 15 | IF Brandon Belt, LHP Scott Kazmir and LHP Tony Watson activated from the 10-day injured list   |

# **NOVEMBER TRANSACTIONS**

| NOVEMBER TRANSACTIONS |  |
|-----------------------|--|
| DATE                  | TRANSACTION  |
| Nov. 3                | IF Brandon Belt, IF/OF Kris Bryant, RHP Tyler Chatwood, RHP Anthony DeSclafani, RHP Kevin Gausman, LHP Scott Kazmir, LHP Tony Watson and LHP Alex Wood elected free agency   |
| Nov. 4                | C Buster Posey retired   |
| Nov. 5                | <b>OF Austin Dean</b> claimed off waivers from St. Louis <b>RHP Hunter Harvey</b> claimed off waivers from Baltimore <b>LHPJoe Palumbo</b> claimed off waivers from Texas  |
| Nov. 7                | Exercised club options on LHP Jose Alvarez, IF Wilmer Flores and RHP Jay Jackson and declined the club option on RHP Johnny CuetoIF Brandon Belt extended a qualifying offerRHP Yunior Marte selected to the Major League roster |
| Nov. 17               | IF Brandon Belt accepted the Qualifying Offer  |
| Nov. 19               | RHP Sean Hjelle, OF Heliot Ramos and RHP Randy Rodriguez selected to the 40-man rosterRHP Dedniel Núñez returned to the New York MetsRHP Jay Jackson designated for assignment   |
| Nov. 22               | RHP Jay Jackson traded to Atlanta for a Player to Be Named LaterRHP Anthony DeSclafani signed to a three-year Major League contractOF Alex Dickerson designated for assignment   |
| Nov. 30               | RHP Sam Delaptane, OF Luis González and LHP Joe Palumbo non-tenderedRHP Alex Cobb signed to a two-year Major League contract   |

# **DECEMBER TRANSACTIONS**

| DATE    | TRANSACTION  |
|---------|--|
| Dec. 1  | LHP Alex Wood signed to a two-year Major League contract   |
| Dec. 3  | RHP Jon Duplantier, RHP Gray Fenter and RHP Marco Llovera signed to minor league contracts with          |
|         | invites to Major League Spring Training.   |
| Dec. 13 | <b>OF Jason Krizan</b> signed to a minor league contract with an invite to Major League Spring Training. |
| Dec. 15 | RHP Bryan Brickhouse, LHP Emmanuel De Jesus and C Jhonny Pereda signed to minor league contracts         |
|         | with invites to Major League Spring Training.  |



# **2022 OPPONENTS**

GIANT FACTS
141

The number of players that have suited up for both the Giants and the Cubs since 1958 (the SFera). This is the highest total of Giants to play with another club.

The Giants will play the American League Central in Interleague Play in 2022



350 National League Opponents374 American League Opponents



# Arizona Diamondbacks (NL West)

2021 RECORD: 52-110 (5th Place, NL West)

2022 MANAGER: Torey Louvllo

# 2021

| OVERALL          | 17-2  |
|------------------|-------|
| AT SAN FRANCISCO | 9-0   |
| AT ARIZONA       | . 8-2 |

# **ALL-TIME (SINCE 1998)**

| ALL THIL (SHITE | ,,,,,   |
|-----------------|---------|
| OVERALL         | 244-176 |
| AT ORACLE PARK  | 115-83  |
| AT CHASE FIELD  | 124-86  |

#### POSTSEASON

| OVERALL |  |  |  | <br> |  | 0- | 0 |
|---------|--|--|--|------|--|----|---|



#### **LAST TRADE WITH ARIZONA**

| Date | February 5, 2019 |
|------|------------------|
| Ву   | Farhan Zaidi     |

| Acquired | RHP Jake Barrett    |
|----------|---------------------|
| Traded   | Cash Considerations |

#### **STADIUM:** Chase Field

(48,635) YEAR OPENED:

# 1998 ADDRESS:

401 East Jefferson St. Phoenix, AZ 85004

# PHONE:

(602) 462-6500

# ALL-TIME SERIES RESULTS VS. ARIZONA

| Year | Home | Road | Total | Year | Home | Road | Total | Year | Home | Road | Total |
|------|------|------|-------|------|------|------|-------|------|------|------|-------|
| 1998 | 4-2  | 3-3  | 7-5   | 2007 | 6-3  | 2-7  | 8-10  | 2016 | 3-5  | 9-1  | 13-6  |
| 1999 | 1-5  | 2-4  | 3-9   | 2008 | 4-5  | 3-6  | 7-11  | 2017 | 5-4  | 2-8  | 7-12  |
| 2000 | 2-5  | 5-1  | 7-6   | 2009 | 7-2  | 6-3  | 13-5  | 2018 | 5-4  | 6-4  | 11-8  |
| 2001 | 3-6  | 6-4  | 9-10  | 2010 | 7-2  | 6-3  | 13-5  | 2019 | 2-7  | 7-3  | 9-10  |
| 2002 | 6-4  | 5-4  | 11-8  | 2011 | 5-4  | 4-5  | 9-9   | 2020 | 6-1  | 2-1  | 8-2   |
| 2003 | 7-2  | 7-3  | 14-5  | 2012 | 5-4  | 4-5  | 9-9   | 2021 | 9-0  | 8-2  | 17-2  |
| 2004 | 9-1  | 5-4  | 14-5  | 2013 | 5-5  | 7-2  | 12-7  |      |      |      |       |
| 2005 | 4-5  | 7-2  | 11-7  | 2014 | 6-3  | 7-3  | 13-6  |      |      |      |       |
| 2006 | 6-3  | 5-5  | 11-8  | 2015 | 2-8  | 6-3  | 8-11  |      |      |      |       |

# Series Sweeps at San Francisco

| Last SF 3-game sweep        | September 28-30, 2021 |
|-----------------------------|-----------------------|
| Last SF 4-game sweep        | June 14-17, 2021      |
| Last SF doubleheader sweep  | None                  |
| Last ARI 3-game sweep       | May 24-26, 2019       |
| Last ARI 4-game sweep       | April 18-21, 2016     |
| Last ARI doubleheader sweep | None                  |

#### Series Sweeps at Arizona

| Last SF 3-game sweep        | June 29-July 1, 2018  |
|-----------------------------|-----------------------|
| Last SF 4-game sweep        | May 12-15, 2016       |
| Last SF doubleheader sweep. | None                  |
| Last ARI 3-game sweep       | August 25-27, 2017    |
| Last ARI 4-game sweep       | September 15-18, 2008 |
| Last ARI doubleheader sweep | None                  |

# Single Game Records

| Most runs scored          |  |
|---------------------------|--|
| Most runs allowed         |  |
| Largest margin of victory |  |
| Largest margin of defeat  |  |

# Longest Winning/Losing Streaks

| Longest winning streak overall     | 9, September 5, 2020-June 17, 2021   |
|------------------------------------|--------------------------------------|
| Longest winning streak at home     |                                      |
| Longest winning streak on the road |                                      |
| Longest losing streak overall      |                                      |
| Longest losing streak at home      | 6 games, April 19-September 19, 2015 |
| Longest losing streak on the road  | 8 games, June 16, 2011-May 11, 2012  |

# Played for both the Giants and Diamondbacks (All-Time)

| Tony Abreu        |
|-------------------|
| Travis Bergen     |
| Gregor Blanco     |
| Troy Brohawn      |
| Madison Bumgarner |
| Trevor Cahill     |
| Dan Carlson       |
| Royce Clayton     |
| Jose Cruz Jr.     |
| Alan Embree       |
| Bobby Estalella   |
| Shawn Estes       |
| Jeff Fassero      |

Steve Finley
Wilmer Flores
Cole Gillespie
Jose Guillen
Juan Gutierrez
Matt Herges
Livan Hernandez
Aaron Hill
Shea Hillenbrand
Bob Howry
Randy Johnson
Chris Jones
Roger Kieschnick

Mike Leake Dominic Leone Javier Lopez Joe Martinez Brent Mayne Brandon Medders Terry Mulholland Xavier Nady Russ Ortiz Gerardo Parra Yusmeiro Petit Dante Powell Cody Ransom

Matt Reynolds Felix Rodriguez Cody Ross Reggie Sanders Scott Service Jimmie Sherfy Chris Stewart Stephen Vogt Ed Vosberg Matt Williams Tim Worrell

SFGIANTS.COM

2021 RECORD: 88-73 (1st Place, NL East, Won World Series)

2022 MANAGER: Brian Snitker

#### 2021

| OVERALL          | 3- | 3 |
|------------------|----|---|
| AT SAN FRANCISCO | 2- | 1 |
| AT ATLANTA       | 1- | 2 |

# **ALL-TIME (SINCE 1883)**

| OVERALL 1,:     | 250-1,098-20 |
|-----------------|--------------|
| NY ERA          | 833-667-25   |
| SF ERA          | 418-430-     |
| AT ORACLE PARK  | (39-3°       |
| AT TRILICT DARK | 6-           |

# POSTSEASON

OVERALL ...... 6-3 LAST FACED ......2010 (NLDS)



#### LAST TRADE WITH ATLANTA

| • |                  |
|---|------------------|
| Date                                    | December 9, 2021 |
| Ву                                      | Farhan Zaid      |
|   |                  |

Acquired ......RHP Tanner Andrews
Traded .....Cash Considerations

**STADIUM:** Truist Park

(41,500)

# YEAR OPENED: 2017

ADDRESS: 755 Battery Ave. Atlanta, GA 30339

# PHONE:

(404) 522-7630

# ALL-TIME SERIES RESULTS VS. ATLANTA SINCE 1958

| Year | Home | Road | Total | Year | Home | Road | Total | Year | Home | Road  | Total |
|------|------|------|-------|------|------|------|-------|------|------|-------|-------|
| 1958 | 4-7  | 2-9  | 6-16  | 1980 | 4-5  | 2-6  | 6-11  | 2002 | 2-2  | 1-1-1 | 3-3-1 |
| 1959 | 5-6  | 5-6  | 10-12 | 1981 | 4-3  | 3-2  | 7-5   | 2003 | 3-0  | 1-2   | 4-2   |
| 1960 | 7-4  | 1-10 | 8-14  | 1982 | 4-5  | 6-3  | 10-8  | 2004 | 2-1  | 1-3   | 3-4   |
| 1961 | 7-4  | 4-7  | 11-11 | 1983 | 5-4  | 4-5  | 9-9   | 2005 | 1-2  | 1-2   | 2-4   |
| 1962 | 7-2  | 4-5  | 11-7  | 1984 | 4-5  | 4-5  | 8-10  | 2006 | 3-1  | 1-2   | 4-3   |
| 1963 | 2-7  | 6-3  | 8-10  | 1985 | 4-5  | 4-5  | 8-10  | 2007 | 2-2  | 1-2   | 3-4   |
| 1964 | 5-4  | 4-5  | 9-9   | 1986 | 6-3  | 5-4  | 11-7  | 2008 | 2-1  | 3-1   | 5-2   |
| 1965 | 4-5  | 4-5  | 8-10  | 1987 | 5-4  | 5-4  | 10-8  | 2009 | 3-0  | 1-3   | 4-3   |
| 1966 | 4-5  | 6-3  | 10-8  | 1988 | 7-2  | 6-3  | 13-5  | 2010 | 2-1  | 1-3   | 3-4   |
| 1967 | 4-5  | 4-5  | 8-10  | 1989 | 6-3  | 6-3  | 12-6  | 2011 | 0-3  | 1-3   | 1-6   |
| 1968 | 5-4  | 4-5  | 9-9   | 1990 | 7-2  | 6-3  | 13-5  | 2012 | 2-2  | 2-1   | 4-3   |
| 1969 | 7-2  | 2-7  | 9-9   | 1991 | 5-4  | 4-5  | 9-9   | 2013 | 3-1  | 1-2   | 4-3   |
| 1970 | 6-3  | 5-4  | 11-7  | 1992 | 4-5  | 3-6  | 7-11  | 2014 | 2-1  | 3-0   | 5-1   |
| 1971 | 5-4  | 6-3  | 11-7  | 1993 | 3-4  | 3-3  | 6-7   | 2015 | 2-2  | 2-1   | 4-3   |
| 1972 | 7-2  | 4-5  | 11-7  | 1994 | 0-3  | 1-2  | 1-5   | 2016 | 2-1  | 2-2   | 4-3   |
| 1973 | 7-2  | 3-6  | 10-8  | 1995 | 1-2  | 0-5  | 1-7   | 2017 | 2-1  | 1-3   | 3-4   |
| 1974 | 4-5  | 6-3  | 10-8  | 1996 | 4-2  | 1-5  | 5-7   | 2018 | 0-3  | 3-0   | 3-3   |
| 1975 | 5-4  | 4-4  | 9-8   | 1997 | 2-3  | 2-4  | 4-7   | 2019 | 1-3  | 1-2   | 2-5   |
| 1976 | 4-5  | 5-4  | 9-9   | 1998 | 0-3  | 2-4  | 2-7   | 2020 |      |       |       |
| 1977 | 7-2  | 3-6  | 10-8  | 1999 | 4-2  | 1-2  | 5-4   | 2021 | 2-1  | 1-2   | 3-3   |
| 1978 | 4-5  | 3-6  | 7-11  | 2000 | 2-1  | 1-5  | 3-6   |      |      |       |       |
| 1979 | 3-6  | 4-5  | 7-11  | 2001 | 1-2  | 1-2  | 2-4   |      |      |       |       |

# Series Sweeps at San Francisco

| Last SF 3-game sweep        | May 25-27, 2009          |
|-----------------------------|--------------------------|
| Last SF 4-game sweep        | July 29-31, 1988         |
| Last SF doubleheader sweep  | July 31, 1988            |
| Last ATL 3-game sweep       | . September 10-12, 2018  |
| Last ATL 4-game sweep       | . June 22-24, 1956 (MIL) |
| Last ATL doubleheader sweep | August 2, 1992           |
|                             |                          |

# Series Sweeps at Atlanta

| Last SF 3-game sweep       | May 4-6, 2018    |
|----------------------------|------------------|
| Last SF 4-game sweep       | June 7-10, 1954  |
| Last SF doubleheader sweep | May 19, 1979     |
| Last ATL 3-game sweep      | May 16-18, 2000  |
| Last ATL 4-game sweep      | June 21-23, 1960 |
| Last ATL doubleheader swee | pJune 30, 1978   |

# Single Game Records


| MOSt runs scored          | 23, Julie 6, 1770 at ATL (23-6)            |
|---------------------------|--|
| Most runs allowed         | 19 (2x), last: June 30, 1951 at BOS (7-19) |
| Largest margin of victory | 21, September 10, 1924 vs. BOS (22-1)      |
| Largest margin of defeat  | 17, September 17, 1897 at BOS (0-17)       |
|                           |  |

# Longest Winning/Losing Streaks

| Longest winning streak overall     |  |
|------------------------------------|--|
|                                    | 17 games, June 5, 1934-Sept. 23, 1935      |
| Longest winning streak on the road | 11 games, September 13, 1917-Sept. 2, 1918 |
| Longest losing streak overall      |  |
| Longest losing streak at home      |  |
| Longest losing streak on the road  |  |


# Played for both the Giants and Milwaukee/Atlanta Braves (1958-present)

David Aardsma Ehire Adrianza Doyle Alexander Felipe Alou Ed Bailey Dusty Baker Steve Barber Gordon Beckham



Juan Berenguer Damon Berryhill Gregor Blanco Chris Brock Jim Brower John Burkett Brett Butler Melky Cabrera Trevor Cahill Sam Calderone Orlando Cepeda Ty Cline Dick Coffman Jim Constable Del Crandall Charlie Culberson Chase d'Arnaud Mark Davis Mark DeRosa Dick Dietz Adam Duvall Bob Elliott Alan Embree Darrell Evans Pete Falcone Jeff Francoeur Wayne Franklin Len Gabrielson Andres Galarraga

Gil Garrido Kevin Gausman Corv Gearrin Ed Goodson Mark Grant Marguis Grissom Dean Hartgraves Ken Henderson Bob Hendley Ron Herbel Livan Hernandez Roberto Hernandez Brandon Hicks Billy Hoeft Trenidad Hubbard Tim Hudson Casey Kelly



Ron Kline Brad Komminsk Tommy La Stella Norm Larker Scott Linebrink Kenny Lofton Ken MacKenzie Dave Martinez Gary Matthews Mike McCormick Don McMahon Tim McNamara Mark Melancon Stu Miller Willie Montanez John Montefusco Damian Moss Terry Mulholland Billy O'Dell Randy O'Neal

Ken Oberkfell Russ Ortiz Ramiro Pena Marty Perez Gaylord Perry A.J. Pierzynski Bob Priddy John Rabb Michael Reed Steve Reed Mike Remlinger Edgar Renteria Craig Robinson Ray Sadecki Rey Sanchez Deion Sanders Reggie Sanders Pablo Sandoval Jason Schmidt Bob Shaw Will Smith Drew Smyly Elias Sosa Warren Spahn Mike Stanton Chris Stewart Drew Stubbs Julian Tavarez Alex Trevino Michael Tucker Dan Uggla Juan Uribe Sergio Valdez Stephen Vogt

Matt Wisler

OPPONENTS

2021

OVERALL .. .....6-1 AT SAN FRANCISCO......3-1 AT CHICAGO-NL ..... 3-0

# **ALL-TIME (SINCE 1883)**

| OVERALL 1,153-1,080-25         |
|--------------------------------|
| NY ERA781-736-23               |
| SF ERA372-344-2                |
| AT ORACLE PARK40-32            |
| AT WRIGI FY FIFI D., 413-435-4 |

#### **POSTSEASON**

OVERALL ..... ...5-4 LAST FACED.....2016 (NLDS)



#### **LAST TRADE WITH CHICAGO-NL**

| • • • • |   | <br>• • | • • • | • | ٠. | ٠. | • • | ٠. | ٠. | • | ٠. | ٠. | ٠ | • | ٠. | ٠ | ٠. | ٠. | ٠. | ٠.  | ٠.  | ٠. | • • | •   |
|---------|---|---------|-------|---|----|----|-----|----|----|---|----|----|---|---|----|---|----|----|----|-----|-----|----|-----|-----|
| Dat     | е | <br>    |       |   |    |    |     |    |    |   |    |    |   |   |    |   |    |    | Ju | lу  | 30  | ,  | 20  | 21  |
| Ву      |   | <br>    |       |   |    |    |     |    |    |   |    |    |   |   |    |   |    |    | Fá | arl | าลเ | n  | Za  | iid |
|         | _ | -       |       | - | -  | -  | -   | -  | -  | - | -  | -  | - | - | -  | - | -  | -  |    | -   |     | -  |     |     |

Acquired ...... IF/OF Kris Bryant Traded ...... OF Alexander Canario, RHP Caleb Kilian

STADIUM: Wrigley Field

2022 MANAGER: David Ross

(41,019)YEAR OPENED: 1914

# ADDRESS:

1060 West Addison St. Chicago, IL 60613

#### PHONE:

(773) 404-2827

# ALL-TIME SERIES RESULTS VS. CHICAGO-NL SINCE 1958

| Year | Home | Road  | Total  | Year | Home | Road | Total | Year | Home | Road | Total |
|------|------|-------|--------|------|------|------|-------|------|------|------|-------|
| 1958 | 5-6  | 5-6   | 10-12  | 1980 | 3-3  | 4-2  | 7-5   | 2002 | 2-1  | 1-2  | 3-3   |
| 1959 | 6-5  | 4-7   | 10-12  | 1981 | 3-1  | 2-4  | 5-5   | 2003 | 1-2  | 1-2  | 2-4   |
| 1960 | 5-6  | 8-3-1 | 13-9-1 | 1982 | 3-3  | 3-3  | 6-6   | 2004 | 2-1  | 2-1  | 4-2   |
| 1961 | 10-1 | 7-4   | 17-5   | 1983 | 5-1  | 3-3  | 8-4   | 2005 | 1-3  | 1-2  | 2-5   |
| 1962 | 8-1  | 4-5   | 12-6   | 1984 | 1-5  | 2-4  | 3-9   | 2006 | 2-1  | 2-1  | 4-2   |
| 1963 | 5-4  | 3-6   | 8-10   | 1985 | 3-3  | 3-3  | 6-6   | 2007 | 1-2  | 1-3  | 2-5   |
| 1964 | 3-6  | 6-3   | 9-9    | 1986 | 2-4  | 4-2  | 6-6   | 2008 | 2-2  | 1-2  | 3-4   |
| 1965 | 7-2  | 5-4   | 12-6   | 1987 | 3-3  | 4-2  | 7-5   | 2009 | 1-3  | 1-1  | 2-4   |
| 1966 | 5-4  | 7-2   | 12-6   | 1988 | 4-2  | 3-3  | 7-5   | 2010 | 3-1  | 2-1  | 5-2   |
| 1967 | 4-5  | 4-5   | 8-10   | 1989 | 3-3  | 3-3  | 6-6   | 2011 | 1-2  | 3-3  | 4-5   |
| 1968 | 5-4  | 4-5-1 | 9-9-1  | 1990 | 3-3  | 2-4  | 5-7   | 2012 | 4-0  | 2-1  | 6-1   |
| 1969 | 3-3  | 3-3   | 6-6    | 1991 | 4-2  | 2-4  | 6-6   | 2013 | 0-3  | 3-1  | 3-4   |
| 1970 | 3-3  | 2-4   | 5-7    | 1992 | 2-4  | 2-4  | 4-8   | 2014 | 2-1  | 2-1  | 4-2   |
| 1971 | 6-0  | 3-3   | 9-3    | 1993 | 3-3  | 3-3  | 6-6   | 2015 | 2-1  | 0-4  | 2-5   |
| 1972 | 3-3  | 2-4   | 5-7    | 1994 | 1-2  | 3-3  | 4-5   | 2016 | 2-1  | 1-3  | 3-4   |
| 1973 | 4-2  | 6-0   | 10-2   | 1995 | 2-4  | 5-1  | 7-5   | 2017 | 2-1  | 1-3  | 3-4   |
| 1974 | 2-4  | 4-2   | 6-6    | 1996 | 3-3  | 2-4  | 5-7   | 2018 | 2-1  | 1-2  | 3-3   |
| 1975 | 5-1  | 2-4   | 7-5    | 1997 | 3-2  | 3-3  | 6-5   | 2019 | 2-1  | 0-3  | 2-4   |
| 1976 | 2-4  | 2-4   | 4-8    | 1998 | 1-2  | 2-5  | 3-7   | 2020 |      |      |       |
| 1977 | 2-4  | 1-5   | 3-9    | 1999 | 4-0  | 3-1  | 7-1   | 2021 | 3-1  | 3-0  | 6-1   |
| 1978 | 4-2  | 4-2   | 8-4    | 2000 | 4-2  | 1-2  | 5-4   |      |      |      |       |
| 1979 | 2-4  | 2-4   | 4-8    | 2001 | 1-2  | 2-1  | 3-3   |      |      |      |       |

#### Series Sweeps at San Francisco

| Last SF 3-game sweep          | September 1-3, 2000   |
|-------------------------------|-----------------------|
| Last SF 4-game sweep          | June 1-4, 2012        |
| Last SF doubleheader sweep    | July 8, 1990          |
| Last CHI 3-game sweep         | July 26-28, 2013      |
| Last CHI 4-game sweep         | September 28-30, 1904 |
| Last CHI doubleheader sweep . | August 3, 1980        |

# Series Sweeps at Chicago-NL

| Series Sweeps at Cilicago-is   | 4 L   |
|--|---|
| Last SF 3-game sweepSeptember 1  | 0-12, 2021  |
| Last SF 4-game sweep June 2  | 21-23, 1966                                       |
| Last SF doubleheader sweepJui  | ne 28, 2011                                       |
| Last CHI 3-game sweepAugust 2  | 20-22, 2019                                       |
| Last CHI 4-game sweepAugus   | st 6-9, 2015                                      |
| Last CHI doubleheader sweep Septemb  | er 27, 1964                                       |
| Last SF 4-game sweep June 2 Last SF doubleheader sweep Jul Last CHI 3-game sweep August 2 Last CHI 4-game sweep August 2 | 21-23, 19<br>ne 28, 20<br>20-22, 20<br>st 6-9, 20 |

# Single Game Records

| Most runs scored          |                                |
|---------------------------|--------------------------------|
| Most runs allowed         | 21, July 7, 1886 at CHI (9-21) |
| Largest margin of victory |                                |
| Largest margin of defeat  |                                |

# **Longest Winning/Losing Streaks**

| Longest winning streak overall     | 10 games, August 20, 1894-May 30, 1895  |
|------------------------------------|---|
| Longest winning streak at home     |   |
| Longest winning streak on the road | 10 games, June 7, 1950-June 22, 1951    |
| Longest losing streak overall      | 11 games, July 7-October 3, 1890        |
| Longest losing streak at home      |   |
| Longest losing streak on the road  | 9 games (3x), July 19, 1935-May 2, 1936 |
|                                    |   |


# Played for both the Giants and Cubs (1958-present)

David Aardsma Moises Alou Joey Amalfitano Manny Aybar Ed Bailev Steve Barber Jose Bautista Rod Beck Damon Berryhill Dick Bertell John Boccabella Bobby Bonds Kent Bottenfield Kris Bryant Marlon Byrd Trevor Cahill Ince Cardenal Joe Carter Tyler Chatwood Ty Cline Joe Coleman Tyler Colvin Doug Creek Ron Davis Ivan DeJesus Mark DeRosa Shawon Dunston Shawn Estes Scott Eyre Jeff Fassero Bill Faul Tim Federowicz Mike Fontenot Len Gabrielson Chad Gaudin Cole Gillespie Tom Goodwin Goose Gossage Mel Hall Steve Hamilton Bill Hands Alan Hargesheimer Vic Harris LaTrov Hawkins Jim Hegan Ken Henderson Bob Hendley Bill Henry Jack Hiatt Bryan Hickerson Glenallen Hill Alex Hinshaw Billy Hoeft Derek Holland **Bob Howry** Trenidad Hubbard

Randy Hundley

Austin Jackson


Pierce Johnson Dave Kingman



MIKE KRUKOW
WITH CHICAGO-NL: 1976-81
WITH SAN FRANCISCO: 1983-89

Harvey Kuenn Don Landrum Don Larsen Tommy La Stella Craig Lefferts Dick LeMay Darren Lewis Kenny Lofton Dale Long Terrell Lowery Bill Madlock Candy Maldonado Jim Marshall Jerry Martin Dave Martinez Ramon Martinez Gary Matthews Scott McClain Lindy McDaniel Casey McGehee Lynn McGlothen Roger Metzger Bill Mueller Terry Mulholland Bobby Murcer Calvin Murray Xavier Nady Ine Nathan Bill North Nate Oliver Steve Ontiveros Josh Osich Angel Pagan Neifi Perez Jon Perlman Luis Quinones José Quintana

Neil Ramirez Cody Ransom Frank Reberger Jeff Reed Ken Reitz Mike Remlinger Rick Reuschel George Riley Allen Ripley Dave Roberts Jeff Robinson Andre Rodgers Ken Rudolph Justin Ruggiano



Rey Sanchez Scott Sanderson Benito Santiago Nate Schierholtz Scott Servais Bob Shaw Lary Sorensen Chris Speier Jerry Spradlin John Stephenson Steve Stone Joe Strain Champ Summers Julian Tavarez Ryan Theriot Scot Thompson Manny Trillo Michael Tucker Mike Vail Jose Vizcaino Todd Wellemeyer Eli Whiteside Rick Wilkins Jerome Williams Tim Worrell Eric Young Sr.

Dave Rader

2021

 OVERALL
 6-1

 AT SAN FRANCISCO
 2-1

 AT CINCINNATI
 4-0

# ALL-TIME (SINCE 1883)

# POSTSEASON

OVERALL ......3-2 LAST FACED ......2012 (NLDS)



#### LAST TRADE WITH CINCINNATI

| ••••• |               |
|-------|---------------|
| Date  | July 31, 2019 |
| Ву    | Farhan Zaidi  |

Acquired....IF Scooter Gennett & Cash Considerations
Traded .....Cash Considerations or PTBNL

STADIUM:

2022 MANAGER: David Bell

Great American Ball Park (42,271)

YEAR OPENED: 2003

# ADDRESS:

100 Joe Nuxhall Way Cincinnati, OH 45202

#### PHONE:

(513) 765-7000

# ALL-TIME SERIES RESULTS VS. CINCINNATI-NL SINCE 1958

| Year | Home | Road | Total | Year | Home | Road | Total | Year | Home | Road | Total |
|------|------|------|-------|------|------|------|-------|------|------|------|-------|
| 1958 | 5-6  | 6-5  | 11-11 | 1980 | 6-3  | 5-4  | 11-7  | 2002 | 3-0  | 1-2  | 4-2   |
| 1959 | 7-4  | 7-4  | 14-8  | 1981 | 2-3  | 3-6  | 5-9   | 2003 | 2-1  | 1-2  | 3-3   |
| 1960 | 6-5  | 5-6  | 11-11 | 1982 | 7-2  | 5-4  | 12-6  | 2004 | 1-2  | 2-1  | 3-3   |
| 1961 | 3-8  | 7-4  | 10-12 | 1983 | 3-6  | 5-4  | 8-10  | 2005 | 2-2  | 3-1  | 5-3   |
| 1962 | 7-2  | 4-5  | 11-7  | 1984 | 5-4  | 1-8  | 6-12  | 2006 | 3-1  | 2-1  | 5-2   |
| 1963 | 5-4  | 5-4  | 10-8  | 1985 | 6-3  | 0-9  | 6-12  | 2007 | 2-2  | 1-2  | 3-4   |
| 1964 | 5-4  | 6-3  | 11-7  | 1986 | 4-5  | 5-4  | 9-9   | 2008 | 1-2  | 0-3  | 1-5   |
| 1965 | 7-2  | 5-4  | 12-6  | 1987 | 6-3  | 5-4  | 11-7  | 2009 | 1-2  | 2-1  | 3-3   |
| 1966 | 6-3  | 4-4  | 10-7  | 1988 | 4-5  | 3-6  | 7-11  | 2010 | 2-1  | 2-2  | 4-3   |
| 1967 | 5-4  | 5-4  | 10-8  | 1989 | 6-3  | 4-5  | 10-8  | 2011 | 2-2  | 0-3  | 2-5   |
| 1968 | 3-6  | 7-2  | 10-8  | 1990 | 8-1  | 3-6  | 11-7  | 2012 | 2-2  | 1-2  | 3-4   |
| 1969 | 5-4  | 3-6  | 8-10  | 1991 | 5-4  | 3-6  | 8-10  | 2013 | 1-3  | 0-3  | 1-6   |
| 1970 | 6-3  | 3-6  | 9-9   | 1992 | 5-4  | 3-6  | 8-10  | 2014 | 0-4  | 2-1  | 2-5   |
| 1971 | 5-4  | 4-5  | 9-9   | 1993 | 6-1  | 5-1  | 11-2  | 2015 | 2-1  | 3-1  | 5-2   |
| 1972 | 3-6  | 2-4  | 5-10  | 1994 | 2-4  | 0-3  | 2-7   | 2016 | 1-2  | 2-1  | 3-3   |
| 1973 | 3-6  | 5-4  | 8-10  | 1995 | 1-1  | 2-2  | 3-3   | 2017 | 3-1  | 0-3  | 3-4   |
| 1974 | 5-4  | 2-7  | 7-11  | 1996 | 1-5  | 3-4  | 4-9   | 2018 | 2-1  | 03-  | 2-4   |
| 1975 | 3-6  | 2-7  | 5-13  | 1997 | 2-3  | 5-1  | 7-4   | 2019 | 1-2  | 2-2  | 3-4   |
| 1976 | 3-6  | 6-3  | 9-9   | 1998 | 5-1  | 2-1  | 7-2   | 2020 |      |      |       |
| 1977 | 5-4  | 3-6  | 8-10  | 1999 | 1-2  | 4-2  | 5-4   | 2021 | 2-1  | 4-0  | 6-1   |
| 1978 | 3-6  | 3-6  | 6-12  | 2000 | 5-1  | 1-2  | 6-3   |      |      |      |       |
| 1979 | 7-2  | 5-4  | 12-6  | 2001 | 0-3  | 2-1  | 2-4   |      |      |      |       |

# Series Sweeps at San Francisco

| Last SF 3-game sweep        | May 3-5, 2002     |
|-----------------------------|-------------------|
| Last SF 4-game sweep        | July 26-29, 1990  |
| Last SF doubleheader sweep  | August 9, 1987    |
| Last CIN 3-game sweep       | April 24-26, 2001 |
| Last CIN 4-game sweep       | June 26-29, 2014  |
| Last CIN doubleheader sweep | April 15, 1973    |

# Series Sweeps at Cincinnati

| Last SF 3-game sweep        | April 5-7, 1999    |
|-----------------------------|--------------------|
| Last SF 4-game sweep        | May 17-20, 2021    |
| Last SF doubleheader sweep  | July 12, 1980      |
| Last CIN 3-game sweep       | August 17-19, 2018 |
| Last CIN 4-game sweep       | April 18-21, 1985  |
| Last CIN doubleheader sweep | April 29, 1984     |

# Single Game Records

| Most runs scored                       | une 9, 1901 at CIN (25-13)  |
|--|-----------------------------|
| Most runs allowed                      | gust 3, 1994 vs. CIN (4-17) |
| Largest margin of victory              | May 20, 2021 at CIN (19-4)  |
| Largest margin of defeat (since 1900): |                             |

# **Longest Winning/Losing Streaks**

| Longest winning streak overall     | 15 games, May 20-August 3, 1912                 |
|------------------------------------|---|
| Longest winning streak at home     |   |
| Longest winning streak on the road | 10 games, May 18-September 18, 1951             |
| Longest losing streak overall      |   |
| Longest losing streak at home      | 8 games, July 25, 1971-June 28, 1972            |
| Longest losing streak on the road  | 11 games, September 11, 1984-September 17, 1985 |

# Played for both the Giants and Reds (1958-present)

Jeremy Affeldt Rich Aurilia Manny Aybar Ed Bailey Bob Barton Todd Benzinger Damon Berryhill Don Blasingame Pedro Borbon Jeff Brantley Jim Brower Dave Burba Marlon Byrd Orlando Cabrera Mike Caldwell Curt Casali Royce Clayton Ty Cline Jimmie Coker Darnell Coles Jacob Cruz



Eric Davis
Anthony DeSclafani
Rich DeLucia
Chris Dominguez
Dan Driessen
Jim Duffalo
Frank Duffy
Adam Duvall

Shawn Estes Tim Federowicz Osvaldo Fernandez Jack Fisher George Foster Rich Gale Kevin Gausman Scooter Gennett Joe Gibbon Jose Guillen Brad Gulden Jeffrey Hammonds Heath Hembree Ken Henderson Bill Henry Mike Jackson Brian Johnson Chris Jones Sherman Jones Tracy Jones Jeff Keppinger Mike LaCoss Tim Lavana Mike Léake Darren Lewis Fred Lewis Mark Lewis Whitey Lockman Dave Martinez Mike McCormick Andy McGaffigan Tony Menendez Eddie Milner Gino Minutelli Kevin Mitchell Joe Morgan Josh Osich Wandy Peralta Mark Portugal Joe Price Luis Quinones Jeff Reed Mike Remlinger Edgar Renteria Ruben Rivera Felix Rodriguez

Ron Roenicke John Roper Cody Ross Deion Sanders



Benito Santiago Bob Schmidt Daryl Spencer Harry Spilman Jerry Spradlin Mike Stanton Drew Stubbs Champ Summers Mark Sweeney Brett Tomko Alex Trevino Manny Trillo Michael Tucker Mike Vail John Vander Wal Max Venable Ben Weber Frank Williams Matt Wisler Alex Wood Al Worthington Joel Younablood Dom Zanni

**2021 RECORD:** 74-87 (4th Place, NL West)

# 2022 MANAGER: Bud Black

# I ACT TRADE WITH COLORAD

Date July 27, 2012

By Brian Sabean

Acquired ..IF Marco Scutaro & Cash Considerations
Traded ......IF Charlie Culberson

# STADIUM:

Coors Field (50,398)

#### YEAR OPENED: 1995

ADDRESS: 2001 Blake Street Denver, CO 80205

PHONE: (303) 292-0200

# ALL-TIME SERIES RESULTS VS. COLORADO

| Year | Home | Road | Total | Year | Home | Road | Total | Year | Home | Road | Total |
|------|------|------|-------|------|------|------|-------|------|------|------|-------|
| 1993 | 4-2  | 6-1  | 10-3  | 2003 | 9-1  | 3-6  | 12-7  | 2013 | 7-2  | 3-7  | 10-9  |
| 1994 | 5-2  | 2-1  | 7-3   | 2004 | 5-4  | 6-4  | 11-8  | 2014 | 5-5  | 4-5  | 9-10  |
| 1995 | 3-3  | 2-5  | 5-8   | 2005 | 6-3  | 5-4  | 11-7  | 2015 | 3-6  | 5-5  | 8-11  |
| 1996 | 6-1  | 2-4  | 8-5   | 2006 | 5-4  | 3-6  | 8-10  | 2016 | 6-4  | 4-5  | 10-9  |
| 1997 | 5-1  | 3-3  | 8-4   | 2007 | 4-5  | 4-5  | 8-10  | 2017 | 6-3  | 1-9  | 7-12  |
| 1998 | 3-3  | 2-4  | 5-7   | 2008 | 3-6  | 4-5  | 7-11  | 2018 | 6-4  | 1-8  | 7-12  |
| 1999 | 6-1  | 3-3  | 9-4   | 2009 | 7-2  | 3-6  | 10-8  | 2019 | 6-4  | 6-3  | 12-7  |
| 2000 | 6-0  | 1-6  | 7-6   | 2010 | 5-4  | 4-5  | 9-9   | 2020 | 2-2  | 2-4  | 4-6   |
| 2001 | 6-4  | 4-5  | 10-9  | 2011 | 7-2  | 6-3  | 13-5  | 2021 | 8-2  | 7-2  | 15-4  |
| 2002 | 5-4  | 6-4  | 11-8  | 2012 | 7-2  | 7-2  | 14-4  |      |      |      |       |

# Series Sweeps at San Francisco

2021

AT SAN FRANCISCO......8-2 AT COLORADO......7-2

**ALL-TIME (SINCE 1993)**OVERALL ......265-216

AT ORACLE PARK......124-73

AT COORS FIELD ......101-128

**POSTSEASON** 

OVERALL ..... 0-0

.....15-4

OVERALL .....

| Last SF 3-game sweep        |                       |
|-----------------------------|-----------------------|
| Last SF 4-game sweep        | September 17-20, 2012 |
| Last SF doubleheader sweep  | July 4, 2000          |
| Last COL 3-game sweep       | April 13-15, 2015     |
| Last COL 4-game sweep       | None                  |
| Last COL doubleheader sweep | None                  |
|                             |                       |

# Series Sweeps at Colorado

| Jerres Sweeps a             | t Cotorado           |
|-----------------------------|----------------------|
| Last SF 3-game sweep        | Septemer 24-26, 2021 |
| Last SF 4-game sweep        | July 15-17, 2019     |
| Last SF doubleheader sweep  | July 15, 2019        |
| Last COL 3-game sweep       | September 3-5, 2018  |
| Last COL 4-game sweep       | June 15-18, 2017     |
| Last COL doubleheader sweep | None                 |

# Single Game Records

| Most runs scored          | 23, September 1, 2020 at COL (23-5)  |
|---------------------------|--------------------------------------|
| Most runs allowed         |                                      |
| Largest margin of victory |                                      |
| Largest margin of defeat  | 12, September 18, 2006 at COL (8-20) |

# Longest Winning/Losing Streaks

| Longest winning streak overall     | 10 games, September 11, 2012- May 16, 2013    |
|------------------------------------|---|
| Longest winning streak at home     | 13 games, April 23, 1999-May 24, 2001         |
| Longest winning streak on the road |   |
| Longest losing streak overall      | 9 games, April 15-June 18, 2017               |
| Longest losing streak at home      | 4 games (2x), last: April 13-June 26, 2015    |
| Longest losing streak on the road  | 10 games, September 7, 2016-September 5, 2017 |

# Played for both the Giants and Rockies (All-Time)

| Cristhian Adames  |
|-------------------|
| Jeremy Affeldt    |
| Eliezer Alfonzo   |
| Tyler Anderson    |
| Manny Aybar       |
| Denny Bautista    |
| Kent Bottenfield  |
| Ellis Burks       |
| Tyler Chatwood    |
| Royce Clayton     |
| Darnell Coles     |
| Tyler Colvin      |
| Jacob Cruz        |
| Charlie Culberson |
| Steve Decker      |
| Alan Embree       |
| Bobby Estalella   |
| Shawn Estes       |

Jeff Fassero Steve Finley Andres Galarraga Rico Garcia Tom Goodwin Mark Grant Todd Greene Darryl Hamilton Jeffrey Hammonds LaTroy Hawkins Charlie Haves Matt Herges Livan Hernandez Bryan Hickerson Trenidad Hubbard Nick Hundley Connor Joe

Chris Jones

Mike Kingery Javier Lopez Kirt Manwaring Brent Mayne Jake McGee Jose Mesa Dustan Mohr Guillermo Moscoso Matt Nokes Gerardo Parra Neifi Perez J.R. Phillips Kevin Pillar Drew Pomeranz Ramon Ramirez Jeff Reed Steve Reed Matt Reynolds

Ine Roa Jonathan Sanchez Tim Scott Marco Scutaro Scott Servais Scott Service Drew Stubbs Mark Sweeney Bill Swift Mike Tauchman Julian Tavarez Yorvit Torrealba Juan Uribe John Vander Wal Jackson Williams Jay Witasick Jamey Wright

Eric Young Sr.



# Los Angeles Dodgers (NL West)

2021 RECORD: 106-56 (2nd Place, NL West, Lost NLCS)

2022 MANAGER: Dave Roberts

2021

# ALL-TIME (SINCE 1883)

#### POSTSEASON

OVERALL ......2-3 LAST FACED ......2021 (NLDS)



# LAST TRADE WITH LOS ANGELES-NL

Date August 9, 2007
By Brian Sabean

 STADIUM:

Dodger Stadium (56,000)

YEAR OPENED: 1962

ADDRESS:

1000 Vin Scully Ave. Los Angeles, CA 90012

PHONE:

(323) 224-1500

# SERIES RESULTS VS. LOS ANGELES-NL SINCE 1958

| Year | Home | Road | Total | Year | Home | Road | Total | Year | Home | Road | Total |
|------|------|------|-------|------|------|------|-------|------|------|------|-------|
| 1958 | 9-2  | 7-4  | 16-6  | 1980 | 3-6  | 2-7  | 5-13  | 2002 | 4-5  | 7-3  | 11-8  |
| 1959 | 2-9  | 6-5  | 8-14  | 1981 | 2-4  | 3-3  | 5-7   | 2003 | 8-2  | 5-4  | 13-6  |
| 1960 | 7-4  | 5-6  | 12-10 | 1982 | 4-5  | 5-4  | 9-9   | 2004 | 5-5  | 4-5  | 9-10  |
| 1961 | 8-3  | 4-7  | 12-10 | 1983 | 7-2  | 6-3  | 13-5  | 2005 | 6-4  | 4-5  | 10-9  |
| 1962 | 7-3  | 4-7  | 11-10 | 1984 | 5-4  | 3-6  | 8-10  | 2006 | 2-7  | 4-6  | 6-13  |
| 1963 | 6-3  | 3-6  | 9-9   | 1985 | 4-5  | 3-6  | 7-11  | 2007 | 2-7  | 6-3  | 8-10  |
| 1964 | 7-2  | 5-4  | 12-6  | 1986 | 6-3  | 4-5  | 10-8  | 2008 | 5-4  | 4-5  | 9-9   |
| 1965 | 4-5  | 4-5  | 8-10  | 1987 | 4-5  | 4-5  | 8-10  | 2009 | 4-5  | 3-6  | 7-11  |
| 1966 | 5-4  | 4-5  | 9-9   | 1988 | 3-6  | 3-6  | 6-12  | 2010 | 5-4  | 5-4  | 10-8  |
| 1967 | 7-2  | 6-3  | 13-5  | 1989 | 6-3  | 2-7  | 8-10  | 2011 | 5-4  | 4-5  | 9-9   |
| 1968 | 4-5  | 5-4  | 9-9   | 1990 | 5-4  | 5-4  | 10-8  | 2012 | 5-4  | 5-4  | 10-8  |
| 1969 | 7-2  | 6-3  | 13-5  | 1991 | 6-3  | 4-5  | 10-8  | 2013 | 6-3  | 5-5  | 11-8  |
| 1970 | 4-5  | 5-4  | 9-9   | 1992 | 5-4  | 6-3  | 11-7  | 2014 | 3-6  | 6-4  | 9-10  |
| 1971 | 2-7  | 4-5  | 6-12  | 1993 | 2-4  | 4-3  | 6-7   | 2015 | 8-2  | 3-6  | 11-8  |
| 1972 | 6-3  | 3-6  | 9-9   | 1994 | 4-3  | 1-2  | 5-5   | 2016 | 8-2  | 3-6  | 11-8  |
| 1973 | 5-4  | 4-5  | 9-9   | 1995 | 4-3  | 1-5  | 5-8   | 2017 | 5-5  | 3-6  | 8-11  |
| 1974 | 2-7  | 4-5  | 6-12  | 1996 | 3-3  | 3-4  | 6-7   | 2018 | 4-5  | 5-5  | 9-10  |
| 1975 | 5-4  | 3-6  | 8-10  | 1997 | 4-2  | 2-4  | 6-6   | 2019 | 3-6  | 4-6  | 7-12  |
| 1976 | 4-5  | 6-3  | 10-8  | 1998 | 4-2  | 2-4  | 6-6   | 2020 | 1-2  | 3-4  | 4-6   |
| 1977 | 1-8  | 3-6  | 4-14  | 1999 | 2-4  | 3-4  | 5-8   | 2021 | 4-5  | 6-4  | 10-9  |
| 1978 | 4-5  | 3-6  | 7-11  | 2000 | 2-4  | 3-3  | 5-7   |      |      |      |       |
| 1979 | 3-6  | 1-8  | 4-14  | 2001 | 4-5  | 4-6  | 8-11  |      |      |      |       |

# Series Sweeps at San Francisco

| Last SF 3-game sweep September 30 | )-October 2, 2016 |
|-----------------------------------|-------------------|
| Last SF 4-game sweep              | June 21-24, 2004  |
| Last SF doubleheader sweep        | . August 30, 1958 |
| Last LAD 3-game sweep             | May 21-23, 2021   |
| Last LAD 4-game sweep             | July 1-4, 1977    |
| Last LAD doubleheader sweep       | . August 27, 2020 |

# Series Sweeps at Los Angeles-NL

| Last SF 3-game sweep        | August 20-22, 2012 |
|-----------------------------|--------------------|
| Last SF 4-game sweep        | April 21-24, 1923  |
| Last SF doubleheader sweep  | September 3, 1948  |
| Last LAD 3-game sweep       | July 28-30, 2017   |
| Last LAD 4-game sweep       | June 22-25, 1995   |
| Last LAD doubleheader sweep | August 8, 1951     |

#### **Single Game Records**

| Most runs scored         |  |
|--------------------------|--|
| Most runs allowed        |  |
|                          |  |
| Largest margin of defeat |  |


# Longest Winning/Losing Streaks

| Longest winning streak overall     | 12 games, October 2, 1937-July 4, 1938      |
|------------------------------------|---|
| Longest winning streak at home     |   |
| Longest winning streak on the road |   |
| Longest losing streak overall      |   |
| Longest losing streak at home      | 13 games, August 1, 1976-September 20, 1977 |
| Longest losing streak on the road  | 12 games, August 5, 1942-June 23, 1943      |

358

#### Played for both the Giants and Dodgers (1958-present)

Tony Abreu Doyle Alexander Wilson Alvarez Dave Anderson Dusty Baker Todd Benzinger Troy Brohawn



Enos Cabell

Gary Carter Dennis Cook Kevin Correia Jose Cruz Jr. Charlie Culberson Eric Davis Ron Davis Ivan DeJesus Dick Dietz Tim Federowicz Steve Finley Len Gabrielson Phil Garner Ed Goodson Tom Goodwin Jim Gott Marquis Grissom Brad Gulden Tom Haller

Matt Herges Roberto Hernandez Orel Hershiser Shea Hillenbrand Trenidad Hubbard David Huff Ron Hunt Stan Javier Brian Johnson Von Joshua Scott Kazmir Mike Kickham Jeff Kent Norm Larker Ricky Ledee Jeffrey Leonard Darren Lewis Kenny Lofton Bill Madlock Candy Maldonado Juan Marichal Ramon Martinez Brent Mayne Mike McCormick Jake McGee Justin Miller Guillermo Mota Manny Mota Bill Mueller Terry Mulholland **Bill North** Al Oliver Nate Oliver Russ Ortiz Rick Parker Brad Penny Joe Pignatano Dave Roberts Felix Rodriauez Ron Roenicke Sergio Romo Cody Ross Justin Ruggiano F.P. Santangelo Jason Schmidt

Dick Schofield Jimmie Sherfy Reggie Smith Cory Snyder Elias Sosa Daryl Spencer Darryl Strawberry Eric Surkamp Mark Sweeney Jack Taschner Ryan Theriot Derrel Thomas Gary Thomasson Brett Tomko Alex Trevino



Mike Vail Eugenio Velez Pat Venditte Jose Vizcaino Tony Watson Brad Wellman Terry Whitfield Rick Wilkins Brian Wilson Alex Wood Jamey Wright Eric Young Sr.

2021 RECORD: 67-95 (4th Place, NL East) 2022 MANAGER: Don Mattingly

#### 2021

| OVERALL 4         | -3  |
|-------------------|-----|
| AT SAN FRANCISCO3 | - 1 |
| AT MIAMI 1        | -2  |

#### **ALL-TIME (SINCE 1993)**

| OVERALL1         | 10 | 6-    | 91 |
|------------------|----|-------|----|
| AT ORACLE PARK   | 3  | 7 - : | 32 |
| AT MADLING DADI/ | 11 | n_    | 17 |

#### POSTSEASON

| OVERALL            | 1-6  |
|--------------------|------|
| LAST FACED 2003 (N | LDS) |



#### LAST TRADE WITH MIAMI

| ••••• |                   |
|-------|-------------------|
| Date  | December 20, 2014 |
| Ву    | Brian Sabean      |
|       |                   |

Acquired ...... IF Casey McGehee Traded ......RHP Kendry Flores & RHP Luis Castillo

#### STADIUM:

Marlins Park (37,422)

## YEAR OPENED: 2012

#### ADDRESS:

#### 501 Marlins Way Miami, FL 33125

#### PHONE:

(305) 480-1300

#### ALL-TIME SERIES RESULTS VS. MIAMI

| Year | Home | Road | Total | Year | Home | Road | Total | Year | Home | Road | Total |
|------|------|------|-------|------|------|------|-------|------|------|------|-------|
| 1993 | 4-2  | 4-2  | 8-4   | 2003 | 2-1  | 3-0  | 5-1   | 2013 | 1-3  | 2-1  | 3-4   |
| 1994 | 2-1  | 2-1  | 4-2   | 2004 | 3-1  | 2-1  | 5-2   | 2014 | 2-2  | 2-1  | 4-3   |
| 1995 | 2-4  | 1-1  | 3-5   | 2005 | 1-2  | 1-2  | 2-4   | 2015 | 2-2  | 0-3  | 2-5   |
| 1996 | 5-1  | 2-4  | 7-5   | 2006 | 2-1  | 1-2  | 3-3   | 2016 | 2-1  | 2-1  | 4-2   |
| 1997 | 4-2  | 2-3  | 6-5   | 2007 | 2-1  | 4-0  | 6-1   | 2017 | 0-3  | 1-2  | 1-5   |
| 1998 | 3-0  | 6-0  | 9-0   | 2008 | 2-1  | 1-2  | 3-3   | 2018 | 2-1  | 1-3  | 3-4   |
| 1999 | 5-1  | 0-3  | 5-4   | 2009 | 2-1  | 2-2  | 4-3   | 2019 | 2-1  | 1-2  | 3-3   |
| 2000 | 2-1  | 4-2  | 6-3   | 2010 | 2-2  | 3-0  | 5-2   | 2020 |      |      |       |
| 2001 | 3-0  | 1-2  | 4-2   | 2011 | 0-3  | 2-1  | 2-4   | 2021 | 3-1  | 1-2  | 4-3   |
| 2002 | 2-1  | 1-3  | 3-4   | 2012 | 0-3  | 2-2  | 2-5   |      |      |      |       |

#### Series Sweeps at San Francisco

| Last SF 3-game sweepAugust 14-16, 2001 |
|--|
| Last SF 4-game sweepNone               |
| Last SF doubleheader sweepNone         |
| Last MIA 3-game sweep July 7-9, 2017   |
| Last MIA 4-game sweepNone              |
| Last MIA doubleheader sweepNone        |

#### Series Sweens at Miami

| Jei les Jweeps              | at Miaiiii           |
|-----------------------------|----------------------|
| Last SF 3-game sweep        | May 4-6, 2010        |
| Last SF 4-game sweep        | August 17-20, 2007   |
| Last SF doubleheader sweep  | None                 |
| Last MIA 3-game sweep       | June 30-July 2, 2015 |
| Last MIA 4-game sweep       | None                 |
| Last MIA doubleheader sweep | May 25, 2008         |

#### **Single Game Records**

| Most runs scored | 14 (4x), last: August 16, 2013 vs. MIA (14-10) |
|------------------|--|
|                  |  |
|                  |  |
|                  | 12. July 23, 2005 vs. MIA (4-16)               |

#### Longest Winning/Losing Streaks

| Longest winning streak overall     |   |
|------------------------------------|---|
| Longest winning streak at home     |   |
| Longest winning streak on the road | 6 games (2x), last: May 31, 2006-May 23, 2008 |
| Longest losing streak overall      | 5 games, July 29, 2010-August 12, 2011        |
| Longest losing streak at home      | 9 games, July 29, 2010-June 21, 2013          |
| Longest losing streak on the road  | 5 games, May 16, 2001-August 18, 2002         |

#### Played for both the Giants and Marlins (All-Time)

| Moises Alou        |
|--------------------|
| Luis Aquino        |
| Manny Aybar        |
| Kyle Barraclough   |
| Armando Benitez    |
| Rob Brantly        |
| John Burkett       |
| Dennis Cook        |
| Erik Cordier       |
| Alejandro De Aza   |
| Steve Decker       |
| Anthony DeSclafani |
| Adam Duvall        |
| Sam Dyson          |

Jeff Francoeur
Jarlín García
Mark Gardner
Chad Gaudin
Cole Gillespie
Cody Hall
Tyler Heineman
Clay Hensley
Matt Herges
Gorkys Hernandez
Livan Hernandez
Mike Jeffcoat
John Johnstone
Todd Linden

Vin Mazzaro Casey McGehee Randy Messenger Justin Miller Bryan Morris Michael Morse Guillermo Mota Robb Nen Steven Okert Joe Panik Brad Penny Yusmeiro Petit Julio Ramirez Pat Rapp Edgar Renteria Rich Rodriguez Sergio Romo Sandy Rosario Cody Ross Justin Ruggiano Benito Santiago Donovan Solano Julian Tavarez Dan Uggla Pat Venditte Nick Vincent Ed Vosberg Todd Wellemeyer

SFGIANTS.COM

OPPONENTS

#### 2021

 OVERALL
 3-4

 AT SAN FRANCISCO
 1-3

 AT MILWAUKEE
 2-1

#### **ALL-TIME (SINCE 1998)**

| ALL TIME (SINCE I      | ,,,,   |
|------------------------|--------|
| OVERALL                | .90-75 |
| AT ORACLE PARK         | .41-28 |
| AT AMER. FAMILY FIELD. | .37-35 |

#### POSTSEASON

OVERALL ......0-0

# S

Milwaukee Brewers (NL Central)
2021 RECORD: 95-67 (1st Place, NL Central, Lost NLDS)

#### LAST TRADE WITH MILWAUKEE

| Date | July 31, 2019 |
|------|---------------|
| Ву   | Farhan Zaid   |
|      |               |

Acquired ......IF Mauricio Dubón
Traded ......LHP Drew Pomeranz & RHP Ray Black

American Family Field (41,900)

## YEAR OPENED: 2001

#### ADDRESS:

One Brewers Way Milwaukee, WI 53214

#### PHONE:

(414) 902-4400

#### ALL-TIME SERIES RESULTS VS. MILWAUKEE

| Year | Home | Road | Total | Year | Home | Road | Total | Year | Home | Road | Total |
|------|------|------|-------|------|------|------|-------|------|------|------|-------|
| 1998 | 2-1  | 2-4  | 4-5   | 2007 | 3-0  | 2-4  | 5-4   | 2017 | 2-1  | 2-2  | 4-3   |
| 1999 | 2-4  | 3-0  | 5-4   | 2008 | 0-3  | 0-3  | 0-6   | 2018 | 1-3  | 0-3  | 1-6   |
| 2000 | 3-0  | 3-3  | 6-3   | 2009 | 2-1  | 3-3  | 5-4   | 2019 | 2-1  | 2-1  | 4-2   |
| 2001 | 3-3  | 1-2  | 4-5   | 2010 | 1-2  | 4-0  | 5-2   | 2020 |      |      |       |
| 2002 | 2-1  | 3-0  | 5-1   | 2011 | 2-1  | 1-2  | 3-3   | 2021 | 1-3  | 2-1  | 3-4   |
| 2003 | 2-1  | 3-0  | 5-1   | 2012 | 2-1  | 2-1  | 4-2   |      |      |      |       |
| 2004 | 2-1  | 3-0  | 5-1   | 2013 | 2-2  | 0-3  | 2-5   |      |      |      |       |
| 2005 | 1-2  | 2-2  | 3-4   | 2014 | 3-0  | 1-2  | 4-2   |      |      |      |       |
| 2006 | 2-1  | 1-5  | 3-6   | 2015 | 2-1  | 3-0  | 5-1   |      |      |      |       |
| 2007 | 3-0  | 2-4  | 5-4   | 2016 | 3-0  | 2-1  | 5-1   |      |      |      |       |

#### Series Sweeps at San Francisco

| Last SF 3-game sweep        | June 13-15, 2016 |
|-----------------------------|------------------|
| Last SF 4-game sweep        |                  |
| Last SF doubleheader sweep  |                  |
| Last MIL 3-game sweep       | July 18-20, 2008 |
| Last MIL 4-game sweep       |                  |
| Last MIL doubleheader sweep | None             |
|                             |                  |

#### Series Sweeps at Milwaukee

| Last SF 3-game sweep      | May 25-27, 2015       |
|---------------------------|-----------------------|
| Last SF 4-game sweep      | July 5-8, 2010        |
| Last SF doubleheader swee | epNone                |
| Last MIL 3-game sweep     | September 7-9, 2018   |
| Last MIL 4-game sweep     | September 21-24, 2006 |
| Last MIL doubleheader swe | epNone                |
|                           |                       |

#### Single Game Records

| Most runs scored          | 16, May 21, 2000 at MIL (16-10)            |
|---------------------------|--|
| Most runs allowed         | 13 (3x), last: April 4, 2008 at MIL (4-13) |
| Largest margin of victory |  |
| Largest margin of defeat  | 10, July 7, 2001 vs. MIL (3-13)            |

#### Longest Winning/Losing Streaks

| Longest winning streak overall    | 7 games (2x), last: August 29, 2014-July 27, 2015 |
|-----------------------------------|---|
| Longest winning streak at home    | 5 games (3x), last: July 29, 2015-August 21, 2017 |
|                                   | 11 games, September 20, 2002-July 29, 2005        |
| Longest losing streak overall     |   |
| Longest losing streak at home     |   |
| Longest losing streak on the road |   |

#### Played for both the Giants and Brewers (All-Time)

Andy Allanson Felipe Alou Norichika Aoki Tyler Austin Steve Barber Kevin Bass David Bell Ray Black Bobby Bolin Ollie Brown Dave Burba Bob Burda Mike Caldwell Jose Cardenal Vinnie Chulk Royce Clayton Danny Darwin Mark Davis

Rob Deer Alex Diaz Mauricio Dubon Ray Durham Leo Estrella Mike Felder Wayne Franklin Scooter Gennett Marguis Grissom Jandel Gustave Bill Hall Darryl Hamilton Jeffrey Hammonds Vic Harris LaTroy Hawkins Charlie Hayes Bob Heise

Doug Henry

Livan Hernandez Aaron Hill Travis Ishikawa Jay Jackson Marcus Jensen Chris Jones Von Joshua Jeff Juden Matt Kinney Brad Komminsk Erik Kratz Tom Lampkin Dave LaPoint Mark Leiter Jeffrey Leonard Randy Lerch Scott Linebrink Frank Linzy

Candy Maldonado Mike Matheny Casey McGehee John Morris Guillermo Mota Rafael Novoa Gerardo Parra Bronswell Patrick Drew Pomeranz Neil Ramirez Cody Ransom Michael Reed Ernest Riles Jimmy Rosario Ray Sadecki Alex Sanchez Dick Schofield Burch Smith

Will Smith Justin Smoak Lary Sorensen Hunter Strickland Andrew Susac Mark Sweeney Julian Tavarez Yorvit Torrealba Salomon Torres John Vander Wal Stephen Voat Steve Whitaker Floyd Wicker Jim Wohlford Jamey Wright Eric Young Sr.

**2021 RECORD:** 77-85 (3rd Place, NL East)

2022 MANAGER: Buck Showalter

# **2021**OVERALL .......5-1 AT SAN FRANCISCO......2-1

## AT NEW YORK ...... 3-0 **ALL-TIME (SINCE 1962)**

| OVERALL        | 336-288 |
|----------------|---------|
| AT ORACLE PARK | (38-32  |
| AT CITI FIFI D | 23-17   |

#### POSTSEASON

0VERALL ......2-3 LAST FACED .....2000 (NLDS)



#### LAST TRADE WITH NEW YORK-NL

| Date | August 2, 2020 |
|------|----------------|
| Ву   | Farhan Zaidi   |

 Acquired
 RHP Jordan Humphreys

 Traded
 OF Billy Hamilton

STADIUM: Citi Field

(41,922) YEAR OPENED:

#### 2009 ADDRESS:

41 Seaver Way Flushing, NY 11368

#### PHONE:

(718) 507-8499

#### ALL TIME SERIES RESULTS VS. NEW YORK-NL

| Year | Home | Road | Total | Year | Home | Road | Total | Year | Home | Road | Total |
|------|------|------|-------|------|------|------|-------|------|------|------|-------|
| 1962 | 7-2  | 7-2  | 14-4  | 1984 | 3-3  | 5-1  | 8-4   | 2006 | 1-2  | 2-1  | 3-3   |
| 1963 | 7-2  | 5-4  | 12-6  | 1985 | 2-4  | 2-4  | 4-8   | 2007 | 1-2  | 1-2  | 2-4   |
| 1964 | 5-4  | 6-3  | 11-7  | 1986 | 2-4  | 3-3  | 5-7   | 2008 | 1-2  | 0-3  | 1-5   |
| 1965 | 6-3  | 7-2  | 13-5  | 1987 | 1-5  | 2-4  | 3-9   | 2009 | 1-3  | 2-2  | 3-5   |
| 1966 | 4-5  | 5-4  | 9-9   | 1988 | 5-1  | 3-3  | 8-4   | 2010 | 3-1  | 1-2  | 4-3   |
| 1967 | 7-2  | 6-3  | 13-5  | 1989 | 5-1  | 4-2  | 9-3   | 2011 | 2-1  | 2-1  | 4-2   |
| 1968 | 6-3  | 5-4  | 11-7  | 1990 | 4-2  | 1-5  | 5-7   | 2012 | 1-3  | 3-1  | 4-4   |
| 1969 | 3-3  | 1-5  | 4-8   | 1991 | 4-2  | 2-4  | 6-6   | 2013 | 0-3  | 2-1  | 2-4   |
| 1970 | 3-3  | 3-3  | 6-6   | 1992 | 1-5  | 1-5  | 2-10  | 2014 | 3-0  | 3-1  | 6-1   |
| 1971 | 4-2  | 4-2  | 8-4   | 1993 | 4-2  | 4-2  | 8-4   | 2015 | 1-2  | 2-1  | 3-3   |
| 1972 | 2-4  | 2-4  | 4-8   | 1994 | 2-4  | 4-2  | 6-6   | 2016 | 2-2- | 1-2  | 3-4   |
| 1973 | 4-2  | 3-3  | 7-5   | 1995 | 4-3  | 4-2  | 8-5   | 2017 | 0-3  | 1-2  | 1-5   |
| 1974 | 3-3  | 3-3  | 6-6   | 1996 | 4-2  | 2-4  | 6-6   | 2018 | 1-2  | 2-2  | 3-4   |
| 1975 | 3-3  | 1-5  | 4-8   | 1997 | 3-2  | 5-1  | 8-3   | 2019 | 3-1  | 1-2  | 4-3   |
| 1976 | 2-4  | 3-3  | 5-7   | 1998 | 4-2  | 1-2  | 5-4   | 2020 |      |      |       |
| 1977 | 3-3  | 2-4  | 5-7   | 1999 | 1-2  | 1-5  | 2-7   | 2021 | 2-1  | 3-0  | 5-1   |
| 1978 | 4-2  | 5-1  | 9-3   | 2000 | 4-0  | 1-3  | 5-3   |      |      |      |       |
| 1979 | 3-3  | 1-5  | 4-8   | 2001 | 3-0  | 1-3  | 4-3   |      |      |      |       |
| 1980 | 5-1  | 4-2  | 9-3   | 2002 | 3-0  | 3-0  | 6-0   |      |      |      |       |
| 1981 | 2-1  | 2-1  | 4-2   | 2003 | 2-2  | 0-2  | 2-4   |      |      |      |       |
| 1982 | 4-2  | 4-2  | 8-4   | 2004 | 2-1  | 0-3  | 2-4   |      |      |      |       |
| 1983 | 3-3  | 4-2  | 7-5   | 2005 | 2-1  | 1-2  | 3-3   |      |      |      |       |

#### Series Sweeps at San Francisco

| Last SF 3-game sweep        | June 6-8, 2014   |
|-----------------------------|------------------|
| Last SF 4-game sweep        | May 1-4, 2000    |
| Last SF doubleheader sweep  | May 19, 1996     |
| Last NYM 3-game sweep       | June 23-25, 2017 |
| Last NYM 4-game sweep       | None             |
| Last NYM doubleheader sweep | June 13, 1976    |

#### Series Sweeps at New York-NL

| Last SF 3-game sweep August 24-26, 20      | 21 |
|--|----|
| Last SF 4-game sweepJune 1-3, 19           |    |
| Last SF doubleheader sweep                 |    |
| Last NYM 3-game sweepJuly 8-10, 20         |    |
|  |    |
| Last NYM 4-game sweepAugust 30-Sept. 2, 19 |    |
| Last NYM doubleheader sweep July 13, 19    | 19 |

#### **Single Game Records**

| Most runs scored          | 17, May 4, 1963 at NY (17-4)  |
|---------------------------|-------------------------------|
| Most runs allowed         |                               |
| Largest margin of victory |                               |
| Largest margin of defeat  | 13, June 1, 1992 at NY (1-14) |


#### **Longest Winning/Losing Streaks**

| Longest winning streak overall     |   |
|------------------------------------|---|
| Longest winning streak at home     |   |
| Longest winning streak on the road | 6 games, August 28, 1983-August 25, 1984          |
| Longest losing streak overall      | 8 games (2x) last: June 3, 2008-May 16, 2009      |
| Longest losing streak at home      | 5 games (4x), last: August 20, 2016-June 25, 2017 |
| Longest losing streak on the road  | 6 games (2x), last: August 12, 2003-June 4, 2005  |

362 — SFGIANTS.COM


#### Played for both the Giants and Mets (All-Time)

David Aardsma Edgardo Alfonzo Jesus Alou Moises Alou Aaron Altherr Norichika Aoki Joaquin Arias Scott Atchison Manny Aybar Kevin Bass Carlos Beltran



Juan Berenguer Eddie Bressoud Terry Bross Brett Butler Marlon Byrd Jose Cardénal Mark Carreon Gary Carter Alberto Castillo Dennis Cook Rajai Davis Alejandro De Aza Wilson Delgado Mark Dewey Shawon Dunston Jim Dwyer Shawn Estes Pete Falcone Jack Fisher Wilmer Flores Tim Foli George Foster Jeff Francoeur

Kenny Greer Eric Gunderson Darryl Hamilton LaTroy Hawkins Bob Heise Heath Hembree Ken Henderson Bob Hendley Doug Henry Ron Herbel Livan Hernandez Roberto Hernandez Tom Herr Orel Hershiser Chuck Hiller Ron Hunt Austin Jackson Chris Jones



Sherman Jones

Jeff Keppinger Dave Kingman Hobie Landrith Ricky Ledee Fred Lewis Ken MacKenzie **Dave Marshall** lim Marshall Jerry Martin Ramon Martinez Roger Mason Brent Mayne Willie Mays Butch Metzger Pat Misch

Kevin Mitchell Johnny Monell Willie Montanez Guillermo Mota Xavier Nadv Eduardo Nunez Tom O'Malley Angel Pagan Joe Panik Rick Parker Mike Phillips Kevin Pillar Joe Pignatano Gary Rajsich Neil Ramirez Ramon Ramirez Steve Reed Mike Remlinger Dave Roberts Rich Rodriguez Don Rose Justin Ruggiano Ray Sadecki Rey Sanchez Mackey Sasser Dan Schatzeder Marco Scutaro **Bob Shaw** Tsuyoshi Shinjo Warren Spahn Mike Stanton John Stephenson Darryl Strawberry Hunter Strickland Ruben Tejada Rusty Tillman Andres Torres Alex Trevino Nick Tropeano Michael Tucker Juan Uribe Mike Vail Jose Vizcaino Tvler Walker Allen Watson Rick Wilkins Charlie Williams Joel Youngblood

# Philadelphia Phillies (NL East)

2021 RECORD: 82-80 (2nd Place, NL East)

2022 MANAGER: Joe Girardi

AT PHILADELPHIA ......2-1 **ALL-TIME (SINCE 1883)** 

POSTSEASON

UAST FACED ......2010 (NLCS)



#### **LAST TRADE WITH PHILADELPHIA**

| Date Ja | anuary 9, 2021 |
|---------|----------------|
| Ву      | Farhan Zaidi   |

Acquired ......RHP Carson Ragsdale Traded ......RHP Sam Coonrod

STADIUM:

Citizens Bank Park (43,651)

YEAR OPENED:

2004

ADDRESS:

1 Citizens Bank Way Philadelphia, PA 19148

PHONE:

(215) 463-6000

#### SERIES RESULTS VS. PHILADELPHIA SINCE 1958

| Year | Home | Road  | Total  | Year | Home | Road | Total | Year | Home | Road | Total |
|------|------|-------|--------|------|------|------|-------|------|------|------|-------|
| 1958 | 7-4  | 7-4   | 14-8   | 1980 | 2-4  | 4-2  | 6-6   | 2002 | 2-1  | 1-2  | 3-3   |
| 1959 | 7-4  | 6-5   | 13-9   | 1981 | 2-1  | 1-3  | 3-4   | 2003 | 2-1  | 1-2  | 3-3   |
| 1960 | 8-3  | 6-5   | 14-8   | 1982 | 1-5  | 1-5  | 2-10  | 2004 | 1-2  | 3-0  | 4-2   |
| 1961 | 5-6  | 9-2-1 | 14-8-1 | 1983 | 4-2  | 3-3  | 7-5   | 2005 | 1-2  | 0-3  | 1-5   |
| 1962 | 7-2  | 6-3   | 13-5   | 1984 | 1-5  | 3-3  | 4-8   | 2006 | 1-2  | 0-3  | 1-5   |
| 1963 | 5-4  | 5-4   | 10-8   | 1985 | 4-2  | 2-4  | 6-6   | 2007 | 2-2  | 2-2  | 4-4   |
| 1964 | 3-6  | 5-4   | 8-10   | 1986 | 3-3  | 0-6  | 3-9   | 2008 | 2-1  | 1-2  | 3-3   |
| 1965 | 5-4  | 5-4   | 10-8   | 1987 | 5-1  | 5-1  | 10-2  | 2009 | 3-1  | 1-2  | 4-3   |
| 1966 | 5-4  | 3-6   | 8-10   | 1988 | 4-2  | 1-5  | 5-7   | 2010 | 2-1  | 1-2  | 3-3   |
| 1967 | 6-4  | 4-4   | 10-8   | 1989 | 4-2  | 4-2  | 8-4   | 2011 | 1-3  | 2-1  | 3-4   |
| 1968 | 5-4  | 4-5   | 9-9    | 1990 | 3-3  | 1-5  | 4-8   | 2012 | 2-1  | 2-1  | 4-2   |
| 1969 | 6-0  | 3-3   | 9-3    | 1991 | 4-2  | 2-4  | 6-6   | 2013 | 1-2  | 2-1  | 3-3   |
| 1970 | 2-4  | 2-4   | 4-8    | 1992 | 5-1  | 4-2  | 9-3   | 2014 | 2-1  | 3-1  | 5-2   |
| 1971 | 3-3  | 3-3   | 6-6    | 1993 | 4-2  | 4-2  | 8-4   | 2015 | 3-0  | 2-1  | 5-1   |
| 1972 | 3-3  | 3-3   | 6-6    | 1994 | 5-1  | 3-3  | 8-4   | 2016 | 2-1  | 1-2  | 3-3   |
| 1973 | 5-1  | 2-4   | 7-5    | 1995 | 5-1  | 1-5  | 6-6   | 2017 | 2-2  | 1-2  | 3-4   |
| 1974 | 2-4  | 2-4   | 4-8    | 1996 | 3-3  | 3-3  | 6-6   | 2018 | 3-0  | 0-4  | 3-4   |
| 1975 | 3-3  | 2-4   | 5-7    | 1997 | 4-2  | 4-1  | 8-3   | 2019 | 3-1  | 1-2  | 4-3   |
| 1976 | 4-2  | 2-4   | 6-6    | 1998 | 2-2  | 4-0  | 6-2   | 2020 |      |      |       |
| 1977 | 1-5  | 2-4   | 3-9    | 1999 | 4-0  | 2-2  | 6-2   | 2021 | 2-1  | 2-1  | 4-2   |
| 1978 | 5-1  | 1-5   | 6-6    | 2000 | 6-0  | 1-2  | 7-2   |      |      |      |       |
| 1979 | 4-2  | 2-4   | 6-6    | 2001 | 2-1  | 1-2  | 3-3   |      |      |      |       |

|        | _       | _        |           |
|--------|---------|----------|-----------|
| Corioc | Curonna | 2+ C 2 P | Francisco |
|        |         |          |           |

| Last SF 3-game sweep            | June 1-3, 2018     |
|---------------------------------|--------------------|
| Last SF 4-game sweep August 30- | -September 2, 1999 |
| Last SF doubleheader sweep      | July 7, 1992       |
| Last PHI 3-game sweep           | May 18-20, 1984    |
| Last PHI 4-game sweep           | August 6-8, 1943   |
| Last PHI doubleheader sweep     | Julv 14. 1974      |

364

#### Series Sweeps at Philadelphia

| Last SF 3-game sweep        | August 13-15, 2004     |
|-----------------------------|------------------------|
| Last SF 4-game sweep        | July 31-August 3, 1998 |
| Last SF doubleheader sweep  | July 31, 1970          |
| Last PHI 3-game sweep       | May 5-7, 2006          |
| Last PHI 4-game sweep       | May 7-10, 2018         |
| Last PHI doubleheader sweep | August 1, 1970         |

#### **Single Game Records**

| Most runs scored          | 29, June 15, 1887 vs. PHI (29-1)  |
|---------------------------|-----------------------------------|
| Most runs allowed         | 23, August 15, 1895 at PHI (9-23) |
| Largest margin of victory |                                   |
| Largest margin of defeat  |                                   |
| 3 3                       |                                   |


#### **Longest Winning/Losing Streaks**

| Longest winning streak overall     |                                      |
|------------------------------------|--------------------------------------|
| Longest winning streak at home     |                                      |
| Longest winning streak on the road |                                      |
| Longest losing streak overall      | 10 games, May 30 (1)-August 29, 1902 |
| Longest losing streak at home      | 7 games, May 3, 1970-June 6, 1971    |
| Longest losing streak on the road  | 9 games, July 4, 1953-May 21, 1954   |

SFGIANTS.COM

### Played for both the Giants and Phillies (1958-present)

Jose Alvarez Aaron Altherr Kim Batiste Steve Bedrosian David Bell Mike Benjamin Brian Bocock Kent Bottenfield John Bowker



Rob Brantly Brad Brink Chris Brock Ollie Brown



**Emmanuel Burriss** Marlon Byrd

Jose Cardenal Steve Carlton Jimmie Coker Dennis Cook Sam Coonrod Kevin Correia Felipe Crespo Chase d'Arnaud Mark Davis Ivan DeJesus Jim Deshaies Bobby Estalella Scott Eyre Pedro Feliz Mike Fontenot Jeff Francoeur Kevin Frandsen Steve Frey Aaron Fultz Wayne Gomes Ruben Gomez Dick Groat Charlie Hayes Jim Hegan Heath Hembree Roberto Hernandez Tom Herr Chuck Hiller Al Holland

Mike Jackson Chris James Stan Javier Jerry Johnson Jeff Juden Erik Kratz Mike Krukow Harvey Kuenn Dave LaPoint Ricky Ledee Mark Leiter Randy Lerch Mark Lewis Frank Linzy Kenny Lofton Garry Maddox Jerry Martin Renie Martin Ramon Martinez Roger Mason Gary Matthews Andrew McCutchen Francisco Melendez Jose Mesa Willie Montanez Joe Morgan John Morris Terry Mulholland Randy O'Neal Al Óliver Jose Pagan Hunter Pence Dave Philley J.R. Phillips Mark Portugal Brian Powell Dave Rader Cody Ransom Joe Roa Craig Robinson Don Robinson Felix Rodriguez Ron Roenicke Aaron Rowand Darin Ruf Aleiandro Sanchez **Jack Sanford** Benito Santiago Steve Scarsone Dan Schatzeder Nate Schierholtz Scott Service Drew Smyly Billy Sorrell Jerry Spradlin Jack Taschner Derrel Thomas Valmy Thomas Manny Trillo Michael Tucker Nick Vincent Ed Vosberg Tyler Walker Bill White Jerome Williams Tim Worrell

**2021 RECORD:** 61-101 (5th Place, NL Central)

2022 MANAGER: Derek Shelton

#### 

## AT PITTSBURGH ......2-2 ALL-TIME (SINCE 1887)

#### POSTSEASON

| OVERALL2             | -3 |
|----------------------|----|
| LAST FACED 1971 (NLC | S) |



#### LAST TRADE WITH PITTSBURGH

| Date<br>By | January 15, 2018 |
|------------|------------------|
| Acquired   |                  |

**Traded** ...... RHP Kyle Crick & OF Bryan Reynolds

STADIUM: PNC Park

(38,362) YEAR OPENED:

## 2001 ADDRESS:

115 Federal Street Pittsburgh, PA 15212

#### PHONE:

(412) 323-5000

#### SERIES RESULTS VS. PITTSBURGH SINCE 1958

| Year | Home | Road  | Total  | Year | Home | Road | Total | Year | Home | Road | Total |
|------|------|-------|--------|------|------|------|-------|------|------|------|-------|
| 1958 | 6-5  | 4-7   | 10-12  | 1980 | 2-4  | 2-4  | 4-8   | 2002 | 2-1  | 2-1  | 4-2   |
| 1959 | 7-4  | 5-6   | 12-10  | 1981 | 4-0  | 3-3  | 7-3   | 2003 | 2-1  | 2-1  | 4-2   |
| 1960 | 5-6  | 3-8-1 | 8-14-1 | 1982 | 3-3  | 3-3  | 6-6   | 2004 | 0-3  | 1-2  | 1-5   |
| 1961 | 7-4  | 5-6   | 12-10  | 1983 | 3-3  | 3-3  | 6-6   | 2005 | 1-2  | 3-0  | 4-2   |
| 1962 | 8-1  | 3-6   | 11-7   | 1984 | 6-0  | 0-6  | 6-6   | 2006 | 1-3  | 0-3  | 1-6   |
| 1963 | 8-1  | 5-4   | 13-5   | 1985 | 5-1  | 4-2  | 9-3   | 2007 | 0-3  | 2-1  | 2-4   |
| 1964 | 5-4  | 5-4   | 10-8   | 1986 | 4-2  | 4-2  | 8-4   | 2008 | 2-1  | 0-3  | 2-4   |
| 1965 | 6-3  | 1-8-1 | 7-11-1 | 1987 | 3-3  | 3-3  | 6-6   | 2009 | 3-0  | 1-2  | 4-2   |
| 1966 | 4-5  | 7-2   | 11-7   | 1988 | 3-3  | 1-5  | 4-8   | 2010 | 2-1  | 2-1  | 4-2   |
| 1967 | 7-2  | 3-6   | 10-8   | 1989 | 4-2  | 3-3  | 7-5   | 2011 | 1-2  | 2-1  | 3-3   |
| 1968 | 4-5  | 7-2   | 11-7   | 1990 | 1-5  | 3-3  | 4-8   | 2012 | 2-1  | 1-2  | 3-3   |
| 1969 | 3-3  | 4-2   | 7-5    | 1991 | 2-4  | 3-3  | 5-7   | 2013 | 2-2  | 1-2  | 3-4   |
| 1970 | 5-1  | 3-3   | 8-4    | 1992 | 5-1  | 1-5  | 6-6   | 2014 | 1-2  | 1-2  | 2-4   |
| 1971 | 5-1  | 4-2   | 9-3    | 1993 | 3-3  | 4-2  | 7-5   | 2015 | 0-3  | 1-3  | 1-6   |
| 1972 | 2-4  | 1-5   | 3-9    | 1994 | 3-0  | 2-1  | 5-1   | 2016 | 0-3  | 3-1  | 3-4   |
| 1973 | 3-3  | 4-2   | 7-5    | 1995 | 4-2  | 2-4  | 6-6   | 2017 | 2-1  | 3-0  | 5-1   |
| 1974 | 2-4  | 2-4   | 4-8    | 1996 | 0-7  | 4-1  | 4-8   | 2018 | 2-2  | 1-2  | 3-4   |
| 1975 | 5-1  | 2-4   | 7-5    | 1997 | 2-4  | 1-4  | 3-8   | 2019 | 1-3  | 1-2  | 2-5   |
| 1976 | 3-3  | 0-6   | 3-9    | 1998 | 6-0  | 1-2  | 7-2   | 2020 |      |      |       |
| 1977 | 5-1  | 5-1   | 10-2   | 1999 | 2-1  | 3-3  | 5-4   | 2021 | 1-2  | 2-2  | 3-4   |
| 1978 | 4-2  | 4-2   | 8-4    | 2000 | 3-1  | 3-1  | 6-2   |      |      |      |       |
| 1979 | 0-6  | 3-3   | 3-9    | 2001 | 3-0  | 2-1  | 5-1   |      |      |      |       |

#### Series Sweeps at San Francisco

| Last SF 3-game sweep       | July 27-29, 2009      |
|----------------------------|-----------------------|
| Last SF 4-game sweep       | September 21-24, 1998 |
| Last SF doubleheader sweep | June 19, 1977         |
| Last PIT 3-game sweep      | August 15-17, 2016    |
| Last PIT 4-game sweep      | September 12-15, 1996 |
| Last PIT doubleheader swee | pSeptember 15, 1996   |

#### Series Sweeps at Pittsburgh

| Last SF 3-game sweep        | June 30-July 2, 2017 |
|-----------------------------|----------------------|
| Last SF 4-game sweep        | May 20-22, 1955      |
| Last SF doubleheader sweep  | July 6, 1987         |
| Last PIT 3-game sweep       | May 6-8, 2008        |
| Last PIT 4-game sweep       | July 14-17, 1988     |
| Last PIT doubleheader sween | July 13 1984         |

#### Single Game Records

| Most runs scored          |                                |
|---------------------------|--------------------------------|
| Most runs allowed         |                                |
| Largest margin of victory |                                |
| Largest margin of defeat  | 17, June 6, 1943 at PIT (1-18) |

#### Longest Winning/Losing Streaks


| Longest winning streak overall     |   |
|------------------------------------|---|
| Longest winning streak at home     |   |
| Longest winning streak on the road | 8 games, September 16, 1911-July 19, 1912           |
| Longest losing streak overall      | 12 games, July 4 (2)-September 25, 1901             |
| Longest losing streak at home      |   |
| Longest losing streak on the road  | 8 games (3x), last: August 19, 1975-August 29, 1976 |

366


#### Played for both the Giants and Pirates (1958-present)

Gary Alexander Matty Alou Moises Alou Tyler Anderson Denny Bautista Mike Benjamin Brian Boehringer Barry Bonds John Bowker Marlon Byrd Melky Cabrera Trevor Cahill Ernie Camacho Jose Castillo Jason Christiansen Joe Coleman Darnell Coles Kevin Correia Del Crandall Kyle Crick Chase d'Arnaud Danny Darwin Rajai Davis Mark Dewey Vince DiMaggio Shawon Dunston Luis Figueroa Tim Foli Phil Garner Joe Gibbon Paul Giel Goose Gossage Jim Gott Dick Groat Jose Guillen Yamid Haad Eric Hacker Alen Hanson Charlie Haves Bill Henry Gorkys Hernandez Roberto Hernandez Chuck Hiller Al Holland Derek Holland Travis Ishikawa Williams Jerez Corban Joseph Mike Kingery Ron Kline

George Kontos Erik Kratz Dave LaPoint Johnnie LeMaster Kenny Lofton Javier Lopez Bill Madlock Jim Marshall Joe Martniez Roger Mason Milt May Vin Mazzaro Andrew McCutchen Sam McDowell Casey McGehee Mark Melancon Tony Menendez Jose Mesa Willie Montanez Bryan Morris Matt Morris Michael Morse Manny Mota Terry Mulholland Xávier Nady Steve Nicosia Billy O'Dell Ken Óberkfell Al Oliver Jose Pagan Bob Priddy Ken Reitz



Armando Rios Dave Roberts



Jeff Robinson Andre Rodgers Dan Runzler Roger Samuels Freddy Sanchez Jonathan Sanchez Reggie Sanders Benito Santiago Mackey Sasser Jason Schmidt Dick Schofield Rennie Stennett Chris Stewart Chris Stratton Andrew Susac Jack Taschner Julian Tavarez Salomon Torres Nick Tropeano John Vander Wal Ozzie Virgil Ryan Vogelsong Tony Watson Ed Whitson

**E** 

2021 RECORD: 90-72 (2nd Place, NL Central, Lost NLWC)

2022 MANAGER: Oliver Marmol

| 2 | n | 2 | 1 |
|---|---|---|---|
|   |   |   |   |

 OVERALL
 2-4

 AT SAN FRANCISCO
 1-2

 AT ST. LOUIS
 1-2

#### ALL-TIME (SINCE 1892)

| OVERALL         | 1,079-979-9 |
|-----------------|-------------|
| NY ERA          | 732-627-9   |
| SF-ERA          | 352-354     |
| AT ORACLE PARK. | 33-32       |
| AT BUSCH STADIL | IMII 22-27  |

#### POSTSEASON

OVERALL ......15-9 LAST FACED .....2014 (NLCS)



#### **LAST TRADE WITH ST. LOUIS**

| • |              |
|---|--------------|
| Date                                    | uly 31, 2001 |
| <b>By</b> B                             | rian Sabean  |

**Acquired** ......LHP Jason Christiansen **Traded** ...RHP Kevin Joseph & Cash Considerations

STADIUM:

Busch Stadium II (43,975)

YEAR OPENED: 2006

ADDRESS:

700 Clark St. St. Louis, MO 63102

PHONE:

(314) 345-9600

#### SERIES RESULTS VS. ST. LOUIS SINCE 1958

| Year | Home | Road | Total | Year | Home | Road | Total | Year | Home | Road | Total |
|------|------|------|-------|------|------|------|-------|------|------|------|-------|
| 1958 | 8-3  | 5-6  | 13-9  | 1980 | 5-1  | 2-4  | 7-5   | 2002 | 1-3  | 1-1  | 2-4   |
| 1959 | 8-3  | 8-3  | 16-6  | 1981 | 1-1  | 1-2  | 2-3   | 2003 | 2-0  | 3-1  | 5-1   |
| 1960 | 7-4  | 6-5  | 13-9  | 1982 | 3-3  | 2-4  | 5-7   | 2004 | 1-2  | 2-1  | 3-3   |
| 1961 | 5-6  | 4-7  | 9-13  | 1983 | 3-3  | 1-5  | 4-8   | 2005 | 1-2  | 1-2  | 2-4   |
| 1962 | 6-3  | 3-6  | 9-9   | 1984 | 2-4  | 5-1  | 7-5   | 2006 | 1-2  | 0-2  | 1-4   |
| 1963 | 6-3  | 2-7  | 8-10  | 1985 | 1-5  | 1-5  | 2-10  | 2007 | 2-0  | 2-1  | 4-1   |
| 1964 | 4-5  | 5-4  | 9-9   | 1986 | 4-2  | 1-5  | 5-7   | 2008 | 2-2  | 2-1  | 4-3   |
| 1965 | 4-5  | 6-3  | 10-8  | 1987 | 4-2  | 3-3  | 7-5   | 2009 | 2-1  | 2-2  | 4-3   |
| 1966 | 6-3  | 6-3  | 12-6  | 1988 | 4-2  | 3-3  | 7-5   | 2010 | 2-1  | 1-2  | 3-3   |
| 1967 | 3-6  | 4-5  | 7-11  | 1989 | 5-1  | 2-4  | 7-5   | 2011 | 2-1  | 3-1  | 5-2   |
| 1968 | 4-5  | 6-3  | 10-8  | 1990 | 5-1  | 4-2  | 9-3   | 2012 | 1-1  | 2-2  | 3-3   |
| 1969 | 1-5  | 2-4  | 3-9   | 1991 | 2-4  | 2-4  | 4-8   | 2013 | 1-2  | 1-2  | 2-4   |
| 1970 | 4-2  | 3-3  | 7-5   | 1992 | 3-3  | 2-4  | 5-7   | 2014 | 1-2  | 3-1  | 4-3   |
| 1971 | 3-3  | 2-4  | 5-7   | 1993 | 1-5  | 3-3  | 4-8   | 2015 | 1-2  | 1-2  | 2-4   |
| 1972 | 1-5  | 4-2  | 5-7   | 1994 | 1-2  | 1-2  | 2-4   | 2016 | 2-2  | 1-2  | 3-4   |
| 1973 | 3-3  | 3-3  | 6-6   | 1995 | 5-2  | 2-4  | 7-6   | 2017 | 1-3  | 2-1  | 3-4   |
| 1974 | 4-2  | 2-4  | 6-6   | 1996 | 3-3  | 4-3  | 7-6   | 2018 | 2-2  | 0-3  | 2-5   |
| 1975 | 4-2  | 1-5  | 5-7   | 1997 | 2-3  | 1-5  | 3-8   | 2019 | 2-1  | 1-3  | 3-4   |
| 1976 | 2-4  | 3-3  | 5-7   | 1998 | 3-3  | 4-2  | 7-5   | 2020 |      |      |       |
| 1977 | 3-3  | 4-2  | 7-5   | 1999 | 4-2  | 2-1  | 6-3   | 2021 | 1-2  | 1-2  | 2-4   |
| 1978 | 5-1  | 4-2  | 9-3   | 2000 | 2-1  | 3-3  | 5-4   |      |      |      |       |
| 1979 | 4-2  | 1-5  | 5-7   | 2001 | 3-0  | 1-2  | 4-2   |      |      |      |       |

#### Series Sweeps at San Francisco

| Last SF 3-game sweep        | June 29-July 1, 2001 |
|-----------------------------|----------------------|
| Last SF 4-game sweep        |                      |
| Last SF doubleheader sweep  | July 26, 1987        |
| Last STL 3-game sweep       | July 17-19, 1991     |
| Last STL 4-game sweep       |                      |
| Last STL doubleheader sweep |                      |

#### Series Sweeps at St. Louis

| Last SF 3-game sweep      | June 5-7, 1998           |
|---------------------------|--------------------------|
| Last SF 4-game sweep      | June 6-8, 1940 (both DH) |
| Last SF doubleheader swee | p September 6, 1968      |
| Last STL 3-game sweep     | September 21-23, 2018    |
| Last STL 4-game sweep     | June 8-10, 1962          |
| Last STL doubleheader swe | epJune 1, 2013           |

#### Single Game Records

| Most runs scored          | 21, July 9, 1988 vs. STL (21-2) |
|---------------------------|---------------------------------|
| Most runs allowed         |                                 |
| Largest margin of victory |                                 |
| Largest margin of defeat  |                                 |
| 3 3 4 3 4 4 4 4           | , ,                             |

#### Longest Winning/Losing Streaks

| Longest winning streak overall     | 15 games, June 14-September 29, 1906               |
|------------------------------------|--|
| Longest winning streak at home     | 17 games, May 10, 1905-September 29, 1906          |
| Longest winning streak on the road | 14 games, July 14, 1906-July 31, 1907              |
| Longest losing streak overall      | 10 games (2x), last: August 27, 1949-June 11, 1950 |
| Longest losing streak at home      | 7 games, August 4, 1940-June 7, 1941               |
| Longest losing streak on the road  | 11 games, May 30, 1943,-May 21, 1944               |

SFGIANTS.COM

368

#### Played for both the Giants and Cardinals (1958-present)

Matty Alou Rene Arocha Manny Aybar Cory Bailey Jose Bautista David Bell Carlos Beltran Don Blasingame Bobby Bonds Pedro Borbon Kent Bottenfield Jeff Brantley John Brebbia Eddie Bressoud Ron Bryant Bob Burda Ernie Camacho Jose Cardenal Steve Carlton Alberto Castillo Orlando Cepeda Jason Christiansen Jack Clark Will Clark Royce Clayton Darnell Coles Doug Creek John Cumberland John Curtis John D'Acquisto Eric Davis Ivan DeJesus Wilson Delgado Rich DeLucia Mark DeRosa Rob Dressler Dan Driessen Shawon Dunston Jim Dwver Pete Falcone Jeff Fassero Pedro Feliz Eddie Fisher Andres Galarraga David Green Marv Grissom Dick Groat Vic Harris Tom Heintzelman Bob Heise Dustin Hermanson

Larry Herndon

Tom Herr Marc Hill Ron Hunt Ray Jablonski Marcus Jensen Jerry Johnson Sam Jones Terry Kennedy Ron Kline Steve Kline Mike Laga Tom Lampkin Hobie Landrith Don Landrum Dave LaPoint Mike Leake Dominic Leone Frank Linzy Ken MacKenzie Lindy McDaniel



Willie McGee Lynn McGlothen Butch Metzger Matt Morris Billy Muffett Bob Nieman Randy O'Neal Ken Oberkfell Brad Penny Mike Phillips A.J. Pierzynski Sidney Ponson Dan Quisenberry Dave Rader Gary Rajsich Ken Reitz



Rich Rodriguez Ken Rudolph Ray Sadecki Reggie Sanders Steve Scarsone Dick Schofield Reggie Smith Lary Sorensen Elias Sosa Chris Speier Daryl Spencer Mark Sweeney John Tamargo Don Taussig Julian Tavarez Ruben Teiada Ryan Theriot Brett Tomko Jose Uribe Jose Vizcaino Leon Wagner Allen Watson Todd Wellemeyer Bill White Floyd Wicker Rick Wilkins Jerome Williams Randy Winn Jamey Wright Joel Youngblood



2021 RECORD: 79-83 (3rd Place, NL West)

2022 MANAGER: Bob Melvin

#### 2021

OVERALL .... AT SAN FRANCISCO......6-4 AT SAN DIEGO......5-4 **ALL-TIME (SINCE 1969)** 

OVERALL .....477-423 AT ORACLE PARK......115-84 AT PETCO PARK ...... 74-88

POSTSEASON



By ......Farhan Zaidi

Acquired ..... OF Alex Dickerson Traded ...... RHP Franklin Van Gurp

STADIUM:

PETCO Park (42,524)

YEAR OPENED: 2004

ADDRESS: 100 Park Blvd.

San Diego, CA 92101 PHONE: (619) 795-5000

#### ALL-TIME SERIES RESULTS VS. SAN DIEGO

| Year | Home | Road | Total | Year | Home | Road | Total | Year | Home | Road | Total |
|------|------|------|-------|------|------|------|-------|------|------|------|-------|
| 1969 | 5-4  | 7-2  | 12-6  | 1988 | 4-5  | 6-3  | 10-8  | 2007 | 3-6  | 1-8  | 4-14  |
| 1970 | 6-3  | 7-2  | 13-5  | 1989 | 5-4  | 5-4  | 10-8  | 2008 | 6-3  | 7-2  | 13-5  |
| 1971 | 8-1  | 5-4  | 13-5  | 1990 | 4-5  | 7-2  | 11-7  | 2009 | 6-3  | 2-7  | 8-10  |
| 1972 | 4-1  | 6-3  | 10-4  | 1991 | 4-5  | 3-6  | 7-11  | 2010 | 2-7  | 4-5  | 6-12  |
| 1973 | 6-3  | 5-4  | 11-7  | 1992 | 4-5  | 3-6  | 7-11  | 2011 | 6-3  | 6-3  | 12-6  |
| 1974 | 5-4  | 2-7  | 7-11  | 1993 | 6-1  | 4-2  | 10-3  | 2012 | 6-3  | 6-3  | 12-6  |
| 1975 | 6-3  | 4-5  | 10-8  | 1994 | 0-3  | 2-2  | 2-5   | 2013 | 7-2  | 4-6  | 11-8  |
| 1976 | 6-3  | 4-5  | 10-8  | 1995 | 2-4  | 5-2  | 7-6   | 2014 | 6-4  | 3-6  | 9-10  |
| 1977 | 4-5  | 6-3  | 10-8  | 1996 | 1-6  | 1-5  | 2-11  | 2015 | 7-2  | 4-6  | 11-8  |
| 1978 | 5-4  | 5-4  | 10-8  | 1997 | 4-2  | 4-2  | 8-4   | 2016 | 6-3  | 5-5  | 11-8  |
| 1979 | 5-4  | 5-4  | 10-8  | 1998 | 2-4  | 2-4  | 4-8   | 2017 | 4-6  | 3-6  | 7-12  |
| 1980 | 6-3  | 2-7  | 8-10  | 1999 | 4-2  | 3-3  | 7-5   | 2018 | 6-4  | 5-4  | 11-8  |
| 1981 | 3-4  | 4-2  | 7-6   | 2000 | 3-3  | 4-2  | 7-5   | 2019 | 4-5  | 6-4  | 10-9  |
| 1982 | 4-5  | 4-5  | 8-10  | 2001 | 8-2  | 6-3  | 14-5  | 2020 | 2-5  | 0-3  | 2-8   |
| 1983 | 5-4  | 2-7  | 7-11  | 2002 | 8-1  | 6-4  | 14-5  | 2021 | 6-4  | 5-4  | 11-8  |
| 1984 | 2-7  | 3-6  | 5-13  | 2003 | 7-3  | 7-2  | 14-5  |      |      |      |       |
| 1985 | 5-4  | 1-8  | 6-12  | 2004 | 3-6  | 4-6  | 7-12  |      |      |      |       |
| 1986 | 7-2  | 3-6  | 10-8  | 2005 | 4-5  | 2-7  | 6-12  |      |      |      |       |
| 1987 | 6-3  | 7-2  | 13-5  | 2006 | 5-4  | 7-3  | 12-7  |      |      |      |       |

#### Series Sweeps at San Francisco

| Last SF 3-game sweep       | May 23-25, 2016       |
|----------------------------|-----------------------|
| Last SF 4-game sweep       | September 24-27, 1993 |
| Last SF doubleheader sweep | June 16, 1985         |
| Last SD 3-game sweep       | September 12-14, 2016 |
| Last SD 4-game sweep       | June 27-30, 1996      |
| Last SD doubleheader sweep | September 24, 1984    |

#### Series Sweeps at San Diego

| Last SF 3-game sweep       | July 1-3, 2019        |
|----------------------------|-----------------------|
| Last SF 4-game sweep       | August 14-17, 2006    |
| Last SF doubleheader sweep | None                  |
| Last SD 3-game sweep       | September 10-13, 2020 |
| Last SD 4-game sweep       | July 4-7, 1996        |
| Last SD doubleheader sweep | September 13, 2020    |

#### Single Game Records

| Most runs scored          |  |
|---------------------------|--|
| Most runs allowed         |  |
| Largest margin of victory |  |
| Largest margin of defeat  |  |


#### **Longest Winning/Losing Streaks**

| Longest winning streak overall     | 9 games, April 25-May 25, 2016       |
|------------------------------------|--------------------------------------|
|                                    | 11 games, June 24, 2015-May 25, 2016 |
| Longest winning streak on the road |                                      |
| Longest losing streak overall      | 10 games, May 1-September 16, 1996   |
| Longest losing streak at home      |                                      |
| Longest losing streak on the road  |                                      |

SFGIANTS.COM 370

#### Played for both the Giants and Padres (All-Time)

Mike Aldrete Eliezer Alfonzo Matty Alou Shaun Anderson Rich Aurilia **Bob Barton** Rod Beck Brian Boehringer Greg Booker Jim Brower Chris Brown Ollie Brown Trevor Cahill Mike Caldwell Joe Carter Jack Clark Keith Comstock Kevin Correia Deivi Cruz Jose Cruz Jr. John Curtis John D'Acquisto Chase d'Arnaud Mark Davis Rob Deer Jim Deshaies Alex Dickerson



Randy Elliott Alan Émbree Shawn Estes Paul Faries Steve Finley Jeff Francoeur Tito Fuentes Chad Gaudin Pat Gomez

Goose Gossage Mark Grant Tom Griffin Jesus Guzman Atlee Hammaker Clay Hensley Ron Herbel Matt Herges Dustin Hermanson Alex Hinshaw Trenidad Hubbard Nick Hundley Randy Hundley Mike Ivie Jay Jackson Chris James Brian Johnson Jerry Johnson Pierce Johnson Chris Jones Von Joshua Casey Kelly Terry Kennedy Dave Kingman Ryan Klesko Tom Lampkin Rick Lancellotti Dave LaPoint Craig Lefferts Scott Linebrink Dave Marshall Don Mason Roger Mason Willie McCovey Mark Melancon Butch Metzaer Doug Mirabelli Kevin Mitchell Willie Montanez John Montefusco Xavier Nady Nick Noonan Matt Palmer Jake Peavy Gavlord Perry Mike Phillips

Joe Pittman

Drew Pomeranz

Brandon Puffer

Cody Ransom

Frank Reberger

Steve Reed

Gene Richards

Ruben Rivera

Joe Roa Dave Roberts Dave Roberts Rich Rodriguez Ron Roenicke Hector Sanchez Reggie Sanders



WITH SAN FRANCISCO: 2001-03

Tim Scott Burch Smith **Elias Sosa** Jim Steels Jose Valdez Ed Vosbera Matt Wisler Ed Whitson Rick Wilkins Jay Witasick Tim Worrell

Yangervis Solarte Chris Stewart Champ Summers Mark Sweeney Miguel Tejada Derrel Thomas Mark Thurmond Brett Tomko Yorvit Torrealba John Vander Wal Nick Vincent Kevin Walker Mark Wasinger Bernie Williams Eric Young Sr.

# **Washington Nationals (NL East)**

2021 RECORD: 65-97 (5th Place, NL East)

2022 MANAGER: Davey Martinez

#### 2021 OVERALL .... AT SAN FRANCISCO......3-0 AT WASHINGTON.....2-2

#### ALL-TIME (SINCE 1969) 254-246

| U V LINALL        | 4  | 240 |
|-------------------|----|-----|
| AT ORACLE PARK    | 38 | -34 |
| AT NATIONALS PARK | 18 | -24 |
|                   |    |     |

## POSTSEASON

0VERALL ......3-1 LAST FACED ......2014 (NLCS)



| Date | February 13, 2019 |
|------|-------------------|
| Ву   | Farhan Zaidi      |

#### STADIUM:

Nationals Park (41,408)

#### YEAR OPENED: 2008

#### ADDRESS:

1500 South Capitol St, SE Washington, DC 20003

#### PHONE:

(202) 640-7000

#### ALL-TIME SERIES RESULTS VS. MONTREÁL / WASHINGTON

| Year | Home | Road | Total | Year | Home | Road | Total | Year | Home | Road | Total |
|------|------|------|-------|------|------|------|-------|------|------|------|-------|
| 1969 | 5-1  | 6-0  | 11-1  | 1988 | 3-3  | 2-4  | 5-7   | 2007 | 2-2  | 1-2  | 3-4   |
| 1970 | 3-3  | 3-3  | 6-6   | 1989 | 2-4  | 3-3  | 5-7   | 2008 | 3-0  | 4-0  | 7-0   |
| 1971 | 5-1  | 0-6  | 5-7   | 1990 | 3-3  | 2-4  | 5-7   | 2009 | 2-1  | 2-1  | 4-2   |
| 1972 | 2-4  | 4-2  | 6-6   | 1991 | 3-3  | 2-4  | 5-7   | 2010 | 2-1  | 2-1  | 4-2   |
| 1973 | 3-3  | 3-3  | 6-6   | 1992 | 4-2  | 3-3  | 7-5   | 2011 | 2-1  | 1-3  | 3-4   |
| 1974 | 4-2  | 4-2  | 8-4   | 1993 | 6-0  | 3-3  | 9-3   | 2012 | 1-2  | 0-3  | 1-5   |
| 1975 | 2-4  | 5-1  | 7-5   | 1994 | 3-3  | 4-2  | 7-5   | 2013 | 2-1  | 1-2  | 3-3   |
| 1976 | 4-2  | 1-5  | 5-7   | 1995 | 2-4  | 4-3  | 6-7   | 2014 | 1-3  | 1-2  | 2-5   |
| 1977 | 3-3  | 3-3  | 6-6   | 1996 | 3-4  | 1-5  | 4-9   | 2015 | 4-0  | 0-3  | 4-3   |
| 1978 | 4-2  | 3-3  | 7-5   | 1997 | 3-3  | 2-3  | 5-6   | 2016 | 2-2  | 1-2  | 3-4   |
| 1979 | 2-4  | 3-3  | 5-7   | 1998 | 5-1  | 1-2  | 6-3   | 2017 | 0-3  | 1-2  | -15   |
| 1980 | 2-4  | 3-3  | 5-7   | 1999 | 2-1  | 3-3  | 5-4   | 2018 | 2-1  | 2-1  | 4-2   |
| 1981 | 2-1  | 3-1  | 5-2   | 2000 | 3-3  | 3-0  | 6-3   | 2019 | 0-3  | 1-2  | 1-5   |
| 1982 | 4-2  | 4-2  | 8-4   | 2001 | 3-1  | 2-1  | 5-2   | 2020 |      |      |       |
| 1983 | 2-4  | 2-4  | 4-8   | 2002 | 1-2  | 1-2  | 2-4   | 2021 | 3-0  | 2-2  | 5-2   |
| 1984 | 2-4  | 3-3  | 5-7   | 2003 | 0-3  | 0-4  | 0-7   |      |      |      |       |
| 1985 | 2-4  | 3-3  | 5-7   | 2004 | 3-1  | 2-0  | 5-1   |      |      |      |       |
| 1986 | 3-3  | 4-2  | 7-5   | 2005 | 1-2  | 2-1  | 3-3   |      |      |      |       |
| 1987 | 3-3  | 4-2  | 7-5   | 2006 | 1-2  | 0-3  | 1-5   |      |      |      |       |

#### Series Sweeps at San Francisco

| Last SF 3-ga | ame sweep         | July 9-11, 2021    |
|--------------|-------------------|--------------------|
| Last SF 4-ga | ame sweep         | August 13-16, 2015 |
| Last SF dou  | bleheader sweep   | May 14, 1998       |
| Last WSH 3   | game sweep        | August 5-7, 2019   |
| Last WSH 4   | game sweep        | July 13-15, 1975   |
| Last WSH do  | oubleheader sween | June 15, 1975      |

#### Series Sweens at Washington

| oci ico onecepo at          | wasiiiigtoii       |
|-----------------------------|--------------------|
| Last SF 3-game sweep        | August 15-17, 2000 |
| Last SF 4-game sweep        | June 6-9, 2008     |
| Last SF doubleheader sweep  | June 4, 2009       |
| Last WSH 3-game sweep       | July 3-5, 2015     |
| Last WSH 4-game sweep       | August 15-18, 2003 |
| Last WSH doubleheader sweep | None               |

#### Single Game Records

| Most runs scored          |                                |
|---------------------------|--------------------------------|
| Most runs allowed         |                                |
| Largest margin of victory |                                |
| Largest margin of defeat  | 16, May 7, 1997 vs. MON (3-19) |

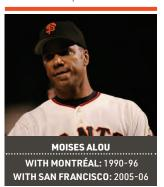
#### **Longest Winning/Losing Streaks**

| Longest winning streak overall     |   |
|------------------------------------|---|
| Longest winning streak at home     |   |
| Longest winning streak on the road | 7 games, June 3, 1969-May 5, 1970           |
| Longest losing streak overall      |   |
| Longest losing streak at home      | 4 games (8x), April 25, 2018-August 7, 2019 |
| Longest losing streak on the road  |   |

SFGIANTS.COM

#### Played for both the Giants and Expos/Nationals (All-Time)

Fernando Abad Mike Aldrete Felipe Alou




Luis Aguino Kyle Barraclough John Boccabella Kent Bottenfield Fred Breining Jim Brower **Emmanuel Burriss** Marlon Byrd Orlando Cabrera Don Carrithers Gary Carter Royce Clayton Ty Cline Deivi Cruz John D'Acquisto Alejandro De Aza Tomas de la Rosa Mark DeRosa Dan Driessen Jim Dwyer Jeff Fassero Tim Foli Kevin Frandsen Steve Frey Andres Galarraga Mark Gardner

Chad Gaudin Trevor Gott Grant Green Marquis Grissom Jose Guillen Brad Gulden Edwards Guzman Jeffrev Hammonds Gil Heredia Matt Herges Dustin Hermanson Livan Hernandez Jack Hiatt Ron Hunt Randy Johnson Wallace Johnson Tracy Jones Jeff Juden Steve Kline Bill Laskey Mark Leiter Randy Lerch Chris Marrero Dave Martinez Justin Maxwell Andy McGaffigan Mark Melancon Willie Montanez Michael Morse Guillermo Mota Manny Mota Xavier Nadv Steve Nicosia Tom O'Malley Al Oliver Gerardo Parra Yusmeiro Petit Mike Phillips Jeff Reed George Riley Felix Rodriguez Kirk Rueter Scott Sanderson F.P. Santangelo Dan Schatzeder Nate Schierholtz

Tim Scott

Scott Service Chris Smith Lary Sorensen Elias Sosa Denard Span



Mike Stanton Hunter Strickland John Tamargo Julian Tavarez Derrel Thomas Scot Thompson Salomon Torres Manny Trillo Dan Úggla Mike Vail Sergio Valdez John Vander Wal Max Venable Ed Vosberg Tyler Walker Floyd Wicker Jerome Williams Jim Wohlford Ted Wood Joel Youngblood



## **Baltimore Orioles (AL East)**

2021 RECORD: 52-110 (5th Place, AL East)

2022 MANAGER: Brandon Hyde

| 2021                                 |  |
|--------------------------------------|--|
| OVERALL0-0                           |  |
| AT SAN FRANCISCO0-0                  |  |
| AT BALTIMORE0-0                      |  |
| /                                    |  |
| ALL-TIME (SINCE 2002)                |  |
| <b>ALL-TIME (SINCE 2002)</b> OVERALL |  |
| • • • • • • •                        |  |
| OVERALL9-9                           |  |

OVERALL ..... 0-0



By ......Farhan Zaidi

Acquired ...... OF Mike Yastrzemski

Traded ...... RHP Tyler Herb

#### STADIUM:

Oriole Park at Camden Yards (45,971)

#### YEAR OPENED:

1992

ADDRESS: 333 West Camden St. Baltimore, MD 21201

#### -----

**PHONE:** (410) 685-9800

#### ALL-TIME SERIES RESULTS VS. BALTIMORE

| Year | Home | Road | Total | Year | Home | Road | Total | Year | Home | Road | Total |
|------|------|------|-------|------|------|------|-------|------|------|------|-------|
| 2002 | 1-2  | 0-0  | 1-2   | 2010 | 2-1  | 0-0  | 2-1   | 2019 | 0-0  | 2-1  | 2-1   |
| 2004 | 0-0  | 2-1  | 2-1   | 2013 | 1-2  | 0-0  | 1-2   |      |      |      |       |

 Series Sweeps at San Francisco
 Series Sweeps at Baltimore

 Last SF 2-game sweep
 None

 Last SF 3-game sweep
 None

 Last SF 3-game sweep
 None

 Last SF 3-game sweep
 None

 Last SF 4 doubleheader sweep
 None

 Last BAL 2-game sweep
 None

 Last BAL 2-game sweep
 None

 Last BAL 3-game sweep
 None

 Last BAL 3-game sweep
 None

 Last BAL 4-game sweep
 None

 Last BAL 5-game sweep</

#### Single Game Records

| Most runs scored          |                                    |
|---------------------------|------------------------------------|
| Most runs allowed         | 10, August 11, 2013 vs. BAL (2-10) |
| Largest margin of victory |                                    |
| Largest margin of defeat  |                                    |

#### Longest Winning/Losing Streaks

| Longest winning streak overall     |   |
|------------------------------------|---|
| Longest winning streak at home     | 1 game (5x), last: August 13, 2016                  |
| Longest winning streak on the road |   |
| Longest losing streak overall      |   |
| Longest losing streak at home      | 2 games (2x), last: August 11, 2013-August 12, 2016 |
|                                    |   |

#### Played for both the Giants and Orioles (1958-present)

Fernando Abad Jeremy Accardo Kurt Ainsworth Doyle Alexander Shaun Anderson Steve Barber Kevin Bass Denny Bautista Jose Éautista Armando Benitez Tv Blach Chris Brock Jim Brower Pete Burnside Enos Cabell Joe Carter Alberto Castillo Will Clark Deivi Cruz Eric Davis Alejandro De Aza Jim Dwyer Bob Elliott Jim Finigan

Eddie Fisher Jack Fisher Kevin Gausman Bill Hall Jeffrey Hammonds LaTroy Hawkins Billy Hoeft Trenidad Hubbard Aubrey Huff Nick Hundley Travis Ishikawa Gordon Jones Sam Jones Corban Joseph Terry Kennedy Willie Kirkland Steve Kline Brad Komminsk Hobie Landrith Don Larsen Craig Lefferts Mark Leonard Mark Lewis

Steve Finley

Whitev Lockman Billy Loes Jim Marshall Mike McCormick Francisco Melendez Bob Melvin Luis Mercedes Inse Mesa Stu Miller John Morris Michael Morse Damian Moss Bob Nieman Donell Nixon Matt Nokes Billy O'Dell Tom O'Malley John Orsino Russ Ortiz Gerardo Parra Dave Philley Sidney Ponson Joe Price Guillermo Quiroz

Ramon Ramirez Pat Rapp Chris Ray Steve Reed Joev Rickard Guillermo Rodriguez Ken Rudolph Steve Scarsone Norm Siebern Billy Smith Steve Stone Drew Stubbs Andrew Susac Miguel Tejada Ruben Tejada Valmy Thomas Mark Thurmond Ozzie Virgil Eli Whiteside Tim Worrell

2021

AT SAN FRANCISCO......0-0 AT BOSTON......0-0

ALL-TIME (SINCE 2004) OVERALL ......7-12

AT ORACLE PARK......5-6

AT FENWAY PARK ......2-6

**POSTSEASON** 

OVERALL ..... 0-0

Series Sweeps at San Francisco

OVERALL .....

#### LAST TRADE WITH BOSTON

| • |                |
|---|----------------|
| Date                                    | .July 25, 2017 |
| Ву                                      | . Bobby Evans  |

Acquired ..RHPs Shaun Anderson & Gregory Santos Traded ...... IF Eduardo Núñez

STADIUM: Fenway Park

2022 MANAGER: Alex Cora

(37,499)YEAR OPENED:

1912

ADDRESS:

4 Jersey St. Boston, MÁ 02215

PHONE: (617) 226-6000

Series Sweeps at Boston

#### ALL-TIME SERIES RESULTS VS. BOSTON

| Year | Home | Road | Total | Year | Home | Road | Total | Year | Home | Road | Total |
|------|------|------|-------|------|------|------|-------|------|------|------|-------|
| 2004 | 2-1  | 0-0  | 2-1   | 2010 | 1-2  | 0-0  | 1-2   | 2016 | 1-1  | 0-2  | 1-3   |
| 2007 | 0-0  | 0-3  | 0-3   | 2013 | 1-2  | 0-0  | 1-2   | 2019 | 0-0  | 2-1  | 2-1   |

#### Last SF 2-game sweep ......None Last SF 2-game sweep ...... None Last SF 3-game sweep .......None

Last SF 3-game sweep ...... None Last SF doubleheader sweep......None Last SF doubleheader sweep...... None Last BOS 2-game sweep ......None Last BOS 2-game sweep ......July 19-20, 2016 Last BOS 3-game sweep ......None Last BOS 3-game sweep ...... June 15-17, 2007 Last BOS doubleheader sweep......None Last BOS doubleheader sweep......None

#### Single Game Records

| Most runs scored          | 11, September 18, 2019 at BOS (11-3) |
|---------------------------|--------------------------------------|
| Most runs allowed         | 14, June 18, 2004 vs. BOS (9-14)     |
| Largest margin of victory | 8, September 18, 2019 at BOS (11-3)  |
| Largest margin of defeat  |                                      |
|                           |                                      |

#### Longest Winning/Losing Streaks

| Longest winning streak overall     | 2 games (2x), last: September 17-18, 2019 |
|------------------------------------|---|
| Longest winning streak at home     |   |
| Longest winning streak on the road | 2 games, September 17-18, 2019            |
| Longest losing streak overall      |   |
| Longest losing streak at home      | 3 games, June 26, 2010-August 19, 2013    |
| Longest losing streak on the road  | 5 games, June 15, 2007-July 20, 2016      |

#### Played for both the Giants and Red Sox (1958-present)

| David Aardsma Fernando Abad Christian Arroyo Scott Atchisson Cory Bailey Rod Beck Mike Benjamin Todd Benzinger Damon Berryhill Bobby Bolin Eddie Bressoud Bob Burda John Burkett Ellis Burks Marlon Byrd Orlando Cabrera Orlando Cepeda Jack Clark Royce Clayton |
|--|
|  |
| Jose Cruz Jr.<br>John Curtis   |
| Chase d'Arnaud<br>Danny Darwin   |
| Rajai Davis<br>Alejandro De Aza  |
| Alejanuro De Aza   |

Rob Deer

Frank Duffy Jim Dwver Alan Fmbree Jeff Fassero Keith Foulke Rich Gale Russ Gibson Wayne Gomes Erić Gunderson Bill Hall **Bob Heise** Heath Hembree Dave Henderson **Dustin Hermanson** Gorkys Hernandez Aaron Hill Shea Hillenbrand Billy Hoeft Bob Howry Chris Jamés Marcus Jensen Ed Jurak Mike Kickham Ron Kline Randy Kutcher

Rick Lancellotti

Darren Lewis Greg Litton Javier Lopez Jean Machi Juan Marichal Dave McCarty Willie McGee Lynn McGlothen Don McMahon Mark Melancon Bob Melvin Doug Mirabelli Kevin Mitchell Dustan Mohr Bill Monbouquette Bill Mueller Billy Muffett Eduardo Nunez Josh Osich Jake Peavy Brad Penny Dave Philley A.J. Pierzyński Kevin Pillar Drew Pomeranz

Mark Portugal

Joe Price Guillermo Quiroz Dave Rader Ramon Ramirez Pat Rapp Mike Remlinger Edgar Renteria Ernest Riles Allen Ripley Dave Roberts Cody Ross Freddy Sanchez Rey Sánchez Pablo Sandoval Dick Schofield Marco Scutaro Norm Siebern Reggie Smith J.T. Šnow Mike Stanton Julian Tavarez Andrew Triggs Carlos Valdez Sergio Valdez Jim Willoughby

Al Worthington

2021 RECORD: 93-69 (1st Place, AL Central, Lost ALDS)

2022 MANAGER: Tonv La Russa

#### 2021 OVERALL ......0-0 AT SAN FRANCISCO......0-0 AT CHICAGO......0-0 ALL-TIME (SINCE 2003) OVERALL ..... 4-9 AT ORACLE PARK......1-4 AT GUARANTEED RATE FIELD . 3-5

**POSTSEASON** 

OVERALL ..... 0-0



| EAST INABE WITH |                                       |
|-----------------|---------------------------------------|
| •••••           | · · · · · · · · · · · · · · · · · · · |
| Date            | February 22, 2013                     |
| Ву              | Brian Sabean                          |

| Acquired | RHP Jeff Soptic |
|----------|-----------------|
| Traded   | Conor Gillaspie |

#### STADIUM:

Guaranteed Rate Field (40,615)

#### YEAR OPENED: 1991

#### ADDRESS:

333 W. 35th St. Chicago, IL 60616

#### PHONE:

(312) 674-1000

#### ALL-TIME SERIES RESULTS VS. CHICAGO-AL

| Year | Home | Road | Total | Year | Home | Road | Total |
|------|------|------|-------|------|------|------|-------|
| 2003 | 0-0  | 2-1  | 2-1   | 2014 | 1-1  | 0-2  | 1-3   |
| 2008 | 0-3  | 0-0  | 0-3   | 2017 | 0-0  | 1-2  | 1-2   |

Last CWS 3-game sweep...... May 16-18, 2008 Last CWS doubleheader sweep ......None

| Series Sweeps at San Francisco |      |
|--------------------------------|------|
| Last SF 2-game sweep           | None |
| Last SF 3-game sweep           | None |
| Last SF doubleheader sweep     | None |
| Last CWS 2-game sweep          | None |

Series Sweeps at Chicago-AL

| Last SF 2-game sweep            | None |
|---------------------------------|------|
| Last SF 3-game sweep            | None |
| Last SF doubleheader sweep      | None |
| Last CWS 2-game sweepJune 17-18 |      |
| Last CWS 3-game sweep           | None |
| Last CWS doubleheader sweep     | None |

#### Single Game Records

| Most runs scored          |  |
|---------------------------|--|
| Most runs allowed         |  |
| Largest margin of victory |  |
| Largest margin of defeat  |  |

#### **Longest Winning/Losing Streaks**

| Longest winning streak overall     | 2 games (2x), last: August 13, 2014-September 8, 2017 |
|------------------------------------|---|
| Longest winning streak at home     |   |
| Longest winning streak on the road | 2 games, June 11-12, 2003                             |
| Longest losing streak overall      | 6 games, May 16, 2008-August 12, 2014                 |
| Longest losing streak at home      | 4 games, May 16, 2008-August 12, 2014                 |
| Longest losing streak on the road  | 2 games (2x), last: September 9-10, 2017              |

#### Played for both the Giants and White Sox (1958-present)

Conor Gillaspie

Goose Gossage

Steve Hamilton Atlee Hammaker Alen Hanson Ken Henderson Dustin Hermanson Roberto Hernandez Marc Hill Derek Holland Bob Howry Austin Jackson Mike Jackson Jeff Keppinger Jim King Dave LaPoint Don Larsen Al Levine Darren Lewis Scott Linebrink Kenny Lofton Dave Martinez Milt May

Mike McCormick

Lvnn McGlothen

Don McMahon

Bob Melvin Fran Mullins Tom O'Malley Josh Osich Jake Peavy Dave Philley Billy Pierce A.J. Pierzynski Skip Pitlock Bob Priddy Ron Pruitt José Quintana Julio Ramirez Dave Righetti Armando Rios Aaron Rowand Jeff Samardzija Hector Sanchez Scott Sanderson Jose Segura **Bob Shaw** Joe Shipley Corv Snyder

Chris Stewart

Steve Stone Eric Surkamp Erick Threets Juan Uribe Omar Vizquel Leon Wagner Kevin Walker Jim Willoughby Mike Woodard Al Worthington Dom Zanni

OPPONENTS

2021 RECORD: 80-82 (2nd Place, AL Central)

2022 MANAGER: Terry Francona

| 2021           |       |
|----------------|-------|
| /ERALL         | 0-0   |
| SAN FRANCISCO  | 0-0   |
| CLEVELAND      | 0-0   |
| LL-TIME (SINCE | 2005) |
| /ERALL         | 10-5  |
| ORACLE PARK    | 8-4   |
|                |       |

N۱

ΑТ ΑТ

Α N۱

| POSTSFASON               |
|--------------------------|
| AT PROGRESSIVE FIELD 2-1 |
| AT ORACLE PARK8-4        |

.....0-0



#### LAST TRADE WITH CLEVELAND

| Date     | July 30, 201       |
|----------|--------------------|
| Ву       | Brian Sabear       |
| Acquired | IF Orlando Cabrera |

Traded ...... OF Thomas Neal

| Drian Sabcan    |  |
|-----------------|--|
| Orlando Cabrera |  |

#### STADIUM:

Progressive Field (42,404)

> YEAR OPENED: 1994

ADDRESS: 2401 Ontario St

Cleveland OH 44115 PHONE: (216) 420-4380

#### ALL-TIME SERIES RESULTS VS. CLEVELAND

| Year | Home | Road | Total | Year | Home | Road | Total | Year | Home | Road | Total |
|------|------|------|-------|------|------|------|-------|------|------|------|-------|
| 2005 | 0-3  | 0-0  | 0-3   | 2011 | 3-0  | 0-0  | 3-0   | 2017 | 2-1  | 0-0  | 2-1   |
| 2008 | 0-0  | 2-1  | 2-1   | 2014 | 3-0  | 0-0  | 3-0   |      |      |      |       |

Series Sweeps at San Francisco Last SF 2-game sweep ......None Last SF 3-game sweep ...... April 25-27, 2014 Last SF doubleheader sweep......None Last CLE 2-game sweep .......None

Last CLE 3-game sweep ......June 10-12, 2005

Last CLE doubleheader sweep ......None

Series Sweeps at Cleveland Last SF 2-game sweep ......None Last SF 3-game sweep ......None Last SF doubleheader sweep.....None Last CLE 2-game sweep ......None Last CLE 3-game sweep ......None Last CLE doubleheader sweep ......None

Single Game Records

| Most runs scored          | 6, June 11, 2005 vs. CLE (6-7) |
|---------------------------|--------------------------------|
| Most runs allowed         |                                |
| Largest margin of victory |                                |
| Largest margin of defeat  |                                |
|                           |                                |

#### Longest Winning/Losing Streaks

| Longest winning streak overall     | 6 games, June 24, 2011-April 27, 2014 |
|------------------------------------|---------------------------------------|
| Longest winning streak at home     | 6 games, June 24, 2011-April 27, 2014 |
| Longest winning streak on the road | 2 games, June 24-25, 2008             |
| Longest losing streak overall      | 3 games, June 10-June 12, 2005        |
| Longest losing streak at home      | 3 games, June 10-June 12, 2005        |
| Longest losing streak on the road  |                                       |
|                                    |                                       |

#### Played for both the Giants and Guardians (1958-present)

Jeremy Accardo Mike Aldrete Gary Alexander Andy Allanson Johnny Antonelli Christian Arroyo Scott Atchison David Bell Bud Black Bobby Bonds Jamie Brewington Jim Brower Dave Burba Ellis Burks Brett Butler Marlon Byrd Melky Cabrera Orlando Cabrera Ernie Camacho Jose Cardenal Steve Carlton Mark Carreon Joe Carter Vinnie Chulk

Tv Cline Jim Constable Dennis Cook Del Crandall Jacob Cruz Rajai Davis Rich DeLucia Mark DeRosa Frank Duffy Shawon Dunston Alan Embree Eddie Fisher Aaron Fultz Ryan Garko Ruben Gomez Marquis Grissom Mel Hall Steve Hamilton Matt Herges Roberto Hernandez Orel Hershiser Glenallen Hill Bob Howry Trenidad Hubbard

David Huff Austin Jackson Mike Jackson Chris James Mike Jeffcoat Jerry Johnson Jeff Juden Scott Kazmir Jeff Kent Jim King Willie Kirkland Steve Kline Brad Komminsk George Kontos Harvey Kuenn Duane Kuiper Bob Lacey Tom Lampkin Bill Laskey Ricky Ledee Johnnie LeMaster Dominic Leone Mark Lewis Kenny Lofton

Candy Maldonado Joe Martinez Sam McDowell Don McMahon Jose Mesa Kevin Mitchell Alvin Morman Guillermo Mota Terry Mulholland Fran Mullins Bob Nieman Dan Otero Tony Perezchica Jon Perlman Gaylord Perry Cap Peterson Dave Philley Ron Pruitt Neil Ramirez Steve Reed Joe Roa Dave Roberts Rich Rodriauez Rick Rodriguez

Dan Schatzeder Cory Snyder Lary Sorensen Horace Speed Jerry Spradlin Drew Stubbs Russ Swan Julian Tavarez Valmy Thomas Manny Trillo Juan Úribe Mike Vail Sergio Valdez Jose Vizcaino Omar Vizquel Leon Wagner Ed Whitson Matt Williams Tim Worrell Jamey Wright

2021 RECORD: 77-85 (3rd Place, AL Central)

2022 MANAGER: A.J. Hinch

| 2021        |     |
|-------------|-----|
| ALL         | 0-0 |
| N FRANCISCO | 0-0 |
| TROIT       | 0-0 |
|             |     |

ALL-TIME (SINCE 2003)

OVER.

AT SA

AT DE

| OVERALL          | 10-8 |
|------------------|------|
| AT ORACLE PARK   | 4-2  |
| AT COMERICA PARK | 6-6  |
|                  |      |

| PUSISEASUN          |
|---------------------|
| OVERALL 4-0         |
| LAST FACED2012 (WS) |



#### LAST TRADE WITH DETROIT

| • • • |    |   |      |  | ٠ |      |  |   |      |  |  |  |  |  |      |  |  |  |  | · |    |    |    |   |   |    | ٠ | • | ٠ | ٠  | ٠. | • |
|-------|----|---|------|--|---|------|--|---|------|--|--|--|--|--|------|--|--|--|--|---|----|----|----|---|---|----|---|---|---|----|----|---|
| Da    | te | Э | <br> |  |   | <br> |  |   | <br> |  |  |  |  |  | <br> |  |  |  |  | Ν | 18 | 31 | 1  | ŀ | ١ | 8  | , | 2 | 0 | 11 | 9  |   |
| Ву    | ٠  |   | <br> |  |   | <br> |  |   | <br> |  |  |  |  |  | <br> |  |  |  |  |   | F  | ć  | ar | ŀ | ì | 31 | 1 | Z | a | i  | di |   |
|       |    |   |      |  |   | _    |  | _ |      |  |  |  |  |  |      |  |  |  |  |   |    |    |    |   |   |    |   |   |   |    |    |   |

| Acquired | Cash Considerations |
|----------|---------------------|
| Traded   | C Cameron Rupp      |

#### STADIUM:

Comerica Park (41,681)

#### YEAR OPENED: 2000

#### ADDRESS:

2100 Woodward Ave. Detroit, MI 48201

#### PHONE:

(313) 471-2000

#### ALL-TIME SERIES RESULTS VS. DETROIT

| Year | Home | Road | Total | Year | Home | Road | Total | Year | Home | Road | Total |
|------|------|------|-------|------|------|------|-------|------|------|------|-------|
| 2003 | 3-0  | 0-0  | 3-0   | 2008 | 1-2  | 0-0  | 1-2   | 2014 | 0-0  | 2-1  | 2-1   |
| 2005 | 0-0  | 1-2  | 1-2   | 2011 | 0-0  | 2-1  | 2-1   | 2017 | 0-0  | 1-2  | 1-2   |

#### Series Sweeps at San Francisco Last SF

| <u> </u>                    |                |
|-----------------------------|----------------|
| Last SF 2-game sweep        | None           |
| Last SF 3-game sweep        | June 6-8, 2003 |
| Last SF doubleheader sweep  | None           |
| Last DET 2-game sweep       | None           |
| Last DET 3-game sweep       |                |
| Last DET doubleheader sweep | None           |

#### Series Sweeps at Detroit

| Last SF 2-game sweep None        |
|----------------------------------|
| Last SF 3-game sweep None        |
| Last SF doubleheader sweep None  |
| Last DET 2-game sweep None       |
| Last DET 3-game sweep None       |
| Last DET doubleheader sweep None |

#### Single Game Records

| Most runs scored          | 15, July 2, 2011 at DET (15-3) |
|---------------------------|--------------------------------|
| Most runs allowed         |                                |
| Largest margin of victory |                                |
| Largest margin of defeat  |                                |
| . 9 9                     |                                |

#### Longest Winning/Losing Streaks

| Longest winning streak overall     | 4 games, June 6, 2003-June 17, 2005 |
|------------------------------------|-------------------------------------|
|                                    |                                     |
| Longest winning streak on the road |                                     |
| Longest losing streak overall      |                                     |
| Longest losing streak at home      | 2 games, June 17, 2008-present      |
| Longest losing streak on the road  |                                     |

#### Played for both the Giants and Tigers (1958-present)

| Doyle Alexander |
|-----------------|
| Andy Allanson   |
| Jose Alvarez    |
| Denny Bautista  |
| Jose Bautista   |
| Gordon Beckham  |
| Juan Berenguer  |
| Dave Bergman    |
| Randy Bockus    |
| Chris Brown     |
| Pete Burnside   |
| Enos Cabell     |
| Mark Carreon    |
| Mike Chris      |
| Joe Coleman     |
| Darnell Coles   |
| Doug Creek      |
| Deivi Cruz      |
| Jacob Cruz      |
| Eric Davis      |
| Rajai Davis     |
| Rob Deer        |

Darrell Evans Bob Farley Bill Faul Tito Fuentes Mike Gerber Dan Gladden Cesar Gutierrez Tom Haller Jim Hegan Larry Herndon Billy Hoeft Aubrey Huff Mike Ivie Austin Jackson Marcus Jensen Brian Johnson Sam Jones Tracy Jones Ron Kline Harvey Kuenn Mike Laga

Ivan DeJesus

Dave LaPoint Rick Leach Mark Leiter Al Levine Mark Lewis Shane Loux Bill Madlock Ramon Martinez Roger Mason Milt May Casey McGehee Don McMahon Bob Melvin Jose Mesa Bill Monbouquette Matt Moore Joe Nathan Matt Nokes Randy O'Neal Brad Penny Neifi Perez Dave Philley

Billy Pierce Brian Powell Edgar Renteria Dave Roberts Cody Ross Alejándro Sanchez Alex Sanchez Dan Schatzeder **Bob Shaw** Pat Sheridan Drew Smyly Elias Sosa Harry Spilman Champ Summers Mark Thurmond Andres Torres Jose Valdez Ozzie Virail Jim Weaver Frank Williams Tim Worrell

2021 RECORD: 95-67 (1st Place, AL West, Lost World Series)

2022 MANAGER: Dusty Baker

#### 2021

| OVERALL          | 2-1 |
|------------------|-----|
| AT SAN FRANCISCO | 2-1 |
| AT HOUSTON       | 0-0 |

#### ALL-TIME (SINCE 1962)

| OVERALL   |        | 38  | 30-352 |
|-----------|--------|-----|--------|
| AT ORACLE | PARK   |     | .32-19 |
| AT MINUTE | MAID P | ARK | .33-21 |

#### POSTSEASON



#### LAST TRADE WITH HOUSTON

| ••••• |               |
|-------|---------------|
| Date  | July 19, 2011 |
| Ву    | Brian Sabean  |
|       |               |

Acquired .......RHP Jason Stoffel and RHP Henry Sosa

STADIUM:

Minute Maid Park (40,981)

YEAR OPENED: 2000

#### ADDRESS:

501 Crawford, Ste 400 Houston, TX 77001

#### PHONE:

(713) 259-8000

#### ALL-TIME SERIES RESULTS VS. HOUSTON

| Year | Home | Road | Total | Year | Home | Road | Total | Year | Home | Road | Total |
|------|------|------|-------|------|------|------|-------|------|------|------|-------|
| 1962 | 4-5  | 7-2  | 11-7  | 1981 | 4-5  | 2-4  | 6-9   | 2000 | 2-1  | 6-0  | 8-1   |
| 1963 | 6-3  | 4-5  | 10-8  | 1982 | 8-1  | 5-4  | 13-5  | 2001 | 0-3  | 3-0  | 3-3   |
| 1964 | 7-2  | 4-5  | 11-7  | 1983 | 3-6  | 3-6  | 6-12  | 2002 | 3-0  | 2-1  | 5-1   |
| 1965 | 8-1  | 7-2  | 15-3  | 1984 | 4-5  | 2-7  | 6-12  | 2003 | 2-1  | 2-1  | 4-2   |
| 1966 | 8-1  | 4-5  | 12-6  | 1985 | 2-7  | 1-8  | 3-15  | 2004 | 2-1  | 2-1  | 4-2   |
| 1967 | 8-1  | 4-5  | 12-6  | 1986 | 5-4  | 4-5  | 9-9   | 2005 | 2-1  | 2-2  | 4-3   |
| 1968 | 6-3  | 4-5  | 10-8  | 1987 | 6-3  | 2-7  | 8-10  | 2006 | 2-1  | 3-0  | 5-1   |
| 1969 | 7-2  | 1-8  | 8-10  | 1988 | 4-5  | 7-2  | 11-7  | 2007 | 3-0  | 1-2  | 4-2   |
| 1970 | 6-3  | 2-7  | 8-10  | 1989 | 7-2  | 3-6  | 10-8  | 2008 | 1-3  | 0-4  | 1-7   |
| 1971 | 5-4  | 4-5  | 9-9   | 1990 | 6-3  | 2-7  | 8-10  | 2009 | 2-1  | 2-1  | 4-2   |
| 1972 | 1-8  | 4-5  | 5-13  | 1991 | 4-5  | 5-4  | 9-9   | 2010 | 3-0  | 4-2  | 7-2   |
| 1973 | 4-5  | 3-6  | 7-11  | 1992 | 4-5  | 2-7  | 6-12  | 2011 | 2-2  | 1-2  | 3-4   |
| 1974 | 4-5  | 4-5  | 8-10  | 1993 | 4-2  | 6-1  | 10-3  | 2012 | 5-1  | 3-0  | 8-1   |
| 1975 | 5-4  | 8-1  | 13-5  | 1994 | 1-3  | 1-5  | 2-8   | 2015 | 1-1  | 1-1  | 2-2   |
| 1976 | 6-3  | 2-7  | 8-10  | 1995 | 2-2  | 1-3  | 3-5   | 2018 | 0-2  | 0-2  | 0-4   |
| 1977 | 4-5  | 5-4  | 9-9   | 1996 | 2-4  | 2-4  | 4-8   | 2020 | 0-0  | 1-2  | 1-2   |
| 1978 | 8-1  | 4-5  | 12-6  | 1997 | 5-1  | 3-2  | 8-3   | 2021 | 2-1  | 0-0  | 0-0   |
| 1979 | 5-4  | 6-3  | 11-7  | 1998 | 1-2  | 2-4  | 3-6   |      |      |      |       |
| 1980 | 6-3  | 1-8  | 7-11  | 1999 | 3-3  | 1-2  | 4-5   |      |      |      |       |
|      |      |      |       |      |      |      |       |      |      |      |       |

#### Series Sweeps at San Francisco

| Last SF 2-game sweep        | May 26-27, 1997       |
|-----------------------------|-----------------------|
| Last SF 3-game sweep        | July 13-15, 2012      |
| Last SF doubleheader sweep  | June 22, 1986         |
| Last HOU 2-game sweep       | August 6-7, 2018      |
| Last HOU 3-game sweep       | September 18-20, 2001 |
| Last HOU doubleheader sweep | April 15, 1979        |

#### Series Sweeps at Houston

| Last SF 2-game sweep        | April 19-20, 1977  |
|-----------------------------|--------------------|
| Last SF 3-game sweep        | August 28-30, 2012 |
| Last SF doubleheader sweep  | July 26, 1975      |
| Last HOU 2-game sweep       | May 22-23, 2018    |
| Last HOU 3-game sweep       |                    |
| Last HOU doubleheader sweep | None               |

#### Single Game Records

| Most runs scored          | 16 (2x), last: April 13, 1991 at HOU (16-2) |
|---------------------------|---|
| Most runs allowed         |   |
| Largest margin of victory | 14, April 13, 1991 at HOU (16-2)            |
|                           | 14, July 7, 1971 vs. HOU (4-18)             |

#### Longest Winning/Losing Streaks


| Longest winning streak overall     | 11 games, September 22, 1964-May 22, 1965   |
|------------------------------------|---|
| Longest winning streak at home     | 11 games, July 19, 1964-July 17, 1965       |
| Longest winning streak on the road | 12 games, May 16, 1999-April 20, 2002       |
| Longest losing streak overall      | 12, August 8, 1984-June 30, 1985            |
| Longest losing streak at home      | 8 games, September 5, 1971-August 6, 1972   |
| Longest losing streak on the road  | 10 games, August 8, 1984-September 10, 1985 |

#### Played for both the Giants and Astros (All-Time)

Fernando Abad Jesus Alou Moises Alou Joey Amalfitano Rob Andrews Norichika Aoki Mark Bailey Kevin Bass Carlos Beltran Dave Bergman Travis Blackley Kent Bottenfield Ollie Brown Enos Cabell Ernie Camacho Jose Castillo Jose Cruz Jr. Danny Darwin Jim Deshaies Alex Diaz Matt Downs Dan Driessen Tim Federowicz Mike Felder Pedro Feliz Steve Finley Wayne Franklin Art Gardner Phil Garner Joe Gibbon Mark Grant Tom Griffin Jandel Gustave Juan Gutierrez Jesus Guzman Bill Hall Dean Hartgraves LaTroy Hawkins Charlie Haves Bill Henry Doug Henry Jack Hiatt Aubrey Huff Mike Ivie Mike Jackson Chris James Stan Javier

Jerry Johnson

Randy Johnson John Johnstone Chris Jones Chris Jones Gordon Jones Jeff Juden Scott Kazmir Jeff Kepninger Bob Knepper Erik Kratz



Norm Larker Don Larsen Jeffrev Leonard Scott Linebrink Kenny Lofton Ken MacKenzie Kirt Manwaring Roger Mason Justin Maxwell Milt Mav Don McMahon Mark Melancon Roaer Metzaer Randy Moffitt Joe Morgan Alvin Morman Ken Oberkfell Russ Ortiz Rick Parker



J.R. Phillips Joe Pittman Mark Portugal Brian Powell Brandon Puffer Cody Ransom Frank Riccelli Ernest Riles Dave Roberts Billy Sadler Aaron Sanchez Dan Schatzeder Scott Servais Harry Spilman Don Taussig Miguel Tejada Derrel Thomas Alex Trevino Nick Tropeano Jose Uribe Jose Vizcaino Rick Wilkins Jerome Williams

## Kansas City Royals (AL Central) 2021 RECORD: 74-88 (4th Place, AL Central)

| 2021             |     |
|------------------|-----|
| OVERALL          | 0-0 |
| AT SAN FRANCISCO | 0-0 |
| AT KANSAS CITY   | 0-0 |
|                  |     |

# **ALL-TIME (SINCE 2003)**

OVERALL ......4-12 AT ORACLE PARK......1-4 AT KAUFFMAN STADIUM .... 3-8

| AT ITAOT I MAIT STADIOM 5 | 0  |
|---------------------------|----|
| POSTSEASON                |    |
| OVERALL4-                 | -3 |
| LAST FACED2014 (WS        | 5) |



#### LAST TRADE WITH KANSAS CITY

| • |                  |
|---|------------------|
| Date                                    | November 7, 2011 |
| Ву                                      | Brian Sabear     |
|   | 0EM II 0 I       |

Acquired ...... OF Melky Cabrera Traded .... LHPs Jonathan Sánchez & Ryan Verdugo

#### STADIUM:

Kauffman Stadium (37,903)

#### YEAR OPENED: 1973

#### ADDRESS:

One Royal Way Kansas Citý, MO 64129

#### PHONE:

(816) 921-8000

#### ALL-TIME SERIES RESULTS VS. KANSAS CITY

| Year | Home | Road | Total | Year | Home | Road | Total | Year | Home | Road | Total |
|------|------|------|-------|------|------|------|-------|------|------|------|-------|
| 2003 | 0-0  | 1-2  | 1-2   | 2008 | 0-0  | 1-2  | 1-2   | 2017 | 0-2  | 1-1  | 1-3   |
| 2005 | 1-2  | 0-0  | 1-2   | 2014 | 0-0  | 0-3  | 0-3   |      |      |      |       |

#### Series Sweeps at San Francisco Series Sweeps at Kansas City Last SF 2-game sweep ......None Last SF 2-game sweep...... None Last SF 3-game sweep .......None Last SF 3-game sweep...... None Last SF doubleheader sweep......None Last SF doubleheader sweep ...... None Last KC 2-game sweep......June 13-14, 2017 Last KC 2-game sweep ...... None Last KC 3-game sweep......None Last KC 3-game sweep ...... August 8-10, 2014 Last KC doubleheader sweep ......None Last KC doubleheader sweep ...... None

#### Single Game Records

| Most runs scored          | 10, June 22, 2008 at KC (10-11) |
|---------------------------|---------------------------------|
| Most runs allowed         | 11, June 22, 2008 at KC (10-11) |
| Largest margin of victory |                                 |
| Largest margin of defeat  |                                 |

#### Longest Winning/Losing Streaks

| Longest winning streak overall     | 2 games, June 9, 2005-June 20, 2008    |
|------------------------------------|--|
| Longest winning streak at home     |  |
| Longest winning streak on the road |  |
| Longest losing streak overall      | 5 games, June 21, 2008-August 10, 2014 |
| Longest losing streak at home      |  |
| Longest losing streak on the road  | 5 games, June 21, 2008-August 10, 2014 |

#### Played for both the Giants and Royals (All-Time)

Wilson Delgado Jeff Francoeur Rich Gale Mark Gardner Tom Goodwin Jose Guillen Juan Gutierrez Atlee Hammaker Alan Hargesheimer Fran Healy Bob Heise Dave Henderson Doug Henry Roberto Hernandez Trenidad Hubbard Chris James Ryan Jensen Brian Johnson Jeff Keppinger Mike Kingery Matt Kinney Erik Kratz

Mike LaCoss Al Levine Jerry Martin Renie Martin Justin Maxwell Brent Mayne Vin Mazzaro Dave McCarty Mike McCormick Lindy McDaniel Andy McGaffigan Bob Melvin Jose Mijares Alvin Morman Neifi Perez Gaylord Perry Sidney Ponson Dan Quisenberry Ramon Ramirez Pat Rapp Ray Sadecki Jonathan Sanchez Rey Sanchez Reggie Sanders Benito Santiago Steve Scarsone Dan Schatzeder Scott Service Pat Sheridan Burch Smith Will Smith Billy Sorrell Jerry Spradlin Miguel Tejada Brett Tomko Michael Tucker **Bob Tufts** Todd Wellemeyer Brad Wellman Jay Witasick Jim Wohlford Jamey Wright



## Los Angeles Angels of Anaheim (AL West)

2021 RECORD: 77-85 (4th Place, AL West)

2022 MANAGER: Joe Maddon

| 2 | 0 | 2 | 1 |
|---|---|---|---|
|   |   |   |   |

| OVERALL           | 5- | I |
|-------------------|----|---|
| AT SAN FRANCISCO1 | -  | 1 |
| AT LOS ANGELES2   | -1 | 0 |

#### **ALL-TIME (SINCE 1997)**

| OVERALL2         | 5 | - ' | 14  |
|------------------|---|-----|-----|
| AT ORACLE PARK   | 1 | 1   | -5  |
| AT ANGEL STADIUM | 1 | 1   | - 7 |
|                  |   |     |     |

#### POSTSEASON

| OVERALL          | 3-1 |
|------------------|-----|
| LAST FACED2002 ( | WS  |



#### LAST TRADE WITH LOS ANGELES-AL

| Date | December 10, 2019 |
|------|-------------------|
| Ву   | Farhan Zaidi      |
|      |                   |

| Acquired | IF Zack Cozart & IF Will Wilson |
|----------|---------------------------------|
| Traded   | Cash Considerations or          |
|          | PTBNI (LHP Garrett Williams)    |

#### STADIUM:

Angel Stadium of Anaheim (45,389)

## YEAR OPENED: 1966

#### ADDRESS:

2000 Gene Autry Way Anaheim, CA 92806

## **PHONE:** (714) 940-2000

#### ALL-TIME SERIES RESULTS VS. LOS ANGELES-AL

| Year | Home | Road | Total | Year | Home | Road | Total | Year | Home | Road | Total |
|------|------|------|-------|------|------|------|-------|------|------|------|-------|
| 1997 | 1-1  | 2-0  | 3-1   | 2006 | 2-1  | 0-0  | 2-1   | 2020 | 2-0  | 1-1  | 3-1   |
| 1998 | 0-0  | 2-1  | 2-1   | 2009 | 0-3  | 0-0  | 0-3   | 2021 | 1-1  | 2-0  | 3-1   |
| 1999 | 2-1  | 0-0  | 2-1   | 2012 | 0-0  | 1-2  | -12   |      |      |      |       |
| 2000 | 0-0  | 1-2  | 1-2   | 2015 | 3-0  | 0-0  | 3-0   |      |      |      |       |
| 2001 | 3-0  | 0-0  | 3-0   | 2018 | 0-0  | 2-1  | 2-1   |      |      |      |       |

#### Series Sweeps at San Francisco

| Last SF 2-game sweepAugust 19-20, 202 | 0 |
|---------------------------------------|---|
| Last SF 3-game sweep May 1-3, 201     | 5 |
| Last SF doubleheader sweepNon         | е |
| Last LAA 2-game sweepNon              | е |
| Last LAA 3-game sweepJune 15-17, 200  |   |
| Last LAA doubleheader sweep Non       | е |

#### Series Sweeps at Los Angeles-AL

| Last SF 2-game sweep        | June 22-23, 2021 |
|-----------------------------|------------------|
| Last SF 3-game sweep        | None             |
| Last SF doubleheader sweep  | None             |
| Last LAA 2-game sweep       | None             |
| Last LAA 3-game sweep       | None             |
| Last LAA doubleheader sweep |                  |

#### Single Game Records

| Most rups scored          |   |
|---------------------------|---|
|                           |   |
| Most runs allowed         | 12, June 19, 2012 at LAA (5-12)           |
| Largest margin of victory | 7 (2x), last: April 20, 2018 at LAA (8-1) |
| Largest margin of defeat  | 7 (2x), last: June 19, 2012 at LAA (5-12) |

#### Longest Winning/Losing Streaks

| Longest winning streak overall     | 5 games, June 12, 2001-June 20, 2006 |
|------------------------------------|--------------------------------------|
| Longest winning streak at home     |                                      |
| Longest winning streak on the road |                                      |
| Longest losing streak overall      |                                      |
| Longest losing streak at home      |                                      |
| Longest losing streak on the road  |                                      |

#### Played for both the Giants and Angels (All-Time)

Ricky Adams Mike Aldrete Edgardo Alfonzo José Alvarez Andy Allanson Ed Bailey Steve Barber Jim Barr Gordon Beckham Bobby Bonds Pedro Borbon Kent Bottenfield Tom Bradley Orlando Cabrera Trevor Cahill Jose Cardenal Tyler Chatwood Jason Christiansen Dennis Cook Brian Cooper

John Cumberland John Curtis John D'Acquisto Chili Davis Steve Decker Wilson Delgado Rich DeLucia Steve Finley Eddie Fisher Tim Foli Alan Fowlkes Kevin Frandsen Steve Frey Len Gabrielson Andres Galarraga Al Gallagher Conor Gillaspie Trevor Gott Grant Green Todd Greene

Tom Griffin Jose Guillen Juan Gutierrez Ed Halicki LaTroy Hawkins Bob Heise Jack Hiatt Glenallen Hill Shea Hillenbrand Al Holland David Huff Stan Javier Williams Jerez Jeff Juden Scott Kazmir Dave Kingman Ron Kline Bob Lacev

Tommy La Stella

Craig Lefferts

Mark Leiter Al Levine Tim Lincecum Shane Loux Greg Minton Steve Mintz Bengie Molina Willie Montanez Rich Monteleone Ken Oberkfell Matt Palmer Jarrett Parker Marty Perez Yusmeiro Petit Bob Priddy José Quintana Julio Ramirez Pat Rapp Don Robinson

Jeff Robinson

Rich Rodriguez Don Rose Scott Sanderson Jack Sanford Sam Selman Norm Siebern Billy Smith J.T. Snow John Stephenson Chris Stratton Derrel Thomas Jose Valdez Max Venable Leon Wagner Allen Watson Tony Watson Ben Weber Rob Wilfona Jerome Williams

Trevor Wilson

#### ALL-TIME (SINCE 2003)

| OVERALL 9-        | 6 |
|-------------------|---|
| AT ORACLE PARK7-  | 5 |
| AT TARGET FIELD0- | 0 |



#### LAST TRADE WITH MINNESOTA

| • • • • |   | <br> | • • • • | <br> |               |       |
|---------|---|------|---------|------|---------------|-------|
| Date    | e | <br> |         | <br> | February 4, 2 | 2021  |
| By.     |   | <br> |         | <br> | Farhan 2      | Zaidi |
|         |   |      |         |      |               | _     |

| Acquired | OF LaMonte Wade Jr. |
|----------|---------------------|
| Traded   | RHP Shaun Anderson  |

STADIUM: Target Field

(39,021) YEAR OPENED:

2022 MANAGER: Rocco Baldelli

2010

ADDRESS:

1 Twins Way Minneapolis, MN

55403 PHONE: (612) 659-3400

#### ALL-TIME SERIES RESULTS VS. MINNESOTA

| Year | Home | Road | Total | Year | Home | Road | Total | Year | Home | Road | Total |
|------|------|------|-------|------|------|------|-------|------|------|------|-------|
| 2003 | 1-2  | 0-0  | 1-2   | 2011 | 2-1  | 0-0  | 2-1   | 2017 | 1-2  | 0-0  | 1-2   |
| 2005 | 0-0  | 2-1  | 2-1   | 2014 | 3-0  | 0-0  | 3-0   |      |      |      |       |

 Series Sweeps at Minnesota

| Last SF 2-game sweep        |      |
|-----------------------------|------|
| Last SF 3-game sweep        | None |
| Last SF doubleheader sweep  | None |
| Last MIN 2-game sweep       | None |
| Last MIN 3-game sweep       | None |
| Last MIN doubleheader sweep | None |
|                             |      |

Single Game Records

| Most runs scored          | 14, June 16, 2005 at MIN (14-7) |
|---------------------------|---------------------------------|
| Most runs allowed         |                                 |
| Largest margin of victory |                                 |
| Largest margin of defeat  |                                 |

#### Longest Winning/Losing Streaks

| Longest winning streak overall     | 5 games, June 22, 2011-May 25, 2014 |
|------------------------------------|-------------------------------------|
| Longest winning streak at home     |                                     |
| Longest winning streak on the road | 2 games, June 15-16, 2005           |
| Longest losing streak overall      | 2 games (2x), last: June 9-10, 2017 |
| Longest losing streak at home      | 2 games (2x), last: June 9-10, 2017 |
| Longest losing streak on the road  | 1 game, June 14, 2005               |

#### Played for both the Giants and Senators/Twins (1958-present)

Fernando Ahad Glenn Adams Ehire Adrianza Shaun Anderson Tvler Austin Kyle Barraclough Steve Bedrosian Juan Berenguer Greg Booker Greg Brummett Orlando Cabrera Jay Canizaro Steve Carlton Don Carrithers Keith Comstock Jim Constable Kevin Correia

cr both the Gia Chili Davis Ron Davis Jim Deshaies Jim Dwyer Sam Dyson Aaron Fultz Cory Gearrin Paul Giel Dan Gladden Ruben Gomez Eric Hacker Bill Hands LaTroy Hawkins Livan Hernandez

Chris Heston

Steve Holm

Randy Hundley Mike Jackson Marcus Jensen Greg Johnston Matť Kinney Ron Kline Derek Law Georges Maranda Dave McCarty Mike McCormick Jose Mijares Dustan Mohr Terry Mulholland George Myatt Joe Nathan Eduardo Nunez Francisco Oliveras A.J. Pierzynski Sidney Ponson Mark Portugal Luis Quinones Neil Ramirez Jeff Reed Joe Roa Sergio Romo Alejandro Sanchez Dan Schatzeder Denard Span Chris Speier Nick Vincent LaMonte Wade Jr Rob Wilfong Matt Wisler Al Worthington

2022 MANAGER: Aaron Boone

| 2021      |     |
|-----------|-----|
| L         | 0-0 |
| FRANCISCO | 0-0 |
| YORK      | 0-0 |
|           |     |

OVERAL

AT SAN

POSTSEASON
OVERALL .......3-4

LAST FACED ..... 1962 (WS)



#### LAST TRADE WITH NEW YORK-AL

| Date | April 27, 2021 |
|------|----------------|
| Ву   | Farhan Zaidi   |
|      |                |

Acquired .....OF Mike Tauchman Traded ...LHP Wandy Peralta & PTBNL (IF Connor Cannon)



Yankee Stadium III (49,642)

YEAR OPENED: 2009

ADDRESS:

1 East 161st St. Bronx, NY 10451

**PHONE:** (718) 293-4300

ALL-TIME SERIES RESULTS VS. NEW YORK-AL

| Year | Home | Road | Total | Year | Home | Road | Total | Year | Home | Road | Total |
|------|------|------|-------|------|------|------|-------|------|------|------|-------|
| 2002 | 0-0  | 1-2  | 1-2   | 2013 | 0-0  | 1-2  | 1-2   | 2019 | 0-3  | 0-0  | 0-3   |
| 2007 | 2-1  | 0-0  | 2-1   | 2016 | 0-0  | 1-2  | 1-2   |      |      |      |       |

Series Sweeps at San Francisco

Last NYY doubleheader sweep ...... None

Last SF 2-game sweep None
Last SF 3-game sweep None
Last SF doubleheader sweep None
Last NYY 2-game sweep April 26-28, 2019
April 26-28, 2019

Series Sweeps at New York-AL

| Last SF 2-game sweep        | . None |
|-----------------------------|--------|
| Last SF 3-game sweep        |        |
| Last SF doubleheader sweep  | . None |
| Last NYY 2-game sweep       | . None |
| Last NYY 3-game sweep       | . None |
| Last NYY doubleheader sweep | . None |

Single Game Records

| Most runs scored          | 7, June 24, 2007 vs. NYY (7-2) |
|---------------------------|--------------------------------|
| Most runs allowed         |                                |
| Largest margin of victory |                                |
| Largest margin of defeat  |                                |

Longest Winning/Losing Streaks

| Longest winning streak overall     |  |
|------------------------------------|--|
| Longest winning streak at home     |  |
| Longest winning streak on the road |  |
| Longest losing streak overall      |  |
| Longest losing streak at home      |  |
| Longest losing streak on the road  | 3 games, June 9, 2002-September 21, 2013 |

#### Played for both the Giants and Yankees (1958-present)

David Aardsma Mike Aldrete Doyle Alexander Felipe Alou Matty Alou Tyler Austin Steve Barber Carlos Beltran Armando Benitez Dave Bergman Brian Boehringer Bobby Bonds Rob Brantly Jim Brower Melky Cabrera Alberto Castillo Justin Christian lack Clark John Cumberland Chili Davis Ron Davis Russ Davis Ivan DeJesus Wilson Delgado

Jim Deshaies Alan Embree Bobby Estalella Thairo Estrada Tim Foli Wayne Franklin Chad Gaudin Cory Gearrin Dan Giese Goose Gossage Todd Greene Brad Gulden Mel Hall Steve Hamilton Jim Ray Hart LaTroy Hawkins Charlie Hayes Fran Healy Glenallen Hill Al Holland David Huff Travis Ishikawa Stan Javier Randy Johnson

Corban Joseph Jeff Juden Dave Kingman George Kontos Erik Kratz Hal Lanier Dave LaPoint Don Larsen Ricky Ledee Mark Leiter Kenny Lofton Dale Long Mike McCormick Andrew McCutchen Lindy McDaniel Sam McDowell Andy McGaffigan Casey McGehee Lynn McGlothen Mark Melancon Bob Melvin Bill Monbouquette John Montefusco Rich Monteleone

Terry Mulholland Bobby Murcer Xavier Nady Matt Nokes Eduardo Nunez Nate Oliver Ramiro Pena Wandy Peralta Marty Perez Gaylord Perry Sidney Ponson Cody Ransom Rick Reuschel Dave Righetti Ruben Rivera Jeff Robinson Felix Rodriguez Rev Sanchez Deion Sanders Scott Sanderson Bob Schmidt Dick Schofield Pat Sheridan Norm Siebern

J.T. Snow Donovan Solano Yangervis Solarte Mike Stanton Chris Stewart Darryl Strawberry Mike Tauchman Gary Thomasson Brett Tomko John Vander Wal Jose Vizcaino Allen Watson Steve Whitaker Terry Whitfield Ed Whitson Randy Winn Jay Witasick

 2021

 OVERALL
 4-2

 AT SAN FRANCISCO
 2-1

 AT OAKLAND
 2-1

ALL-TIME (SINCE 1997)

| POSTSEAS   | SON  |      |
|------------|------|------|
| OVERALL    |      | 0-4  |
| LAST FACED | 1989 | (WS) |



#### LAST TRADE WITH OAKLAND

| ••••• |              |
|-------|--------------|
| Date  | May 5, 2021  |
| Ву    | Farhan Zaidi |
|       |              |

| Acquired | Cash Consdierations |
|----------|---------------------|
| Traded   | OF Skye Bolt        |

#### STADIUM:

2022 MANAGER: Mark Kotsav

Oakland Coliseum (35,067)

YEAR OPENED: 1968

#### ADDRESS:

7000 Coliseum Way Oakland, CA 94621

#### PHONE:

(510) 638-4900

#### ALL-TIME SERIES RESULTS VS. OAKLAND

| Year | Home | Road | Total | Year | Home | Road | Total | Year | Home | Road | Total |
|------|------|------|-------|------|------|------|-------|------|------|------|-------|
| 1997 | 1-1  | 1-1  | 2-2   | 2007 | 0-3  | 1-2  | 1-5   | 2017 | 1-1  | 1-1  | 2-2   |
| 1998 | 0-2  | 2-0  | 2-2   | 2008 | 0-3  | 2-1  | 2-4   | 2018 | 1-2  | 1-2  | 2-4   |
| 1999 | 2-1  | 1-2  | 3-3   | 2009 | 3-0  | 2-1  | 5-1   | 2019 | 1-1  | 2-0  | 3-1   |
| 2000 | 2-1  | 1-2  | 3-3   | 2010 | 3-0  | 0-3  | 3-3   | 2020 | 0-3  | 1-2  | 1-5   |
| 2001 | 3-0  | 1-2  | 4-2   | 2011 | 3-0  | 0-3  | 3-3   | 2021 | 2-1  | 2-1  | 4-2   |
| 2002 | 1-2  | 1-2  | 2-4   | 2012 | 2-1  | 2-1  | 4-2   |      |      |      |       |
| 2003 | 2-1  | 1-2  | 3-3   | 2013 | 1-1  | 0-2  | 1-3   |      |      |      |       |
| 2004 | 1-2  | 2-1  | 3-3   | 2014 | 1-1  | 0-2  | 1-3   |      |      |      |       |
| 2005 | 2-1  | 0-3  | 2-4   | 2015 | 3-0  | 2-1  | 5-1   |      |      |      |       |
| 2006 | 1-2  | 2-1  | 3-3   | 2016 | 0-2  | 1-1  | 1-3   |      |      |      |       |

Series Sweeps at San Francisco

| Last SF 2-game sweep         | None               |
|------------------------------|--------------------|
| Last SF 3-game sweep         | August 24-26, 2015 |
| Last SF doubleheader sweep   | None               |
| Last OAK 2-game sweep        | June 27-28, 2016   |
| Last OAK 3-game sweep        | August 14-16, 2020 |
| Last OAK doubleheader sweep. | None               |
|                              |                    |

Series Sweeps at Oakland

| oci ico owecpo u            | Countaina          |
|-----------------------------|--------------------|
| Last SF 2-game sweep        | August 24-25, 2019 |
| Last SF 3-game sweep        | None               |
| Last SF doubleheader sweep  | None               |
| Last OAK 2-game sweep       | July 7-8, 2014     |
| Last OAK 3-game sweep       | June 17-19, 2011   |
| Last OAK doubleheader sween | None               |

Single Game Records

| Most runs scored          |  |
|---------------------------|--|
| Most runs allowed         |  |
| Largest margin of victory |  |
| Largest margin of defeat  |  |

#### Longest Winning/Losing Streaks

| Longest winning streak overall     | 6 games, June 11, 2010-May 22, 2011 |
|------------------------------------|-------------------------------------|
| Longest winning streak at home     |                                     |
| Longest winning streak on the road |                                     |
| Longest losing streak overall      |                                     |
| Longest losing streak at home      |                                     |
| Longest losing streak on the road  |                                     |

## Played for both the Giants and Athletics (1958-present) Abad Paul Giel Scott

Fernando Abad Jeremy Accardo Mike Aldrete Gary Alexander Felipe Alou Jesus Alou Matty Alou Dusty Baker Bill Bathe Travis Blackley Don Blasingame




VIDA BLUE WITH OAKLAND: 1969-77 WITH S.F.: 1978-81, 1985-86

Skye Bolt Ollie Brown Orlando Cabrera Trevor Cahill Ernie Camacho Santiago Casilla Alberto Castillo Orlando Cepeda Doug Clark Joe Coleman John D'Acquisto Rajai Davis Kelly Downs Ray Durham Randy Elliott Alan Émbree Keith Foulke Tito Fuentes Phil Garner Aramis Garcia Chad Gaudin Cory Gearrin

Dan Giese Goose Gossage Grant Green Jose Guillen Dave Heaverlo Dave Henderson Gil Heredia Brandon Hicks Tim Hudson Nick Hundley Ray Jablonski Stan Javier John Johnstone Gordon Jones Corban Joseph Ed Jurak **Bob Kearney** Mike Kingery Brian Kingman Dave Kingman Brad Komminsk Bob Lacey Don Larsen Tommy La Stella Gary Lavelle Johnnie LeMaster Darren Lewis Brent Mayne Vin Mazzaro Dave McCarty Willie McCovey Willie McGee Kevin Mitchell Joe Morgan Guillermo Moscoso Bill North Dan Otero Marty Perez Yusmeiro Petit Dave Philley Joe Pignatano Drew Pomeranz Luis Quinones Dave Righetti Ernest Riles Rick Rodriguez Sergio Romo Cody Ross Jeff Samardzija Alejandro Sanchez

Scott Sanderson Jack Sanford F.P. Santangelo Marco Scutaro Scott Service Bob Shaw Norm Siebern Burch Smith Lary Sorensen Elias Sosa Champ Summers Eric Surkamp Miguel Tejada Gary Thomasson Rusty Tillman Brett Tomko Andrew Triggs Manny Trillo Pat Venditte Ozzie Virail Stephen Vogt Ed Vosberg Jay Witasick Tim Worrell Keiichi Yabu



## Seattle Mariners (AL West)

**2021 RECORD:** 90-72 (2nd Place, AL West)

2022 MANAGER: Scott Servais

| 2021                  |  |  |  |  |
|-----------------------|--|--|--|--|
| OVERALL 1-2           |  |  |  |  |
| AT SAN FRANCISCO0-0   |  |  |  |  |
| AT SEATTLE 1-2        |  |  |  |  |
| ALL-TIME (SINCE 1997) |  |  |  |  |

AT T-MOBILE PARK......8-14

POSTSEASON

OVERALL.....0-0



#### LAST TRADE WITH SEATTLE

|    |      |      | March 29, 2019 |
|----|------|------|----------------|
| Ву | <br> | <br> | Farhan Zaidi   |
|    |      |      |                |

Acquired ......RHP Jesus Ozoria
Traded ......C Tom Murphy

**STADIUM:** T-Mobile Park

(47,476) **YEAR OPENED:**1999

ADDRESS:

1250 First Ave. South Seattle, WA 98134

**PHONE:** (206) 346-4000

#### ALL-TIME SERIES RESULTS VS. SEATTLE

| Year | Home | Road | Total | Year | Home | Road | Total | Year | Home | Road | Total |
|------|------|------|-------|------|------|------|-------|------|------|------|-------|
| 1997 | 2-0  | 1-1  | 3-1   | 2006 | 0-0  | 0-3  | 0-3   | 2020 | 4-0  | 0-0  | 4-0   |
| 1998 | 2-1  | 0-0  | 2-1   | 2009 | 0-0  | 1-2  | 1-2   | 2021 | 0-0  | 1-2  | 1-2   |
| 1999 | 0-0  | 2-1  | 2-1   | 2012 | 0-0  | 1-2  | 1-2   |      |      |      |       |
| 2000 | 1-2  | 0-0  | 1-2   | 2015 | 1-1  | 1-1  | 2-2   |      |      |      |       |
| 2001 | 0-0  | 1-2  | 1-2   | 2018 | 1-1  | 1-1  | 2-2   |      |      |      |       |

|   | Series Sweeps at San Francisco | Series Sweeps at Seattle   |
|---|--------------------------------|--|
| L | ast SF 2-game sweep            | Last SF 2-game sweep None Last SF 3-game sweep None Last SF doubleheader sweep None Last SEA 2-game sweep None |
| L | ast SEA doubleheader sweepNone | Last SEA doubleheader sweepNone  |
|   |                                |  |

Single Game Records

| Most runs scored          | 15, June 12, 1999 at SEA (15-11)               |
|---------------------------|--|
| Most runs allowed         | 15, July 1, 1997 at SEA (4-15)                 |
| Largest margin of victory | 9 (2x), last: September 9, 2020 vs. SEA (10-1) |
| Largest margin of defeat  | 11, July 1, 1997 at SEA (4-15)                 |
|                           |  |

#### Longest Winning/Losing Streaks

| Longest winning streak overall     | 4 games, September 8-17, 2020                   |
|------------------------------------|---|
| Longest winning streak at home     |   |
| Longest winning streak on the road | 2 games (2x), last: June 18, 2015-July 24, 2018 |
| Longest losing streak overall      | 5 games, June 14, 2001-May 22, 2009             |
| Longest losing streak at home      | 3 games, June 10, 2000-June 15, 2015            |
| Longest losing streak on the road  | 5 games, July 14, 2001-May 22, 2009             |

#### Played for both the Giants and Mariners (All-Time)

| David Aardsma Eliezer Alfonzo Tyler Anderson Norichika Aoki Scott Atchison Rich Aurilia Shawn Barton Gordon Beckham David Bell Armando Benitez Bud Black Travis Blackley Dave Burba Darnell Coles Keith Comstock Doug Creek Jose Cruz Jr. Russ Davis Rich DeLucia Alex Diaz | Jeff Fassero Mike Felder Steve Frey Cory Gearrin Cole Gillespie Goose Gossage Mark Grant Jose Guilten Brad Gulden Eric Gunderson Bill Hall Dave Heaverlo Dave Henderson Chris Heston Glenallen Hill Marc Hill Austin Jackson Mike Jackson Stan Javier Randy Johnson | Mike Kingery Tom Lampkin Mike Leake Mark Leiter Dominic Leone Jeffrey Leonard Greg Litton Jean Machi Gary Matthews Dave McCarty Jose Mesa Randy Messenger Kevin Mitchell Rich Monteleone Michael Morse Terry Mulholland Donell Nixon Gaylord Perry Guillermo Quiroz John Rabb | Ron Roenicke Justin Ruggiano Rey Sanchez Mackey Sasser Justin Smoak Denard Span Hunter Strickland Russ Swan Bill Swift Brett Tomko Yorvit Torrealba Salomon Torres Pat Venditte Nick Vincent Omar Vizquel Allen Watson Jim Weaver Rick Wilkins Mac Williamson Randy Winn |
|---|---|---|--|
|   |   |   |  |
|   | •   |   |  |

2021

OVERALL ......0-0

AT SAN FRANCISCO......0-0

AT TAMPA BAY ..... 0-0

ALL-TIME (SINCE 2002)

OVERALL .....8-7

AT ORACLE PARK......3-4

AT TROPICANA FIELD ...... 5-4

**POSTSEASON** 

OVERALL ......0-0

Last TB doubleheader sweep .......None

#### LAST TRADE WITH TAMPA BAY

| Date | August 31, 2020 |
|------|-----------------|
| Ву   | Farhan Zaidi    |

Acquired ..... LHP Anthony Banda  STADIUM:

2022 MANAGER: Kevin Cash

Tropicana Field (31,042)

YEAR OPENED: 1998

ADDRESS:

1 Tropicana Dr. St. Petersburg, FL 33705

PHONE:

Last TB doubleheader sweep ...... None

(727) 825-3137

#### ALL-TIME SERIES RESULTS VS. TAMPA BAY

| Year | Home | Road | Total | Year | Home | Road | Total | Year | Home | Road | Total |
|------|------|------|-------|------|------|------|-------|------|------|------|-------|
| 2002 | 2-1  | 0-0  | 2-1   | 2013 | 0-0  | 1-2  | 1-2   | 2019 | 1-2  | 0-0  | 1-2   |
| 2004 | 0-0  | 1-2  | 1-2   | 2016 | 0-0  | 3-0  | 3-0   |      |      |      |       |

#### Series Sweeps at San Francisco Series Sweeps at Tampa Bay Last SF 2-game sweep ......None Last SF 2-game sweep ...... None Last SF 3-game sweep ...... None Last SF 3-game sweep ...... June 17-19, 2016 Last SF doubleheader sweep......None Last SF doubleheader sweep......None Last TB 2-game sweep ...... None Last TB 3-game sweep ...... None Last TB 3-game sweep ...... None

#### Single Game Records

| Most runs scored          |                               |
|---------------------------|-------------------------------|
| Most runs allowed         | 8, June 18, 2002 vs. TB (3-8) |
| Largest margin of victory |                               |
| Largest margin of defeat  |                               |

#### Longest Winning/Losing Streaks

| Longest winning streak overall     |                                |
|------------------------------------|--------------------------------|
| Longest winning streak at home     |                                |
| Longest winning streak on the road | 3 games, June 17, 2016-present |
| Longest losing streak overall      |                                |
| Longest losing streak at home      |                                |
| Longest losing streak on the road  |                                |

#### Played for both the Giants and Rays (All-Time)

| Wilson Alvarez    | Erik Kratz       | Justin Ruggiano   |
|-------------------|------------------|-------------------|
| Christian Arroyo  | Al Levine        | Alex Sanchez      |
| Pat Burrell       | Evan Longoria    | Rey Sanchez       |
| Dan Carlson       | Terrell Lowery   | Drew Smyly        |
| Doug Creek        | Dave Martinez    | Denard Span       |
| Jose Cruz Jr.     | Dave McCarty     | Hunter Strickland |
| Matt Duffy        | Scott McClain    | Stephen Vogt      |
| Chad Gaudin       | Jake McGee       | Tyler Walker      |
| Jose Guillen      | Dustan Mohr      | Randy Winn        |
| Roberto Hernandez | Matt Moore       | Matt Wisler       |
| Aubrey Huff       | Damian Moss      | Jay Witasick      |
| Scott Kazmir      | Daniel Robertson | Jamey Wright      |
| Jeff Keppinger    | Sergio Romo      | , ,               |

SFGIANTS.COM

RESOLDT OF TOP (Still tace, ME West,

S

#### I AST TRANE WITH TEXAS

| Date | July 8, 2018 |
|------|--------------|
| Ву   | Bobby Evans  |
|      | DEDAIL       |

Acquired .......PTBNL
Traded ......OF Austin Jackson, RHP Cory Gearrin ........... & RHP Jason Bahr

**STADIUM:** Globe Life Field

(40,000) YEAR OPENED:

2022 MANAGER: Chris Woodward

YEAR OPENEI 2020

ADDRESS: 1000 Ballpark Way Arlington, TX 76011

**PHONE:** (817) 273-5222

#### ALL-TIME SERIES RESULTS VS. TEXAS

| Year | Home | Road | Total | Year | Home | Road | Total | Year | Home | Road | Total |
|------|------|------|-------|------|------|------|-------|------|------|------|-------|
| 1997 | 1-1  | 1-1  | 2-2   | 2006 | 3-0  | 0-0  | 3-0   | 2020 | 2-1  | 0-0  | 2-1   |
| 1998 | 2-1  | 0-0  | 2-1   | 2009 | 3-0  | 0-0  | 3-0   | 2021 | 2-0  | 1-1  | 3-1   |
| 1999 | 0-0  | 0-3  | 0-3   | 2012 | 1-2  | 0-0  | 1-2   |      |      |      |       |
| 2000 | 3-0  | 0-0  | 3-0   | 2015 | 0-0  | 1-2  | 1-2   |      |      |      |       |
| 2001 | 0-0  | 2-1  | 2-1   | 2018 | 2-1  | 0-0  | 2-1   |      |      |      |       |

Series Sweeps at San Francisco

2021

AT SAN FRANCISCO.....2-0

AT TEXAS..... 1-1

**ALL-TIME (SINCE 1997)** 

OVERALL ......24-14

AT ORACLE PARK......16-4

AT T-GLOBE LIFE FIELD ...... 1-1

**POSTSEASON** 

OVERALL ..... 4-1

LAST FACED ......2010 (WS)

OVERALL

.....3-1

| Last SF 2-game sweep        | May 10-11, 2021  |
|-----------------------------|------------------|
| Last SF 3-game sweep        | June 19-21, 2009 |
| Last SF doubleheader sweep  | None             |
| Last TEX 2-game sweep       | None             |
| Last TEX 3-game sweep       | None             |
| Last TEX doubleheader sweep | None             |
|                             |                  |

#### Series Sweeps at Texas

| <u> </u>                    | AUJ              |
|-----------------------------|------------------|
| Last SF 2-game sweep        |                  |
| Last SF 3-game sweep        | None             |
| Last SF doubleheader sweep  | None             |
| Last TEX 2-game sweep       | None             |
| Last TEX 3-game sweep       | July 18-20, 1999 |
| Last TEX doubleheader sweep | None             |
|                             |                  |

Single Game Records

| Most runs scored          | 10 (2x), last: July 17, 2001 at TEX (10-2) |
|---------------------------|--|
| Most runs allowed         | 14, July 19, 1999 at TEX (7-14)            |
| Largest margin of victory | 8, July 17, 2001 at TEX (10-2)             |
| Largest margin of defeat  | 7, July 19, 1999 at TEX (7-14)             |

#### Longest Winning/Losing Streaks

| Longest winning streak overall     | 7 games, July 17, 2001-June 21, 2009   |
|------------------------------------|--|
| Longest winning streak at home     |  |
| Longest winning streak on the road |  |
| Longest losing streak overall      |  |
| Longest losing streak at home      | 2 games, June 10, 2012-August 24, 2018 |
| Longest losing streak on the road  | 4 games, June 13, 1997-July 20, 1999   |

#### Played for both the Giants and Rangers (All-Time)

Doyle Alexander Wilson Alvarez Joaquin Arias Carlos Beltran Travis Blackley Don Blasingame Bobby Bonds Jeff Brantley Dave Burba John Burkett Pete Burnside Marlon Byrd Will Clark Royce Clayton Joe Coleman Dennis Cook Charlie Culberson Danny Darwin Mark DeRosa Alex Diaz Sam Dyson


Jason Ellison Rikkert Faneyte Jeff Fassero Tim Federowicz Jeff Francoeur Aaron Fultz Andres Galarraga Ryan Garko Cory Gearrin Tom Goodwin Goose Gossage Todd Greene Eric Gunderson Darryl Hamilton Steve Hamilton Bill Hands Vic Harris Ken Henderson Gil Heredia Derek Holland Chris James

Mike Jeffcoat Marcus Jensen Jim Kina Willie Kirkland Ron Kline **Bob Lacey** Hobie Landrith Rick Leach Ricky Ledee Craig Lefferts Al Levine Kenny Lofton Dale Long Bill Madlock Candy Maldonado Dave Martinez Mike McCormick Doug Mirabelli Bengie Molina Willie Montanez Matt Moore

Guillermo Moscoso Calvin Murray Joe Nathan Rohh Nen Danny O'Connell Tom Ó'Malley Al Oliver John Orsino Dan Peltier **Hunter Pence** Gaylord Perry Cap Peterson Dick Phillips A.J. Pierzynski Sidney Ponson Bob Priddy Ron Pruitt Guillermo Quiroz Chris Ray Ruben Rivera Rich Rodriguez

Justin Ruggiano Bob Schmidt Justin Smoak Drew Smyly Mike Stanton Jim Steels Chris Stewart Drew Stubbs Brett Tomko Yorvit Torrealba Andres Torres Merkin Valdez Omar Vizguel Ed Vosberg Jerome Williams Jamey Wright Eric Young Sr.

2022 MANAGER: Charlie Montovo



OVERALL .....13-10 AT ORACLE PARK.....8-5 AT T-ROGERS CENTRE ...... 5-5

POSTSEASON OVERALL ..... 0-0



#### LAST TRADE WITH TORONTO

| • • • | ٠  | • | • | ٠ | • • | <br>٠ | ٠ | ٠ | ٠ | • | • |      | <br> | ٠ | • |  | • |      | • | • | ٠ | • |      | ٠ | ٠ | ٠   | ٠. |    | ٠  | •   | ٠. | ٠ | ٠. | ٠  | ٠ |
|-------|----|---|---|---|-----|-------|---|---|---|---|---|------|------|---|---|--|---|------|---|---|---|---|------|---|---|-----|----|----|----|-----|----|---|----|----|---|
| Da    | it | е |   |   |     | <br>  |   |   |   |   |   | <br> |      |   |   |  |   | <br> |   |   |   |   | <br> |   |   | ./  | ۱p | r  | il | . 2 | 2, | 2 | 0  | 19 | 7 |
| Ву    | ١. |   |   |   |     | <br>  |   |   |   |   |   | <br> |      |   |   |  |   | <br> |   |   |   |   | <br> |   |   | . F | a  | ır | h  | а   | n  | Z | ai | id | i |
|       |    |   |   |   |     |       |   |   |   |   |   |      |      |   |   |  |   |      |   |   |   |   |      |   |   |     |    |    |    |     |    |   |    |    |   |

Acquired ...... OF Kevin Pillar Traded ..... IF Alen Hanson, RHP Juan De Paula ...... & RHP Derek Law STADIUM:

Rogers Centre (49,282)

YEAR OPENED: 1989

ADDRESS:

1 Blue Jays Way Toronto, ON M5V 1J1

PHONE:

(416) 341-1000

#### ALL-TIME SERIES RESULTS VS. TORONTO

| Year | Home | Road | Total | Year | Home | Road | Total | Year | Home | Road | Total |
|------|------|------|-------|------|------|------|-------|------|------|------|-------|
| 2002 | 0-0  | 2-1  | 2-1   | 2010 | 0-0  | 1-2  | 1-2   | 2019 | 1-1  | 2-0  | 3-1   |
| 2004 | 3-0  | 0-0  | 3-0   | 2013 | 1-1  | 0-2  | 1-3   |      |      |      |       |
| 2007 | 2-1  | 0-0  | 2-1   | 2016 | 1-2  | 0-0  | 1-2   |      |      |      |       |

Series Sweeps at San Francisco Last SF 2

Last TOR 3-game sweep......None Last TOR doubleheader sweep ......None

| Last SF 2-game sweep            | None |
|---------------------------------|------|
| Last SF 3-game sweepJune 15-17, | 2004 |
| Last SF doubleheader sweep      | None |
| Last TOR 2-game sweep           | None |

Series Sweeps at Toronto

| Last SF 2-game sweep        | April 23-24, 2019 |
|-----------------------------|-------------------|
| Last SF 3-game sweep        | None              |
| Last SF doubleheader sweep  | None              |
| Last TOR 2-game sweep       | May 14-15, 2013   |
| Last TOR 3-game sweep       | None              |
| Last TOR doubleheader sweep | None              |

**Single Game Records** 

| Most runs scored          |  |
|---------------------------|--|
| Most runs allowed         |  |
| Largest margin of victory |  |
| Largest margin of defeat  |  |

#### Longest Winning/Losing Streaks

| Longest winning streak overall     |   |
|------------------------------------|---|
| Longest winning streak at home     |   |
| Longest winning streak on the road |   |
| Longest losing streak overall      | 3 games (2x), last: June 5, 2013-May 10, 2016 |
| Longest losing streak at home      | 3 games, June 5, 2013-May 10, 2016            |
| Longest losing streak on the road  | 2 games (2x), last: May 14-15, 2013           |

#### Played for both the Giants and Blue Jays (All-Time)


Jeremy Accardo Glenn Adams Doyle Alexander Edgardo Alfonzo Norichika Aoki Luis Aguino Armando Benitez Juan Berenguer Travis Bergen Bud Black Bob Brenly Melky Cabrera Joe Carter Alberto Castillo Tyler Chatwood Vinnie Chulk Royce Clayton Joé Coleman Darnell Coles

Doua Creek Felipe Crespo Jose Cruz Jr. Danny Darwin Rajai Davis Mark DeRosa Sam Dyson Bobby Estalella Leo Estrella Scott Eyre Luis Figueroa Chad Gaudin Cole Gillespie Jim Gott Todd Greene Eric Gunderson Alen Hanson LaTroy Hawkins

Brian Cooper

Aaron Hill Glenallen Hill Shea Hillenbrand Jerry Johnson Jeff Kent Erik Kratz Gary Lavelle Derek Law Rick Leach Dominic Leone Fred Lewis Candy Maldonado Dave Martinez Mike Matheny Justin Miller Randy Moffitt Bengie Molina Steve Nicosia Al Oliver

Ine Panik Kevin Pillar Guillermo Quiroz Neil Ramirez Dave Righetti Aaron Sanchez Benito Santiago Marco Scutaro Scott Service Justin Smoak Cory Snyder Yangervis Solarte Yorvit Torrealba Merkin Valdez Pat Venditte Omar Vizquel



# **GIANTS HISTORY**

# The number of players that have had their uniform number retired by the Giants organization. IF Will Clark will become the 13th Giants player to have his uniform number retired when it's done so on July 30 vs. the Cubs.

| Year-By-Year Finishes & Breakdowns            |
|---|
| Franchise Season & Single-Game Records        |
| Franchise Top Tens                            |
| Yearly Team Totals                            |
| Team Leaders                                  |
| San Francisco Giants Opening Day Information  |
| Giants All-Star History                       |
| League Leaders, Awards & Notable Perofrmances |
| Home Run History                              |
| Notable Records                               |
| Giants in the Hall of Fame                    |
| Retired Numbers                               |
| Special Recognition & Giants Wall of Fame     |
| All-Time Uniform Numbers                      |

All-Time Playing Roster

## **Giants Franchise Year-By-Year Finishes**

Known as New York Gothams, 1883-1885, New York Giants, 1886-1957, San Francisco Giants, 1958-pres.

| Year         | Manager                                | Record | Pct.         | GB/GA          | Finish |
|--------------|--|--------|--------------|----------------|--------|
| 1883         | John Clapp-Jim Mutrie                  |        | .479         | -16.0          | 6      |
| 1884         | Jim Price-Jim Mutrie                   |        | .554         | -22.0          | T4     |
| 1885         | Jim Mutrie                             |        | .759         | -2.0           | 2      |
| 1886         | Jim Mutrie                             |        | .630         | -12.5          | 3      |
| 1887         | Jim Mutrie                             |        | .553         | -10.5          | 4      |
| 1888         | Jim Mutrie                             |        | .641         | +9.0           | 1†     |
| 1889         | Jim Mutrie                             |        | .659         | +1.0           | 1†     |
| 1890<br>1891 | Jim Mutrie                             |        | .481<br>.538 | -24.0<br>-13.0 | 6<br>3 |
| 1892         | Jim Mutrie<br>Pat Powers               |        | .536         | -13.0<br>-31.5 | 8      |
| 1893         | Monte Ward                             |        | .515         | -19.5          | 5      |
| 1894         | Monte Ward                             |        | .667         | -3.0           | 2      |
| 1895         | George Davis-Jack Doyle-Harvey Watkins |        | .504         | -21.5          | 9      |
| 1896         | Arthur Irwin-Bill Joyce                |        | .489         | -27.0          | 7      |
| 1897         | Bill Joyce                             |        | .634         | -9.5           | 3      |
| 1898         | Bill Joyce-Cap Anson                   | 77-73  | .513         | -25.5          | 7      |
| 1899         | John Ďay-Fred Hoey                     | 60-90  | .400         | -42.0          | 10     |
| 1900         | Buck Ewing-George Davis                |        | .435         | -23.0          | 8      |
| 1901         | George Davis                           |        | .380         | -37.0          | 7      |
| 1902         | Horace Fogel-Heinie Smith-John McGraw  |        | .353         | -53.5          | 8      |
| 1903         | John McGraw                            |        | .604         | -6.5           | 2      |
| 1904         | John McGraw                            |        | .693         | +13.0          | 1      |
| 1905         | John McGraw                            |        | .686         | +9.0           | 1†     |
| 1906         | John McGraw                            |        | .632         | -20.0          | 2      |
| 1907         | John McGraw<br>John McGraw             |        | .536         | -25.5          | 4      |
| 1908<br>1909 | John McGraw                            |        | .636<br>.601 | 1T<br>-18.5    | 2 3    |
| 1910         | John McGraw                            |        | .591         | -13.0          | 2      |
| 1910         | John McGraw                            |        | .647         | -13.0<br>+7.5  | 1      |
| 1912         | John McGraw                            |        | .682         | +10.0          | 1      |
| 1913         | John McGraw                            |        | .664         | +12.5          | i      |
| 1914         | John McGraw                            |        | .545         | -10.5          | 2      |
| 1915         | John McGraw                            |        | .454         | -21.0          | 8      |
| 1916         | John McGraw                            | 86-66  | .566         | -7.0           | 4      |
| 1917         | John McGraw                            | 98-56  | .636         | +10.0          | 1      |
| 1918         | John McGraw                            |        | .573         | -10.5          | 2      |
| 1919         | John McGraw                            | 87-53  | .621         | -9.0           | 2      |
| 1920         | John McGraw                            |        | .558         | -7.0           | 2      |
| 1921         | John McGraw                            |        | .614         | +4.0           | 1†     |
| 1922         | John McGraw                            |        | .604         | +7.0           | 1†     |
| 1923<br>1924 | John McGraw                            |        | .621         | +4.5           | 1      |
| 1924         | John McGraw<br>John McGraw             |        | .608<br>.566 | +1.5<br>-8.5   | 1<br>2 |
| 1926         | John McGraw                            |        | .490         | -13.5          | 5      |
| 1927         | John McGraw                            |        | .597         | -2.0           | 3      |
| 1928         | John McGraw                            |        | .604         | -2.0           | 2      |
| 1929         | John McGraw                            |        | .556         | -13.5          | 3      |
| 1930         | John McGraw                            |        | .565         | -5.0           | 3      |
| 1931         | John McGraw                            |        | .572         | -13.0          | 2      |
| 1932         | John McGraw-Bill Terry                 | 72-82  | .468         | -18.0          | T6     |
| 1933         | Bill Terry                             | 91-61  | .599         | +5.0           | 1†     |
| 1934         | Bill Terry                             |        | .608         | -2.0           | 2      |
| 1935         | Bill Terry                             |        | .595         | -8.5           | 3      |
| 1936         | Bill Terry                             |        | .597         | +5.0           | 1      |
| 1937         | Bill Terry                             |        | .625         | +3.0           | 1      |
| 1938         | Bill Terry                             |        | .553         | -5.0           | 3      |
| 1939         | Bill Terry                             |        | .510         | -18.5          | 5      |
| 1940<br>1941 | Bill Terry                             |        | .474         | -27.5<br>-25.5 | 6      |
| 1941         | Bill Terry<br>Mel Ott                  |        | .484         | -25.5<br>-20.0 | 5<br>3 |
| 1942         | Mel Ott                                |        | .559<br>.359 | -20.0<br>-49.5 | 8      |
| 1944         | Met Ott                                |        | .435         | -38.0          | 5      |
| 1945         | Met Ott                                |        | .513         | -19.0          | 5      |
| 1946         | Mel Ott                                |        | .396         | -36.0          | 8      |
| 1947         | Mel Ott                                |        | .526         | -13.0          | 4      |
| 1948         | Mel Ott-Leo Durocher                   |        | .506         | -13.5          | 5      |
| 1949         | Leo Durocher                           |        | .474         | -24.0          | 5      |
|              |  |        |              |                |        |

**GIANTS HISTORY** 

## Giants vs. American League 1997-2021

|      | BAL | BOS | CLE | CWS | DET | HOU | KC  |            | MIN | NYY | OAK | SEA | ТВ  | TEX | TOR |       |
|------|-----|-----|-----|-----|-----|-----|-----|------------|-----|-----|-----|-----|-----|-----|-----|-------|
|      | W-L | M-F | W-L | W-L | W-L | W-L | W-L | LAA<br>W-L | W-L | TOTAL |
| 1997 | -   | -   | -   | -   | -   | -   | -   | 3-1        | -   | -   | 2-2 | 3-1 | -   | 2-2 | -   | 10-6  |
| 1998 | -   | _   | -   | _   | _   | _   | -   | 2-1        | -   | -   | 2-2 | 2-1 | -   | 2-1 | -   | 8-5   |
| 1999 | -   | _   | _   | -   | -   | _   | -   | 2-1        | -   | -   | 3-3 | 2-1 | -   | 0-3 | -   | 7-8   |
| 2000 | -   | _   | _   | -   | -   | _   | -   | 1-2        | -   | -   | 3-3 | 1-2 | -   | 3-0 | -   | 8-7   |
| 2001 | -   | _   | _   | -   | -   | _   | -   | 3-0        | -   | -   | 4-2 | 1-2 | -   | 2-1 | -   | 10-5  |
| 2002 | 1-2 | _   | _   | -   | -   | _   | -   | _          | -   | 1-2 | 2-4 | -   | 2-1 | -   | 2-1 | 8-10  |
| 2003 | -   | _   | _   | 2-1 | 3-0 | _   | 1-2 | _          | 1-2 | -   | 3-3 | -   | -   | -   | -   | 10-8  |
| 2004 | 2-1 | 2-1 | _   | -   | -   | _   | -   | _          | -   | -   | 3-3 | -   | 1-2 | -   | 3-0 | 11-7  |
| 2005 | -   | _   | 0-3 | _   | 1-2 | _   | 1-2 | _          | 2-1 | _   | 2-4 | _   | -   | -   | -   | 6-12  |
| 2006 | _   | _   | _   | _   | -   | _   | _   | 2-1        | _   | -   | 3-3 | 0-3 | -   | 3-0 | -   | 8-7   |
| 2007 | _   | 0-3 | _   | _   | -   | _   | _   | _          | _   | 2-1 | 1-5 | -   | -   | _   | 2-1 | 5-10  |
| 2008 | _   | _   | 2-1 | 0-3 | 1-2 | _   | 1-2 | _          | _   | -   | 2-4 | -   | -   | _   | -   | 6-12  |
| 2009 | -   | _   | _   | -   | -   | _   | _   | 0-3        | _   | -   | 5-1 | 1-2 | _   | 3-0 | -   | 9-6   |
| 2010 | 2-1 | 1-2 | _   | -   | -   | _   | _   | -          | _   | -   | 3-3 | -   | _   | _   | 1-2 | 7-8   |
| 2011 | _   | -   | 3-0 | _   | 2-1 | _   | -   | _          | 2-1 | -   | 3-3 | -   | -   | -   | -   | 10-5  |
| 2012 | _   | -   | -   | _   | -   | _   | -   | 1-2        | -   | -   | 4-2 | 1-2 | -   | 1-2 | -   | 7-8   |
| 2013 | 1-2 | 1-2 |     |     |     | _   |     | -          |     | 1-2 | 1-3 | -   | 1-2 | -   | 1-3 | 6-14  |
| 2014 | _   | -   | 3-0 | 1-3 | 2-1 |     | 0-3 |            | 3-0 | -   | 1-3 |     | -   |     | -   | 10-10 |
| 2015 |     |     | _   | _   | _   | 2-2 | _   | 3-0        | -   | _   | 5-1 | 2-2 |     | 1-2 | -   | 13-7  |
| 2016 | 1-2 | 1-3 | _   | _   | _   | _   | _   | _          | _   | 1-2 | 1-3 | -   | 3-0 | _   | 1-2 | 8-12  |
| 2017 | _   | _   | 2-1 | 1-2 | 1-2 | _   | 1-3 | _          | 1-2 | -   | 2-2 | _   | _   | _   | -   | 8-12  |
| 2018 | _   | _   | _   | _   | _   | 0-4 | _   | 2-1        | _   | _   | 2-4 | 2-2 | _   | 2-1 | _   | 8-12  |
| 2019 | 2-1 | 2-1 | -   | _   | _   | _   | _   | -          | _   | 0-3 | 3-1 | -   | 1-2 | _   | 3-1 | 11-9  |
| 2020 | -   | _   | _   | _   | _   | 1-2 | -   | 3-1        | _   | -   | 1-5 | 4-0 | _   | 2-1 | -   | 11-9  |
| 2021 | -   | -   | -   | -   | -   | 2-1 | -   | 3-1        | -   | -   | 4-2 | 1-2 | -   | 3-1 | -   | 13-7  |

Overall 9-9 7-12 10-5 4-9 10-8 5-9 4-12 25-14 9-6 5-10 65-71 20-20 8-7 24-14 13-10 218-216

## Giants Yearly Win-Loss Breakdown 1900-2021

| Year         | Home           | Road           | Day              | Night    | Pre-ASB        | Post-ASB       | X-Inn       | SH0          | 1-RUN          |
|--------------|----------------|----------------|------------------|----------|----------------|----------------|-------------|--------------|----------------|
| 1900         | 38-31          | 22-47          | 60-78            | -        | _              | _              | 2-3         | 4-8          | 49-53          |
| 1901         | 30-38          | 22-47          | 52-85            | -        | -              | -              | 2-6         | 4-8          | 13-19          |
| 1902         | 22-44          | 22-44          | 48-88            | _        | -              | _              | 4-5         | 11-19        | 15-22          |
| 1903<br>1904 | 41-27<br>56-26 | 43-28<br>50-21 | 84-55<br>106-47  | _        | _              | _              | 6-6<br>5-3  | 8-10<br>20-7 | 13-23<br>26-18 |
| 1905         | 54-21          | 51-27          | 105-47           | _        | _              | _              | 9-2         | 18-11        | 25-18          |
| 1906         | 51-24          | 45-32          | 96-56            | _        | _              | _              | 5-5         | 16-14        | 29-20          |
| 1907         | 45-30          | 37-41          | 82-71            | _        | _              | _              | 9-9         | 21-18        | 31-31          |
| 1908         | 52-25          | 46-31          | 98-56            | -        | -              | -              | 10-2        | 22-8         | 26-20          |
| 1909         | 44-33          | 48-28          | 92-61            | _        |                | _              | 7-7         | 16-12        | 34-17          |
| 1910         | 52-26          | 39-37          | 91-63            | -        | _              | _              | 9-2         | 9-9          | 26-23          |
| 1911         | 49-25          | 50-29          | 99-54            | -        | _              | _              | 3-2         | 18-6         | 23-13          |
| 1912<br>1913 | 49-25<br>54-23 | 54-23<br>47-28 | 103-48<br>101-51 | _        | _              | _              | 5-4<br>12-5 | 7-6<br>10-15 | 29-14<br>30-15 |
| 1914         | 43-36          | 41-34          | 84-70            | _        | _              | _              | 4-2         | 19-11        | 17-21          |
| 1915         | 37-38          | 32-45          | 69-83            | _        | _              | -              | 4-10        | 19-19        | 18-22          |
| 1916         | 47-30          | 39-36          | 86-66            | _        | -              | -              | 9-11        | 22-12        | 24-21          |
| 1917         | 50-28          | 48-28          | 98-56            | _        | -              | -              | 6-7         | 15-11        | 28-20          |
| 1918         | 35-21          | 36-32          | 71-53            | _        | _              | -              | 4-4         | 15-9         | 22-12          |
| 1919         | 46-23          | 41-30          | 87-53            |          |                |                | 8-6         | 11-8         | 25-13          |
| 1920<br>1921 | 45-35<br>53-26 | 41-33<br>41-33 | 86-68<br>94-59   | _        | _              | _              | 11-6<br>9-6 | 17-13<br>5-6 | 20-21<br>21-21 |
| 1921         | 53-26<br>51-27 | 41-33          | 93-61            | _        | _              | _              | 7-6<br>7-5  | 5-0<br>7-7   | 30-23          |
| 1923         | 47-30          | 48-28          | 95-58            | _        | _              | _              | 5-7         | 8-7          | 28-16          |
| 1924         | 51-26          | 42-34          | 93-60            | _        | _              | _              | 6-5         | 4-3          | 15-14          |
| 1925         | 47-29          | 39-37          | 86-66            | _        | _              | _              | 6-7         | 6-9          | 24-14          |
| 1926         | 43-33          | 31-44          | 74-77            | _        | -              | -              | 7-6         | 4-12         | 27-23          |
| 1927<br>1928 | 49-25<br>51-26 | 43-37<br>42-35 | 92-62<br>93-61   | _        | _              | _              | 9-8<br>8-5  | 6-5<br>6-5   | 31-15<br>35-20 |
| 1929         | 39-37          | 45-30          | 84-67            | _        | _              | _              | 7-7         | 10-10        | 12-26          |
| 1930         | 47-31          | 40-36          | 87-67            |          |                |                | 7-7         | 6-3          | 19-23          |
| 1931         | 50-27          | 37-38          | 87-65            | _        | _              | _              | 1-6         | 17-10        | 18-25          |
| 1932         | 37-40          | 35-42          | 72-82            | _        | -              | -              | 8-7         | 3-4          | 17-31          |
| 1933         | 48-27          | 43-34          | 91-61            | _        | 44-27          | 47-34          | 7-4         | 23-11        | 29-16          |
| 1934         | 49-26          | 44-34          | 93-60            | _        | 48-28          | 45-32          | 3-7         | 13-11        | 21-23          |
| 1935         | 50-27          | 41-35          | 91-62            | -        | 50-21          | 41-41          | 13-6        | 10-7         | 24-10          |
| 1936<br>1937 | 52-26<br>50-25 | 40-36<br>45-32 | 92-62<br>95-57   | _        | 40-32<br>42-26 | 52-30<br>53-31 | 6-4<br>6-5  | 12-9<br>12-6 | 33-21<br>28-17 |
| 1938         | 43-30          | 40-37          | 83-67            | _        | 46-26          | 37-41          | 3-5         | 8-15         | 24-15          |
| 1939         | 41-33          | 36-41          | 77-74            | _        | 40-33          | 37-41          | 5-1         | 6-6          | 19-22          |
| 1940         | 33-43          | 39-37          | 64-76            | 8-4      | 40-26          | 32-54          | 7-5         | 10-12        | 19-22          |
| 1941         | 38-39          | 36-40          | 71-72            | 3-7      | 39-32          | 35-47          | 6-6         | 12-10        | 21-25          |
| 1942         | 47-31          | 38-36          | 80-62            | 5-5      | 40-37          | 45-30          | 8-9         | 12-8         | 21-18          |
| 1943         | 34-43          | 21-55          | 55-90            | 0-8      | 31-46          | 24-52          | 8-9         | 5-12         | 23-32          |
| 1944         | 39-36          | 28-51          | 53-70            | 14-17    | 37-39          | 30-48          | 4-10        | 4-15         | 21-21          |
| 394          | -              |                |                  | SFGIANT: | S.COM          |                |             |              |                |

| Year   | Home   | Road   | Day  | Night  | Pre-ASB  | Post-ASB   | X-Inn   | SHO  | 1-RUN  |
|--|--|--|--|--|--|--|---|--|--|
| 1945<br>1946<br>1947<br>1948<br>1949   | 47-30<br>38-39<br>45-31<br>37-40<br>43-34  | 31-44<br>23-54<br>36-42<br>41-36<br>30-47  | 64-60<br>53-74<br>67-61<br>65-60<br>58-61  | 14-14<br>8-19<br>14-12<br>13-16<br>15-20   | 41-36<br>33-41<br>37-30<br>36-37<br>38-38  | 37-38<br>28-52<br>44-43<br>42-39<br>35-43  | 5-7<br>3-7<br>5-3<br>5-3<br>6-5   | 13-6<br>7-12<br>6-7<br>15-7<br>10-16   | 28-23<br>23-38<br>19-24<br>17-26<br>12-20  |
| 1950<br>1951<br>1952<br>1953<br>1954<br>1955<br>1956<br>1957<br>1958<br>1959 | 44-32<br>50-28<br>50-27<br>38-39<br>53-23<br>44-35<br>37-40<br>44-33<br>42-35          | 44-36<br>48-31<br>42-35<br>32-45<br>44-34<br>36-39<br>30-47<br>32-45<br>36-41<br>41-36 | 61-53<br>70-46<br>61-44<br>52-54<br>64-39<br>50-46<br>44-53<br>46-49<br>55-40<br>47-54 | 25-15<br>28-13<br>31-18<br>18-30<br>33-18<br>30-28<br>23-34<br>23-36<br>25-34<br>36-27 | 34-39<br>44-36<br>47-26<br>45-37<br>57-27<br>42-41<br>31-44<br>37-43<br>41-38<br>46-35 | 52-29<br>52-23<br>45-36<br>25-47<br>40-30<br>38-33<br>36-43<br>32-42<br>39-36<br>37-36 | 6-8<br>9-9<br>8-5<br>3-8<br>10-6<br>9-9<br>6-11<br>10-10<br>9-9<br>7-8    | 19-7<br>9-7<br>12-10<br>10-8<br>19-7<br>6-5<br>9-10<br>9-15<br>7-10<br>12-9        | 26-17<br>34-21<br>27-16<br>9-24<br>27-24<br>24-19<br>28-25<br>26-29<br>29-28<br>20-22  |
| 1960<br>1961<br>1962<br>1963<br>1964<br>1965<br>1966<br>1967<br>1968<br>1969 | 45-32<br>45-32<br>61-21<br>51-31<br>44-37<br>51-30<br>47-34<br>51-31<br>42-39<br>52-29 | 34-43<br>40-37<br>42-41<br>37-43<br>46-35<br>44-37<br>46-34<br>40-40<br>46-35<br>38-43 | 47-43<br>52-36<br>67-31<br>46-39<br>54-33<br>56-33<br>52-40<br>46-43<br>48-43<br>52-36 | 32-38<br>31-33<br>36-31<br>42-35<br>36-39<br>39-34<br>41-28<br>45-28<br>40-31<br>38-36 | 40-38<br>44-39<br>57-31<br>48-37<br>47-31<br>45-38<br>54-33<br>45-38<br>42-42<br>54-42 | 39-37<br>41-30<br>46-31<br>40-37<br>43-41<br>50-29<br>39-35<br>46-32<br>36-30          | 4-9<br>7-5<br>5-5<br>9-11<br>14-4<br>11-5<br>12-9<br>9-9<br>5-8<br>9-11   | 16-8<br>9-9<br>10-7<br>9-12<br>17-10<br>17-10<br>14-12<br>17-9<br>20-18<br>15-10   | 23-25<br>29-28<br>26-18<br>33-28<br>29-24<br>24-21<br>28-20<br>29-29<br>27-20<br>27-32 |
| 1970<br>1971<br>1972<br>1973<br>1974<br>1975<br>1976<br>1977<br>1978<br>1979 | 48-33<br>51-30<br>34-43<br>47-34<br>37-44<br>46-35<br>40-41<br>38-43<br>50-31<br>38-43 | 38-43<br>39-42<br>35-43<br>41-40<br>35-46<br>34-47<br>37-44<br>39-42<br>33-48          | 43-30<br>50-31<br>32-46<br>47-29<br>39-42<br>42-37<br>39-39<br>33-38<br>46-31<br>34-40 | 43-46<br>40-41<br>37-40<br>41-45<br>33-48<br>38-44<br>35-49<br>42-49<br>43-42<br>37-51 | 41-44<br>55-35<br>41-52<br>56-43<br>45-53<br>41-47<br>35-52<br>43-51<br>52-34<br>45-48 | 45-32<br>35-37<br>28-34<br>32-31<br>27-37<br>39-34<br>39-36<br>32-36<br>37-39<br>26-43 | 8-10<br>13-6<br>8-9<br>13-2<br>7-7<br>10-5<br>7-13<br>9-9<br>11-9<br>5-6  | 7-8<br>14-6<br>8-15<br>8-9<br>11-12<br>9-10<br>18-17<br>10-10<br>17-12<br>6-14     | 27-15<br>26-25<br>18-28<br>31-24<br>22-27<br>25-24<br>22-29<br>26-26<br>42-26<br>21-30 |
| 1980<br>1981<br>1982<br>1983<br>1984<br>1985<br>1986<br>1987<br>1988<br>1989 | 44-37<br>29-24<br>45-36<br>43-38<br>35-46<br>38-43<br>46-35<br>46-35<br>45-36<br>53-28 | 31-49<br>27-31<br>42-39<br>36-45<br>31-50<br>24-57<br>37-44<br>44-37<br>38-43<br>39-42 | 35-30<br>18-27<br>35-26<br>35-32<br>30-39<br>39-52<br>40-37<br>42-24<br>39-28<br>39-26 | 40-56<br>38-28<br>52-49<br>44-51<br>36-57<br>23-48<br>43-42<br>48-48<br>44-51<br>53-44 | 37-43<br>27-32<br>42-46<br>39-40<br>33-50<br>33-55<br>48-40<br>44-44<br>46-39<br>51-36 | 38-43<br>29-23<br>45-29<br>40-43<br>33-46<br>29-45<br>35-39<br>46-28<br>37-40<br>41-34 | 8-8<br>7-7<br>11-6<br>6-6<br>6-16<br>10-9<br>12-9<br>12-11<br>6-12<br>5-8 | 10-16<br>9-9<br>4-11<br>9-6<br>7-10<br>5-14<br>10-12<br>10-8<br>13-14<br>16-6      | 27-27<br>13-18<br>38-28<br>27-31<br>29-34<br>22-36<br>30-30<br>29-33<br>25-26<br>30-25 |
| 1990<br>1991<br>1992<br>1993<br>1994<br>1995<br>1996<br>1997<br>1998<br>1999 | 49-32<br>43-38<br>42-39<br>50-31<br>29-31<br>37-35<br>38-44<br>48-33<br>49-32          | 36-45<br>32-49<br>30-51<br>53-28<br>26-29<br>30-42<br>30-50<br>42-39<br>40-42<br>37-44 | 33-30<br>34-27<br>36-32<br>54-26<br>30-31<br>37-34<br>35-43<br>41-33<br>42-29<br>40-34 | 52-47<br>41-60<br>36-58<br>49-33<br>25-29<br>30-43<br>33-51<br>49-39<br>47-45<br>46-42 | 44-39<br>35-46<br>43-44<br>59-30<br>39-50<br>33-36<br>38-48<br>51-36<br>52-37<br>50-38 | 41-38<br>40-41<br>29-46<br>44-29<br>16-10<br>34-41<br>30-53<br>39-36<br>37-37<br>36-38 | 7-8<br>5-8<br>10-12<br>8-5<br>4-7<br>8-7<br>6-10<br>11-3<br>12-8<br>7-7   | 6-6<br>10-13<br>12-18<br>9-5<br>4-2<br>5-8<br>8-12<br>9-4<br>6-8<br>3-2            | 25-23<br>23-32<br>22-28<br>28-18<br>19-16<br>26-15<br>17-29<br>23-17<br>25-29<br>27-23 |
| 2000<br>2001<br>2002<br>2003<br>2004<br>2005<br>2006<br>2007<br>2008<br>2009 | 55-26<br>49-32<br>50-31<br>57-24<br>47-35<br>37-44<br>43-38<br>39-42<br>37-44<br>52-29 | 42-39<br>41-40<br>45-35<br>43-37<br>44-36<br>38-43<br>33-47<br>32-49<br>35-46<br>36-45 | 37-29<br>30-26<br>35-30<br>31-27<br>28-25<br>22-30<br>29-32<br>20-30<br>27-32<br>29-24 | 60-36<br>60-46<br>60-36<br>69-34<br>63-46<br>53-57<br>47-53<br>51-61<br>45-58<br>59-50 | 46-39<br>46-42<br>49-38<br>57-37<br>49-40<br>37-50<br>45-44<br>38-48<br>40-55<br>49-39 | 51-26<br>44-32<br>46-28<br>43-24<br>42-31<br>38-37<br>31-41<br>33-43<br>32-35<br>39-35 | 7-5<br>6-9<br>8-1<br>9-3<br>8-10<br>4-7<br>6-7<br>6-15<br>10-5<br>9-7     | 15-5<br>8-4<br>13-7<br>10-6<br>8-4<br>8-7<br>9-6<br>10-12<br>12-13<br>18-10        | 18-22<br>28-22<br>28-22<br>28-12<br>18-25<br>27-25<br>23-22<br>24-28<br>31-21<br>21-22 |
| 2010<br>2011<br>2012<br>2013<br>2014<br>2015<br>2016<br>2017<br>2018<br>2019 | 49-32<br>46-35<br>48-33<br>42-40<br>45-36<br>47-34<br>45-36<br>38-43<br>42-39<br>35-46 | 43-38<br>40-41<br>46-35<br>34-46<br>43-38<br>37-44<br>42-39<br>26-55<br>31-50<br>42-39 | 30-26<br>26-28<br>32-32<br>30-27<br>38-24<br>30-25<br>33-22<br>22-35<br>28-28<br>25-37 | 62-44<br>60-48<br>62-36<br>46-59<br>50-50<br>54-53<br>54-53<br>42-63<br>45-61<br>52-48 | 47-41<br>52-40<br>46-40<br>43-51<br>53-43<br>46-43<br>57-33<br>34-56<br>50-48<br>41-48 | 45-29<br>34-36<br>48-28<br>33-35<br>35-31<br>38-35<br>30-42<br>30-42<br>23-41<br>36-37 | 11-8<br>13-8<br>8-5<br>8-10<br>9-4<br>6-5<br>11-7<br>12-7<br>11-10        | 17-16<br>12-14<br>14-6<br>13-11<br>12-15<br>18-15<br>11-13<br>5-11<br>15-9<br>8-17 | 28-24<br>33-22<br>30-20<br>28-28<br>18-22<br>19-28<br>28-27<br>23-24<br>26-30<br>38-16 |
| 2020<br>2021   | 19-14<br>54-27   | 10-17<br>53-28   | 8-14<br>40-20  | 21-17<br>67-35   | <br>57-32  | <br>50-23  | 2-3<br>10-9   | 0-5<br>18-7  | 8-8<br>31-17   |

## San Francisco Giants Best Record — By Game

| Game<br>No. | Record | Year(s)         | Game<br>No. | Record | Year(s)    | Game<br>No. | Record | Year(s)    |
|-------------|--------|-----------------|-------------|--------|------------|-------------|--------|------------|
| 1           | 1-0    | 37 times        | 55          | 40-15  | 1962       | 112         | 74-38  | 1993       |
| 2           | 2-0    | 24 times        | 56          | 40-16  | 1962       | 113         | 75-38  | 1993       |
| 3           | 3-0    | 12 times        | 57          | 40-17  | 1962       | 114         | 76-38  | 1993       |
| 4           | 4-0    | 9 times         | 58          | 40-18  | 1962       | 115         | 77-38  | 1993       |
| 5           | 5-0    | 1962, '87, '99, | 59          | 40-19  | 1962       | 116         | 78-38  | 1993       |
|             |        | 2002, '03       | 60          | 40-20  | 1962       | 117         | 78-39  | 1993       |
| 6           | 6-0    | 2002, '03       | 61          | 40-21  | 1962, 2014 | 118         | 79-39  | 1993       |
| 7           | 7-0    | 2003            | 62          | 41-21  | 1962, 2014 | 119         | 79-40  | 1993       |
| 8           | 7-1    | 1966, '73,      | 63          | 42-21  | 1962, 2014 | 120         | 80-40  | 1993       |
| 0           | 7 - 1  | 2002. '03       | 64          | 43-21  | 2014       | 120         | 81-40  | 1993       |
|             | 0 1    |                 |             |        |            |             |        |            |
| 9           | 8-1    | 2003            | 65          | 43-22  | 2014       | 122         | 81-41  | 1993       |
| 0           | 9-1    | 2003            | 66          | 43-23  | 1993, 2014 | 123         | 82-41  | 1993       |
| 1           | 10-1   | 2003            | 67          | 44-23  | 1993       | 124         | 83-41  | 1993       |
| 2           | 11-1   | 2003            | 68          | 45-23  | 1993       | 125         | 83-42  | 1993       |
| 3           | 12-1   | 2003            | 69          | 46-23  | 1993       | 126         | 83-43  | 1993       |
| 4           | 13-1   | 2003            | 70          | 47-23  | 1993       | 127         | 83-44  | 1993, 2021 |
| 5           | 13-2   | 2003            | 71          | 47-24  | 1993       | 128         | 83-45  | 1993       |
| 6           | 14-2   | 2003            | 72          | 48-24  | 1993       | 129         | 84-45  | 1993, 2021 |
| 7           | 15-2   | 2003            | 73          | 49-24  | 1993       | 130         | 85-45  | 1993       |
| 8           | 15-3   | 2003            | 74          | 50-24  | 1993       | 131         | 85-46  | 1993       |
| 9           | 15-4   | 2003            | 75          | 50-25  | 1993       | 132         | 86-46  | 1993       |
| 0           | 16-4   | 2003            | 76          | 51-25  | 1993       | 133         | 86-47  | 1993       |
| 21          | 17-4   | 2003            | 77          | 51-26  | 1993       | 134         | 87-47  | 1993       |
|             |        |                 |             |        |            |             |        |            |
| 2           | 18-4   | 2003            | 78          | 52-26  | 1993       | 135         | 88-47  | 1993       |
| 3           | 18-5   | 1962, '71, '73, | 79          | 52-27  | 1993       | 136         | 88-48  | 1993       |
|             |        | 2003            | 80          | 53-27  | 1993       | 137         | 89-48  | 1993       |
| 4           | 19-5   | 1962            | 81          | 53-28  | 1993       | 138         | 89-49  | 1993       |
| 5           | 19-6   | 1962, '71, '73  | 82          | 54-28  | 1993       | 139         | 89-50  | 1993, 2021 |
| 6           | 20-6   | 1962            | 83          | 55-28  | 1993       | 140         | 90-50  | 2021       |
| 7           | 21-6   | 1962            | 84          | 56-28  | 1993       | 141         | 91-50  | 2021       |
| 8           | 21-7   | 1962, '66, '71  | 85          | 56-29  | 1993       | 142         | 92-50  | 2021       |
| 9           | 22-7   | 1962, '66       | 86          | 57-29  | 1993       | 143         | 93-50  | 2021       |
| 0           | 22-8   | 1962, '66, '71  | 87          | 58-29  | 1993       | 144         | 94-50  | 2021       |
| 1           | 23-8   | 1962            | 88          | 58-30  | 1993       | 145         | 95-50  | 2021       |
| 2           | 24-8   | 1962            | 89          | 59-30  | 1993       | 146         | 95-51  | 2021       |
| 3           | 25-8   | 1962            | 90          | 60-30  | 1993       | 147         | 95-52  | 2021       |
|             |        |                 |             |        |            |             |        |            |
| 4           | 26-8   | 1962            | 91          | 61-30  | 1993       | 148         | 96-52  | 2021       |
| 5           | 26-9   | 1962, '71       | 92          | 61-31  | 1993       | 149         | 97-52  | 2021       |
| 6           | 27-9   | 1971            | 93          | 61-32  | 1993       | 150         | 97-53  | 2021       |
| 7           | 27-10  | 1962, '71       | 94          | 62-32  | 1993       | 151         | 98-53  | 2021       |
| 8           | 28-10  | 1971            | 95          | 63-32  | 1993       | 152         | 99-53  | 2021       |
| 9           | 28-11  | 1962, '71       | 96          | 64-32  | 1993       | 153         | 99-54  | 2021       |
| 0           | 29-11  | 1971            | 97          | 65-32  | 1993       | 154         | 100-54 | 2021       |
| 1           | 29-12  | 1971            | 98          | 65-33  | 1993       | 155         | 101-54 | 2021       |
| 2           | 29-13  | 1971            | 99          | 66-33  | 1993       | 156         | 102-54 | 2021       |
| 3           | 30-13  | 1971            | 100         | 67-33  | 1993       | 157         | 103-54 | 2021       |
| 4           | 31-13  | 1971            | 101         | 67-34  | 1993       | 158         | 104-54 | 2021       |
| 5           | 32-13  | 1971            | 102         | 68-34  | 1993       | 159         | 105-54 | 2021       |
| 6           | 32-14  | 1962, '71       | 102         | 68-35  | 1993       | 160         | 105-54 | 2021       |
| 7           | 33-14  |                 | 103         | 69-35  | 1993       | 161         | 106-54 | 2021       |
|             |        | 1962, '71       |             |        |            |             |        |            |
| В           | 34-14  | 1971            | 105         | 70-35  | 1993       | 162         | 107-55 | 2021       |
| 9           | 35-14  | 1962, '71       | 106         | 71-35  | 1993       |             |        |            |
| 0           | 36-14  | 1971            | 107         | 72-35  | 1993       |             |        |            |
| 1           | 37-14  | 1971            | 108         | 72-36  | 1993       |             |        |            |
| 2           | 37-15  | 1962, '71       | 109         | 73-36  | 1993       |             |        |            |
| 3           | 38-15  | 1962            | 110         | 74-36  | 1993       |             |        |            |
| 4           | 39-15  | 1962            | 111         | 74-37  | 1993       |             |        |            |
|             |        |                 |             |        |            |             |        |            |
|             |        |                 |             |        |            |             |        |            |
|             |        |                 |             |        |            |             |        |            |
|             |        |                 |             |        |            |             |        |            |
|             |        |                 |             |        |            |             |        |            |
|             |        |                 | 1           |        |            | 1           |        |            |

## San Francisco Giants Worst Record — By Game

| 1<br>2<br>3 | 0-1   | Year(s)                       |     | ite coi a | Year(s)              | No. | Record | Year(s)         |
|-------------|-------|-------------------------------|-----|-----------|----------------------|-----|--------|-----------------|
| 2           |       | 27 times                      | 58  | 19-39     | 1972                 | 115 | 44-71  | 1985            |
|             | 0-2   | 17 times                      | 59  | 19-40     | 1972                 | 116 | 45-71  | 1984, '85       |
|             | 0-3   | 1969, '80, '82, '84, '12      | 60  | 19-41     | 1972                 | 117 | 45-72  | 1984, '85       |
| 4           | 1-3   | 15 times                      | 61  | 20-41     | 1972                 | 118 | 45-73  | 1984            |
| 5           | 1-4   | 9 times                       | 62  | 20-42     | 1972                 | 119 | 46-73  | 1984, '85       |
| 6           | 1-5   | 1967, '80, 2007, '08, '17     | 63  | 21-42     | 1972                 | 120 | 47-73  | 1984, '85, 2017 |
| 7           | 1-6   | 1967, '80, 2007,'08           | 64  | 21-43     | 1972                 | 121 | 47-74  | 1984, '85       |
| 8           | 1-7   | 1967                          | 65  | 21-44     | 1972                 | 122 | 47-75  | 1984, '85       |
| 9           | 2-7   | 1967, '83, 2007, '09          | 66  | 22-44     | 1972                 | 123 | 47-76  | 1984            |
| 0           | 2-8   | 1983                          | 67  | 22-45     | 1972                 | 124 | 48-76  | 1984            |
| 1           | 3-8   | 1983, '85, '00, '09, '15, '19 | 68  | 23-45     | 1972                 | 125 | 49-76  | 1984            |
| 2           | 3-9   | 1983, '85, '00, '15           | 69  | 24-45     | 1972                 | 126 | 50-76  | 1984, '85, 2017 |
| 3           | 3-10  | 1983                          | 70  | 25-45     | 1972                 | 127 | 51-76  | 1984, '85, 2017 |
| 4           | 4-10  | 1980, '83, '85, '00, '15      | 71  | 26-45     | 1972, '84, '85, 2017 | 128 | 51-77  | 1984, '85, 2017 |
| 5           | 4-11  | 1980, '83                     | 72  | 26-46     | 1972, '85, 2017      | 129 | 51-78  | 1985            |
| 6           | 5-11  | 1980, '81, '83, '90, 2000     | 73  | 26-47     | 1985                 | 130 | 51-79  | 1985            |
| 7           | 5-12  | 1983                          | 74  | 26-48     | 1985                 | 131 | 52-79  | 1985, 2017      |
| 8           | 5-13  | 1983                          | 75  | 27-48     | 1985, 2017           | 132 | 52-80  | 2017            |
| 9           | 6-13  |                               | 76  | 27-46     |                      | 133 | 53-80  |                 |
| 0           | 6-14  | 1972, '80, '83, 2017          | 77  | 27-47     | 1985, 2017<br>2017   | 134 | 53-81  | 1985, 2017      |
|             |       | 1972, '80, '83                |     |           |                      |     |        | 1985, 2017      |
| 1           | 6-15  | 1980                          | 78  | 27-51     | 2017                 | 135 | 53-82  | 1985, 2017      |
| 2           | 7-15  | 1972, '80, '83, '84, '85      | 79  | 28-51     | 2017                 | 136 | 53-83  | 1985, 2017      |
| 3           | 7-16  | 1972, '84                     | 80  | 29-51     | 2017                 | 137 | 53-84  | 2017            |
| 4           | 7-17  | 1984                          | 81  | 30-51     | 2017                 | 138 | 54-84  | 1985, 2017      |
| 5           | 8-17  | 1980, '84                     | 82  | 31-51     | 1985, 2017           | 139 | 54-85  | 1985, 2017      |
| 6           | 8-18  | 1980                          | 83  | 31-52     | 1985                 | 140 | 54-86  | 2017            |
| 27          | 8-19  | 1980                          | 84  | 31-53     | 1985                 | 141 | 54-87  | 2017            |
| 8           | 9-19  | 1972, '76, '80                | 85  | 31-54     | 1985                 | 142 | 55-87  | 2017            |
| 9           | 9-20  | 1972, '80                     | 86  | 31-55     | 1985                 | 143 | 56-87  | 1985, 2017      |
| 0           | 9-21  | 1972                          | 87  | 32-55     | 1985                 | 144 | 56-88  | 1985, 2017      |
| 1           | 9-22  | 1972                          | 88  | 33-55     | 1984, '85            | 145 | 56-89  | 2017            |
| 2           | 9-23  | 1972                          | 89  | 34-55     | 1984, '85, 2017      | 146 | 57-89  | 1985, 2017      |
| 3           | 10-23 | 1972                          | 90  | 34-56     | 1985, 2017           | 147 | 57-90  | 2017            |
| 4           | 10-24 | 1972                          | 91  | 34-57     | 1985                 | 148 | 57-91  | 2017            |
| 5           | 10-25 | 1972                          | 92  | 35-57     | 1984, '85, 2017      | 149 | 57-92  | 2017            |
| 6           | 11-25 | 1972                          | 93  | 35-58     | 1985, 2017           | 150 | 57-93  | 2017            |
| 7           | 12-25 | 1972, '76, '91                | 94  | 35-59     | 1985, 2017           | 151 | 58-93  | 2017            |
| 8           | 12-26 | 1972, '76, '91<br>1976, '91   | 95  | 35-60     | 1985                 | 152 | 59-93  | 1985, 2017      |
| 9           | 12-27 | 1976. '91                     | 96  | 36-60     | 1985                 | 153 | 59-94  | 1985            |
| 0           | 12-28 | 1991                          | 97  | 37-60     | 1985, 2017           | 154 | 59-95  | 1985            |
| 1           | 12-29 | 1991                          | 98  | 37-61     | 2017                 | 155 | 59-96  | 1985            |
| 2           | 13-29 | 1991                          | 99  | 38-61     | 2017                 | 156 | 60-96  | 1985            |
| 3           | 14-29 | 1991                          | 100 | 38-62     | 2017                 | 157 | 60-97  | 1985            |
| 4           | 14-30 | 1991                          | 101 | 38-63     | 2017                 | 158 | 60-98  | 1985            |
| 5           | 15-30 | 1972, '91                     | 102 | 39-63     | 2017                 | 159 | 60-99  | 1985            |
| 6           | 15-31 | 1972                          | 103 | 40-63     | 1984, '85, 2017      | 160 | 61-99  | 1985            |
| 7           | 16-31 | 1972, '91                     | 104 | 40-64     | 2017                 | 161 | 62-99  | 1985            |
| 8           | 16-32 | 1991                          | 105 | 40-65     | 2017                 | 162 | 62-100 | 1985            |
| 9           | 17-32 | 1972, '84, '91                | 106 | 40-66     | 2017                 | 102 | 02 100 | 1703            |
| 0           | 17-33 | 1972, '84                     | 107 | 40-67     | 2017                 |     |        |                 |
|             | 17-34 | 1972, '84                     | 108 | 41-67     |                      |     |        |                 |
| 1           |       |                               |     |           | 1985, 2017           |     |        |                 |
| 2           | 17-35 | 1972, '84                     | 109 | 41-68     | 2017                 |     |        |                 |
| 3           | 17-36 | 1972, '84                     | 110 | 42-68     | 1985, 2017           |     |        |                 |
| 4           | 17-37 | 1972                          | 111 | 42-69     | 2017                 |     |        |                 |
| 5           | 17-38 | 1972                          | 112 | 43-69     | 1985, 2017           |     |        |                 |
| 6           | 17-39 | 1972                          | 113 | 43-70     | 1985                 |     |        |                 |
| 7           | 18-39 | 1972                          | 114 | 43-71     | 1985                 |     |        |                 |
|             |       |                               |     |           |                      |     |        |                 |
|             |       |                               |     |           |                      |     |        |                 |

### Giants Franchise Records (1883-2021)

TEAM-SEASON

| TEAM-SEASUN   | INDIVIDUAL BAI TING-SEASUN  |
|---|---|
| Most Games Won(107) 2021  | Most Games  |
|   | Highest Batting Average   |
| Most Games Lost(100) 1985   | Most At BatsJoe Moore (681) 1935  |
| Most One-Run Games Won(42) 1978   |   |
| Longest Winning Streak(26 games) 1916   | Most Hits   |
| Longest Losing Streak (13 games) 1902, 1944   | Most Pinch HitsSam Leslie (22) 1932   |
| Most Players Used(64) 2019  | Most Runs Scored Mike Tiernan (147) 1889  |
| loser tajero osca illiminimi (o 1/ 2017   | Since 1900 Bill Terry (139) 1930  |
| FEALA DATTING CEACON  | Most Doubles  |
| FEAM BATTING-SEASON   | Most Triples George Davis (27) 1893   |
| Highest Club Batting Average(.332) 1887   | Since 1900Larry Doyle (25) 1911   |
| lighest club batting Average(.332) 1007   |   |
| Since 1900(.319) 1930   | Most Home RunsBarry Bonds (73) 2001   |
| Most Hits(1,769) 1930   | Most Pinch Hit HR Ernie Lombardi (4) 1946, Bill Taylor (4) 1955   |
| Most Runs(959) 1930   | Mike Ivie (4) 1978, Candy Maldonado (4) 1986  |
| Most Doubles(314) 2004  | Ernest Riles (4) 1990, Austin Slater (4), 202   |
|   | Most Grand Slams 3 (5x) Most Recent: Jeff Kent 1997   |
| Most Triples (103) 1911   | Most Runs Batted InMel Ott (152) 1929   |
| Most Home Runs(241) 2021  | Most Bases on BallsBarry Bonds (232) 2004   |
| Most Pinch Hit Home Runs(18) 2021   | Most Game-Winning RBI Willie Mays (27) 1962   |
| Most Grand Slams(9) 2015  |   |
| Most Pinch Hit Grand Slam Home Runs(3) 1973, 1978   | Most Times Hit By PitchRon Hunt (26) 1970   |
|   | Most Strikeouts Bobby Bonds (189) 1970  |
| Most Total Bases(2,628) 1930  | Most Sacrifice HitsArt Devlin (36) 1907   |
| Most Stolen Bases(347) 1911   | Most Sacrifice Flies  |
|   | Most Stolen Bases Monte Ward (111) 1887   |
| TEAM PITCHING-SEASON  | Since 1900 George Burns (62) 1914   |
|   | Since 1700 George burns (02) 1914   |
| Lowest Club ERA (Season)(1.72) 1885   |   |
| Since 1900 (2.14) 1908  | INDIVIDUAL PITCHING-CAREER  |
| Most Shutout Games Won (Season)(25) 1908  | Most Games  |
| Most Pitchers Used (Season)(33) 2019  |   |
| -105t Fitchers 05th (5th501)(05) 2017   | Most Games Won Christy Mathewson (372)  |
| TEAM FIELDING CEACON  | Most Seasons, 20 or More Wins Christy Mathewson (13)  |
| TEAM FIELDING-SEASON  | Most Shutouts Christy Mathewson (79)  |
| Most Errors (307) 1909  | Most Complete Games Christy Mathewson (433)   |
|   | Most Strikeouts Christy Mathewson (2,499)   |
| Fewest Errors   | Most Innings Christy Mathewson (4,771.2)  |
| Most Double Plays(183) 1987   | Lowest ERA (min. 1,500 IP) Christy Mathewson (2.12)   |
|   |   |
| INDIVIDUAL BATTING-CAREER   | Most Saves  |
|   | Most Home Runs AllowedJuan Marichal (315)   |
| Player Longest With Club Willie Mays (22 years),  |   |
| Mel Ott (22 years)  | INDIVIDUAL PITCHING-SEASON  |
| Most GamesWillie Mays (2,857)   |   |
| Highest Batting Average (min. 3,000 PA) Bill Terry (.341)   | Most Games Julian Tavarez (89) 1997, Jim Brower (89) 2004   |
|   | Most Games WonMickey Welch (44) 1885  |
| Most At BatsWillie Mays (10,477)  | Since 1900  |
| Most HitsWillie Mays (3,187)  | Most Games LostAmos Rusie (33) 1890   |
| Most Pinch HitsJoel Youngblood (58)   | Since 1900 Luther Taylor (27) 1901  |
| Most Runs Scored Willie Mays (2,011)  | Most Consecutive Games WonRube Marquard (19) 1912   |
| Longest Hitting StreakGeorge Davis (33) 1893  | Most Shutouts   |
|   |   |
| Since 1900 Charlie Hickman (27) 1900  | Most Consecutive Shutouts   |
| Most DoublesWillie Mays (504)   | Sal Maglie (4) 1950; Gaylord Perry (4) 1970   |
| Most Triples Mike Tiernan (162)   | Most Consecutive Scoreless IP Carl Hubbell (46.1) 1933  |
| Most Home RunsWillie Mays (646)   | Most Complete GamesJoe McGinnity (44) 1903  |
|   | Most StrikeoutsChristy Mathewson (267) 190  |
| Most Runs Batted In Mel Ott (1,864)   |   |
|   |   |
| Most Bases on BallsBarry Bonds (1,947)  | Since 1900 Ioo McGippity (424) 100  |
| Most Bases on BallsBarry Bonds (1,947)  | Since 1900 Joe McGinnity (434) 190  |
| Most Bases on Balls Barry Bonds (1,947)   | Since 1900  |
| Most Bases on BallsBarry Bonds (1,947)  | Since 1900  |
| Most Bases on BallsBarry Bonds (1,947)  | Since 1900  |
| Most Bases on BallsBarry Bonds (1,947)  | Since 1900  |
| Most Bases on BallsBarry Bonds (1,947) Most Stolen BasesMike Tiernan (428)                                    | Since 1900  |
| Most Bases on BallsBarry Bonds (1,947) Most Stolen BasesMike Tiernan (428)                                    | Since 1900  |
| Most Bases on BallsBarry Bonds (1,947)  | Since 1900  |
| Most Bases on BallsBarry Bonds (1,947) Most Stolen BasesMike Tiernan (428)                                    | Since 1900  |
| Most Bases on Balls Barry Bonds (1,947) Most Stolen Bases Mike Tiernan (428)  Giants Franchise Single Game Re | Since 1900  |
| Most Bases on Balls   | Since 1900 Joe McGinnity (434) 1903 Lowest ERA (min. 162 IP) Christy Mathewson (1.14) 1903 Most Saves Most Home Runs Allowed Larry Jansen (36) 1943  CORD 1883-2021  INDIVIDUAL BATTING-GAME  |
| Most Bases on Balls   | Since 1900 Joe McGinnity (434) 1903 Lowest ERA (min. 162 IP) Christy Mathewson (1.14) 1903 Most Saves Most Home Runs Allowed Larry Jansen (36) 1943  CORD 1883-2021  INDIVIDUAL BATTING-GAME  |
| Most Bases on Balls   | Since 1900  |
| Most Bases on Balls   | Since 1900  |
| Most Bases on Balls   | Since 1900 Joe McGinnity (434) 1903 Lowest ERA (min. 162 IP) Christy Mathewson (1.14) 1903 Most Saves Rod Beck (48) 1993, Brian Wilson (48) 2011 Most Home Runs Allowed Larry Jansen (36) 1945  PCORDS 1883-2021  INDIVIDUAL BATTING-GAME  Most Hits Brandon Crawford (7), 8/8/2016 Most Doubles 3 (80x), Most Recent: Donovan Solano,7/30/2020   |
| Most Bases on Balls   | Since 1900 Joe McGinnity (434) 1903 Lowest ERA (min. 162 IP) Doe McGinnity (434) 1903 Most Saves Most Back (48) 1993, Brian Wilson (48) 2011 Most Home Runs Allowed Larry Jansen (36) 1944  PCORDS 1883-2021  INDIVIDUAL BATTING-GAME  Most Hits Brandon Crawford (7), 8/8/2014 Most Doubles 3 (80x), Most Recent: Donovan Solano, 7/30/2024 Most Triples Bill Joyce (4) 5/18/1893  |
| Most Bases on Balls   | Since 1900 Joe McGinnity (434) 190: Lowest ERA (min. 162 IP) Christy Mathewson (1.14) 190: Most Saves Rod Beck (48) 1993, Brian Wilson (48) 2011 Most Home Runs Allowed Larry Jansen (36) 194:  PCORDS 1883-2021  INDIVIDUAL BATTING-GAME  Most Hits Brandon Crawford (7), 8/8/2014 Most Doubles 3 (80x), Most Recent: Donovan Solano, 7/30/2021 Most Triples Bill Joyce (4) 5/18/189   |
| Most Bases on Balls   Barry Bonds (1,947)   | Since 1900 Joe McGinnity (434) 1903 Lowest ERA (min. 162 IP) Christy Mathewson (1.14) 1903 Most Saves Most Home Runs Allowed Larry Jansen (36) 1943  PCORDS 1883-2021  INDIVIDUAL BATTING-GAME  Most Hits. Brandon Crawford (7), 8/8/2016 Most Doubles Brandon Crawford (7), 8/8/2016 Most Triples Bill Joyce (4) 5/18/1893 Most Home Runs. Willie Mays (4) 4/30/1961   |
| Most Bases on Balls   | Since 1900 Joe McGinnity (434) 1903 Lowest ERA (min. 162 IP) Christy Mathewson (1.14) 1903 Most Saves Most Home Runs Allowed Larry Jansen (36) 1943  PCORDS 1883-2021  INDIVIDUAL BATTING-GAME  Most Hits. Brandon Crawford (7), 8/8/2016 Most Doubles Brandon Crawford (7), 8/8/2016 Most Triples Bill Joyce (4) 5/18/1893 Most Home Runs. Willie Mays (4) 4/30/1961   |
| Barry Bonds (1,947)   Most Stolen Bases   Barry Bonds (1,947)   Mike Tiernan (428)                            | Since 1900 Joe McGinnity (434) 1903 Lowest ERA (min. 162 IP) Christy Mathewson (1.14) 1903 Most Saves Rod Beck (48) 1993, Brian Wilson (48) 2014 Most Home Runs Allowed Larry Jansen (36) 1945  PECORDS 1883-2021  INDIVIDUAL BATTING-GAME  Most Hits Brandon Crawford (7), 8/8/2016 Most Doubles 3 (80x), Most Recent: Donovan Solano,7/30/2020 Most Triples Bill Joyce (4) 5/18/1897 Most Home Runs Willie Mays (4) 4/30/1961 Most Runs Batted In Phil Weintraub (11) 4/30/1944     |
| Giants Franchise Single Game Research   Mike Tiernan (428)  | Since 1900 Joe McGinnity (434) 1903 Lowest ERA (min. 162 IP) Christy Mathewson (1.14) 1903 Most Saves Most Home Runs Allowed Larry Jansen (36) 1943  PCORDS 1883-2021  INDIVIDUAL BATTING-GAME  Most Hits. Brandon Crawford (7), 8/8/2016 Most Doubles Brandon Crawford (7), 8/8/2016 Most Triples Bill Joyce (4) 5/18/1893 Most Home Runs. Willie Mays (4) 4/30/1961   |
| Most Bases on Balls   | Since 1900 Joe McGinnity (434) 1903 Lowest ERA (min. 162 IP) Christy Mathewson (1.14) 1903 Most Saves Rod Beck (48) 1993, Brian Wilson (48) 2014 Most Home Runs Allowed Larry Jansen (36) 1945  PECORDS 1883-2021  INDIVIDUAL BATTING-GAME  Most Hits Brandon Crawford (7), 8/8/2016 Most Doubles Sill Joyce (4) 5/18/1893 Most Triples Bill Joyce (4) 5/18/1893 Most Home Runs Willie Mays (4) 4/30/1961 Most Runs Batted In Phil Weintraub (11) 4/30/1944  INDIVIDUAL PITCHING-GAME |
| Most Bases on Balls   | Since 1900  |
| Most Bases on Balls   | INDIVIDUAL BATTING-GAME  Most Hits  |

INDIVIDUAL BATTING-SEASON

398

# OTHEKINE

## San Francisco Giants Records (1958-2021)

| TEAM-SEASON            |                 |
|------------------------|-----------------|
| Most Games Won         | (107) 2021      |
| Most Games Lost        | (100) 1985      |
| Most One-Run Games Won |                 |
| Longest Winning Streak |                 |
| Longest Losing Streak  | (11 games) 2018 |
| Most Players Used      | (64) 2019       |

#### TEAM BATTING-SEASON

| Highest Club Batting Average   |                |
|--|----------------|
| Highest Club On-Base Pct   | (.362) 2000    |
| Highest Club Slugging Pct  | (.472) 2000    |
| Most Hits  |                |
| Most Runs  | (925) 2000     |
| Most Doubles   | (314) 2004     |
| Most Triples   | (62) 1960      |
| Most Home Runs   |                |
| Most Pinch Hit Home Runs   | (18) 2021      |
| Most Grand Slams   | (9) 2015       |
| Most Pinch Hit Grand Slam Home Runs  | (3) 1973, 1978 |
| Most Total Bases   |                |
| Most Extra Base Hits   | (579) 2001     |
| Most Bases on Balls  | (729) 1970     |
| Most Times Hit by Pitch  | (72) 2004      |
| Most Strikeouts  | (1,467) 2018   |
| Most Sacrifice Hits  | (127) 1978     |
| Most Sacrifice Flies   |                |
| Most Stolen Bases  | (148) 1986     |
| The state of the s |                |

#### **TEAM PITCHING-SEASON**

| Lowest Club ERA (Season)        | (2.71) 1968  |
|---------------------------------|--------------|
| Most Shutout Games Won (Season) | (20) 1968    |
| Most Complete Games             | (77) 1968    |
| Most Strikeouts                 | (1,425) 2021 |
| Most Saves                      | (57) 2010    |
| Most Home Runs Allowed          |              |
| Most Pitchers Used (Season)     | (33) 2019    |

#### **TEAM FIELDING-SEASON**

| Highest Fielding Pct | (.988) 2016 |
|----------------------|-------------|
| Lowest Fielding Pct  | (.971) 1976 |
| Most Errors          | (186) 1976  |
| Fewest Errors        | (72) 2016   |
| Most Double Plays    | (183) 1987  |
|                      |             |

#### INDIVIDUAL BATTING-CAREER

|                         | Willie McCovey (19 years),       |
|-------------------------|----------------------------------|
| Most Games              | Willie McCovey (2,256)           |
|                         | in. 3,000 PA) Barry Bonds (.312) |
| Most At Bats            | Willie Mays (7,578)              |
|                         | Willie Mays (2,284)              |
| Most Pinch Hits         | Joel Youngblood (58)             |
| Most Runs Scored        | Barry Bonds (1,555)              |
| Longest Hitting Streak  | Jack Clark (26 games) 1978       |
| Most Doubles            | Willie Mays (376)                |
| Most Triples            | Willie Mays (76)                 |
| Most Home Runs          | Barry Bonds (586)                |
| Most Grand Slams        | Willie McCovey (16)              |
| Most Extra Base Hits    | Barry Bonds (1,008)              |
|                         | Willie Mays (4,189)              |
| Most Runs Batted In     | Barry Bonds (1,440)              |
|                         | Barry Bonds (1,947)              |
| Most Times Hit by Pitch | Barry Bonds (86)                 |
|                         | Willie McCovey (1,351)           |
| Most Sacrifice Hits     | Jim Davenport (111)              |
| Most Sacrifice Flies    | Willie Mays, Willie McCovey (67) |
| Most Stolen Bases       | Bobby Bonds, Barry Bonds (263)   |

#### INDIVIDUAL BATTING-SEASON

| INDIVIDUAL BATTING-SEASON                 | N                         |
|---|---------------------------|
| Most Games                                | Jose Pagan (164) 1962     |
| Highest Batting Average                   |                           |
| Most At Bats                              |                           |
| Most Hits                                 | Willie Mays (208) 1958    |
| Most Pinch Hits                           |                           |
| Ken Oberkfell (18) 198                    |                           |
| Most Runs Scored                          |                           |
| Most Singles                              |                           |
| Most Doubles                              |                           |
| Most Triples                              |                           |
| Most Home Runs                            |                           |
| Most Pinch Hit Home Runs                  |                           |
| Candy Maldonado (4)                       |                           |
|   | Austin Slater (4), 2021   |
| Most Leadoff Home Runs                    |                           |
| Most Grand Slams                          |                           |
| Most Extra Base Hits                      |                           |
| Most Total Bases                          | Barry Bonds (411) 2001    |
| Most Runs Batted In                       | Urlando Cepeda (142) 1961 |
| Most Bases on Balls                       |                           |
| Most Game-Winning RBI                     | Willie Mays (27) 1962     |
| Most Times Hit By Pitch                   | KON HUNT (26) 1971        |
| Most Strikeouts                           |                           |
| Most Sacrifice Hits                       |                           |
| Most Sacrifice Flies<br>Most Stolen Bases |                           |
| וייטטני טנטנפוו שמטפט                     | (30) 17/7                 |
|   |                           |

#### INDIVIDUAL PITCHING-CAREER

| INDIVIDUAL PITCHING-CAREER      |                         |
|---------------------------------|-------------------------|
| Most Games                      | Gary Lavelle (647)      |
| Most Games Started              | Juan Marichal (446)     |
| Most Games Won                  | Juan Marichal (238)     |
| Most Seasons, 20 or More Wins   | Juan Marichal (6)       |
| Most Shutouts                   | Juan Marichal (52)      |
| Most Complete Games             | Juan Marichal (244)     |
| Most Strikeouts                 | Juan Marichal (2,281)   |
| Most Innings                    | Juan Marichal (3,444.0) |
| Lowest ERA (min. 1,500 Innings) | Juan Marichal (2.84)    |
| Most Saves                      | Robb Nen (206)          |
| Most Home Runs Allowed          | Juan Marichal (315)     |
|                                 |                         |

#### INDIVIDUAL PITCHING-SEASON

| Most GamesJulian Tavarez (         | 89) 1997, Jim Brower (89) 2004 |
|------------------------------------|--------------------------------|
| Most Games Started                 | Jack Sanford (42) 1963         |
| Most Games Won                     | Juan Marichal (26) 1968        |
| Most Games Lost                    | Ray Sadecki (18) 1968          |
| Most Consecutive Games Won         | Jack Sanford (16) 1962         |
| Most Shutouts                      | Juan Marichal (10) 1965        |
| Most Consecutive Shutouts          | Gaylord Perry (4) 1970         |
| Most Consecutive Scoreless Innings | s Gaylord Perry (40.0) 1970    |
| Most Complete Games                | Juan Marichal (30) 1968        |
| Most Strikeouts                    | Tim Lincecum (265) 2008        |
| Most Innings                       | Gaylord Perry (328.2) 1970     |
| Lowest ERA (min. 162 Innings)      | Bob Bolin (1.99) 1968          |
| Most SavesRod Beck (48)            | 1993, Brian Wilson (48) 2010   |
| Most Walks                         |                                |
| Most Home Runs Allowed             | Juan Marichal (34) 1962        |

### San Francisco Giants Single-Game Records (1958-2021)

#### **TEAM MISCELLANEOUS**

| TEAM MISCELLANEOUS   |
|--|
| Players Used, Giants   |
| Longest Game Time, 9 Innings<br>Home   |
| Away4:18, 10/2/1962 at LAD Shortest Game Time, 9 Innings   |
| Home   |
| Longest Game Time, Extra Innings<br>Home 5:53, 5/29/2001 vs. ARI (18 innings)  |
| Away7:23, 5/31/1964 at NYM (2nd GM) (23 innings)<br>Shortest Game Time, Extra Innings  |
| Home2:01, 6/13/1963 vs. CHC (10 innings)<br>Away2:03, 4/12/1965 at PIT (10 innings)<br>Longest Game, Innings   |
| Home   |
| Largest Margin of Victory  |
| Largest Shutout Victory  |
| Largest Comeback Win 8 runs (5x): 9/4/1989 at CIN (9-8)9/8/1947 at PIT (10-8), 4/14/1970 at ATL(15-11),  |
|  |
| Largest Lead Surrendered9, 5/16/1997 at MON (13-14)<br>Largest Home Crowd  |
| Seals Stadium         23,448, 4/15/1958 vs. LAD           Candlestick Park         61,389, 9/30/1999 vs. LAD   |
| Oracle Park  |
| Seals Stadium       5,128, 5/13/1959 vs. PHI         Candlestick Park       .748, 9/16/1974 vs. ATL         Oracle Park       3,662, 4/12/2021 vs. CIN |
| Largest Road Crowd   |
|  |

#### **TEAM BATTING-GAME**

Runs Scored, Giants..23 (2x): 6/8/1990 at ATL & 9/1/20 at COL Runs Scored, Both Tm., Home ....... 29, 4/5/1983 vs. SD (13-16) Runs Scored, Both Tm., Road......30, 6/28/2000 at COL (13-17) Runs Batted In ............. 23, 6/8/1990 at ATL & 9/1/20 at COL Runs Batted In, Opponents ...... 20, 8/13/1959 at CHC Home Runs ...... 8, 4/30/1961 vs. MIL Braves Extra Base Hits......13, 9/1/2020 at COL Total Bases ......50, 5/13/1958 at LAD Most Runners Left On Base (9.0 inn) ... 17 (2x), last: 9/27/2019 vs. LAD Most Runners Left On Base, Extra Innings..... ......22, 9/28/1986 vs. LAD (16 innings)

 Pinch Hitters Used
 9, 9/28/1986 vs. LAD

 Sacrifice Hits, Giants
 6, 5/23/1970 vs. SD

 Sacrifice Hits, Opponents
 5 (2x), last: 9/14/2003 vs. MIL

 Sacrifice Flies, Giants
 4 (4x), last: 8/17/2011 at ATL

 Sacrifice Flies, Opponents
 4 (2x), last: 9/5/2008 vs. PIT

 Stolen Bases
 6 (3x), last: 7/17/2011 at SD

#### **TEAM PITCHING-GAME**

| Pitchers Used, Giants Extra Innings13, 9/24/2019 vs. COL (16 inn.) Strikeouts, Giants, 9 Innings17 (2x), last: 9/16/2020 vs. SEA Strikeouts, Giants, Extra Innings |
|--|
| Strikeouts, Giants, Extra Innings  |
|  |
| Strikeouts, Opponent, Extra Inn  |
| Strikeouts, Opponent, Extra Inn  |
| Most Runs Allowed  |
| Most Singles, 9.0 innings18 (3x), last: 4/19/82 at SD  |
| Most Singles, 9.0 innings  |
| Most Singles, Extra Innings18, 7/11/1970 at HOU (14 inn.)  |
|  |
| Most Doubles Allowed 9 (2x), last: 8/18/1998 at ATL  |
| Most Triples Allowed 5, 7/25/2014 vs. LAD  |
| Most Home Runs Allowed 6 (6x), last: 8/16/2019 at ARI  |
| Most XBH Allowed11 (3x), last: 8/8/1998 vs. ATL  |
| Total Bases Allowed  |
| Walks, Giants, 9 Innings13 (4x), last: 9/24/2011 at ARI  |
| Walks, Giants, Extra Innings 15, 5/24/1998 at STL (17 Inn.)  |
| Walks, Opponents   |
| Hit Batsmen, Giants 5, 5/6/2019 at CIN   |
| Hit Batsmen, Opponents4, 6/5/2002 at SD  |
| Most Runners Left On Base17,7/8/2010 at MIL  |
| Most Runners Left On Base, Extra Innings   |
| 25, 7/11/1970 at HOU (14 innings)  |
| Most Wild Pitches  |
| Most Balks 3 (2x), last: 6/30/95 vs. SD  |

#### INDIVIDUAL BATTING-GAME

|                   | Hits   |
|-------------------|--|
|                   | Runs Batted In   |
|                   | 8 (3x), last: Brandon Crawford, 7/15/2019 at COL (G1)<br>Runs Batted In By Pitcher |
| To E S W Ir H G H |  |
|                   | Most Strikeouts  |
|                   | Most Sacrifice Hits3 (9x), last: Matt Cain, 9/29/09 vs. CHC                        |

Most Sacrifice Flies.......3, C. Maldonado, 8/29/87 vs. NYM

SFGIANTS.COM

## San Francisco Giants Single-Game Records (1958-2021)

#### INDIVIDUAL PITCHING-GAME

| Strikeouts   |
|--|
| Starter  |
| Reliever13, Billy O'Dell, 7/4/1961 at CHC (1st Game)           |
| Most Consecutive Strikeouts                                    |
|  |
| Most Hits Allowed 16 (2x), last: Gaylord Perry, 9/28/68 at CIN |
| Home Runs Allowed 5 (2x), last: L. Hernandez, 4/7/2001 at LAD  |
| Home Runs Allowed, Inning                                      |
| 4, Alan Embree, 5/20/2001 at ATL (7th inning)                  |
| Innings Pitched  |
| Starter 16 (2x), last: Gaylord Perry, 9/1/1967 at CIN          |
| Reliever 10, Gaylord Perry, 5/31/1964 at NYM (G2) (23 inn.)    |
| Hit Batsmen 3 (10x), last: Alex Wood, 7/20/2021 at LAD         |
| Runs Allowed 12 (2x), last: Joe Nathan, 5/12/2000 at COL       |
| Earned Runs Allowed11, Billy O'Dell, 7/23/1964 vs. CHC         |
| Walks 9 (3x), last: John D'Acquisto, 6/12/1976 vs. NYM         |
| Most Wild Pitches 3 (26x), last: Matt Moore, 8/7/17 vs. CHC    |
| Most Balks 2 (5x), last: Armando Benitez, 5/29/07 at NYM       |

#### **TEAM FIELDING-GAME**

| TEAM FIELDING-GAME                                       |
|--|
| Errors, Giants 6 (6x), last: 4/29/1999 at MON            |
| Errors, Opponents  |
| Errors, Both Clubs                                       |
| Double Plays, Giants 5 (7x), last: 7/1/15 at MIA (9 inn) |
| Double Plays, Giants, Extra Innings                      |
|  |
| Double Plays, Opponents                                  |
| Double Plays, Both Clubs8 (4x), last: 6/25/2000 at HOU   |
| Double Plays, Both Clubs, Extra Innings                  |
|  |
| Triple Plays, Giants                                     |
| Most Stolen Bases Allowed                                |
|  |

#### INDIVIDUAL FIELDING-GAME

| Most Errors 4 (2x), last: S. Di<br>Most Putouts, Infield 24, Willie |                           |
|---|---------------------------|
| Most Putouts, Outfield 11, Ch                                       |                           |
|   |                           |
| Most Assists, Infield   |                           |
| 12 (2x), last: Johnnie L  | .eMaster, 4/29/83 at STL  |
| Most Assists, Outfield  |                           |
| 3 (4x), last: Derrel 1  | Γhomas, 9/12/77 vs. ATL   |
| Most Total Chances, Infield   |                           |
| 26, Willie  | e McCovey, 9/1/67at CIN   |
| Most Total Chances, Outfield  |                           |
| 12 (2x), last: Ch   | ili Davis, 4/15/84 at LAD |

#### **TEAM BATTING-INNING**

| Runs13           | (2x), last: 7/15/97 at SD | (7th inning)      |
|------------------|---------------------------|-------------------|
| Hits             | 11, 5/7/66 at STL         | (3rd inning)      |
| Home Runs        | 5, 8/23/61 at CIN         | (9th inning)      |
| Stolen Bases4 (2 | x), last: 6/27/84 vs. CIN | (3rd inning)      |
|                  | Runs                      | Plate Appearances |

#### TEAM PITCHING-INNING

|                   | . 13, 5/7/97 vs. MON (6th inning) |
|-------------------|-----------------------------------|
|                   | . 13, 5/7/97 vs. MON (6th inning) |
| Home Runs 4 (2x), | last: 5/20/01 at ATL (7th inning) |

## Giants Franchise Batting All-Time Top Tens (1883-2021)

| Batting Average (3,000 PA)   | )  | Games   |  | At-Bats                                     |  |
|--|--|---|--|---|--|
| 1. Bill Terry  | 341  | 1. Willie Mays  | 2,857  | 1. Willie Mays                              | 10,477   |
| 2. George Davis  | 335  | 2. Mel Ott  | 2,730  | 2. Mel Ott                                  | 9,456  |
| 3. Roger Connor  | 334  | <ol><li>Willie McCovey</li></ol>  | 2,256  | 3. Willie McCovey                           | 7,214  |
| 4. Ross Youngs   | 322  | 4. Barry Bonds  | 1,976  | 4. Bill Terry                               | 6,42   |
| 5. Frankie Frisch  |  | 5. Bill Terry   | 1,721  | 5. Barry Bonds                              | 6,263  |
| <ol><li>George Van Haltren</li></ol>   | 321  | <ol><li>Travis Jackson</li></ol>  | 1,656  | 6. Travis Jackson                           | 6,086  |
| <ol><li>Freddy Lindstrom</li></ol>   | 318  | 7. Larry Doyle  | 1,622  | 7. Larry Doyle                              | 5,995  |
| 8. Buck Ewing  | 315  | 8. Jim Davenport  |  | 8. Mike Tiernan                             |  |
| 9. Mike Tiernan  | 314  | <ol><li>Whitey Lockman</li></ol>  | 1,485  | <ol><li>Whitey Lockman</li></ol>            | 5,584  |
| O. Irish Meusel  | 314  | 10. Mike Tiernan  | 1,476  | 10. Jo-Jo Moore                             | 5,42   |
| Runs   |  | Hits  |  | Doubles                                     |  |
| 1. Willie Mays   | 2.011  | 1. Willie Mays  | 3.187  | 1. Willie Mays                              | 504  |
| 2. Mel Ott   |  | 2. Mel Ott  |  | 2. Mel Ott                                  |  |
| 3. Barry Bonds   |  | 3. Bill Terry   |  | 3. Barry Bonds                              |  |
| 4. Mike Tiernan  |  | 4. Willie McCovey   |  | 4. Bill Terry                               | 373  |
| 5. Bill Terry  |  | 5. Barry Bonds  |  | 5. Willie McCovey                           | 308  |
| 6. Willie McCovey  |  | 6. Mike Tiernan   |  | 6. Buster Posey                             |  |
| 7. George Van Haltren  |  | 7. Travis Jackson   |  | 7. Travis Jackson                           |  |
| 8. Roger Connor  |  | 8. Larry Doyle  |  | 8. Larry Doyle                              |  |
| 9. Larry Doyle   |  | 9. Jo-Jo Moore  |  | 9. George Burns                             |  |
| 0. George Burns  |  | 10. George Van Haltren  |  | 10. Brandon Crawford                        |  |
| <b>Triples</b><br>1. Mike Tiernan  | 162  | Home Runs  1. Willie Mays   | 646  | Runs Batted In  1. Mel Ott                  | 1,864  |
| 2. Willie Mays   | 139  | 2. Barry Bonds  |  | 2. Willie Mays                              |  |
| 3. Roger Connor  | 131  | 3. Mel Ótt  |  | 3. Barry Bonds                              | 1,44   |
| 4. Larry Doyle   | 117  | 4. Willie McCovey   | 469  | 4. Willie McCovey                           |  |
| 5. Bill Terry  | 112  | 5. Matt Williams  | 247  | 5. Bill Terry                               | 1,078  |
| 6. Buck Ewing  |  | 6. Orlando Cepeda   | 226  | 6. Travis Jackson                           |  |
| 7. George Davis  | 98   | 7. Bobby Thomson  | 189  | 7. Mike Tiernan                             | 85   |
| 8. Ross Youngs   | 93   | 8. Bobby Bonds  | 186  | 8. George Davis                             | 81   |
| 9. George Van Haltren  | 88   | 9. Will Clark   | 176  | 9. Roger Connor                             | 786  |
| 0. Travis Jackson  | 86   | 10. Jeff Kent   | 175  | 10. Orlando Cepeda                          | 767  |
| Walks  |  | Stolen Bases (since 1886)   |  | Total Bases                                 |  |
|  |  |   |  |   |  |
| 1 Rarry Ronds  | 1 9/17                                       | 1 Mike Tiernan  | 428  |   | 5 907  |
| Barry Bonds      Mel Ott   |  | Mike Tiernan      George Davis  | 428  | Willie Mays  Mel Ott                        |  |
| 2. Mel Ott   | 1,708  | 2. George Davis   | 354  | 2. Mel Ott                                  | 5,041  |
| Mel Ott     Willie Mays  | 1,708<br>1,394                               | George Davis     Willie Mays  | 354<br>336                                   | Mel Ott     Barry Bonds                     | 5,04°<br>4,172                                     |
| Mel Ott     Willie Mays     Willie McCovey   | 1,708<br>1,394<br>1,168                      | George Davis     Willie Mays      George Burns  | 354<br>336<br>334                            | Mel Ott     Barry Bonds      Willie McCovey | 5,04 <sup>2</sup><br>4,172<br>3,779                |
| 2. Mel Ött   | 1,708<br>1,394<br>1,168<br>747               | 2. George Davis 3. Willie Mays 4. George Burns 5. Monte Ward                                      | 354<br>336<br>334<br>332                     | 2. Mel Ott                                  | 5,04 <sup>2</sup><br>4,172<br>3,779                |
| 2. Mel Ött 3. Willie Mays 4. Willie McCovey 5. Mike Tiernan 6. George Burns                  | 1,708<br>1,394<br>1,168<br>747<br>631        | George Davis     Willie Mays     George Burns     Monte Ward     George Van Haltren               | 354<br>336<br>334<br>332<br>320              | 2. Mel Ott                                  | 5,041<br>4,172<br>3,779<br>3,252<br>2,764          |
| 2. Mel Ött 3. Willie Mays 4. Willie McCovey 5. Mike Tiernan 6. George Burns 7. Darrell Evans | 1,708<br>1,394<br>1,168<br>747<br>631        | 2. George Davis 3. Willie Mays 4. George Burns 5. Monte Ward 6. George Van Haltren 7. Larry Doyle | 354<br>336<br>334<br>332<br>320<br>291       | 2. Mel Ott                                  | 5,041<br>4,172<br>3,779<br>3,252<br>2,764<br>2,636 |
| 2. Mel Ött   | 1,708<br>1,394<br>1,168<br>747<br>631<br>605 | George Davis     Willie Mays     George Burns     Monte Ward     George Van Haltren               | 354<br>336<br>334<br>32<br>320<br>291<br>266 | 2. Mel Ott                                  | 5,041<br>4,172<br>3,779<br>3,252<br>2,764<br>2,636 |

Barry Bonds ......263

10. Orlando Cepeda ......2,234

10. Larry Doyle ......576

## Giants Franchise Pitching All-Time Top Tens (1883-2021)

| Vins                      | ERA (min. 1,500 innings) | Games                |     |
|---------------------------|--------------------------|----------------------|-----|
| 1. Christy Mathewson372   | 1. Christy Mathewson2.12 | 1. Gary Lavelle      | 647 |
| 2. Carl Hubbell253        | 2. Joe McGinnity2.38     | 2. Christy Mathewson | 634 |
| 3. Mickey Welch240        | 3. Jeff Tesreau2.43      | 3. Greg Minton       | 552 |
| 4. Juan Marichal238       | 4. Red Ames 2.45         | 4. Carl Hubbell      |     |
| 5. Amos Rusie236          | 5. Hooks Wiltse2.48      | 5. Sergio Romo       | 515 |
| 6. Tim Keefe174           | 6. Tim Keefe2.53         | 6. Randy Moffitt     | 459 |
| 7. Freddie Fitzsimmons170 | 7. Mickey Welch2.69      | 7. Juan Marichal     | 458 |
| 8. Hal Schumacher158      | 8. Luther Taylor2.76     | 8. Javier Lopez      | 446 |
| 9. Joe McGinnity151       | 9. Juan Marichal2.84     | 9. Amos Rusie        | 427 |
| 0. Hooks Wiltse136        | 10. Rube Marquard2.85    | 10. Mickey Welch     | 426 |
| Games Started             | Complete Games           | Shutouts             |     |
| 1. Christy Mathewson550   | 1. Christy Mathewson433  | 1. Christy Mathewson | 79  |
| 2. Juan Marichal446       | 2. Mickey Welch391       |                      |     |
| 3. Carl Hubbell433        | 3. Amos Rusie372         |                      | 36  |
| 4. Mickey Welch412        | 4. Carl Hubbell260       | 4. Amos Rusie        | 29  |

5. Tim Keefe ......251

6. Juan Marichal......244

 9. Luther Taylor
 156

 10. Hooks Wiltse
 153

|     | Madison Bumgarner<br>Gaylord Perry |          |
|-----|------------------------------------|----------|
| Inn | ings Pitched                       |          |
| 1   | Christy Mathewson                  | /, 771 2 |

| 1.  | Christy Mathewson   | 4,771.2 |
|-----|---------------------|---------|
| 2.  | Carl Hubbell        | 3,590.1 |
| 3.  | Mickey Welch        | 3,579.0 |
| 4.  | Amos Rusie          | 3,522.2 |
| 5.  | Juan Marichal       | 3,444.0 |
| 6.  | Freddie Fitzsimmons | 2,514.1 |
| 7.  | Hal Schumacher      | 2,482.1 |
| 8.  | Gaylord Perry       | 2,294.2 |
| 9.  | Tim Keefe           | 2,265.0 |
| 10. | Joe McGinnity       | 2,151.1 |
|     |                     |         |

5. Amos Rusie......403

6. Matt Cain......331

7. Hal Schumacher.....329

8. Freddie Fitzsimmons......327

### Strikeouts

| 1.  | Christy Mathewson | 2,504 |
|-----|-------------------|-------|
| 2.  | Juan Marichal     | 2,281 |
| 3.  | Amos Rusie        | 1,838 |
| 4.  | Madison Bumgarner | 1,794 |
| 5.  | Tim Lincecum      | 1,704 |
| 6.  | Matt Cain         | 1,694 |
| 7.  | Carl Hubbell      | 1,679 |
| 8.  | Gaylord Perry     | 1,606 |
| 9.  | Mickey Welch      | 1,570 |
| 10. | Tim Keefe         | 1,303 |

#### Saves

| 1.  | Robb Nen20         |
|-----|--------------------|
| 2.  | Rod Beck19         |
| 3.  | Brian Wilson 17    |
| 4.  | Gary Lavelle12     |
| 5.  | Greg Minton12      |
| 6.  | Santiago Casilla12 |
| 7.  | Sergio Romo8       |
| 8.  | Randy Moffitt8     |
| 9.  | Frank Linzy7       |
| 10. | Marv Grissom5      |
|     |                    |

#### Winning Pct. (min. 140 decisions)

| 1. Tim Keefe                 |
|------------------------------|
| 2. C. Mathewson              |
| 3. Art Nehf                  |
| 4. Joe McGinnity632 (151-88) |
| 5. Juan Marichal             |
| 6. Carl Hubbell              |
| 7. Mickey Welch619 (240-148) |
| 8. Jouett Meekin617 (119-74) |
| 9. Hooks Wiltse              |
| 10. Jeff Tessreau            |
|                              |

| 1. Christy Mathewson | 79 |
|----------------------|----|
| 2. Juan Marichal     |    |
| 3. Carl Hubbell      | 36 |
| 4. Amos Rusie        | 29 |
| Hal Schumacher       | 29 |
| 6. Mickey Welch      | 28 |
| 7. Jeff Tesreau      | 27 |
| Hooks Wiltse         | 27 |
| 9. Joe McGinnity     | 26 |
| 10. Tim Keefe        | 22 |

#### Consecutive Saves Converted

| CUI | isecutive saves converted        |
|-----|----------------------------------|
| 1.  | Rod Beck 41, 8/19/1993-4/29/95   |
| 2.  | Robb Nen 29, 7/4/2000-4/2/2001   |
| 3.  | Brian Wilson24, 5/3-8/17/2008    |
|     | Robb Nen24, 5/6-7/31/1983        |
|     | Rod Beck24, 5/11-8/1/93          |
| 6.  | Will Smith23, 3/30-7/7/19        |
| 7.  | Craig Lefferts                   |
|     | 21, 6/28/1998-7/6/1989           |
| 8.  | Rod Beck 20, 8/24/1995-5/13/1996 |
|     | Brian Wilson16, 6/7-7/27/2010    |
| 10. | Sergio Romo                      |
|     |                                  |

403

## San Francisco Giants Batting All-Time Top Tens (1958-2021)

| Batting Average (3,000 P.   | A)                               | Ga   | mes  |                          | At-   | Bats  |  |
|---|----------------------------------|--|--|--------------------------|---|---|--|
| 1. Barry Bonds  | 312                              | 1  | . Willie McCovey   | 2,256                    |   | Willie Mays   |  |
| <ol><li>Orlando Cepeda</li></ol>  |                                  |  | . Willie Mays  |                          |   | Willie McCovey  |  |
| <ol><li>Buster Posey</li></ol>  | 302                              | 3  | . Barry Bonds  | 1,976                    |   | Barry Bonds   |  |
| 4. Willie Mays  |                                  |  | . Jim Davenport  |                          |   | Buster Posey  |  |
| 5. Will Clark   | 299                              | 5  | Brandon Crawford   | 1,443                    |   | Brandon Crawford  |  |
| <ol><li>Jeff Kent</li></ol>   |                                  |  | Buster Posey   |                          |   | Robby Thompson  |  |
| 7. Pablo Sandoval   |                                  |  | Robby Thompson   |                          | 7.  | Rich Aurilia  | 4,456  |
| 8. Jim Ray Hart   |                                  | 8  | Rich Aurilia   | 1,292                    | 8.  | Jim Davenport   | 4,427  |
| 9. Jack Clark   |                                  | 9  | Brandon Belt   | 1,232                    |   | Will Clark  |  |
| 10. Rich Aurilia  | 275                              | 10   | J.T. Snow  | 1,183                    | 10.   | Orlando Cepeda  | 4,178  |
| Runs  |                                  | Hit  | s  |                          | Do  | ubles   |  |
| 1. Barry Bonds  | 1,555                            | 1  | Willie Mays  | 2,284                    | 1.  | Barry Bonds   | 381  |
| 2. Willie Mays  | 1,480                            |  | Willie McCovey   |                          |   | Willie Mays   |  |
| 3. Willie McCovey   | 1.113                            |  | Barry Bonds  |                          |   | Willie McCovey  |  |
| 4. Bobby Bonds  | 765                              |  | Buster Posey   |                          |   | Buster Posey  |  |
| 5. Will Clark   |                                  |  | Orlando Cepeda   |                          |   | Brandon Crawford  |  |
| 6. Robby Thompson   |                                  |  | Will Clark   |                          |   | Brandon Belt  |  |
| 7. Buster Posey   |                                  |  | Brandon Crawford   |                          |   | Will Clark  |  |
| 8. Orlando Cepeda   |                                  |  | Rich Aurilia   |                          |   | Jeff Kent   |  |
| 9. Brandon Belt   |                                  |  | Robby Thompson   |                          |   | Robby Thompson  |  |
| 10. Jack Clark  |                                  |  | Jim Davenport  |                          |   | Pablo Sandoval  |  |
|   |                                  |  |  |                          |   |   |  |
| Triples   | 7.                               |  | me Runs  | 50/                      |   | ns Batted In  | 1 / / 0  |
| 1. Willie Mays  |                                  | 1  | Barry Bonds  | 586                      | 1.  | Barry Bonds   | 1,440  |
| Willie Mays     Willie McCovey  | 45                               | 1  | Barry Bonds<br>Willie McCovey  | 469                      | 1.  | Barry Bonds<br>Willie McCovey   | 1,388  |
| Willie Mays     Willie McCovey     Bobby Bonds  | 45<br>42                         | 1<br>2<br>3  | Barry Bonds<br>Willie McCovey<br>Willie Mays   | 469<br>459               | 1.<br>2.<br>3.  | Barry Bonds<br>Willie McCovey<br>Willie Mays  | 1,388<br>1,350   |
| Willie Mays   Willie McCovey   Bobby Bonds   Barry Bonds  | 45<br>42<br>41                   | 1<br>2<br>3<br>4   | Barry Bonds<br>Willie McCovey<br>Willie Mays<br>Matt Williams  | 469<br>459<br>247        | 1.<br>2.<br>3.<br>4.  | Barry Bonds<br>Willie McCovey<br>Willie Mays<br>Orlando Cepeda  | 1,388<br>1,350<br>767  |
| Willie Mays     Willie McCovey     Bobby Bonds     Barry Bonds     Brandon Crawford   | 45<br>42<br>41                   | 1<br>2<br>3<br>4<br>5  | Barry Bonds<br>Willie McCovey<br>Willie Mays<br>Matt Williams<br>Orlando Cepeda  | 469<br>459<br>247        | 1.<br>2.<br>3.<br>4.<br>5.  | Barry Bonds<br>Willie McCovey<br>Willie Mays<br>Orlando Cepeda<br>Matt Williams   | 1,388<br>1,350<br>767  |
| Willie Mays     Willie McCovey     Bobby Bonds     Barry Bonds     Brandon Crawford     Robby Thompson  | 45<br>42<br>41<br>41             | 1<br>2<br>3<br>4<br>5<br>6   | Barry Bonds Willie McCovey Willie Mays Matt Williams Orlando Cepeda Bobby Bonds  | 469<br>459<br>247<br>226 | 1.<br>2.<br>3.<br>4.<br>5.  | Barry Bonds Willie McCovey Willie Mays Orlando Cepeda Matt Williams Buster Posey  | 1,388<br>1,350<br>767<br>732   |
| Willie Mays     Willie McCovey     Bobby Bonds     Barry Bonds     Brandon Crawford     Robby Thompson     Larry Herndon.   | 45<br>42<br>41<br>41<br>39<br>39 | 1<br>2<br>3<br>4<br>5<br>6<br>7  | Barry Bonds Willie McCovey Willie Mays Matt Williams Orlando Cepeda Bobby Bonds Will Clark   | 469<br>247<br>226<br>186 | 1.<br>2.<br>3.<br>4.<br>5.<br>6.<br>7.  | Barry Bonds Willie McCovey Willie Mays Orlando Cepeda Matt Williams Buster Posey Will Clark   | 1,388<br>1,350<br>767<br>732<br>729  |
| 1. Willie Mays 2. Willie McCovey 3. Bobby Bonds 4. Barry Bonds Brandon Crawford 6. Robby Thompson Larry Herndon 7. Brandon Crawford 7.  | 45<br>42<br>41<br>39<br>39<br>38 | 1<br>2<br>3<br>4<br>5<br>6<br>7<br>8   | Barry Bonds Willie McCovey Willie Mays Matt Williams Orlando Cepeda Bobby Bonds Will Clark Jeff Kent   |                          | 1.<br>2.<br>3.<br>4.<br>5.<br>6.<br>7.<br>8.  | Barry Bonds Willie McCovey Willie Mays Orlando Cepeda Matt Williams Buster Posey Will Clark Jeff Kent   | 1,388<br>1,350<br>767<br>732<br>729<br>709   |
| 1. Willie Mays 2. Willie McCovey 3. Bobby Bonds 4. Barry Bonds Brandon Crawford 6. Robby Thompson Larry Herndon 7. Brandon Crawford 8. Will Clark   |                                  | 1<br>2<br>3<br>4<br>5<br>6<br>7<br>8   | Barry Bonds Willie McCovey Willie Mays Matt Williams Orlando Cepeda Bobby Bonds Will Clark. Jeff Kent Brandon Belt   |                          | 1.<br>2.<br>3.<br>4.<br>5.<br>6.<br>7.<br>8.  | Barry Bonds Willie McCovey Willie Mays Orlando Cepeda Matt Williams Buster Posey Will Clark Jeff Kent Brandon Crawford  | 1,388<br>1,350<br>767<br>732<br>729<br>709<br>689  |
| 1. Willie Mays 2. Willie McCovey 3. Bobby Bonds 4. Barry Bonds Brandon Crawford 6. Robby Thompson Larry Herndon 7. Brandon Crawford 7.  |                                  | 1<br>2<br>3<br>4<br>5<br>6<br>7<br>8   | Barry Bonds Willie McCovey Willie Mays Matt Williams Orlando Cepeda Bobby Bonds Will Clark Jeff Kent   |                          | 1.<br>2.<br>3.<br>4.<br>5.<br>6.<br>7.<br>8.  | Barry Bonds Willie McCovey Willie Mays Orlando Cepeda Matt Williams Buster Posey Will Clark Jeff Kent   | 1,388<br>1,350<br>767<br>732<br>729<br>709<br>689  |
| 1. Willie Mays 2. Willie McCovey 3. Bobby Bonds 4. Barry Bonds 6. Robby Thompson Larry Herndon 7. Brandon Crawford 8. Will Clark Jim Davenport 10. Brandon Belt   |                                  | 1<br>2<br>3<br>4<br>5<br>6<br>7<br>8<br><b>9</b>   | Barry Bonds Willie McCovey Willie Mays Matt Williams Orlando Cepeda Bobby Bonds Will Clark. Jeff Kent Brandon Belt   |                          | 1.<br>2.<br>3.<br>4.<br>5.<br>6.<br>7.<br>8.<br><b>9.</b>   | Barry Bonds Willie McCovey Willie Mays Orlando Cepeda Matt Williams Buster Posey Will Clark Jeff Kent Brandon Crawford  | 1,388<br>1,350<br>767<br>732<br>729<br>709<br>689  |
| 1. Willie Mays 2. Willie McCovey 3. Bobby Bonds 4. Barry Bonds 6. Robby Thompson Larry Herndon 7. Brandon Crawford 8. Will Clark Jim Davenport  |                                  | 1<br>2<br>3<br>4<br>5<br>6<br>7<br>8<br><b>9</b>   | Barry Bonds Willie McCovey Willie Mays Matt Williams Orlando Cepeda Bobby Bonds Will Clark Jeff Kent Brandon Belt Jack Clark   |                          | 1.<br>2.<br>3.<br>4.<br>5.<br>6.<br>7.<br>8.<br><b>9.</b><br>10.  | Barry Bonds Willie McCovey Willie Mays Orlando Cepeda Matt Williams Buster Posey Will Clark Jeff Kent Brandon Crawford J.T. Snow  | 1,388<br>1,350<br>767<br>732<br>709<br>689<br>654  |
| 1. Willie Mays 2. Willie McCovey 3. Bobby Bonds 4. Barry Bonds 6. Robby Thompson Larry Herndon 7. Brandon Crawford 8. Will Clark Jim Davenport 10. Brandon Belt Walks   |                                  | 1<br>2<br>3<br>4<br>5<br>6<br>7<br>8<br><b>9</b>   | Barry Bonds Willie McCovey Willie Mays Matt Williams Orlando Cepeda Bobby Bonds Will Clark Jeff Kent Jack Clark  |                          | 1.<br>2.<br>3.<br>4.<br>5.<br>6.<br>7.<br>8.<br><b>9.</b><br>10.  | Barry Bonds   |  |
| 1. Willie Mays 2. Willie McCovey 3. Bobby Bonds 4. Barry Bonds 6. Robby Thompson Larry Herndon 7. Brandon Crawford 8. Will Clark Jim Davenport 10. Brandon Belt   |                                  | 1<br>2<br>3<br>4<br>5<br>6<br>7<br>8<br>9.   | Barry Bonds Willie McCovey Willie Mays Matt Williams Orlando Cepeda Bobby Bonds Will Clark Jeff Kent Brandon Belt Jack Clark   |                          | 1. 2. 3. 4. 5. 6. 7. 8. 9. 10.  | Barry Bonds Willie McCovey Willie Mays Orlando Cepeda Matt Williams Buster Posey Will Clark Jeff Kent Brandon Crawford J.T. Snow al Bases Willie Mays   | 1,388<br>1,350<br>767<br>732<br>729<br>709<br>689<br>615   |
| 1. Willie Mays 2. Willie McCovey 3. Bobby Bonds 4. Barry Bonds Brandon Crawford 6. Robby Thompson Larry Herndon 7. Brandon Crawford 8. Will Clark Jim Davenport 10. Brandon Belt Walks 1. Barry Bonds   |                                  | 1<br>2<br>3<br>4<br>5<br>6<br>7<br>7<br>8<br>9.  | Barry Bonds Willie McCovey Willie Mays Matt Williams Orlando Cepeda Bobby Bonds Will Clark Jeff Kent Brandon Belt Jack Clark   |                          | 1. 2. 3. 4. 5. 6. 7. 8. 9. 10.  | Barry Bonds Willie McCovey Willie Mays Orlando Cepeda Matt Williams Buster Posey Will Clark Jeff Kent Brandon Crawford J.T. Snow  al Bases Willie Mays Willie Mays Willie Mays Willie McCovey   |  |
| 1. Willie Mays 2. Willie McCovey 3. Bobby Bonds 4. Barry Bonds Brandon Crawford 6. Robby Thompson Larry Herndon 7. Brandon Crawford 8. Will Clark Jim Davenport 10. Brandon Belt  Walks 1. Barry Bonds 2. Willie McCovey  |                                  | 1<br>2<br>3<br>4<br>5<br>6<br>7<br>8<br>9<br>9<br>10<br>Stt  | Barry Bonds Willie McCovey Willie Mays Matt Williams Orlando Cepeda Bobby Bonds Will Clark Jeff Kent Brandon Belt Jack Clark  Delen Bases Barry Bonds Bobby Bonds Willie Mays  |                          | 1. 2. 3. 4. 5. 6. 7. 8. 9. 10.  | Barry Bonds Willie McCovey Willie Mays Orlando Cepeda Matt Williams Buster Posey Will Clark Jeff Kent Brandon Crawford J.T. Snow  al Bases Willie Mays Barry Bonds  |  |
| 1. Willie Mays 2. Willie McCovey 3. Bobby Bonds 4. Barry Bonds Brandon Crawford 6. Robby Thompson Larry Herndon 7. Brandon Crawford 8. Will Clark Jim Davenport 10. Brandon Belt Walks 1. Barry Bonds 2. Willie McCovey 3. Willie Mays  |                                  | 1<br>2<br>3<br>3<br>4<br>5<br>6<br>7<br>8<br>9<br>9<br>10<br>10<br>1<br>3<br>4<br>4<br>5<br>1<br>1<br>1<br>1<br>1<br>1<br>1<br>1<br>1<br>1<br>1<br>1<br>1<br>1<br>1<br>1<br>1  | Barry Bonds Willie McCovey Willie Mays Matt Williams Orlando Cepeda Bobby Bonds Will Clark Jeff Kent Brandon Belt Jack Clark Bolen Bases Barry Bonds Willie Mays Darren Lewis  |                          | 1. 2. 3. 4. 5. 6. 7. 8. 9. 10.  Tot 1. 2. 3. 4. 5.  | Barry Bonds Willie McCovey Willie Mays Orlando Cepeda Matt Williams Buster Posey Will Clark Jeff Kent Brandon Crawford J.T. Snow  al Bases Willie Mays Barry Bonds Willie McCovey Buster Posey  | 1,388<br>1,350<br>767<br>732<br>729<br>709<br>689<br>615<br>4,189<br>4,172<br>3,779<br>2,285                   |
| 1. Willie Mays 2. Willie McCovey 3. Bobby Bonds 4. Barry Bonds 6. Robby Thompson Larry Herndon 7. Brandon Crawford 8. Will Clark Jim Davenport 10. Brandon Belt Walks 1. Barry Bonds 2. Willie McCovey 3. Willie Mays 4. Darrell Evans  |                                  | 1<br>2<br>3<br>4<br>5<br>6<br>7<br>7<br>8<br><b>9</b><br>10<br><b>Stee</b><br>1  | Barry Bonds Willie McCovey Willie Mays Matt Williams Orlando Cepeda Bobby Bonds Will Clark Jeff Kent Brandon Belt Jack Clark  Belt Barry Bonds Bobby Bonds Willie Mays Darren Lewis Bill North Brett Butler                                      |                          | 12345678910   | Barry Bonds Willie McCovey Willie Mays Orlando Cepeda Matt Williams Buster Posey Will Clark Jeff Kent Brandon Crawford J.T. Snow  al Bases Willie Mays Barry Bonds Willie McCovey Buster Posey Orlando Cepeda   |  |
| 1. Willie Mays 2. Willie McCovey 3. Bobby Bonds 4. Barry Bonds Brandon Crawford 6. Robby Thompson Larry Herndon 7. Brandon Crawford 8. Will Clark Jim Davenport 10. Brandon Belt Walks 1. Barry Bonds 2. Willie McCovey 3. Willie Mays 4. Darrell Evans 5. Brandon Belt 6. J.T. Snow    |                                  | 1<br>2<br>3<br>4<br>5<br>6<br>7<br>8<br><b>9</b><br>9<br>10<br>10<br>3<br>4<br>4<br>5<br>5<br>6<br>7<br>7<br>8<br>8<br>9<br>9<br>1<br>9<br>1<br>9<br>1<br>9<br>1<br>9<br>1<br>9<br>1<br>9<br>1<br>9<br>1<br>9  | Barry Bonds Willie McCovey Willie Mays Matt Williams Orlando Cepeda Bobby Bonds Will Clark Jeff Kent Brandon Belt Jack Clark Bolen Bases Barry Bonds Bobby Bonds Willie Mays Darren Lewis Brett Butler Jeffrey Leonard                           |                          | 1. 2. 3. 4. 4. 5. 6. 7. 8. <b>9.</b> 10   | Barry Bonds Willie McCovey Willie Mays Orlando Cepeda Matt Williams Buster Posey Will Clark Jeff Kent Brandon Crawford J.T. Snow  al Bases Willie Mays Barry Bonds Willie McCovey Buster Posey Orlando Cepeda Will Clark Matt Williams  | 1,388<br>1,350<br>767<br>732<br>729<br>709<br>689<br>615<br>4,189<br>4,172<br>3,779<br>2,285<br>2,234<br>2,129 |
| 1. Willie Mays 2. Willie McCovey 3. Bobby Bonds 4. Barry Bonds Brandon Crawford 6. Robby Thompson Larry Herndon 7. Brandon Crawford 8. Will Clark Jim Davenport 10. Brandon Belt Walks 1. Barry Bonds 2. Willie McCovey 3. Willie Mays 4. Darrell Evans 5. Brandon Belt 7. Buster Posey |                                  | 1<br>2<br>3<br>3<br>4<br>5<br>6<br>6<br>7<br>8<br>9<br>9<br>10<br>10<br>1<br>3<br>4<br>5<br>6<br>6<br>7<br>7<br>8<br>8<br>8<br>8<br>9<br>8<br>9<br>8<br>9<br>8<br>9<br>8<br>8<br>9<br>8<br>9<br>8<br>8<br>9<br>8<br>9<br>8<br>9<br>8<br>9<br>8<br>8<br>9<br>8<br>9<br>8<br>9<br>8<br>9<br>8<br>9<br>8<br>8<br>9<br>8<br>9<br>8<br>8<br>8<br>8<br>9<br>8<br>8<br>8<br>8<br>8<br>8<br>8<br>8<br>8<br>8<br>8<br>8<br>8<br>8<br>8<br>8<br>8<br>8<br>8<br>8 | Barry Bonds Willie McCovey Willie Mays Matt Williams Orlando Cepeda Bobby Bonds Will Clark Jeff Kent Brandon Belt Jack Clark  Belen Bases Barry Bonds Bobby Bonds Willie Mays Darren Lewis Bill North Brett Butler Jeffrey Leonard Marvin Benard |                          | 1. 2. 3. 4. 5. 6. 7. 8. 9. 10. 1. 2. 3. 4. 4. 5. 6. 6. 7. 8. 8. 9. 8. 8. 8. 8. 8. 8. 8. 8. 8. 8. 8. 8. 8. | Barry Bonds Willie McCovey Willie Mays Orlando Cepeda Matt Williams Buster Posey Will Clark Jeff Kent Brandon Crawford J.T. Snow al Bases Willie Mays Barry Bonds Willie McCovey Buster Posey Orlando Cepeda Will Clark Matt Williams Brandon Crawford Matt Williams Brandon Crawford | 1,388<br>  |
| 1. Willie Mays 2. Willie McCovey 3. Bobby Bonds 4. Barry Bonds Brandon Crawford 6. Robby Thompson Larry Herndon 7. Brandon Crawford 8. Will Clark Jim Davenport 10. Brandon Belt Walks 1. Barry Bonds 2. Willie McCovey 3. Willie Mays 4. Darrell Evans 5. Brandon Belt 6. J.T. Snow    |                                  | 1<br>2<br>3<br>3<br>4<br>5<br>6<br>6<br>7<br>7<br>8<br>9<br>9<br>10<br>1<br>3<br>4<br>4<br>5<br>6<br>6<br>6<br>7<br>7<br>7<br>8<br>8<br>8<br>8<br>9<br>8<br>9<br>8<br>9<br>8<br>9<br>8<br>9<br>8<br>9<br>8<br>9  | Barry Bonds Willie McCovey Willie Mays Matt Williams Orlando Cepeda Bobby Bonds Will Clark Jeff Kent Brandon Belt Jack Clark Bolen Bases Barry Bonds Bobby Bonds Willie Mays Darren Lewis Brett Butler Jeffrey Leonard                           |                          | 1. 2. 3. 4. 5. 6. 7. 8. 9. 10   | Barry Bonds Willie McCovey Willie Mays Orlando Cepeda Matt Williams Buster Posey Will Clark Jeff Kent Brandon Crawford J.T. Snow  al Bases Willie Mays Barry Bonds Willie McCovey Buster Posey Orlando Cepeda Will Clark Matt Williams  | 1,388  |

404 SFGIANTS.COM

| Wins                                |           | ERA (min. 1,000 innings)         |         | ERA by a RHP (min. 1,000               | innings) |
|-------------------------------------|-----------|----------------------------------|---------|--|----------|
| 1. Juan Marichal                    | 238       | 1. Juan Marichal                 | 2.84    | 1. Juan Marichal                       |          |
| 2. Gaylord Perry                    | 134       | 2. Gaylord Perry                 |         | 2. Gaylord Perry                       | 2.9      |
| 3. Madison Bumgarner                | 119       | 3. Madison Bumgarner             |         | 3. Bobby Bolin                         |          |
| 4. Tim Lincecum                     |           | 4. Bobby Bolin                   |         | 4. Jason Schmidt                       |          |
|                                     |           |                                  |         |  |          |
| 5. Kirk Rueter                      |           | 5. Jason Schmidt                 |         | 5. Jim Barr                            |          |
| 6. Matt Cain                        |           | 6. Jim Barr                      |         | 6. John Montefusco                     |          |
| Mike McCormick                      |           | 7. John Montefusco               |         | 7. Ed Halicki                          |          |
| 8. Jim Barr                         | 90        | Atlee Hammaker                   | 3.51    | 8. Jack Sanford                        | 3.6      |
| 9. Jack Sanford                     | 89        | 9. Vida Blue                     | 3.52    | 9. Tim Lincecum                        | 3.6      |
| 0. Jason Schmidt                    | 78        | 10. Ed Halicki                   | 3.58    | 10. Matt Cain                          | 3.6      |
| RA by a LHP (min. 1,000 in          | nings)    | Complete Games                   |         | Games                                  |          |
| Madison Bumgarner                   |           | 1. Juan Marichal                 | 244     | 1. Gary Lavelle                        | 64       |
| Atlee Hammaker                      |           | Gaylord Perry                    |         | 2. Greg Minton                         |          |
| 3. Vida Blue                        |           | Mike McCormick                   |         | 3. Sergio Romo                         |          |
| 4. Mike McCormick                   |           | 4. Jim Barr                      |         | Randy Moffitt                          |          |
|                                     |           | 5. Jack Sanford                  |         | 5. Juan Marichal                       |          |
| 5. Kirk Rueter                      |           | J. Jack Janioru                  |         |  |          |
| 6. Barry Zito                       | 4.62      | 6. Billy O'Dell                  | 41      | 6. Javier Lopez                        |          |
|                                     |           | 7. Bob Knepper                   | 3/      | 7. Rod Beck                            |          |
|                                     |           | 8. Ed Halicki                    |         | 8. Jeremy Affeldt                      |          |
|                                     |           | Johnny Antonelli                 | 31      | Santiago Casilla                       |          |
|                                     |           | Vida Blue                        | 31      | 10. Felix Rodriguez                    | 39       |
|                                     |           | Sam Jones                        | 31      |  |          |
| Games Started                       |           | Saves (since 1969)               |         | Games Finished                         |          |
| 1. Juan Marichal                    | 446       | 1. Robb Nen                      | 206     | 1. Gary Lavelle                        | 36       |
| 2. Matt Cain                        |           | <ol><li>Rod Beck</li></ol>       | 199     | 2. Rod Beck                            | 34       |
| 3. Madison Bumgarner                | 286       | 3. Brian Wilson                  | 171     | 3. Greg Minton                         | 33       |
| 4. Gaylord Perry                    |           | 4. Gary Lavelle                  |         | 4. Robb Nen                            |          |
| 5. Kirk Rueter                      | 277       | 5. Greg Minton                   |         | 5. Randy Moffit                        |          |
| 6. Tim Lincecum                     |           | 6. Santiago Casilla              | 123     | 6. Brian Wilson                        |          |
| 7. Mike McCormick                   |           | 7. Sergio Romo                   |         | 7. Frank Linzy                         | 21       |
| 8. Jim Barr                         |           | 8. Randy Moffitt                 |         | 8. Santiago Casilla                    |          |
|                                     |           | 9. Frank Linzy                   |         |  |          |
| 9. Jack Sanford                     |           | 10 Scott Garrelts                |         | 9. Sergio Romo<br>10. Scott Garrelts   | 1 4      |
| 0. Barry Zito                       | 177       | Will Smith                       |         | TO. Scott Garretts                     | 10       |
|                                     |           |                                  |         |  |          |
| nnings Pitched  1. Juan Marichal    | 3 / / / 0 | Innings Pitched by a RHP         | 2///0   | Innings Pitched by a LHP               | 1 0//    |
| Gaylord Perry                       |           | Juan Marichal      Coulord Porcy |         | Madison Bumgarner     Mills McCarmiels |          |
|                                     |           | 2. Gaylord Perry                 |         | 2. Mike McCormick                      |          |
| 3. Matt Cain                        |           | 3. Matt Cain                     |         | 3. Kirk Rueter                         |          |
| 4. Madison Bumgarner                |           | 4. Jim Barr                      |         | 4. Barry Zito                          |          |
| 5. Jim Barr                         |           | 5. Tim Lincecum                  |         | 5. Vida Blue                           |          |
| 6. Mike McCormick                   |           | 6. Jack Sanford                  | 1,405.2 | 6. Atlee Hammaker                      | 1,008.   |
| 7. Tim Lincecum                     | 1,643.2   | 7. Bobby Bolin                   | 1,282.1 | 7. Shawn Estes                         | 990.     |
| 8. Kirk Rueter                      | 1,614.0   | 8. John Montefusco               |         | 8. Gary Lavelle                        |          |
| 9. Jack Sanford                     | 1,405.2   | Mike Krukow                      |         | 9. Bob Knepper                         |          |
| Bobby Bolin                         | ,         | 10. Jason Schmidt                |         | 10. Billy O'Dell                       |          |
| o. Boody Bourn                      | 1,202.1   | TO. Jason Schilliat              | 1007.2  | To. Bitty o Dett                       | / 2 1 .  |
| Vinning Pct.<br>min. 140 decisions) |           | Strikeouts                       |         | Shutouts                               |          |
| 1. Juan Marichal630                 | (220_1/0) |                                  | 2 201   |  |          |
|                                     |           | 1. Juan Marichal                 |         | 1. Juan Marichal                       |          |
| 2. Jack Sanford                     |           | Madison Bumgarner                |         | 2. Gaylord Perry                       |          |
| 3. Kirk Rueter                      |           | 3. Tim Lincecum                  |         | 3. Jim Barr                            |          |
| 4. Tim Lincecum565                  |           | 4. Matt Cain                     | ,       | <ol><li>Mike McCormick</li></ol>       |          |
| 5. Madison Bumgarner564             |           | 5. Gaylord Perry                 | 1,606   | 5. Ed Halicki                          |          |
| 6. Gaylord Perry551                 |           | 6. Jason Schmidt                 | 1,065   | 6. Bob Knepper                         | 1        |
| 7. Mike McCormick525                | (104-94)  | 7. Bobby Bolin                   | 977     | Ray Sadecki                            |          |
| 8. Gary Lavelle                     | (73-67)   | 8. Mike McCormick                |         | 8. John Montefusco                     |          |
|                                     |           | 9. John Montefusco               |         | 9. Bobby Bolin                         |          |
| 9. Jim Barr484                      |           |                                  |         |  |          |
| 9. Jilli Barr                       |           | 10. Mike Krukow                  |         | 10. Jack Sanford                       |          |

Jason Schmidt......9

## Giants Franchise Batting Single-Season Top Tens (1883-2021)

| Batting Average (min. 502 PA)   | Games  | At-Bats   |
|---|--|---|
| 1. Bill Terry, 1930   | 1. Jose Pagan, 1962<br>2. Orlando Cepeda, 1962<br>Will Clark, 1988<br>Willie Mays, 1962<br>Hunter Pence, 2013<br>71 Hunter Pence, 2014<br>71 7. Chuck Hiller, 1962<br>J.T. Snow, 1999<br>8. 7 tied at  | 164     1. Jo-Jo Moore, 1935     681       162     2. Bobby Bonds, 1970     663       162     3. Hughie Critz, 1932     659       162     4. Tito Fuentes, 1973     656       162     5. George Van Haltren, 1898     654       162     6. Dave Bancroft, 1922     651       161     7. Hunter Pence, 2014     650       161     8. Jo-Jo Moore, 1936     649 |
| Runs  | Hits   | Doubles   |
| 1. Mike Tiernan, 1889   | 39       2. Fred Lindstrom, 1928         38       Fred Lindstrom, 1930         37       4. Bill Terry, 1929         36       5. Bill Terry, 1932         34       6. Frankie Frisch, 1923         33       7. Mike Donlin, 1905         32       8. Bill Terry, 1931         32       Bill Terry, 1934 | .231 2. Jack Clark, 1978  |
| Triples   | Home Runs  | Runs Batted In  |
| 1. George Davis, 1893   | 1. Barry Bonds, 2001   |   |
| Walks   | Stolen Bases   | Total Bases   |
| 1. Barry Bonds, 2004       23         2. Barry Bonds, 2002       19         3. Barry Bonds, 2001       11         4. Barry Bonds, 1996       15         5. Barry Bonds, 2003       14         6. Barry Bonds, 1997       14 | 28       2. George Davis, 1897         77       3. George Burns, 1914         51       Monte Ward, 1889         48       5. Josh Devore, 1911  | 65 2. Bill Terry, 1930  |

| 1. | Barry Bonds, 200423    |
|----|------------------------|
| 2. | Barry Bonds, 200219    |
| 3. | Barry Bonds, 200117    |
| 4. | Barry Bonds, 199615    |
| 5. | Barry Bonds, 200314    |
| 6. | Barry Bonds, 199714    |
| 7. | Eddie Stanky, 195014   |
| 8. | Willie McCovey, 197013 |
| 9. | Barry Bonds, 200713    |
| 0. | Barry Bonds, 199813    |

| ıı | ICII Dases         |    |
|----|--------------------|----|
| 1. | Monte Ward, 188711 | 11 |
| 2. | George Davis, 1897 | 55 |
| 3. | George Burns, 1914 | 52 |
|    | Monte Ward, 1889   | 52 |
| 5. | Josh Devore, 1911  | 51 |
| 6. | Art Devlin, 1905   | 59 |
| 7. | Bill North, 1979   | 58 |
| 8. | Red Murray, 1910   | 57 |
| 9. | Mike Tiernan, 1890 | 56 |
| 0. | 3 tied at          | 54 |

| Doubles               |    |
|-----------------------|----|
| 1. Jeff Kent, 2001    | 49 |
| 2. Jack Clark, 1978   | 46 |
| 3. Barry Bonds, 1998  | 44 |
| Pablo Sandoval, 2009  | 44 |
| 5. Willie Mays, 1959  | 43 |
| Bill Terry, 1931      | 43 |
| Andres Torres, 2010   | 43 |
| 7. George Kelly, 1921 | 42 |
| Jeff Kent, 2002       | 42 |
| Bill Terry, 1932      | 42 |
| Randy Winn 2007       | 42 |

| Barry Bonds, 2001  | 41               |
|--------------------|------------------|
| Bill Terry, 1930   | 392              |
| Willie Mays, 1962  | 382              |
| Willie Mays, 1955  | 382              |
| Willie Mays, 1954  | 37               |
| Bill Terry, 1932   | 373              |
| Willie Mays, 1957  | 36               |
| Barry Bonds, 1993  | 36               |
| Rich Aurilia, 2001 | 36               |
| 2 tied at          | 360              |
|                    | Bill Terry, 1930 |

.89

.89

.86

..83

.81 .80 .80 .80

.79 .78

# Giants Franchise Pitching Single-Season Top Tens (1883-2021)

| Wins                         | ERA (min. 154 innings)         |
|------------------------------|--------------------------------|
| 1. Mickey Welch, 188544      | 1. Christy Mathewson, 19091.14 |
| 2. Tim Keefe, 188642         | 2. Christy Mathewson, 19051.28 |
| 3. Mickey Welch, 188439      | 3. Christy Mathewson, 19081.43 |
| 4. Christy Mathewson, 190837 | 4. Fred Anderson, 19171.44     |
| 5. Amos Rusie, 189436        | 5. Tim Keefe, 18851.58         |
| 6. Tim Keefe, 188835         | 6. Joe McGinnity, 19041.61     |
| Tim Keefe, 188735            | 7. Carl Hubbell, 19331.66      |
| Joe McGinnity, 190435        | Mickey Welch, 18851.66         |
| 9. Jouett Meekin, 189434     | 9. Tim Keefe, 18881.74         |
| 10. 4 tied at33              | 10. Fred Toney, 19191.84       |
|                              |                                |

### **Complete Games**

| Games Started         |    |
|-----------------------|----|
| 1. Mickey Welch, 1884 | 65 |
| 2. Tim Keefe, 1886    | 64 |
| 3. Amos Rusie, 1890   | 62 |
| Amos Rusie, 1892      | 62 |
| 5. Mickey Welch, 1886 | 59 |
| 6. Amos Rusie, 1891   | 57 |
| 7. Tim Keefe, 1887    | 56 |
| 8. Mickey Welch, 1885 | 55 |
| 9. Amos Rusie, 1893   | 52 |
| Mickey Welch, 1883    | 52 |
|                       | ,  |

1. Mickey Welch, 1884.....557.1 2. Amos Rusie, 1890 ...... 548.2 3. Tim Keefe, 1886......535.0 4. Amos Rusie, 1892 ......532.0 5. Amos Rusie, 1891 ..... 500.1 6. Mickey Welch, 1886......500.0 7. Mickey Welch, 1885......492.0 8. Amos Rusie, 1893 ......482.0 9. Tim Keefe, 1887......476.2 10. Amos Rusie, 1894......444.0

|     | iiptete ouiiles    |    |
|-----|--------------------|----|
| 1.  | Tim Keefe, 1886    | 62 |
|     | Mickey Welch, 1884 | 62 |
| 3.  | Amos Rusie, 1892   | 59 |
| 4.  | Amos Rusie, 1890   | 56 |
|     | Mickey Welch, 1886 | 56 |
| 6.  | Mickey Welch, 1885 | 55 |
| 7.  | Tim Keefe, 1887    | 54 |
| 8.  | Amos Rusie, 1891   | 52 |
| 9.  | Amos Rusie, 1893   | 50 |
| 10. | Tim Keefe, 1888    | 48 |
|     |                    |    |
|     |                    |    |

#### Games

| 1.  | Jim Brower, 2004<br>Julian Tavarez, 1997 |
|-----|--|
| 3.  | Scott Eyre, 2005                         |
| 4.  | Scott Eyre, 2004                         |
| 5.  | Mike Jackson, 1993                       |
| 6.  | Felix Rodriguez, 2001                    |
|     | Tim Worrell, 2002                        |
|     | Tyler Rogers, 2021                       |
|     | Robb Nen, 2001                           |
| 10. | 4 tied at                                |

| Snutouts                    |
|-----------------------------|
| 1. Christy Mathewson, 19081 |
| 2. Carl Hubbell, 193310     |
| Juan Marichal, 196510       |
| 4. Joe McGinnity, 1904      |
| 5. 8 tied at                |
|                             |

#### Innings Pitched by a RHP

| 1. Mickey Welch, 1884 | 557.1 |
|-----------------------|-------|
| 2. Amos Rusie, 1890   | 548.2 |
| 3. Tim Keefe, 1886    | 535.0 |
| 4. Amos Rusie, 1892   | 532.0 |
| 5. Amos Rusie, 1891   | 5001  |
| 6. Mickey Welch, 1886 | 500.0 |
| 7. Mickey Welch, 1885 | 492.0 |
| 8. Amos Rusie, 1893   | 482.0 |
| 9. Tim Keefe, 1887    | 476.2 |
| 10. Amos Rusie, 1894  | 444.0 |
|                       |       |

#### Innings Pitched by a LHP

|     | ings i itchica by a Lin |       |
|-----|-------------------------|-------|
| 1.  | Cy Seymour, 1898        | 356.2 |
| 2.  | Hooks Wiltse, 1908      | 330.0 |
| 3.  | Carl Hubbell, 1934      | 313.0 |
| 4.  | Carl Hubbell, 1933      | 308.2 |
| 5.  | Carl Hubbell, 1936      | 304.0 |
| 6.  | Carl Hubbell, 1935      | 302.2 |
| 7.  | Rube Marquard, 1912     | 294.2 |
| 8.  | Rube Marquard, 1913     | 288.0 |
| 9.  | Carl Hubbell, 1932      | 284.0 |
| 10. | Johnny Antonelli, 1959  | 282.0 |
|     |                         |       |

#### Strikeouts

Innings Pitched

| 1.  | Mickey Welch, 1884      | .345 |
|-----|-------------------------|------|
| 2.  | Amos Rusie, 1890        | .341 |
| 3.  | Amos Rusie, 1891        | .337 |
| 4.  | Tim Keefe, 1888         | .335 |
| 5.  | Amos Rusie, 1892        | .304 |
| 6.  | Tim Keefe, 1886         | .297 |
| 7.  | Mickey Welch, 1886      | .272 |
| 8.  | Christy Mathewson, 1903 | .267 |
| 9.  | Tim Lincecum, 2008      | .265 |
| 10. | Tim Lincecum, 2009      | .261 |
|     |                         |      |

#### Saves (since 1969)

| <ol> <li>Rod Beck, 1993</li> </ol> | 48 |
|------------------------------------|----|
| Brian Wilson, 2010                 | 48 |
| 3. Robb Nen, 2001                  | 45 |
| 4. Robb Nen, 2002                  | 43 |
| 5. Robb Nen, 2000                  | 41 |
| Brian Wilson, 2008                 | 41 |
| 7. Robb Nen, 1998                  | 40 |
| 8. Santiago Casilla, 2015          | 38 |
| Sergio Romo, 2013                  | 38 |
| Brian Wilson, 2009                 | 38 |
| Tim Worrell, 2003                  | 38 |

#### Games Finished

| Ounics i inisiicu      |    |
|------------------------|----|
| 1. Robb Nen, 2001      |    |
| Rod Beck, 1993         | /  |
| 3. Robb Nen, 1998      |    |
| 4. Robb Nen, 2002      |    |
| Rod Beck, 1997         | 66 |
| Greg Minton, 1982      |    |
| 7. Tim Worrell, 2003   | 64 |
| Robb Nen, 1999         | 64 |
| 9. Robb Nen, 2000      | 63 |
| 10. Brian Wilson, 2009 | 60 |
|                        |    |

#### Winning Pct. (min. 15 decisions)

| 1. | Hoyt Wilhelm, 1952  | 833 (15-3)  |
|----|---------------------|-------------|
| 2. | Sal Maglie, 1950    | 818 (18-4)  |
| 3. | Joe McGinnity, 1904 | 814 (35-8)  |
| 4. | Carl Hubbell, 1936  | 813 (26-6)  |
| 5. | Hooks Wiltse, 1904  | 813 (13-3)  |
| 6. | Doc Crandall, 1910  | 810 (17-4)  |
| 7. | Larry Jansen, 1947  | 808 (21-5)  |
| 8. | C. Mathewson, 1909  | 806 (25-6)  |
|    | Juan Marichal, 1966 | 806 (25-6)  |
| Λ  | Mickey Welch 1885   | 800 (44-11) |

#### Save Pct (since 1969). (min. 20 saves/162 team games)

| -28<br>-52 |
|------------|
| _E2        |
| -32        |
| -53        |
| -38        |
| -46        |
| -45        |
| -43        |
| -41        |
| -47        |
| -52        |
|            |

# San Francisco Giants Batting Single-Season Top Tens (1958-2021)

| Batting Average (min. 502 PA)                                | Games  | At   | -Bats   |  |
|--|--|--|---|--|
| 1. Barry Bonds, 2002370                                      | 1. Jose Pagan, 1962  | 164 1  | . Bobby Bonds, 1970   | 66   |
| 2. Barry Bonds, 2004362                                      | 2. Orlando Cepeda, 1962  | 162 2  | . Tito Fuentes, 1973  | 65   |
| 3. Willie Mays, 1958347                                      | Willie Mays, 1962  |  | . Hunter Pence, 2014  | 65   |
| 4. Barry Bonds, 2003341                                      | Will Clark, 1988   |  | . Bobby Bonds, 1973   |  |
| 5. Buster Posey, 2012336                                     | Hunter Pence, 2013   |  | . Chili Ďavis, 1982   | 64   |
| 6. Barry Bonds, 1993336                                      | Hunter Pence, 2014   |  | . Rich Aurilia, 2001  |  |
| 7. Jeff Kent, 2000334  | 7. Chuck Hiller, 1962  |  | . Tito Fuentes, 1971  |  |
| 8. Will Clark, 1989333                                       | J.T. Snow, 1999  |  | . Hunter Pence, 2013  |  |
| 9. Pablo Sandoval, 2009330                                   | 9. 7 tied at   |  | . Bobby Bonds, 1972   |  |
| 10. Barry Bonds, 2001328                                     |  |  | . Orlando Cepeda, 1962  |  |
| Runs   | Hits   | Do   | ubles   |  |
| 1. Bobby Bonds, 1970134                                      | 1. Willie Mays, 1958   |  | . Jeff Kent, 2001   | /.   |
| 2. Bobby Bonds, 1973131                                      | 2. Rich Aurilia, 2001  |  | . Jack Clark, 1978  |  |
| 3. Willie Mays, 1962   | 3. Bobby Bonds, 1970   |  | . Barry Bonds, 1998   |  |
| 4. Willie Mays, 1961   | 4. Will Clark, 1989  |  | Pablo Sandoval, 2009  |  |
| Barry Bonds, 1993129   | Jeff Kent, 2000  |  | . Willie Mays, 1959   |  |
| Barry Bonds, 2000129   | 6. Jeff Kent, 2002   |  | Andres Torres, 2010   |  |
| Barry Bonds, 2001129   | 7. Orlando Cepeda, 1959  |  | . Jeff Kent, 2002   |  |
| Barry Bonds, 2004  | Brett Butler, 1990   |  |   |  |
| 9. Willie Mays, 1959125                                      | 9. Orlando Cepeda, 1962  |  | Randy Winn, 2007  |  |
| 10. Barry Bonds, 1997123                                     | 10. Willie Mays, 1960  |  | Jeff Kent, 2000   |  |
| To. Barry Bolius, 1777123                                    | 10. Wittle Mays, 1700  | 170  | Jen Rent, 2000  | 4  |
| Triples  | Home Runs  | Ru   | ns Batted In  |  |
| 1. Angel Pagan, 201215                                       | 1. Barry Bonds, 2001   | 73 1   | . Orlando Cepeda, 1961  | 14   |
| 2. Steve Finley, 200612                                      | 2. Willie Mays, 1965   | 52 2   | . Willie Mays, 1962   | 14   |
| Willie Mays, 196012  | 3. Willie Mays, 1962   | 49 3   | . Barry Bonds, 2001   | 13   |
| / D   0 / 1001/  | Barry Bonds, 2000  | 49 4   | . Barry Bonds, 1996   | 12   |
| 4. Brandon Crawford, 2016 11                                 |  | / 7  | . Jeff Kent, 1998   | 12   |
| <b>4. Brandon Crawford, 2016 11</b> Larry Herndon, 19801     | 5. Willie Mays, 1964   | 4/ 5   | . 3011 110111, 1770   |  |
|  |  |  | . Willie McCovey, 1969  |  |
| Larry Herndon, 198011<br>Fred Lewis, 200811                  | 5. Willie Mays, 1964<br>Kevin Mitchell, 1989   | 47 6   | . Willie McCovey, 1969  | 12   |
| Larry Herndon, 198011 Fred Lewis, 200811 Willie Mays, 195811 | 5. Willie Mays, 1964<br>Kevin Mitchell, 1989<br>7. Orlando Cepeda, 1961  | 47 6<br>46   |   | 12<br>12   |
| Larry Herndon, 1980  | 5. Willie Mays, 1964   | 47 6<br>46 8   | . Willie McCovey, 1969<br>Willie McCovey, 1970<br>Kevin Mitchell, 1989  | 12<br>12<br>12   |
| Larry Herndon, 198011 Fred Lewis, 200811 Willie Mays, 195811 | 5. Willie Mays, 1964<br>Kevin Mitchell, 1989<br>7. Orlando Cepeda, 1961  | 47 6<br>46<br>46 8   | . Willie McCovey, 1969<br>Willie McCovey, 1970  | 12<br>12<br>12   |
| Larry Herndon, 1980  | 5. Willie Mays, 1964<br>Kevin Mitchell, 1989<br>7. Orlando Cepeda, 1961<br>8. Barry Bonds, 1993<br>Barry Bonds, 2002   | 47 646 84645 10  | . Willie McCovey, 1969<br>Willie McCovey, 1970<br>Kevin Mitchell, 1989<br>Jeff Kent, 2000   | 12<br>12<br>12   |
| Larry Herndon, 1980  | 5. Willie Mays, 1964 Kevin Mitchell, 1989  | 47 646 846 10 To   | . Willie McCovey, 1969 Willie McCovey, 1970 Kevin Mitchell, 1989 Jeff Kent, 2000 . 2 tied at  | 12<br>12<br>12<br>12   |
| Larry Herndon, 1980  | 5. Willie Mays, 1964   | 47 646 84645 1045 10   | . Willie McCovey, 1969 Willie McCovey, 1970 Kevin Mitchell, 1989 Jeff Kent, 2000 2 tied at tal Bases . Barry Bonds, 2001  | 12<br>12<br>12<br>12   |
| Larry Herndon, 1980  | 5. Willie Mays, 1964   | 47 646 845 1058 151 2  | . Willie McCovey, 1969 Willie McCovey, 1970 Kevin Mitchell, 1989 Jeff Kent, 2000 2 tied at  tal Bases . Barry Bonds, 2001 Willie Mays, 1962   | 121212121212   |
| Larry Herndon, 1980  | 5. Willie Mays, 1964 Kevin Mitchell, 1989  | 47 646464645 1058 151 248 3  | Willie McCovey, 1969 Willie McCovey, 1970 Kevin Mitchell, 1989 Jeff Kent, 2000 2 tied at  tal Bases Barry Bonds, 2001 Willie Mays, 1962 Barry Bonds, 1993   | 12121212121212   |
| Larry Herndon, 1980  | 5. Willie Mays, 1964 Kevin Mitchell, 1989  | 47 646 846 1045 1051 251 248 3 346 4   | . Willie McCovey, 1969 Willie McCovey, 1970 Kevin Mitchell, 1989 Jeff Kent, 2000 2 tied at  tal Bases . Barry Bonds, 2001 Willie Mays, 1962 Barry Bonds, 1993 Rich Aurilia, 2001  | 1212121241383636   |
| Larry Herndon, 1980  | 5. Willie Mays, 1964 Kevin Mitchell, 1989  | 47 646 845 1045 1058 151 248 348 346 4645 5  | Willie McCovey, 1969 Willie McCovey, 1970 Kevin Mitchell, 1989 Jeff Kent, 2000 2 tied at  tal Bases Barry Bonds, 2001 Willie Mays, 1962 Barry Bonds, 1993 Rich Aurilia, 2001 Willie Mays, 1965                                      | 12<br>12<br>12<br>12<br>41<br>38<br>36<br>36                   |
| Larry Herndon, 1980  | 5. Willie Mays, 1964 Kevin Mitchell, 1989. 7. Orlando Cepeda, 1961 8. Barry Bonds, 1993 Barry Bonds, 2002 10. 2 tied at  Stolen Bases 1. Bill North, 1979 2. Brett Butler, 1990 3. Bobby Bonds, 1970 4. Darren Lewis, 1993 5. Bobby Bonds, 1969 Bill North, 1980                     | 47 646 845 1045 1048 348 348 445 6   | Willie McCovey, 1969 Willie McCovey, 1970 Kevin Mitchell, 1989 Jeff Kent, 2000 2 tied at  tal Bases Barry Bonds, 2001 Willie Mays, 1962 Barry Bonds, 1993 Rich Aurilia, 2001 Willie Mays, 1965 Orlando Cepeda, 1961                 | 12<br>12<br>12<br>12<br>12<br>38<br>36<br>36<br>36             |
| Larry Herndon, 1980  | 5. Willie Mays, 1964 Kevin Mitchell, 1989 7. Orlando Cepeda, 1961 8. Barry Bonds, 1993 Barry Bonds, 2002 10. 2 tied at  Stolen Bases 1. Bill North, 1979 2. Brett Butler, 1990 3. Bobby Bonds, 1970 4. Darren Lewis, 1993 5. Bobby Bonds, 1969 Bill North, 1980 7. Bobby Bonds, 1972 | 47 646 845 1045 1045 145 145 145 145 145 145 146 445 346 445 546 445 546 445 544 7 | Willie McCovey, 1969 Willie McCovey, 1970 Kevin Mitchell, 1989 Jeff Kent, 2000 2 tied at  tal Bases Barry Bonds, 2001 Willie Mays, 1962 Barry Bonds, 1993 Rich Aurilia, 2001 Willie Mays, 1965 Orlando Cepeda, 1961 Jeff Kent, 2002 | 12<br>12<br>12<br>12<br>12<br>38<br>36<br>36<br>36<br>35       |
| Larry Herndon, 1980  | 5. Willie Mays, 1964 Kevin Mitchell, 1989  | 47 646 845 1045 1058 151 248 346 4 4 4 5 545 545 45 6 4 4 743 8                    | Willie McCovey, 1969 Willie McCovey, 1970 Kevin Mitchell, 1989 Jeff Kent, 2000 2 tied at  tal Bases Barry Bonds, 2001 Willie Mays, 1962 Rich Aurilia, 2001 Willie Mays, 1965 Orlando Cepeda, 1961 Jeff Kent, 2002 Willie Mays, 1964 | 12<br>12<br>12<br>12<br>12<br>38<br>36<br>36<br>36<br>35<br>35 |
| Larry Herndon, 1980  | 5. Willie Mays, 1964 Kevin Mitchell, 1989 7. Orlando Cepeda, 1961 8. Barry Bonds, 1993 Barry Bonds, 2002 10. 2 tied at  Stolen Bases 1. Bill North, 1979 2. Brett Butler, 1990 3. Bobby Bonds, 1970 4. Darren Lewis, 1993 5. Bobby Bonds, 1969 Bill North, 1980 7. Bobby Bonds, 1972 | 47 646 845 1045 1058 151 248 345 545 645 645 745 9                                 | Willie McCovey, 1969 Willie McCovey, 1970 Kevin Mitchell, 1989 Jeff Kent, 2000 2 tied at  tal Bases Barry Bonds, 2001 Willie Mays, 1962 Barry Bonds, 1993 Rich Aurilia, 2001 Willie Mays, 1965 Orlando Cepeda, 1961 Jeff Kent, 2002 | 12<br>12<br>12<br>12<br>12<br>38<br>36<br>36<br>35<br>35<br>35 |

408 SFGIANTS.COM

## San Francisco Giants Batting Single-Season Top Tens (1958-2021)

#### Pre-All Star Break Batting Average (1.54 PA / Avg. Team Game)

| 1. | Barry Bonds, 2004  | 365 |
|----|--------------------|-----|
| 2. | Willie Mays, 1958  | 358 |
| 3. | Rich Aurilia, 2001 | 356 |
| 4. | Jeff Kent, 2000    | 355 |
| 5. | Willie Mays, 1960  | 353 |

#### Post-All Star Break Batting Average (1.23 PA / Avg. Team Game)

| 1. Barry Bonds, 2002   | 404 |
|------------------------|-----|
| 2. Barry Bonds, 2003   | 388 |
| 3. J.T. Śnow, 2004     | 387 |
| 4. Buster Posey, 2012  | 385 |
| 5. Marvin Benard, 1998 | 366 |

#### Highest March/April Batting Average (min. 50 PA)

| ٧. |                      |     |
|----|----------------------|-----|
| 1  | . Bary Bonds, 2002   | 472 |
| 2  | 2. Willie Mays, 1960 | 458 |
| 3  | B. Barry Bonds, 1993 | 431 |
| 7  | . Willie Mays, 1958  | 397 |
| 5  | 5. Jesús Alou, 1965  | 394 |
|    | Ellis Burks, 2000    | 394 |

## Highest May Batting Average (min. 50 PA)

| ,  | 00 1 //,                 |   |
|----|--------------------------|---|
| 1. | Melky Cabrera, 201242    | 9 |
| 2. | Darrell Evans, 198342    | 3 |
| 3. | Marco Scutaro, 201342    | 0 |
| 4. | Brandon Crawford, 201841 | 2 |
| 5. | Matt Williams, 199540    | 5 |
|    | Willie Mays, 195840      | 5 |
|    |                          |   |

#### **Highest June Batting Average** (min. 50 PA)

| \IIIII. 00 I A/         |     |
|-------------------------|-----|
| 1. Jeff Kent, 2000      | 424 |
| 2. Jeff Kent, 2002      | 414 |
| 3. Willie McCovey, 1967 | 409 |
| 4. Bob Melvin, 1986     | 408 |
| 5. Robby Thompson, 1993 | 398 |
|                         |     |

## Highest July Batting Average (min. 50 PA)

| (11111 | II. 30 FA)                |
|--------|---------------------------|
| 1.     | Brandon Crawford, 2021455 |
| 2.     | Buster Posey, 2010417     |
| 3.     | Barry Bonds, 2003415      |
| 4.     | Buster Posey, 2015400     |
|        | Mike Ivie, 1979400        |
|        | Dick Dietz, 1968400       |

#### **Highest August Batting Average** (min. 50 PA)

| 1. | Terry Whitfield, 198040 | 66 |
|----|-------------------------|----|
| 2. | Barry Bonds, 200345     | 52 |
|    | J.T. Snow, 200445       | 52 |
| 4. | Barry Bonds, 200244     | 47 |
| 5. | Al Gallagher, 197142    | 27 |
|    |                         |    |

#### **Highest September/October Batting** Average (min. 50 PA)

| 1. Randy Winn, 2005     | 439 |
|-------------------------|-----|
| 2. Willie Mays, 1958    | 434 |
| 3. Barry Bonds, 2001    | 403 |
| 4. Marco Scutaro, 2012  | 402 |
| 5. Alex Dickerson, 2020 | 400 |
|                         |     |

# San Francisco Giants Pitching Single-Season Top Tens (1958-2021)

| (1736-2021)   |                                    |   |
|---|------------------------------------|---|
| Wins  | ERA (min. 162 innings)             | Games                                       |
| 1. Juan Marichal, 196226  | 1. Bobby Bolin, 19681.99           | 1. Julian Tavarez, 199789                   |
| 2. Juan Marichal, 196325  | 2. Bill Swift, 19922.08            | Jim Brower, 200489                          |
| Juan Marichal, 196625   | 3. Juan Marichal, 19692.10         | 3. Scott Eyre, 200586                       |
| 4. Jack Sanford, 196224   | 4. Juan Marichal, 19652.13         | 4. Scott Eyre, 200483                       |
| Ron Bryant, 197324  | 5. Juan Marichal, 19662.23         | 5. Mike Jackson, 199381                     |
| 6. Gaylord Perry, 197023  | 6. Atlee Hammaker, 19832.25        | 6. Felix Rodriguez, 200180                  |
| 7. Juan Marichal, 196522  | 7. Scott Garrelts, 19892.28        | Tim Worrell, 200280                         |
| Mike McCormick, 196722  | 8. Jason Schmidt, 20032.34         | Tyler Rogers, 2021 80                       |
| John Burkett, 199322  | 9. Juan Marichal, 19632.41         | 9. Robb Nen, 200179                         |
| 10. 5 tied at21   | 10. Juan Marichal, 19682.43        | 10. 4 tied at78                             |
| Games Started   | Complete Games                     | Shutouts                                    |
| 1. Jack Sanford, 196342   | 1. Juan Marichal, 196830           | 1. Juan Marichal, 196510                    |
| 2. Gaylord Perry, 197041  | 2. Juan Marichal, 196927           | 2. Juan Marichal, 19698                     |
| 3. Juan Marichal, 196340  | 3. Gaylord Perry, 196926           | 3. Jack Sanford, 19606                      |
| 4. Billy O'Dell, 196239   | 4. Juan Marichal, 196625           | Ray Sadecki, 19686                          |
| Gaylord Perry, 196939   | 5. Juan Marichal, 196524           | John Montefusco, 1976                       |
| Ron Bryant, 197339  | 6. Gaylord Perry, 197023           | Bob Knepper, 19786                          |
| 7. 5 tied at  | 7. Juan Marichal, 196422           | 7. 5 tied at5                               |
| 7. 5 ded de   | 8. Billy O'Dell, 196220            | 7. 5 aca ac                                 |
|   | 9. Gaylord Perrry, 196819          |   |
|   | 10. 5 tied at                      |   |
| Innings Pitched   | Innings Pitched by a RHP           | Innings Ditched by a LHD                    |
|   | 1. Gaylord Perry, 1970328.2        | Innings Pitched by a LHP                    |
| 1. Gaylord Perry, 1970328.2   | 2. Juan Marichal, 1968326.0        | 1. Johnny Antonelli, 1959282.0              |
| 2. Juan Marichal, 1968326.0   |                                    | 2. Billy O'Dell, 1962280.2                  |
| 3. Gaylord Perry, 1969325.1   | 3. Gaylord Perry, 1969325.1        | 3. Ron Bryant, 1973270.0                    |
| 4. Juan Marichal, 1963321.1   | 4. Juan Marichal, 1963321.1        | 4. Mike McCormick, 1967 262.1               |
| 5. Juan Marichal, 1966307.1   | 5. Juan Marichal, 1966307.1        | 5. Bob Knepper, 1978260.0                   |
| 6. Juan Marichal, 1969299.2   | 6. Juan Marichal, 1969299.2        | 6. Vida Blue, 1978258.0                     |
| 7. Juan Marichal, 1965295.1   | 7. Juan Marichal, 1965295.1        | 7. Ray Sadecki, 1968254.0                   |
| 8. Gaylord Perry, 1967293.0   | 8. Gaylord Perry, 1967293.0        | 8. Mike McCormick, 1960253.0                |
| 9. Gaylord Perry, 1968291.0   | 9. Gaylord Perry, 1968291.0        | <ol><li>Mike McCormick, 1961250.0</li></ol> |
| 10. Jack Sanford, 1963284.1   | 10. Jack Sanford, 1963284.1        | 10. Johnny Antonelli, 1958241.2             |
| Strikeouts  | Saves (since 1969)                 | Games Finished                              |
| 1. Tim Lincecum, 2008265  | 1. Rod Beck, 199348                | 1. Robb Nen, 200171                         |
| 2. Tim Lincecum, 2009261  | Brian Wilson, 201048               | Rod Beck, 199371                            |
| 3. Madison Bumgarner, 2016251   | 3. Robb Nen, 200145                | 3. Robb Nen, 199867                         |
| Jason Schmidt, 2004251  | 4. Robb Nen, 200243                | 4. Robb Nen, 200266                         |
| 5. Juan Marichal, 1963248   | 5. Robb Nen, 200041                | Rod Beck, 199766                            |
| 6. Juan Marichal, 1965240   | Brian Wilson, 200841               | Greg Minton, 198266                         |
| 7. Madison Bumgarner, 2015234   | 7. Robb Nen, 199840                | 7. Tim Worrell, 200364                      |
| 8. Gaylord Perry, 1969233   | 8. Santiago Casilla, 201538        | Robb Nen, 199964                            |
| 9. Tim Lincecum, 2010231  | Sergio Romo, 201338                | 9. Robb Nen, 200063                         |
| 10. Gaylord Perry, 1967230  | Brian Wilson, 200938               | 10. Brian Wilson, 200960                    |
| a supplied to the supplied to | Tim Worrell, 200338                | 10. Bildii Wilson, 2007                     |
| Winning Pct.  | Save Pct. (since 1969)             |   |
| (min. 15 decisions)   | (min. 20 saves/162 team games)     | Most Saves in a Month. (since 1969)         |
| 1. Juan Marichal, 1966806 (25-6)  | 1. Rod Beck, 1994100.0 (28-28)     | 1. Robb Nen, July 200014                    |
|   | 2. Rod Beck, 1993 92.3 (48-52)     | 2. Robb Nen, June 2001                      |
| 2. Shawn Estes, 1997 792 (19-5)   | 3. Brian Wilson, 2010 90.6 (48-53) | 3. Brian Wilson, Sept/Oct 2010 11           |
| 3. Johnny Cueto, 2016783 (18-5)   | 4. Will Smith, 2019 89.5 (34-38)   | Rod Beck, Mar/April 1997 11                 |
| Tim Lincecum, 2008783 (18-5)  | 5. Robb Nen, 2000 89.1 (41-46)     | Rod Beck, July 199411                       |
| 5. Jack Sanford, 1962774 (24-7)   |                                    |   |
| 6. Jason Schmidt, 2003773 (17-5)  | 6. Robb Nen, 1998 88.9 (40-45)     | 6. 9 tied10                                 |
| 7. Matt Cain, 2012  | 7. Sergio Romo, 2013 88.4 (38-43)  |   |
| 8. John Burkett, 1993759 (22-7)   | 8. Brian Wilson, 2011 87.8 (36-41) |   |
| 9. Juan Marichal, 1963758 (25-8)  | 9. Brian Wilson, 2008 87.2 (41-47) |   |
| 10. Joe Nathan, 2003750 (12-4)  | 10. Robb Nen, 200186.5 (45-52)     |   |
|   |                                    |   |

# Giants Franchise Batting Rookie Single Season Top Tens (1883-2021)

| Bat | ting Average (min. 502 PA) |     |
|-----|----------------------------|-----|
| 1.  | Mike Tiernan, 1887         | 339 |
| 2.  | Fred Snodgrass, 1910       | 321 |
| 3.  | Charlie Hickman, 1900      | 313 |
| 4.  | Orlando Cepeda, 1958       | 312 |
| 5.  | Jesse Burkett, 1890        | 309 |
| 6.  | Josh Devore, 1910          | 304 |
| 7.  | Ross Youngs, 1918          | 302 |
| 8.  | Gary Matthews, 1973        | 300 |
| 9.  | Matt Duffy, 2015           | 295 |
| 10. | Jim Ray Hart, 1964         | 286 |
|     |                            |     |

| _   |                      |      |
|-----|----------------------|------|
| Rur | ıs                   |      |
| 1.  | Bobby Thomson, 1947  | .105 |
| 2.  | Josh Devore, 1910    | 92   |
| 3.  | Marvin Benard, 1996  | 89   |
| 4.  | Orlando Cepeda, 1958 | 88   |
| 5.  | Chili Davis, 1982    | 86   |
| 6.  | Mike Tiernan, 1887   | 82   |
| 7.  | Art Devlin, 1904     | 81   |
|     | George Burns, 1913   | 81   |
| 9.  | Matt Duffy, 2015     | 77   |
|     | Babe Young, 1940     |      |
|     | <u>"</u>             |      |

| Trip | Triples                 |  |  |
|------|-------------------------|--|--|
| 1.   | Charlie Hickman, 190017 |  |  |
| 2.   | Jesse Burkett, 189013   |  |  |
| 3.   | Alex McKinnon, 188412   |  |  |
|      | Mike Tiernan, 188712    |  |  |
|      | Hack Wilson, 192412     |  |  |
|      | Fred Lindstrom, 192512  |  |  |
| 7.   | Sid Gordon, 194311      |  |  |
| 8.   | Harry Davis, 189610     |  |  |
|      | Josh Devore, 191010     |  |  |
|      | Gary Matthews, 197310   |  |  |

| Wa | lks                   |    |
|----|-----------------------|----|
|    | Fred Snodgrass, 1910  |    |
| 2. | Babe Young, 1940      | 6  |
| 3. | Art Devlin, 1904      | 62 |
| 4. | Marvin Benard, 1996   | 59 |
| 5. | George Burns, 1913    | 58 |
|    | Gary Matthews, 1973   | 58 |
| 7. | Willie Mays, 1951     | 5  |
|    | Steve Ontiveros, 1974 | 5  |
| 9. | Buddy Blattner, 1946  | 5  |
|    | Chris Speier, 1971    |    |

| Games                  |    |
|------------------------|----|
| 1. Chris Speier, 1971  | 15 |
| 2. Chili Davis, 1982   | 15 |
| 3. Walter Holke, 1917  | 15 |
| Jim Ray Hart, 1964     | 15 |
| 5. Johnny Vergez, 1931 | 15 |
| 6. George Burns, 1913  | 15 |
| Buddy Kerr, 1944       | 15 |
| 8. Matt Duffy, 2015    | 14 |
| Robby Thompson, 1986   | 14 |
| Babe Young, 1940       | 14 |
|                        |    |

| Hits | 5                       |
|------|-------------------------|
| 1.   | Orlando Cepeda, 1958188 |
| 2.   | George Burns, 1913173   |
| 3.   | Matt Duffy, 2015169     |
| 4.   | Chili Davis, 1982167    |
| 5.   | Jim Ray Hart, 1964162   |
|      | Gary Matthews, 1973162  |
| 7.   | Babe Young, 1940159     |
|      | Johnny Vergez, 1931157  |
| 9.   | Bobby Thomson, 1947154  |
| 10.  | Mike Tiernan, 1887149   |
|      | Josh Devore, 1910149    |
|      | Robby Thompson, 1986149 |
|      |                         |

| Home Runs                 |    |
|---------------------------|----|
| 1. Jim Ray Hart, 1964     | 31 |
| 2. Bobby Thomson, 1947    | 29 |
| Dave Kingman, 1972        | 29 |
| 4. Orlando Čepeda, 1958   | 25 |
| 5. Bill White, 1956       |    |
| 6. Mike Yastrzemski, 2019 | 21 |
| 7. Willie Mays, 1951      | 20 |
| Daryl Spencer, 1953       | 20 |
| 9. Chili Davis, 1982      | 19 |
| 10. Danny Gardella, 1945  | 18 |
| Tom Haller, 1962          | 18 |
|                           |    |
| Buster Posey, 2010        | 18 |

| 1. Artie Clarke, 1890   | 44 |
|-------------------------|----|
| 2. Josh Devore, 1910    |    |
| 3. George Burns, 1913   | 40 |
| 4. Art Devlin, 1904     | 33 |
| Fred Snodgrass, 1910    | 33 |
| 6. Bill O'Hara, 1909    | 31 |
| Dan Gladden, 1984       | 31 |
| 8. Mike Tiernan, 1887   | 28 |
| Yale Murphy, 1894       | 28 |
| 10. Marvin Benard, 1996 | 25 |

#### At-Bats

| 1. Chili Davis, 1982               | 641 |
|------------------------------------|-----|
| 2. George Burns, 1913              | 605 |
| 3. Orlando Cepeda, 1958            | 603 |
| 4. Chris Speier, 1971              | 601 |
| <ol><li>Matt Duffy, 2015</li></ol> | 573 |
| 6. Jim Ray Hart, 1964              | 566 |
| 7. Johnny Vergez, 1931             | 565 |
| 8. Babe Young, 1940                | 556 |
| 9. Robby Thompson, 1986            | 549 |
| 10. Buddy Kerr, 1944               | 548 |
|                                    |     |

#### Doubles

| Doubles                 |    |
|-------------------------|----|
| 1. Orlando Cepeda, 1958 | 38 |
| 2. George Burns, 1913   | 37 |
| 3. Buddy Kerr, 1944     | 31 |
| 4. Matt Duffy, 2015     | 28 |
| 5. Babe Young, 1940     | 27 |
| Chili Davis, 1982       | 27 |
| Will Clark, 1986        | 27 |
| Robby Thompson, 1986    | 27 |
| 9. Bobby Thomson, 1947  | 26 |
| Davey Williams, 1952    | 26 |
| Garry Maddox, 1972      | 26 |
|                         |    |

#### Runs Batted In

| 1.  | Babe Young, 1940      | 101 |
|-----|-----------------------|-----|
| 2.  | Orlando Cepeda, 1958  | 96  |
| 3.  | Charlie Hickman, 1900 | 91  |
| 4.  | Bobby Thomson, 1947   | 85  |
| 5.  | Dave Kingman, 1972    | 83  |
| 6.  | Johnny Vergez, 1931   | 81  |
|     | Jim Ray Hart, 1964    | 81  |
| 8.  | Matt Duffy, 2015      | 77  |
| 9.  | Chili Davis, 1982     | 76  |
| 10. | Alex McKinnon, 1884   | 73  |
|     |                       |     |

#### Total Bases

| 1. Orlando Cepeda, 1958  | 309 |
|--------------------------|-----|
| 2. Jim Ray Hart, 1964    | 282 |
| 3. Bobby Thomson, 1947   | 277 |
| 4. Chili Davis, 1982     | 263 |
| 5. Matt Duffy, 2015      | 245 |
| Babe Young, 1940         | 245 |
| 7. Gary Matthews, 1973   | 240 |
| 8. Bill White, 1956      | 233 |
| 9. Charlie Hickman, 1900 | 228 |
| 10. George Burns, 1913   | 224 |
| Johnny Vergez, 1931      | 224 |
|                          |     |

# Giants Franchise Pitching Rookie Single Season Top Tens (1883-2021)

| Wins   | ERA (min. 162 innings)  | Games   |
|--|---|---|
| 1. Bill Voiselle, 1944       21         Larry Jansen, 1947       21         3. Christy Mathewson, 1901       20         Cliff Melton, 1937       20         5. Jeff Tesreau, 1912       17         6. Bill Carrick, 1899       16         7. Slick Castleman, 1935       15         Hoyt Withelm, 1952       15         John Montefusco, 1975       15         10. John Burkett, 1990       14 | 1. Jeff Tesreau, 1912   | 1. Elias Sosa, 1973   |
| Games Started  | Complete Games  | Shutouts  |
| 1. Bill Carrick, 1899  | 1. Bill Carrick, 1899       40         2. Christy Mathewson, 1901       36         3. Ed Bagley, 1884       30         4. Bill Voiselle, 1944       25         5. Larry Jansen, 1947       20         6. Jeff Tesreau, 1912       19         7. John Sharrott, 1890       17         8. Louis Drucke, 1910       15         Tip O'Neill, 1883       15         10. 2 tied at       14 | Christy Mathewson, 1901     John Montefusco, 1975     Bill Carrick, 1899     Jeff Tesreau, 1912     Sal Maglie, 1945     Ruben Gomez, 1953     11 tied at |
| Innings Pitched  | Saves (since 1969)  |   |
| 1. Bill Carrick, 1899       361.2         2. Christy Mathewson, 1901       336.0         3. Bill Voiselle, 1944       312.2         4. Ed Bagley, 1884       266.0         5. Cliff Melton, 1937       248.0         Larry Jansen, 1947       248.0         7. John Montefusco, 1975       243.2         8. Jeff Tesreau, 1912       243.0   | 1. Elias Sosa, 1973       18         2. Gary Lavelle, 1975       8         3. At Holland, 1980       7         4. Randy Moffitt, 1972       4         5. Camilo Doval, 2021       3         Elias Sosa, 1972       3         Frank Williams, 1984       3         8. Jim Barr, 1972       2   |   |

| 1.  | Christy Mathewson, 1901221 |
|-----|----------------------------|
| 2.  | John Montefusco, 1975215   |
| 3.  | Matt Cain, 2006179         |
| 4.  | John D'Acquisto, 1974167   |
|     | Bill Voiselle, 1944161     |
| 6.  | Louis Drucke, 1910151      |
| 7.  | Tim Lincecum, 2007150      |
| 8.  | Cliff Melton, 1937142      |
| 9.  | Chris Heston, 2015141      |
| 10. | Peter Falcone, 1975131     |
|     |                            |

9. Louis Drucke, 1910......215.1

10. John D'Acquisto, 1974 .......215.0

#### Winning Pct. (min. 15 decisions)

| 1. | Hoyt Wilhelm, 1952833 (15-3)    |
|----|---------------------------------|
| 2. | Hooks Wiltse, 1904813 (13-3)    |
| 3. | Larry Jansen, 1947808 (21-5)    |
| 4. | Al Demaree, 1913765 (13-4)      |
| 5. | Slick Castleman, 1935714 (15-6) |
| 6. | Jeff Tesreau, 1912708 (17-7)    |
| 7. | Cliff Melton, 1937690 (20-9)    |
| 8. | John Burkett, 1990667 (14-7)    |
| 9. | Bob Carpenter, 1941647 (11-6)   |
|    | Red Causey, 1918647 (11-6)      |

9. 23 tied at.....1

#### (1958-2021)Batting Average (min. 502 PA) Games Chris Speier, 1971 ......157 1. Orlando Cepeda, 1958.....312 1. 2. Gary Matthews, 1973 ......300 2. Chili Davis, 1982......154 3. Matt Duffy, 2015......295 3. Jim Ray Hart, 1964 ......153 4. Jim Ray Hart, 1964 ......286 4. Matt Duffy, 2015......149 5. Robby Thompson, 1986......271 Robby Thompson, 1986......149 6. Garry Maddox, 1972 ......266 6. Orlando Cepeda, 1958......148 7. Tito Fuentes, 1966......261 Gary Matthews, 1973 ......148

| At-Bats                 |     |
|-------------------------|-----|
| 1. Chili Davis, 1982    | 641 |
| 2. Orlando Cepeda, 1958 | 603 |
| 3. Chris Speier, 1971   | 601 |
| 4. Matt Duffy, 2015     | 573 |
| 5. Jim Ray Hart, 1964   | 566 |
| 6. Robby Thompson, 1986 | 549 |
| 7. Tito Fuentes, 1966   | 541 |
| 8. Gary Matthews, 1973  | 540 |
| 9. Marvin Benard, 1996  | 488 |
| 10. Jose Uribe, 1985    | 476 |
|                         |     |

| Runs |                      |    |  |
|------|----------------------|----|--|
| 1.   | Marvin Benard, 1996  | 89 |  |
| 2.   | Orlando Cepeda, 1958 | 88 |  |
| 3.   | Chili Davis, 1982    | 86 |  |
| 4.   | Matt Duffy, 2015     | 77 |  |
| 5.   | Gary Matthews, 1973  | 74 |  |
|      | Chris Speier, 1971   | 74 |  |
| 7.   | Robby Thompson, 1986 | 73 |  |
| 8.   | Dan Gladden, 1984    | 71 |  |
|      | Jim Ray Hart, 1964   | 71 |  |
| 10.  | Jim Davenport, 1958  | 70 |  |
| Tele | alos.                |    |  |

8. Chili Davis, 1982......261

9. Dave Rader, 1972 ......259

10. Jim Davenport, 1958 ......256

| lits | 5                       |
|------|-------------------------|
| 1.   | Orlando Cepeda, 1958188 |
| 2.   | Matt Duffy, 2015169     |
| 3.   | Chili Davis, 1982167    |
| 4.   | Jim Ray Hart, 1964162   |
|      | Gary Matthews, 1983162  |
| 6.   | Robby Thompson, 1986149 |
| 7.   | Tito Fuentes, 1966141   |
|      | Chris Speier, 1971141   |
| 9.   | Buster Posey, 2010124   |
| 0.   | Garry Maddox, 1972122   |
|      |                         |

8. Jose Uribe, 1985.....147

10. Marvin Benard, 1996 ......135

Jack Clark, 1977 ......136

Dave Kingman, 1972......135

San Francisco Giants Batting Rookie Single Season Top Tens

| 5 11                     |    |
|--------------------------|----|
| Doubles                  |    |
| 1. Orlando Cepeda, 1958  | 38 |
| 2. Matt Duffy, 2015      | 28 |
| 3. Will Clark, 1986      | 27 |
| Chili Davis, 1982        | 27 |
| Robby Thompson, 1986     | 27 |
| 6. Garry Maddox, 1972    | 26 |
| 7. Willie Kirkland, 1958 | 25 |
| 8. Buster Posey, 2010    | 23 |
| 9. 3 tied                | 22 |
|                          |    |

| Trip | oles                   |
|------|------------------------|
| 1.   | Gary Matthews, 197310  |
| 2.   | Garry Maddox, 19727    |
|      | Eugenio Velez, 20087   |
| 4.   | Chili Davis, 19826     |
|      | Matt Duffy, 20156      |
|      | Jim Ray Hart, 19646    |
|      | Willie Kirkland, 19586 |
|      | Chris Speier, 19716    |
| 9.   | Bobby Bonds, 19685     |
|      | Willie McCovey, 19595  |
|      |                        |

| Home Runs                 |    |  |
|---------------------------|----|--|
| 1. Jim Ray Hart, 1964     | 31 |  |
| 2. Dave Kingman, 1972     | 29 |  |
| 3. Orlando Cepeda, 1958   | 25 |  |
| 4. Mike Yastrzemski, 2019 | 21 |  |
| 5. Chili Davis, 1982      | 19 |  |
| 6. Tom Haller, 1962       | 18 |  |
| Buster Posey, 2010        | 18 |  |
| 8. Chris Brown, 1985      | 16 |  |
| 9. Willie Kirkland, 1958  | 14 |  |
| Bob Schmidt, 1958         | 14 |  |
|                           |    |  |

| Runs Batted In            |    |
|---------------------------|----|
| 1. Orlando Cepeda, 1958   | 96 |
| 2. Dave Kingman, 1972     | 83 |
| 3. Jim Ray Hart, 1964     | 81 |
| 4. Matt Duffy, 2015       | 77 |
| 5. Chili Davis, 1982      | 76 |
| 6. Buster Posey, 2010     | 67 |
| 7. Chris Brown, 1985      | 61 |
| 8. Garry Maddox, 1972     | 58 |
| Gary Matthews, 1973       | 58 |
| 10. Willie Kirkland, 1958 | 56 |
|                           |    |

| Walks                     |    |
|---------------------------|----|
| 1. Marvin Benard, 1996    | 59 |
| 2. Gary Matthews, 1973    | 58 |
| 3. Steve Ontiveros, 1974  | 57 |
| 4. Chris Speier, 1971     | 56 |
| 5. Tom Haller, 1962       | 51 |
| Dave Kingman, 1972        | 51 |
| 7. Jack Clark, 1977       | 49 |
| 8. Jim Ray Hart, 1964     | 47 |
| 9. Chili Davis, 1982      | 45 |
| 10. Willie Kirkland, 1958 | 43 |
|                           |    |

| Stolen Bases            |    |
|-------------------------|----|
| 1. Dan Gladden, 1984    | 31 |
| 2. Marvin Benard, 1996  | 25 |
| 3. Chili Davis, 1982    | 24 |
| 4. Rajai Davis, 2007    | 17 |
| Gary Matthews, 1973     | 17 |
| 6. Bobby Bonds, 1968    | 16 |
| Dave Kingman, 1972      | 16 |
| 8. Orlando Cepeda, 1958 | 15 |
| Eugenio Velez, 2008     | 15 |
| 10. Jason Ellison, 2005 | 14 |
|                         |    |

| 1. Orlando Cepeda, 1958<br>2. Jim Ray Hart, 1964<br>3. Chili Davis, 1982<br>4. Matt Duffy, 2015 | 282 |
|---|-----|
| 3. Chili Davis, 1982  |     |
|   | 263 |
| / Matt Duffy 2015   |     |
| 4. Mall Dully, 2013   | 245 |
| 5. Gary Matthews, 1973  | 240 |
| 6. Dave Kingman, 1972   | 218 |
| 7. Buster Posey, 2010   | 205 |
| 8. Robby Thompson, 1986   | 203 |
| 9. Garry Maddox, 1972   | 198 |
| 10. Tito Fuentes, 1966  | 195 |

# San Francisco Pitching Rookie Single Season Top Tens (1958-2021)

| Wins  | ERA (min. 162 innings)   | Games  |
|---|--------------------------|--|
| 1. John Montefusco, 1975. 15<br>2. John Burkett, 1990. 14<br>3. Matt Cain, 2006. 13<br>Ryan Jensen, 2002. 13<br>Bill Laskey, 1982. 13<br>6. John D'Acquisto, 1974. 12<br>Pete Falcone, 1975. 12   | 1. Jim Barr, 1972        | 1. Elias Sosa, 1973                          |
| Chris Heston, 2015  | 8. Matt Cain, 2006       | 7 Josh Osich, 201659                         |
| Games Started   | Complete Games           | Shutouts                                     |
| 1. John D'Acquisto, 1974       36         2. John Montefusco, 1975       34         3. Jeff Robinson, 1984       33         4. John Burkett, 1990       32         Pete Falcone, 1975       32         6 Matt Cain, 2006       31         Chris Heston, 2015       31         Bill Laskey, 1982       31         9. Ryan Jensen, 2002       30         10. Andrew Suarez, 2018       29 | 1. John Montefusco, 1975 | 8 2. Jim Barr, 1972                          |
| Innings Pitched   | Saves (since 1969)       |  |
| 1. John Montefusco, 1975. 243.2 2. John D'Acquisto, 1974. 215.0 3. John Burkett, 1990. 204.0 4. Matt Cain, 2006. 190.2 5. Pete Falcone, 1975. 190.0 6. Bill Laskey, 1982. 189.1 7. Jim Barr, 1972. 179.0 8. Chris Heston, 2015. 177.2 9. Osvaldo Fernandez, 1996. 171.2 Ryan Jensen, 2002. 171.2 Jeff Robinson, 1984. 171.2   | 1. Elias Sosa, 1973      | 8<br>7<br>4<br><b>3</b><br>3<br>3<br>3       |
|   | (min. 15 decisions)      |  |
| 1. John Montefusco, 1975     215       2. Matt Cain, 2006     179       3. John D'Acquisto, 1974     167       4. Tim Lincecum, 2007     150       5. Chris Heston, 2015     141       6. Pete Falcone, 1975     131       7. Andrew Suarez, 2018     130       8. John Burkett, 1990     118       9. Tyler Beede, 2019     113       10. Osvaldo Fernandez, 1996     106              | 1. John Burkett, 1990    | 9)<br>8)<br>9)<br>1)<br>1)<br>2)<br>2)<br>9) |

### **MOST GAMES BY POSITION**

| Catcher           |
|-------------------|
| Buster Posey      |
| Wes Westrum902    |
| Gus Mancuso 840   |
| Harry Danning 801 |
| Chief Meyers 769  |
| First Page        |

| 1,775 |
|-------|
| 1,559 |
| 1,137 |
| 1,129 |
| 1,124 |
|       |

Career Fielding Leaders (1883-2021)

| Second Base          |
|----------------------|
| Larry Doyle 1,591    |
| Robby Thompson 1,279 |
| Jeff Kent 854        |
| Tito Fuentes 842     |
| Ray Durham 683       |
|                      |

| Third Base          |
|---------------------|
| Jim Davenport       |
| Art Devlin 1,097    |
| Matt Williams 1,011 |
| Pablo Sandoval894   |
| Fred Lindstrom 776  |

#### **Shortstop**

| Brandon Crawford | 1,409 |
|------------------|-------|
| Travis Jackson   |       |
| Art Fletcher     | 1,240 |
| Jose Uribe       | 969   |
| Rich Aurilia     | 960   |
| Outfield         |       |

| Outriela     |       |
|--------------|-------|
| Willie Mays  | 2,749 |
| Mel Ott      | 2,313 |
| Barry Bonds  | 1,888 |
| Mike Tiernan | 1,474 |
| George Burns | 1,356 |

#### **LEADERS BY POSITION**

| Putou | ts             |         |
|-------|----------------|---------|
| Pos.  | Player         | Putouts |
| 1B    | Bill Terry     | 15,972  |
| 2B    | Larry Doyle    | 3,316   |
| 3B    | Art Devlin     | 1,275   |
| SS    | Travis Jackson | 2,877   |
| OF    | Willie Mays    | 6,883   |
| С     | Buster Posey   | 8,359   |
| Р     | Juan Marichal  | 287     |

# **Errors**

| Pos. | Player             | Errors |
|------|--------------------|--------|
| 1B   | Roger Connor       | 245    |
| 2B   | Larry Doyle        | 409    |
| 3B   | Art Devlin         | 247    |
| SS   | Art Fletcher       | 457    |
| OF   | George Van Haltrei | n 195  |
| С    | Buck Ewing         | 239    |
| Р    | Amos Rusie         | 114    |

| Double | le riays   |               |
|--------|------------|---------------|
| Pos.   | Player     | Double Plays  |
| 1B     | Bill Terry | 1,334         |
| 2B     | Robby Th   | ompson873     |
| 3B     | Matt Willi | ams198        |
| SS     | Travis Jac | kson 826      |
| OF     | Mel Ott    | 60            |
| С      |            | ers84         |
| Р      | Freddie F  | itzsimmons 67 |

#### Assists

| Player           | Assists  |
|------------------|--|
| Bill Terry       | 1,108  |
| Larry Doyle      | 4.272  |
| Art Devlin       | 2,297  |
| Travis Jackson . | 4,635  |
| Mel Ott          | 257  |
| Chief Meyers     |  |
| Christy Mathew   | son. 1,500   |
|                  | Bill Terry<br>Larry Doyle<br>Art Devlin<br>Travis Jackson .<br>Mel Ott |

#### **Total Chances**

| Pos. | Player     | <b>Total Chances</b> |
|------|------------|----------------------|
| 1B   | Bill Terry | 17,218               |
| 2B   | Larry Do   | yle7,997             |
| 3B   | Art Devlii | n3,819               |
| SS   | Travis Ja  | ckson 7,893          |
| OF   | Willie Ma  | ys 7,210             |
| С    | Buster Po  | sey 8,943            |
| Р    | Christy M  | lathewson. 1,832     |

### Highest Fielding Percentage (min. 650 games)

| Pos. | Player           | Pct. | Games |  |
|------|------------------|------|-------|--|
| 1B   | J.T. Snow        | .996 | 1,137 |  |
| 2B   | Robby Thompson   | .983 | 1,279 |  |
| 3B   | Jim Davenport    | .964 | 1,130 |  |
| SS   | Brandon Crawford | .975 | 1,409 |  |
| OF   | Hunter Pence     | .987 | 714   |  |
| С    | Buster Posey     | .995 | 1,093 |  |

## Single-Season Fielding Records (1883-2021)

|     | nes Played<br>. Player, Year Games              |
|-----|---|
| 1B  | Orlando Cepeda, 1962 160<br>J.T. Snow, 1999 160 |
| 2B  | Chuck Hiller, 1962 161                          |
| 3B  | Darrell Evans, 1979 159                         |
|     | Matt Williams, 1990 159                         |
|     | Pedro Feliz, 2006 159                           |
| SS  | Jose Pagan, 1962 164                            |
| OF  | Hunter Pence, 2013, 2014 162                    |
| С   | Dave Rader, 1973 148                            |
| Ρ   | Julian Tavarez, 1997 89                         |
|     | Jim Brower, 2004 89                             |
| Dut | oute  |

| Erro<br>Pos | ors<br>. Player, Year | Errors |
|-------------|-----------------------|--------|
| 1B          | Alex McKinnon, 1884   | 53     |
| 2B          | Monte Ward, 1893      | 73     |
| 3B          | Charlie Hickman, 1900 |        |
| SS          | Shorty Fuller, 1892   | 92     |
| OF          | George Gore, 1889     | 41     |
| C           | Duke Farrell, 1894    |        |

Ed Crane, 1892 ..... 22

| PER | HEST FIELDING<br>CENTAGE (min. 108 games) |
|-----|---|
| Pos | . Player, YearPct.                        |
| 1B  | J.T. Snow, 1998999                        |
| 2B  | Tito Fuentes, 1973993                     |
| 3B  | Heinie Groh, 1924983                      |
| SS  | Omar Vizquel, 2006993                     |
| OF  | Gregor Blanco, 2013 1.000                 |
|     | Darren Lewis, 1993 1.000                  |
|     | Randy Winn, 2009 1.000                    |
| С   | Mike Matheny, 2005999                     |

## **Putouts** Pos. Player, Year 1B George Kelly, 1920

|                                 | l Chances<br>. Player, Year   | Total Chances   |
|---------------------------------|---|---|
| 1B<br>2B<br>3B<br>SS<br>OF<br>C | Burgess Whiteh<br>Art Devlin, 190<br>Dave Bancroft<br>Bobby Thomps<br>Buster Posey, 2 | 1920 1,873<br>nead, 1936 1,026<br>18 564<br>, 1922 1,046<br>son, 1949 507<br>2016 1,071 |
| Р                               | Amos Rusie, 18  | 892 180   |

| PER | CENTAGE (min. 108 games)  |
|-----|---------------------------|
| Pos | . Player, YearPct.        |
| 1B  | J.T. Snow, 1998999        |
| 2B  | Tito Fuentes, 1973993     |
| 3B  | Heinie Groh, 1924983      |
| SS  | Omar Vizquel, 2006993     |
| OF  | Gregor Blanco, 2013 1.000 |
|     | Darren Lewis, 1993 1.000  |
|     | Randy Winn, 2009 1.000    |
| С   | Mike Matheny, 2005999     |
|     |                           |
|     |                           |

| 10  | 0001 gc 110tty, 1720 1,737  |
|-----|-----------------------------|
| 2B  | Burgess Whitehead, 1936 442 |
| 3B  | Art Devlin, 1908 191        |
| SS  | Dave Bancroft, 1922 405     |
| OF  | Bobby Thompson, 1949 488    |
| С   | Buster Posey, 2016 1,003    |
| Р   | Juan Marichal, 1968 33      |
|     |                             |
| Ass | ists                        |
|     |                             |

|    | ble Plays<br>Player, Year Double Plays |
|----|--|
| 1B | Whitey Lockman, 1952 155               |
| 2B | Eddie Stanky, 1950 128                 |
| 3B | Hank Thompson, 1950 43                 |
| SS | Alvin Dark, 1952 116                   |
| OF | Mel Ott, 192912                        |
| С  | Wes Westrum, 195021                    |
| Ρ  | Art Nehf, 1920 11                      |
|    | Kirk Rueter, 200111                    |

| FRANCHISE SINGLE-SEASON FIELDING MARKS |
|--|
| Highest Fielding Pct(.988), 2016       |
| Lowest Fielding Pct (.889), 1883       |
| Most Putouts(4,431), 1998              |
| Most Assists(2,240), 1920              |
| Fewest Errors(72), 2016                |
| Most Errors(565), 1892                 |
| Most Total Chances(6,682), 1920        |
| Most Double Plays (181), 1950          |

| Assi | ists |
|------|------|
| Doc  | Dian |

416

| Pos | . Player, Year        | Assists |
|-----|-----------------------|---------|
| 1B  | Bill Terry, 1932      | 137     |
| 2B  | Rogers Hornsby, 1927  | · 582   |
| 3B  | Darrell Evans, 1979   | 369     |
| SS  | Dave Bancroft, 1922   | 579     |
| OF  | George Van Haltren, 1 | 897 31  |
|     | George Van Haltren, 1 | 899 31  |
|     | Fred Snodgrass, 1911  | 31      |
| С   | Chief Meyers, 1910    | 154     |
| Р   | Christy Mathewson, 1  | 908.141 |

#### **MOST GAMES BY POSITION**

Catcher

| J.T. Snow                        |  |
|----------------------------------|--|
| First Base Willie McCovey        |  |
| Bob Brenly 692<br>Dave Rader 560 |  |
| Kirt Manwaring 704               |  |
| Tom Haller                       |  |
| Buster Posey                     |  |

Orlando Cepeda...... 872

| Second Base      |
|------------------|
| Robby Thompson   |
| Jeff Kent854     |
| Tito Fuentes 842 |
| Ray Durham 683   |
| Joe Panik 616    |
| Third Base       |
| Jim Davenport    |

Darrell Evans ...... 697

Jim Ray Hart...... 683

San Francisco Giants Career Fielding Leaders (1958-2021)

| Shortstop        |       |
|------------------|-------|
| Brandon Crawford | 1,409 |
| Jose Uribe       | 969   |
| Rich Aurilia     | 960   |
| Johnnie LeMaster | 954   |
| Chris Speier     | 910   |
| Outfield         |       |
| Willie Mays      | 1,989 |
| Barry Bonds      | 1,888 |
| Bobby Bonds      | 1,005 |
| Jack Ćlark       | 995   |
| A                |       |

#### **LEADERS BY POSITION**

| Put | Putouts          |         |  |  |  |
|-----|------------------|---------|--|--|--|
| Pos | . Player         | Putouts |  |  |  |
| 1B  | Willie McCovey   | 14,956  |  |  |  |
| 2B  | Robby Thompson.  | 2,611   |  |  |  |
| 3B  | Jim Davenport    | 863     |  |  |  |
| SS  | Brandon Crawford | 11,879  |  |  |  |
| OF  | Willie Mays      | 4,729   |  |  |  |
| С   | Buster Posey     | 8,359   |  |  |  |
| Р   | Juan Marichal    | 287     |  |  |  |
|     |                  |         |  |  |  |

| Erro<br>Pos | ors<br>. Player  | Errors |
|-------------|------------------|--------|
| 1B          | Willie McCovey   | 203    |
| 2B          |                  |        |
| 3B          | Jim Ray Hart     | 134    |
| SS          | Johnnie LeMaster | 175    |
| 0F          | Willie Mays      | 94     |
| С           | Bob Brenly       | 62     |
| Ρ           | Juan Marichal    | 47     |

| Pos. | Player              | Double Plays |
|------|---------------------|--------------|
| 1B   | Willie McCove       | ey1,213      |
| 2B   |                     | son 873      |
| 3B   | Matt Williams       | s 198        |
| SS   | <b>Brandon Crav</b> | wford 805    |
| OF   | Willie Mays         | 27           |
| С    | Kirt Manwarii       | ng 62        |
| Ρ    |                     | 47           |

Chili Davis ...... 824

#### **Assists**

| Pos. | Player                   | Assists |
|------|--------------------------|---------|
| 1B   | Willie McCovey           | 1,058   |
| 2B   | Robby Thompson           | 3,704   |
| 3B   | Matt Williams            | 1,979   |
| SS   | <b>Brandon Crawford.</b> | 3,855   |
| OF   | Willie Mays              | 108     |
| С    | Buster Posey             | 540     |
| Р    | Juan Marichal            | 567     |

### Total Chances

| Pos. | Player            | Total Chances |
|------|-------------------|---------------|
| 1B   | Willie McCo       | vey 16,217    |
| 2B   | Robby Thon        | npson 6,425   |
| 3B   | Matt Willian      | ns 2,904      |
| SS   | <b>Brandon Cr</b> | awford5,879   |
| OF   | Willie Mays       | 4,931         |
| С    | Buster Pose       | y 8,943       |
| Р    | Juan Marich       | nal901        |

#### Highest Fielding Percentage (min. 650 games

| Highest Fielding Percentage (min. 650 games) |                  |      |       |
|--|------------------|------|-------|
| Pos.   | Player           | Pct. | Games |
| 1B   | J.T. Snow        | .996 | 1,137 |
| 2B   | Robby Thompson   | .983 | 1,279 |
| 3B   | Jim Davenport    | .964 | 1,130 |
| SS   | Brandon Crawford | .975 | 1,409 |
| OF   | Hunter Pence     | .987 | 714   |
| С  | Buster Posey     | .995 | 1,093 |

# San Francisco Giants Single-Season Fielding Records (1958-2021)

#### Games Played Pos. Player.

| Pos. | Player, Year          | Games    |
|------|-----------------------|----------|
| 1B   | Orlando Cepeda, 196   | 2 160    |
|      | J.T. Snow, 1999       | 160      |
| 2B   | Chuck Hiller, 1962    | 161      |
| 3B   | Darrell Evans, 1979   | 159      |
|      | Matt Williams, 1990   | 159      |
|      | Pedro Feliz, 2006     | 159      |
| SS   | Jose Pagan, 1962      | 164      |
| OF   | Hunter Pence, 2013, 2 | 2014 162 |
| С    | Dave Rader, 1973      | 148      |
| Ρ    | Julian Tavarez, 1997. | 89       |
|      | lim Brower 2004       | 89       |

#### **Assists**

| Pos | . Player, Year       | Assists |
|-----|----------------------|---------|
| 1B  | Willie McCovey, 19   | 770 134 |
| 2B  | Tito Fuentes, 1973   | 478     |
| 3B  | Darrell Evans, 197   | 9 369   |
| SS  | Hal Lanier, 1969     | 530     |
| OF  | Jose Cruz, Jr., 2003 | 3 18    |
| С   | Bob Brenly, 1987     | 83      |
| Ρ   | Gaylord Perry, 196   | 9 67    |
|     | Gaylord Perry, 197   | '0 67   |

#### **Double Plays**

| Pos. | Player, Year Double Plays |
|------|---------------------------|
| 1B   | J.T. Snow, 2000 135       |
| 2B   | Jeff Kent, 2002 113       |
| 3B   | Matt Williams, 199334     |
| SS   | Rich Aurilia, 2000 110    |
| OF   | Bobby Bonds, 1970 7       |
|      | Jack Clark, 1979 7        |
|      | Jose Cruz, Jr., 2003 7    |
| С    | Bobby Estalella, 2000 14  |
| Р    | Kirk Rueter, 200111       |

#### **Putouts**

| Pos. | . Player, Year      | Putouts |
|------|---------------------|---------|
| 1B   | Will Clark, 1988    | 1,492   |
| 2B   | Tito Fuentes, 1973  | 386     |
| 3B   | Darrell Evans, 1978 | 147     |
| SS   | Jose Pagan, 1962    | 286     |
| OF   | Willie Mays, 1958   | 429     |
|      | Willie Mays, 1962   | 429     |
| С    | Buster Posey, 2016. | 1,003   |
| Р    | Juan Marichal, 1968 | 3333    |

#### **Errors**

| Pos. | Player, Year          | Errors |
|------|-----------------------|--------|
| 1B   | Willie McCovey, 1966. | 22     |
| 2B   | Chuck Hiller, 1962    | 29     |
|      | Tito Fuentes, 1972    | 29     |
| 3B   | Joel Youngblood, 1984 | 4 36   |
| SS   | Chris Speier, 1971    | 33     |
|      | Chris Speier, 1973    | 33     |
| OF   | Willie McCovey, 1963. | 14     |
| С    | Dick Dietz, 1970      | 14     |
|      | Dick Dietz, 1971      | 14     |
| Р    | Juan Marichal, 1971   | 7      |

#### HIGHEST FIELDING

PERCENTAGE (min. 108 games)

| Pos | . Player, Year      | Pct.    |
|-----|---------------------|---------|
| 1B  | J.T. Snow, 1998     | 999     |
| 2B  | Tito Fuentes, 1973  | 993     |
| 3B  | Jim Davenport, 1959 | 978     |
| SS  | Omar Vizquel, 2006  | 993     |
| OF  | Darren Lewis, 1993  |         |
|     | Randy Winn, 2009    | . 1.000 |
|     | Gregor Blanco, 2013 |         |
| С   | Mike Matheny, 2005  | 999     |
|     |                     |         |

#### **Putouts**

| Pos. | Player, Year        | Putouts |
|------|---------------------|---------|
| 1B   | Will Clark, 1988    | 1,492   |
| 2B   | Tito Fuentes, 1973  | 386     |
| 3B   | Darrell Evans, 1978 | 3 147   |
| SS   | Jose Pagan, 1962.   | 286     |
| OF   | Willie Mays, 1958.  | 429     |
|      | Willie Mays, 1962.  | 429     |
| С    | Buster Posey, 2016  |         |
| Р    | Juan Marichal, 196  | 8 33    |

#### **Total Chances**

| Pos. | Player, Year       | <b>Total Chance</b> |
|------|--------------------|---------------------|
| 1B   | Will Clark, 1988   | 1,608               |
| 2B   | Tito Fuentes, 1973 | 3870                |
| 3B   | Darrell Evans, 197 | 9 528               |
| SS   | Hal Lanier, 1969   | 807                 |
| OF   | Willie Mays, 1958  | 455                 |
| С    | Bengie Molina, 20  | 08 1,063            |
| Р    | Juan Marichal, 19  | 68 103              |

## SAN FRANCISCO GIANTS SIN-

| GLE-SEASON FIELDING MARKS           |  |
|-------------------------------------|--|
| Highest Fielding Pct (.988), 2016   |  |
| Lowest Fielding Pct (.971), 1976    |  |
| Most Putouts(4,431), 1998           |  |
| Most Assists(1,940), 1976           |  |
| Fewest Errors(72), 2016             |  |
| Most Errors(186), 1976              |  |
| Most Total Chances (6,518), 1969    |  |
| Most Double Plays (173), 1992, 2000 |  |

### **Outfield Assists**

| Pla | yer, Year OF Assists     |  |
|-----|--------------------------|--|
| 1.  | Jose Cruz Jr, 2003 18    |  |
| 2.  | Jack Clark, 1983 17      |  |
|     | Jeffrey Leonard, 1983 17 |  |
|     | Willie Mays, 1958 17     |  |
| 5.  | Chili Davis, 198216      |  |
|     | Jack Clark, 1978 16      |  |
|     | Willie Kirkland, 1960 16 |  |
| 8.  | Ken Henderson, 1970 15   |  |
| 9.  | Jeffrey Leonard, 1984 14 |  |
|     | Jack Clark, 1981 14      |  |
|     | Ken Henderson, 1972 14   |  |
|     | Bobby Bonds, 197014      |  |

### **Last Giants Rookie Opening Day Starter By Position**

| Position    | Player          | Year | Position     | Player        | Year |
|-------------|-----------------|------|--------------|---------------|------|
| Pitcher     | Bill Voiselle   | 1944 | Shortstop    | Royce Clayton | 1992 |
| Catcher     | Tyler Heineman  | 2020 | Left Field   | Connor Joe    | 2019 |
| First Base  | Travis Ishikawa | 2009 | Center Field | Johnny Rucker | 1940 |
| Second Base | Robby Thompson  | 1986 | Right Field  | Joe McCarthy  | 2020 |
| Third Base  | Chris Brown     | 1985 | 3            | ,             |      |

San Francisco Rookie Miscellaneous Info (1958-2021)

#### **Giants Rookies Used Each Season**

| Year         | # of Rookies Used | MLB Debuts | Year | # of Rookies Used | MLB Debuts            |
|--------------|-------------------|------------|------|-------------------|-----------------------|
| 2021         | 11                | 4          | 1988 | 13                | 7                     |
| 2020         | 14                | 6          | 1987 | 10                | 5                     |
| 2019         | 23                | 12         | 1986 | 14                | 9                     |
| 2018         | 14                | 9          | 1985 | 9                 | 4                     |
| 2017         | 15                | 10         | 1984 | 14                | 4<br>7                |
| 2016         | 10                | 5          | 1983 | 11                | 3                     |
| 2015         | 14                | 8          | 1982 | 15                | 3<br>8                |
| 2014         | 14                | 10         | 1981 | 7                 | 4                     |
| 2013         | 13                | 9          | 1980 | 11                | 9                     |
| 2012         | 12                | 4          | 1979 | 9                 | /                     |
| 2011         | 10                | 6          | 1978 | ,<br>8            | 3                     |
| 2010         | 7                 | 1          | 1977 | 10                | 2                     |
| 2009         | 15                | 8          | 1976 | 10                | 4<br>3<br>2<br>2      |
| 2007         | 24                | 16         | 1975 | 15                | 11                    |
| 2007         | 17                | 6          | 1974 | 11                |                       |
| 2007         | 16                | 9          | 1973 | 10                | 5<br>6<br>9<br>8<br>3 |
| 2005         | 17                | 8          | 1972 | 15                | 5                     |
| 2003         | 12                | 5          | 1971 | 16                | 0                     |
| 2004         | 13                | 9          | 1970 | 11                | ν ο                   |
| 2003         | 9                 | 2          | 1969 | 9                 | 3                     |
| 2002         | 11                | 5          | 1968 | 5                 | 1                     |
| 2001         | 11                | 8          | 1967 | 11                | 5                     |
| 1999         | 9                 | 4          | 1966 | 12                | 4                     |
| 1998         | 9                 | 4          | 1965 | 13                | 6                     |
|              | 9                 |            | 1964 | 11                | 0                     |
| 1997<br>1996 |                   | 4          |      |                   | 5<br>7                |
|              | 18                | 13         | 1963 | 11                | ,                     |
| 1995         | 13                | 8          | 1962 | 9                 | 6                     |
| 1994         | 9                 | Ļ          | 1961 | 10                | 8                     |
| 1993         | 14                | 5          | 1960 | 10                | 8<br>6<br>5           |
| 1992         | 14                | 9          | 1959 | 7                 | 5                     |
| 1991         | 15                | 6          | 1958 | 14                | 11                    |
| 1990         | 14                | 8<br>5     |      |                   |                       |
| 1989         | 13                | 5          |      |                   |                       |

### Last time at least two Giants pitchers made ML debut in the same month

Month & Year Pitchers

Camilo Doval, Gregory Santos Caleb Baragar, Dany Jiménez Tyler Rogers, Sam Selman & Logan Webb April 2021 July 2020 August 2019

#### Most hits by a Giants rookie before the All-Star break

| Hits | Player (Year)         | Hits | Player (Year)                           |
|------|-----------------------|------|---|
| 98   | Chili Davis (1982)    | 91   | Chris Speier (1971)                     |
|      | Gary Matthews (1973)  | 82   | Robby Thompson (1986)                   |
| 93   | Orlando Cepeda (1958) |      | , |

## Yearly Team Batting Totals 1900-2021

| YEAR         | R                 | OR                | АВ           | Н            | 2B                | 3B       | HR                | ВВ         | S0                | AVG          | OBP          | SLG                 | SB         | E          | DP         | FA           |
|--------------|-------------------|-------------------|--------------|--------------|-------------------|----------|-------------------|------------|-------------------|--------------|--------------|---------------------|------------|------------|------------|--------------|
| 1900         | 713               | 823               | 4724         | 1317         | 177               | 61       | 23                | 369        | 343               | .279         | .335         | .357                | 236        | 439        | 124        | .928         |
| 1901         | 544               | 755               | 4839         | 1225         | 167               | 46       | 19                | 303        | 575               | .253         | .301         | .318                | 133        | 348        | 81         | .941         |
| 1902         | 401               | 590               | 4571         | 1088         | 147               | 34       | 8                 | 252        | 530               | .238         | .283         | .290                | 187        | 330        | 104        | .943         |
| 1903         | 729               | 567               | 4741         | 1290         | 181               | 49       | 20                | 379        | (NA)              | .272         | .326         | .344                | 264        | 287        | 87         | .951         |
| 1904         | 744               | 476               | 5150         | 1347         | 202               | 65       | 31                | 434        | (NA)              | .262         | .319         | .344                | 283        | 294        | 93         | .956         |
| 1905         | 778               | 505               | 5094         | 1392         | 191               | 88       | 39                | 517        | (NA)              | .273         | .340         | .368                | 291        | 258        | 93         | .960         |
| 1906         | 625               | 510               | 4768         | 1217         | 162               | 53       | 15                | 563        | (NA)              | .255         | .334         | .321                | 288        | 233        | 84         | .963         |
| 1907         | 574               | 510               | 4874         | 1222         | 160               | 48       | 23                | 516        | (NA)              | .251         | .322         | .317                | 205        | 232        | 75         | .963         |
| 1908         | 652               | 456               | 5006         | 1339         | 182               | 43       | 20                | 494        | (NA)              | .267         | .333         | .333                | 181        | 250        | 79         | .962         |
| 1909         | 623               | 546               | 5218         | 1327         | 173               | 68       | 26                | 530        | (NA)              | .254         | .329         | .328                | 234        | 307        | 99         | .954         |
| 1910         | 715               | 567               | 5061         | 1391         | 204               | 83       | 31                | 562        | 489               | .275         | .354         | .366                | 282        | 291        | 117        | .955         |
| 1911         | 756               | 542               | 5006         | 1399         | 225               | 103      | 41                | 530        | 506               | .279         | .358         | .390                | 347        | 256        | 86         | .959         |
| 1912<br>1913 | <b>823</b>        | 571               | 5067         | 1451         | 231<br>226        | 89<br>71 | <b>47</b>         | 514        | 497<br><b>501</b> | .286         | .360         | .395                | 319<br>296 | 280<br>254 | 123        | .956         |
| 1913         | 684<br><b>672</b> | <b>515</b><br>576 | 5218<br>5146 | 1427<br>1363 | 220<br><b>222</b> | 71<br>59 | 30<br>30          | 444<br>447 | 501<br>479        | .273<br>.265 | .338<br>.330 | .361<br>.348        | 239        | 254        | 107<br>119 | .961<br>.961 |
| 1915         | 582               | 628               | 5218         | 1312         | 195               | 68       | 24                | 315        | 547               | .251         | .300         | .329                | 155        | 256        | 117        | .960         |
| 1916         | <b>597</b>        | 504               | 5152         | 1305         | 188               | 74       | 42                | 356        | 558               | .253         | .307         | .343                | 206        | 217        | 108        | .966         |
| 1917         | 635               | 457               | 5211         | 1360         | 170               | 71       | 39                | 373        | 533               | .261         | .317         | .343                | 162        | 208        | 122        | .968         |
| 1918         | 480               | 415               | 4164         | 1081         | 150               | 53       | 13                | 271        | 365               | .260         | .310         | .330                | 130        | 152        | 78         | .971         |
| 1919         | 605               | 470               | 4664         | 1254         | 204               | 64       | 40                | 328        | 407               | .269         | .322         | .366                | 157        | 216        | 96         | .964         |
| 1920         | 682               | 543               | 5309         | 1427         | 210               | 76       | 46                | 432        | 545               | .269         | .327         | .363                | 131        | 210        | 137        | .969         |
| 1921         | 840               | 637               | 5278         | 1575         | 237               | 93       | 75                | 469        | 390               | .298         | .359         | .421                | 137        | 187        | 155        | .971         |
| 1922         | 852               | 658               | 5454         | 1661         | 253               | 90       | 80                | 448        | 421               | .305         | .363         | .428                | 116        | 194        | 145        | .970         |
| 1923         | 854               | 679               | 5452         | 1610         | 248               | 76       | 85                | 487        | 406               | .295         | .356         | .415                | 106        | 176        | 141        | .972         |
| 1924         | 857               | 641               | 5445         | 1634         | 269               | 81       | 95                | 467        | 479               | .300         | .358         | .432                | 82         | 186        | 160        | .971         |
| 1925         | 736               | 702               | 5327         | 1507         | 239               | 61       | 114               | 411        | 494               | .283         | .337         | .415                | 79         | 199        | 129        | .968         |
| 1926         | 663               | 668               | 5167         | 1435         | 214               | 58       | 73                | 339        | 420               | .278         | .325         | .384                | 94         | 186        | 150        | .970         |
| 1927         | 817               | 720               | 5372         | 1594         | 252               | 62       | 109               | 461        | 462               | .297         | .356         | .427                | 73         | 195        | 160        | .969         |
| 1928         | 807               | 653               | 5459         | 1600         | 276               | 59       | 118               | 444        | 376               | .293         | .349         | .430                | 62         | 178        | 175        | .972         |
| 1929         | 897               | 709               | 5388         | 1594         | 251               | 47       | 136               | 482        | 405               | .296         | .358         | .436                | 85         | 158        | 163        | .975         |
| 1930         | 959               | 814               | 5553         | 1769         | 264               | 83       | 143               | 422        | 382               | .319         | .369         | .473                | 59         | 164        | 144        | .974         |
| 1931         | 768               | 599               | 5372         | 1554         | 251               | 64       | 101               | 383        | 395               | .289         | .340         | .416                | 83         | 159        | 126        | .974         |
| 1932         | 755               | 706               | 5530         | 1527         | 263               | 54       | 116               | 348        | 391               | .276         | .322         | .406                | 31         | 191        | 143        | .969         |
| 1933         | 636               | 515               | 5461         | 1437         | 204               | 41       | 82                | 377        | 477               | .263         | .312         | .361                | 31         | 178        | 156        | .973         |
| 1934         | 760               | 583               | 5396         | 1485         | 240               | 41       | 126               | 406        | 526               | .275         | .329         | .405                | 19         | 179        | 141        | .972         |
| 1935         | 770               | 675               | 5623         | 1608         | 248               | 56       | 123               | 392        | 479               | .286         | .336         | .416                | 32         | 174        | 129        | .972         |
| 1936         | 742               | 621               | 5449         | 1529         | 237               | 48       | 97                | 431        | 452               | .281         | .337         | .395                | 31         | 168        | 164        | .974         |
| 1937         | 732               | 602               | 5329         | 1484         | 251               | 41       | 111               | 412        | 492               | .278         | .334         | .403                | 45         | 159        | 143        | .974         |
| 1938         | 705               | 637               | 5255         | 1424         | 210               | 36       | 125               | 465        | 528               | .271         | .334         | .396                | 31         | 168        | 147        | .973         |
| 1939         | 703               | 685               | 5129         | 1395         | 211               | 38       | 116               | 498        | 499               | .272         | .340         | .396                | 26         | 153        | 151        | .975         |
| 1940         | 663               | 659               | 5324         | 1423         | 201               | 46       | 91                | 453        | 478               | .267         | .329         | .374                | 45         | 139        | 132        | .977         |
| 1941         | 667               | 706               | 5395         | 1401         | 248               | 35       | 95                | 504        | 518               | .260         | .326         | .371                | 36         | 160        | 144        | .974         |
| 1942         | 675               | 600               | 5210         | 1323         | 162               | 35       | 109               | 558        | 511               | .254         | .330         | .361                | 39         | 138        | 128        | .977         |
| 1943         | 558               | 713               | 5290         | 1309         | 153               | 33       | 81                | 480        | 470               | .247         | .313         | .335                | 35         | 166        | 140        | .973         |
| 1944         | 682               | 773               | 5306         | 1398         | 191               | 47       | 93                | 512        | 480               | .263         | .331         | .370                | 38         | 179        | 128        | .971         |
| 1945         | 668               | 700               | 5350         | 1439         | 175               | 35       | 114               | 501        | 457               | .269         | .336         | .379                | 38         | 166        | 112        | .973         |
| 1946         | 612               | 685               | 5191         | 1326         | 176               | 37       | 121               | 532        | 546               | .255         | .328         | .374                | 46         | 159        | 121        | .973         |
| 1947         | 830               | 761               |              | 1446         | 220               | 48       | 221               | 494        | 568               | .271         | .335         | .454                | 29<br>= 1  | 155        | 136        | .974         |
| 1948<br>1949 | <b>780</b><br>736 | 704<br>693        | 5277<br>5308 | 1352<br>1383 | 210<br>203        | 49<br>52 | <b>164</b><br>147 | 599<br>613 | 648<br>523        | .256<br>.261 | .334<br>.340 | <b>.408</b><br>.401 | 51<br>43   | 156<br>161 | 134<br>134 | .974<br>.973 |
|              |                   |                   |              |              |                   |          |                   |            |                   |              |              |                     |            |            |            |              |
| 1950         | 735               | 643               | 5238         | 1352         | 204               | 50       | 133               | 627        | 629               | .258         | .342         | .392                | 42         | 137        | 181        | .977         |
| 1951         | 781               | 641               | 5360         | 1396         | 201               | 53<br>E4 | 179               | 671        | 624               | .260         | .347         | .418                | 55<br>20   | 171        | 175        | .972         |
| 1952<br>1953 | 722               | 639               | 5229         | 1337         | 186<br>195        | 56<br>45 | 151               | 536        | 672               | .256         | .329         | .399                | 30         | 158        | 175<br>151 | .974         |
| 1953         | 768<br>732        | 747<br><b>550</b> | 5362<br>5245 | 1452<br>1386 | 195               | 45<br>42 | 176<br><b>186</b> | 499<br>522 | 608<br><b>561</b> | .271<br>.264 | .336<br>.335 | .422<br>.424        | 31<br>30   | 151<br>154 | 151<br>172 | .975<br>.975 |
| 1955         | 702               | 673               | 5288         | 1377         | 174               | 34       | 169               | 522<br>497 | 581               | .260         | .328         | .424                | 38         | 142        | 165        | .975<br>.976 |
| 1956         | 540               | 650               | 5190         | 1268         | 173               | 45       | 145               | 402        | 659               | .244         | .320         | .382                | 6 <b>7</b> | 144        | 143        | .976         |
| 1957         | 643               | 701               | 5346         | 1349         | 172               | 54       | 157               | 447        | 669               | .252         | .313         | .393                | 64         | 161        | 180        | .974         |
| 1958         | <b>727</b>        | 698               | 5318         | 1347         | 250               | 42       | 170               | 531        | 817               | .263         | .334         | .422                | 64         | 152        | 156        | .975         |
| 1959         | 705               | 613               | 5281         | 1377         | 239               | 35       | 167               | 473        | 875               | .261         | .324         | .414                | 81         | 152        | 118        | .974         |
|              | , 00              | 0.10              | 0201         | .0,,         | 20,               | - 55     |                   | .,,        | 0,0               | .201         | .524         |                     |            | . 52       | . 10       | , -          |

| YEAR         | R          | OR         | AB           | н            | 2B         | 3B              | HR               | ВВ         | SO           | AVG                  | ОВР                  | SLG                 | SB         | Е          | DP                | FA                  |
|--------------|------------|------------|--------------|--------------|------------|-----------------|------------------|------------|--------------|----------------------|----------------------|---------------------|------------|------------|-------------------|---------------------|
| 1960         | 671        | 631        | 5324         | 1357         | 220        | 62              | 130              | 467        | 846          | .255                 | .319                 | .393                | 86         | 166        | 117               | .972                |
| 1961         | 773        | 655        | 5233         | 1379         | 219        | 32              | 183              | 506        | 764          | .264                 | .332                 | .423                | 79         | 133        | 126               | .977                |
| 1962         | 878        | 690        | 5588         | 1552         | 235        | 32              | 204              | 523        | 822          | .278                 | .334                 | .441                | 73         | 142        | 153               | .977                |
| 1963         | 725        | 641        | 5579         | 1442         | 206        | 35              | 197              | 441        | 889          | .258                 | .318                 | .414                | 55         | 156        | 113               | .975                |
| 1964         | 656        | 587        | 5535         | 1360         | 185        | 38              | 165              | 505        | 900          | .246                 | .313                 | .382                | 64         | 159        | 136               | .975                |
| 1965         | 682        | 593        | 5495         | 1384         | 169        | 43              | 159              | 476        | 844          | .252                 | .315                 | .385                | 47         | 148        | 124               | .976                |
| 1966         | 675        | 626        | 5539         | 1373         | 195        | 31              | 181              | 414        | 860          | .248                 | .304                 | .392                | 29         | 168        | 131               | .974                |
| 1967         | 652        | 551        | 5524         | 1354         | 201        | 39              | 140              | 520        | 978          | .245                 | .315                 | .372                | 22         | 134        | 149               | .979                |
| 1968         | 599        | 529        | 5441         | 1301         | 162        | 33              | 108              | 508        | 904          | .239                 | .310                 | .341                | 50         | 162        | 125               | .975                |
| 1969         | 713        | 636        | 5474         | 1325         | 187        | 28              | 136              | 711        | 1054         | .242                 | .336                 | .361                | 71         | 169        | 155               | .974                |
| 1970         | 831        | 826        | 5578         | 1460         | 257        | 35              | 165              | 729        | 1005         | .262                 | .353                 | .409                | 83         | 170        | 153               | .973                |
| 1971         | 705        | 644        | 5461         | 1348         | 224        | 36              | 140              | 654        | 1042         | .247                 | .331                 | .378                | 101        | 179        | 153               | .972                |
| 1972<br>1973 | 662        | 649        | 5245         | 1281         | 211        | 36<br><b>52</b> | 150              | 480        | 964          | .244                 | .311                 | .384                | 123<br>112 | 156        | 121               | .974                |
| 1974         | 739<br>634 | 702<br>723 | 5537<br>5482 | 1452<br>1380 | 212<br>228 | 38              | 161<br>93        | 590<br>548 | 913<br>869   | .262<br>.252         | .337<br>.323         | .407<br>.358        | 107        | 163<br>175 | 138<br>153        | .974<br>.972        |
| 1975         | 659        | 671        | 5447         | 1412         | 235        | 45              | 84               | 604        | 775          | .252                 | .336                 | .365                | 99         | 146        | 164               | .976                |
| 1976         | 595        | 686        | 5452         | 1340         | 211        | 37              | 85               | 518        | 778          | .246                 | .314                 | .345                | 88         | 186        | 153               | .971                |
| 1977         | 673        | 711        | 5497         | 1392         | 227        | 41              | 134              | 568        | 842          | .253                 | .326                 | .383                | 90         | 179        | 136               | .972                |
| 1978         | 613        | 594        | 5364         | 1331         | 240        | 41              | 117              | 554        | 814          | .248                 | .320                 | .374                | 87         | 146        | 118               | .977                |
| 1979         | 672        | 751        | 5395         | 1328         | 192        | 36              | 125              | 580        | 925          | .246                 | .322                 | .365                | 140        | 163        | 138               | .974                |
| 1980         | 573        | 634        | 5368         | 1310         | 199        | 44              | 80               | 509        | 840          | .244                 | .311                 | .342                | 100        | 159        | 124               | .975                |
| 1981         | 427        | 414        | 3766         | 941          | 161        | 26              | 63               | 386        | 543          | .250                 | .322                 | .357                | 89         | 102        | 102               | .977                |
| 1982         | 673        | 687        | 5499         | 1393         | 213        | 30              | 133              | 607        | 915          | .253                 | .329                 | .376                | 130        | 173        | 125               | .973                |
| 1983         | 687        | 697        | 5369         | 1324         | 206        | 30              | 142              | 619        | 990          | .247                 | .328                 | .375                | 140        | 171        | 109               | .973                |
| 1984         | 682        | 807        | 5650         | 1499         | 229        | 26              | 112              | 528        | 980          | .265                 | .330                 | .375                | 126        | 173        | 134               | .973                |
| 1985         | 556        | 674        | 5420         | 1263         | 217        | 31              | 115              | 488        | 962          | .233                 | .301                 | .348                | 99         | 148        | 134               | .976                |
| 1986         | 698        | 618        | 5501         | 1394         | 269        | 29              | 114              | 536        | 1087         | .253                 | .324                 | .375                | 148        | 143        | 149               | .977                |
| 1987         | 783        | 669        | 5608         | 1458         | 274        | 32              | 205              | 511        | 1094         | .260                 | .326                 | .430                | 126        | 129        | 183               | .980                |
| 1988         | 670        | 626        | 5450         | 1353         | 227        | 44              | 113              | 550        | 1023         | .248                 | .321                 | .368                | 121        | 129        | 145               | .980                |
| 1989         | 699        | 600        | 5469         | 1365         | 241        | 52              | 141              | 508        | 1071         | .250                 | .318                 | .390                | 87         | 114        | 135               | .982                |
| 1990         | 719        | 710        | 5573         | 1459         | 221        | 35              | 152              | 488        | 973          | .262                 | .325                 | .396                | 109        | 107        | 148               | .983                |
| 1991         | 649        | 697        | 5463         | 1345         | 215        | 48              | 141              | 471        | 973          | .246                 | .309                 | .381                | 95         | 109        | 151               | .982                |
| 1992         | 574        | 647        | 5456         | 1330         | 220        | 36              | 105              | 435        | 1067         | .244                 | .302                 | .355                | 112        | 113        | 174               | .982                |
| 1993<br>1994 | 808        | 636        | 5557         | 1534         | 269<br>159 | 33              | 168              | 516        | 930<br>719   | .276                 | .340                 | .427<br>.402        | 120        | 101        | 169               | .984<br>.985        |
| 1995         | 504<br>652 | 500<br>776 | 3869<br>4971 | 963<br>1256  | 229        | 32<br>33        | 123<br>152       | 364<br>472 | 1060         | .249<br>.253         | .318<br>.323         | .404                | 114<br>138 | 68<br>108  | <b>113</b><br>142 | .980                |
| 1996         | 752        | 862        | 5533         | 1400         | 245        | 21              | 153              | 615        | 1189         | .253                 | .331                 | .388                | 113        | 136        | 165               | .978                |
| 1997         | 784        | 793        | 5485         | 1415         | 266        | 37              | 172              | 642        | 1120         | .258                 | .337                 | .414                | 121        | 125        | 157               | .980                |
| 1998         | 845        | 739        | 5628         | 1540         | 292        | 26              | 161              | 678        | 1040         | .274                 | .353                 | .421                | 102        | 101        | 157               | .984                |
| 1999         | 872        | 831        | 5563         | 1507         | 307        | 18              | 188              | 696        | 1028         | .271                 | .356                 | .434                | 109        | 105        | 155               | .983                |
| 2000         | 925        | 747        | 5519         | 1535         | 304        | 44              | 226              | 709        | 1032         | .278                 | .362                 | .472                | 79         | 93         | 173               | .985                |
| 2001         | 799        | 748        | 5612         | 1493         | 304        | 40              | 235              | 625        | 1090         | .266                 | .342                 | .460                | 57         | 118        | 170               | .981                |
| 2002         | 783        | 616        | 5497         | 1465         | 300        | 35              | 198              | 616        | 961          | .267                 | .344                 | .442                | 74         | 90         | 166               | .985                |
| 2003         | 755        | 638        | 5456         | 1440         | 281        | 29              | 180              | 593        | 980          | .264                 | .338                 | .425                | 53         | 80         | 163               | .987                |
| 2004         | 850        | 770        | 5546         | 1500         | 314        | 33              | 183              | 705        | 874          | .270                 | .357                 | .438                | 43         | 101        | 153               | .984                |
| 2005         | 649        | 745        | 5462         | 1427         | 299        | 26              | 128              | 431        | 901          | .261                 | .319                 | .396                | 71         | 90         | 146               | .985                |
| 2006         | 746        | 790        | 5472         | 1418         | 297        | 52              | 163              | 494        | 891          | .259                 | .324                 | .422                | 58         | 91         | 132               | .985                |
| 2007         | 683        | 720        | 5538         | 1407         | 267        | 37              | 131              | 532        | 907          | .254                 | .322                 | .387                | 119        | 88         | 148               | .986                |
| 2008         | 640        | 759        | 5543         | 1452         | 311        | 37              | 94               | 452        | 1044         | .262                 | .321                 | .382                | 108        | 96         | 129               | .983                |
| 2009         | 657        | 611        | 5493         | 1411         | 275        | 43              | 122              | 392        | 1158         | .257                 | .309                 | .389                | 78         | 88         | 138               | .985                |
| 2010         | 697        | 583        | 5488         | 1411         | 284        | 30              | 162              | 487        | 1099         | .257                 | .321                 | .408                | 55         | 73         | 110               | .988                |
| 2011         | 570        | 578        | 5486         | 1327         | 282        | 24              | 121              | 448        | 1122         | .242                 | .303                 | .368                | 85         | 104        | 127               | .983                |
| 2012         | 718        | 649        | 5558         | 1495         | 287        | 57              | 103              | 483        | 1097         | .269                 | .327                 | .397                | 118        | 115        | 134               | .981                |
| 2013         | 629        | 691        | 5552         | 1446         | 280        | 35              | 107              | 469        | 1078         | .260                 | .320                 | .381                | 67<br>E 4  | 107        | 128               | .982                |
| 2014<br>2015 | 665<br>606 | 614        | 5523         | 1407         | 257        | 42              | 132              | 427<br>457 | 1245         | .255                 | .311                 | .388                | 56         | 100        | 155<br>142        | .984                |
| 2015         | 696<br>715 | 627<br>631 | 5565<br>5565 | 1486<br>1437 | 288<br>280 | 39<br>54        | 136<br>130       | 457<br>572 | 1159<br>1107 | . <b>267</b><br>.258 | . <b>326</b><br>.329 | .406<br>.398        | 93<br>79   | 78<br>72   | 136               | .987<br><b>.988</b> |
| 2017         | 639        | 776        | 5551         | 1382         | 290        | 28              | 128              | 467        | 1204         | .249                 | .309                 | .380                | 76         | 87         | 127               | .985                |
| 2017         | 603        | 699        | 5541         | 1324         | 255        | 30              | 133              | 448        | 1467         | .239                 | .300                 | .368                | 77         | 97         | 113               | .984                |
| 2019         | 678        | 773        | 5579         | 1332         | 300        | 26              | 167              | 475        | 1435         | .239                 | .302                 | .392                | 47         | 90         | 143               | .985                |
|              |            |            |              |              |            |                 |                  |            |              |                      |                      |                     |            |            |                   |                     |
| 2020<br>2021 | 299<br>804 | 297<br>594 | 2019<br>5462 | 532<br>1360  | 107<br>271 | 14<br>25        | 81<br><b>241</b> | 195<br>602 | 499<br>1461  | .263<br>.249         | .335<br>.329         | .451<br><b>.440</b> | 19<br>66   | 42<br>80   | 43<br>122         | .980<br>.986        |
| 2U21         | 004        | J74        | J40Z         |              |            |                 |                  |            |              | .249<br>trikeou      |                      |                     | υü         | UU         | 122               | . 700               |

## Yearly Team Pitching Totals 1900-2021

| 1900  | YEAR | G   | W-L    | PCT  | CG  | SHO | sv | IP     | Н    | HR  | ВВ  | S0  | ERA  |
|---|------|-----|--------|------|-----|-----|----|--------|------|-----|-----|-----|------|
| 1901  | 1900 | 141 | 60-78  | .435 | 114 | 4   | 0  | 1207.1 | 1423 | 26  | 442 | 277 | 3.96 |
| 1902  |      |     |        |      |     |     |    |        |      |     |     |     |      |
| 1903  |      |     |        |      |     |     |    |        |      |     |     |     |      |
| 1906  |      |     |        |      |     |     |    |        |      |     |     |     |      |
| 1905  |      |     |        |      |     |     |    |        |      |     |     |     |      |
| 1906  |      |     |        |      |     |     |    |        |      |     |     |     |      |
| 1907   155  | 1906 |     | 96-56  |      |     |     |    |        |      | 13  | 394 | 639 |      |
| 1909  | 1907 |     | 82-71  |      |     |     |    |        |      |     |     |     |      |
| 1910  | 1908 | 157 | 98-56  | .636 | 95  | 25  | 18 | 1411.0 | 1214 | 26  | 288 | 656 | 2.14 |
| 1911  | 1909 | 158 | 92-61  | .601 | 105 | 17  | 15 | 1440.2 | 1248 | 29  | 397 | 695 | 2.27 |
| 1912  | 1910 | 155 | 91-63  | .591 | 96  | 9   | 10 | 1391.2 | 1290 | 30  | 397 | 717 | 2.68 |
| 1913  | 1911 | 154 | 99-54  | .647 | 95  | 19  | 13 | 1368.0 | 1267 | 33  | 369 | 771 | 2.69 |
| 1914  | 1912 | 154 | 103-48 | .682 | 93  | 8   | 15 | 1369.2 | 1352 | 36  | 338 | 652 | 2.58 |
| 1916  | 1913 | 156 | 101-51 | .664 | 82  | 12  | 11 | 1422.0 | 1276 | 38  | 315 | 651 | 2.42 |
| 1916  | 1914 | 156 | 84-70  | .545 | 88  | 20  | 9  | 1390.2 | 1298 | 47  | 367 | 563 | 2.94 |
| 1917  | 1915 | 155 | 69-83  | .454 | 78  | 15  | 9  | 1385.0 | 1350 | 40  | 325 | 637 | 3.11 |
| 1918  | 1916 | 155 | 86-66  | .566 | 88  | 22  | 12 | 1397.1 | 1267 | 41  | 310 | 638 | 2.60 |
| 1919  |      |     |        | .636 |     |     | 14 |        |      |     |     |     |      |
| 1920  |      |     |        |      |     |     |    |        |      |     |     |     |      |
| 1921  | 1919 | 140 | 87-53  | .621 | 72  | 11  |    | 1256.0 | 1153 | 34  | 305 | 340 | 2.70 |
| 1922  | 1920 | 155 |        | .558 | 86  |     | 9  | 1408.2 | 1379 | 44  | 297 | 380 | 2.80 |
| 1923  | 1921 | 153 | 94-59  | .614 | 71  |     | 18 | 1372.1 | 1497 | 79  | 295 | 357 | 3.55 |
| 1924  |      | 156 | 93-61  | .604 | 76  | 7   | 15 |        | 1454 | 71  | 393 | 388 | 3.45 |
| 1925         152         86-66         .566         80         6         8         1354.0         1532         73         408         446         3.94           1926         151         74-77         .490         61         4         15         1341.2         1370         70         427         419         3.77           1928         155         92-62         .597         65         7         16         1381.2         1520         77         405         342         3.97           1929         152         84-67         .556         68         9         13         1372.0         1536         102         387         431         3.97           1930         154         87-65         .565         64         6         19         1360.2         1341         71         422         570         3.30           1931         153         87-65         .572         90         17         12         1360.2         1341         71         422         570         3.30           1932         154         87-65         .575         90         17         12         1360.2         1381         71         422         570  |      |     |        |      |     |     |    |        |      |     |     |     |      |
| 1926         151         74-77         .490         61         4         15         1341.2         1370         70         427         419         3.77           1927         155         92-62         .597         65         7         16         1384.0         1520         77         463         442         3.97           1929         152         84-67         .556         68         9         13         1372.0         1536         102         387         431         3.97           1930         154         87-67         .565         64         6         19         1363.1         1546         117         439         522         4.61           1931         153         87-65         .572         90         17         12         1360.2         1341         71         422         570         3.30           1932         154         72-82         448         57         3         16         1375.1         153         112         387         506         3.83           1933         156         91-61         .599         75         23         15         1408.2         1280         61         400         555   |      |     |        |      |     |     |    |        |      |     |     |     |      |
| 1927         155         92-62         .597         65         7         16         1381.2         1520         77         453         442         3.97           1928         155         93-61         .604         79         7         16         1394.0         1454         77         405         399         3.67           1929         152         84-67         .556         68         9         13         1372.0         1536         102         387         431         3.97           1930         154         87-65         .556         64         6         19         1363.1         154         17.1         422         570         3.0           1932         154         72-82         .468         57         3         16         1375.1         1533         112         387         506         3.83           1933         156         91-61         .599         75         23         15         1408.2         1280         61         400         555         2.71           1934         153         93-60         608         68         13         30         1370.0         1384         75         351         499   |      |     |        |      |     |     |    |        |      |     |     |     |      |
| 1928         155         93-61         .604         79         7         16         1394.0         1454         77         405         399         3.67           1929         152         84-67         .556         68         9         13         1372.0         1536         102         387         431         3.97           1930         154         87-67         .565         64         6         19         1363.1         1546         117         422         570         3.30           1931         153         87-65         .572         90         17         12         1360.2         1341         71         422         570         3.30           1932         154         72-82         .468         57         3         16         1375.1         1533         112         387         506         3.83           1933         156         91-61         .599         75         23         15         1408.2         1280         61         400         555         2.71           1935         156         91-61         .599         76         10         11         1403.2         1438         75         401         500 <td></td> <td></td> <td></td> <td></td> <td></td> <td></td> <td></td> <td></td> <td></td> <td></td> <td></td> <td></td> <td></td>        |      |     |        |      |     |     |    |        |      |     |     |     |      |
| 1929  |      |     |        |      |     |     |    |        |      |     |     |     |      |
| 1930  |      |     |        |      |     |     |    |        |      |     |     |     |      |
| 1931         153         87-65         .572         90         17         12         1360.2         1341         71         422         570         3.30           1932         154         72-82         .468         57         3         16         1375.1         1533         112         387         506         3.83           1933         156         91-61         .599         75         23         15         1408.2         1280         61         400         555         2.71           1934         153         93-60         .608         68         13         30         1370.0         1384         75         351         499         3.19           1935         156         91-62         .595         76         10         11         1403.2         1433         106         411         524         3.78           1936         154         92-62         .597         60         12         22         1385.2         1458         75         401         500         3.46           1937         151         77-74         .510         55         6         20         1319.0         1412         86         477         505 <td></td> <td></td> <td></td> <td></td> <td></td> <td></td> <td></td> <td></td> <td></td> <td></td> <td></td> <td></td> <td></td>       |      |     |        |      |     |     |    |        |      |     |     |     |      |
| 1932         154         72-82         .468         57         3         16         1375.1         1533         112         387         506         3.83           1933         156         91-61         .599         75         23         15         1408.2         1280         61         400         555         2.71           1934         153         93-60         .608         68         13         30         1370.0         1384         75         351         499         3.19           1935         156         91-62         .595         76         10         11         1403.2         1433         106         411         524         3.78           1936         152         95-57         .605         67         11         17         1361.0         1341         85         404         653         3.43           1937         152         95-57         .625         67         11         17         1361.0         1341         85         404         653         3.43           1938         152         83-67         .553         59         8         18         1349.0         1370         404         477         .05 </td <td></td> <td></td> <td></td> <td></td> <td></td> <td></td> <td></td> <td></td> <td></td> <td></td> <td></td> <td></td> <td></td> |      |     |        |      |     |     |    |        |      |     |     |     |      |
| 1933         156         91-61         .599         75         23         15         1408.2         1280         61         400         555         2.71           1934         153         93-60         .608         68         13         30         1370.0         1384         75         351         499         3.19           1935         156         91-62         .597         76         10         11         1403.2         1433         106         411         524         3.78           1936         154         92-62         .597         60         12         22         1385.2         1458         75         401         500         3.43           1937         152         95-57         .625         67         11         17         1361.0         1341         85         404         653         3.43           1938         152         83-67         .553         59         8         18         1349.0         1370         87         389         497         3.62           1939         151         77-74         .510         55         6         20         1319.0         1412         86         477         505 <td></td> <td></td> <td></td> <td></td> <td></td> <td></td> <td></td> <td></td> <td></td> <td></td> <td></td> <td></td> <td></td>        |      |     |        |      |     |     |    |        |      |     |     |     |      |
| 1934         153         93-60         .608         68         13         30         1370.0         1384         75         351         499         3.19           1935         156         91-62         .595         76         10         11         1403.2         1433         106         411         524         3.78           1936         154         92-62         .597         60         12         22         1385.2         1458         75         401         500         3.43           1937         152         95-57         .625         67         11         17         1361.0         1341         85         404         653         3.43           1938         152         83-67         .553         59         8         18         1349.0         1370         87         389         497         3.62           1939         151         77-74         .510         55         6         20         1319.0         1412         86         477         505         4.07           1940         152         72-80         .474         57         11         18         1360.1         1383         110         473         606 <td></td> <td></td> <td></td> <td></td> <td></td> <td></td> <td></td> <td></td> <td></td> <td></td> <td></td> <td></td> <td></td>       |      |     |        |      |     |     |    |        |      |     |     |     |      |
| 1935         156         91-62         .595         76         10         11         1403.2         1433         106         411         524         3.78           1936         154         92-62         .597         60         12         22         1385.2         1458         75         401         500         3.46           1937         152         95-57         .625         67         11         17         1361.0         1341         85         404         653         3.43           1938         152         83-67         .553         59         8         18         1349.0         1370         87         389         497         3.62           1939         151         77-74         .510         55         6         20         1319.0         1412         86         477         505         4.07           1940         152         72-80         .474         57         11         18         1360.1         1383         110         473         606         3.79           1941         156         74-79         .484         55         12         18         1391.2         1455         90         539         566 <td></td> <td></td> <td></td> <td></td> <td></td> <td></td> <td></td> <td></td> <td></td> <td></td> <td></td> <td></td> <td></td>       |      |     |        |      |     |     |    |        |      |     |     |     |      |
| 1936         154         92-62         .597         60         12         22         1385.2         1458         75         401         500         3.46           1937         152         95-57         .625         67         11         17         1361.0         1341         85         404         653         3.43           1938         152         83-67         .553         59         8         18         1349.0         1370         87         389         497         3.62           1939         151         77-74         .510         55         6         20         1319.0         1412         86         477         505         4.07           1940         152         72-80         .474         57         11         18         1360.1         1383         110         473         606         3.79           1941         156         74-79         .484         55         12         18         1391.2         1455         90         539         566         3.94           1942         154         85-67         .559         70         12         13         1370.2         1473         80         626         588 <td></td> <td></td> <td></td> <td></td> <td></td> <td></td> <td></td> <td></td> <td></td> <td></td> <td></td> <td></td> <td></td>        |      |     |        |      |     |     |    |        |      |     |     |     |      |
| 1937         152         95-57         .625         67         11         17         1361.0         1341         85         404         653         3.43           1938         152         83-67         .553         59         8         18         1349.0         1370         87         389         497         3.62           1939         151         77-74         .510         55         6         20         1319.0         1412         86         477         505         4.07           1940         152         72-80         .474         57         11         18         1360.1         1383         110         473         606         3.79           1941         156         74-79         .484         55         12         18         1391.2         1455         90         539         566         3.94           1942         154         85-67         .559         70         12         13         1370.0         1299         94         493         497         3.31           1943         156 <b>55-98</b> .359         35         6         19         1394.2         1473         80         626         588 <td></td> <td></td> <td></td> <td></td> <td></td> <td></td> <td></td> <td></td> <td></td> <td></td> <td></td> <td></td> <td></td>                  |      |     |        |      |     |     |    |        |      |     |     |     |      |
| 1938         152         83-67         .553         59         8         18         1349.0         1370         87         389         497         3.62           1939         151         77-74         .510         55         6         20         1319.0         1412         86         477         505         4.07           1940         152         72-80         .474         57         11         18         1360.1         1383         110         473         606         3.79           1941         156         74-79         .484         55         12         18         1391.2         1455         90         539         566         3.94           1942         154         85-67         .559         70         12         13         1370.0         1299         94         493         497         3.31           1943         156 <b>55-98</b> .359         35         6         19         1394.2         1473         80         626         588         4.08           1944         155         67-87         .435         47         4         21         1363.2         1401         85         528         530 <td></td> <td></td> <td></td> <td></td> <td></td> <td></td> <td></td> <td></td> <td></td> <td></td> <td></td> <td></td> <td></td>                   |      |     |        |      |     |     |    |        |      |     |     |     |      |
| 1939         151         77-74         .510         55         6         20         1319.0         1412         86         477         505         4.07           1940         152         72-80         .474         57         11         18         1360.1         1383         110         473         606         3.79           1941         156         74-79         .484         55         12         18         1391.2         1455         90         539         566         3.94           1942         154         85-67         .559         70         12         13         1370.0         1299         94         493         497         3.31           1943         156 <b>55-98</b> .359         35         6         19         1394.2         1473         80         626         588         4.08           1944         155         67-87         .435         47         4 <b>21</b> 1363.2         1413         116         587         499         4.29           1945         154         78-74         .513         53         13         21         1374.2         1401         85         528         530  |      |     |        |      |     |     |    |        |      |     |     |     |      |
| 1940         152         72-80         .474         57         11         18         1360.1         1383         110         473         606         3.79           1941         156         74-79         .484         55         12         18         1391.2         1455         90         539         566         3.94           1942         154         85-67         .559         70         12         13         1370.0         1299         94         493         497         3.31           1943         156 <b>55-98</b> .359         35         6         19         1394.2         1473         80         626         588         4.08           1944         155         67-87         .435         47         4 <b>21</b> 1363.2         1413         116         587         499         4.29           1945         154         78-74         .513         53         13         21         1374.2         1401         85         528         530         4.06           1946         154 <b>61-93</b> .396         47         8         13         1353.1         1313         114         660  |      |     |        |      |     |     |    |        |      |     |     |     |      |
| 1941         156         74-79         .484         55         12         18         1391.2         1455         90         539         566         3.94           1942         154         85-67         .559         70         12         13         1370.0         1299         94         493         497         3.31           1943         156 <b>55-98</b> .359         35         6         19         1394.2         1473         80         626         588         4.08           1944         155         67-87         .435         47         4 <b>21</b> 1363.2         1413         116         587         499         4.29           1945         154         78-74         .513         53         13         21         1374.2         1401         85         528         530         4.06           1946         154 <b>61-93</b> .396         47         8         13         1353.1         1313         114         660         581         3.92           1947         155         81-73         .526         58         6         14         1363.2         1428         122         590         5   |      |     |        |      |     |     |    |        |      |     |     |     |      |
| 1942         154         85-67         .559         70         12         13         1370.0         1299         94         493         497         3.31           1943         156 <b>55-98</b> .359         35         6         19         1394.2         1473         80         626         588         4.08           1944         155         67-87         .435         47         4 <b>21</b> 1363.2         1413         116         587         499         4.29           1945         154         78-74         .513         53         13         21         1374.2         1401         85         528         530         4.06           1946         154 <b>61-93</b> .396         47         8         13         1353.1         1313         114         660         581         3.92           1947         155         81-73         .526         58         6         14         1363.2         1428         122         590         553         4.44           1948         155         78-76         .506         54 <b>15</b> 21         1373.0         1425         122         556 <t< td=""><td></td><td></td><td></td><td></td><td></td><td></td><td></td><td></td><td></td><td></td><td></td><td></td><td></td></t<>  |      |     |        |      |     |     |    |        |      |     |     |     |      |
| 1943         156 <b>55-98</b> .359         35         6         19         1394.2         1473         80         626         588         4.08           1944         155         67-87         .435         47         4 <b>21</b> 1363.2         1413         116         587         499         4.29           1945         154         78-74         .513         53         13         21         1374.2         1401         85         528         530         4.06           1946         154 <b>61-93</b> .396         47         8         13         1353.1         1313         114         660         581         3.92           1947         155         81-73         .526         58         6         14         1363.2         1428         122         590         553         4.44           1948         155         78-76         .506         54 <b>15</b> 21         1373.0         1425         122         556         527         3.93           1949         156         73-81         .474 <b>68</b> 10         9         1374.1         1328         132         544  |      |     |        |      |     |     |    |        |      |     |     |     |      |
| 1944         155         67-87         .435         47         4         21         1363.2         1413         116         587         499         4.29           1945         154         78-74         .513         53         13         21         1374.2         1401         85         528         530         4.06           1946         154         61-93         .396         47         8         13         1353.1         1313         114         660         581         3.92           1947         155         81-73         .526         58         6         14         1363.2         1428         122         590         553         4.44           1948         155         78-76         .506         54         15         21         1373.0         1425         122         556         527         3.93           1949         156         73-81         .474         68         10         9         1374.1         1328         132         544         516         3.82           1950         154         86-68         .558         70         19         15         1375.0         1268         140         536         596<  |      |     |        |      |     |     |    |        |      |     |     |     |      |
| 1945         154         78-74         .513         53         13         21         1374.2         1401         85         528         530         4.06           1946         154         61-93         .396         47         8         13         1353.1         1313         114         660         581         3.92           1947         155         81-73         .526         58         6         14         1363.2         1428         122         590         553         4.44           1948         155         78-76         .506         54         15         21         1373.0         1425         122         556         527         3.93           1949         156         73-81         .474         68         10         9         1374.1         1328         132         544         516         3.82           1950         154         86-68         .558         70         19         15         1375.0         1268         140         536         596         3.71           1951         157         98-59         .624         64         9         18         1412.2         1334         148         482         625<  |      |     |        |      |     |     |    |        |      |     |     |     |      |
| 1946         154         61-93         .396         47         8         13         1353.1         1313         114         660         581         3.92           1947         155         81-73         .526         58         6         14         1363.2         1428         122         590         553         4.44           1948         155         78-76         .506         54         15         21         1373.0         1425         122         556         527         3.93           1949         156         73-81         .474         68         10         9         1374.1         1328         132         544         516         3.82           1950         154         86-68         .558         70         19         15         1375.0         1268         140         536         596         3.71           1951         157         98-59         .624         64         9         18         1412.2         1334         148         482         625         3.48           1952         154         92-62         .597         49         12         31         1371.0         1282         121         538         655  |      |     |        |      |     |     |    |        |      |     |     |     |      |
| 1947         155         81-73         .526         58         6         14         1363.2         1428         122         590         553         4.44           1948         155         78-76         .506         54         15         21         1373.0         1425         122         556         527         3.93           1949         156         73-81         .474         68         10         9         1374.1         1328         132         544         516         3.82           1950         154         86-68         .558         70         19         15         1375.0         1268         140         536         596         3.71           1951         157         98-59         .624         64         9         18         1412.2         1334         148         482         625         3.48           1952         154         92-62         .597         49         12         31         1371.0         1282         121         538         655         3.59           1953         155         70-84         .455         46         10         20         1365.2         1403         146         610         64  |      |     |        |      |     |     |    |        |      |     |     |     |      |
| 1948         155         78-76         .506         54         15         21         1373.0         1425         122         556         527         3.93           1949         156         73-81         .474         68         10         9         1374.1         1328         132         544         516         3.82           1950         154         86-68         .558         70         19         15         1375.0         1268         140         536         596         3.71           1951         157         98-59         .624         64         9         18         1412.2         1334         148         482         625         3.48           1952         154         92-62         .597         49         12         31         1371.0         1282         121         538         655         3.59           1953         155         70-84         .455         46         10         20         1365.2         1403         146         610         647         4.25           1954         154         97-57         .630         45         19         33         1390.0         1258         113         613         6  |      |     |        |      |     |     |    |        |      |     |     |     |      |
| 1949         156         73-81         .474         68         10         9         1374.1         1328         132         544         516         3.82           1950         154         86-68         .558         70         19         15         1375.0         1268         140         536         596         3.71           1951         157         98-59         .624         64         9         18         1412.2         1334         148         482         625         3.48           1952         154         92-62         .597         49         12         31         1371.0         1282         121         538         655         3.59           1953         155         70-84         .455         46         10         20         1365.2         1403         146         610         647         4.25           1954         154         97-57         .630         45         19         33         1390.0         1258         113         613         692         3.09           1955         154         80-74         .519         52         6         14         1386.2         1347         155         560         72  |      |     |        |      |     |     |    |        |      |     |     |     |      |
| 1950         154         86-68         .558         70         19         15         1375.0         1268         140         536         596         3.71           1951         157         98-59         .624         64         9         18         1412.2         1334         148         482         625         3.48           1952         154         92-62         .597         49         12         31         1371.0         1282         121         538         655         3.59           1953         155         70-84         .455         46         10         20         1365.2         1403         146         610         647         4.25           1954         154         97-57         .630         45         19         33         1390.0         1258         113         613         692         3.09           1955         154         80-74         .519         52         6         14         1386.2         1347         155         560         721         3.77           1956         154         67-87         .435         31         9         28         1378.0         1287         144         551         76  |      |     |        |      |     |     |    |        |      |     |     |     |      |
| 1951         157         98-59         .624         64         9         18         1412.2         1334         148         482         625         3.48           1952         154         92-62         .597         49         12         31         1371.0         1282         121         538         655         3.59           1953         155         70-84         .455         46         10         20         1365.2         1403         146         610         647         4.25           1954         154         97-57         .630         45         19         33         1390.0         1258         113         613         692         3.09           1955         154         80-74         .519         52         6         14         1386.2         1347         155         560         721         3.77           1956         154         67-87         .435         31         9         28         1378.0         1287         144         551         765         3.78           1957         154         69-85         .448         35         9         20         1398.2         1436         150         471         701  |      |     |        |      | 70  |     | 15 |        |      |     |     |     |      |
| 1952         154         92-62         .597         49         12         31         1371.0         1282         121         538         655         3.59           1953         155         70-84         .455         46         10         20         1365.2         1403         146         610         647         4.25           1954         154         97-57 <b>.630</b> 45 <b>19</b> 33         1390.0 <b>1258</b> 113         613         692 <b>3.09</b> 1955         154         80-74         .519         52         6         14 <b>1386.2</b> 1347         155         560         721         3.77           1956         154         67-87         .435         31         9         28         1378.0         1287         144         551         765         3.78           1957         154         69-85         .448         35         9         20         1398.2         1436         150         471         701         4.01           1958         154         80-74         .519         38         7         25         1389.1         1400         166         512   |      |     |        |      |     |     |    |        |      |     |     |     |      |
| 1953       155       70-84       .455       46       10       20       1365.2       1403       146       610       647       4.25         1954       154       97-57 <b>.630</b> 45 <b>19</b> 33       1390.0 <b>1258</b> 113       613       692 <b>3.09</b> 1955       154       80-74       .519       52       6       14 <b>1386.2</b> 1347       155       560       721       3.77         1956       154       67-87       .435       31       9       28       1378.0       1287       144       551       765       3.78         1957       154       69-85       .448       35       9       20       1398.2       1436       150       471       701       4.01         1958       154       80-74       .519       38       7       25       1389.1       1400       166       512       775       3.98  |      |     |        |      |     |     |    |        |      |     |     |     |      |
| 1954     154     97-57     .630     45     19     33     1390.0     1258     113     613     692     3.09       1955     154     80-74     .519     52     6     14     1386.2     1347     155     560     721     3.77       1956     154     67-87     .435     31     9     28     1378.0     1287     144     551     765     3.78       1957     154     69-85     .448     35     9     20     1398.2     1436     150     471     701     4.01       1958     154     80-74     .519     38     7     25     1389.1     1400     166     512     775     3.98   |      |     |        |      |     |     |    |        |      |     |     |     |      |
| 1955     154     80-74     .519     52     6     14     1386.2     1347     155     560     721     3.77       1956     154     67-87     .435     31     9     28     1378.0     1287     144     551     765     3.78       1957     154     69-85     .448     35     9     20     1398.2     1436     150     471     701     4.01       1958     154     80-74     .519     38     7     25     1389.1     1400     166     512     775     3.98   |      |     |        |      |     |     |    |        |      |     |     |     |      |
| 1956     154     67-87     .435     31     9     28     1378.0     1287     144     551     765     3.78       1957     154     69-85     .448     35     9     20     1398.2     1436     150     471     701     4.01       1958     154     80-74     .519     38     7     25     1389.1     1400     166     512     775     3.98  |      |     |        |      |     |     |    |        |      |     |     |     |      |
| 1957         154         69-85         .448         35         9         20         1398.2         1436         150         471         701         4.01           1958         154         80-74         .519         38         7         25         1389.1         1400         166         512         775         3.98   |      |     |        |      |     |     |    |        |      |     |     |     |      |
| 1958 154 80-74 .519 38 7 25 1389.1 1400 166 512 775 3.98  |      |     |        |      |     |     |    |        |      |     |     |     |      |
|   |      |     |        | .519 | 38  |     | 25 |        | 1400 | 166 | 512 |     |      |
|   | 1959 | 154 | 83-71  | .539 | 52  | 12  | 23 |        | 1279 | 139 | 500 | 873 | 3.47 |

| YEAR         | G          | W-L             | PCT          | CG       | SHO                | sv              | IP               | н            | HR               | ВВ         | S0           | ERA          |
|--------------|------------|-----------------|--------------|----------|--------------------|-----------------|------------------|--------------|------------------|------------|--------------|--------------|
| 1960         | 156        | 79-75           | .513         | 55       | 16                 | 26              | 1396.0           | 1288         | 107              | 512        | 897          | 3.44         |
| 1961         | 155        | 85-69           | .552         | 39       | 9                  | 30              | 1388.0           | 1306         | 152              | 502        | 924          | 3.77         |
| 1962         | 165        | 103-62          | .624         | 62       | 10                 | 39              | 1461.2           | 1399         | 148              | 503        | 886          | 3.79         |
| 1963         | 162        | 88-74           | .543         | 46       | 9                  | 30              | 1469.0           | 1380         | 126              | 464        | 954          | 3.35         |
| 1964         | 162        | 90-72           | .556         | 48       | 17                 | 30              | 1476.1           | 1348         | 118              | 480        | 1023         | 3.19         |
| 1965         | 163        | 95-67           | .586         | 42       | 17                 | 42              | 1465.1           | 1325         | 137              | 408        | 1060         | 3.20         |
| 1966         | 161        | 93-68           | .578         | 52       | 14                 | 27              | 1476.2           | 1370         | 140              | 359        | 973          | 3.24         |
| 1967         | 162        | 91-71           | .562         | 64       | 17                 | 25              | 1474.1           | 1283         | 113              | 453        | 990          | 2.92         |
| 1968         | 163        | 88-74           | .543         | 77       | 20                 | 16              | 1469.0           | 1302         | 86               | 344        | 942          | 2.71         |
| 1969         | 162        | 90-72           | .556         | 71       | 15                 | 17              | 1473.2           | 1381         | 120              | 461        | 906          | 3.26         |
| 1970         | 162        | 86-76           | .531         | 50       | 7                  | 30              | 1457.2           | 1514         | 156              | 604        | 931          | 4.50         |
| 1971         | 162        | 90-72           | .556         | 45       | 14                 | 30              | 1454.2           | 1324         | 128              | 471        | 831          | 3.32         |
| 1972         | 155        | 69-86           | .445         | 44       | 8                  | 23              | 1386.1           | 1309         | 130              | 507        | 771          | 3.69         |
| 1973         | 162        | 88-74           | .543         | 33       | 8                  | 44              | 1452.1           | 1442         | 145              | 485        | 787          | 3.79         |
| 1974         | 162        | 72-90           | .444         | 27       | 11<br>9            | 25              | 1439.0           | 1409         | 116              | 559        | 756          | 3.78         |
| 1975<br>1976 | 161<br>162 | 80-81<br>74-88  | .497<br>.457 | 37<br>27 | <sup>9</sup><br>18 | 24<br>31        | 1432.2<br>1461.2 | 1406<br>1464 | 92<br><b>68</b>  | 612<br>518 | 856<br>746   | 3.74<br>3.53 |
| 1977         | 162        | 75-87           | .463         | 27       | 10                 | 33              | 1451.2           | 1501         | 114              | 529        | 854          | 3.75         |
| 1978         | 162        | 84-78           | .519         | 42       | 17                 | 29              | 1455.0           | 1377         | 84               | 453        | 840          | 3.73         |
| 1979         | 162        | 71-91           | .438         | 25       | 6                  | 34              | 1436.0           | 1484         | 143              | 577        | 880          | 4.16         |
| 1980         | 161        | 75-86           | .466         | 27       | 10                 | 35              | 1448.1           | 1446         | 92               | 492        | 811          | 3.46         |
| 1981         | 111        | 56-55           | .505         | 8        | 9                  | 33              | 1009.1           | 970          | 57               | 393        | 561          | 3.28         |
| 1982         | 162        | 87-75           | .537         | 18       | 4                  | 45              | 1465.1           | 1507         | 109              | 466        | 810          | 3.64         |
| 1983         | 162        | 79-83           | .488         | 20       | 9                  | 47              | 1445.2           | 1431         | 127              | 520        | 881          | 3.70         |
| 1984         | 162        | 66-96           | .407         | 9        | 7                  | 38              | 1461.0           | 1589         | 125              | 549        | 854          | 4.39         |
| 1985         | 162        | 62-100          | .383         | 13       | 5                  | 24              | 1448.0           | 1348         | 125              | 572        | 985          | 3.61         |
| 1986         | 162        | 83-79           | .512         | 18       | 10                 | 35              | 1460.1           | 1264         | 121              | 591        | 992          | 3.33         |
| 1987         | 162        | 90-72           | .556         | 19       | 10                 | 38              | 1471.0           | 1407         | 146              | 547        | 1038         | 3.68         |
| 1988         | 162        | 83-79           | .512         | 25       | 13                 | 42              | 1462.1           | 1323         | 99               | 422        | 875          | 3.39         |
| 1989         | 162        | 92-70           | .568         | 12       | 16                 | 47              | 1457.0           | 1320         | 120              | 471        | 802          | 3.30         |
| 1990         | 162        | 85-77           | .525         | 14       | 6                  | 45              | 1446.1           | 1477         | 131              | 553        | 788          | 4.08         |
| 1991         | 162        | 75-87           | .463         | 10       | 10                 | 45              | 1442.0           | 1397         | 143              | 544        | 905          | 4.03         |
| 1992         | 162        | 72-90           | .444         | 9        | 12                 | 30              | 1461.0           | 1385         | 128              | 502        | 927          | 3.61         |
| 1993         | 162        | 103-59          | .636         | 4        | 9                  | 50              | 1456.2           | 1385         | 168              | 442        | 982          | 3.61         |
| 1994         | 115        | 55-60           | .478         | 2        | 4                  | 33              | 1025.1           | 1014         | 122              | 372        | 655          | 3.99         |
| 1995         | 144        | 67-77           | .465         | 12       | 5                  | 34              | 1293.2           | 1368         | 173              | 505        | 801          | 4.86         |
| 1996         | 162        | 68-94           | .420         | 9        | 8<br>9             | 35              | 1442.1           | 1520         | 194              | 570        | 997          | 4.71         |
| 1997<br>1998 | 162<br>163 | 90-72<br>89-74  | .556<br>.546 | 5<br>6   | 6                  | 45<br>44        | 1446.0<br>1477.0 | 1494<br>1457 | 160<br>171       | 578<br>562 | 1044<br>1089 | 4.39<br>4.18 |
| 1999         | 162        | 86-76           | .531         | 6        | 3                  | 42              | 1456.1           | 1486         | 194              | 655        | 1076         | 4.71         |
| 2000         | 162        | 97-65           | .599         | 9        | 15                 | 47              | 1444.1           | 1452         | 151              | 623        | 1076         | 4.71         |
| 2000         | 162        | 90-72           | .556         | 3        | 8                  | 47              | 1463.1           | 1432         | 145              | 579        | 1076         | 4.21         |
| 2001         | 162        | 95-66           | .590         | 10       | 13                 | 43              | 1437.1           | 1349         | 116              | 523        | 992          | 3.54         |
| 2003         | 161        | 100-61          | .621         | 7        | 10                 | 43              | 1437.1           | 1349         | 136              | 546        | 1006         | 3.73         |
| 2004         | 162        | 91-71           | .562         | 8        | 8                  | 46              | 1457.0           | 1481         | 161              | 548        | 1020         | 4.29         |
| 2005         | 162        | 75-87           | .463         | 4        | 8                  | 46              | 1444.1           | 1456         | 151              | 592        | 972          | 4.33         |
| 2006         | 161        | 76-85           | .472         | 7        | 9                  | 37              | 1429.2           | 1422         | 153              | 584        | 992          | 4.63         |
| 2007         | 162        | 71-91           | .438         | 5        | 10                 | 37              | 1453.2           | 1442         | 133              | 593        | 1057         | 4.19         |
| 2008         | 162        | 72-90           | .444         | 4        | 12                 | 41              | 1442.0           | 1416         | 147              | 652        | 1240         | 4.38         |
| 2009         | 162        | 88-74           | .543         | 11       | 18                 | 41              | 1446.0           | 1268         | 140              | 584        | 1302         | 3.55         |
| 2010         | 162        | 92-70           | .568         | 6        | 17                 | 57              | 1461.0           | 1279         | 134              | 578        | 1331         | 3.36         |
| 2011         | 162        | 86-76           | .531         | 3        | 12                 | 52              | 1468.0           | 1260         | 96               | 559        | 1316         | 3.20         |
| 2012         | 162        | 94-68           | .580         | 5        | 14                 | 53              | 1451.0           | 1361         | 142              | 489        | 1237         | 3.68         |
| 2013         | 162        | 76-86           | .469         | 2        | 13                 | 41              | 1447.1           | 1380         | 145              | 521        | 1256         | 4.00         |
| 2014         | 162        | 88-74           | .543         | 8        | 12                 | 46              | 1449.0           | 1305         | 133              | 389        | 1211         | 3.50         |
| 2015         | 162        | 84-78           | .519         | 7        | 18                 | 41              | 1444.1           | 1344         | 155              | 431        | 1165         | 3.72         |
| 2016         | 162        | 87-75           | .537         | 10       | 11                 | 43              | 1460.1           | 1334         | 158              | 439        | 1309         | 3.65         |
| 2017         | 162        | 64-98           | .395         | 3        | 5<br>1 E           | 32              | 1452.0           | 1515         | 182              | 496        | 1234         | 4.50         |
| 2018         | 162<br>162 | 73-89<br>77-85  | .451<br>.475 | 1<br>1   | 15<br>g            | 36<br>41        | 1461.1<br>1469.0 | 1387         | 156<br>227       | 524<br>519 | 1269<br>1368 | 3.95         |
| 2019         | 162        | 77-85           | .475         |          | 8                  | 41              | 1469.0           | 1395         | 227              | 519        | 1368         | 4.38         |
| 2020         | 60<br>162  | 29-31<br>107-55 | .483         | 1        | 0<br>10            | 13<br><b>54</b> | 517.2            | 474<br>1257  | 69<br><b>151</b> | 210        | 488          | 4.64         |
| 2021         | 162        | 107-55          | .660         | 2        | 18                 | 56              | 1455.0           | 1254         | 151              | 416        | 1425         | 3.24         |
| Dald dan     | atas lad   | <i>[</i>        |              |          | Like all and       |                 | e runs allo      |              | الم مالامين      |            |              |              |

## Giants Month-By-Month Breakdown 1900-2021

| Year         | March | April       | May            | June           | July          | Aug.           | Sept.          | Oct.       | Total          |
|--------------|-------|-------------|----------------|----------------|---------------|----------------|----------------|------------|----------------|
| 1900         | _     | 3-5         | 8-15           | 8-13           | 11-12         | 10-14          | 14-14          | 5-4        | 60-78          |
| 1901         | _     | 2-3         | 13-6           | 15-9           | 7-20          | 8-20           | 10-22          | 0-2        | 52-85          |
| 1902         | _     | 7-5         | 8-16           | 5-17           | 7-10          | 12-14          | 8-15           | 1-4        | 48-88          |
| 1903         | _     | 8-3         | 17-8           | 12-10          | 11-16         | 21-9           | 15-9           | 0-0        | 84-55          |
| 1904         | -     | 9-2         | 16-9           | 19-5           | 18-8          | 22-8           | 20-11          | 2-4        | 106-47         |
| 1905         | -     | 8-3         | 22-6           | 17-10          | 20-6          | 16-8           | 19-8           | 3-5        | 105-48         |
| 1906         | _     | 12-3        | 14-12          | 16-8           | 16-9          | 16-9           | 19-11          | 3-2        | 96-56          |
| 1907         | _     | 11-3        | 17-7           | 8-11           | 18-13         | 15-14          | 13-18          | 0-5        | 82-71          |
| 1908         | -     | 8-6         | 11-10          | 18-11          | 21-10         | 11-8           | 24-8           | 5-2        | 98-56          |
| 1909         | -     | 4-6         | 13-11          | 16-6           | 18-12         | 18-11          | 17-11          | 3-4        | 92-61          |
| 1910         | -     | 9-3         | 14-11          | 13-8           | 15-14         | 16-12          | 19-11          | 5-4        | 91-63          |
| 1911         | _     | 8-5         | 17-9           | 17-10          | 14-12         | 18-8           | 18-6           | 7-4        | 99-54          |
| 1912         | _     | 8-3         | 20-4           | 22-4           | 17-13         | 15-12          | 19-9           | 2-3        | 103-48         |
| 1913         | _     | 8-5         | 13-11          | 20-7           | 25-6          | 19-9           | 12-11          | 4-2        | 101-51         |
| 1914         | -     | 5-4         | 17-7           | 15-12          | 16-13         | 11-14          | 17-18          | 4-2        | 84-70          |
| 1915         | -     | 3-10        | 11-10          | 12-11          | 18-15         | 12-15          | 12-18          | 1-4        | 69-83          |
| 1916         | _     | 1-8         | 10-6           | 9-15           | 15-14         | 11-15          | 29-5           | 1-3        | 86-66          |
| 1917         | _     | 8-4         | 13-7           | 17-11<br>15-8  | 20-8          | 19-12          | 18-13<br>1-1   | 3-1<br>-   | 98-56          |
| 1918<br>1919 | _     | 10-1<br>2-2 | 16-11<br>22-6  | 12-11          | 16-17<br>17-5 | 13-15<br>20-18 | 17-11          | _          | 71-53<br>87-53 |
|              |       | 3-7         |                |                | 17-10         |                |                |            |                |
| 1920<br>1921 | _     | 3-7<br>7-6  | 12-14<br>20-8  | 15-24<br>13-12 | 20-11         | 20-11<br>18-13 | 18-11<br>15-9  | 1-1<br>1-0 | 86-68<br>94-59 |
| 1921         | _     | 12-3        | 14-12          | 17-12          | 15-14         | 16-13          | 16-10          | 1-U<br>—   | 93-61          |
| 1923         | _     | 10-4        | 20-7           | 15-10          | 18-13         | 17-13          | 15-9           | 0-2        | 95-58          |
| 1924         | _     | 10-2        | 18-13          | 17-8           | 16-11         | 14-16          | 18-12          | -          | 93-62          |
| 1925         | _     | 9-4         | 18-8           | 13-14          | 16-19         | 15-18          | 13-7           | 0-2        | 93-60          |
| 1926         | _     | 9-6         | 11-16          | 12-15          | 14-14         | 12-15          | 16-11          | -          | 86-66          |
| 1927         | _     | 11-4        | 11-13          | 10-18          | 20-13         | 16-4           | 22-10          | 2-0        | 74-77          |
| 1928         | _     | 7-4         | 16-11          | 15-12          | 14-13         | 16-13          | 25-8           | _          | 92-62          |
| 1929         | -     | 4-4         | 14-11          | 20-12          | 18-17         | 12-14          | 14-8           | 2-1        | 93-61          |
| 1930         | -     | 7-4         | 10-18          | 16-10          | 21-12         | 16-11          | 17-12          | -          | 84-67          |
| 1931         | -     | 10-5        | 14-9           | 15-14          | 13-16         | 22-11          | 13-12          | _          | 87-67          |
| 1932         | -     | 5-8         | 12-14          | 13-13          | 15-20         | 14-17          | 13-12          | -          | 72-82          |
| 1933         | _     | 8-4         | 12-12          | 19-9           | 17-12         | 16-11          | 17-13          | -          | 91-61          |
| 1934         | _     | 8-3         | 18-13          | 17-9           | 19-11         | 19-10          | 13-14          | -          | 93-60          |
| 1935         | _     | 7-3         | 19-6           | 18-9           | 16-15         | 16-14          | 16-15          | -          | 91-62          |
| 1936         | _     | 8-5         | 17-12          | 12-14          | 16-14         | 24-3           | 15-14          | -          | 92-62          |
| 1937         | _     | 5-2         | 18-13          | 15-10          | 16-13         | 17-8           | 22-9           | 2-1        | 95-57          |
| 1938         | _     | 10-1        | 15-8           | 15-13          | 14-14<br>9-18 | 13-17          | 14-12          | 2-0<br>—   | 83-67          |
| 1939         |       | 3-6         | 14-15          | 18-8           |               | 15-12          | 17-16          |            | 77-74          |
| 1940         | _     | 4-4<br>8-6  | 15-8           | 17-10<br>17-13 | 12-17<br>8-15 | 12-19<br>15-21 | 10-22<br>14-13 | _          | 72-80          |
| 1941<br>1942 | _     | 8-8         | 12-11<br>15-15 | 17-13<br>14-12 | 8-15<br>15-12 | 19-11          | 14-13          | _          | 74-79<br>85-67 |
| 1943         | _     | 2-4         | 13-13          | 10-18          | 11-17         | 8-22           | 11-17          | 0-3        | 55-98          |
| 1944         | _     | 7-3         | 11-17          | 15-11          | 14-19         | 11-17          | 8-19           | 1-1        | 67-87          |
| 1945         | _     | 8-4         | 18-7           | 10-19          | 14-17         | 17-10          | 11-17          | _          | 78-74          |
| 1946         | _     | 5-7         | 12-14          | 11-18          | 16-15         | 10-18          | 8-18           | _          | 61-93          |
| 1947         | _     | 4-7         | 17-7           | 13-13          | 15-15         | 15-20          | 17-11          | _          | 81-73          |
| 1948         | _     | 7-4         | 13-10          | 12-16          | 18-13         | 10-17          | 17-14          | 1-2        | 78-76          |
| 1949         | -     | 6-5         | 17-13          | 11-16          | 13-12         | 14-16          | 12-15          | 0-2        | 73-81          |
| 1950         | -     | 1-6         | 11-14          | 19-11          | 14-16         | 20-10          | 20-11          | 1-0        | 86-68          |
| 1951         | _     | 3-12        | 18-9           | 17-11          | 17-12         | 20-5           | 20-5           | 2-1        | 98-59          |
| 1952         | _     | 7-4         | 20-6           | 17-12          | 14-12         | 16-16          | 18-12          | -          | 92-62          |
| 1953         | _     | 5-9         | 14-10          | 15-14          | 18-10         | 10-25          | 8-16           | -          | 70-84          |
| 1954         | _     | 8-6         | 15-13          | 24-4           | 18-14         | 17-10          | 15-10          | -          | 97-57          |
| 1955         | _     | 6-8         | 18-13          | 10-17          | 20-12         | 14-13          | 12-11          | -          | 80-74          |
| 1956         | _     | 5-6         | 9-15           | 12-17          | 7-20          | 17-16          | 17-13          | -          | 67-87          |
| 1957         | _     | 6-6         | 11-17          | 18-13          | 8-21          | 19-13          | 7-15           | -          | 69-85          |
| 1958         | _     | 9-5         | 18-12          | 10-16          | 17-11         | 14-17          | 12-13          | -          | 80-74          |
| 1959         | _     | 9-7         | 17-12          | 17-14          | 14-12         | 16-12          | 10-14          |            | 83-71          |

|              |          |                |                |                |               | MONTH-BY-MONTH BREAKDOWN |                |          |                |  |  |  |  |  |
|--------------|----------|----------------|----------------|----------------|---------------|--------------------------|----------------|----------|----------------|--|--|--|--|--|
| Year         | March    | April          | May            | June           | July          | Aug.                     | Sept.          | Oct.     | Total          |  |  |  |  |  |
| 1960         | _        | 10-5           | 16-11          | 11-16          | 13-11         | 12-19                    | 15-13          | 2-0      | 79-75          |  |  |  |  |  |
| 1961         | _        | 10-6           | 16-10          | 15-15          | 13-15         | 15-11                    | 15-11          | 1-1      | 85-69          |  |  |  |  |  |
| 1962         | _        | 15-5           | 20-10          | 16-13          | 16-11         | 18-10                    | 16-12          | 2-1      | 103-62         |  |  |  |  |  |
| 963          | _        | 11-9           | 19-9           | 13-15          | 16-14         | 14-14                    | 14-13          | -        | 88-74          |  |  |  |  |  |
| 1964         | -        | 8-3            | 18-14          | 19-11          | 14-16         | 14-15                    | 15-11          | 2-2      | 90-72          |  |  |  |  |  |
| 1965         | _        | 7-9            | 19-11          | 14-13          | 15-10         | 17-14                    | 21-9           | 2-1      | 95-67          |  |  |  |  |  |
| 966          | _        | 11-7           | 19-9           | 18-12          | 13-16         | 17-11                    | 12-13          | 3-0      | 93-68          |  |  |  |  |  |
| 1967         | _        | 7-9            | 17-10          | 16-16          | 14-15         | 16-14                    | 20-7           | 1-0      | 91-71          |  |  |  |  |  |
| 968          | _        | 10-7           | 16-14          | 14-16          | 12-15         | 21-10                    | 15-12          | _        | 88-74          |  |  |  |  |  |
| 969          | -        | 15-6           | 9-16           | 15-14          | 18-11         | 17-12                    | 16-13          | -        | 90-72          |  |  |  |  |  |
| 970          | -        | 10-12          | 14-14          | 12-12          | 13-14         | 20-11                    | 17-13          | -        | 86-76          |  |  |  |  |  |
| 971          | _        | 18-5           | 19-9           | 13-15          | 15-14         | 14-13                    | 11-16          | _        | 90-72          |  |  |  |  |  |
| 972          | -        | 6-10           | 9-21           | 13-15          | 16-8          | 12-16                    | 13-13          | 3-0      | 69-86          |  |  |  |  |  |
| 973          | _        | 18-6           | 14-14          | 13-14          | 15-12         | 13-13                    | 15-15          | _        | 88-74          |  |  |  |  |  |
| 974          | _        | 11-12          | 16-13          | 7-20           | 14-13         | 12-15                    | 11-16          | 1-1      | 72-90          |  |  |  |  |  |
| 975          | _        | 10-11          | 13-11          | 14-17          | 15-14         | 15-15                    | 13-13          | _        | 80-81          |  |  |  |  |  |
| 976          | _        | 7-10           | 11-20          | 13-17          | 15-11         | 10-18                    | 18-10          | 0-2      | 74-88          |  |  |  |  |  |
| 977          | _        | 8-11           | 13-16          | 14-16          | 12-15         | 15-14                    | 12-14          | 1-1      | 75-87          |  |  |  |  |  |
| 978          | _        | 10-10          | 20-6           | 17-13          | 16-14         | 14-13                    | 12-14          | 0-1      | 89-73          |  |  |  |  |  |
| 979          | _        | 9-14           | 16-12          | 13-13          | 14-16         | 8-18                     | 11-18          | 2-3      | 71-91          |  |  |  |  |  |
| 980          | _        | 6-14           | 13-13          | 15-13          | 16-11         | 16-13                    | 7-19           | _        | 75-86          |  |  |  |  |  |
| 981          | _        | 9-12           | 16-13          | 2-7            | —             | 12-8                     | 16-13          | 1-2      | 56-55          |  |  |  |  |  |
| 982          | _        | 9-11           | 12-18          | 14-13          | 14-12         | 17-12                    | 20-7           | 1-2      | 87-75          |  |  |  |  |  |
| 983          | _        | 7-14           | 19-7           | 12-16          | 13-16         | 12-17                    | 14-13          | 2-0      | 79-83          |  |  |  |  |  |
| 984          | _        | 7-16           | 9-13           | 14-16          | 10-17         | 16-16                    | 10-18          | _        | 66-96          |  |  |  |  |  |
| 985          | _        | 7-12           | 10-16          | 10-20          | 13-14         | 11-14                    | 9-20           | 2-4      | 62-100         |  |  |  |  |  |
| 986          | _        | 13-8           | 12-15          | 16-12          | 12-14         | 12-16                    | 16-11          | 2-3      | 83-79          |  |  |  |  |  |
| 987          | _        | 16-7           | 11-15          | 11-16          |               |                          |                | 2-2      | 90-72          |  |  |  |  |  |
|              | _        |                |                |                | 14-13         | 18-11<br>14-15           | 18-8           |          |                |  |  |  |  |  |
| 988          | _        | 11-12          | 14-14          | 14-11          | 17-11         |                          | 12-15          | 1-1      | 83-79          |  |  |  |  |  |
| 989          |          | 12-12          | 17-10          | 18-10          | 14-12         | 14-14                    | 17-11          | 0-1      | 92-70          |  |  |  |  |  |
| 990          | _        | 8-12           | 11-17          | 19-8           | 17-10         | 12-17                    | 17-11          | 2-3      | 85-77          |  |  |  |  |  |
| 1991         | _        | 8-12           | 8-20           | 17-10          | 15-9          | 14-16                    | 10-18          | 3-2      | 75-87          |  |  |  |  |  |
| 992          | _        | 12-10          | 15-11          | 7-19           | 16-12         | 9-19                     | 11-17          | 2-2      | 72-90          |  |  |  |  |  |
| 993          | -        | 15-9           | 18-9           | 18-8           | 19-9          | 15-11                    | 16-12          | 2-1      | 103-59         |  |  |  |  |  |
| 994          | _        | 12-11          | 13-16          | 8-19           | 19-8          | 3-6                      | _              | _        | 55-60          |  |  |  |  |  |
| 995          | _        | 2-3            | 16-13          | 12-14          | 9-18          | 15-14                    | 13-14          | 0-1      | 67-77          |  |  |  |  |  |
| 996          | _        | 14-12          | 12-14          | 10-17          | 10-17         | 12-15                    | 10-19          | _        | 68-94          |  |  |  |  |  |
| 997          | _        | 17-7           | 14-14          | 16-13          | 12-15         | 16-13                    | 15-10          | _        | 90-72          |  |  |  |  |  |
| 998          | 1-0      | 13-13          | 19-11          | 15-12          | 10-15         | 16-13                    | 15-9           | _        | 89-74          |  |  |  |  |  |
| 999          | -        | 16-8           | 11-16          | 16-11          | 13-13         | 15-13                    | 13-14          | 2-1      | 86-76          |  |  |  |  |  |
| 1000         | _        | 10-13          | 15-12          | 13-13          | 19-8          | 19-10                    | 20-9           | 1-0      | 97-65          |  |  |  |  |  |
| 2001         | _        | 12-12          | 14-15          | 17-10          | 15-12         | 16-12                    | 12-9           | 4-2      | 90-72          |  |  |  |  |  |
| 2002         | _        | 15-11          | 15-12          | 15-12          | 14-13         | 18-10                    | 18-8           | _        | 95-66          |  |  |  |  |  |
| 2003         | 1-0      | 18-7           | 15-13          | 15-12          | 19-8          | 14-13                    | 18-8           | _        | 100-61         |  |  |  |  |  |
| 004          | _        | 10-14          | 16-10          | 18-10          | 13-15         | 16-12                    | 16-8           | 2-1      | 91-71          |  |  |  |  |  |
| 005          | _        | 12-11          | 11-16          | 10-17          | 12-15         | 14-14                    | 15-13          | 1-1      | 75-87          |  |  |  |  |  |
| 006          | _        | 13-11          | 14-15          | 13-12          | 11-16         | 15-13                    | 10-16          | 0-1      | 76-85          |  |  |  |  |  |
| 007          | _        |                |                |                |               |                          |                |          |                |  |  |  |  |  |
|              |          | 13-11          | 12-16          | 9-18           | 12-13         | 16-15                    | 9-18           | -        | 71-91          |  |  |  |  |  |
| 1008<br>1009 | 0-1<br>- | 13-15<br>10-10 | 10-17<br>15-14 | 13-14<br>17-10 | 8-16<br>14-13 | 15-14<br>16-12           | 13-13<br>13-14 | -<br>3-1 | 72-90<br>88-74 |  |  |  |  |  |
|              |          |                |                |                |               |                          |                |          |                |  |  |  |  |  |
| 010          | -<br>0-1 | 13-9           | 14-14          | 13-14          | 20-8          | 13-15                    | 18-8           | 1-2      | 92-70          |  |  |  |  |  |
| 2011         | 0-1      | 13-12          | 16-12          | 17-11          | 15-11         | 11-18                    | 14-11          | -        | 86-76          |  |  |  |  |  |
| 2012         | -        | 12-10          | 15-14          | 17-11          | 12-12         | 18-11                    | 19-8           | 1-2      | 94-68          |  |  |  |  |  |
| 013          | -        | 15-12          | 14-13          | 10-17          | 8-17          | 13-16                    | 16-11          | -        | 76-86          |  |  |  |  |  |
| 2014         | 1-0      | 16-11          | 20-9           | 10-16          | 12-14         | 16-12                    | 13-12          | -        | 88-74          |  |  |  |  |  |
| 2015         | _        | 9-13           | 21-9           | 12-14          | 14-10         | 13-16                    | 14-13          | 1-3      | 84-78          |  |  |  |  |  |
| 2016         | -        | 12-13          | 21-8           | 17-10          | 11-13         | 11-16                    | 13-15          | 2-0      | 87-75          |  |  |  |  |  |
| 2017         | -        | 9-17           | 13-16          | 9-18           | 9-16          | 13-16                    | 10-15          | 1-0      | 64-98          |  |  |  |  |  |
| 2018         | 2-1      | 13-13          | 11-16          | 18-10          | 11-14         | 13-14                    | 5-21           | -        | 73-89          |  |  |  |  |  |
| 2019         | 1-3      | 11-15          | 10-16          | 14-13          | 19-6          | 11-16                    | 11-16          | -        | 77-85          |  |  |  |  |  |
| 2000         | _        | _              | _              | _              | 4-4           | 13-15                    | 12-12          | _        | 29-31          |  |  |  |  |  |
| 2020         |          |                |                |                |               |                          |                |          |                |  |  |  |  |  |

SFGIANTS.COM

425

GIANTS HISTORY

## **Giants Yearly Batting Leaders 1900-2021**

| 1901         Van Haltren (.335)         Selbach (89)         Van Haltren (186)         Strang           1902         McGann (.300)         Smith (46)         Smith (129)         Smith (16)           1903         Bresnahan (.350)         Browne (105)         Browne (185)         Mertes           1904         McGann (.286)         Browne (99)         Browne (169)         Dahlen           1905         Donlin (.356)         Donlin (124)         Donlin (149)         Devlin           1906         Seymour (.320)         Devlin (76)         Devlin (149)         Devlin           1907         McGann (.298)         Shannon (104)         Shannon (155)         Devlin           1908         Donlin (.334)         Tenney (101)         Donlin (198)         Donlin           1909         Doyle (.302)         Doyle (86)         Doyle (172)         Murray           1910         Snodgrass (.321)         Doyle (97)         Doyle (163)         Devore           1911         Meyers (.332)         Doyle (102)         Doyle (184)         Snodgr           1911         Meyers (.358)         Doyle (98)         Doyle (184)         Snodgr           1911         Meyers (.312)         Burns (100)         Burns (170)         Burns (170)         Burns   | 32) (45) Mertes (47) (59) 54) (38) (30) (48) (57) (61) asss (43) 40) 62) 277 600 400                 |
|--|--|
| 1901         Van Haltren (.335)         Selbach (89)         Van Haltren (186)         Strang           1902         McGann (.300)         Smith (46)         Smith (129)         Smith (199)           1903         Bresnahan (.350)         Browne (105)         Browne (185)         Mertes           1904         McGann (.286)         Browne (99)         Browne (169)         Dahlen           1905         Donlin (.356)         Donlin (124)         Donlin (216)         Devlin           1906         Seymour (.320)         Devlin (76)         Devlin (149)         Devlin           1907         McGann (.298)         Shannon (104)         Shannon (155)         Devlin           1908         Donlin (.334)         Tenney (101)         Donlin (198)         Donlin           1909         Doyle (.302)         Doyle (86)         Doyle (172)         Murray           1910         Snodgrass (.321)         Doyle (97)         Doyle (164)         Murray           1911         Meyers (.332)         Doyle (192)         Doyle (163)         Devore           1911         Meyers (.358)         Doyle (98)         Doyle (184)         Snodgras           1911         Meyers (.358)         Doyle (98)         Doyle (184)         Burns (173)         Bur   | 32) (45) Mertes (47) (59) 54) (38) (30) (48) (57) (61) asss (43) 40) 62) 277 600 400                 |
| 1903         Bresnahan (.350)         Browne (105)         Browne (169)         Merce (169)         Dahlen           1904         McGann (.286)         Browne (99)         Browne (169)         Dahlen           1905         Donlin (.356)         Donlin (124)         Donlin (149)         Devlin           1906         Seymour (.320)         Devlin (76)         Devlin (149)         Devlin           1907         McGann (.298)         Shannon (104)         Shannon (155)         Devlin           1908         Donlin (.334)         Tenney (101)         Donlin (198)         Donlin           1909         Doyle (.302)         Doyle (86)         Doyle (172)         Murray           1910         Snodgrass (.321)         Doyle (86)         Doyle (163)         Devore           1911         Meyers (.332)         Doyle (97)         Doyle (163)         Devore           1911         Meyers (.358)         Doyle (98)         Doyle (163)         Devore           1911         Meyers (.312)         Burns (81)         Burns (173)         Burns (90           1913         Meyers (.312)         Burns (81)         Burns (170)         Burns (90           1914         Burns (.303)         Burns (100)         Burns (180)         Burns (180)  | (45) Mertes (47) (59) 54) (38) (30) (48) (57) (61) aass (43) 40) 62) 277 600 400                     |
| 1904         McGann (.286)         Browne (99)         Browne (169)         Dahlen           1905         Donlin (.356)         Donlin (124)         Donlin (216)         Devlin           1906         Seymour (.320)         Devlin (76)         Devlin (149)         Devlin           1907         McGann (.298)         Shannon (104)         Shannon (155)         Devlin           1908         Donlin (.334)         Tenney (101)         Donlin (198)         Donlin           1909         Doyle (.302)         Doyle (86)         Doyle (172)         Murray           1910         Snodgrass (.321)         Doyle (97)         Doyle (163)         Devore           1911         Meyers (.358)         Doyle (98)         Doyle (163)         Devore           1912         Meyers (.358)         Doyle (98)         Doyle (184)         Snodgr           1913         Meyers (.358)         Doyle (98)         Doyle (184)         Snodgr           1914         Burns (303)         Burns (81)         Burns (173)         Burns (173)         Burns (181)           1914         Burns (303)         Burns (100)         Burns (173)         Burns (181)         Burns (170)         Burns (181)         Burns (170)         Burns (181)         Burns (170)         Burns (   | Mertes (47) (59) (54) (38) (30) (48) (57) (61) (62) (27) (40) (40)                                   |
| 1905         Donlin (.356)         Donlin (124)         Donlin (216)         Devlin (149)           1906         Seymour (.320)         Devlin (76)         Devlin (149)         Devlin (197)           1907         McGann (.298)         Shannon (104)         Shannon (155)         Devlin (198)           1908         Donlin (.334)         Tenney (101)         Donlin (198)         Donlin (198)           1909         Doyle (.302)         Doyle (86)         Doyle (172)         Murray           1910         Snodgrass (.321)         Doyle (97)         Doyle (163)         Devore           1911         Meyers (.332)         Doyle (102)         Doyle (163)         Devore           1912         Meyers (.358)         Doyle (98)         Doyle (184)         Snodgr           1911         Meyers (.312)         Burns (81)         Burns (173)         Burns (90)           1913         Meyers (.303)         Burns (100)         Burns (170)         Burns (90)           1914         Burns (.303)         Burns (105)         Robertson (180)         Kauff (198)           1916         Robertson (.307)         Burns (105)         Robertson (180)         Burns (160)           1918         Youngs (.302)         Burns (103)         Burns (180)         Burn  | (59) (54) (38) (30) (48) (57) (61) ass (43) 440) 622 27) 600 440)                                    |
| 1906         Seymour (.320)         Devlin (76)         Devlin (149)         Devlin           1907         McGann (.298)         Shannon (104)         Shannon (155)         Devlin           1908         Donlin (.334)         Tenney (101)         Donlin (198)         Donlin           1909         Doyle (.302)         Doyle (86)         Doyle (172)         Murray           1910         Snodgrass (.321)         Doyle (97)         Doyle (164)         Murray           1911         Meyers (.332)         Doyle (102)         Doyle (163)         Devore           1912         Meyers (.358)         Doyle (98)         Doyle (164)         Snodgr           1912         Meyers (.358)         Doyle (98)         Doyle (164)         Snodgr           1913         Meyers (.358)         Doyle (98)         Doyle (164)         Snodgr           1914         Burns (.303)         Burns (81)         Burns (173)         Burns (162)           1914         Burns (.303)         Burns (100)         Burns (170)         Burns (162)           1914         Burns (.303)         Burns (100)         Burns (180)         Burns (162)           1916         Robertson (.307)         Burns (105)         Robertson (180)         Kauff (           <  | (54)<br>(38)<br>(30)<br>(48)<br>(57)<br>(61)<br>(61)<br>(62)<br>(62)<br>(62)<br>(60)<br>(60)<br>(60) |
| 1907         McGann (.298)         Shannon (104)         Shannon (155)         Devlin (1908)           1908         Donlin (.334)         Tenney (101)         Donlin (198)         Donlin (198)           1909         Doyle (.302)         Doyle (86)         Doyle (172)         Murray           1910         Snodgrass (.321)         Doyle (97)         Doyle (164)         Murray           1911         Meyers (.332)         Doyle (102)         Doyle (163)         Devore           1912         Meyers (.328)         Doyle (98)         Doyle (184)         Snodgr           1913         Meyers (.312)         Burns (81)         Burns (173)         Burns (10           1914         Burns (.303)         Burns (100)         Burns (170)         Burns (170)           1914         Burns (.303)         Burns (105)         Robertson (180)         Kauff (.308)           1915         Doyle (.320)         Doyle (86)         Doyle (189)         Burns (160)           1916         Robertson (.307)         Burns (103)         Burns (180)         Burns (160)           1917         Kauff (.308)         Burns (103)         Burns (180)         Burns (160)           1918         Youngs (.351)         Burns (80)         Youngs (143)         Burns (162)   | (38)<br>(30)<br>(48)<br>(57)<br>(61)<br>ass (43)<br>40)<br><b>62)</b><br>27)<br>60)<br>40)           |
| 1908         Donlin (.334)         Tenney (101)         Donlin (198)         Donlin (199)           1909         Doyle (.302)         Doyle (86)         Doyle (172)         Murray           1910         Snodgrass (.321)         Doyle (97)         Doyle (164)         Murray           1911         Meyers (.332)         Doyle (102)         Doyle (163)         Devore           1912         Meyers (.358)         Doyle (102)         Doyle (184)         Snodgr           1913         Meyers (.312)         Burns (81)         Burns (173)         Burns (103)         Burns (173)         Burns (173)         Burns (174)         Burns (174)         Burns (175)         Burns (175)         Burns (176)         Burn | (30)<br>(48)<br>(57)<br>(61)<br>ass (43)<br>40)<br><b>62)</b><br>27)<br>60)<br>40)                   |
| 1909         Doyle (.302)         Doyle (86)         Doyle (172)         Murray           1910         Snodgrass (.321)         Doyle (97)         Doyle (164)         Murray           1911         Meyers (.332)         Doyle (102)         Doyle (163)         Devore           1912         Meyers (.358)         Doyle (98)         Doyle (184)         Snodgr           1913         Meyers (.312)         Burns (81)         Burns (173)         Burns (173)           1914         Burns (.303)         Burns (100)         Burns (170)         Burns (173)           1915         Doyle (.320)         Doyle (86)         Doyle (189)         Burns (180)           1916         Robertson (.307)         Burns (105)         Robertson (180)         Burns (180)           1917         Kauff (.308)         Burns (103)         Burns (180)         Burns (180)           1918         Youngs (.302)         Burns (80)         Youngs (143)         Burns (192)           1918         Youngs (.302)         Burns (86)         Burns (162)         Burns (192)           1920         Youngs (.351)         Burns (115)         Youngs (204)         Frisch (211)           1921         Frisch (.341)         Bancroft (117)         Bancroft (209)         Frisch (209) <td>(48)<br/>(57)<br/>(61)<br/>ass (43)<br/>40)<br/><b>62)</b><br/>27)<br/>40)</td>    | (48)<br>(57)<br>(61)<br>ass (43)<br>40)<br><b>62)</b><br>27)<br>40)                                  |
| 1910   Snodgrass (.321)   Doyle (97)   Doyle (164)   Murray  | (57)<br>(61)<br>ass (43)<br>40)<br><b>62)</b><br>27)<br>40)  |
| 1911         Meyers (.332)         Doyle (102)         Doyle (163)         Devored           1912         Meyers (.358)         Doyle (98)         Doyle (184)         Snodgr           1913         Meyers (.312)         Burns (81)         Burns (173)         Burns (60)           1914         Burns (.303)         Burns (100)         Burns (170)         Burns (60)           1915         Doyle (.320)         Doyle (86)         Doyle (189)         Burns (60)           1916         Robertson (.307)         Burns (105)         Robertson (180)         Kauff (60)           1917         Kauff (.308)         Burns (103)         Burns (180)         Burns (180)           1918         Youngs (.302)         Burns (80)         Youngs (143)         Burns (60)           1918         Youngs (.302)         Burns (86)         Burns (162)         Burns (60)           1919         Youngs (.311)         Burns (86)         Burns (162)         Burns (60)           1920         Youngs (.351)         Burns (115)         Youngs (204)         Frisch (711)           1921         Frisch (.341)         Bancroft (117)         Bancroft (209)         Frisch (209)           1922         Snyder (.343)         Bancroft (117)         Bancroft (209)         Frisch  | (61) ass (43) 40) 62) 27) 60)  |
| 1912         Meyers (.358)         Doyle (98)         Doyle (184)         Snodgr           1913         Meyers (.312)         Burns (81)         Burns (173)         Burns (173)           1914         Burns (.303)         Burns (100)         Burns (170)         Burns (170)           1915         Doyle (.320)         Doyle (86)         Doyle (189)         Burns (180)           1916         Robertson (.307)         Burns (105)         Robertson (180)         Kauff (.308)           1917         Kauff (.308)         Burns (103)         Burns (180)         Burns (180)           1918         Youngs (.302)         Burns (80)         Youngs (143)         Burns (192)           1918         Youngs (.302)         Burns (86)         Burns (162)         Burns (192)           1920         Youngs (.311)         Burns (86)         Burns (162)         Burns (192)           1920         Youngs (.351)         Burns (115)         Youngs (204)         Frisch (192)           1921         Frisch (.341)         Bancroft (121)         Frisch (209)         Frisch (192)           1922         Snyder (.343)         Bancroft (117)         Bancroft (209)         Frisch (209)         Frisch (198)           1923         Frisch (.334)         Frisch (121)  | ass (43)<br>40)<br><b>62)</b><br>27)<br>40)  |
| 1913         Meyers (.312)         Burns (81)         Burns (173)         Burns (190)           1914         Burns (.303)         Burns (100)         Burns (170)         Burns (190)           1915         Doyle (.320)         Doyle (86)         Doyle (189)         Burns (190)           1916         Robertson (.307)         Burns (105)         Robertson (180)         Kauff (.180)           1917         Kauff (.308)         Burns (103)         Burns (180)         Burns (180)           1918         Youngs (.302)         Burns (80)         Youngs (143)         Burns (191)           1919         Youngs (.311)         Burns (86)         Burns (162)         Burns (192)           1920         Youngs (.351)         Burns (115)         Youngs (204)         Frisch (192)           1921         Frisch (.341)         Bancroft, Frisch (121)         Frisch (211)         Frisch (192)           1922         Snyder (.343)         Bancroft (117)         Bancroft (209)         Frisch (209)         Frisch (223)           1923         Frisch (.348)         Youngs (121)         Frisch (1223)         Frisch (198)           1924         Youngs (.356)         Frisch (121)         Frisch (198)         Frisch (198)           1925         Frisch (.331)         F   | 40)<br><b>62)</b><br>27)<br>60)<br>40)   |
| 1914         Burns (.303)         Burns (100)         Burns (170)         Burns (170)           1915         Doyle (.320)         Doyle (86)         Doyle (189)         Burns (190)           1916         Robertson (.307)         Burns (105)         Robertson (180)         Kauff (.308)           1917         Kauff (.308)         Burns (103)         Burns (180)         Burns (180)           1918         Youngs (.302)         Burns (80)         Youngs (143)         Burns (192)           1919         Youngs (.311)         Burns (86)         Burns (162)         Burns (192)           1920         Youngs (.351)         Burns (115)         Youngs (204)         Frisch (192)           1921         Frisch (.341)         Bancroft, Frisch (121)         Frisch (211)         Frisch (211)           1922         Snyder (.343)         Bancroft (117)         Bancroft (209)         Frisch (192)           1923         Frisch (.348)         Youngs (121)         Frisch (223)         Frisch (192)           1924         Youngs (.356)         Frisch (121)         Frisch (198)         Frisch (198)           1925         Frisch (.331)         Frisch (89)         Kelly (181)         Frisch (171)           1926         Jackson (.327)         Lindstrom (90)         <   | <b>62)</b><br>27)<br>40)<br>40)  |
| 1915         Doyle (.320)         Doyle (86)         Doyle (189)         Burns (190)           1916         Robertson (.307)         Burns (105)         Robertson (180)         Kauff (.308)           1917         Kauff (.308)         Burns (103)         Burns (180)         Burns (.300)           1918         Youngs (.302)         Burns (80)         Youngs (.143)         Burns (.62)           1919         Youngs (.311)         Burns (86)         Burns (162)         Burns (.62)           1920         Youngs (.351)         Burns (115)         Youngs (204)         Frisch (.621)           1921         Frisch (.341)         Bancroft, Frisch (121)         Frisch (211)         Frisch (.621)           1922         Snyder (.343)         Bancroft (117)         Bancroft (209)         Frisch (.641)           1923         Frisch (.348)         Youngs (121)         Frisch (223)         Frisch (.641)           1924         Youngs (.356)         Frisch (89)         Kelly (181)         Frisch (.761)           1925         Frisch (.331)         Frisch (89)         Kelly (181)         Frisch (.771)           1926         Jackson (.327)         Lindstrom (90)         Frisch (171)         Frisch (.771)           1927         Hornsby (.361)         Hornsby (131) </td <td>27)<br/>40)<br/>40)</td>                                  | 27)<br>40)<br>40)  |
| 1916         Robertson (.307)         Burns (105)         Robertson (180)         Kauff (.308)           1917         Kauff (.308)         Burns (103)         Burns (180)         Burns (180)           1918         Youngs (.302)         Burns (80)         Youngs (143)         Burns (162)           1919         Youngs (.311)         Burns (86)         Burns (162)         Burns (162)           1920         Youngs (.351)         Burns (115)         Youngs (204)         Frisch (1821)           1921         Frisch (.341)         Bancroft, Frisch (121)         Frisch (211)         Frisch (1821)           1922         Snyder (.343)         Bancroft (117)         Bancroft (209)         Frisch (1821)           1923         Frisch (.348)         Youngs (121)         Frisch (223)         Frisch (1821)           1924         Youngs (.356)         Frisch (121)         Frisch (198)         Frisch (188)           1925         Frisch (.331)         Frisch (89)         Kelly (181)         Frisch (188)           1926         Jackson (.327)         Lindstrom (90)         Frisch (171)         Frisch (188)           1927         Hornsby (.361)         Hornsby (131)         Hornsby (205)         Roush           1928         Lindstrom (.358)         Terry (100) <td>40)<br/>40)</td>   | 40)<br>40)   |
| 1917         Kauff (.308)         Burns (103)         Burns (180)         Burns (191)           1918         Youngs (.302)         Burns (80)         Youngs (143)         Burns (191)           1919         Youngs (.311)         Burns (86)         Burns (162)         Burns (162)           1920         Youngs (.351)         Burns (115)         Youngs (204)         Frisch (1921)           1921         Frisch (.341)         Bancroft, Frisch (121)         Frisch (211)         Frisch (1922)           1922         Snyder (.343)         Bancroft (117)         Bancroft (209)         Frisch (1923)           1923         Frisch (.348)         Youngs (121)         Frisch (223)         Frisch (1924)           1924         Youngs (.356)         Frisch (121)         Frisch (198)         Frisch (198)           1925         Frisch (.331)         Frisch (89)         Kelly (181)         Frisch (192)           1925         Frisch (.337)         Lindstrom (90)         Frisch (171)         Frisch (192)           1926         Jackson (.327)         Lindstrom (90)         Frisch (171)         Frisch (192)           1927         Hornsby (.361)         Hornsby (131)         Hornsby (205)         Roush           1928         Lindstrom (.358)         Terry (100)   | 40)  |
| 1918         Youngs (.302)         Burns (80)         Youngs (.143)         Burns (90)           1919         Youngs (.311)         Burns (86)         Burns (162)         Burns (162)           1920         Youngs (.351)         Burns (115)         Youngs (204)         Frisch (121)           1921         Frisch (.341)         Bancroft, Frisch (121)         Frisch (209)         Frisch (192)           1922         Snyder (.343)         Bancroft (117)         Bancroft (209)         Frisch (192)           1923         Frisch (.348)         Youngs (121)         Frisch (223)         Frisch (192)           1924         Youngs (.356)         Frisch (121)         Frisch (198)         Frisch (198)           1925         Frisch (.331)         Frisch (89)         Kelly (181)         Frisch (171)           1926         Jackson (.327)         Lindstrom (90)         Frisch (171)         Frisch (171)           1927         Hornsby (.361)         Hornsby (131)         Hornsby (205)         Roush           1928         Lindstrom (.358)         Terry (100)         Lindstrom (231)         Lindstrom (231)           1929         Terry (.372)         Ott (138)         Terry (226)         4 with (172)           1930         Terry (.401)         Terry (121)  |  |
| 1919         Youngs (.311)         Burns (86)         Burns (162)         Burns (162)           1920         Youngs (.351)         Burns (115)         Youngs (204)         Frisch (121)           1921         Frisch (.341)         Bancroft, Frisch (121)         Frisch (211)         Frisch (121)           1922         Snyder (.343)         Bancroft (117)         Bancroft (209)         Frisch (121)           1923         Frisch (.348)         Youngs (121)         Frisch (223)         Frisch (1223)           1924         Youngs (.356)         Frisch (121)         Frisch (198)         Frisch (198)           1925         Frisch (.331)         Frisch (89)         Kelly (181)         Frisch (171)           1926         Jackson (.327)         Lindstrom (90)         Frisch (171)         Frisch (171)           1927         Hornsby (.361)         Hornsby (131)         Hornsby (205)         Roush           1928         Lindstrom (.358)         Terry (100)         Lindstrom (231)         Lindstrom (231)           1929         Terry (.372)         Ott (138)         Terry (254)         Lindstrom (231)           1930         Terry (.401)         Terry (139)         Terry (254)         Lindstrom (231)           1931         Terry (.349)         Terry (121) <td>(0)</td>  | (0)  |
| 1920         Youngs (.351)         Burns (115)         Youngs (204)         Frisch           1921         Frisch (.341)         Bancroft, Frisch (121)         Frisch (211)         Frisch           1922         Snyder (.343)         Bancroft (117)         Bancroft (209)         Frisch           1923         Frisch (.348)         Youngs (121)         Frisch (223)         Frisch           1924         Youngs (.356)         Frisch (121)         Frisch (198)         Frisch (198)           1925         Frisch (.331)         Frisch (89)         Kelly (181)         Frisch (171)           1926         Jackson (.327)         Lindstrom (90)         Frisch (171)         Frisch (171)           1927         Hornsby (.361)         Hornsby (131)         Hornsby (205)         Roush           1928         Lindstrom (.358)         Terry (100)         Lindstrom (231)         Lindstr           1929         Terry (.372)         Ott (138)         Terry (226)         4 with (198)           1930         Terry (.401)         Terry (139)         Terry (254)         Lindstr           1931         Terry (.349)         Terry (121)         Terry (225)         Ott, Lin           1932         Terry (.350)         Terry (124)         Terry (225)         Ott  | TU/  |
| 1921         Frisch (.341)         Bancroft, Frisch (121)         Frisch (211)         Frisch           1922         Snyder (.343)         Bancroft (117)         Bancroft (209)         Frisch (121)           1923         Frisch (.348)         Youngs (121)         Frisch (223)         Frisch (198)           1924         Youngs (.356)         Frisch (121)         Frisch (198)         Frisch (198)           1925         Frisch (.331)         Frisch (89)         Kelly (181)         Frisch (171)           1926         Jackson (.327)         Lindstrom (90)         Frisch (171)         Frisch (171)           1927         Hornsby (.361)         Hornsby (131)         Hornsby (205)         Roush           1928         Lindstrom (.358)         Terry (100)         Lindstrom (231)         Lindstrom (231)           1929         Terry (.372)         Ott (138)         Terry (226)         4 with (193)           1930         Terry (.401)         Terry (139)         Terry (254)         Lindstrom (231)           1931         Terry (.349)         Terry (121)         Terry (254)         Lindstrom (231)           1932         Terry (.350)         Terry (124)         Terry (225)         Ott, Lindstrom (231)           1933         Terry (.354)         Ott (98)  | 40)  |
| 1921         Frisch (.341)         Bancroft, Frisch (121)         Frisch (211)         Frisch           1922         Snyder (.343)         Bancroft (117)         Bancroft (209)         Frisch (121)           1923         Frisch (.348)         Youngs (121)         Frisch (223)         Frisch (121)           1924         Youngs (.356)         Frisch (121)         Frisch (198)         Frisch (198)           1925         Frisch (.331)         Frisch (89)         Kelly (181)         Frisch (171)           1926         Jackson (.327)         Lindstrom (90)         Frisch (171)         Frisch (171)           1927         Hornsby (.361)         Hornsby (131)         Hornsby (205)         Roush           1928         Lindstrom (.358)         Terry (100)         Lindstrom (231)         Lindstrom (231)           1929         Terry (.372)         Ott (138)         Terry (226)         4 with (18)           1930         Terry (.401)         Terry (139)         Terry (254)         Lindstrom (231)           1931         Terry (.349)         Terry (121)         Terry (254)         Lindstrom (231)           1932         Terry (.350)         Terry (124)         Terry (225)         Ott, Lindstrom (231)           1933         Terry (.354)         Ott (98)   | 34)  |
| 1922         Snyder (.343)         Bancroft (117)         Bancroft (209)         Frisch (198)           1923         Frisch (.348)         Youngs (121)         Frisch (223)         Frisch (198)           1924         Youngs (.356)         Frisch (121)         Frisch (198)         Frisch (198)           1925         Frisch (.331)         Frisch (89)         Kelly (181)         Frisch (171)           1926         Jackson (.327)         Lindstrom (90)         Frisch (171)         Frisch (171)           1927         Hornsby (.361)         Hornsby (131)         Hornsby (205)         Roush           1928         Lindstrom (.358)         Terry (100)         Lindstrom (231)         Lindstr           1929         Terry (.372)         Ott (138)         Terry (226)         4 with (198)           1930         Terry (.401)         Terry (139)         Terry (254)         Lindstr           1931         Terry (.349)         Terry (121)         Terry (213)         Jackso           1932         Terry (.350)         Terry (124)         Terry (225)         Ott, Lindstr           1933         Terry (.322)         Ott (98)         Ott (164)         Ott (10           1934         Terry (.354)         Ott (119)         Terry (213)         Moore <td></td>   |  |
| 1923         Frisch (.348)         Youngs (121)         Frisch (223)         Frisch (198)           1924         Youngs (.356)         Frisch (121)         Frisch (198)         Frisch (198)           1925         Frisch (.331)         Frisch (89)         Kelly (181)         Frisch (171)           1926         Jackson (.327)         Lindstrom (90)         Frisch (171)         Frisch (171)           1927         Hornsby (.361)         Hornsby (131)         Hornsby (205)         Roush           1928         Lindstrom (.358)         Terry (100)         Lindstrom (231)         Lindstr           1929         Terry (.372)         Ott (138)         Terry (226)         4 with (198)           1930         Terry (.401)         Terry (139)         Terry (254)         Lindstr           1931         Terry (.349)         Terry (121)         Terry (213)         Jackso           1932         Terry (.350)         Terry (124)         Terry (225)         Ott, Lin           1933         Terry (.322)         Ott (98)         Ott (164)         Ott (10           1934         Terry (.354)         Ott (119)         Terry (213)         Moore   |  |
| 1924         Youngs (.356)         Frisch (121)         Frisch (198)         Frisch (198)           1925         Frisch (.331)         Frisch (89)         Kelly (181)         Frisch (198)           1926         Jackson (.327)         Lindstrom (90)         Frisch (171)         Frisch (171)           1927         Hornsby (.361)         Hornsby (131)         Hornsby (205)         Roush           1928         Lindstrom (.358)         Terry (100)         Lindstrom (231)         Lindstr           1929         Terry (.372)         Ott (138)         Terry (226)         4 with (198)           1930         Terry (.401)         Terry (139)         Terry (254)         Lindstr           1931         Terry (.349)         Terry (121)         Terry (213)         Jackso           1932         Terry (.350)         Terry (124)         Terry (225)         Ott, Lin           1933         Terry (.322)         Ott (98)         Ott (164)         Ott (10           1934         Terry (.354)         Ott (119)         Terry (213)         Moore   |  |
| 1925         Frisch (.331)         Frisch (89)         Kelly (181)         Frisch (1926)           1926         Jackson (.327)         Lindstrom (90)         Frisch (171)         Frisch (172)           1927         Hornsby (.361)         Hornsby (131)         Hornsby (205)         Roush           1928         Lindstrom (.358)         Terry (100)         Lindstrom (231)         Lindstr           1929         Terry (.372)         Ott (138)         Terry (226)         4 with (1930)           1930         Terry (.401)         Terry (139)         Terry (254)         Lindstr           1931         Terry (.349)         Terry (121)         Terry (213)         Jackso           1932         Terry (.350)         Terry (124)         Terry (225)         Ott, Lin           1933         Terry (.322)         Ott (98)         Ott (164)         Ott (10           1934         Terry (.354)         Ott (119)         Terry (213)         Moore   |  |
| 1926         Jackson (.327)         Lindstrom (90)         Frisch (171)         Frisch (171)           1927         Hornsby (.361)         Hornsby (131)         Hornsby (205)         Roush           1928         Lindstrom (.358)         Terry (100)         Lindstrom (231)         Lindstr           1929         Terry (.372)         Ott (138)         Terry (226)         4 with (172)           1930         Terry (.401)         Terry (139)         Terry (254)         Lindstr           1931         Terry (.349)         Terry (121)         Terry (213)         Jackso           1932         Terry (.350)         Terry (124)         Terry (225)         Ott, Lin           1933         Terry (.322)         Ott (98)         Ott (164)         Ott (10           1934         Terry (.354)         Ott (119)         Terry (213)         Moore   |  |
| 1927         Hornsby (.361)         Hornsby (131)         Hornsby (205)         Roush           1928         Lindstrom (.358)         Terry (100)         Lindstrom (231)         Lindstr           1929         Terry (.372)         Ott (138)         Terry (226)         4 with (100)           1930         Terry (.401)         Terry (139)         Terry (254)         Lindstr           1931         Terry (.349)         Terry (121)         Terry (213)         Jackso           1932         Terry (.350)         Terry (124)         Terry (225)         Ott, Lin           1933         Terry (.322)         Ott (98)         Ott (164)         Ott (10           1934         Terry (.354)         Ott (119)         Terry (213)         Moore  |  |
| 1928         Lindstrom (.358)         Terry (100)         Lindstrom (231)         Lindstrom (231)           1929         Terry (.372)         Ott (138)         Terry (226)         4 with 0           1930         Terry (.401)         Terry (139)         Terry (254)         Lindstr           1931         Terry (.349)         Terry (121)         Terry (213)         Jackso           1932         Terry (.350)         Terry (124)         Terry (225)         Ott, Lin           1933         Terry (.322)         Ott (98)         Ott (164)         Ott (10           1934         Terry (.354)         Ott (119)         Terry (213)         Moore  |  |
| 1929         Terry (.372)         Ott (138)         Terry (226)         4 with 0           1930         Terry (.401)         Terry (139)         Terry (254)         Lindstr           1931         Terry (.349)         Terry (121)         Terry (213)         Jackso           1932         Terry (.350)         Terry (124)         Terry (225)         Ott, Lin           1933         Terry (.322)         Ott (98)         Ott (164)         Ott (10           1934         Terry (.354)         Ott (119)         Terry (213)         Moore  | om (15)  |
| 1931       Terry (.349)       Terry (121)       Terry (213)       Jackso         1932       Terry (.350)       Terry (124)       Terry (225)       Ott, Lin         1933       Terry (.322)       Ott (98)       Ott (164)       Ott (10         1934       Terry (.354)       Ott (119)       Terry (213)       Moore   | 10)  |
| 1932         Terry (.350)         Terry (124)         Terry (225)         Ott, Lin           1933         Terry (.322)         Ott (98)         Ott (164)         Ott (10           1934         Terry (.354)         Ott (119)         Terry (213)         Moore  | om (15)  |
| 1933       Terry (.322)       Ott (98)       Ott (164)       Ott (10         1934       Terry (.354)       Ott (119)       Terry (213)       Moore   | ı, Fullis (13)   |
| 1934 Terry (.354) Ott (119) Terry (213) Moore  | dstrom (6)   |
|  |  |
| 1935 Terry (.341) Ott (113) Terry, Leiber (203) Terry (  | (5)  |
| ,  | ')   |
| 1936 Ott (.328) Ott (120) Moore (205) Whiteh   | ead (14)   |
| 1937 Ripple (.317) Ott (99) Moore (180) 3 with (   | 7)   |
| 1938 Ott (.311) <b>Ott (116)</b> Ott (164) Myatt (   | 10)  |
| 1939 Bonura (.321) Ott (85) Demaree (170) Moore  | .5)  |
| 1940 Demaree (.302) Ott (89) Whitehead (160) Whiteh  | ead (9)  |
| 1941 Bartell (.303) Rucker (95) Rucker (179) Rucker  |  |
| 1942 Mize (.305) <b>Ott (118)</b> Mize (165) Werber  | (9)  |
| 1943 Witek (.314) Witek (68) Witek (195) Ott (7)   |  |
| 1944 Medwick (.337) Ott (91) Medwick (165) Kerr (1   | 1)   |
|  | nn,Rucker (7)  |
| 1946 Mize (.337) Mize (70) Marshall (144) Blattne  | r (12)   |
| 1947 Cooper (.305) <b>Mize (137)</b> Mize (177) Rigney   | ( - )  |
| 1948 Gordon (.299) Lockman (117) Lockman (167) Kerr (9   |  |
| 1949 Thomson (.309) Thomson (99) Thomson (198) Lockma  |  |
|  |  |
|  | n (12)<br>Dark (9)   |
| 1952 Dark (.301) Lockman (99) Dark (177) Dark (6   | n (12)<br>Dark (9)<br>vin (12)   |
| 1953 Mueller (.333) Dark (126) Dark (194) Dark (7  | n (12)<br>Dark (9)<br>vin (12)   |
| 1954 <b>Mays (.345)</b> Mays (119) <b>Mueller (212)</b> Mays (   | Dark (9)<br>vin (12)<br>)  |
| 1955 Mays (.319) <b>Mays (123)</b> Mays, Mueller (185) Mays (2   | Dark (9) vin (12) )  |
| 1956 Brandt (.299) Mays (101) Mays (171) <b>Mays</b> (   | Dark (9) vin (12) ) ) )  |
| 1957 Mays (.333) Mays (112) Mays (195) <b>Mays</b> (   | Dark (9) vin (12) ) ) ) ) ) ) ) )  |
| 1958 Mays (.347) <b>Mays (121)</b> Mays (208) <b>Mays (</b>  | Dark (9) Vin (12) ) ) ) ) ) (4)  |
| 1959 Cepeda (.317) Mays (125) Cepeda (192) <b>Mays (</b>   | Dark (9) Vin (12) ) ) ) ) ) (4) (40)   |

|              |                                       | YEARLY BAT                             | TING LEADERS                       |                                  |
|--------------|---------------------------------------|--|------------------------------------|----------------------------------|
| Year         | Average                               | Runs                                   | Hits                               | Stolen Bases                     |
| 1960         | Mays (.319)                           | Mays (107)                             | Mays (199)                         | Mays (25)                        |
| 1961         | Cepeda (.311)                         | Mays (129)                             | Cepeda (182)                       | Mays (18)                        |
| 1962         | F. Alou (.316)                        | Mays (130)                             | Cepeda (191)                       | Mays (18)                        |
| 1963         | Cepeda (.316)                         | Mays (115)                             | Mays (187)                         | F. Alou (11)                     |
| 1964         | Cepeda (.304)                         | Mays (121)                             | Mays (171)                         | Mays (19)                        |
| 1965         | Mays (.317)                           | Mays (118)                             | Mays, Hart (177)                   | M. Alou (10)                     |
| 1966<br>1967 | McCovey (.295)<br>J. Alou (.292)      | Mays (99)<br>Hart (98)                 | Hart (165)<br>Hart (167)           | Fuentes (6)<br>Mays (6)          |
| 1968         | McCovey (.293)                        | Mays (84)                              | McCovey (153)                      | Bo. Bonds (16)                   |
| 1969         | McCovey (.320)                        | Bo. Bonds (102)                        | Bo. Bonds (161)                    | Bo. Bonds (45)                   |
| 1970         | Bo. Bonds (.302)                      | Bo. Bonds (134)                        | Bo. Bonds (200)                    | Bo. Bonds (48)                   |
| 1971         | Bo. Bonds (.288)                      | Bo. Bonds (110)                        | Bo. Bonds (178)                    | Bo. Bonds (26)                   |
| 1972<br>1973 | Speier (.269)                         | Bo. Bonds (118)                        | Bo. Bonds (162)                    | Bo. Bonds (44)                   |
| 1973         | Maddox (.319)<br>Mathews (.287)       | <b>Bo. Bonds (131)</b><br>Mathews (87) | Maddox (187)<br>Mathews (161)      | Bo. Bonds (43)<br>Bo. Bonds (41) |
| 1975         | Joshua (.318)                         | Thomas (99)                            | Joshua (161)                       | Thomas (28)                      |
| 1976         | Mathews (.279)                        | Mathews (79)                           | Mathews (164)                      | 3 with (12)                      |
| 1977         | Madlock (.302)                        | Thomas (75)                            | Madlock (161)                      | Thomasson (18)                   |
| 1978         | Madlock (.309)                        | J. Clark (90)                          | J. Clark (181)                     | Madlock (16)                     |
| 1979         | J. Clark (.273)                       | North (87)                             | J. Clark (144)                     | North (58)                       |
| 1980         | J. Clark (.284)                       | J. Clark (77)                          | Evans (147)                        | North (45)                       |
| 1981         | May (.310)                            | J. Clark (60)                          | Herndon (105)                      | North (26)                       |
| 1982<br>1983 | Morgan (.289)                         | J. Clark (90)                          | Davis (167)<br>Evans (154)         | Morgan, Davis (24)               |
| 1984         | Leonard (.279)<br>C. Davis (.315)     | Evans (94)<br>C. Davis (87)            | C. Davis (157)                     | LeMaster (39)<br>Gladden (31)    |
| 1985         | C. Davis (.270)                       | Gladden (64)                           | C. Davis (137)                     | Gladden (32)                     |
| 1986         | C. Davis (.278)                       | Thompson (73)                          | Thompson (149)                     | Gladden (27)                     |
| 1987         | W. Clark (.308)                       | W. Clark (89)                          | W. Clark (163)                     | 3 with (16)                      |
| 1988         | Butler (.287)                         | Butler (109)                           | Butler (163)                       | Butler (43)                      |
| 1989         | W. Clark (.333)                       | W. Clark (104)                         | W. Clark (194)                     | Butler (31)                      |
| 1990         | Butler (.309)                         | Butler (108)                           | Butler (192)                       | Butler (51)                      |
| 1991         | McGee (.312)                          | W. Clark (84)                          | W. Clark (170)                     | Felder (21)                      |
| 1992<br>1993 | W. Clark (.300)<br>Ba. Bonds (.336)   | W. Clark (69)<br>Ba. Bonds (129)       | W. Clark (154)<br>Ba. Bonds (181)  | Lewis (28)<br>Lewis (46)         |
| 1994         | Ba. Bonds (.312)                      | Ba. Bonds (89)                         | Ba. Bonds (122)                    | Lewis (30)                       |
| 1995         | Ba. Bonds (.294)                      | Ba. Bonds (109)                        | Ba. Bonds (149)                    | Ba. Bonds (31)                   |
| 1996         | Ba. Bonds (.308)                      | Ba. Bonds (122)                        | Ba. Bonds (129)                    | Ba. Bonds (40)                   |
| 1997         | Mueller (.292)                        | Ba. Bonds (123)                        | Ba. Bonds (155)                    | Ba. Bonds (37)                   |
| 1998         | Ba. Bonds (.303)                      | Ba. Bonds (120)                        | Ba. Bonds (167)                    | Ba. Bonds (28)                   |
| 1999         | Mayne (.301)                          | Benard (100)                           | Benard (163)                       | Benard (27)                      |
| 2000         | Kent (.334)                           | Ba. Bonds (129)                        | Kent (196)                         | Benard (22)                      |
| 2001<br>2002 | Ba. Bonds (.328)<br>Ba. Bonds (.370)  | Ba. Bonds (129)<br>Ba. Bonds (117)     | <b>Aurilia (206)</b><br>Kent (195) | Ba. Bonds (13)<br>Goodwin (16)   |
| 2002         | Ba. Bonds (.341)                      | Ba. Bonds (111)                        | Grissom (176)                      | Grissom (11)                     |
| 2004         | Ba. Bonds (.362)                      | Ba. Bonds (129)                        | Grissom (157)                      | Durham (10)                      |
| 2005         | Mo. Alou (.321)                       | Feliz (69)                             | Vizquel (154)                      | Vizquel (22)                     |
| 2006         | Mo. Alou (.301)                       | Vizquel (88)                           | Vizquel (171)                      | Vizquel (24)                     |
| 2007         | Winn (.300)                           | Ba. Bonds (75)                         | Winn (178)                         | Roberts (31)                     |
| 2008         | Winn (.306)                           | Winn (84)                              | Winn (183)                         | Winn (25)                        |
| 2009         | Sandoval (.330)                       | Sandoval (79)                          | Sandoval (189)                     | Winn (16)                        |
| 2010         | Huff (.290)                           | Huff (100)                             | Huff (165)                         | Torres (26)                      |
| 2011         | Huff (.246)                           | Sandoval (55)                          | Sandoval (134)                     | Torres (19)                      |
| 2012<br>2013 | <b>Posey (.336)</b><br>Scutaro (.297) | Pagan (95)<br>Pence (91)               | Posey (178)<br>Pence (178)         | Pagan (29)<br>Pence (22)         |
| 2013         | Posey (.311)                          | Pence (106)                            | Pence (180)                        | Blanco/Pagan (16)                |
| 2015         | Posey (.318)                          | Duffy (77)                             | Posey (177)                        | Aoki (14)                        |
| 2016         | Pence (.289)                          | Posey (82)                             | Posey (155)                        | Pagan (15)                       |
| 2017         | Posey (.320)                          | Span (73)                              | Posey (158)                        | Núñez (18)                       |
| 2018         | McCutchen (.255)                      | McCutchen (65)                         | Crawford (135)                     | McCutchen (13)                   |
| 2019         | Pillar (.264)                         | Pillar (82)                            | Pillar (157)                       | Pillar (14)                      |
| 2020         | Solano (.326)                         | Yastrzemski (39)                       | Solano (62)                        | Slater (8)                       |
| 2021         | Posey (.304)                          | Crawford (79)                          | Crawford (144)                     | Slater (15)                      |

| Year | Doubles                 | Triples             | Home Runs           | RBI               |
|------|-------------------------|---------------------|---------------------|-------------------|
| 1900 | Van Haltren (30)        | Hickman (17)        | Hickman (9)         | Hickman (91)      |
| 1901 | Selbach (29)            | 4 with (6)          | Davis (7)           | Ganzel (66)       |
| 1902 | Lauder (20)             | McGann (7)          | Brodie (3)          | Lauder (44)       |
| 1903 | Mertes (32)             | Mertes (14)         | Mertes (7)          | Mertes (104)      |
| 1904 | Mertes (28)             | Mertes (11)         | McGann (6)          | Dahlen (80)       |
|      |                         | Mertes (17)         |                     | • •               |
| 1905 | Donlin (31)             |                     | Dahlen, Donlin (8)  | Mertes (108)      |
| 1906 | Devlin (23)             | McGann, Devlin (8)  | Seymour, Strang (4) | Devlin (65)       |
| 1907 | Seymour (25)            | Browne (10)         | Browne (5)          | Seymour (75)      |
| 1908 | Donlin (26)             | Donlin (13)         | Donlin (6)          | Donlin (106)      |
| 1909 | Doyle (27)              | Murray (12)         | Murray (7)          | Murray (91)       |
| 1910 | Merkle (35)             | Merkle, Doyle (14)  | Doyle (8)           | Murray (87)       |
| 1911 | Murray, Snodgrass (27)  | Doyle (25)          | Doyle (13)          | Devore (61)       |
| 1912 | Doyle (33)              | Murray (20)         | Merkle (11)         | Murray (92)       |
| 1913 | Burns (37)              | Merkle, Shafer (12) | Doyle, Shafer (5)   | Doyle (73)        |
| 1914 | Burns (35)              | Burns (10)          | Merkle (7)          | Fletcher (79)     |
| 1915 | Doyle (40)              | Burns (14)          | Merkle, Doyle (4)   | Fletcher (74)     |
| 1916 | Doyle, Burns (24)       | Kauff (15)          | Robertson (14)      | Kauff (74)        |
| 1917 | Burns (25)              | Burns (13)          | Robertson (12)      | Zimmerman (102)   |
| 1918 | Burns (22)              | Zimmerman (10)      | Burns (4)           | Zimmerman (56)    |
| 1919 |                         |                     |                     | Kauff (67)        |
| 1717 | Youngs (31)             | Doyle (10)          | Kauff (10)          | Kauli (07)        |
| 1920 | Burns (35)              | Youngs (14)         | Kelly (11)          | Kelly (94)        |
| 1921 | Kelly (42)              | Frisch (17)         | Kelly (23)          | Kelly (122)       |
| 1922 | Bancroft (41)           | Meusel (17)         | Kelly (17)          | Meusel (132)      |
| 1923 | Bancroft, Youngs (33)   | Meusel (14)         | Meusel (19)         | Meusel (125)      |
| 1924 | Kelly (37)              | Frisch (15)         | Kelly (21)          | Kelly (136)       |
| 1925 | Meusel (35)             | Lindstrom (12)      | Meusel (21)         | Meusel (111)      |
| 1926 | Frisch (29)             | Meusel (10)         | Kelly (13)          | Kelly (80)        |
| 1927 | Lindstrom (36)          | Terry (13)          | Hornsby (26)        | Hornsby (125)     |
| 1928 | Lindstrom (39)          | Terry (11)          | Ott (18)            | Lindstrom (107)   |
| 1929 | Terry (39)              | Jackson (12)        | Ott (42)            | Ott (151)         |
|      |                         |                     |                     |                   |
| 1930 | Terry, Lindstrom (39)   | Terry (15)          | Ott (25)            | Terry (129)       |
| 1931 | Terry (43)              | Terry (20)          | Ott (29)            | Ott (115)         |
| 1932 | Terry (42)              | Terry (11)          | Ott (38)            | Ott (123)         |
| 1933 | Ott (36)                | Vergez (6)          | Ott (23)            | Ott (103)         |
| 1934 | Moore (37)              | Ott (10)            | Ott (35)            | Ott (135)         |
| 1935 | Leiber (37)             | Jackson (12)        | Ott (31)            | Ott (114)         |
| 1936 | Whitehead, Bartell (31) | Moore (9)           | Ott (33)            | Ott (135)         |
| 1937 | Bartell (38)            | Moore (10)          | Ott (31)            | Ott (95)          |
| 1938 | Bartell, Danning (26)   | Ott, Moore (6)      | Ott (36)            | Ott (116)         |
| 1939 | Danning (28)            | Jurges (11)         | Ott (27)            | Bonura (85)       |
| 1940 | Danning (34)            | Whitehead,          | Ott (19)            | Young (101)       |
| 1740 | Barrining (04)          | Demaree (6)         | Stt (17)            | roung (101)       |
| 1941 | Rucker (38)             | Rucker (9)          | Ott (27)            | Young (104)       |
| 1942 | Mize (25)               | Mize, Barna (7)     | Ott (30)            | Mize (110)        |
| 1943 | Medwick (20)            | Gordon (11)         | Ott (18)            | Gordon (63)       |
| 1944 | Kerr (31)               | Weintraub (9)       | Ott (16)            | Medwick (85)      |
| 1945 | Ott (23)                | Rucker (11)         | Ott (21)            | Ott (79)          |
| 1946 |                         | Blattner (6)        |                     |                   |
|      | Kerr (20)               | Gordon, Cooper (8)  | Mize (22)           | Mize (70)         |
| 1947 | Mize, Thomson (26)      |                     | Mize (51)           | Mize (138)        |
| 1948 | Mize, Gordon (26)       | Lockman (10)        | Mize (40)           | Mize (125)        |
| 1949 | Thomson (35)            | Thomson (9)         | Thomson (27)        | Thomson (109)     |
| 1950 | Dark (36)               | Thomson (7)         | Thomson (25)        | Thomson (91)      |
| 1951 | Dark (41)               | Irvin (11)          | Thomson (32)        | Irvin (121)       |
| 1952 | Dark, Thomson (29)      | Thomson (14)        | Thomson (24)        | Thomson (108)     |
| 1953 | Dark (41)               | Thompson (8)        | Thomson (26)        | Thomson (106)     |
| 1954 | Mueller (35)            | Mays (13)           | Mays (41)           | Mays (110)        |
| 1955 | Mueller (21)            | Mays (13)           | Mays (51)           | Mays (127)        |
| 1956 | Mays (27)               | Mays, Brandt (8)    | Mays (36)           | Mays (84)         |
| 1957 | Spencer (31)            | Mays (20)           | Mays (35)           | Mays (97)         |
| 1958 | Cepeda (38)             | Mays (11)           | Mays (29)           | Mays, Cepeda (96) |
| 1959 | Mays (43)               | Mays, McCovey (5)   | Mays (34)           | Cepeda (105)      |
|      | - ) - 1                 | . , . , , ,         | .,                  | -p                |

| 1974<br>1975<br>1976<br>1977<br>1978<br>1979                                 | Maddox (31)<br>Speier (30)<br>Mathews (28)<br>Madlock (28)<br>J. Clark (46)<br>J. Clark (25)  | Bo. Bonds (8) Joshua (10) Thomasson (5) Thomas (10) Herndon (9) Metzger (8)   | Bo. Bonds (21) Mathews (12) Murcer (23) McCovey (28) J. Clark (25) Ivie (27)   | Mathews (82)<br>Murcer (91)<br>Murcer (90)<br>McCovey (86)<br>J. Clark (98)<br>Ivie (89)   |  |  |
|--|---|---|--|--|--|--|
| 1980<br>1981<br>1982<br>1983<br>1984<br>1985<br>1986<br>1987<br>1988<br>1989 | Evans (23) Cabell (20) J. Clark (30) Evans (29) Brenly (28) C. Davis (25) Maldonado (31) W. Clark, Leonard (29) W. Clark (31) W. Clark (38)   | Herndon (11) Herndon (8) C. Davis (6) Leonard (7) C. Davis (6) Gladden (8) 7 with (3) 3 with (5) Butler (9) Thompson (11) | J. Clark (22) J. Clark (17) J. Clark (27) Evans (30) C. Davis, Leonard (21) Brenly (19) Maldonado (18) W. Clark (35) W. Clark (29) Mitchell (47)               | J. Clark (82) J. Clark (53) J. Clark (103) Leonard (87) Leonard (86) Leonard (62) Maldonado (85) W. Clark (91) W. Clark (109) Mitchell (127) |  |  |
| 1990<br>1991<br>1992   | M. Williams (27)<br>W. Clark (32)<br>W. Clark (40)  | Butler (9)<br>W. Clark (7)<br>M. Williams,<br>Manwaring (5)   | Mitchell (35)<br>M. Williams (34)<br>M. Williams (20)  | <b>M. Williams (122)</b><br>W. Clark (116)<br>W. Clark (73)  |  |  |
| 1993<br>1994<br>1995<br>1996<br>1997<br>1998                                 | Ba. Bonds (38) Ba. Bonds (18) Ba. Bonds (30) Ba. Bonds (27) Kent (38) Ba. Bonds (44) Kent (40)  | Lewis (7) Lewis (9) Ba. Bonds (7) Benard (4) Vizcaino (7) Ba. Bonds (7) Benard (5)  | Ba. Bonds (46) M. Williams (43) Ba. Bonds (33) Ba. Bonds (42) Ba. Bonds (40) Ba. Bonds (37) Ba. Bonds (34)   | Ba. Bonds (123) M. Williams (96) Ba. Bonds (104) Ba. Bonds (129) Kent (121) Kent (128) Kent (101)  |  |  |
| 2000<br>2001<br>2002<br>2003<br>2004<br>2005<br>2006<br>2007<br>2008<br>2009 | Kent (41)<br>Kent (49)<br>Kent (42)<br>Grissom (33)<br>Feliz (33)<br>Matheny (34)<br>Feliz (35)<br>Winn (42)<br>Winn (38)<br>Sandoval (44)    | Kent (7) Kent (6) R. Sanders (6) Durham (5) Durham (8) Winn (5) Finley (12) Roberts (9) Lewis (11) Torres (8)             | Ba. Bonds (49)  Ba. Bonds (73)  Ba. Bonds (46)  Ba. Bonds (45)  Ba. Bonds (45)  Feliz (20)  Ba. Bonds, Durham (26)  Ba. Bonds (28)  Molina (16)  Sandoval (25) | Kent (125) Ba. Bonds (137) Ba. Bonds (110) Ba. Bonds (90) Ba. Bonds (101) Feliz (81) Feliz (98) Molina (81) Molina (95) Sandoval (90)        |  |  |
| 2010<br>2011<br>2012<br>2013<br>2014<br>2015<br>2016<br>2017<br>2018<br>2019 | Torres (43) Huff (27) Posey (39) Belt (39) Morse (32) Belt, Crawford (33) Belt (41) Crawford, Posey (34) Crawford, McCutchen (28) Pillar (37) | Torres (8) Beltran (4) Pagan (15) Blanco (6) Crawford/Pence (10) Duffy (6) Crawford (11) 3 with (5) Hanson (5) 5 with (3) | Huff (26) Sandoval (23) Posey (24) Pence (27) Posey (22) Crawford (21) Belt (17) Belt (18) Longoria (16) Pillar, Yastrzemski (21)                              | Huff (86) Sandoval (70) Posey (103) Pence (99) Posey (89) Posey (95) Crawford (84) Crawford (77) McCutchen (55) Pillar (87)                  |  |  |
| 2020<br>2021   | Solano (15)<br>Crawford (30)  | Yastrzemski (4)<br>Duggar (5)   | Flores (12)<br>Belt (29)   | Yastrzemski (35)<br>Crawford (90)  |  |  |
| Bold denotes league leader SFGIANTS.COM                                      |   |   |  |  |  |  |

YEARLY BATTING LEADERS

**Home Runs** 

Mays (29)

Mays (49)

Mays (47)

Mays (52)

Mays (37)

McCovey (31)

McCovey (36)

McCovey (45)

McCovey (39)

Bo. Bonds (33)

Kingman (29)

Bo. Bonds (39)

Bo. Bonds (21)

Cepeda (46)

McCovey (44)

RBI

Mays (103)

Mays (141)

Mays (103)

Mays (111)

Mays (112)

Mays (103)

McCovey (105)

McCovey (126)

McCovey (126)

Kingman (83)

Bo. Bonds (96)

Mathews (82)

Bo. Bonds (102)

Hart (99)

Cepeda (142)

Triples

Mays (12)

3 with (4)

Pagan (6)

F. Alou (9)

Mays (9)

Lanier (9)

Hart (7)

McCovey (6)

Bo. Bonds (6)

Bo. Bonds (10)

3 with (6)

Maddox (7)

Bo. Bonds (8)

Bo. Bonds, Mays (5)

Maddox, Mathews (10)

Year

1960

1961

1962

1963

1964

1965

1966

1967

1968

1969

1970

1971

1972

1973

1974

**Doubles** 

Mays (36)

Mays (32)

Mays (36)

Mays (21)

Mays (29)

Hart (26)

Mays (20)

McCovey (26)

McCovey (39)

Bo. Bonds (32)

Bo. Bonds (34)

Fuentes (33)

Maddox (31)

Cepeda (33)

Cepeda (27)

## Giants Yearly Pitching Leaders (1900-2021)

| Year         | Wins                          | ERA                              | Innings                       | Strikeouts                          |
|--------------|-------------------------------|----------------------------------|-------------------------------|-------------------------------------|
| 1900         | Carrick (19)                  | Carrick, Hawley (3.53)           | Carrick (342)                 | Hawley (80)                         |
| 1901         | Mathewson (20)                | Mathewson (2.41)                 | Taylor (353)                  | Mathewson (221)                     |
| 1902         | Mathewson (14)                | McGinnity (2.06)                 | Mathewson (277)               | Mathewson (159)                     |
| 1903         | McGinnity (31)                | Mathewson (2.26)                 | McGinnity (434)               | Mathewson (267)                     |
| 1904         | McGinnity (35)                | McGinnity (1.61)                 | McGinnity (408)               | Mathewson (212)                     |
| 1905         | Mathewson (32)                | Mathewson (1.27)                 | Mathewson (339)               | Mathewson (206)                     |
| 1906         | McGinnity (27)                | Taylor (2.20)                    | McGinnity (340)               | Ames (156)                          |
| 1907         | Mathewson (24)                | Mathewson (2.00)                 | Mathewson (315)               | Mathewson (178)                     |
| 1908         | Mathewson (37)                | Mathewson (1.43)                 | Mathewson (391)               | Mathewson (259)                     |
| 1909         | Mathewson (25)                | Mathewson (1.14)                 | Mathewson (275)               | Mathewson (149)                     |
| 1910         | Mathewson (27)                | Mathewson (1.90)                 | Mathewson (318)               | Mathewson (184)                     |
| 1911         | Mathewson (26)                | Mathewson (1.99)                 | Mathewson (307)               | Marquard (237)                      |
| 1912         | Marquard (26)                 | Tesreau (1.96)                   | Mathewson (310)               | Marquard (175)                      |
| 1913         | Mathewson (25)                | Mathewson (2.06)                 | Mathewson (306)               | Tesreau (167)                       |
| 1914         | Tesreau (26)                  | Tesreau (2.38)                   | Tesreau (322)                 | Tesreau (189)                       |
| 1915         | Tesreau (19)                  | Tesreau (2.29)                   | Tesreau (306)                 | Tesreau (176)                       |
| 1916         | Perritt (18)                  | Perritt (2.62)                   | Tesreau (268)                 | Perritt, Benton (115)               |
| 1917<br>1918 | Schupp (21)<br>Perritt (18)   | Perritt (1.88)<br>Sallee (2.25)  | Schupp (272)<br>Perritt (233) | Schupp (147) Perritt (40)           |
| 1918         | J. Barnes (25)                | Toney (1.84)                     | J. Barnes (296)               | Perritt (60)<br>J. Barnes (92)      |
|              |                               | •                                |                               |                                     |
| 1920<br>1921 | Toney, Nehf (21)<br>Nehf (20) | Toney (2.65)<br>J. Barnes (3.10) | J. Barnes (293)<br>Nehf (261) | Toney (81)<br>Nehf (67)             |
| 1921         | Nehf (19)                     | Ryan (3.00)                      | Nehf (268)                    | Ryan (75)                           |
| 1923         | Ryan, Scott (16)              | McQuillan (3.40)                 | McQuillan (230)               | Bentley (80)                        |
| 1924         | V. Barnes, Bentley (16)       | McQuillan (2.69)                 | V. Barnes (229)               | Nehf (72)                           |
| 1925         | V. Barnes (15)                | Scott (3.15)                     | Scott (240)                   | Scott (87)                          |
| 1926         | Fitzsimmons (14)              | Fitzsimmons (2.88)               | Scott (226)                   | Scott (82)                          |
| 1927         | Grimes (19)                   | Grimes (3.53)                    | Grimes (260)                  | Grimes (102)                        |
| 1928         | Benton (25)                   | Benton (2.73)                    | Benton (310)                  | Benton (90)                         |
| 1929         | Hubbell (18)                  | Walker (3.08)                    | Hubbell (268)                 | Hubbell (106)                       |
| 1930         | Fitzsimmons (19)              | Hubbell (3.87)                   | Walker (245)                  | Hubbell (117)                       |
| 1931         | Fitzsimmons (18)              | Walker (2.26)                    | Fitzsimmons (254)             | Hubbell (156)                       |
| 1932         | Hubbell (18)                  | Hubbell (2.50)                   | Hubbell (284)                 | Hubbell (137)                       |
| 1933         | Hubbell (23)                  | Hubbell (1.66)                   | Hubbell (309)                 | Hubbell (156)                       |
| 1934         | Schumacher (23)               | Hubbell (2.30)                   | Hubbell (313)                 | Hubbell (118)                       |
| 1935         | Hubbell (23)                  | Schumacher (2.89)                | Hubbell (303)                 | Hubbell (150)                       |
| 1936         | Hubbell (26)                  | Hubbell (2.31)                   | Hubbell (304)                 | Hubbell (123)                       |
| 1937         | Hubbell (22)                  | Melton (2.61)                    | Hubbell (262)                 | Hubbell (159)                       |
| 1938<br>1939 | Gumbert (15)<br>Gumbert (18)  | Hubbell (3.07)                   | Melton (243)                  | Hubbell (104)                       |
|              |                               | Hubbell (2.75)                   | Gumbert (244)                 | Melton (95)                         |
| 1940         | Schumacher (13)               | Schumacher (3.25)                | Gumbert (237)                 | Schumacher (123)                    |
| 1941         | Schumacher (12)               | Schumacher (3.36)                | Schumacher (206)              | Melton (100)                        |
| 1942<br>1943 | Lohrman (13)<br>Adams (11)    | Lohrman (2.56)                   | Schumacher (216)              | Melton, Hubbell (61)                |
| 1943         | Voiselle (21)                 | Melton (3.19)<br>Voiselle (3.02) | Melton (186) Voiselle (313)   | Chase (86)<br><b>Voiselle (161)</b> |
| 1945         | Voiselle, Mungo (14)          | Feldman (3.26)                   | Voiselle (232)                | Voiselle (115)                      |
| 1946         | Koslo (14)                    | Kennedy (3.42)                   | Koslo (265)                   | Koslo (121)                         |
| 1947         | Jansen (21)                   | Jansen (3.16)                    | Jansen (248)                  | Jansen (104)                        |
| 1948         | Jansen (18)                   | Jones (3.36)                     | Jansen (277)                  | Jansen (126)                        |
| 1949         | Jansen, Jones (15)            | Koslo (2.50)                     | Jansen (260)                  | Jansen (113)                        |
| 1950         | Jansen (19)                   | Hearn (2.49)                     | Jansen (275)                  | Jansen (161)                        |
| 1951         | Maglie, Jansen (23)           | Maglie (2.93)                    | Maglie (298)                  | Maglie (146)                        |
| 1952         | Maglie (18)                   | Wilhelm (243)                    | Hearn (224)                   | Maglie (112)                        |
| 1953         | Gomez (13)                    | Gomez (3.40)                     | Gomez (204)                   | Gomez (113)                         |
| 1954         | Antonelli (21)                | Antonelli (2.29)                 | Antonelli (259)               | Antonelli (152)                     |
| 1955         | Antonelli, Hearn (14)         | Antonelli (3.33)                 | Antonelli (235)               | Antonelli (143)                     |
| 1956         | Antonelli (20)                | Antonelli (2.86)                 | Antonelli (258)               | Antonelli (145)                     |
| 1957         | Gomez (15)                    | Barclay (3.44)                   | Gomez (238)                   | Antonelli (114)                     |
| 1958         | Antonelli (13)                | Miller (2.47)                    | Antonelli (242)               | Antonelli (143)                     |
| 1959         | Jones (21)                    | Jones (2.82)                     | Antonelli (282)               | Jones (209)                         |

| Year         | Wins                             | ERA                                    | Innings                                | Strikeouts                         |
|--------------|----------------------------------|--|--|------------------------------------|
| 1960         | Jones (18)                       | McCormick (2.70)                       | McCormick (253)                        | Jones (190)                        |
| 1961         | Miller (14)                      | McCormick (3.20)                       | McCormick (250)                        | McCormick (163)                    |
| 1962         | Sanford (24)                     | Marichal (3.32)                        | O'Dell (281)                           | O'Dell (195)                       |
| 1963         | Marichal (25)                    | Marichal (2.41)                        | Marichal (321)                         | Marichal (248)                     |
| 1964         | Marichal (21)                    | Marichal (2.48)                        | Marichal (269)                         | Marichal (206)                     |
| 1965         | Marichal (22)                    | Marichal (2.13)                        | Marichal (295)                         | Marichal (240)                     |
| 1966         | Marichal (25)                    | Marichal (2.33)                        | Marichal (307)                         | Marichal (222)                     |
| 1967<br>1968 | McCormick (22)  Marichal (26)    | Perry (2.61)                           | Perry (293)<br><b>Marichal (325)</b>   | Perry (230)<br>Marichal (218)      |
| 1969         | Marichal (21)                    | Bolin (1.98)<br><b>Marichal (2.10)</b> | Perry (326)                            | Perry (233)                        |
| 1970         | Perry (23)                       | Perry (3.20)                           | Perry (328)                            | Perry (215)                        |
| 1971         | Marichal (18)                    | Perry (3.20)                           | Perry (280)                            | Marichal (159)                     |
| 1972         | Bryant (14)                      | Barr (2.87)                            | Bryant (214)                           | McDowell (122)                     |
| 1973         | Bryant (24)                      | Bryant (3.53)                          | Bryant (270)                           | Bryant (143)                       |
| 1974         | Caldwell (14)                    | Barr (2.74)                            | Barr (239)                             | D'Acquisto (167)                   |
| 1975         | Montefusco (15)                  | Montefusco (2.88)                      | Barr (244)                             | Montefusco (215)                   |
| 1976         | Montefusco (16)                  | Montefusco (2.85)                      | Montefusco (253)                       | Montefusco (172)                   |
| 1977         | Halicki (16)                     | Halicki (3.31)                         | Halicki (258)                          | Halicki (168)                      |
| 1978         | Blue (18)                        | Knepper (2.63)                         | Knepper (260)                          | Montefusco (177)                   |
| 1979         | Blue (14)                        | Knepper (4.65)                         | Blue (237)                             | Blue (138)                         |
| 1980         | Blue (14)                        | Blue (2.97)                            | Blue (224)                             | Blue (129)                         |
| 1981         | Alexander (11)                   | Blue (2.45)                            | Alexander (152)                        | Griffin (83)                       |
| 1982         | Laskey (13)                      | Laskey (3.14)                          | Laskey (189)                           | Gale, Hammaker (102)               |
| 1983         | Laskey (13)                      | Hammaker (2.25)                        | Breining (203)                         | Krukow (136)                       |
| 1984         | Krukow (11)                      | Laskey (4.33)                          | Laskey (208)                           | Krukow (141)                       |
| 1985         | Garrelts (9)                     | Krukow (3.38)                          | LaPoint (206.2)                        | Krukow (150)                       |
| 1986         | Krukow (20)                      | Krukow (3.05)                          | Krukow (245)                           | Krukow (178)                       |
| 1987         | LaCoss (13)                      | Hammaker (3.58)                        | Downs (186)                            | Downs (137)                        |
| 1988         | Reuschel (19)                    | D. Robinson (2.45)                     | Reuschel (245)                         | D. Robinson (122)                  |
| 1989         | Reuschel (17)                    | Garrelts (2.28)                        | Reuschel (208.1)                       | Garrelts (119)                     |
| 1990         | Burkett (14)                     | Burkett (3.79)                         | Burkett (204)                          | Burkett (118)                      |
| 1991         | Wilson (13)                      | Wilson (3.56)                          | Black (214.1)                          | Wilson (139)                       |
| 1992         | Burkett (13)                     | Swift (2.08)                           | Burkett (189.2)                        | Burkett (107)                      |
| 1993         | Burkett (22)                     | Swift (2.82)                           | Swift (232.2)                          | Swift (157)                        |
| 1994<br>1995 | Portugal (10)<br>Leiter (10)     | Swift (3.38)<br>Leiter (3.82)          | Burkett (159.1)<br>Leiter (195.2)      | Portugal (87)<br>Leiter (129)      |
| 1996         | Gardner (12)                     | Gardner (4.42)                         | Watson (185.2)                         | Gardner (145)                      |
| 1997         | Estes (19)                       | Estes (3.18)                           | Estes (201.0)                          | Estes (181)                        |
| 1998         | Rueter (16)                      | Gardner (4.33)                         | Gardner (212.0)                        | Gardner (151)                      |
| 1999         | Ortiz (18)                       | Ortiz (3.81)                           | Ortiz (207.2)                          | Ortiz (164)                        |
| 2000         | Hernandez (17)                   | Hernandez (3.75)                       | Hernandez (240.0)                      | Ortiz (167)                        |
| 2001         | Ortiz (17)                       | Ortiz (3.29)                           | Hernandez (226.2)                      | Ortiz (169)                        |
| 2002         | Rueter, Ortiz (14)               | Rueter (3.23)                          | Hernandez (216.0)                      | Schmidt (196)                      |
| 2003         | Schmidt (17)                     | Schmidt (2.34)                         | Schmidt (207.2)                        | Schmidt (208)                      |
| 2004         | Schmidt (18)                     | Schmidt (3.20)                         | Schmidt (225.0)                        | Schmidt (251)                      |
| 2005         | Lowry (13)                       | Lowry (3.78)                           | Lowry (204.2)                          | Lowry (172)                        |
| 2006         | Cain (13)                        | Schmidt (3.59)                         | Schmidt (213.1)                        | Schmidt (180                       |
| 2007         | Lowry (14)                       | Cain (3.65)                            | Cain (200.0)                           | Cain (163)                         |
| 2008         | Lincecum (18)                    | Lincecum (2.62)                        | Lincecum (227.0)                       | Lincecum (265)                     |
| 2009         | Lincecum (15)                    | Lincecum (2.48)                        | Lincecum (225.1)                       | Lincecum (261)                     |
| 2010         | Lincecum (16)                    | J. Sanchez (3.07)                      | Cain (223.1)                           | Lincecum (231)                     |
| 2011         | 3 with (13)                      | Vogelsong (2.71)                       | Cain (221.2)                           | Lincecum (220)                     |
| 2012         | Bumgarner, Cain (16)             | Cain (2.79)                            | Cain (219.1)                           | Cain (193)                         |
| 2013         | Bumgarner (13)                   | Bumgarner (2.77)                       | Bumgarner (201.1)<br>Bumgarner (217.1) | Bumgarner (199)                    |
| 2014<br>2015 | Bumgarner (18)<br>Bumgarner (18) | Bumgarner (2.98)<br>Bumgarner (2.93)   | Bumgarner (217.1)<br>Bumgarner (218.1) | Bumgarner (219)<br>Bumgarner (234) |
| 2015         | Cueto (18)                       | Bumgarner (2.74)                       | Bumgarner (226.2)                      | Bumgarner (251)                    |
| 2016         | Samardzija (9)                   | Samardzija (4.42)                      | Samardzija (207.2)                     | Samardzija (205)                   |
| 2017         | Stratton (10)                    | Holland (3.57)                         | Holland (171.1)                        | Holland (169)                      |
| 2019         | Samardzija (11)                  | Samardzija (3.52)                      | Bumgarner (207.2)                      | Bumgarner (203)                    |
| 2020         | Baragar (5)                      | Gausman (3.62)                         | Cueto (63.1)                           | Gausman (79)                       |
| 2020         | Gausman (14)                     | Gausman (2.81)                         | Gausman (192.0)                        | Gausman (227)                      |
| Bold denot   | es league leader                 |  |  |                                    |

YEARLY PITCHING LEADERS

| Year | Complete Games            | Shutouts                 | Saves                    |
|------|---------------------------|--------------------------|--------------------------|
| 1900 | Hawley (34)               | 3 with (1)               | none                     |
| 1901 | Taylor (37)               | Mathewson (5)            | Phyle (1)                |
| 1902 | Mathewson (29)            | Mathewson (8)            | Sparks (1)               |
| 1903 | Mathewson (44)            | Mathewson, McGinnity (3) | Miller (3)               |
| 1904 | McGinnity (38)            | McGinnity (9)            | McGinnity (6)            |
| 1905 | Mathewson (32)            | Mathewson (8)            | Eliott (6)               |
| 1906 | McGinnity (32)            | Mathewson (5)            | Ferguson (7)             |
| 1907 | Mathewson (31)            | Mathewson (8)            | McGinnity (4)            |
| 1908 | Mathewson (34)            | Mathewson (11)           | Mathewson, McGinnity (5) |
| 1909 | Mathewson (26)            | Mathewson (8)            | Crandall (6)             |
| 1910 | Mathewson (27)            | Ames (3)                 | Crandall (5)             |
| 1911 | Mathewson (29)            | Mathewson, Marquard (5)  | Crandall (5)             |
| 1912 | Mathewson (27)            | Tesreau (3)              | Mathewson (4)            |
| 1913 | Mathewson (25)            | Mathewson, Marquard (4)  | Crandall (6)             |
| 1914 | Mathewson (29)            | Tesreau (8)              | 3 with (2)               |
| 1915 | Tesreau (24)              | Tesreau (8)              | Tesreau (3)              |
| 1916 | Tesreau (13)              | Tesreau, Perritt (5)     | 5 with (2)               |
| 1917 | Schupp (25)               | Schupp (6)               | Sallee (4)               |
| 1918 | Perritt (19)              | Perritt (6)              | Anderson (3)             |
| 1919 | J. Barnes (23)            | J. Barnes, Toney (4)     | Dubuc, Winters (3)       |
| 1920 | J. Barnes (23)            | Nehf (5)                 | 3 with (2)               |
| 1921 | Nehf (18)                 | Douglas (3)              | J. Barnes (6)            |
| 1922 | Nehf (20)                 | Nehf (3)                 | Jonnard (5)              |
| 1923 | Ryan, Scott (16)          | McQuillan (5)            | Jonnard (5)              |
| 1924 | V. Barnes (15)            | 4 with (1)               | Jonnard, Ryan (5)        |
| 1925 | Scott (18)                | Scott (2)                | Scott (3)                |
| 1926 | Scott (13)                | V. Barnes (2)            | Davies (6)               |
| 1927 | Grimes (15)               | V. Barnes, Grimes (2)    | Henry (4)                |
| 1928 | Benton (28)               | Benton, Genewich (2)     | Benton (4)               |
| 1929 | Hubbell (19)              | Fitzsimmons (4)          | Mays (4)                 |
| 1930 | Hubbell, Fitzsimmons (17) | Hubbell (3)              | Heving (6)               |
| 1931 | Hubbell (21)              | Walker (6)               | 3 with (3)               |
| 1932 | Hubbell (22)              | 3 with (1)               | Luque (5)                |
| 1933 | Hubbell (22)              | Hubbell (10)             | Hubbell, Bell (5)        |
| 1934 | Hubbell (25)              | Hubbell (5)              | Hubbell (8)              |
| 1935 | Hubbell (24)              | Fitzsimmons (4)          | Smith, Stout (5)         |
| 1936 | Hubbell (25)              | Smith (4)                | Coffman (7)              |
| 1937 | Hubbell (18)              | Hubbell (4)              | Melton (7)               |
| 1938 | Gumbert (14)              | Schumacher (4)           | Coffman (12)             |
| 1939 | Gumbert (14)              | Gumbert, Melton (2)      | Brown (7)                |
| 1940 | Gumbert (14)              | Lohrman (5)              | Brown (7)                |
| 1941 | Schumacher (12)           | Schumacher, Melton (3)   | Adams (11)               |
| 1942 | 4 with (12)               | Schumacher (3)           | Adams (11)               |
| 1943 | Melton (6)                | Melton, Mungo (2)        | Adams (9)                |
| 1944 | Voiselle (25)             | 4 with (1)               | Adams (13)               |
| 1945 | Voiselle (14)             | Voiselle (4)             | Adams (15)               |
| 1946 | Koslo (17)                | Koslo (3)                | Thompson (4)             |
| 1947 | Jansen (20)               | Jansen (6)               | Trinkle (10)             |
| 1948 | Jansen (15)               | Jansen (4)               | Trinkle (7)              |
| 1949 | Jansen (17)               | Kennedy (4)              | Koslo (4)                |
| 1950 | Jansen (21)               | 3 with (5)               | 3 with (3)               |
| 1951 | Maglie (22)               | Maglie, Jansen (3)       | Spencer (6)              |
| 1952 | Maglie (12)               | Maglie (5)               | Wilhelm (11)             |
| 1953 | Gomez (13)                | Maglie, Gomez (3)        | Wilhelm (15)             |
| 1954 | Antonelli (18)            | Antonelli (6)            | Grissom (19)             |
| 1955 | Antonelli (14)            | Gomez (3)                | Grissom (8)              |
| 1956 | Antonelli (15)            | Antonelli (5)            | Wilhelm (8)              |
| 1957 | Gomez (16)                | Antonelli (3)            | Grissom (14)             |
| 1958 | Antonelli (13)            | McCormick (2)            | Grissom (10)             |
| 1959 | Antonelli (17)            | Antonelli, Jones (4)     | Miller (8)               |
|      |                           |                          |                          |

|              |                                       | YEARLY PITCHING LEADER               | RS                          |
|--------------|---------------------------------------|--------------------------------------|-----------------------------|
| Year         | Complete Games                        | Shutouts                             | Saves                       |
| 1960         | McCormick (15)                        | Sanford (6)                          | Antonelli (11)              |
| 1961         | McCormick (13)                        | Marichal, McCormick (3)              | Miller (17)                 |
| 1962         | O'Dell (20)                           | Marichal (3)                         | Miller (19)                 |
| 1963         | Marichal (18)                         | Marichal (5)                         | Shaw (11)                   |
| 1964         | Marichal (22)                         | Marichal (4)                         | Shaw (7)                    |
| 1965         | Marichal (24)                         | Marichal (10)                        | Linzy (14)                  |
| 1966<br>1967 | Marichal (25)<br>Marichal, Perry (18) | Marichal, Bolin (4)<br>McCormick (5) | Linzy (14)                  |
| 1968         | Marichal (30)                         | Marichal (5)                         | Linzy (12)<br>Linzy (10)    |
| 1969         | Marichal (27)                         | Marichal (8)                         | Linzy (11)                  |
| 1970         | Perry (23)                            | Perry (5)                            | McMahon (19)                |
| 1971         | Marichal (18)                         | Marichal (4)                         | Johnson (18)                |
| 1972<br>1973 | Bryant (11)                           | Bryant (4)<br>Barr (3)               | Johnson (8)<br>Sosa (18)    |
| 1973         | Marichal (9)<br>Barr (11)             | Barr (5)                             | Moffitt (15)                |
| 1975         | Barr (12)                             | Montefusco (4)                       | Moffitt (11)                |
| 1976         | Montefusco (11)                       | Montefusco (6)                       | Moffitt (14)                |
| 1977         | Halicki (7)                           | 3 with (2)                           | Lavelle (20)                |
| 1978         | Knepper (16)                          | Knepper (6)                          | Lavelle (14)                |
| 1979         | Blue (10)                             | Curtis, Knepper (2)                  | Lavelle (20)                |
| 1980         | Blue (10)                             | Blue (3)                             | Minton (19)                 |
| 1981<br>1982 | Griffin (3)<br>Laskey (7)             | 3 with (1)<br>3 with (1)             | Minton (21)<br>Minton (30)  |
| 1983         | Hammaker (8)                          | Hammaker (3)                         | Minton (22)                 |
| 1984         | Krukow (3)                            | 3 with (1)                           | Minton (19)                 |
| 1985         | Krukow (6)                            | 4 with (1)                           | Garrelts (13)               |
| 1986         | Krukow (10)                           | Krukow (2)                           | Garrelts (10)               |
| 1987         | Downs, Dravecky (4)                   | Downs, Dravecky (3)                  | Garrelts (12)               |
| 1988         | Reuschel (7)                          | Downs (3)                            | Garrelts (13)               |
| 1989         | Robinson (5)                          | 3 with (1)                           | Lefferts (20)               |
| 1990         | Garrelts, Robinson (4)                | Garrelts, Wilson (2)                 | Brantley (19)               |
| 1991<br>1992 | Black, Burkett (3)                    | Black (3)                            | Righetti (24)               |
| 1992         | Burkett, Swift (3)<br>Burkett (2)     | Swift (2)<br>Burkett, Swift (1)      | Beck (17)<br>Beck (48)      |
| 1994         | Portugal, Torres (1)                  | None                                 | Beck (28)                   |
| 1995         | Leiter (7)                            | Leiter (1)                           | Beck (33)                   |
| 1996         | Gardner (4)                           | Gardner (1)                          | Beck (35)                   |
| 1997         | Estes (3)                             | Estes (2)                            | Beck (37)                   |
| 1998         | Gardner (4)                           | Gardner (2)                          | Nen (40)                    |
| 1999         | Ortiz (3)                             | Estes (1)                            | Nen (37)                    |
| 2000<br>2001 | Hernandez (5)<br>Hernandez (2)        | Hernandez, Estes (2)<br>Ortiz (1)    | Nen (41)<br><b>Nen (45)</b> |
| 2001         | Hernandez (5)                         | Hernandez (3)                        | Nen (43)                    |
| 2003         | Schmidt (5)                           | Schmidt (3)                          | Worrell (38)                |
| 2004         | Schmidt (4)                           | Schmidt (3)                          | Herges (23)                 |
| 2005         | Tomko (3)                             | None                                 | Walker (23)                 |
| 2006         | Schmidt (3)                           | 3 with (1)                           | Benitez (17)                |
| 2007         | Morris (3)                            | None                                 | Hennessey (19)              |
| 2008<br>2009 | Lincecum (2)<br>Cain, Lincecum (4)    | Cain, Lincecum (1)<br>Lincecum (2)   | Wilson (41)<br>Wilson (38)  |
| 2010         | Cain (4)                              | Cain (2)                             | Wilson (48)                 |
| 2011         | Cain, Lincecum, Vogelsong (1)         | Lincecum, Vogelsong (1)              | Wilson (36)                 |
| 2012         | Bumgarner, Cain (2)                   | Cain (2)                             | Casilla (25)                |
| 2013         | Lincecum, Petit (1)                   | Lincecum, Petit (1)                  | Romo (38)                   |
| 2014         | Bumgarner (4)                         | Bumgarner (2)                        | Romo (23)                   |
| 2015         | Bumgarner (4)                         | Bumgarner (2)                        | Casilla (38)                |
| 2016<br>2017 | Cueto (5)<br>3 with (1)               | Cueto (2)<br>Blach, Samardzija (1)   | Casilla (31)<br>Dyson (14)  |
| 2017         | Stratton (1)                          | Stratton (1)                         | Smith/Strickland (14)       |
| 2019         | Holland (1)                           | None                                 | Smith (34)                  |
| 2020         | T. Anderson (1)                       | None                                 | Gott (4)                    |
| 2021         | DeSclafani (2)                        | DeScalfani (2)                       | McGee (31)                  |
|              |                                       |                                      |                             |

## San Francisco Giants Opening Day Info

#### **OPENING DAY SCORES**

| 1958@SF 8, LAD 0   | 1982@LAD 4, SF 3      |
|--------------------|-----------------------|
| 1959SF 6, @STL 5   | 1983SD 16, @SF 13     |
| 1960@SF 3, STL 1   | 1984CHC 5, @SF 3      |
| 1961PIT 8, @SF 7   | 1985@SF 4, SD 3       |
| 1962@SF 6, MIL 0   | 1986SF 8, @HOU 3      |
| 1963SF 9, @HOU 2   | 1987SF 4, @SD 3 (12)  |
| 1964@SF 8, MIL 4   | 1988SF 5, @LAD 1      |
| 1965@PIT 1, SF 0   | 1989SF 5, @SD 3       |
| 1966@SF 9, CHC 1   |                       |
|                    | 1990SF 8, @ATL 0      |
| 1967@STL 6, SF 0   | 1991@SD 7, SF 4       |
| 1968               | 1992 SF 8, @LAD 1     |
| 1969@ATL 5, SF 4   | 1993SF 2, @STL 1      |
| 1970HOU 8, @SF 5   | 1994@SF 8, PIT 0      |
| 1971SF 4, @SD 0    | 1995@ATL 12, SF 5     |
| 1972SF 5, @HOU 0   | 1996@ATL 10, SF 8     |
| 1973 SF 4, @CIN 1  | 1997PIT 5, @SF 2      |
| 1974@SF 5, HOU 1   | 1998SF 9, @HOÚ 4 (13) |
| 1975SF 2, @SD 0    | 1999SF 11, @CIN 8     |
| 1976@SF 4, LAD 2   | 2000@FLA 6, SF 4      |
| 1977@LAD 5, SF 1   | 2001@SF 3, SD 2       |
| 1978SD 3, @SF 2    | 2002 SF 9, @LAD 2     |
| 1979 SF 11, @CIN 5 | 2003SF 5, @SD 2       |
| 1980@SD 6, SF 4    | 2004SF 5, @HOU 4      |
| 1981SD 4, @SF 1    | 2005@SF 4, LAD 2      |
| 1701               | 2000                  |

| 2006 | @SD 6, SF 1   |
|------|---------------|
| 2007 |               |
| 2008 | @LAD 5, SF 0  |
| 2009 |               |
| 2010 | SF 5, @HOU 2  |
| 2011 | @LAD 2, SF 1  |
| 2012 | @ARI 5, SF 4  |
| 2013 | @LAD 4, SF 0  |
| 2014 |               |
| 2015 | SF 5, @ARI 4  |
| 2016 | SF 12, @MIL 3 |
| 2017 |               |
| 2018 | SF 1, @LAD 0  |
| 2019 |               |
| 2020 | @LAD 8, SF 1  |
| 2021 | @SEA 8, SF 7  |

#### MOST CONSECUTIVE STARTS

 Overall
 15, Willie Mays (1958-72)

 Pitcher
 6, Juan Marichal (1964-69)

 Catcher
 10, Buster Posey (2011-19, '21)

 First Base
 9, Willie McCovey (1965-73)

 9, J.T. Snow (1997-2005)

Second Base Third Base Shortstop Left Field

Right Field

11, Robby Thompson (1986-96) 8, Matt Williams (1989-96)

 Shortstop
 10, Brandon Crawford (2012-21)

 Left Field
 12, Barry Bonds (1993-2004)

 Center Field
 15, Willie Mays (1958-72)

7, Jack Clark (1978-84)

### **MOST STARTS OVERALL**

15 - Willie Mays

15 - Willie McCovey

14 - Barry Bonds 11 - Robby Thompson

10 – Juan Marichal

10 - Brandon Belt, Brandon Crawford, J.T. Snow,

Buster Posey

8 - Rich Aurilia, Will Clark, Jim Davenport,
Matt Williams

### MOST STARTS BY POSITION

Pitcher 10, Juan Marichal Catcher 10, Buster Posey First Base 13, Willie McCovey Second Base 11, Robby Thompson Third Base 8, Matt Williams Shortstop 10, Brandon Crawford 14, Left Field Barry Bonds Willie Mays Center Field 15, Right Field 7, Jack Clark

#### **MOST POSITIONS, START**

- 3 Orlando Cepeda (First Base, Left Field, Right Field)
- 3 Chili Davis (Left Field, Center Field, Right Field)
- 3 Jim Davenport (Second Base, Third Base, Shortstop)
- 3 Darrell Evans (First Base, Third Base, Left Field)
- 3 Harvey Kuenn (Third Base, Left Field, Right Field)

# San Francisco Giants Opening Day Lineups (1958-2021)

### Davenport 3B King LF Mays CF Kirkland RF Cepeda 1B Spencer SS O'Connell 2B Thomas C Gomez P

1958

### Davenport 3B Brandt LF Mays CF Cepeda 1B Kirkland RF Spencer 2B Rodgers SS B. Schmidt C Antonelli P

1959

1965

Kuenn LF

Lanier 2B

Mays CF

Hart 3B

McCovey 1B

J. Alou RF

Pagan SS

Marichal P

Bo. Bonds RF

Fuentes 2B

McCovev 1B

Henderson LF

Gallagher 3B

Thomasson CF

Andrews 2B

Madlock 3B

McCovey 1B

Whitfield RF

Montefusco P

Speier SS

Hill C

Evans LF

Lanier SS

Marichal P

1977

Mays CF

Dietz C

Haller C

1971

### 1964 Kuenn RF Davenport 2B McCovey LF Mays CF Cepeda 1B Hart 3B Haller C Pagan SS Marichal P

### 1970 Bo. Bonds RF Gallagher 3B Mays CF McCovev 1B Henderson LF Dietz C Fuentes 2B Lanier SS Perry P

### Thomas 2B Joshua CF Murcer RF Matthews LF Montanez 1B Speier SS Reitz 3B Rader C Montefusco P

1976

### 1982 C. Davis LF Morgan 2B J. Clark RF Smith 1B Evans 3B Leonard CF May C LeMaster SS Holland P

### 1983 LeMaster SS Kuiper 2B C. Davis CF J. Clark RF Leonard LF Fvans 1B Brenly C O'Malley 3B Krukow P

### 1960 Blasingame 2B Davenport 3B Mays CF McCovey 1B Cepeda LF Kirkland RF Bressoud SS B. Schmidt C Jones P

### 1966 Lanier 2B Gabrielson LF Mays CF McCovey 1B Hart 3B J. Alou RF Haller C Fuentes SS Marichal P

### 1972 Mays CF Fuentes 2B Henderson LF McCovev 1B Bo. Bonds RF Kingman 3B Healy C Speier SS Marichal P

### 1978 Herndon CF Andrews 2B Evans 3B McCovey 1B J. Clark RF Whitfield LF Hill C LeMaster SS Montefusco P

### 1984 LeMaster SS Trillo 2B J. Clark RF Oliver 1B Leonard LF Youngblood 3B C. Davis CF Brenly C M. Davis P

### F. Alou LF Kuenn 3B Mays CF McCovey 1B Cepeda RF Haller C Hiller 2B Bressoud SS Jones P 1967

1961

1962

Kuenn LF

Pagan SS

Cepeda 1B

F. Alou RF

Davenport 3B

Bailey C

Hiller 2B

1968

Hunt 2B

Mays CF

Hart I F

Hiatt C

J. Alou RF

Lanier SS

Marichal P

Marichal P

Mays CF

### Henderson RF J. Alou LF Mays CF McCovey 1B Hart 3B Haller C Davenport SS Lanier 2B Marichal P

### 1973 Bo. Bonds RF Fuentes 2B Speier SS McCovev 1B Maddox CF Gallagher 3B Matthews LF Rader C. Marichal P

### 1979 North CF Whitfield LF Madlock 2B J. Clark RF Evans 3B Ivie 1B Hill C Metzger SS Blue P

| 1985        |
|-------------|
| Gladden CF  |
| Trillo 2B   |
| C. Davis RF |
| Leonard LF  |
| Brenly C    |
| Green 1B    |
| Brown 3B    |
| LeMaster SS |
| Hammaker P  |

### Kne 1986 Gladden CF W. Clark 1B C. Davis RF Leonard LF Brown 3B Brenly C Thompson 2B Uribe SS Krukow P

### 1963 Hiller 2B Davenport 3B Mays CF McCovey LF Cepeda 1B Haller C F. Alou RF Pagan SS Sanford P

#### 1969 Mavs CF Davenport 3B Hunt 2B Bo. Bonds RF McCovey 1B McCovey 1B Hart LF Dietz C Etheridge 3B Lanier SS Marichal P

#### 1974 1975 Bo. Bonds RF Maddox CF Fuentes 2B Thomas 2B Maddox CF Thomasson 1B Matthews LF Murcer RF Ontiveros 1B Matthews LF Kingman 3B Speier SS Speier SS Ontiveros 3B Rudolph C Rader C. Barr P Bradley P

| 1980        | 1981        |
|-------------|-------------|
| North CF    | North CF    |
| Evans 3B    | Cabell 1B   |
| J. Clark RF | Morgan 2B   |
| Ivie 1B     | J. Clark RF |
| Herndon LF  | Evans 3B    |
| Stennett 2B | Herndon LF  |
| Hill C      | May C       |
| LeMaster SS | LeMaster SS |
| Knepper P   | Blue P      |
|             |             |

| 19   | <b>B</b> 7 |      |      |
|------|------------|------|------|
| W.   | Clar       | k 1  | В    |
| Bro  | wn         | 3В   |      |
| Le   | onar       | d L  | F    |
| Ма   | ldor       | nad  | o RF |
| C. I | Davi       | s Cl | F    |
| Bre  | enly       | С    |      |
| Th   | omp        | son  | 2B   |
| Uri  | be S       | SS   |      |
| Krι  | ıkov       | vΡ   |      |
|      |            |      |      |

#### 1988

Butler CF Aldrete LF W. Clark 1B Maldonado RF Mitchell 3B Melvin C Thompson 2B Uribe SS Dravecky P

#### 1994

Lewis CF Thompson 2B McGee RF Williams 3B Ba. Bonds LF Benzinger 1B Clayton SS Manwaring C Burkett P

#### 2000

Benard CF Mueller 3B Ba. Bonds LF Kent 2B Snow 1B Burks RF Aurilia SS Estalella C Hernandez P

#### 2006

Winn CF Vizquel SS Durham 2B Ba. Bonds LF Mo. Alou RF Feliz 3B Niekro 1B Matheny C J. Schmidt P

### 2012

Pagan CF
Cabrera RF
Sandoval 3B
Posey C
Huff LF
Belt 1B
Theriot 2B
Crawford SS
Lincecum P

#### 2018

Jackson CF
Panik 2B
McCutchen RF
Posey C
Longoria 3B
Pence LF
Belt 1B
Crawford SS
Blach P

### 1989

Butler CF Thompson 2B W. Clark 1B Mitchell LF Maldonado RF Kennedy C Williams 3B Uribe SS Reuschel P

### 1995

Lewis CF Thompson 2B Ba. Bonds LF Williams 3B Hill RF Phillips 1B Clayton SS Manwaring C Mulholland P

#### 2001

Benard CF Aurilia SS Ba. Bonds LF Kent 2B Snow 1B R. Davis 3B Rios RF Estalella C Hernandez P

### 2007

Roberts CF Vizquel SS Ba. Bonds LF Durham 2B Aurilia 1B Molina C Feliz 3B Winn RF Zito P

### 2013

Pagan CF Scutaro 2B Sandoval 3B Posey C Pence RF Belt 1B Torres LF Crawford SS Cain P

#### 2019

Duggar CF Belt 1B Longoria 3B Posey C Crawford SS Joe LF Reed RF Panik 2B Bumgarner P

### 1990

Butler CF
Bass RF
W. Clark 1B
Mitchell LF
Williams 3B
Thompson 2B
Carter C
Uribe SS
Reuschel P

#### 1996

Javier CF
Thompson 2B
Ba. Bonds LF
Williams 3B
Carreon 1B
Hill RF
Dunston SS
Manwaring C
Leiter P

#### 2002

Shinjo CF Aurilia SS Ba. Bonds LF R. Sanders RF Snow 1B Santiago C Bell 2B Feliz 3B Hernandez P

### 2008

Roberts LF Aurilia 1B Winn RF Molina C Durham 2B Rowand CF Castillo 3B Bocock SS Zito P

### 2014

Pagan CF
Belt 1B
Sandoval 3B
Posey C
Pence RF
Morse LF
Crawford SS
Arias 2B
Bumgarner P

#### 2020

Yastrzemski CF Flores 3B Sandoval 1B Dickerson LF Pence DH McCarthy RF Dubón 2B Crawford SS Heineman C

### 1991

Thompson 2B
McGee CF
Mc Clark 1B
Mitchell LF
Williams 3B
Bass RF
Decker C
Benjamin SS
Burkett P

#### 1997

Hamilton CF Vizcaino SS Hill RF Ba. Bonds LF Kent 2B Snow 1B Wilkins C Mueller 3B Gardner P

#### 2003

Durham 2B Cruz, Jr. RF Aurilia SS Ba. Bonds LF Alfonzo 3B Santiago C Snow 1B Grissom CF Rueter P

### 2009

Winn RF Renteria SS Lewis LF Molina C Sandoval 3B Ishikawa 1B Rowand CF Burriss 2B Lincecum P

#### 2015

Aoki LF
Panik 2B
Pagan CF
Posey C
Belt 1B
McGehee 3B
Crawford SS
Blanco RF
Bumgarner P

2021 Slater LF Yastrzemski RF Solano 2B Longoria 3B Belt 1B Flores DH Posey C Crawford SS Dubón CF Gausman P

### 1992

Lewis CF Felder LF W. Clark 1B Williams 3B Snyder RF Thompson 2B Clayton SS Manwaring C Swift P

#### 1998

Hamilton CF Mueller 3B Ba. Bonds LF Kent 2B Snow 1B Javier RF B. Johnson C Aurilia SS Estes P

#### 2004

Durham 2B Snow 1B Tucker RF Ba. Bonds LF Alfonzo 3B Pierzynski C Grissom CF Perez SS Rueter P

### 2010

Rowand CF Renteria SS Sandoval 3B Huff 1B DeRosa LF Molina C Bowker RF Uribe 2B Lincecum P

### 2016

Span CF
Panik 2B
Posey C
Pence RF
Belt 1B
Duffy 3B
Crawford SS
Bumgarner P
Pagan LF

#### 1993

McGee RF Martinez CF W. Clark 1B Williams 3B Ba. Bonds LF Thompson 2B Clayton SS Manwaring C Burkett P

#### 1999

Benard CF Mueller 3B Ba. Bonds LF Kent 2B Snow 1B Burks RF Mayne C Aurilia SS Gardner P

### 2005

Durham 2B Vizquel SS Snow 1B Mo. Alou RF Feliz LF Alfonzo 3B Grissom CF Matheny C J. Schmidt P

#### 2011

Torres CF F. Sanchez 2B Huff RF Posey C Burrell LF Tejada SS Belt 1B Sandoval 3B Lincecum P

### 2017

Span CF Belt 1B Pence RF Posey C Crawford SS Núñez 3B Parker LF Panik 2B Bumgarner P

# 30th Major League Baseball All-Star Game

#### Tuesday, July 11, 1961 at Candlestick Park (San Francisco, CA)

In just its second year of existence, Candlestick Park—the Majors' first all-concrete stadium—played

host to the first of two Major League Baseball All-Star Games played in 1961. Long before the days of the Home Run Derby and All-Star Gala, the game itself provided plenty of excitement, with a quartet of Hall of Famers leading the National League to a come-from-behind, 5-4, victory in 10 innings. Trailing the American League,

American League

Ford

Lary

Donovan

Bunning

Fornieles

Wilhelm (L)

4-3, entering the bottom of the 10th, the senior circuit received a single from Hank Aaron, a run-scoring double by Willie Mays, a walk by Orlando Cepeda

3.0

0.0 0 1 0 0 0

2.0

2.0

0.1

1.2

2

3

0

0 0 0

2 2

0

1

0

0 0

1

2

1

and the game-winning single from Roberto Clemente — all off fellow Cooperstown resident Hoyt Wilhelm.

However, those last at-bat heroics were almost not needed, as they became necessitated by one of

the more bizarre and memorable moments in All-Star Game history. With the National Leaguers clinging to a 3-2, ninth-inning lead and a runner on third, a gust of wind knocked Giants' pitcher Stu Miller from his set posi-

tion on the mound, resulting in a balk that allowed the tying run to score.

A capacity crowd of 44,115 filled the 'Stick for a contest that featured four San Francisco Giants (Mays, Cepeda, Miller and Mike McCormick) and a combined 18 players who would later be enshrined in the Hall of Fame.

3.0

2.0 0 0 0 0 1

3.0

0.1 2 2

0.0

1.2 0 1 0

1

0 0 0

2

| National League  | Ő    | 1 | Ö     | ĭ    | 0 0 | Ö          | 1      | 0 | 2  |   | 5 | 11 | 5  |     |
|------------------|------|---|-------|------|-----|------------|--------|---|----|---|---|----|----|-----|
| American League  | AB   | R | н     | RBI  | N   | ational L  | .eague |   | AE | 3 | R | ŀ  |    | RBI |
| Temple, 2B       | 3    | 0 | 0     | 0    | W   | ills, SS   |        |   | 5  |   | 0 | 1  |    | 0   |
| Gentile, PH-1B   | 2    | 0 | Ō     | Ō    |     | athews,    | 3B     |   | 2  |   | 0 | (  | )  | 0   |
| Cash, 1B         | 4    | 0 | 1     | 0    |     | Purkey,    |        |   | 0  |   | 0 | (  | )  | 0   |
| Fox, PR-2B       | 0    | 2 | 0     | 0    |     | Musial,    |        |   | 1  |   | 0 | (  | )  | 0   |
| Mantle, CF       | 3    | 0 | 0     | 0    |     | McCorm     |        |   | 0  |   | 0 | (  | )  | 0   |
| Kaline, CF       | 2    | 1 | 1     | 1    |     | Altman,    |        |   | 1  |   | 1 | 1  |    | 1   |
| Maris, RF        | 4    | 0 | 1     | 0    |     | Face, P    |        |   | 0  |   | 0 | (  | )  | 0   |
| Colavito, LF     | 4    | 0 | 0     | 1    |     | Koufax,    | Р      |   | 0  |   | 0 | (  | )  | 0   |
| Kubek, SS        | 4    | 0 | 0     | 0    |     | Miller, P  | )      |   | 0  |   | 0 | (  | )  | 0   |
| Romano, C        | 3    | 0 | 0     | 0    |     | Aaron, F   |        |   | 1  |   | 1 | 1  |    | 0   |
| Berra, PH-C      | 1    | 0 | 0     | 0    | М   | lays, CF   |        |   | 5  |   | 2 | 2  |    | 1   |
| Howard, C        | 0    | 0 | 0     | 0    |     | epeda, Ll  | F      |   | 3  |   | 0 | (  | )  | 0   |
| B. Robinson, 3B  | 2    | 0 | 0     | 0    |     | F. Robin   |        | : | 1  |   | 0 | 1  |    | 0   |
| Bunning, P       | 0    | 0 | 0     | 0    | C   | lemente,   |        |   | 4  |   | 1 | 2  |    | 2   |
| Brandt, PH       | 1    | 0 | 0     | 0    | W   | hite, 1B   |        |   | 3  |   | 0 | 1  |    | 1   |
| Fornieles, P     | 0    | 0 | 0     | 0    |     | olling, 2E | 3      |   | 3  |   | 0 | (  | )  | 0   |
| Wilhelm, P       | 1    | 0 | 0     | 0    |     | Zimmer,    |        |   | 1  |   | 0 | (  | )  | 0   |
| Ford, P          | 1    | 0 | 0     | 0    | В   | urgess, C  |        |   | 4  |   | 0 | 1  |    | 0   |
| Lary, P          | 0    | 0 | 0     | 0    |     | pahn, P    |        |   | 0  |   | 0 | (  | )  | 0   |
| Donovan, P       | 0    | 0 | 0     | 0    | - 1 | Stuart, F  | РΗ     |   | 1  |   | 0 | 1  |    | 0   |
| Killebrew, PH-3B | 2    | 1 | 1     | 1    |     | Boyer, 3   |        |   | 2  |   | 0 | (  | )  | 0   |
| Howser, 3B       | 1    | 0 | 0     | 0    | T/  | otals      |        |   | 37 |   | 5 | 1  | 1  | 5   |
| Totals           | 38   | 4 | 4     | 3    | • " | ,,,,,      |        |   | 3, |   | 3 |    | •  | J   |
| American League  | IP H | R | ER BE | 3 SO | N   | ational L  | .eague |   | IP | н | R | ER | ВВ | SO  |

E - Gentile, Kubek, Cepeda, Zimmer, Burgess, Boyer (2). PB - Howard. LOB - American League 6, National League 9. 2B - Cash, Stuart, Mays. 3B - Clemente. HR - Killebrew, Altman. SB - F. Robinson. SF - White, Clemente. HBP - F. Robinson (by Wilhelm). U - Landes, Umont, Crawford, Runge, Drummond, Vargo. T - 2:53. A - 44,115.

Spahn

Purkey

Koufax

Totals

Miller (W)

Face

McCormick

AL: Paul Richards, Baltimore, manager; Frank Crosetti, New York, and James (Mickey) Vernon, Washington, coaches. Baltimore (4) – Jackie Brandt, of; Jim Gentile, 1b; Brooks Robinson, 3b; Hoyt Wilhelm, p. Boston (1) - Mike Fornieles, p. Chicago (2) - Nellie Fox, 2b; Billy Pierce, p. Cleveland (3) - Jim Perry, p; John Romano, c; Johnny Temple, 2b. Detroit (5) - Norm Cash, 1b; Rocky Colavito, of; Al Kaline, of; Frank Lary, p; Jim Bunning, p. Kansas City (1) - Dick Howser, ss. Los Angeles (1) - Ryne Duren, p. Minnesota (1) - Harmon Killebrew, 3b. New York (6) - Yogi Berra, of-c; Whitey Ford, p; Elston Howard, c; Tony Kubek, ss; Mickey Mantle, of; Roger Maris, of. Washington (1) - Dick Donovan, p.

NL: Danny Murtaugh, Pittsburgh, manager; Gene Mauch, Philadelphia, and Alvin Dark, San Francisco, coaches. Chicago (2) - George Altman, of; Don Zimmer, 2b. Cincinnati (4) - Joey Jay, p; Eddie Kasko, ss; Bob Purkey, p; Frank Robinson, of. Los Angeles (3) - Sandy Koufax, p; John Roseboro, c; Maury Wilks, ss. Milwaukee (4) - Hank Aaron, of; Frank Bolling, 2b; Eddie Mathews, 3b; Warren Spahn, p. Philadelphia (1) - Art Mahaffey, p. Pittsburgh (4) - Smokey Burgess, c; Roberto Clemente, of; Elroy Face, p; Dick Stuart, 1b. St. Louis (3) - Ken Boyer, 3b; Stan Musial, of; Bill White, 1b. San Francisco (4) - Orlando Cepeda, of; Willie Mays, of; Mike McCormick, p; Stu Miller, p.

3

0

4

1

0

### 55th Major League Baseball All-Star Game

#### Tuesday, July 10, 1984 at Candlestick Park (San Francisco, CA)

After a 23-year absence, the Major League Baseball All-Star Game returned to the Bay Area with the 1984 Midsummer Classic at Candlestick Park. Proving well worth the wait, 57,756 fans were treated to fifteen future Hall of Famers.

Pitching dominated this contest, with the National League batterymates for the fourth and fifth innings stealing the headlines in a 3-1 senior circuit victory. On the 50th anniversary of the Giants' Carl Hubbell striking out five consecutive batters, the duo

of Fernando Valenzuela and Dwight Gooden did "King Carl" one better. Valenzuela fanned all three American League hitters he faced in the fourth inning; then,

the youngest player in All-Star Game history—a 19-year-old Gooden—whiffed all three batters in the fifth. Gary Carter, who caught both frames, also broke a 1-1 tie with a solo homer in the second en route to MVP honors.

Oakland's Bill Caudill, making his only All-Star appearance, also posted a perfect inning via strikeout, doing so in his lone frame (seventh). Fittingly, in a game that featured a combined 21 strikeouts, the tight contest ended when Goose Gossage fanned Henderson with a runner on base in the ninth.

|                 | 1 | 2 | 3 | 4 | 5 | 6 | 7 | 8 | 9 | R | Н | Е |  |
|-----------------|---|---|---|---|---|---|---|---|---|---|---|---|--|
| American League | 0 | 1 | 0 | 0 | 0 | 0 | 0 | 0 | 0 | 1 | 7 | 2 |  |
| National League | 1 | 1 | 0 | 0 | 0 | 0 | 0 | 1 | X | 3 | 8 | 0 |  |

| American League  | AE  | 3 | R | ŀ  | ł  | RBI | BI National League A |     | В | R | ŀ  | 1  | RBI |
|------------------|-----|---|---|----|----|-----|----------------------|-----|---|---|----|----|-----|
| Whitaker, 2B     | 3   |   | 0 | 2  | )  | 0   | Gwynn, LF            | 3   |   | 0 |    | l  | 0   |
| Garcia, 2B       | 1   |   | 0 | (  | )  | 0   | Raines, LF           | 1   |   | 0 | (  | )  | 0   |
| Carew, 1B        | 2   |   | 0 | (  | )  | 0   | Sandberg, 2B         | 4   |   | 0 | -  | l  | 0   |
| Murray, 1B       | 2   |   | 0 | 1  |    | 0   | Garvey, 1B           | 3   |   | 1 | 1  |    | 0   |
| Ripken, SS       | 3   |   | 0 | (  | )  | 0   | Hernandez, 1B        | 1   |   | 0 | 0  |    | 0   |
| Griffin, SS      | 0   |   | 0 | (  | )  | 0   | Murphy, CF           | 3   |   | 1 | 2  | 2  | 1   |
| Mattingly, PH    | 1   |   | 0 | (  | )  | 0   | Schmidt, 3B          | 3   |   | 0 | (  | )  | 0   |
| Winfield, LF-RF  | 4   |   | 0 | 1  |    | 0   | Wallach, 3B          | 1   |   | 0 | (  | )  | 0   |
| Jackson, RF      | 2   |   | 0 | (  | )  | 0   | Strawberry, RF       | 2   |   | 0 | -  | l  | 0   |
| Henderson, LF-CF | 2   |   | 0 | (  | )  | 0   | Washington, RF       | 2   |   | 0 | -  | l  | 0   |
| Brett, 3B        | 3   |   | 1 | 1  |    | 1   | Carter, C            | 2   |   | 1 | 1  | l  | 1   |
| Caudill, P       | 0   |   | 0 | (  | )  | 0   | J. Davis, C          | 1   |   | 0 | 0  |    | 0   |
| Hernandez, P     | 0   |   | 0 | (  | )  | 0   | Gossage, P           | 0   | 0 |   | 0  |    | 0   |
| Parrish, C       | 2   |   | 0 | (  | )  | 0   | Smith, SŠ            | 3   |   | 0 | (  | 0  |     |
| Sundberg, C      | 1   |   | 0 | (  | )  | 0   | Lea, P               | 0   |   | 0 | 0  |    | 0   |
| Lemon, CF        | 2   |   | 0 | 1  |    | 0   | C. Davis, PH         | 1   | 0 |   | 0  |    | 0   |
| Rice, PH-LF      | 1   |   | 0 | (  |    | 0   | Valenzuela, P        | 0   |   | 0 | 0  |    | 0   |
| Stieb, P         | 0   |   | 0 | (  | )  | 0   | Mumphrey, PH         | 1   |   | 0 | (  | )  | 0   |
| Thornton, PH     | 1   |   | 0 | 1  |    | 0   | Gooden, P            | 0   |   | 0 | (  | )  | 0   |
| Morris, P        | 0   |   | 0 | (  |    | 0   | Brenly, PH           | 1   |   | 0 |    | )  | 0   |
| A. Davis, PH     | 1   |   | 0 | (  | )  | 0   | Soto, P              | 0   |   | 0 | (  | )  | 0   |
| Dotson, P        | 0   |   | 0 | (  |    | 0   | Pena, C              | 0   |   | 0 | (  | )  | 0   |
| Bell, 3B         | 1   |   | 0 | (  | )  | 0   | Totals               | 32  | 2 | 3 | 8  | 3  | 2   |
| Totals           | 32  |   | 1 | 7  | 1  | 1   |                      |     |   |   |    |    |     |
| American League  | ΙP  | Н | R | ER | ВВ | S0  | National League      | IP  | Н | R | ER | ВВ | S0  |
| Stieb (L)        | 2.0 | 3 | 2 | 1  | 0  | 2   | Lea (W)              | 2.0 | 3 | 1 | 1  | 0  | 2   |
| Morris           | 2.0 | 2 | 0 | 0  | 1  | 2   | Valenzuela           | 2.0 | 2 | 0 | 0  | 0  | 3   |
| Dotson           | 2.0 | 2 | 0 | 0  | 1  | 2   | Gooden               | 2.0 | 1 | 0 | 0  | 0  | 3   |
| Caudill          | 1.0 | 0 | 0 | 0  | 0  | 3   | Soto                 | 2.0 | 0 | 0 | 0  | 0  | 1   |
| Hernandez        | 1.0 | 1 | 1 | 1  | 0  | 1   | Gossage (SV)         |     | 1 | 0 | 0  | 0  | 2   |

E - Jackson, Parrish. DP - National League 1. LOB - American League 4, National League 7. 2B - Whitaker, Murray, Winfield, Washington. HR - Brett, Carter, Murphy. SB - Sandberg, Strawberry, Gwynn, Smith. U - Weyer, Clark, Rennert, Merrill, Roe, Brocklander. T - 2:29. A - 57,756.

Totals

AL: Joe Altobelli, Baltimore, manager; Sparky Anderson, Detroit, and Tony LaRussa, Chicago, coaches. Baltimore (3) - Mike Boddicker, p; Eddie Murray, 1b; Cal Ripken, Jr., ss. Boston (2) - Tony Armas, of; Jim Rice, of. California (2) - Rod Carew, 1b; Reggie Jackson, of. Chicago (1) - Richard Dotson, p. Ceveland (1) - Andre Thornton, 1b; Detroit (6) - Willie Hernandez, p; Chet Lemon, of; Jack Morris, p; Lance Parrish, c; Alan Trammell, ss; Lou Whitaker, 2b. Kansas City (2) - George Brett, 3b; Dan Quisenberry, p. Milwaukee (1) - Jim Sundberg, c. Minnesota (1) - Dave Engle, c. New York (3) - Don Mattingly, 1b-of; Phil Niekro, p; Dave Winfield, of. Oakland (2) - Bill Caudill, p; Rickey Henderson, of. Seattle (1) - Alvin Davis, of. Texas (1) - Buddy Bell, 3b. Toronto (3) - Alfredo Griffin, ss; Damaso Garcia, 2b; Dave Stieb, p.

NL: Paul Owens, Philadelphia, manager; Tom Lasorda, Los Angeles, and Chuck Tanner, Pittsburgh, coaches. Atlanta (3) - Dale Murphy, of; Rafael Ramirez, ss; Claudell Washington, of. Chicago (2) - Jody Davis, c; Ryne Sandberg, 2b. Cincinnati (1) - Mario Soto, p. Houston (1) - Jerry Mumphrey, of. Los Angeles (2) - Mike Marshall, of; Fernando Valenzuela, p. Montreal (4) - Gary Carter, c; Charlie Lea, p; Tim Raines, of; Tim Wallach, 3b. New York (4) - Dwight Gooden, p; Keith Hernandez, 1b; Jesse Orosco, p; Darryl Strawberry, of. Philadelphia (3) - Al Holland, p; Juan Samuel, 2b; Mike Schmidt, 3b. Pittsburgh (1) - Tony Pena, c. St. Louis (3) - Joaquin Andujar, p; Ozzie Smith, ss; Bruce Sutter, p. San Diego (3) - Steve Garvey, 1b; Rich Gossage, p; Tony Gwynn, of. San Francisco (2) - Bob Brenly, c; Chili Davis, of.

Totals

### Tuesday, July 10, 2007 at AT&T Park (San Francisco, CA)

The first All-Star Game at AT&T Park lived up to its billing, with the best of baseball turning in a thrilling contest in front of 43,965 fans. Most importantly, the game was San Francisco in all of its essence — beginning with an emotional pre-game tribute to Hall of Famer **Willie Mays**, the greatest Giant of them all.

True to Mays' greatness, the Midsummer Classic featured a little bit of everything – including the first inside-thepark home run in All-Star Game history, hit by Ichiro Suzuki en route to Most Valuable Player honors. In the end, the American League captured a 5-4 victory after withstanding the

National League's furious two-out, ninth-inning rally.

Flexing its muscle and speed, the junior circuit jumped out to a 5-2 lead on the strength of three home runs.

The most memorable – and uniquely San Francisco – was Ichiro's two-run shot in the fifth that put the AL

ahead 2-1. With a runner on first and one out, the Seattle star drove the first pitch he saw deep to right field – where it hit off the asymmetrical wall and caromed towards the 421-foot sign in right-center. By the time right fielder Ken Griffey, Jr. could relay the ball to the infield, Ichiro had scampered around the bases and set All-Star Game history.

Following Carl Crawford's solo home run in the sixth and Victor Martinez' two-run clout in the eighth, the AL gave a three-run lead to closer J.J. Putz in the ninth. After the first two National League hitters were retired, Dmitri Young singled and Alfonso Soriano hammered a two-run homer of his

own to bring the senior circuit within 5-4. Three walks followed to load the bases – including two off new pitcher Francisco Rodriguez – but Rodriguez got Aaron Rowand to fly out and end the game.

|                 |     | 1 | 2 | 3  |    | 4      | 5 | 6                                       | 7                 | 8<br>8 | 9  |     | 5-11            | R | н          | Е  |     |   |  |   |  |   |   |
|-----------------|-----|---|---|----|----|--------|---|---|-------------------|--------|----|-----|-----------------|---|------------|----|-----|---|--|---|--|---|---|
| American League |     | 0 | 0 | 0  |    | 0      | 2 | 1                                       | 0                 | 2      | 0  |     |                 | 5 | 10         | 0  |     |   |  |   |  |   |   |
| National League |     | 1 | 0 | 0  |    | 0      | 0 | 1                                       | 0                 | 0      | 2  |     |                 | 4 | 9          | 1  |     |   |  |   |  |   |   |
| American League | Al  | В | R | -  | 4  | RBI    |   | N                                       | ational           | League | 9  | Al  | 3               | R | -          | 4  | RBI |   |  |   |  |   |   |
| Suzuki, CF      | 3   |   | 1 | ;  | 3  | 2      |   | R                                       | eyes, S           | S      |    | 4   |                 | 1 | ;          | 3  | 0   |   |  |   |  |   |   |
| Hunter, CF      | 2   |   | 0 | 1  | )  | 0      |   |   | Hardy,            | SS     |    | 0   |                 | 0 | 1          | )  | 0   |   |  |   |  |   |   |
| Rodriguez, P    | 0   |   | 0 | (  | )  | 0      |   | В                                       | onds, Ĺ           | F      |    | 2   |                 | 0 | (          | )  | 0   |   |  |   |  |   |   |
| Jeter, SS       | 3   |   | 0 | (  | )  | 0      |   |   | Hamel             | s, P   |    | 0   |                 | 0 | (          | )  | 0   |   |  |   |  |   |   |
| Sabathia, P     | 0   |   | 0 | (  | )  | 0      |   |   | D. Lee            | , 1B   |    | 2   |                 | 0 |            | 1  | 0   |   |  |   |  |   |   |
| Lowell, 3B      | 1   |   | 1 |    | 1  | 0      |   | В                                       | eltran,           |        |    | 3   |                 | 1 |            | 1  | 0   |   |  |   |  |   |   |
| Ortiz, 1B       | 2   |   | 0 | 1  | )  | 0      |   |   | Hudso             |        |    | 1   |                 | 0 | 1          | )  | 0   |   |  |   |  |   |   |
| Morneau, 1B     | 2   |   | 0 |    | )  | 0      |   | G                                       | riffey, F         |        |    | 2   |                 | 0 |            | 1  | 2   |   |  |   |  |   |   |
| Rodriguez, 3B   | 3   |   | 0 |    | 1  | Ö      |   | Ŭ                                       | Rowar             |        |    | 2   |                 | Ö |            |    | 0   |   |  |   |  |   |   |
| Verlander, P    | 0   |   | 0 |    |    | 0      |   | W                                       | /right, 3         |        |    | 3   |                 | 0 |            | 1  | 0   |   |  |   |  |   |   |
| Sizemore, RF-CF | 1   |   | 0 |    | )  | 0      |   | • | Sanch             |        |    | 1   |                 | 0 | 1          |    | 0   |   |  |   |  |   |   |
| Guerrero, RF    | 3   |   | 0 |    | )  | 0      |   | E                                       | ielder, 1         | ,      |    | 1   |                 | 0 |            | )  | 0   |   |  |   |  |   |   |
| Santana, P      | 0   |   | 0 |    | )  | 0      |   |   | Young             |        |    | 0   |                 | 0 |            | )  | 0   |   |  |   |  |   |   |
| Martinez, PH    | 1   |   | 1 |    | -  | 2      |   |   | ٠.                |        |    | 0   |                 | 0 |            | )  | 0   |   |  |   |  |   |   |
| Papelbon, P     | 0   |   | 0 |    |    |        |   | 1<br>0                                  |                   | 0      |    |     | Holliday, PH-RF |   | Cordero, P |    | ) E | 2 |  | 0 |  | ) | 0 |
|                 | 0   |   | 0 | 0  |    | 0      |   |   |                   |        | 7. | 3   |                 | 0 |            | )  | 0   |   |  |   |  |   |   |
| Putz, P         |     |   |   | 0  |    |        |   | Martin, C<br>McCann, C                  |                   |        |    |     |                 |   |            |    |     |   |  |   |  |   |   |
| Rios, RF        | 0   |   | 0 |    | -  | 0      |   |   |                   |        |    | 1   |                 | 0 |            | )  | 0   |   |  |   |  |   |   |
| Ordonez, LF     | 2   |   | 0 |    | )  | 0<br>1 |   | U                                       | tley, 2B          |        |    | 2   |                 | 0 |            | )  | 0   |   |  |   |  |   |   |
| Crawford, LF    | 2   |   | 1 |    |    |        |   |   | Saito,            |        |    | 0   |                 | 0 |            | )  | 0   |   |  |   |  |   |   |
| Rodriguez, C    | 2   |   | 0 |    | 1  | 0      |   |   | C. Lee            |        |    | 1   |                 | 0 |            | )  | 0   |   |  |   |  |   |   |
| Guillen, SS     | 2   |   | 0 |    | )  | 0      |   |   | Wagne             | ,      |    | 0   |                 | 0 |            | )  | 0   |   |  |   |  |   |   |
| Polanco, 2B     | 1   |   | 0 |    | )  | 0      |   |   | Hoffma            |        |    | 0   |                 | 0 |            | )  | 0   |   |  |   |  |   |   |
| Roberts, 2B     | 2   |   | 1 | (  | )  | 0      |   |   | Young             | , PH   |    | 1   |                 | 1 |            | 1  | 0   |   |  |   |  |   |   |
| Haren, P        | 0   |   | 0 | 1  | )  | 0      |   | Р                                       | eavy, P           |        |    | 0   |                 | 0 | 1          | )  | 0   |   |  |   |  |   |   |
| Ramirez, PH     | 1   |   | 0 | 1  | )  | 0      |   |   | Penny             | , P    |    | 0   |                 | 0 | 1          | )  | 0   |   |  |   |  |   |   |
| Beckett, P      | 0   |   | 0 | 1  | )  | 0      |   |   | Cabrei            | a, PH  |    | 1   |                 | 0 | 1          | )  | 0   |   |  |   |  |   |   |
| Posada, PH-C    | 3   |   | 0 |    | 1  | 0      |   |   | Sheets            | s, P   |    | 0   |                 | 0 | 1          | )  | 0   |   |  |   |  |   |   |
| Totals          | 36  | 5 | 5 | 1  | 0  | 5      |   | _                                       | Sorian            | o, LF  |    | 3   |                 | 1 |            | 1  | 2   |   |  |   |  |   |   |
|                 |     |   |   |    |    |        |   | To                                      | otals             |        |    | 35  | 5               | 4 |            | 9  | 4   |   |  |   |  |   |   |
| American League | IP  | Н | R | ER | ВВ | S0     |   | N                                       | ational           | League | 9  | IP  | Н               | R | ER         | ВВ | S0  |   |  |   |  |   |   |
| Haren           | 2.0 | 2 | 1 | 1  | 1  | 2      |   | P                                       | eavy              |        |    | 1.0 | 1               | 0 | 0          | 0  | 0   |   |  |   |  |   |   |
| Beckett (W)     | 2.0 | 1 | 0 | Ö  | 0  | 2      |   |   | enny              |        |    | 1.0 | 0               | 0 | 0          | 0  | 0   |   |  |   |  |   |   |
| Sabathia        | 1.0 | 1 | 0 | 0  | 0  | 0      |   |   | heets             |        |    | 1.0 | 2               | 0 | 0          | 0  | 0   |   |  |   |  |   |   |
| Verlander       | 1.0 | 2 | 1 | 1  | 0  | 0      |   |   | amels             |        |    | 1.0 | 2               | 0 | 0          | 0  | 0   |   |  |   |  |   |   |
| Santana         | 1.0 | 0 | 0 | 0  | 0  | 2      |   |   | anneis<br>oung (L | )      |    | 1.0 | 1               | 2 | 2          | 1  | 0   |   |  |   |  |   |   |
| Papelbon        | 1.0 | 1 | 0 | 0  | 0  | 2      |   |   | ordero            | ./     |    | 1.0 | 1               | 1 | 1          | 0  | 0   |   |  |   |  |   |   |
| Papelbon        | 0.2 | 2 | 2 | 2  | 1  | 1      |   |   | aito              |        |    | 1.0 | 0               | 0 | 0          | 0  | 0   |   |  |   |  |   |   |
|                 |     |   |   |    |    | 0      |   |   |                   |        |    |     | -               |   | 2          | -  | 1   |   |  |   |  |   |   |
| Rodriguez (SV)  | 0.1 | 0 | 0 | 0  | 2  |        |   |   | agner .           |        |    | 1.0 | 2               | 2 | _          | 0  |     |   |  |   |  |   |   |
| Totals          | 9.0 | 9 | 4 | 4  | 4  | 9      |   |   | offman            |        |    | 1.0 | 1               | 0 | 0          | 0  | 0   |   |  |   |  |   |   |
|                 |     |   |   |    |    |        |   | To                                      | otals             |        |    | 9.0 | 10              | 5 | 5          | 1  | 1   |   |  |   |  |   |   |

11111/1000

#### 78TH MAJOR LEAGUE BASEBALL ALL-STAR GAME

E - Fielder. PB - Posada. DP - National League 1. LOB - American League 5, National League 9. 2B-Posada, Reyes. 3B-Beltran. HR - Suzuki, Crawford, V. Martinez, Soriano. SB - Rodriguez, Reyes, D. Lee. U - Froemming, Reliford, Winters, Danley, Barrett, Miller. T - 3:06. A - 43,965.

AL - Jim Leyland, Detroit, manager; Ron Gardenhire, Minnesota, and Ron Washington, Texas, coaches. Baltimore (1) - Brian Roberts, 2b. Boston (5) - Josh Beckett, p; Mike Lowell, 3b; David Ortiz, 1b; Jonathan Papelbon, p; Manny Ramirez of. Chicago (1) - Bobby Jenks, p. Cleveland (3) - Victor Martinez, c; C.C. Sabathia, p; Grady Sizemore, OF. Detroit (5) - Carlos Guillen, ss; Magglio Ordonez, of; Placido Polanco, 2b; Ivan Rodriguez, c; Justin Verlander, p. Kansas City (1) - Gil Meche, p. Los Angeles (3) - John Lackey, p; Vladimir Guerrero, of; Francisco Rodriguez, p. Minnesota (3) - Torii Hunter, of; Justin Morneau, 1b; Johan Santana, p. New York (3) - Derek Jeter, ss; Jorge Posada, c; Alex Rodriguez, 3b. Oakland (1) - Dan Haren, p. Seattle (2) - J.J. Putz, p; Ichiro Suzuki, of. Tampa Bay (1) - Carl Crawford, of. Texas (1) - Michael Young, ss. Toronto (1) - Alex Rios, of.

NL - Tony LaRussa, St. Louis, manager; Bruce Bochy, San Francisco, and Fredi Gonzalez, Florida, coaches. Arizona (2) - Orlando Hudson, 2b; Jose Valverde, p. Atlanta (2) - Brian McCann, c; John Smoltz, p. Chicago (2) - Derrek Lee, 1b; Alfonso Soriano, of. Cincinnati (1) - Ken Griffey, Jr, of. Colorado (2) - Brian Fuentes, p; Matt Holliday, of. Florida (1) - Miguel Cabrera, 3b. Houston (1) - Carlos Lee, of. Los Angeles (3) - Russell Martin, C; Brad Penny, p; Takshi Saito, p. Milwaukee (4) - Francisco Cordero, p; Prince Fielder, 1b; J.J. Hardy, ss; Ben Sheets, p. New York (4) - Carlos Beltran, of; Jose Reyes, ss; Billy Wagner, p; David Wright, 3b. Philadelphia (3) - Cole Hammels, p; Aaron Rowand, of; Chase Utley, 2b. Pittsburgh (1) - Freddy Sanchez, 2b. St. Louis (1) - Albert Pujols, 1b. San Diego (2) - Trevor Hoffman, p; Jake Peavy, p. San Francisco (1) - Barry Bonds, of. Washington (1) - Dmitri Young, 1b.

### 2007 National League All-Star Team



| Gia            | nt    | s All-Star Game Selections  | i              |       |   |
|----------------|-------|---|----------------|-------|---|
| 1933:          | (4)   | Carl Hubbell (p), Frank O'Doul (of),  | 1971:          | (4)   | Bobby Bonds (of), Juan Marichal (p),  |
|                |       | Hal Schumacher (p), <b>Bill Terry</b> (1b)  |                |       | Willie Mays (of), Willie McCovey (1b)                                       |
| 1934:          | (5)   |   | 1972:          |       | Chris Speier (ss)  Rebby Bands (at) Chris Spains (ss)                       |
| 1935:          | (6)   | Joe Moore (of), Mel Ott (of), <b>Bill Terry</b> (1b)<br>Carl Hubbell (p), August Mancuso (c), | 1973:<br>1974: |       | Bobby Bonds (of), <b>Chris Speier</b> (ss)<br>Chris Speier (ss)             |
| 1755.          | (0)   | Joe Moore (of), <b>Mel Ott</b> (of),  | 1975:          |       | Bobby Murcer (of)   |
|                |       | Hal Schumacher (p), Bill Terry (1b)   | 1976:          |       | John Montefusco (p)   |
| 1936:          | (3)   |   | 1977:          |       | Gary Lavelle (p)  |
|                |       | Mel Ott (of)  | 1978:          |       | Vida Blue (p), Jack Clark (of)  |
| 1937:          | (6)   |   | 1979:<br>1980: |       | Jack Clark (of)   |
|                |       | August Mancuso (c), Joe Moore (of),<br>Mel Ott (of), Burgess Whitehead (2b)                   | 1981:          |       | Ed Whitson (p)<br>Vida Blue (p)   |
| 1938:          | (4)   |   | 1982:          |       | Greg Minton (p)   |
| .,             | ( . / | Joe Moore (of), <b>Mel Ott</b> (of)   | 1983:          |       | Darrell Evans (1b), Atlee Hammaker (p), Gary                                |
| 1939:          | (3)   | Harry Danning (c), Bill Jurges (ss),  |                |       | Lavelle (p)   |
|                | (=)   | Mel Ott (of)  | 1984:          |       | Bob Brenly (c), Chili Davis (of)  |
| 1940:          | (5)   |   | 1985:          |       | Scott Garrelts (p)  |
|                |       | Bill Jurges (ss), Joe Moore (of),<br>Mel Ott (of)   | 1986:          | (3)   | Chris Brown (3b), Chili Davis (of),<br>Mike Krukow (p)                      |
| 1941:          | (3)   |   | 1987:          | (1)   | Jeffrey Leonard (of)  |
| .,             | (0)   | Mel Ott (of)  | 1988:          |       |   |
| 1942:          | (5)   | Carl Hubbell (p), Willard Marshall (of),  |                |       | Robby Thompson (2b)   |
|                | 4-1   | Cliff Melton (p), <b>John Mize</b> (1b), <b>Mel Ott</b> (of)                                  | 1989:          | (3)   |   |
| 1943:          |       |   | 4000           | ( ( ) | Rick Reuschel (p)   |
| 1944:          |       |   | 1990:          | (4)   | Jeff Brantley (p), Will Clark (1b),   |
|                |       | Walker Cooper (c), John Mize (1b) Walker Cooper (c), Willard Marshall (of), John              | 1991:          | (1)   | Kevin Mitchell (of), Matt Williams (3b) Will Clark (1b)                     |
| 1747.          | (0)   | Mize (1b)   | 1992:          |       | Will Clark (1b)   |
| 1948:          | (4)   | Walker Cooper (c), Sid Gordon (3b),   | 1993:          |       | Rod Beck (p), Barry Bonds (of),   |
|                |       | John Mize (1b), Bobby Thomson (of)  |                |       | John Burkett (p), Robby Thompson (2b)                                       |
| 1949:          | (4)   | Sid Gordon (3b), Willard Marshall (of), John  | 1994:          | (3)   |   |
| 1050           | (2)   | Mize (1b), Bobby Thomson (of)   | 1005           | (2)   | Matt Williams (3b)  |
|                |       | Larry Jansen (p), Eddie Stanky (2b) <b>Alvin Dark</b> (ss), Larry Jansen (p),                 | 1995:<br>1996: |       | Barry Bonds (of), Matt Williams (3b) Barry Bonds (of), Matt Williams (3b)   |
| 1/51.          | (3)   | Sal Maglie (p)  | 1997:          |       | Rod Beck (p), Barry Bonds (of),   |
| 1952:          | (6)   |   | .,,,,          | (0)   | Shawn Estes (p)   |
|                |       | Whitey Lockman (1b), Sal Maglie (p),  | 1998:          | (2)   | Barry Bonds (of), Robb Nen (p)  |
|                |       | Bobby Thomson (3b), Wes Westrum (c)   | 1999:          |       | Jeff Kent (2b), Robb Nen (p)  |
| 1953:          |       |   | 2000:          |       |   |
| 1954:          | (5)   |   | 2001:          | (3)   | Rich Aurilia (ss), Barry Bonds (of),<br>Jeff Kent (2b)                      |
|                |       | Marv Grissom (p), Willie Mays (of),<br>Don Mueller (of)                                       | 2002:          | (3)   |   |
| 1955:          | (2)   |   | 2002.          | (0)   | Benito Santiago (c)   |
| 1956:          |       |   | 2003:          | (2)   | Barry Bonds (of), Jason Schmidt (p)   |
| 1957:          |       |   | 2004:          |       | Barry Bonds (of), Jason Schmidt (p)   |
| 1958:          | (3)   | John Antonelli (p), <b>Willie Mays</b> (of),  | 2005:          |       | Moises Alou (of)  |
| 1050           | (7.)  | Bob Schmidt (c)   | 2006:          |       | Jason Schmidt (p)   |
| 1959:          | (4)   | John Antonelli (p), <b>Orlando Cepeda</b> (1b), Sam<br>Jones (p), <b>Willie Mays</b> (of)     | 2007:<br>2008: |       | Barry Bonds (of) Tim Lincecum (p), Brian Wilson (p)                         |
| 1960:          | (3)   |   | 2009:          |       | Matt Cain (p), <b>Tim Lincecum</b> (p)                                      |
|                | , - , | McCormick (p)   | 2010:          |       | Tim Lincecum (p), Brian Wilson (p)  |
| 1961:          | (5)   | Ed Bailey (c), Orlando Cepeda (of),   | 2011:          | (5)   | Matt Cain (p), Tim Lincecum (p), Pablo                                      |
|                |       | Willie Mays (of), Mike McCormick (p),   |                |       | Sandoval (3b), Ryan Vogelsong (p), Brian                                    |
| 10/0           | (=)   | Stu Miller (p)  | 2012           | (()   | Wilson (p)  |
| 1902:          | (5)   | Felipe Alou (of), <b>Orlando Cepeda</b> (1b),<br>Jim Davenport (3b), Juan Marichal (p),       | 2012:          | (4)   | Melky Cabrera (of), Matt Cain (p),<br>Buster Posey (c), Pablo Sandoval (3b) |
|                |       | Willie Mays (of)  | 2013:          | (4)   |   |
| 1963:          | (5)   |   | 2010.          | (-)   | Sergio Romo (p), Marco Scutaro (2b)   |
|                | , ,   | Juan Marichal (p), Willie Mays (of),  | 2014:          | (3)   |   |
|                |       | Willie McCovey (of)   |                |       | Hunter Pence (of)   |
| 1964:          | (3)   |   | 2015:          | (4)   |   |
| 10/5.          | (2)   | Mays (of)   |                |       | Crawford (ss), Joe Panik (2b), Buster                                       |
| 1965:<br>1966: |       | Juan Marichal (p), Willie Mays (of) Tom Haller (c), Jim Hart (3b),                            | 2016:          | (7.)  | Posey (c)<br>Brandon Belt (1b), Madison Bumgarner                           |
| 1700.          | (0)   | Juan Marichal (p), <b>Willie Mays</b> (of),   | 2010.          | (4)   | (p), Johnny Cueto (p), Buster Posey (c)                                     |
|                |       | Willie McCovey (1b), Gaylord Perry (p)  | 2017:          | (1)   |   |
| 1967:          | (3)   |   | 2018:          |       | Brandon Crawford (ss), Buster Posey (c)                                     |
|                |       | Willie Mays (of)  | 2019:          | (1)   | Will Smith (p)  |
| 1968:          | (3)   |   | 2020:          |       | No All-Star Game  |
| 10/0           | (2)   | Willie McCovey (1b)   | 2021:          | (3)   | Brandon Crawford (ss), Kevin Gausman (p),                                   |
| 1767:          | (3)   | Juan Marichal (p), Willie Mays (of), Willie McCovey (1b)                                      |                |       | Buster Posey (c)  |
| 1970:          | (4)   |   | Bold r         | name  | indicates starter   |
|                | /     | Willie McCovey (1b), Gaylord Perry (p)  |                |       |   |
|                |       |   |                | _     |   |

# Giants League Leaders, Notable Performances & Awards

| 1930   Bill Terry  | Battir   | ng Champions                                       | ERA                                      | Leaders  | 1959  |   |
|--|--|--|--|--|---|---|
| 1930   Bill Terry  | 1915   | Larry Doyle 31                                     | 20 1912                                  | Jeff Tesreau                                   | 1 0 4                                       |   |
| 1954   Willie Mays   |  |  |  |  | 2.04 1703                                   |   |
| Barry Bonds   370   1929   Bill Walker   3.08   1966   Jalan Marichal   2.1  |  |  |  |  | 3 00 1704                                   |   |
| Barry Bonds   362   1931   Bill Walker   2.26   Carl Hubbell   2.36   Carl Hubbell   2.30   Carl Hubbell   2 |  |  |  |  | 3 00 170                                    |   |
| Nome   Name    | 2004   |  |  | Bill Walker                                    | .2.26                                       |   |
| Home Run Champions   | 2012   | Buster Posey32                                     | 36 1933                                  | Carl Hubbell                                   | .1.66                                       |   |
| Home Run Champions   |  |  | 1934                                     |  | .2.30 1969                                  |   |
| 1909 Red Murray.   |  |  | 1936                                     |  | .2.31 1960                                  |   |
| 1909   Red Murray  | Home   | Run Champions                                      |  |  | .2.50 1970                                  |   |
| 1916   Dave Robertson   12**   1952   Holy Wilhelm   2.43   Johnny Antonelli   2.29   1993   John Burkett   2.29   1994   John Mick McCormick   2.70   1993   Mel Ott   33   1993   Astee Hammaker   2.25   2.28   John Mick McCormick   2.70   1993   Mel Ott   33   1993   Scott Garretts   2.28   2.28   John Mick McDormick   2.29   John Mick McDormick   2.20   Jason Schmidt   2.34   John Mick McDormick   2.20   John Mick  | 1909   | Red Murray   |  |  | .2.49 1973                                  |   |
| 1917   Dave Robertson   12**   1954   Johnny Antonelli   2.27   1912   George Kelly   23   1959   Stu Miller   2.47   247   1913   Mel Ott   33**   1959   Sub Miller   2.27   1934   Mel Ott   33**   1959   Mike McCormick   2.70   1937   Mel Ott   33.1**   1983   Attee Hammker   2.25   1938   Mel Ott   36   1989   Scott Garrelts   2.28   1947   Johnny Mize   51   2003   Jason Schmidt   2.34   1947   Johnny Mize   51   2003   Jason Schmidt   2.34   1959   Milke McCormick   2.34   1964   Milke McCormick   2.34   1965   Milke McCormick   2.34   1967   Milke McCormick   2.34   1967   Milke McCormick   2.34   1968   Milke McCormick    |  | Dave Robertson12                                   | ** 1952                                  |  | .2.43 1987                                  |   |
| 1952   Met Ott   38**   1959   | 1917   |  | ** 1954                                  |  | .2.29 1993                                  |   |
| 1933   Mel Ott   | 1921   | George Kelly                                       | 20                                       |  |   | Bill Swift21-8  |
| 1936 Met Ott   |  | Mel Ott38  | 1010                                     |  |   |   |
| 1936 Mel Ott   |  |  | 10/0                                     |  | hal^  | league **tied for league lead   |
| 1938   Met Ott   36  |  |  | 1000                                     |  | .2.10                                       | 3   |
| 1942   Met Ott   30   30   30   30   30   30   30  |  |  | 1000                                     |  |   | /aa. Aa.d   |
| 1947   |  |  | 1000                                     |  | 2 0 0                                       |   |
| 1948   Johnny Mize   |  |  | 2002                                     |  |   | 7Mike McCormick   |
| 1955   Willie Mays.   51   1964   Willie Mays.   49   1963   Willie Mays.   47   1964   Willie Mays.   52   1968   Willie Mays.   52   1968   Willie McCovey   45   1969   Willie McCovey   45   1969   Willie McCovey   45   1969   Willie McCovey   45   1979   Barry Bonds   46   1979   Matt Williams   43   1979   Matt Williams   43   1970   Matt Williams   43   197 |  |  | J1                                       | Jason Schillidt                                |   |   |
| 1961   Orlando Ćepeda   46   20-Game Winners   W-L   1962   Willie Mays  |  |  |  |  | 2009  | 7Tim Lincecum   |
| 1962   Willie Mays   |  |  |  |  |   |   |
| 1963   Willie Mays   |  |  |  | ame Winners                                    | W-L Mos                                     | + Valuable Dlaver   |
| 1965   Willie Mays   |  |  | 49                                       |  |   | t valuable Flayer   |
| 1965   Willie McCovey   36   1904   Joe McGinnity   35-8*   1933   Carl Hubb   1969   Willie McCovey   45   Christy Mathewson   33-12   1954   Willie McCovey   45   Christy Mathewson   33-12   1965   Willie McCovey   45   Christy Mathewson   33-12   1965   Willie McCovey   45   Christy Mathewson   33-12   1965   Willie McCovey   1966   Willie McCovey   1966   Willie McCovey   1967   Willie McCovey   1967   Willie McCovey   1967   Willie McCovey   1968   Willie McCovey   1968   Willie McCovey   1968   Willie McCovey   1969   Willie McCovey   1969   Willie McCovey   1960   Wi |  | Willia Maus  | 44 1901                                  |  |   | 2Larry Doyle  |
| 1968   Willie McCovey  |  |  |  |  |   | D Bill Terry  |
| 1969   Willie McCovey  |  |  |  |  | r n* 1/3                                    |   |
| 1989   Kevin Mitchell  |  |  |  |  | 2_12  |   |
| 1993   Barry Bonds   |  |  |  |  | 1_15 1734                                   |   |
| 1994   Matt Williams   |  |  |  |  | 1_0*  |   |
| 2001   Barry Bonds   73  |  |  |  |  | 22 0 170                                    |   |
| **tied for league lead    1906   |  |  |  |  | 1_15  |   |
| **tied for league lead  **RBI Champions  RBI Champions  **RBI Champions  **RBI Champions  **RBI Champions  **RBI Champions  **RBI Champions  **RBI Champions  **To Christy Mathewson. 22-12 2001  **Sorge Wiltse   | 200.   | zarry zerias illiniiii                             |  |  | 10+   |   |
| 1907   Christy Mathewson 24-12*   2002   Barry Bor George Wiltse   23-14   2004   Barry Bor 2003   Barry Bor 2003   Barry Bor 2003   Barry Bor 2003   Barry Bor 2004   Barry Bor 2005   Barry Bor 2006   Barry Bor 2006   Barry Bor 2006   Barry Bor 2007   Barry Bor 2008   Barry Bor 2008   Barry Bor 2008   Barry Bor 2009   Barry Bor 2004   Barry Bor 2005   Barry B | **tied t   | for league lead                                    |  |  | 2 12 2000                                   |   |
| 1908   Christy Mathewson 3.7-11*   2003   Barry Bor George Wiltse   23-14   2004   Barry Bor George Wiltse   23-14   2004   Barry Bor George Wiltse   20-11   Christy Mathewson 25-6   2012   Buster Pos   2 |  |  | 1907                                     |  | -12* ZUU                                    |   |
| George Wiltse   23-14   2004   Barry Bor   2012   2004   Barry Bor   2014   2004   Barry Bor   2014   2015   2016   2016   2017   2016   2017   2018   201 |  |  |  |  | _11* 2002                                   |   |
| 1903   Sam Mertes   104   1909   Christy Mathewson   25-0   George Wiltse   20-11   1917   Heinie Zimmerman   102   1910   Christy Mathewson   27-9*   1920   George Kelly   94**   1911   Christy Mathewson   26-13   Rube Marquard   26-11**   20-11*   1922   George Kelly   136   1912   Rube Marquard   26-11**   26-11**   26-11**   27-12*   27- | KRIC   | nampions   |  |  | 2-1/. 2003                                  |   |
| 1914   Heinie Zimmerman   102   1910   Christy Mathewson   26-13   Rookie of the Year   1921   George Kelly   94**   1911   Christy Mathewson   26-13   Rube Marquard   26-11**   1958   Orlando Cepe  | 1903   | Sam Mertes1  | 04 1909                                  | Christy Mathewson                              |   |   |
| 1920   George Kelly  | 1904   | Bill Dahlen  | 80                                       | George Wiltse2                                 | 0-11  | Buster i usey   |
| 1923   | 1917   | Heinie Zimmerman1                                  |  | Christy Mathewson 2                            |   |   |
| 1924   George Kelly  | 1920   | George Kelly94                                     | ** 1911                                  |  | 1 . 1                                       | kie of the Year   |
| 1934   Mel Ott   135   |  | "Irish" Meusel1                                    |  |  |   | l Willie Mays   |
| 1942   |  | George Kelly1                                      | 36 1912                                  |  | 1958  | 3 Orlando Ceneda  |
| 1947   Johnny Mize   |  | Mel Ott1;  |  |  | 3 <sup>-12</sup> 1950                       |   |
| 1951   Monte   Irvin   121   Jeff Tesreau   22-13   2012   Buster Pos   2013   Buster Pos   2014   Buster Pos   2015   Buster Pos   2015   Buster Pos   2014   Buster Pos   2015   Buster Pos   2012   Buster Pos   2014   Buster Pos   2014   Buster Pos   2015   Buster Pos   2015   Buster Pos   2015   Buster Pos   2015   Buster Pos   2012   Buste |  |  |  |  | 3 <sup>-11</sup> 1973                       | B Garv Matthews   |
| 1951   Monte Frvin   121   1914   Jeff Tesreau   2.6-10   1968   Willie McCovey   105   1979   Jess Barnes   2.5-9*   1989   Kevin Mitchell   125   1920   Fred Toney   2.1-11   1979   Jess Barnes   2.0-15   1979   Matt Williams   122   Art Nehf   2.1-12   1978   Matt Williams   123   1921   Art Nehf   2.0-10   1979   Jess Barnes   2.0-15   1971   Art Nehf   2.0-10   1972   Art Nehf   2.0-10   1973   Art Nehf   2.0-10   1974   Art Nehf   2.0-10   1 |  |  |  |  | 3 10 197                                    | John Montefusco   |
| 1968   Willie McCovey  |  |  |  |  | Z-13 2011                                   |   |
| 1969   Willie McCovey   126   1917   Ferdie Schupp   21-7   1988   Will Clark   109   1919   Jess Barnes   25-9*   1989   Kevin Mitchell   125   1920   Fred Toney   21-11   1958   Willie Mays (1909   Matt Williams   122   Art Nehf   21-12   Jess Barnes   20-15   1959   Willie Mays (1908   Matt Williams   123   Jess Barnes   20-15   Jackie Brandt (1908   Matt Williams   123   Jess Barnes   20-15   Jess Barnes   20 |  |  |  |  | 0-10  |   |
| 1988   Will Clark   109   1919   Jess Barnes   25-9*   1920   Fred Toney   21-11   1958   Willie Mays (1990   Matt Williams   122   Art Nehf   21-12   1958   Willie Mays (1993   Barry Bonds   123   1921   Art Nehf   20-15   1959   Willie Mays (1993   Art Nehf   20-10   1928   Larry Benton   25-9**   1960   Willie Mays (1994   Christy Mathewson   267   1933   Carl Hubbell   23-12*   1961   Willie Mays (1905   Christy Mathewson   212   Carl Hubbell   23-12*   1962   Willie Mays (1907   Christy Mathewson   259   1936   Carl Hubbell   23-12   1964   Willie Mays (1908   Christy Mathewson   259   1936   Carl Hubbell   23-12   1964   Willie Mays (1937   Carl Hubbell   22-8*   1965   Willie Mays (1937   Carl Hubbell   22-8*   1966   Willie Mays (1938   Willie Mays (1938   Willie Mays (1938   Willie Mays (1939   Carl Hubbell   22-8*   1967   Willie Mays (1939   Carl Hubbell   22-8*   1968   Willie Mays (1939   Willie Ma |  |  |  |  |   | 1.01  |
| 1989   Kevin Mitchell  |  |  |  |  |   | d Glove Award   |
| 1970   Matt Williams   122   123   123   123   124   141 Nehf   21-12   1958   Willie Mays (1970   |  |  | 4000                                     |  |   | 7Willie Mays (of)   |
| 1993   Barry Bonds   |  |  |  |  | 1-12 1958                                   | 3Willie Mays (of)   |
| 1921   |  |  |  |  | 0-15 1959                                   | 7Willie Mays (of)   |
| 1928   | 1993   | Barry Bonds  |  |  | 0 10  | Jackie Brandt (of)  |
| Strikeout Leaders         Fred Fitzsimmons         20-9         1761         Willle Mays (           1903         Christy Mathewson         267         1933         Carl Hubbell         23-12*         1962         Jim Davenport (3           1904         Christy Mathewson         212         20         Willie Mays (         20           1905         Christy Mathewson         206         1935         Carl Hubbell         21-12         1963         Willie Mays (           1907         Christy Mathewson         259         1935         Carl Hubbell         23-12         1964         Willie Mays (           1908         Christy Mathewson         259         1936         Carl Hubbell         26-6*         1965         Willie Mays (           1911         Rube Marquard         237         Carl Hubbell         22-8*         1966         Willie Mays (           1937         Carl Hubbell         22-8*         1967         Willie Mays (           1944         Bill Voiselle         21-16         1971         Bobby Bonds (           2008         Tim Lincecum         265         1947         Larry Jansen         21-5         1973         Bobby Bonds (           2010         Tim Lincecum         261         23   |  |  |  |  | 10//  | )Willie Mays (of)   |
| 1903   Christy Mathewson   267   1934   Carl Hubbell   23-12*   1962   Jim Davenport   1974   Hal Schumacher   23-10   1975   Willie Mays (  | Strike   | out Leaders  | 1720                                     |  |   | IWillie Mays (of)   |
| 1904   Christy Mathewson   212   1934   Hal Schumacher   23-10   1963   Willie Mays (  |  |  | 1933                                     |  |   | 2Jim Davenport (3b)   |
| 1905   Christy Mathewson   206   1907   Christy Mathewson   206   1907   Christy Mathewson   178   1908   Christy Mathewson   259   1936   Carl Hubbell   23-12   1964   Willie Mays (   |  |  | 193/                                     |  | 3-10  |   |
| 1907   Christy Mathewson   178   1935   Carl Hubbell   23-12   1965   Willie Mays (   1908   Christy Mathewson   259   1936   Carl Hubbell   26-6*   1965   Willie Mays (   1911   Rube Marquard   237   1937   Carl Hubbell   22-8*   1966   Willie Mays (   1937   Carl Hubbell   20-9   1967   Willie Mays (   1938   Carl Hubbell   20-9   1967   Willie Mays (   1939   Carl Hubbell   21-16   1967   Willie Mays (   1930   Carl Hubbell   21-16   1967   Willie Mays (   1931   20-9   1968   Willie Mays (   1932   Carl Hubbell   21-16   1967   Willie Mays (   1933   Carl Hubbell   21-16   1967   Willie Mays (   1934   Sill Voiselle   21-16   1971   Bobby Bonds (   1935   Carl Hubbell   22-6*   1965   Willie Mays (   20-9   1967   Willie   |  |  | 1 Z                                      |  | 1-12 1963                                   |   |
| 1908   Christy Mathewson   259   1936   Carl Hubbell   26-6*   1966   Willie Mays (  | 1905   |  |  |  | 3-12  |   |
| 1911   Rube Marquard   237   1937   Carl Hubbell   22-8*   1966   Willie Mays (1918)   1944   1944   1944   1944   1944   1944   1945   1944   1945   1945   1945   1946   1946   1947   1946   1947   1948 |  |  | /0 1024                                  |  | 6-6* 1965                                   |   |
| 1937   Carl Hubbell  | 1907   |  | 1937                                     |  | 2-8* 1960                                   |   |
| 1944   Bill Voiselle   161   1947   1944   Bill Voiselle   21-16   1971   1948   1971   1972   1973   1974   1974   1975   197 | 1907<br>1908   |  |  |  | 20-9 196                                    |   |
| 1947   Larry Jansen  | 1907<br>1908<br>1911                                 | Rube Marquard23                                    |  | CUIT MEUOH                                     |   |   |
| 2009 Tim Lincecum  | 1907<br>1908<br>1911<br>1937                         | Rube Marquard23<br>Carl Hubbell1                   | 59                                       |  |   |   |
| 2010 Tim Lincecum  | 1907<br>1908<br>1911<br>1937<br>1944                 | Rube Marquard2:<br>Carl Hubbell1<br>Bill Voiselle1 | 59<br>61 1944                            | Bill Voiselle2                                 | 21-5 197                                    | IBobby Bonds (of)   |
| 1954 Johnny Antonelli21-7  | 1907<br>1908<br>1911<br>1937<br>1944<br>2008         | Rube Marquard                                      | 59<br>61 1944<br>65 1947                 | Bill Voiselle2<br>Larry Jansen<br>Sal Maglie23 | 21-5<br>-6** 1973                           | Bobby Bonds (of) Bobby Bonds (of)   |
| 1956 Johnny Antonelli 20-13  | 1907<br>1908<br>1911<br>1937<br>1944<br>2008<br>2009 | Rube Marquard                                      | 59<br>61 1944<br>65 1947<br>61 1951      | Bill Voiselle                                  | 21-5<br>-6**<br>1973<br>11**                | Bobby Bonds (of) Bobby Bonds (of) Bobby Bonds (of)                                    |
| ,,   | 1907<br>1908<br>1911<br>1937<br>1944<br>2008<br>2009 | Rube Marquard                                      | 59<br>61<br>65<br>65<br>61<br>31<br>1954 | Bill Voiselle                                  | 21-5<br>-6** 1973<br>11** 1983<br>21-7 1983 | Bobby Bonds (of) Bobby Bonds (of) Bobby Bonds (of) Bobby Bonds (of) Rick Reuschel (p) |

| Silver Slug          | gger Award   |
|----------------------|--|
| 1982<br>1989         | Joe Morgan (2b)<br>Kevin Mitchell (of)<br>Will Clark (1b)  |
| 1990                 | Don Robinson (p) Don Robinson (p) Don Robinson (p) Matt Williams (3b)                                      |
| 1991<br>1993         | Will Clark (1b)<br>Robby Thompson (2b)<br>Matt Williams (3b)   |
| 1994                 | Barry Bonds (of) Barry Bonds (of) Mark Portugal (p)  |
| 1997                 | Matt Williams (3b)<br>Barry Bonds (of)<br>Barry Bonds (of)<br>Jeff Kent (2b)                               |
| 2001                 | Barry Bonds (of)<br>Rich Aurilia (ss)<br>Jeff Kent (2b)  |
| 2002                 | Barry Bonds (of)<br>Jeff Kent (2b)   |
| 2004                 | Barry Bonds (of) Barry Bonds (of) Barry Bonds (of) Buster Posey (c) Madison Bumgarner (p) Buster Posey (c) |
| 2015                 | Madison Bumgarner (p).<br>Brandon Crawford (ss)  |
| 2017<br>2020<br>2021 | Buster Posey (c) Buster Posey (c) Donovan Solano (2b) Buster Posey (c)                                     |

#### "Willie Mac" Award

| 1980                 | Larry Herndon Joe Morgan Darrell Evans Bob Brenly Mike Krukow Mike Krukow Chris Speier Jose Uribe Dave Dravecky Steve Bedrosian Robby Thompson |
|----------------------|--|
| 1992<br>1993<br>1994 | Kirt Manwaring   |
|                      |  |

#### **Barney Nugent Award**

| Dailley  | Nugent Awaru  |
|--|---|
| 1988<br>1989<br>1990<br>1991<br>1992<br>1993<br>1994<br>1995<br>1996<br>1997<br>2000<br>2001<br>2002<br>2004<br>2005<br>2004<br>2005<br>2006<br>2010<br>2011<br>2012<br>2011<br>2013<br>2014<br>2015<br>2011<br>2013<br>2014<br>2015<br>2016<br>2017<br>2018<br>2019<br>2019<br>2019<br>2019<br>2019<br>2019<br>2019<br>2019<br>2019<br>2019<br>2019<br>2019<br>2019<br>2019<br>2019<br>2019<br>2019<br>2019<br>2019<br>2019<br>2019<br>2019<br>2019<br>2019<br>2019<br>2019<br>2019<br>2019<br>2019<br>2019<br>2019<br>2019<br>2019<br>2019<br>2019<br>2019<br>2019<br>2019<br>2019<br>2019<br>2019<br>2019<br>2019<br>2019<br>2019<br>2019<br>2019<br>2019<br>2019<br>2019<br>2019<br>2019<br>2019<br>2019<br>2019<br>2019<br>2019<br>2019<br>2019<br>2019<br>2019<br>2019<br>2019<br>2019<br>2019<br>2019<br>2019<br>2019<br>2019<br>2019<br>2019<br>2019<br>2019<br>2019<br>2019<br>2019<br>2019<br>2019<br>2019<br>2019<br>2019<br>2019<br>2019<br>2019<br>2019<br>2019<br>2019<br>2019<br>2019<br>2019<br>2019<br>2019<br>2019<br>2019<br>2019<br>2019<br>2019<br>2019<br>2019<br>2019<br>2019<br>2019<br>2019<br>2019<br>2019<br>2019<br>2019<br>2019<br>2019<br>2019<br>2019<br>2019<br>2019<br>2019<br>2019<br>2019<br>2019<br>2019<br>2019<br>2019<br>2019<br>2019<br>2019<br>2019<br>2019<br>2019<br>2019<br>2019<br>2019<br>2019<br>2019<br>2019<br>2019<br>2019<br>2019<br>2019<br>2019<br>2019<br>2019<br>2019<br>2019<br>2019<br>2019<br>2019<br>2019<br>2019<br>2019<br>2019<br>2019<br>2019<br>2019<br>2019<br>2019<br>2019<br>2019<br>2019<br>2019<br>2019<br>2019<br>2019<br>2019<br>2019<br>2019<br>2019<br>2019<br>2019<br>2019<br>2019<br>2019<br>2019<br>2019<br>2019<br>2019<br>2019<br>2019<br>2019<br>2019<br>2019<br>2019<br>2019<br>2019<br>2019<br>2019<br>2019<br>2019<br>2019<br>2019<br>2019<br>2019<br>2019<br>2019<br>2019<br>2019<br>2019<br>2019<br>2019<br>2019<br>2019<br>2019<br>2019<br>2019<br>2019<br>2019<br>2019<br>2019<br>2019<br>2019<br>2019<br>2019<br>2019<br>2019<br>2019<br>2019<br>2019<br>2019<br>2019<br>2019<br>2019<br>2019<br>2019<br>2019<br>2019<br>2019<br>2019 | Joe Kmak, Francisco Melendez James Steel Eric Gunderson Mark Leonard John Patterson Greg Brummett J.R. Phillips Joe Rosselli Marvin Benard Dante Powell Russ Ortiz Damon Minor Ben Weber Pedro Feliz Felix Hernandez Jason Ellison Brian Dallimore Scott Munter Derin McMains Tim Lincecum Brian Bocock Joe Martinez Darren Ford Brandon Belt Dan Otero Brock Bond Mark Minicozzi Matt Duffy Trevor Brown |
| 2016   | Irevor Brown  |
| 2017   | Jae-gyun Hwang<br>Chris Shaw<br>Joey Bart   |
| 2018   | Chris Shaw  |
| 2019   | Joey Bart   |
| 2020   | None<br>Heliot Ramos  |
| 2021   | Heliot Ramos  |

\*Barney Nugent was a trainer for the Giants from 1993-2003. This award is named after him starting in 2015 and was formerly known as the Harry K. Jordan Award from 1988-2014.

### Comeback Player Of The Year

| 1967 | Mike McCormick |
|------|----------------|
| 1977 | Willie McCovey |
| 1982 | Joe Morgań     |
| 2012 | Buster Posey   |
| 2021 | Buster Posey   |

### Manager of the Vear

| Manag | ger of the rear   |
|-------|---|
| 1951  | Leo Durocher  |
| 1954  | The Sporting News   |
| 1971  | The Sporting News   |
| 1978  | The Sporting News & UPI<br>Joe Altobelli<br>UPI                     |
| 1982  | Frank Robinson  |
|       | Roger Craig   |
|       | Dusty Baker<br>AP, BBWAA  |
| 1997  | Dusty Baker   |
| 2000  | The Sporting News, BBWAADusty Baker                                 |
| 2021  | The Sporting News, BBWAA<br>Gabe Kapler<br>The Sporting News, BBWAA |

# Major League Executive Of The Year

| 1954            | Horace Stoneham                          |
|-----------------|--|
| 1978 H.B        | The Sporting News<br>. "Spec" Richardson |
| 1987            | The Sporting News                        |
|                 | The Sporting News                        |
| The Sporting Ne | ws, Baseball America<br>Brian Sabean     |
| 2021            | Baseball America<br>Farhan Zaidi         |
| The S           | Sporting News, MLB                       |

### Bill Rigney "Goodguy" Award

| 1997  | Rod Beck         |
|-------|------------------|
|       | Stan Javier      |
| 1999  | Ellis Burks      |
| 2000  | Rich Aurilia     |
|       | Benito Santiago  |
| 2002  | Reggie Sanders   |
|       | Rich Aurilia     |
|       | Matt Herges      |
|       | Marquis Grissom  |
|       | Omar Vizquel     |
|       | Matt Cain        |
|       | Aaron Rowand     |
|       | Randy Winn       |
|       | Aubréy Huff      |
|       | Codý Ross        |
| 2012  | Tim Lincecum     |
|       | Brandon Crawford |
|       | Tim Hudson       |
| 2015  | Gregor Blanco    |
| 2016  | Jake Peavy       |
|       | Jeff Samardzijá  |
|       | Brandon Belt     |
| 2019  | Bruce Bochy      |
|       | Mike Yastrzemski |
| ZUZ I | Kevin Gausman    |

\*Presented by the Bay Area Chapter of the BBWAA, for cooperation with the print media.

### "Go To Guy"Award

| 2016         | Hunter Strickland                       |
|--------------|---|
| 2017         | Ty Blach                                |
| 2018         | Gorkys Hernández<br>eede & Stephen Vogt |
| 2019 Tyler B | eede & Stephen Vogt                     |

\*Presented by the Giants Community Relations Department to recognize a player for going above and beyond in the community every season.

# A San Francisco Giant Last Achieved...

| n | 17 | -  |   |   | N. | • |
|---|----|----|---|---|----|---|
| М |    | ГС | п | ı | N  | U |

| A PERFECT GAME:  | June 13, 2012; Matt Cain vs. Houston; 10-0                   |
|--|--|
| A NO-HITTER:   |  |
| A NO-HITTER AT HOME:                                   | June 25, 2014; Tim Lincecum vs. San Diego; 4-0               |
| A NO-HITTER ON THE ROAD:                               | June 9, 2015; Chris Heston at New York-NL; 5-0               |
| A ONE-HITTER:  | July 10, 2016; Madison Bumgarner at Arizona; 4-0             |
| 15 OR MORE STRIKEOUTS IN A GAME:                       | July 27, 2009; Tim Lincecum (15) vs. Pittsburgh              |
| 4 STRIKEOUTS, ONE INNING:                              | July 22, 1999; Jerry Spradlin vs. San Diego (7th)            |
| 10-PLUS INNINGS PITCHED:                               | August 16, 1987; Mike LaCoss vs. Los Angeles; 1-0            |
| CONSECUTIVE SHUTOUTS, INDIVIDUAL:                      |  |
| August 18-23, 2000 by Livan Hernandez; Aug             | ust 18 vs. Atlanta (W, 2-0) and Aug. 23 vs. Florida (W, 5-0) |
| CONSECUTIVE COMPLETE GAMES, INDIVIDUAL:                |  |
| May 18-23, 2016 by Johnny Cueto; May 1                 |  |
| LAST GIANTS POSITION PLAYER TO PITCH:                  | August 29, 2021; Austin Slater at Atlanta (8th)              |
| LAST GIANTS POSITION PLAYER TO PITCH ON ROAD:          | August 29, 2021; Austin Slater at Atlanta (8th)              |
| LAST GIANTS PITCHER TO PLAY ANOTHER DEFENSIVE POSITION |  |
| September 9, 2016; Cory Gearr                          |  |
| WIN IN MAJOR LEAGUE DEBUT, RELIEVER:                   |  |
| WIN IN MAJOR LEAGUE DEBUT, STARTER:                    |  |
| SHUTOUT IN FIRST MAJOR LEAGUE START:                   |  |
| COMPLETE GAME BY A ROOKIE:                             | June 2, 2017; Ty Blach at Philadelphia                       |

### BATTING

|   | BATTINO   |
|---|---|
|   | August 19, 2017; Denard Span vs. Philadelphia (1st)   |
| HOMER FROM BOTH SIDES OF THE PLATE:     | September 20, 2012; Pablo Sandoval vs. Colorado   |
| A HOME RUN IN FIRST MLB AT-BAT:         | September 6, 2011; Brett Pill at San Diego  |
| TWO HOME RUNS, SAME INNING:             | September 18, 2011; Pablo Sandoval at Colorado (4th)  |
| TWO HOME RUNS IN A GAME:                | September 25, 2021; Brandon Belt at Colorado  |
| THREE HOME RUNS IN A GAME:              | September 1, 2020; Alex Dickerson at Colorado   |
|   | April 30, 1961; Willie Mays at Milwaukee  |
| A GRAND SLAM:                           |   |
| A GRAND SLAM IN EXTRA INNINGS:          | July 12, 2019; Buster Posey at Milwaukee (10th)   |
| A PINCH-HIT GRAND SLAM:                 | July 6, 2019; Austin Slater vs. St. Louis (4th)   |
| PINCH HIT HOME RUN:                     | October 2, 2021; Austin Slater vs. San Diego (6th)  |
| LEADOFF HOME RUN TO BEGIN GAME:         | September 24, 2021; Tommy La Stella at Colorado   |
|   | NNING: September 24, 2021; Tommy La Stella at Colorado  |
|   | August 25, 2020; Donovan Solano vs. Los Angeles-NL (11th)   |
|   | September 3, 1973, Bobby Bonds vs. Los Angeles-NL (9th)   |
| WALK-OFF GRAND SLAM GIVEN UP BY PITCH   | IER: August 13, 2017, Albert Suarez at Washington (11th)  |
|   | October 3, 2021; Logan Webb vs. San Diego   |
| TWO HOME RUNS IN A GAME BY A PITCHER:   | April 2, 2017; Madison Bumgarner at Arizona (Zack Greinke)  |
|   | July 13, 2014; Madison Bumgarner vs. Arizona (6th)  |
|   | August 24, 2021; LaMonte Wade Jr. & Brandon Belt at New York-NL (4th)   |
|   | April 4, 2016; Denard Span/Joe Panik/Buster Posey at Milwaukee (8th)  |
|   | September 1, 2020; Alex Dickerson at Colorado (5)   |
|   | pril 7, 2018; Andrew McCutchen vs. Los Angeles-NL (6 hits in 14 innings)  |
|   | August 8, 2016; Brandon Crawford at Miami (7 hits in 14 innings)  |
| THREE DOUBLES, ONE GAME:                | September 1, 2020; Donovan Solano vs. San Diego   |
|   | September 15, 1960; Willie Mays at Philadelphia   |
|   |   |
|   | July 14, 2019, Donovan Solano at MIL (7th)  |
|   |   |
|   | June 24, 2008; Omar Vizquel to score Rich Aurilia at Cleveland  |
| A STRAIGHT STEAL OF HUME:               | June 13, 2008; Omar Vizquel vs. Oakland<br><b>EAL:</b> September 8, 2017; Buster Posey at Chicago-AL (6th)  |
| A STEAL OF HOME AS PART OF A DOUBLE ST  | Control of 12, 2017; Buster Posey at Chicago-AL (oth)   |
| DATTING FOR THE CYCLE.                  | September 13, 2015; Angel Pagan (3) vs. San Diego<br>September 15, 2011; Pablo Sandoval at Colorado   |
|   | ose Castillo to Ray Durham to John Bowker vs. San Diego (Kevin Kouzmanoff)  |
| HIT INTO A TRIPLE PLAY: May 30, 2000, 3 | 6; Brandon Crawford vs. Washington; Ryan Zimmerman to Anthony Rendon  |
|   |   |
|   | RTING PITCHER:May 15, 2019; Shaun Anderson vs. Toronto (2nd)  |
|   | <b>EF PITCHER:</b> August 11, 2019; Will Smith vs. Philadelphia (8th)   |
|   | /ER:August 3, 2015; Kelby Tomlinson at Atlanta (12th)   |
|   | agost of zorof total formation at the first total formation at the fi |

#### San Francisco Giants Home Run Records (1958-2021) Most Home Runs at Home, Season Most Home Runs on Road, Season Most HR by a LHH Pre-All-Star Break 1. Barry Bonds, 2001.....37 1. Barry Bonds, 2001.....36 1. Barry Bonds, 2001.....39 2. Barry Bonds, 2003......30 2. Willie Mays, 1962 ......28 2. Willie Mays, 1965 ......28 Barry Bonds, 2004......26 3. Barry Bonds, 2002.....27 Wilile McCovey, 1969.....30 Willie McCovey, 1963......26 4. Jeff Kent, 2002 ......26 4. Barry Bonds, 2000......28 5. Barry Bonds, 2000......25 Barry Bonds, 1993......25 5. Barry Bonds, 2002.....27 Kevin Mitchell, 1989 ......25 Willie Mays, 1964 ......25 Most HR by a LHH Post-All-Star Break Most HR in a Month, Season HR by a Catcher, Season 1. Tom Haller, 1966...... 27 1. Barry Bonds, 2001.....34 1. Barry Bonds (May, 2001)......17 2. Barry Bonds, 1999......25 Buster Posey, 2012......24 Willie Mays (August, 1965) ..... 17 3. Barry Bonds, 2004.....22 3. Barry Bonds (Sept/Oct, 2001)..16 Buster Posey, 2014.....22 Barry Bonds, 1993......22 Dick Dietz.1970 ......22 Jeff Kent (August, 2002) ......14 Willie McCovey, 1963......22 Barry Bonds (August, 1999) ..... 14 5. Ed Bailey, 1963 ......21 HR by a Second Baseman, Season HR by a Shortstop, Season HR by a First Baseman, Season Orlando Cepeda, 1961......46 1. Jeff Kent, 2002 ......37 Rich Aurilia, 2001 ......37 2. Willie McCovey, 1969......45 2. Jeff Kent, 2000 ......33 2. Brandon Crawford, 2021 ...... 24 3. Willie McCovey, 1963......44 3. Jeff Kent, 1998 ......31 Juan Uribe, 2010 ......24 Willie McCvoey, 1970.....39 4. Jeff Kent, 1997 ......29 Rich Auriila, 1999 ......22 Willie McCovey, 1965.....39 5. Ray Durham, 2006 ......26 5. Brandon Crawford, 2015 ...... 21 HR by a Third Baseman, Season HR by an Outfielder, Season HR by a Pitcher, Season 1. Barry Bonds, 2001.....73 1. Madison Bumgarner, 2015......5 1. Matt Williams, 1994......43 Matt Williams, 1993.....38 Willie Mays, 1965 ......52 Madison Bumgarner, 2014......4 3. Matt Williams, 1991.....34 3. Barry Bonds, 2000......49 3. Madison Bumgarner, 2017......3 Willie Mays, 1962 ......49 4. Matt Williams, 1990......33 Madison Bumgarner, 2016......3 Jim Ray Hart, 1966 ......33 Kevin Mitchell, 1989 ......47 Don Robinson, 1989 ......3 Willie Mays, 1964 ......47 Jim Gott, 1985 ......3 Jack Sanford, 1965.....3 HR by a Catcher, Career HR by a First Baseman, Career HR by a Second Baseman, Career Buster Posey .......158 Willie McCovey......390 1. Jeff Kent......171 Orlando Cepeda ......178 Robby Thompson ......119 Tom Haller......105 3. Bob Brenly......78 3. Will Clark......174 3. Ray Durham......74 4. Brandon Belt ......167 4. Dick Dietz ......58 Joe Panik......36 5. Tito Fuentes ......25 5. Bengie Molina ......56 HR by a Shortstop, Career HR by a Third Baseman, Career HR by an Outfielder, Career 1. Brandon Crawford ......130 1. Matt Williams ......228 1. Barry Bonds ......574 2. Pablo Sandoval.....113 2. Willie Mays......445 Rich Aurilia ......124 3. Bobby Bonds ......185 3. Chris Speier......57 Jim Rav Hart......105 4. Juan Uribe ......25 4. Darrell Evans......79 4. Jack Clark......159 5. Eddie Bressoud ......21 5. Pedro Feliz ......71 5. Kevin Mitchell......109 Johnnie LeMaster.....21 HR by a Pitcher, Career Leadoff HR, Season Leadoff HR, Career 1. Madison Bumgarner.....19 1. Bobby Bonds, 1973......11 1. Bobby Bonds .......28 2. Ray Durham, 2004.....9 2. Ray Durham.....13 Chili Davis, 1982.....5 Don Robinson......7 3. Randy Winn ......11 4. Marvin Benard......10 Bobby Bolin .....5 Bobby Bonds, 1970.....5 Jason Schmidt.....5 5. Chili Davis ......6 Bobby Bonds, 1969.....5 Pinch-Hit HR, Career Grand Slams, Season Grand Slams, Career 1. Jeff Kent, 1997 ......3 1. Willie McCovey ......23 1. Willie McCovey......16 2. Jim Ray Hart ......6 Wilile McCovey, 1967.....3 2. Barry Bonds ......9 Brandon Belt ...... 6 3. 27 tied ......2 3. Willie Mays ......7 Shawon Dunston ....... Jeff Kent......7 Darrell Evans.....5 5. Jack Clark......5

Candy Maldonado ......5

 Willie Mays
 5

 Ernest Riles
 5

 Armando Ríos
 5

 As Romand
 5

 Austin Slater
 5

 Joel Youngblood
 5

Matt Williams .....5

Buster Posey ......5

### Consecutive Team Games With a HR to Start a Season (since 1958)

**Games Dates** 

April 4-14, 2016 April 3-8, 2000 April 2-7, 2017 April 6-11, 2012 10 games 6 games 5 games April 6-11, 1971

Consecutive Team Games Without a HR to Start a Season (since 1958)

**Games Dates** 

March 31-April 2, 2008 April 3-6, 2006 3 games

April 3-6, 1984 April 9-11, 1981

2 games Six times

### Most HR by Giants at home (since 1958)

# Most HR by Giants on road (since 1958)

|           |      | ;         |      |
|-----------|------|-----------|------|
| Home Runs | Year | Home Runs | Year |
| 118       | 1987 | 138       | 2001 |
| 110       | 2000 | 137       | 2021 |
| 109       | 1962 | 126       | 2002 |
| 104       | 2021 | 116       | 2000 |
| 101       | 1963 | 104       | 2019 |
|           |      |           |      |

### Most HR by Giants in a month (since 1958)

| Home Runs | Month, Season |
|-----------|---------------|
| 46        | May 2021      |
| 45        | May 2001      |
|           | August 1999   |
| 44        | Sept/Oct 1987 |
|           | Sept/Oct 2000 |
|           | lune 2000     |

### Most Home Runs by Giants in a Single Inning (since 1984)

| Home Runs     | Date               | Opponent        | Inning |
|---------------|--------------------|-----------------|--------|
| 4             | September 18, 2011 | at Colorado     | 4th    |
| 3 (23x), last | July 31, 2019      | at Philadelphia | 6th    |

#### Last Giants to record multi-homer games in back-to-back games (since 1958)

This has been done 12 times since 1958. Below are the most recent five occurrences.

Player

Barry Bonds Barry Bonds 2002: April 2 (two homers) and April 3 (two homers) at Los Angeles-NL 2001: May 19 (three homers) and May 20 (two homers) at Atlanta

Barry Bonds 2000: September 4 (two homers) and September 5 (two homers) vs. Philadelphia 2000: August 19 (two homers) and August 20 (two homers) vs. Atlanta 1999: August 30 (two homers) and August 31 (two homers) vs. Philadelphia Ellis Burks Barry Bonds

### Most Leadoff Homers by Giants in a season

Leadoff HR Leadoff HR Season Season 2004, 1973 2018, 2021 2009, 2005, 1982 11

### Opening Day Leadoff HR by Giants since 1958

Player Date Opponent Opposing Pitcher March 31, 2003 Ray Durham at San Diego off Brian Lawrence Gary Thomasson April 7, 1977 at Los Angeles-NL off Don Sutton

### Last Time a Leadoff HR Accounted for Giants Only Run of Game (since 1974)

It's happened 12 times since 1974 that a leadoff HR has accounted for the Giants only run in a game...the last time they won such a game was August 7, 1991 when Darren Lewis homered off Charlie Leibrandt to start the game in a 1-0 win

Date & Opponent May 18, 2018 vs. Colorado September 4, 2011 vs. Arizona July 9, 2010 at Washington September 3, 2009 at Philadelphia May 22, 2009 at Seattle

### Result

Gorkys Hernandez homered off Kyle Freeland in a 6-1 loss Cody Ross homered off Daniel Hudson in a 4-1 loss Andres Torres homered off Stephen Strasburg in an 8-1 loss Eugenio Velez homered off Pedro Martinez in a 2-1 loss Aaron Roward homered off Jason Vargas in a 2-1 loss

### Most Leadoff Homers by a Giant in Consecutive Games since 1958

# of Games

Player Dan Gladden Bobby Bonds **Dates** 

October 1, 1985 vs. Cincinnati and October 2, 1985 vs. Houston June 5-6, 1973 at Pittsburgh

SFGIANTS.COM

### Grand Slams for First Career HR

| Player               | Date               |
|----------------------|--------------------|
| Art Devlin, NY       | April 22, 1904     |
| Chief Meyers, NY     | September 11, 1909 |
| Mule Watson, NY      | June 8, 1924       |
| Doc Farrell, NY      | May 25, 1926       |
| Homer Peel, NY       | June 8, 1933       |
| Willard Marshall, NY | April 15, 1942     |
| Pete Milne, NY       | April 27, 1949     |
| Monte Kennedy, NY    | July 3, 1949       |
| Monte Irvin, NY      | May 18, 1950       |
| Bobby Bonds, SF      | June 25, 1968      |
| Dave Kingman, SF     | July 31, 1971      |
| Brian Dallimore, SF  | April 30, 2004     |
| Eli Whiteside, SF    | August 5, 2009     |
| Brandon Crawford, SF | May 27, 2011       |

chart courtesy of David Vincent, SABR

### First Career Hit is a HR in first ML Game

| Player           | Date              | Team | Орр. |
|------------------|-------------------|------|------|
| Tom Hafey        | July 21, 1939     | NYG  | PIT  |
| Buddy Kerr       | September 8, 1943 | NYG  | PHI  |
| Whitey Lockman   | July 5, 1945      | NYG  | STL  |
| Tookie Gilbert   | May 5, 1950       | NYG  | PIT  |
| Bill White       | May 7, 1956       | NYG  | STL  |
| Orlando Cepeda   | April 15, 1958    | SF   | LAD  |
| Bobby Bonds      | June 25, 1968     | SF   | LA   |
| John Montefusco  | September 3, 1974 | SF   | LAD  |
| Johnnie LeMaster | September 2, 1975 | SF   | LAD  |
| Will Clark       | April 8, 1986     | SF   | HOU  |
| Randy Kutcher    | June 19, 1986     | SF   | SD   |
| Eliezér Alfonzo  | June 3, 2006 (1)  | SF   | NYM  |
| John Bowker      | April 12, 2008    | SF   | STL  |
| Brandon Crawford | May 27, 2011      | SF   | MIL  |
| Brett Pill       | September 6, 2011 | SF   | SD   |
| Adam Duvall      | June 26, 2014     | SF   | CIN  |
| Jae-gyun Hwang   | June 28, 2017     | SF   | COL  |
| Aramis Garcia    | August 31, 2018   | SF   | NYM  |

### **Home Run Records by Position**

### San Francisco Era (1958-pres.)

Catcher Tom Haller, 27 (1966) First Baseman Orlando Cepeda, 46 (1961) Second Baseman Jeff Kent, 37 (2002) Shortstop Rich Aurilia, 36 (2001) Third Baseman Matt Williams, 43 (1994) Left Fielder Barry Bonds, 72 (2001) Center Fielder Willie Mays, 52 (1956) Right Fielder Bobby Bonds, 39 (1973)

### Franchise

Walker Cooper, 35 (1947) Johnny Mize, 51 (1947) Jeff Kent, 37 (2002) Rich Aurilla, 36 (2001) Matt Williams, 43 (1994) Barry Bonds, 72 (2001) Willie Mays, 52 (1956) Mel Ott, 42 (1929)

### Home Runs from Both Sides of the Plate in a Game (Since 1958)

| Player         | Date               | Opponent   | Player         | Date               | Opponent      |
|----------------|--------------------|------------|----------------|--------------------|---------------|
| Chili Davis    | June 5, 1983       | Montreal   | Ray Durham     | July 25, 2006      | at Washington |
| Chili Davis    | June 27, 1987      | Houston    | Randy Winn     | May 29, 2008       | at Arizona    |
| Chili Davis    | September 15, 1987 | San Diego  | Randy Winn     | August 30, 2008    | at Cincinnati |
| Kevin Bass     | August 2, 1992     | Atlanta    | Pablo Sandoval | September 20, 2012 | Colorado      |
| Todd Benzinger | August 30, 1993    | at Florida |                |                    |               |

HOME RUN HISTORY

#### Three and Four Homer Games

#### Four Home Runs in a Game (1)

April 30, 1961 at Milwaukee-NL .......Willie Mays

### Three Home Runs in a Game (31)

May 9, 1888 at Indianapolis Roger Conner September 17, 1923 at Chicago-NL George Kelly\* June 14, 1924 vs. Cincinnati George Kelly August 21, 1930 vs. Boston-NL (G2) Mel Ott\* August 13, 1932 vs. Brooklyn (G1) Bill Terry April 24, 1947 vs. Boston-NL Johnny Mize July 18, 1947 vs. Cincinnati Willard Marshall\* June 24, 1950 vs. Cincinnati Wes Westrum September 1, 1951 vs. Brooklyn Don Mueller August 26, 1953 vs. St. Louis Dusty Rhodes\* June 3, 1954 at St. Louis Hank Thompson Dusty Rhodes July 28, 1954 vs. St. Louis June 29, 1961 at Phila. (G1) Willie Mays June 2, 1963 at St. Louis Willie Mays September 22, 1963 vs. New York-NL Willie McCovey\* April 22, 1964 at Milwaukee-NL Willie McCovey\*

September 17, 1966 at New York-NL September 25, 1976 vs. Houston June 15, 1983 vs. Houston May 25, 1990 at Pittsburgh August 2, 1994 vs. Cincinnati May 19, 2001 at Atlanta September 9, 2001 at Colorado August 27, 2002 at Colorado August 13, 2004 at Philadelphia June 2, 2011 at St. Louis October 24, 2012 vs. Detroit September 4, 2013 at San Diego September 26, 2015 at Oakland August 16, 2019 at Arizona September 1, 2020 at Colorado

Willie McCovey Gary Matthews Darrell Evans Kevin Mitchell\* Barry Bonds Barry Bonds Barry Bonds J.T. Snow Aubrey Huff Pablo Sandoval\* Jarrett Parker Mike Yastrzemski Alex Dickerson

<sup>\* -</sup> consecutive at-bats | ^ - Game 1 of the World Series

### Go-Ahead Grand Slams in Extra-Innings, All-Time

| Player          | Date            | Team | Opp. | Inn. | Score B/A |
|-----------------|-----------------|------|------|------|-----------|
| Walker Cooper   | April 25, 1948  | NYG  | BOS  | 10   | 2-2, 6-2  |
| Monte Irvin     | July 8, 1953    | NYG  | PIT  | 11   | 5-5, 9-5  |
| Willie Mays     | June 13, 1967   | SFG  | HOU  | 10   | 2-2, 6-2  |
| Jack Hiatt      | April 25, 1969  | SFG  | HOU  | 13   | 8-8, 12-8 |
| Jeffrey Leonard | July 24, 1983   | SFG  | PIT  | 11   | 4-4, 8-4  |
| Greg Litton     | October 4, 1992 | SFG  | CIN  | 13   | 2-2, 6-2  |
| Hector Sanchez  | April 23, 2014  | SFG  | COL  | 11   | 8-8, 12-8 |
| Buster Posey    | July 12, 2019   | SFG  | MIL  | 10   | 6-6, 10-6 |

### **Grand Slam in Giants Debut, All-Time**

| Player           | Date                      |
|------------------|---------------------------|
| Bobby Bonds      |                           |
| Brandon Crawford | May 27, 2011 at Milwaukee |
| Alex Dickerson   | June 21, 2019 at Arizona  |

# Walk-off Grand Slams, Since 1958

| Player      | Date   |
|-------------|--|
| Bobby Bonds | March 3, 1973 vs. Los Angeles-NL off Jim Brewer (trailing 8-7, won 11-8 in Bottom 9) |
| Jack Ĥiatt  | April 25, 1969 vs. Houston off Dan Schneider (tied 8-8, won 12-8 in Bottom 13)       |
| Leon Wagner | May 26, 1959 vs. Los Angeles-NL off Art Fowler (down 8-7, won 11-8 in Bottom 9)      |

# Giants Cycles (24 total, 10 in SF era)

| Date      | Player (Position)     | Opponent                 |
|-----------|-----------------------|--------------------------|
| 8/10/1887 | Dave Orr, 1B          | at Baltimore Orioles     |
| 8/15/1888 | Mike Tiernan*, RF     | at Philadelphia Phillies |
| 8/28/1890 | Mike Tiernan*, CF     | at Cincinnati Reds       |
| 10/4/1904 | Sam Mertes, CF        | St. Louis Cardinals      |
| 6/10/1912 | Chief Meyers, C       | Chicago Cubs             |
| 9/17/1920 | George Burns, LF      | Pittsburgh Pirates       |
| 6/1/1921  | Dave Bancroft#, SS    | Philadelphia Phillies    |
| 4/29/1922 | Ross Youngs*, RF      | at Boston Braves         |
| 5/29/1928 | Bill Terry*, 1B       | at Brooklyn Dodgers      |
| 5/16/1929 | Mel Ott*, RF          | at Boston Braves         |
| 5/8/1930  | Freddie Lindstrom, 3B | at Pittsburgh Pirates    |
| 5/24/1936 | Sam Leslie*, 1B       | Philadelphia Phillies    |
| 6/15/1940 | Harry Danning, C      | Pittsburgh Pirates       |
| 7/11/1954 | Don Mueller*, RF      | Pittsburgh Pirates       |
| 7/8/1970  | Jim Ray Hart, 3B      | at Atlanta Braves        |
| 4/16/1972 | Dave Kingman & , 3B   | at Houston Astros        |
| 6/27/1985 | Jeffrey Leonard, LF   | at Cincinnati Reds       |
| 5/4/1987  | Candy Maldonado, RF   | at St. Louis Cardinals   |
| 7/9/1988  | Chris Speier, 2B      | St. Louis Cardinals      |
| 4/22/1991 | Robby Thompson, 2B    | San Diego Padres         |
| 5/3/1999  | Jeff Kent, 1B         | at Pittsburgh Pirates    |
| 8/15/2005 | Randy Winn#, CF       | at Cincinnati Reds       |
| 5/13/2007 | Fred Lewis*&, CF      | at Colorado Rockies      |
| 9/15/2011 | Pablo Sandoval#, 3B   | at Colorado Rockies      |

**Notable Hitting Records in Giants' History** 

### **RBI Records by Position**

| Catcher        |
|----------------|
| First Baseman  |
| Second Baseman |
| Shortstop      |
| Third Baseman  |
| Left Fielder   |
| Center Fielder |
| Right Fielder  |

### San Francisco Era (1958-pres.)

Dick Dietz, 104 (1970)
Orlando Cepeda, 142 (1961)
Jeff Kent, 128 (1998)
Rich Aurilia, 96 (2001)
Matt Williams, 122 (1990)
Barry Bonds, 136 (2001)
Willie Mays, 141 (1962)
Jack Clark, 103 (1982)

#### Franchis

Walker Cooper, 122 (1947) Orlando Cepeda, 142 (1961) Jeff Kent, 128 (1998) Travis Jackson, 101 (1934) Matt Williams, 122 (1990) Barry Bonds, 136 (2001) Willie Mays, 141 (1962) Mel Ott, 151 (1929)

### Most RBI in Giants debut since 1920

| Player           | RBI | Date          | Opp.   | Player         | RBI | Date          | Opp.    |
|------------------|-----|---------------|--------|----------------|-----|---------------|---------|
| Alex Dickerson   | 6   | June 21, 2019 | at ARI | Kevin Mitchell | 4   | July 5, 1987  | at CHC  |
| Denard Span      | 5   | April 4, 2016 | at MIL | Bobby Bonds    | 4   | June 25, 1968 | vs. LAD |
| Brandon Crawford | 4   | May 27, 2011  | at MIL | Whitey Lockman | 4   | July 5, 1945  | vs. SLN |

<sup>\*</sup>left-handed batter | #switch-hitter | &rookie

# **Notable Streaks in Giants' History**

### 20+ Game Hitting Streaks, All-Time

| Player          | Team | Games | Year(s)   | Player             | Team | Games | Year(s)   |
|-----------------|------|-------|-----------|--------------------|------|-------|-----------|
| George Davis    | NYG  | 33    | 1893-1893 | Monte Ward         | NYG  | 21    | 1893-1893 |
| Charles Hickman | NYG  | 27    | 1900-1900 | Mike Tiernan       | NYG  | 21    | 1896-1896 |
| Jack Clark      | SF   | 26    | 1978-1978 | George Van Haltren | NYG  | 21    | 1896-1897 |
| George Davis    | NYG  | 25    | 1896-1896 | Mel Ott            | NYG  | 21    | 1937-1937 |
| Mike Donlin     | NYG  | 24    | 1908-1908 | Willie Mays        | NYG  | 21    | 1954-1954 |
| Fred Lindstrom  | NYG  | 24    | 1930-1930 | Don Mueller        | NYG  | 21    | 1954-1954 |
| Bill Terry      | NYG  | 24    | 1931-1932 | Willie Mays        | NYG  | 21    | 1957-1957 |
| Don Mueller     | NYG  | 24    | 1955-1955 | Robby Thompson     | SF   | 21    | 1993-1993 |
| Willie McCovey  | SF   | 24    | 1963-1963 | Buster Posey       | SF   | 21    | 2010-2010 |
| Monte Ward      | NYG  | 23    | 1887-1887 | Mike Tiernan       | NYG  | 20    | 1891-1891 |
| Ross Youngs     | NYG  | 23    | 1918-1918 | George Davis       | NYG  | 20    | 1894-1894 |
| Willie Mays     | SF   | 23    | 1959-1960 | Joe Moore          | NYG  | 20    | 1937-1937 |
| Roger Connor    | NYG  | 22    | 1885-1885 | Willie Mays        | SF   | 20    | 1964-1964 |
| Alvin Dark      | NYG  | 22    | 1952-1952 | Garry Maddox       | SF   | 20    | 1973-1974 |
| Willie McCovey  | SF   | 22    | 1959-1959 | Randy Winn         | SF   | 20    | 2007-2007 |
| Pablo Sandoval  | SF   | 22    | 2011-2011 | Pablo Sandoval     | SF   | 20    | 2012-2012 |
| Mike Tiernan    | NYG  | 21    | 1889-1889 | Angel Pagan        | SF   | 20    | 2012-2012 |
| Mike Tiernan    | NYG  | 21    | 1889-1889 | Marco Scutaro      | SF   | 20    | 2012-2012 |
| Jesse Burkett   | NYG  | 21    | 1890-1890 |                    |      |       |           |

### 20+ Game Hitting Streaks, SF Era (1958-pres.)

| Player         | Games | Dates                          | Player         | Game | s Dates                           |
|----------------|-------|--------------------------------|----------------|------|-----------------------------------|
| Jack Clark     | 26    | June 30-July 25, 1978          | Marco Scutaro  | 20   | September 10-October 3 2012       |
| Willie McCovey | 24    | June 25-July 19, 1963          | Angel Pagan    | 20   | April 14-May 6, 2012              |
| Willie Mays    | 23 S  | September 19, 1959-May 2, 1960 | Pablo Sandoval | 20   | April 6-April 27, 2012            |
| Pablo Sandoval | 22    | June 19-July 14, 2011          | Randy Winn     | 20   | April 29-May 21, 2007             |
| Willie McCovey | 22 Aı | ugust 17-September 10, 1959    | Garry Maddox   | 20   | September 20, 1973-April 14, 1974 |
| Buster Posey   | 21    | July 4-July 28, 2010           | Willie Mays    | 20   | April 17-May 13, 1964             |
| Robby Thompson | 21    | May 8-June 1, 1993             |                |      |                                   |

### **On-Base Streaks, All-Time**

| Player         | Games | Dates                          | Player         | Games | Dates                          |
|----------------|-------|--------------------------------|----------------|-------|--------------------------------|
| Barry Bonds    | 57    | June 27-September 20, 2003     | Barry Bonds    | 38    | May 4-June 17, 1998            |
| Barry Bonds    | 56    | August 16, 2001-April 20, 2002 | Joe Morgan     | 38    | July 9-August 24, 1982         |
| Mel Ott        | 42    | June 6-July 25, 1939           | Mel Ott        | 38    | July 16-August 25, 1938        |
| Rogers Hornsby | 42    | May 29-July 9, 1927            | Willie McCovey | 37    | May 6-June 23, 1969            |
| Barry Bonds    | 41    | April 9-May 26, 1996           | Bobby Thomson  | 37 Se | eptember 15, 1951-May 14, 1952 |
| Bobby Bonds    | 41    | June 24-Aug. 9, 1970           | Jack Clark     | 36    | April 14-June 3, 1984          |
| Frankie Frisch | 41    | April 27-July 16, 1925         | Sid Gordon     | 36    | April 25-June 1, 1949          |
| Mel Ott        | 40    | August 24, 1929-April 27, 1930 | Mel Ott        | 36 Se | ptember 22, 1940-May 19, 1941  |
| Barry Bonds    | 39    | April 29-June 18, 2003         | Bill Terry     | 36 Se | ptember 21, 1929-May 18, 1930  |
| Dan Gladden    | 39    | August 21, 1984-April 9, 1985  | George Burns   | 36    | April 27-June 11, 1914         |

### **Longest Winning Streaks by a Pitcher**

| Player            | Games | Year | Player            | Games | Year |
|-------------------|-------|------|-------------------|-------|------|
| Tim Keefe         | 19    | 1888 | Christy Mathewson | 11    | 1905 |
| Rube Marquard     | 19    | 1912 | Hal Schumacher    | 11    | 1935 |
| Mickey Welch      | 17    | 1885 | Sal Maglie        | 11    | 1950 |
| Carl Hubbell      | 16    | 1936 | Johnny Antonelli  | 11    | 1954 |
| Jack Sanford      | 16    | 1962 | Slim Sallee       | 10    | 1917 |
| Joe McGinnity     | 14    | 1904 | Jesse Barnes      | 10    | 1917 |
| Christy Mathewson | 13    | 1909 | Clarence Mitchell | 10    | 1930 |
| Burleigh Grimes   | 13    | 1927 | Juan Marichal     | 10    | 1966 |
| Hooks Wiltse      | 12    | 1904 | Juan Marichal     | 10    | 1968 |
| Jason Schmidt     | 12    | 2004 | Vida Blue         | 10    | 1978 |
|                   |       |      | Logan Webb        | 10    | 2021 |

450 — SFGIANTS.COM

# Longest Winning Streaks, Team (Since 1908)

Notable Win/Loss Streaks in Giants' History

| _    |       | •                                |      |       |                                |
|------|-------|----------------------------------|------|-------|--------------------------------|
| Team | Games | Dates                            | Team | Games | Dates                          |
| NYG  | 26    | September 7-September 30, 1916   | NYG  | 15    | August 11-August 28, 1936      |
| NYG  | 17    | May 9-May 29, 1916               | SFG  | 14    | September 4-September 16, 1965 |
| NYG  | 16    | August 12-August 27, 1951        | NYG  | 14    | June 26-July 9, 1913           |
| NYG  | 16    | June 19-July 3, 1912             | SFG  | 12    | April 30-May 13, 1966          |
| SFG  | 15    | September 20, 2002-April 7, 2003 |      |       | •                              |

### Longest Home Winning Streaks, Team (Since 1908)

| Team | Games | Dates                             | Team | Games | Dates                          |
|------|-------|-----------------------------------|------|-------|--------------------------------|
| NYG  | 26    | September 7-September 30, 1916    | SFG  | 11    | September 8-September 30, 1990 |
| NYG  | 14    | September 11, 1917-June 1, 1918   | SFG  | 11    | May 11-May 26, 1978            |
| SFG  | 13    | July 6-August 11 1991             | NYG  | 11    | August 1-August 19, 1936       |
| SFG  | 13    | September 10, 1972-April 13, 1973 | NYG  | 11    | June 24-July 3, 1912           |
| NYG  | 13    | August 12-August 27, 1951         | NYG  | 11    | May 31-July 8, 1909            |
| SFG  | 11    | July 7-July 25, 2003              | NYG  | 11    | August 13 - September 18, 1908 |

### Longest Road Winning Streaks, Team (Since 1908)

| Team | Games | Dates                             | Team | Games | Dates                             |
|------|-------|-----------------------------------|------|-------|-----------------------------------|
| NYG  | 17    | May 9-May 29, 1916                | NYG  | 10    | September 10, 1928-April 19, 1929 |
| NYG  | 15    | May 20-July 6, 1912               | SFG  | 9     | April 23-May 13, 1966             |
| NYG  | 14    | August 9-Sept. 21, 1911           | NYG  | 9     | May 23-June 16, 1951              |
| NYG  | 12    | April 16-May 16, 1912             | NYG  | 9     | May 25-June 24, 1924              |
| SFG  | 11    | September 20, 2002-April 19, 2003 | NYG  | 9     | September 3-September 17, 1921    |
| NYG  | 11    | April 21-June 5, 1923             | NYG  | 9     | June 28-July 29, 1919             |
| NYG  | 10    | April 20-May 5, 1952              | NYG  | 9     | August 7-August 14, 1909          |

### Longest Losing Streaks, Team (Since 1908)

| Team | Games | Dates                          | Team | Games | Dates                            |
|------|-------|--------------------------------|------|-------|----------------------------------|
| NYG  | 13    | August 9-August 20, 1944       | SFG  | 9     | July 23-August 1, 2006           |
| SFG  | 11    | September 1-September 12, 2018 | SFG  | 9     | August 24-September 3, 1992      |
| NYG  | 11    | April 19-April 29, 1951        | SFG  | 9     | April 23-May 1, 1984             |
| NYG  | 11    | September 11-September 19 1940 | NYG  | 9     | September 15- September 23, 1944 |
| SFG  | 10    | June 21-June 30, 1996          | NYG  | 9     | July 15-July 23, 1939            |
| SEG  | 10    | lune 20-lune 30 1985           |      |       |                                  |

### Longest Home Losing Streaks, Team (Since 1908)

| Team | Games | Dates                           | Team | Games | Dates                 |
|------|-------|---------------------------------|------|-------|-----------------------|
| NYG  | 11    | September 11-September 19, 1940 | SFG  | 8     | May 10-May 30, 1987   |
| SFG  | 9     | May 30-June 15, 2015            | SFG  | 8     | June 20-July 6, 1977  |
| NYG  | 9     | July 15-July 23, 1939           | SFG  | 8     | June 3-June 11, 1972  |
| SFG  | 8     | September 7-September 15, 1993  | NYG  | 8     | April 16-May 11, 1915 |
| CEC  | Ω     | April 13-April 26, 1000         |      |       | , , ,                 |

### **Longest Road Losing Streaks, Team (Since 1908)**

| Team | Games | Dates                            | Team | Games | Dates                       |
|------|-------|----------------------------------|------|-------|-----------------------------|
| NYG  | 13    | August 9-August 20 1944          | NYG  | 10    | August 12-August 31, 1947   |
| SFG  | 12    | June 21-July 12, 1944            | SFG  | 9     | June 13-June 26, 1947       |
| NYG  | 12    | September 3, 1946-April 27, 1947 | SFG  | 9     | September 15-Sept. 30, 1984 |
| SFG  | 10    | April 15-May 4, 1985             | NYG  | 9     | June 3-June 18, 1945        |
| NYG  | 10    | August 7-August 23, 1953         |      |       |                             |

# Best/Worst Homestands and Road Trips, 1958-pres.

### Best Record on 7+ Game Road Trip, Team

| Record | Win Pct. | Dates                        | Record | Win Pct. | Dates                       |
|--------|----------|------------------------------|--------|----------|-----------------------------|
| 7-0    | 1.000    | May 12-19, 2016              | 6-1    | .857     | August 26-September 1, 2002 |
| 7-1    | .875     | September 24-October 2, 1966 | 6-1    | .857     | August 20-26, 1999          |
| 6-1    | .857     | July 12-17, 2019             | 6-1    | .857     | September 17-23, 1993       |
| 6-1    | .857     | June 17-23, 2016             | 6-1    | .857     | June 8-14, 1990             |
| 6-1    | .857     | July 19-25, 2010             | 6-1    | .857     | May 15-20, 1979             |

### Best Record on 10+ Game Road Trip, Team

| Record | Win Pct. | Dates                       | Record | Win Pct. | Dates                 |
|--------|----------|-----------------------------|--------|----------|-----------------------|
| 8-2    | .800     | July 14-24, 1994            | 7-3    | .700     | May 2-11, 2014        |
| 8-2    | .800     | April 19-29, 1973           | 7-3    | .700     | September 3-12, 2010  |
| 9-3    | .750     | August 24-September 2, 1984 | 7-3    | .700     | August 1-10, 1997     |
| 9-3    | .750     | April 25-May10, 1961        | 7-3    | .700     | September 12-22, 1988 |
| 8-3    | .727     | July 30-August 8, 1965      | 7-3    | .700     | September 13-22, 1965 |

### Worst Record on 7+ Game Road Trip, Team

| Record | Win Pct. | Dates                 | Record | Win Pct. | Dates                       |
|--------|----------|-----------------------|--------|----------|-----------------------------|
| 0-7    | .000     | June 20-27, 1985      | 1-8    | .111     | July 10-19, 1998            |
| 0-7    | .000     | April 23-29, 1984     | 1-8    | .111     | August 28-September 6, 1992 |
| 1-8    | .111     | June 24-July 3, 2013  | 1-8    | .111     | September 11-20, 1984       |
| 1-8    | .111     | September 15-24, 2006 | 1-7    | .125     | June 15-22, 2017            |
| 1-8    | .111     | May 12-21, 2000       | 1-7    | .125     | July 15-24, 2016            |

### Worst Record on 10+ Game Road Trip, Team

| Record | Win Pct. | Dates                       | Record | Win Pct. | Dates                   |
|--------|----------|-----------------------------|--------|----------|-------------------------|
| 2-10   | .167     | April 25-May 8, 1991        | 3-10   | .231     | June 14-27, 1974        |
| 2-9    | .182     | July 4-17, 1996             | 3-9    | .250     | July 30-August 11, 1999 |
| 2-9    | .182     | September 16-27, 1972       | 3-9    | .250     | May 4-16, 1976          |
| 2-8    | .200     | August 30-September 8, 1996 | 3-8    | .273     | September 12-23, 1962   |
| 2-8    | .200     | August 6-16, 1990           |        |          |                         |

### Best Record on 7+ Game Homestand, Team

|        |          | •                    |        |          |                      |
|--------|----------|----------------------|--------|----------|----------------------|
| Record | Win Pct. | Dates                | Record | Win Pct. | Dates                |
| 8-0    | 1.000    | July 23-30, 1991     | 9-1    | .900     | June 15-24, 2004     |
| 8-0    | 1.000    | August 5-11, 1982    | 8-1    | .889     | May 9-17, 1978       |
| 8-0    | 1.000    | April 27-May 3, 1962 | 8-1    | .889     | May 16-25, 1975      |
| 7-0    | 1.000    | June 18-23, 1971     | 8-1    | .889     | April 24-May 1, 1969 |
| 10-1   | .909     | July 17-27, 2003     | 8-1    | .889     | July 23-31, 1963     |

### Best Record on 10+ Game Homestand, Team

| Record | Win Pct. | Dates                 | Record | Win Pct. | Dates                       |
|--------|----------|-----------------------|--------|----------|-----------------------------|
| 10-1   | .909     | July 17-27, 2003      | 8-2    | .800     | September 1-10, 2000        |
| 9-1    | .900     | June 15-24, 2004      | 8-2    | .800     | August 27-September 6, 1981 |
| 10-2   | .833     | June 9-21, 1989       | 8-2    | .800     | April 12-21, 1971           |
| 9-2    | .818     | August 7-16, 1987     | 8-2    | .800     | August 21-30, 1970          |
| 8-2    | 800      | September 17-27, 2012 | 8-2    | 800      | September 12-21 1969        |

### Worst Record on 7+ Game Homestand, Team

| Record | Win Pct. | Dates                 | Record | Win Pct. | Dates                       |
|--------|----------|-----------------------|--------|----------|-----------------------------|
| 1-8    | .111     | September 6-15, 1993  | 2-8    | .200     | June 10-19, 1994            |
| 1-6    | .143     | May 20-26, 2019       | 2-8    | .200     | August 24-September 2, 1979 |
| 1-6    | .143     | September 11-17, 1978 | 3-11   | .214     | May 29-June 11, 1972        |
| 2-11   | .154     | April 21-May 3, 1972  | 2-6    | .250     | August 28-September 4, 1991 |
| 2-8    | .200     | June 23-July 3, 2014  | 2-6    | .250     | May 16-21, 1972             |

### Worst Record on 10+ Game Homestand, Team

| Record | Win Pct. | Dates                      | Record | Win Pct. | Dates                   |
|--------|----------|----------------------------|--------|----------|-------------------------|
| 2-11   | .154     | April 21-May 3, 1972       | 3-7    | .300     | July 19-28, 2013        |
| 2-8    | .200     | June 23-July 3, 2014       | 3-7    | .300     | July 23-August 2, /2012 |
| 2-8    | .200     | June 10-19, 1994           | 3-7    | .300     | August 1-10, 2011       |
| 2-8    | .200     | August 24-Septemer 2, 1979 | 3-7    | .300     | May 9-18, 2008          |
| 3-11   | .214     | May 29-June 11, 1972       | 3-7    | .300     | April 12-22, 2004       |
| 3-8    | .273     | June 1-10, 1984            | 3-7    | .300     | May 10-19, 1991         |
| 3-7    | .300     | August 12-21, 2016         | 3-7    | .300     | April 23-May 2, 1976    |

452 SFGIANTS.COM

### No-Hitters Thrown by Giants (17)

**No-Hitter Information** 

| Date               | Pitcher                | Opponent                  | Score                |
|--------------------|------------------------|---------------------------|----------------------|
| July 31, 1891      | Amos Rusie             | vs. Brooklyn Bridegrooms  | 6-0                  |
| July 15, 1901      | Christy Mathewson      | at St. Louis Cardinals    | 5-0                  |
| June 13, 1905      | Christy Mathewson      | at Chicago Cubs           | 1-0                  |
| July 4, 1908       | George Wiltse (LHP)    | vs. Philadelphia Phillies | 1-0 (1st Gm.; 10 IP) |
| September 6, 1912  | Jeff Tesreau           | at Philadelphia Phillies  | 3-0 (1st Gm.)        |
| April 15, 1915     | Rube Marquard (LHP)    | vs. Brooklyn Dodgers      | 2-0                  |
| May 7, 1922        | Jesse Barnes           | vs. Philadelphia Phillies | 6-0                  |
| May 8, 1929        | Carl Hubbell (LHP)     | vs. Pittsburgh Pirates    | 11-0                 |
| June 15, 1963      | Juan Marichal          | vs. Houston Astros        | 1-0                  |
| September 17, 1968 | Gaylord Perry          | vs. St. Louis Cardinals   | 1-0                  |
| August 24, 1975    | Ed Halicki             | vs. New York Mets         | 6-0 (2nd Gm.)        |
| September 29, 1976 | John Montefusco        | at Atlanta Braves         | 9-0                  |
| July 10, 2009      | Jonathan Sanchez (LHP) | vs. San Diego Padres      | 8-0                  |
| June 13, 2012*     | Matt Cain              | vs. Houston Astros        | 10-0                 |
| July 13, 2013      | Tim Lincecum           | at San Diego Padres       | 9-0                  |
| June 25, 2014      | Tim Lincecum           | vs. San Diego Padres      | 4-0                  |
| June 9, 2015       | Chris Heston           | at New York Mets          | 5-0                  |

<sup>\*</sup>perfect game

### No-Hitters Thrown by Giants in Shortened Games (4)

| Date               | Pitcher              | Opponent                 | Score           |
|--------------------|----------------------|--------------------------|-----------------|
| September 27, 1888 | Ed Crane             | vs. Washington Senators  | 3-0 (7 innings) |
| September 14, 1903 | Leon Ames            | at St. Louis Cardinals   | 5-0 (5 innings) |
| June 12, 1959      | Mike McCormick (LHP) | at Philadelphia Phillies | 3-0 (5 innings) |
| September 26, 1959 | Sam Jones            | at St. Louis Cardinals   | 4-0 (7 innings) |

### No-Hitters Against Giants (16)

| Date               | Pitcher                | Opponent                 | Score         |
|--------------------|------------------------|--------------------------|---------------|
| June 22, 1891      | Tom Lovett             | at Brooklyn Bridegrooms  | 4-0           |
| May 25, 1899       | Deacon Phillipe        | at Louisville Colonels   | 7-0           |
| August 31, 1915    | Jimmy Lavender         | vs. Chicago Cubs         | 2-0 (1st Gm.) |
| September 9, 1948  | Rex Barney             | vs. Brooklyn Dodgers     | 2-0           |
| May 12, 1956       | Carl Erskine           | at Brooklyn Dodgers      | 3-0           |
| April 28, 1961     | Warren Spahn (LHP)     | at Milwaukee Braves      | 1-0           |
| May 11, 1963       | Sandy Koufax (LHP)     | at Los Angeles Dodgers   | 8-0           |
| September 18, 1968 | Ray Washburn           | vs. St. Louis Cardinals  | 2-0           |
| June 27, 1980      | Jerry Reuss (LHP)      | vs. Los Angeles Dodgers  | 8-0           |
| May 10, 1981       | Charlie Lea            | at Montreal Expos        | 4-0 (2nd Gm.) |
| September 25, 1986 | Mike Scott             | at Houston Astros        | 2-0           |
| August 15, 1990    | Terry Mulholland (LHP) | at Philadelphia Phillies | 6-0           |
| August 17, 1992    | Kevin Gross            | at Los Angeles Dodgers   | 2-0           |
| June 10, 1997      | Kevin Brown            | vs. Florida Marlins      | 9-0           |
| April 27, 2003     | Kevin Millwood         | at Philadelphia Phillies | 1-0           |
| July 2, 2013       | Homer Bailey           | at Cincinnati Reds       | 3-0           |

### No-Hitters Against Giants in Shortened Games (1)

| Date            | Pitcher       | Opponent               | Score           |
|-----------------|---------------|------------------------|-----------------|
| August 23, 1907 | Howie Camnitz | vs. Pittsburgh Pirates | 1-0 (5 innings) |

#### NO-HITTERS IN MAJOR LEAGUE HISTOR

Of all 30 Major League franchises, the Giants' 17 career no-hitters rank fourth-most all-time in Major League history. Below is a look at the top 15 organizations in terms of no-hitters thrown.

| Rank | Team I                       | No-Hitters | Rank | Team                  | No-Hitters |
|------|------------------------------|------------|------|-----------------------|------------|
| 1    | Los Angeles Dodgers          | 26         | 9    | Philadelphia Phillies | 13         |
| 2    | Chicago White Sox            | 20         |      | Oakland Athletics     | 13         |
| 3    | Boston Red Sox               | 18         | 11   | Houston Astros        | 12         |
| 4    | San Francisco Giants         | 17         |      | New York Yankees      | 12         |
|      | Cincinnati Reds              | 17         | 13   | Los Angeles Angels    | 11         |
|      | Chicago Cubs                 | 17         | 14   | St. Louis Cardinals   | 9          |
| 7    | Cleveland Guardians          | 14         | 15   | Detroit Tigers        | 8          |
|      | Boston/Milwaukee/Atlanta Bra | ves 14     |      |                       |            |

### **Triple Play & Miscellaneous Information**

### Triple Plays, SF Era (1958-pres.)

### **Giants' Triple Plays Turned**

| Date                          | Inning | Ballpark            | Triple-Play Sequence |
|-------------------------------|--------|---------------------|----------------------|
| May 3, 1965 at St. Louis      | В6     | Sportsman's Park IV | 1-6-3-2              |
| May 2, 1967 at New York-NL    | B2     | Shea Stadium        | 1-6-3                |
| June 21, 1976 at San Diego    | B3     | Jack Murphy Stadium | 3-6-3                |
| October 3, 1980 vs. San Diego | T4     | Candlestick Park    | 4-6-3                |
| May 8, 1998 at Chicago-NL     | B4     | Wrigley Field       | 3-3-6                |
| June 14, 1999 at Colorado     | B5     | Coors Field         | 5-4-3                |
| May 30, 2008 vs. San Diego    | Т8     | AT&T Park           | 5-4-3                |

### Giants' Hit Into Triple Play

| Date                             | Inning | Ballpark         | Triple-Play Sequence |
|----------------------------------|--------|------------------|----------------------|
| April 27, 1958 vs. Chicago-NL    | B1     | Seals Stadium    | 1-4-3                |
| May 31, 1964 at New York-NL (2)  | T14    | Shea Stadium     | 6-6-3                |
| July 9, 1986 vs. Chicago-NL      | B5     | Candlestick Park | 1-5-3                |
| May 10, 1997 vs. Chicago-NL      | B5     | 3Com Park        | 8-5-4                |
| August 5, 1998 at New York-NL    | T5     | Shea Stadium     | 3-6-3-2              |
| August 30, 1998 vs. Philadelphia | B8     | 3Com Park        | 6-4-3                |
| September 6, 2009 at Milwaukee   | T6     | Miller Park      | 5-4-3                |
| July 29, 2016 vs. Washington     | B8     | AT&T Park        | 3-3-5                |

#### **Milestone Victories**

The Giants were the first franchise in North American professional sports and MLB history with 11,000 wins, reaching the milestone with a 5-4 victory against the Phillies at Oracle Park on August 17, 2017.

| Win    | Date                  | Opponent               | Site                   | Score |
|--------|-----------------------|------------------------|------------------------|-------|
| 1      | May 1, 1883           | Boston Beaneaters      | Polo Grounds I         | 7-5   |
| 1,000  | May 8, 1897           | Brooklyn Bridegrooms   | St. George Grounds     | 9-5   |
| 2,000  | August 9, 1909        | at St. Louis Cardinals | Robison Field          | 4-3   |
| 3,000  | September 8, 1920 (2) | at Boston Braves       | Braves Field           | 5-1   |
| 4,000  | May 18, 1932          | at Cincinnati Reds     | Crosley Field          | 9-3   |
| 5,000  | June 19, 1944         | at Brooklyn Dodgers    | Ebbets Field           | 10-2  |
| 6,000  | April 21, 1957        | Philadelphia Phillies  | Polo Grounds V         | 2-1   |
| 7,000  | July 18, 1968         | at St. Louis Cardinals | Busch Memorial Stadium | 3-0   |
| 8,000  | October 2, 1980       | at Los Angeles Dodgers | Dodger Stadium         | 3-2   |
| 9,000  | July 30, 1993         | at Colorado Rockies    | Mile High Stadium      | 10-4  |
| 10,000 | July 14, 2005         | at Los Angeles Dodgers | Dodger Stadium         | 4-3   |
| 11,000 | August 17, 2017       | vs. Philadelphia       | Oracle Park            | 5-4   |

### **Giants Rainouts**

Since moving to San Francisco in 1958, the Giants have had just 33 home games rained out, including six at Oracle Park. During one stretch, the team went 454 games (from April 10, 1976 through Oct. 2, 1981) without a cancellation. Oracle Park has the second-fewest rainouts among open-air stadiums (Petco Park has two). Here is a breakdown of the Giants' San Francisco rainouts:

| 1958<br>1959 | May 11 vs. Los Angeles<br>September 18 vs. Los Angeles | 1981<br>1983 | October 2 vs. San Diego<br>April 19 vs. Los Angeles |
|--------------|--|--------------|---|
| 1960         | May 3 vs. Milwaukee                                    | 1984         | April 18 vs. San Diego                              |
| 1961         | April 21 vs. St. Louis                                 | 1988         | April 22 vs. Los Angeles                            |
|              | April 22 vs. St. Louis                                 | 1989         | September 16 vs. San Diego                          |
| 1962         | September 28 vs. Houston                               | 1992         | May 1 vs. Philadelphia*                             |
| 1964         | June 8 vs. St. Louis                                   |              | June 29 vs. Atlanta                                 |
| 1965         | August 11 vs. Pittsburgh                               | 1994         | April 8 vs. St. Louis                               |
| 1967         | April 21 vs. Atlanta                                   | 1996         | May 17 vs. New York                                 |
|              | April 23 vs. Atlanta                                   | 1998         | May 12 vs. Montreal                                 |
|              | June 2 vs. New York                                    | 2000         | April 16 vs. Arizona                                |
| 1969         | April 23 vs. Atlanta                                   |              | May 7 vs. Colorado                                  |
| 1971         | April 13 vs. San Diego                                 | 2003         | April 12 vs. Los Angeles                            |
| 1972         | June 9 vs. Chicago                                     | 2006         | April 11 vs. Houston                                |
| 1974         | April 24 vs. Montreal                                  |              | April 12 vs. Houston                                |
| 1975         | May 3 vs. Houston                                      | 2018         | April 6 vs. Los Angeles                             |
| 1976         | April 10 vs. Los Angeles                               |              |   |

<sup>\*</sup>postponed due to city curfew

# Longest Game Time Information

### Longest Game by Innings (since 1908)

| Date              | Opponent       | Innings | Final Score |
|-------------------|----------------|---------|-------------|
| May 31, 1964 (2)  | at New York-NL | 23.0    | W, 8-6      |
| Sept. 1, 1967     | at Cincinnati  | 21.0    | W, 1-0      |
| July 17, 1914     | at Pittsburgh  | 21.0    | W, 3-1      |
| April 12, 2019    | vs. Colorado   | 18.0    | W, 3-2      |
| May 29, 2001      | vs. Arizona    | 18.0    | L, 1-0      |
| June 11, 1985     | at Atlanta     | 18.0    | W, 5-4      |
| July 2, 1933 (1)  | vs. St. Louis  | 18.0    | W, 1-0      |
| July 7, 1922      | at Pittsburgh  | 18.0    | W, 9-8      |
| July 13, 1984 (2) | at Pittsburgh  | 17.1    | L, 3-4      |
| 8 Tied            |                | 17.0    |             |

### Longest Game by Time (since 1908)

| Date May 31, 1964 (2) Sept. 17, 2019 May 29, 2001 July 22, 2014 May 24, 1998 Sept. 28, 1986 Sept. 1, 1967 April 12, 2019 Aug. 8, 2016 | at New York-NL<br>at Boston<br>vs. Arizona<br>at Philadelphia<br>at St Louis<br>vs. Los Angeles-NL<br>at Cincinnati<br>vs. Colorado<br>at Mlami | Time 7:23 5:54 5:53 5:46 5:45 5:45 5:45 5:40 5:35 5:34 | Innings<br>23.0<br>15.0<br>18.0<br>14.0<br>17.0<br>16.0<br>21.0<br>18.0<br>14.0 | Final Score<br>W, 8-6<br>W, 7-6<br>L, 1-0<br>W, 9-6<br>W, 9-6<br>W, 6-5<br>W, 1-0<br>W, 3-2<br>W, 8-7 |
|---|---|--|---|---|
| Aug. 8, 2016<br>Sept. 24, 2019  | at Mlami<br>vs. Colorado  | 5:34<br>5:31   | 14.0<br>16.0  | W, 8-7<br>L, 8-5  |
|   |   |  |   |   |

### Longest Home Game by Innings (since 1908)

| Date             | Opponent       | Innings | Final Score |
|------------------|----------------|---------|-------------|
| April 12, 2019   | vs. Colorado   | 18.0    | W, 3-2      |
| May 29, 2001     | vs. Arizona    | 18.0    | L, 1-0      |
| July 2, 1933 (1) | vs. St. Louis  | 18.0    | W, 1-0      |
| May 12, 2017     | vs. Cincinnati | 17.0    | W, 3-2      |
| 16 tied          |                | 16.0    |             |

### Longest Home Game by Time (since 1908)

| Date           | Opponent           | Time | Innings | Final Score |
|----------------|--------------------|------|---------|-------------|
| May 29, 2001   | vs. Arizona        | 5:53 | 18.0    | L, 1-0      |
| Sept. 28, 1986 | vs. Los Angeles-NL | 5:45 | 16.0    | W, 6-5      |
| April 12, 2019 | vs. Colorado       | 5:35 | 18.0    | W, 3-2      |
| Sept. 24, 2019 | vs. Colorado       | 5:31 | 16.0    | L, 8-5      |
| May 23, 1970   | vs. San Diego      | 5:29 | 15.0    | L, 17-16    |

### Longest Road Game by Innings (since 1908)

| Date             | Opponent       | Innings | Final Score |
|------------------|----------------|---------|-------------|
| May 31, 1964 (2) | at New York-NL | 23.0    | W, 8-6      |
| Sept. 1, 1967    | at Cincinnati  | 21.0    | W, 1-0      |
| July 17, 1914    | at Pittsburgh  | 21.0    | W, 3-1      |
| June 11, 1985    | at Atlanta     | 18.0    | W, 5-4      |
| July 7, 1922     | at Pittsburgh  | 18.0    | W, 9-8      |
|                  |                |         |             |

### Longest Road Game by Time (since 1908)

| Date             | Opponent        | Time | Innings | Final Score |
|------------------|-----------------|------|---------|-------------|
| May 31, 1964 (2) | at New York-NL  | 7:23 | 23.0    | W, 8-6      |
| Sept. 17, 2019   | at Boston       | 5:54 | 15.0    | W, 7-6      |
| July 22, 2014    | at Philadelphia | 5:46 | 14.0    | W, 9-6      |
| May 24, 1998     | at St Louis     | 5:45 | 17.0    | W, 9-6      |
| Sept. 1, 1967    | at Cincinnati   | 5:40 | 21.0    | W, 1-0      |

### Giants In The Hall of Fame

The Giants franchise has had a long and proud tradition that has featured some of the best players in baseball history. In fact, the Giants have more players enshrined in the Baseball Hall of Fame than any other franchise. Here's a look at the 60 Hall of Fame members who have worn Giants uniforms.



| Players (16)         | Year Inducted | Pos. | Avg. | <b>Years With Giants</b> |
|----------------------|---------------|------|------|--------------------------|
| Roger Bresnahan      | 1945          | С    | .279 | 1902-08                  |
| Orlando Cepeda       | 1999          | 1B   | .297 | 1958-66                  |
| Roger Connor         | 1976          | 1B   | .316 | 1883-89, 1891, 1893-94   |
| George S. Davis      | 1998          | SS   | .295 | 1893-1901, 1903          |
| William "Buck" Ewing | 1939          | С    | .303 | 1883-89, 1891-92         |
| Monte Irvin          | 1973          | LF   | .293 | 1949-55                  |
| Travis Jackson       | 1982          | SS   | .291 | 1922-36                  |
| George Kelly         | 1973          | 1B   | .297 | 1915-17, 1919-26         |
| Fred Lindstrom       | 1976          | 3B   | .311 | 1924-32                  |
| Willie Mays          | 1979          | CF   | .302 | 1951-52, 1954-72         |
| Willie McCovey       | 1986          | 1B   | .270 | 1959-73, 1977-80         |
| James O'Rourke       | 1945          | LF   | .310 | 1885-89, 1891-92, 1904   |
| Mel Ott              | 1951          | RF   | .304 | 1926-47                  |
| Bill Terry           | 1954          | 1B   | .341 | 1923-36                  |
| John "Monte" Ward    | 1964          | SS   | .275 | 1883-89, 1893-94         |
| Ross Youngs          | 1972          | RF   | .322 | 1917-26                  |

| Pitchers (10)     | Year Inducted | Wins  | ERA               | Years With Giants |
|-------------------|---------------|-------|-------------------|-------------------|
| Carl Hubbell      | 1947          | 253   | 2.98              | 1928-43           |
| Tim Keefe         | 1964          | 342   | 2.63              | 1885-91           |
| Juan Marichal     | 1983          | 243   | 2.89              | 1960-73           |
| Rube Marquard     | 1971          | 201   | 3.08              | 1908-15           |
| Christy Mathewson | 1936          | 373   | 2.13              | 1900-16           |
| Joe McGinnity     | 1946          | 246   | 2.66              | 1902-08           |
| Gaylord Perry     | 1991          | 314   | 3.11              | 1962-71           |
| Amos Rusie        | 1977          | 246   | 3.07              | 1890-98           |
| Mickey Welch      | 1973          | 307   | 2.71              | 1883-92           |
| Hoyt Wilhelm      | 1985          | 143   | 2.52              | 1952-56           |
| Managers (1)      | Year Inducted | Wins  | Years With Giants |                   |
| John McGraw       | 1937          | 2,763 | 1902-32           |                   |

#### Others Who Spent Part of Their Career With The Giants (33)

Cap Anson (1898); Dave Bancroft (1920-23, 1930); Jake Beckley (1896-97); Dan Brouthers (1904); Jesse Burkett (1890); Steve Carlton (1986); Gary Carter (1990); Leo Durocher (1948-55); Frankie Frisch (1919-26); Goose Gossage (1989); Burleigh Grimes (1927); Charles "Gabby" Hartnett (1941); Rogers Hornsby (1927); Waite Hoyt (1918, 1932); Hughie Jennings (1924-1925); Randy Johnson (2009); Willie Keeler (1892-93, 1910); Mike "King" Kelly (1893); Tony Lazzeri (1939); Ernie Lombardi (1943-1947); Bill McKechnie (1916); Joseph "Ducky" Medwick (1943-45); Johnny Mize (1942, 1946-49); Joe Morgan (1981-82); Hank O'Day (1889); Frank Robinson (1981-84), Edd Roush (1916, 1927-29); Ray Schalk (1929); Albert "Red" Schoendienst (1956-57); Duke Snider (1964); Warren Spahn (1965); Casey Stengel (1921-23) and Hack Wilson (1923-25).

#### Broadcasters Who Spent Part of Their Career Covering The Giants (5)

Russ Hodges (1948-70); Lindsey Nelson (1979-81); Lon Simmons (1958-73; 1976-78; 1996-2002), Al Michaels (1974-76) and Jon Miller (1997 - current).

### New York Giants In The Hall of Fame

The New York Giants had a long and proud tradition that featured some of the best players in base-ball history. In fact, the Giants franchise has more players enshrined in the Baseball Hall of Fame than any other team. Here's a look at the 48 Hall of Fame members who wore a New York Giants uniform.



| Players (14)         | Year Inducted | Pos. | Avg. | Years With Giants      |
|----------------------|---------------|------|------|------------------------|
| Roger Bresnahan      | 1945          | С    | .279 | 1902-08                |
| Roger Connor         | 1976          | 1B   | .316 | 1883-89, 1891, 1893-94 |
| George S. Davis      | 1998          | SS   | .295 | 1893-1901, 1903        |
| William "Buck" Ewing | 1939          | С    | .303 | 1883-89, 1891-92       |
| Monte Irvin          | 1973          | LF   | .293 | 1949-55                |
| Travis Jackson       | 1982          | SS   | .291 | 1922-36                |
| George Kelly         | 1973          | 1B   | .297 | 1915-17, 1919-26       |
| Fred Lindstrom       | 1976          | 3B   | .311 | 1924-32                |
| Willie Mays          | 1979          | CF   | .302 | 1951-52, 1954-72       |
| James O'Rourke       | 1945          | LF   | .310 | 1885-89, 1891-92, 1904 |
| Mel Ott              | 1951          | RF   | .304 | 1926-47                |
| Bill Terry           | 1954          | 1B   | .341 | 1923-36                |
| John "Monte" Ward    | 1964          | SS   | .275 | 1883-89, 1893-94       |
| Ross Youngs          | 1972          | RF   | .322 | 1917-26                |

| Pitchers (8)      | Year Inducted | Wins | ERA  | Years With Giants |
|-------------------|---------------|------|------|-------------------|
| Carl Hubbell      | 1947          | 253  | 2.98 | 1928-43           |
| Tim Keefe         | 1964          | 342  | 2.63 | 1885-91           |
| Rube Marquard     | 1971          | 201  | 3.08 | 1908-15           |
| Christy Mathewson | 1936          | 373  | 2.13 | 1900-16           |
| Joe McGinnity     | 1946          | 246  | 2.66 | 1902-08           |
| Amos Rusie        | 1977          | 246  | 3.07 | 1890-98           |
| Mickey Welch      | 1973          | 307  | 2.71 | 1883-92           |
| Hoyt Wilhelm      | 1985          | 143  | 2.52 | 1952-56           |

| Managers (1) | Year Inducted | Wins  | Years With Giants |
|--------------|---------------|-------|-------------------|
| John McGraw  | 1937          | 2,763 | 1902-32           |

### Others Who Spent Part of Their Career With The New York Giants (25)

Cap Anson (1898); Dave Bancroft (1920-23, 1930); Jake Beckley (1896-97); Dan Brouthers (1904); Jesse Burkett (1890); Leo Durocher (1948-55); Frankie Frisch (1919-26); Burleigh Grimes (1927); Charles "Gabby" Hartnett (1941); Rogers Hornsby (1927); Waite Hoyt (1918, 1932); Hughie Jennings (1924-1925); Willie Keeler (1892-93, 1910); Mike "King" Kelly (1893); Tony Lazzeri (1939); Ernie Lombardi (1943-1947); Bill McKechnie (1916); Joseph "Ducky" Medwick (1943-45); Johnny Mize (1942, 1946-49); Hank O'Day (1889); Edd Roush (1916, 1927-29); Ray Schalk (1929); Albert "Red" Schoendienst (1956-57); Casey Stengel (1921-23) and Hack Wilson (1923-25).

### Broadcasters Who Spent Part of Their Career Covering The New York Giants (1)

Russ Hodges (1948-70)

### National Baseball Hall of Fame & Museum

25 Main Street, Cooperstown, New York 13326

Phone: (607) 547-7200

Public Relations: (607) 547-0215

E-mail address: info@baseballhall.org Website: baseballhall.org

Summer Hours: Memorial Day Weekend - Labor Day Weekend: 9 a.m. to 9 p.m.

Regular Hours: 9 a.m. to 5 p.m.

Holiday Closings: Thanksgiving Day, Christmas Day, and New Year's Day.

**DIRECTORY:** Jane Forbes Clark (Chairman), Josh Rawitch (President), Jeff Jones (Senior Vice President of Finance and Administration), Sean Gahagan (Vice President, Retail Merchandising & Licensing), Erik Strohl (Vice President, Exhibitions and Collections), Ken Meifert (Vice President, Sponsorship & Development)

RESEARCH AND LIBRARY CONTACTS: Jim Gates (Librarian)

PR CONTACTS: Jon Shestakofsky (Vice President, Communications & Education) and Craig Muder (Communications

### 2022 HALL OF FAME WEEKEND

Dates: July 23-24 Class of 2022: David Ortiz

Induction: Sun. July 24, 1:30 p.m. ET, Clark Sports Center

#### **GIANTS IN THE HALL OF FAME**

A total of 60 players, managers, executives and broadcasters with ties to the New York/San Francisco Giants organization have earned election to the National Baseball Hall of Fame. 25 of those 60 spent the majority of their careers in a Giants uniform including Orlando Cepeda, Buck Ewing, Monte Irvin, Juan Marichal, Christy Mathewson, Willie Mays, Willie McCovey, Gaylord Perry and Bill Terry. For the complete list of New York/San Francisco Giants in the Hall of Fame, visit the "Hall of Famers" team pages at <a href="https://www.baseballhall.org">www.baseballhall.org</a>.

### ARTIFACTS FROM THE 2014 WORLD SERIES IN THE HALL OF FAME

- ▶ Jersey worn by Giants' catcher Buster Posey in Game 7.
- ▶ Bat used by Giants' third baseman Pablo Sandoval in Game 7; Sandoval set a new Postseason record with 26 hits.
- Bat used by the Giants' Hunter Pence in Game 6 of the World Series; Pence tied a Giants record with 12 hits during the World Series.
- ▶ Cap worn by Giants' manager Bruce Bochy throughout the World Series.
- ▶ Cap worn by World Series MVP Madison Bumgarner in Games 1, 5 and 7.
- ▶ Spikes worn by Game 7 winner Jeremy Affeldt.

#### OTHER NOTABLE GIANTS ARTIFACTS IN COOPERSTOWN

- Jersey worn by Alyssa Nakken on July 23, 2020, when she became the first female on-field coach in MLB history.
- Batting helmet worn by Madison Bumgarner when he hit two home runs on Opening Day of 2017.
- ▶ Bat used by Brandon Crawford when he recorded seven hits against the Marlins on Aug. 8, 2016.
- Game-used ball and a cap worn by Chris Heston on June 9, 2015, when he threw the Giants' fourth no-hitter in as many years.
- The bat used by the Giants' Travis Ishikawa to hit his walk-off home run in Game 5 of the 2014 NLCS.
- Cap worn by pitcher Yusmeiro Petit when he retired his record 46th straight batter on Aug. 28, 2014.
- ▶ Cap and ball used by Tim Lincecum during his June 25, 2014 no-hitter.
- ▶ Mike Krukow's scorecard from Tim Lincecum's no-hitter on June 25, 2014.
- Cap and ball used by Tim Lincecum during his July 13, 2013 no-hitter.
- ▶ Spikes worn by Matt Cain during the 2012 World Series.
- Duane Kuiper's scorecards from Barry Bonds' historic 756th home run game, Randy Johnson's 300th career victory, Matt Cain's perfect game in 2012 and the scorecard from Gaylord Perry Day (August 13, 2016 - BAL @ SF) are on display.





- ▶ Bat used by MVP Pablo Sandoval to hit 2 of his 3 home runs in Game 1 of the 2012 World Series.
- Cap & spikes worn by Matt Cain during his perfect game on June 13, 2012.
- Bat used by Pablo Sandoval during the 2012 All-Star Game.
- ▶ Cap worn by Randy Johnson during his 300th career win on June 4, 2009, and a ball.
- Jersey from Tim Lincecum's Cy Young winning 2008 season.
- ▶ Ball signed by Masanori Murakami on May 16, 2008, the first Japanese-born player in MLB history who debuted in 1964.
- Cap and spikes worn by Omar Vizquel when he broke Luis Aparicio's record for most games played at shortstop on May 25, 2008.
- ▶ Home run ball hit by Barry Bonds for his 756th career home run on Aug. 7, 2007, which was branded with an asterisk.
- ▶ Jersey worn by Jason Schmidt to record his 251st strikeout, Oct. 3, 2004, setting Giants single-season record.
- ▶ Bat used by Hall of Fame slugger Willie McCovey on Aug. 25, 1979 to hit his 520th career home run.
- Ball from Hall of Famer Gaylord Perry's no-hitter on Sept. 17, 1968.
- ▶ Ball that Hall of Fame slugger Mel Ott hit for his 500th career home run on Aug. 1, 1945.

#### A LOOK AHEAD TO 2023

▶ Ballots for the 2023 Hall of Fame/BBWAA election will be distributed following the 2022 season with results from the voting scheduled to be announced in January 2023. Historical information on past BBWAA elections and the election process can be accessed at www.baseballhall.org or by contacting the Hall of Fame Communications department.

#### CONNECT TO COOPERSTOWN

- ► For up-to-the-minute news from Cooperstown, visit at <u>www.baseballhall.org</u>. Stay up-to-date on all the activity at the Hall of Fame's official site and through social networking on Facebook, Instagram, Twitter and YouTube.
- If you would like to receive interesting stories and timely news items direct from the Hall of Fame and get the inside track on the latest happenings in Cooperstown, sign up for Inside Pitch. There's no cost to receive our weekly electronic newsletter in your e-mail box at home or work and it's easy to enroll: Just log on to <a href="https://www.baseballhall.org/media/museum-facts">www.baseballhall.org/media/museum-facts</a>.
- ► If you have an interest in receiving Around The Horn, the Hall's monthly media newsletter, please send an e-mail to info@ baseballhall.org. Be sure to include your name, name of organization and e-mail address. Or visit www.baseballhall.org/media-info.

### RESEARCH ASSISTANCE

The Hall of Fame is pleased to provide assistance in baseball research and members of the media are encouraged to utilize this valuable baseball resource whenever necessary by calling the Public Relations department at (607) 547-0215, or the Library Reference desk at (607) 547-0330.

### **Retired Uniform Numbers**

In the storied 139-year history of Giants baseball, 12 former players or managers have enjoyed careers worthy of their jersey numbers being retired by the club. Only the New York Yankees (21) have retired more numbers. The 12 Giant greats are honored at Oracle Park with their names and retired uniform numbers displayed atop the Giants dugout and along the left field suite level facade.

Christy Mathewson and John McGraw, who both predated the use of numbers on jerseys, are recognized along with fellow New York Giants Bill Terry (#3), Mel Ott (#4), Carl Hubbell (#11) and Monte Irvin (#20). Willie Mays (#24), who played for the club on both coasts, joins former San Francisco stars Barry Bonds (#25), Juan Marichal (#27), Orlando Cepeda (#30), Gaylord Perry (#36) and Willie McCovey (#44) in this select group.

The Giants also honor Jackie Robinson, whose uniform number (42) was retired throughout Major League Baseball in 1997 to commemorate the 50th anniversary of his arrival in the big leagues.

In 2004, the Giants commemorated two of baseball's greatest broadcasters with disks honoring Russ Hodges and Lon Simmons.

The Giants recognize the following individuals, who have been honored by the National Baseball Hall of Fame for their contributions to the game: Lindsey Nelson (Ford C. Frick Award, 1988), Leonard Koppett (J.G. Taylor Spink Award, 1992), Bob Stevens (J.G. Taylor Spink Award, 1998), Nick Peters (J.G. Taylor Spink Award, 2009) and Jon Miller (Ford C. Frick Award, 2010).



### **Christy Mathewson**

### PITCHER (RH)

Years with Giants: 1900-1916 HOF Induction: 1936

Dominant right-hander played 17 seasons for New York Giants (1900-1916)...is franchise's all-time leader in wins (372), complete games (434), shutouts (79), innings (4,779.2) and strikeouts (2,504)...won 20 or more games 13 times, including 4 seasons with 30-plus wins...was 1 of 5 members of initial induction class into Hall of Fame, along with Ty Cobb, Walter Johnson, Babe Ruth and Honus Wagner...named to Major League Baseball's All-Century Team.



### John McGraw

#### INFIELDER/MANAGER

Years with Giants: 1902-1932 HOF Induction: 1937

Ranks as franchise's all-time winningest manager with 2,604-1,801 record...in 29 full seasons as manager of Giants, finished 1st or 2nd 21 times, won 10 NL pennants and 3 World Series...was player/manager with Giants from 1902-1906...lifetime .334 hitter in 16-year playing career.



### Bill Terry

INFIELDER/MANAGER

Years with Giants: 1923-1941 HOF Induction: 1954

Hit .341 during 14-year playing career with Giants...his .401 batting average in 1930 is highest in franchise history and marks last time NL player hit over .400...set Giants single-season records for hits (254) and runs scored (139) in 1930...became player/manager in '32 and posted 823-661 mark in 10 years as skipper...guided club to three pennants and one World Series.

0 SFGIANTS.COM

25



### INFIELDER/MANAGER

Years with Giants: 1926-1948 HOF Induction: 1951

Played 22 years for Giants, including seven as player/manager...11-time All-Star is franchise's all-time leader with 1,860 RBI...ranks behind only Willie Mays in games (2,730), at-bats (9,456), runs (1,859), hits (2,876), doubles (488), total bases (5,041) and extrabase hits (1,071)...led team in homers every year from 1928-45...was 1st NL player to reach 500 HR and is 3rd in franchise annals with 511.



## Carl Hubbell 11

### PITCHER (LH)

Years with Giants: 1928-1943 HOF Induction: 1947

Nine-time All-Star posted 253-154 record in 16 seasons with Giants...his 1.66 ERA in 1933 is best in franchise history...posted franchise-record 46.1-consecutive scoreless innings in 1933...was NL MVP in 1933 and '36...won 24 straight decisions spanning 1936-37...struck out six batters in 1934 All-Star game at Polo Grounds, including Babe Ruth, Lou Gehrig and Jimmie Foxx.



# Monte Irvin 20

### OUTFIELDER

Years with Giants: 1945-1955 HOF Induction: 1973

Played eight seasons in Major Leagues with New York Giants (1949-55) and Chicago Cubs (1956), compiling .293 avg. with 99 home runs and 443 RBI...also played for Newark Eagles in Negro Leagues from 1938-1948...1952 NL All-Star drove in league-high 121 runs in 1951, while also helping Giants win 1954 World Series.



### Willie Mays

# 24

### OUTFIELDER

Years with Giants: 1951-1972 HOF Induction: 1979

Lifetime .302 hitter with 660 career homers, fifth most in Major League history behind his godson – Barry Bonds – Hank Aaron, Babe Ruth and Alex Rodriguez...12-time Gold Glove winner appeared in 24 All-Star Games...was named NL MVP in 1954 and '65 and NL Rookie of Year in '51...is Giants all-time leader in games (2,857), at-bats (10,477), runs (2,011), hits (3,187), doubles (504), home runs (646), total bases (5,907) and extra-base hits (1,289)...named starting outfielder on MLB's All-Century Team.



# **Barry Bonds**

### OUTFIELDER

Years with Giants: 1993-2007

Won seven NL MVP awards, eight Gold Glove awards and received 14 All-Star selections during his storied 22-year Major League career with the Pittsburgh Pirates (1986-92) and San Francisco Giants (1993-2007)...he was a two-time winner of the National League batting title and the lone member of MLB's 500 homer-500 steal club...he holds Major League Baseball's all-time records for home runs (762) and walks (2,558).



### Juan Marichal

PITCHER (RH)

Years with Giants: 1960-73 **HOF Induction: 1983** 

Nine-time All-Star won 238 games in San Francisco, most by any pitcher since franchise moved west in 1958...won 20 or more games six times in 14 years with Giants...is SF leader in complete games (244), shutouts (52), innings (3,444) and strikeouts (2,281)... was named right-hander on Giants 60's and 70's All-Decade Teams and San Francisco's All-Time Team.



### Orlando Cepeda

### INFIELDER/OUTFIELDER

**HOF Induction:** 1999 Years with Giants: 1958-66

Was a six-time All-Star during eight-plus years with Giants...earned NL Rookie of Year honors in 1958...holds SF season mark with 142 RBI in 1961...ranks among SF leaders in home runs (5th - 226), RBI (4th - 767), games (9th - 1,114), at-bats (7th - 4,178), runs (7th - 652), hits (4th - 1,286) and doubles (8th - 226)...named to SF's All-Time team and Giants 1960's All-Decade Team.



### **Gaylord Perry**

36

### PITCHER (RH)

Years with Giants: 1962-71 HOF Induction: 1991

1st pitcher in baseball history to win Cy Young Award in both American and National Leagues, fashioned 134-109 record with 2.96 ERA for Giants from 1962-71...ranks 2nd in SF annals for wins, ERA, games started (283), complete games (125), shutouts (21), innings pitched (2,294.2) and strikeouts (1,606)...five-time 20-game winner and fivetime All-Star is one of only four pitchers in SF history to win 100 games with club...24-year veteran is 17th all-time with 314 wins, and is one of seven pitchers ever to compile 300 wins and 3,500 strikeouts.



### Willie McCovey

44

### INFIELDER

Years with Giants: 1959-73, 77-80 **HOF Induction: 1986** 

Six-time All-Star earned NL Rookie of Year honors in 1959 and MVP in 1969...leads all San Francisco players in games (2,256), while ranking second in home runs (469) and RBI (1,388)...trails only Mays in at-bats (7,214), hits (1,974) and triples (45), while ranking third in both runs (1,113) and doubles (308)...holds NL record with 18 career grand slams...hit 231 career homers at Candlestick Park, more than any other player.

| RETIRED NUMBERS |                   |                    |     |                 |                    |  |  |
|-----------------|-------------------|--------------------|-----|-----------------|--------------------|--|--|
| No.             | Player            | Date               | No. | Player          | Date               |  |  |
|                 | Christy Mathewson | August 17, 1986    | 24  | Willie Mays     | August 20, 1983    |  |  |
|                 | John McGraw       | August 17, 1986    | 25  | Barry Bonds     | August 11, 2018    |  |  |
|                 | Russ Hodges       | 2005               | 27  | Juan Marichal   | July 10, 1983      |  |  |
|                 | Lon Simmons       | 2005               | 30  | Orlando Cepeda  | July 11, 1999      |  |  |
| 3               | Bill Terry        | April 5, 1983      | 36  | Gaylord Perry   | July 23, 2005      |  |  |
| 4               | Mel Ott           | July 17, 1948      | 42  | Jackie Robinson | June 7, 1997       |  |  |
| 11              | Carl Hubbell      | September 21, 1980 | 44  | Willie McCovey  | September 20, 1980 |  |  |
| 20              | Monte Irvin       | June 26, 2010      |     | ,               |                    |  |  |

SFGIANTS.COM

# 30

# Jackie Robinson

### INFIELDER

**HOF Induction:** 1962

Courageously broke Major League Baseball's color barrier with Brooklyn in 1947...Fivetime All-Star was named NL Rookie of Year in 1947 and MVP in '49...to commemorate 50th anniversary of his arrival in big leagues, number 42 was retired by every Major League team in 1997...was named to MLB's All-Century Team.



# Russ Hodges

### BROADCASTER

HOF Honoree: 1980

"Voice of Giants" for 21-year run that spanned both coasts...began in New York Giants' radio booth in 1949, followed club west in 1958, and broadcast San Francisco Giants games through 1970...author of most famous call in franchise annals, and perhaps in baseball history, with his "Giants Win the Pennant!" description of Bobby Thomson's playoff-winning homer against Brooklyn Dodgers Oct. 3, 1951...his "Bye-Bye Baby" call became synonymous with Giants home runs...Ford C. Frick Award winner entered Hall of Fame in 1980.



### **Lindsey Nelson**

### BROADCASTER

HOF Honoree: 1988

Nelson spent three seasons on the airwaves with the Giants from 1979-1981 after spending 17 seasons working in the New York Mets radio booth from 1962-1978...was nicknamed "Mr. New Year's Day" for calling the play-by-play of the Cotton Bowl Classic for 26 seasons on CBS...Nelson also called many Army-Navy games and was also the first announcer during the first NFL game on CBS that used instant replay where he had to remind viewers the programming wasn't live...was the Ford C. Frick Award winner in 1988.



### **Lon Simmons**

### BROADCASTER

HOF Honoree: 2004

One of original voices of San Francisco Giants, teaming with fellow Hall-of-Famer Russ Hodges to form arguably finest broadcast team in sports history...brought trademark "Tell It Goodbye" home run call to Giants broadcast booth for 23 years over three different stints (1958-'73, '76-'78 and '96-2002)...is only man to broadcast debuts for each of club's three San Francisco ballparks—Seals Stadium in 1958, Candlestick Park in 1960 and Oracle Park in 2000...beloved for his wit and charm, Bay Area legend was inducted into Hall of Fame in 2004 as 29th winner of Ford C. Frick Award.



### Jon Miller

### BROADCASTER

**HOF Honoree:** 2010

Miller, who has gained accolades for his attention to detail and his intellect, has spent four decades calling Major League Baseball games for the A's, Rangers, Red Sox, Orioles and his current team the Giants...was voice of ESPN's national Sunday Night Baseball telecasts for 21 years...broadcast 13 straight World Series on ESPN Radio and 16 overall...his energy, preparation and thoroughness has helped bring game to life in homes and hearts of so many listeners...Miller was honored as 35th Ford C. Frick Award recipient during Hall of Fame Weekend 2010.

## **Special Recognition Continued**



### **Al Michaels**

#### BROADCASTER

HOF Honoree: 2021

Al Michaels, whose passionate and authoritative voice was the nationwide soundtrack of the game for more than a decade, was the lead announcer for the Cincinnati Reds in 1971 and then the San Francisco Giants in 1974. Michaels joined ABC Sports in 1976, the beginning of a 30-year tenure with the network. He became lead announcer of Monday Night Baseball in 1983 while calling an array of other sports, including nearly two decades of Monday Night Football and calling the Miracle on Ice at the 1980 Winter Olympics. Michaels becomes the 45th winner of the Frick Award.

### Giants Wall of Fame

On September 23, 2008, the San Francisco Giants unveiled the team's Wall of Fame, which serves as a living tribute to the organization's greatest players and executives. It recognizes retired players whose records stand highest among their teammates on the basis of longevity and achievements. Those honored have played a minimum of nine seasons for the San Francisco Giants, or five seasons with at least one All-Star selection as a Giant.

54 Giants legends have plaques on the wall in honor of their achievements. Bronze plaques honoring these players and their baseball contributions line the wall of Oracle Park along King Street for all baseball fans to enjoy. As present and future generations of Giants players or executives meet the criteria, plaques celebrating their careers will join the Wall of Fame upon their retirement.

### 2008 Inaugural class of honorees (43):

Alou, Felipe Barr, Jim Beck, Rod Blue, Vida Bolin, Bob Brantley, Jeff Bonds, Bobby Brenly, Bob Burkett, John Cepeda, Orlando Clark, Jack Clark, Will

#### 2009 inductee (1):

leff Kent

### 2010 inductees (2):

Rich Aurilia Shawn Estes

#### 2011 inductees (2):

Marvin Benard Jason Schmidt Davenport, Jim Davis, Chili Dietz, Dick Evans, Darrell Fuentes, Tito Garrelts, Scott Haller, Tom Hammaker, Atlee Hart Ray, Jim Krukow, Mike Lavelle, Gary Le Master, Johnnie

#### 2017 inductee (1):

Barry Bonds

#### 2018 inductees (3):

Matt Cain Ryan Vogelsong Brian Wilson

#### 2019 inductee (1):

\*Peter Magowan

Leonard, Jeffrey Manwaring, Kirt Marichal, Juan Mays, Willie McCormick, Mike McCovey, Willie Miller, Stu Minton, Greg Mitchell, Kevin Moffitt, Randy Montefusco, John Nen, Robb

#### 2021 inductee (1):

\*Bob Lurie

\* Magowan and Lurie are the only non-players enshrined on the wall.

Perry, Gaylord Reuschel, Rick Rueter, Kirk Snow, J.T. Speier, Chris Thompson, Robby Williams, Matt

# San Francisco Giants All-Time Uniform Numbers (1958-2021)

**DO** (2

Jeffrey Leonard, OF, 1987-88 Antoan Richardson, Coach, 2020-21

Al Oliver, IF, 1984 Craig Albernaz, Coach, 2021

(39)

Bill Posedel, Coach, 1959-60 Alvin Dark, Manager, 1961-64 Randy Hundley, C, 1965 Bob Barton, C, 1966-69 John McNamara, Coach, 1971-73 Ozzie Virgil, Coach, 1974-75 Craig Robinson, IF, 1975-76 Marty Perez, IF, 1977 Dave Bristol, Coach, 1978-79;

Manager, 1980 Jesus Figueroa, OF, 1981 Jim Wohlford, OF, 1982 Danny Ozark, Coach, 1984 Jim Davenport, Manager, 1985 Mike Aldrete, OF, 1986 Don Zimmer, Coach, 1987 Tony Perezchica, IF, 1988 Ernest Riles, OF, 1989-90 Mark Leonard, ÓF, 1990-92, 1994 Dave Martinez, OF, 1994 Glenallen Hill, OF, 1995-96 Alex Diaz, OF, 1998 Wilson Delgado, IF, 1998 Armando Rios, OF, 1998-2001 Cody Ransom, IF, 2001 Kenny Lofton, OF, 2002 Neifi Perez, IF, 2003 Damon Minor, IF, 2004 Adam Shabala, OF, 2005 Angel Chavez, IF, 2005 Travis Ishikawa, IF, 2006 Bengie Molina, C, 2007-10 Jose Guillen, OF, 2010 Tim Flannery, Coach, 2010-14 Ehire Adrianza, IF, 2015-16 Ramiro Pena, IF, 2016 Jae-gyun Hwang, IF, 2017 Gregor Blanco, OF, 2018 Kevin Pillar, OF, 2019 Mauricio Dubón, OF, 2020-21

**2**<sub>(29)</sub>

Salty Parker, Coach, 1958-61
Joe Pignatano, C, 1962
Jim Coker, C, 1963
Jack Hiatt, C, 1965-66
Dick Dietz, C, 1966-72
Marc Hill, C, 1975-80
Joe Pettini, IF, 1980-83
Chuck Hiller, Coach, 1985
Luis Quinones, IF, 1986
Chris Speier, IF, 1987
Brett Butler, OF, 1988-90
Darren Lewis, OF, 1991-95
Mark Leonard, OF, 1995
Mel Hall, OF, 1996
Rick Wilkins, C, 1997
Chris Jones, OF, 1997
Chris Jones, OF, 1998
Edwards Guzman, C/IF, 1999
Wayne Gomes, P, 2001
Cody Ransom, IF, 2002-04
Brian Dallimore, IF, 2005

Randy Winn, OF, 2005-09 Emmanuel Burriss, IF, 2010-2012 Juan Perez, IF, 2013-15 Denard Span, OF, 2016-17 Chase d'Arnaud, IF, 2018 Abiatal Avelino, IF, 2019 Daniel Robertson, IF, 2020 Curt Casali, C, 2021

**3**(10)




Herman Franks, Coach, 1958; Manager, 1965-68 Hobie Landrith, C, 1959 Wes Westrum, Coach, 1960-61 Whitey Lockman, Coach, 1962-64 Herman Franks, Manager, 1965-68 Ozzie Virgil, Coach, 1969-1972 Mike Sadek, C, 1973, 1975-81 Jeff Ransom, C, 1981-82 Danny Ozark, Coach, 1983 Bill Terry, IF, N.Y. Giants, 1923-36

NUMBER RETIRED (APRIL 5, 1983)

◆BILL TERRY, IF, 1923-36 ▶

4 (1)



**5** (25)

Hobie Landrith, C, 1960-61 Tom Haller, C, 1963-67, Coach-1979 Wes Westrum, Coach, 1969 John Stephenson, C, 1970 Fran Healy, C, 1971 Joe Amalfitano, Coach, 1972-75 Bobby Winkles, Coach, 1976-77 Dave Bristol, Coach, 1978 Jim Lefebvre, Coach, 1980-82 Wallace Johnson, IF, 1983 John Rabb, C, 1983-84 Bob Lillis, Coach, 1986-96 Darryl Hamilton, OF, 1997-98 Robby Thompson, Coach, 2000-01 Tsuyoshi Shinjo, OF, 2002 Ray Durham, IF, 2003-08 Travis Ishikawa, IF, 2008

Juan Uribe, IF6, 2009-10 Pat Burrell, OF, 2011 Ryan Theriot, IF, 2012 Joe Lefebvre, Coach, 2013-15 Matt Duffy, IF, 2015-16 Nick Hundley, C, 2017-18 Erik Kratz, C, 2019 Mike Yastrzemski, OF, 2019-21

**6** (26

Bob Schmidt, C, 1958 Hank Sauer, OF, 1958-59 Neil Wilson, P, 1960 Wes Westrum, Coach, 1961 Ed Bailey, C, 1961-63, 1965 Herman Franks, Coach, 1964 Dick Bertell, C, 1965-66 Harry 'Peanuts' Lowery, Coach, 1967-68 Dave Rader, C, 1971 Fran Healy, C, 1972 Ken Rudolph, C, 1974 Joe Altobelli, Manager, 1977-79 Rennie Stennett, IF, 1980-81 Champ Summers, OF, 1982-83 Don Buford, Coach, 1984 Rocky Bridges, Coach, 1985 Robby Thompson, IF, 1986-96 J.T. Snow, IF, 1997-05 Tim Flannery, Coach, 2007-10 Jose Guillen, OF, 2010 Orlando Cabrera, IF, 2011 Brett Pill, IF, 2011-2013 Ehire Adrianza, IF, 2014 Marlon Byrd, OF, 2015 Jarrett Parker, OF, 2016-17 Steven Duggar, OF, 2018-21

7 (24

Valmy Thomas, C, 1958 Jose Pagan, IF, 1959 Dale Long, OF, 1960 Eddie Fisher, P, 1960 Harvey Kuenn, OF, 1961-65 Len Gabrielson, OF, 1965-66 Norm Siebern, IF, 1967 Jack Hiatt, C, 1967-69 Charlie Fox, Manager, 1970-74 Hank Sauer, Coach, 1979 Milt May, C, 1980-83 Steve Nicosia, C, 1983-84 Atlee Hammaker, P, 1985 Bob Melvin, C, 1986-88 Kevin Mitchell, OF, 1989-91 John Patterson, OF, 1992-95 Marvin Benard, OF, 1995-03 Pedro Feliz, IF, 2004-07 Emmanuel Burriss, IF, 2008-09 Mark DeRosa, OF, 2010-11 Gregor Blanco, OF, 2012-16 Aaron Hill, IF, 2017 Gorkys Hernandez, OF, 2018 Donovan Solano, IF, 2019-21

**8**(29

Roger McCardell, C, 1959 Harry 'Cookie' Lavagetto, Coach, 1964-67 Andy Gilbert, Coach, 1973-75 Bob Rodgers, Coach, 1976 Tom Haller, Coach, 1977-78 Larry Shepard, Coach, 1979 Vern Benson, Coach, 1980 Joe Morgan, IF, 1981-82

Joel Youngblood, OF, 1983-88 Ed Jurak, ĬF, 1989 Gary Carter, C, 1990 Kirt Manwaring, C, 1991-96 Desi Wilson, IF, 1996 Damon Berryhill, C, 1997 Shawon Dunston, IF, 1998 Calvin Murray, OF, 1999-2002 Tom Goodwin, OF, 2002 Yorvit Torrealba, C, 2003-05 Yamid Haad, C, 2005 Kevin Frandsen, IF, 2006 Shea Hillenbrand, IF, 2006 Scott McClain, IF, 2007 Eugenio Velez, IF, 2008-10 Jeff Keppinger, IF, 2011 Hunter Pence, OF, 2012-18, 2020 Aaron Altherr, OF, 2019 Alex Dickerson, OF, 2019 Gerardo Parra, OF, 2019 Ron Wotus, Coach, 2021

# **9**<sub>(25)</sub>

Wes Westrum, Coach, 1958-59, 1962-63,1970-71; Manager -1974-75 Bob Schmidt, C, 1960-61 Del Crandall, C, 1964 Charlie Fox, Coach, 1965-68 John Harrell, C, 1969 Jim Davenport, Coach, 1976-78 Hector 'Heity' Cruz, OF, 1979 Jim Wohlford, OF, 1980-81 Don Buford, Coach, 1982-83 Manny Trillo, IF, 1984-85 Rick Lancellotti, OF, 1986 Randy Kutcher, OF, 1986-87 Rob Wilfong, IF, 1987 Ivan DeJesus, IF, 1987 Kevin Mitchell, OF, 1988 Matt Williams, IF, 1989-96 Brent Mayne, C, 1998-99 Scott Servais, C, 2000 Edwards Guzman, C, 2001 Yorvit Torrealba, C, 2001-02 Marquis Grissom, OF, 2003-05 Mark Sweeney, IF, 2006-07 Carney Lansford, Coach, 2008-09 Pat Burrell, OF, 2010 Brandon Belt, IF, 2011-21

# 10 (31)

Ray Jablonski, IF, 1958 Jośe Pagan, IF, 1959 Don Blasingame, IF, 1960-61 Jose Cardenal, OF, 1963-64 Masonori Murakami, P 1964-65 Bob Schroder, IF, 1965-68 John Stephenson, C, 1969 Al Gallagher, IF, 1970-73 Mike Phillips, IF, 1974-75 Johnnie LeMaster, IF, 1975-85 Ron Roenicke, OF, 1985 Brad Gulden, C, 1986 Mackey Sasser, C, 1987 Matt Williams, IF, 1987-88 Ken Oberkfell, IF, 1989 Dave Anderson, IF, 1990-91 Royce Clayton, IF, 1992-95 David McCarty, IF/OF, 1995-96 Jose Vizcaino, IF, 1997, 2006 Ron Wotus, Coach, 1998-2003, 2005 Neifi Perez, IF, 2004 Deivi Cruz, IF, 2004 Tomas De La Rosa, IF, 2006 Dave Roberts, OF, 2007-08 Travis Ishikawa, IF, 2009-10

Miguel Tejada, IF, 2011 Tony Abreu, IF, 2013-14 Tyler Colvin, OF, 2014 Chris Dominguez, IF, 2014 Eduardo Nunez, IF, 2016-17 Evan Longoria, IF, 2018-21

# **11**<sub>(1)</sub>



# CARL HUBBELL, P, 1928-43 ►

# **12**(15)

Jim Davenport, IF, 1958-70, Coach-1979-83 Gary Thomasson, OF, 1972-77 Dusty Baker, OF, 1984; Coach-1988-92; Manager-1993-2002 Phil Ouellette, C, 1986 Eddie Milner, OF, 1987 Jeffrey Hammonds, OF, 2004 Edgardo Alfonzo, IF, 2005 Steve Finley, OF, 2006 Nate Schierholtz, OF, 2007, 2008-2012 Jose Castillo, IF, 2008 Xavier Nady, OF, 2012 Guillermo Quiroz, 2013 Johnny Monell, C, 2013 Joe Panik, IF, 2014-19 Alex Dickerson, OF, 2020-21

# **13**(14)

Mark Davis, P, 1983-87
Ernie Camacho, P, 1989-90
J.R. Phillips, IF, 1994-95
Charlie Hayes, IF, 1998-99
Edwards Guzman, C/IF, 2001
Edgardo Alfonzo, IF, 2003-04
Omar Vizquel, IF, 2005-08
Jesus Guzman, IF, 2009
Cody Ross, OF, 2010-11
Joaquin Arias, IF, 2012-15
Mike Leake, P, 2015
Ehire Adrianza, IF, 2016
Will Smith, P, 2016-19
Austin Slater, OF, 2020-21

# 14(41)

Don Taussig, OF, 1958
Joe Amalfitano, IF, 1960-61
Dick Phillips, IF, 1962
Jesus Alou, OF, 1963-68
George Foster, OF, 1969-71
Frank Duffy, IF, 1971
Dave Rader, C, 1972-76
Gary Alexander, C, 1976-77
Phil Nastu, P, 1978
Vida Blue, P, 1978-81, 1985-86
Reggie Smith, IF, 1982
Ron Pruitt, C, 1982-83

Atlee Hammaker, P, 1984-90 Mark Dewey, P, 1990 Mike Remlinger, P, 1991 Chris James, OF, 1992 Todd Benzinger, IF, 1993-94 Shawn Barton, P, 1995-96 Trenidad Hubbard, C, 1996 Mark Lewis, IF, 1997 Rey Sanchez, IF, 1998 F.P. Santangelo, IF/OF, 1999 Terrell Lowery, OF, 2000 Ryan Vogelsong, P, 2001 Andres Gallaraga, IF, 2001, 2003 Tony Torcato, OF, 2002 Brian Dallimore, IF, 2004 Jeff Fassero, P, 2005-06 Chad Santos, IF, 2006 Fred Lewis, OF, 2006-10 Mike Fontenot, IF, 2010-11 Francisco Peguero, OF, 2012-2013 Brandon Hicks, IF, 2014 Guillermo Quiroz, C, 2014 Casey McGehee, IF, 2015 Jackson Williams, C, 2015 Trevor Brown, C, 2016 Ryder Jones, IF, 2018 Cristhian Adames, IF, 2019 Scooter Gennett, IF, 2019 Chadwick Tromp, C, 2020-21

# **15**<sub>(17)</sub>

Andre Rodgers, IF, 1958-59
Jose Pagan, IF, 1960-65
Dick Schoffield, IF, 1965-66
Ken Henderson, OF, 1967-72
Jack Clark, OF, 1975
Chris Arnold, IF, 1975-76
Mike Ivie, OF, 1978-81
Bob Brenly, C, 1981-88, Coach, 1992-96
Terry Kennedy, C, 1989
Greg Litton, IF, 1990-91
Jim Davenport, Coach, 1997
Sonny Jackson, Coach, 1997-99, 2002
Doug Mirabelli, C, 2000
Ryan Jensen, P, 2001
Gene Glynn, Coach, 2003-06
Bruce Bochy, Manager, 2007-19
Carlos Beltran, OF, 2011

# 16 (29

Ed Bressoud, IF, 1958-61 Norm Larker, IF, 1963 Jim Ray Hart, IF, 1963-73 Steve Ontiveros, IF, 1973-76 Randy Elliott, OF, 1977 Roger Metzger, IF, 1978-80 Jeff Ransom, C, 1981 Dave Bergman, IF, 1981-83 Fran Mullins, IF, 1984 Harry Spilman, IF, 1986-88 Tony Perezchica, IF, 1988 Terry Kennedy, C, 1990-91 Carlos Alfonso, Coach, 1992 Bobby Bonds, Coach, 1993-96 Ron Perranoski, Coach, 1997-99 Sonny Jackson, Coach, 2000-01 Reggie Sanders, OF, 2002 Jeffrey Hammonds, OF, 2003 Ron Wotus, Coach, 2004 Joe Lefebyre, Coach, 2005-07 Emmanuel Burriss, IF, 2008 Pat Misch, P, 2008 Edgar Renteria, IF, 2009-10 Bruce Bochy, Manager, 2011

Angel Pagan, 2012-16 Phil Nevin, Coach, 2017 Austin Jackson, 0F, 2018 Aramis Garcia, C, 2018-19 Scott Kazmir, P, 2021

## **17** (29

Jim Finigan, IF, 1958 Andre Rodgers, IF, 1960 Charles 'Cap' Peterson, IF/OF, 1962-66 Cesar Gutierrez, IF, 1967 Bob Etheridge, IF, 1967, 1969 Bob Heise, IF, 1970-71 Chris Arnold, IF, 1973-74 Randy Moffitt, P, 1975-81 Bob Tufts, P, 1981 Atlee Hammaker, P, 1982-83 Renie Martin, P, 1983-84 Bob Lacey, P, 1984 Brad Gulden, C, 1986 Mackey Sasser, C, 1987 Kirt Manwaring, C, 1987-90 Kevin Bass, OF, 1991-92 Greg Litton, IF, 1992 Dave Martinez, OF, 1993 Luis Mercedes, OF, 1993 Darryl Strawberry, OF, 1994 J.R. Phillips, IF, 1996 Carlos Alfonso, Coach, 1996-99 Ron Wotus, Coach, 2006-09 Aubrey Huff, IF, 2010-12 Tim Hudson, P, 2014-15 Ruben Tejada, IF, 2016 Gordon Beckham, IF, 2016 José Alguacil, Coach, 2017-19 Justin Viele, Coach, 2020 Jake McGee, P, 2021

## **18**<sub>(26)</sub>

Bill Rigney, Manager, 1958-60, 1976 Bob Farley, IF, 1961 Don Larsen, P, 1962-64 John Pregenzer, P, 1964 Bill Sorrell, OF, 1967 Dave Marshall, OF, 1967-69 Russ Gibson, C, 1970-72 Damaso Blanco, IF, 1973-74 Bill Madlock, IF, 1977-79 Greg Johnson, OF, 1979 Duane Kuiper, IF, 1982-85 Bob Melvin, C, 1986 Francisco Melendez, IF, 1987-88 Bill Bathe, C, 1989-90 Mike Benjamin, IF, 1990-95 Kim Batiste, IF, 1996 Brian Johnson, C, 1997-98 Jay Canizaro, IF, 1999 Russ Davis, IF, 2000-01 Jalal Leach, OF, 2001 Joe Lefebyre, Coach, 2002-04 Moises Alou, OF, 2005-06 Matt Cain, P, 2007-17 Conner Joe, OF, 2019 Drew Smyly, P, 2020 Tommy La Stella, IF, 2021

## **19**<sub>(26)</sub>

Danny O'Connell, IF, 1958 Sam Jones, P, 1959-61 Billy Pierce, P, 1963-64 Frank Johnson, OF, 1966 Ty Cline, OF, 1967-68 Bob Burda, IF, 1969-70 Jim Willoughby, P, 1971-72 Jim Howarth, OF, 1972-74
Von Joshua, OF, 1975-76
Tim Foli, IF, 1977
Al Holland, P, 1979-82
Bill Laskey, P, 1983-85
Roger Mason, P, 1985
Lary Sorenson, P, 1988
James Steels, OF, 1989
Kevin Bass, OF, 1990
Dave Righetti, P, 1991-93;
Coach-2000-06; 2010-11, 2013-17
Mark Portugal, P, 1994-95
Jay Canizaro, IF, 1996
Jim Poole, P, 1996-98
Doug Mirabelli, C, 1999
Kevin Frandsen, IF, 2006-09
Marco Scutaro, IF, 2012-14
Alen Hanson, IF/OF, 2018
Tyler Austin, OF, 2019
Mauricio Dubon, IF, 2019
Gabe Kapler, Manager, 2020-21

## **20** (25)



Daryl Spencer, IF, 1958-59 Don Choate, P, 1960 Dale Long, IF, 1960 Bob Nieman, OF, 1962 Billy Hoeft, P, 1963, Ken Henderson, OF, 1965 Dick Groat, IF, 1967 Bobby Bonds, OF, 1968 Frank Johnson, OF, 1968 Bernie Williams, OF, 1970-72 Glenn Redmon, IF, 1974 Bobby Murcer, OF, 1975 Vic Harris, IF, 1977-78 Joe Strain, IF, 1979-80 Frank Robinson, Manager, 1981-84 Jeffrey Leonard, OF, 1985-87 Phil Garner, IF, 1988 Wendell Kim, Coach, 1989-96 Gene Clines, Coach, 1997-2002 Tony Torcato, OF, 2003 Michael Tucker, OF, 2004-05 Todd Greene, C, 2006 Willie Upshaw, Coach, 2007 Steve Holm, C, 2008 John Bowker, OF, 2009-10

### 

## **21**(42

Don Taussig, OF, 1958 Marshall Renfroe, P, 1959 Ernie Bowman, IF, 1961-63 Gil Garrido, IF, 1964 Jose Cardenal, OF, 1964 Len Gabrielson, OF, 1965 Warren Spahn, P, 1965 Bob Garibaldi, P, 1966 Don Mason, IF, 1968-70

Ed Goodson, IF, 1972-75 Ken Reitz, IF, 1976 Rob Andrews, IF, 1977-79 Guy Sularz, IF, 1980-83 Tom McCraw, Coach, 1984-85 Candy Maldonado, OF, 1986-89 Mike Laga, IF, 1989-90 Darnell Coles, OF, 1991 Royce Clayton, IF, 1991 Kevin Rogers, P, 1992 Paul Faries, IF, 1993 Scott Sanderson, P, 1993 Brad Brink, P, 1994 Deion Sanders, OF, 1995 Shawon Dunston, IF, 1996 Jeff Kent, IF, 1997-2002 Ruben Rivera, OF, 2003 Carlos Valderrama, IF, 2003 Eric Young, IF, 2003 Tony Torcato, OF, 2004-05 Alex Sanchez, OF, 2005 Jason Ellison, OF, 2005-06 Ryan Klesko, IF, 2007 John Bowker, OF, 2008-09 Freddy Sanchez, IF, 2009-2011 Nick Noonan, IF, 2013, 2015 Tony Abreu, IF, 2014 Tyler Colvin, OF, 2014 Conor Gillaspie, IF, 2016-17 Stephen Vogt, C, 2019 Ethan Katz, Coach, 2020 Nick Ortiz, Coach, 2020 Rico Garcia, P, 2020 Joey Bart, C, 2020 Aaron Sanchez, P, 2021

## **22**(30)

Jim King, OF, 1958 Jackie Brandt, OF, 1958-59 Dan O'Connell, IF, 1959 Gaylord Perry, P, 1962 Jack Fisher, P, 1963 Hal Lanier, IF, 1964-71 Jim Rosario, OF, 1972 Damaso Blanco, IF, 1972 Willie Montanez, IF, 1975-76 Jack Clark, OF, 1976-84 David Green, IF, 1985 Will Clark, IF, 1986-93 Osvaldo Fernandez, P, 1996-97 Damon Minor, IF, 2000 Eric Davis, OF, 2001 Jason Schmidt, P, 2002 Manny Aybar, P, 2002 Kurt Ainsworth, P, 2002 Jose Cruz, Jr., OF, 2003 Dustan Mohr, OF, 2004 Mike Matheny, C, 2005-06 Matt Morris, P, 2007 Keiichi Yabu, P, 2008 Eli Whiteside, C, 2009-12 Cole Gillespie, OF, 2013 Roger Kieschnick, OF, 2013 Dan Uggla, IF, 2014 Jake Peavy, P, 2014-16 Christian Árroyo, IF, 2017 Andrew McCutchen, OF, 2018


## **23**<sub>(22)</sub>

Bill White, IF, 1958 Felipe Alou, OF, 1959-63; Manager-2003-06 Jack Hiatt, C, 1965 Ken Henderson, OF, 1965-66 Tito Fuentes, IF, 1967, 1970-74 Clyde King, Manager, 1969-70 Herm Starrette, Coach, 1977-78, 1983-84
Phil Nastu, P, 1979-80
Enos Cabell, IF, 1981
Jose Barrios, P, 1982
Jose Uribe, IF, 1985-92
Steve Scarsone, IF, 1993-96
Dante Powell, OF, 1997
Ellis Burks, OF, 1998-2000
Shawon Dunston, IF, 2001-02
Randy Messenger, P, 2007
Ivan Ochoa, IF, 2008
Ryan Garko, IF, 2009
Ron Wotus, Coach, 2010-14, 2016-20
Jeff Francoeur, OF, 2013
Nori Aoki, OF, 2015
Kris Bryant, IF/OF, 2021

24(1)



**25**<sub>(24)</sub>



Whitey Lockman, IF, 1958
Don Blasingame, IF, 1961
Jim Marshall, IF, 1960-61
Dick Estelle, P, 1964-65
Ollie Brown, OF, 1966-68
Bobby Bonds, OF, 1969-74
Rob Dressler, P, 1975-76
Bobby Murcer, OF, 1976
Phil Nastu, P, 1978
Dave Roberts, P, 1979
Jerry Martin, OF, 1981
Dan Gladden, OF, 1982-83
Ron Pruitt, C, 1982-83
Pat Larkin, P, 1983
Brian Kingman, P, 1983
Mark Calvert, P, 1984
Gene Richards, OF, 1984
Dan Driessen, IF, 1985-86
Mike Aldrete, OF, 1987-88
Tracy Jones, OF, 1989
Pat Sheridan, OF, 1989
Rick Leach, OF, 1990
Mike Felder, OF, 1990
Mike Felder, OF, 1991-92
Barry Bonds, OF, 1993-07

## **26**<sub>(25)</sub>

Dusty Rhodes, OF, 1958-59
Bob Speake, OF, 1958-59
Chuck Hiller, IF, 1961-65
Tito Fuentes, IF, 1965-66
Ron Bryant, P, 1969-70
Floyd Wicker, P, 1971
Dave Kingman, IF-OF, 1971-74
John Montefusco, P, 1975-80
Doyle Alexander, P, 1981
Jeffrey Leonard, OF, 1982-84
Chuck Hensley, P, 1986-87
Jessie Reid, OF, 1987-88
Charlie Hayes, IF, 1989
Mike Benjamin, IF, 1989
Mike Benjamin, IF, 1989
Mike Kingery, OF, 1990-91
Bill Swift, P, 1992-94
Rich Aurilia, IF, 1995
Stephen Mintz, P, 1995
Mark Gardner, P, 1996-01; Coach-2003-17
Jay Witasick, P, 2002
Cory Gearrin, P, 2018
Chris Shaw, OF, 2018-19
Yangervis Solarte, IF, 2019
Anthony DeSclafani, P, 2021

**27**(4)



Hank Sauer, OF, 1958 Bob Schmidt, C, 1959 Jim Hegan, C, 1959 Juan Marichal, P, 1960-73

NUMBER RETIRED (JULY. 10, 1983)

✓JUAN MARICHAL, P, 1960-73 ►

**28**<sub>(29)</sub>

Ruben Gomez, P, 1958
Bilty Loes, P, 1960-61
Gaylord Perry, P, 1962
Bob Garibaldi, P, 1962-63, 1969
Duke Snider, OF, 1964
Joe Gibbon, P, 1966-69
Ron Kline, P, 1969
Jerry Johnson, P, 1971-72
Ed Halicki, P, 1974-80
Mike Rowland, P, 1980-81
Andy McGaffigan, P, 1982-83, 1990
George Riley, P, 1984
Jose Morales, Coach, 1985-88
Bob Knepper, P, 1989-90
Ed Vosberg, P, 1990
Tom Herr, IF, 1991
Cory Snyder, OF, 1992
Kevin Rogers, P, 1993-95
Stan Javier, OF, 1996-99
Juan Melo, IF, 2000
John Vander Wal, OF, 2001
David Bell, IF, 2002
Damian Moss, P, 2003
Lance Niekro, IF, 2003, 2005-07
Wayne Franklin, P, 2004

Randy Messenger, P, 2007 Rajai Davis, OF, 2007-08 Travis Denker, IF, 2008 Buster Posey, C, 2009-19, 2021

**29**<sub>(33)</sub>

Willie Kirkland, OF, 1958-60 Bob Shaw, P, 1964-66 Jack Hiatt, C, 1967 Norm Siebern, IF, 1967 Nate Oliver, IF, 1968 Tito Fuentes, IF, 1969-70 Steve Stone, P, 1972 Mike Phillips, IF, 1973 Bruce Miller, IF, 1974-76 Joe Coleman, P, 1979 Rich Murray, IF, 1980 Alan Fowlkes, P, 1982 Randy Lerch, P, 1983-84 Alex Trevino, C, 1985 Candy Maldonado, OF, 1986 Mike LaCoss, P, 1986-91 Rick Parker, OF, 1991 Steve Hosey, OF, 1992 Dan Carlson, P, 1996-97 Joe Carter, ÓF, 1998 Scott Servais, C, 1999 Bobby Estalella, C, 2000-01 Jason Schmidt, P, 2001-06 Luis Figueroa, IF, 2007 Travis Blackley, P, 2007 Brian Bocock, IF, 2008 Scott McClain, IF, 2008 Jesus Guzman, IF, 2009 Ryan Rohlinger, IF, 2009-11 Bill Hall, IF, 2011 Hector Sanchez, C, 2011-15 Jeff Samardzija, P, 2016-20 Mike Tauchman, OF, 2021

**30**<sub>(20)</sub>



Orlando Cepeda, IF, 1958-66
Billy Hoeft, P, 1966
Mike McCormick, P, 1967
Don Carrithers, P, 1970-73
John Boccabella, C, 1974
Derrel Thomas, IF, 1975-77
John Tamargo, C, 1978-79
Bob Kearney, P, 1979
Chili Davis, OF, 1981-87
Rusty Tillman, OF, 1988
Donell Nixon, OF, 1988-89
Mark Thurmond, P, 1990
Chris James, OF, 1992
Jim McNamara, C, 1992-93
Jim Deshaies, P, 1993
Jamie Brewington, P, 1995
Dan Peltier, IF, 1996
Marcus Jensen, C, 1996-97
Jacob Cruz, OF, 1997-98
Dante Powell, OF, 1998

NUMBER RETIRED (JULY. 25, 1999)

◆ORLANDO CEPEDA, IF, 1958-66▶

## **31**<sub>(28)</sub>

Paul Giel, P, 1958 Billy O'Dell, P, 1960-64 Bob Burda, IF, 1965-66 Cesar Gutierrez, IF, 1967, 1969 Bob Taylor, OF, 1970 Chris Arnold, IF, 1971-72 Garry Maddox, OF, 1972-75 Larry Herndon, OF, 1976-81 John Rabb, C, 1982 Mike Chris, P, 1982-83 Jeff Cornell, P, 1984 Bob Moore, P, 1985 Rick Lancelotti, IF/OF, 1986 Jessie Reid, OF, 1987 Randy Bockus, P, 1987-88 Dennis Cook, P, 1988-89 Don Robinson, P, 1990-91 Jim Pena, P, 1992 J.R. Phillips, IF, 1993 Erik Johnson, IF, 1993-94 Mark Leiter, P, 1995-96 Desi Wilson, IF, 1996 Robb Nen, P, 1998-02 Vinnie Chulk, P, 2006-08 Brad Penny, P, 2009, 2012 Hensley Meulens, Coach, 2010-18 Tyler Anderson, P, 2020 LaMonte Wade Jr., OF, 2021

## **32**(32)

Al Worthington, P, 1958-60 Dave Philley, OF, 1960 Carl Boles, OF, 1962-63 Bill Hands, P, 1965 Ron Bryant, P, 1967, 1971-74 Don Carrithers, P, 1970 Jake Brown, OF, 1975 Tom Heintzelman, IF, 1977-78 Ed Whitson, P, 1979-81 Rich Gale, P, 1982 Mike Vail, OF, 1983 Wallace Johnson, IF, 1983 Mark Calvert, P, 1983 Dan Gladden, OF, 1984-86 Steve Carlton, P, 1986 Craig Lefferts, P, 1987-89 Brad Komminsk, OF, 1990 John Burkett, P, 1990 Rick Parker, OF, 1991 Trevor Wilson, P, 1992-95 Bill Mueller, IF, 1996-2000, 2002 Kurt Ainsworth, P, 2001-02, 2003 Dustin Hermanson, P, 2003-04 Brian Dallimore, IF, 2005 LaTroy Hawkins, P, 2005 Kevin Correia, P, 2006-08 Dave Righetti, Coach, 2009 Ryan Vogelsong, 2011-15 Vin Mazzaro, P, 2016 Steven Okert, P, 2017-18 Craig Albernaz, Coach, 2020 Jason Vosler, IF, 2021

## **33**<sub>(28)</sub>

Jack Sanford, P, 1959-65 Frank Johnson, OF, 1967-68 Ron Hunt, IF, 1968-70 Steve Stone, P, 1971 Jim Barr, P, 1971-78, 1982-83 Bill Bordley, P, 1980-81 Doyle Alexander, P, 1981 Alex Sanchez, OF, 1984
Roger Craig, Manager, 1986-87
Ron Davis, P, 1988
Stuart Tate, P, 1988
Russ Swan, P, 1989
John Burkett, P, 1990-94
Steve Bourgeois, P, 1996
Rich Rodriguez, P, 1996-99
Benito Santiago, C, 2001-03
David Aardsma, P, 2004
Ricky Ledee, OF, 2004
Al Levine, P, 2005
Justin Knoedler, C, 2005
Brian Wilson, P, 2006-07
Aaron Rowand, OF, 2008-11
Charlie Culberson, IF, 2012
Dave Righetti, Coach, 2012-15
Decker, Steve, Coach, 2012-17
Alonzo Powell, Coach, 2018-19
Darin Ruf, OF, 2020-21

## **34**<sub>(29)</sub>

John Orsino, C, 1961-62 Ron Herbel, P. 1963-69 Ed Goodson, IF, 1970-71 John D'Acquisto, P, 1973-76 Terry Cornutt, P, 1977-78 Tom Heintzelman, IF, 1977-78 Pedro Borbon, P, 1979 Bill Bordley, P, 1980 Mike Krukow, P, 1983 Mark Grant, P, 1984 Norm Sherry, Coach, 1986-91 Dave Burba, P, 1992-95 Scott Service, P, 1995 Allen Watson, P, 1996 Glenallen Hill, ÓF, 1997 Ramon Martinez, IF, 1998-2002 Jesse Foppert, P, 2003-05 Daniel Ortmeier, OF, 2005 Steve Kline, P, 2006-07 Billy Sadler, P, 2008 Matt Downs, IF 2010 Darren Ford, OF, 2010-2011 Clay Hensley, P, 2012 Guillermo Moscoso, P, 2013 David Huff, P, 2014 Andrew Susac, C, 2014-15 Chris Stratton, P, 2017-18 Mike Gerber, OF, 2019 Kevin Gausman, P, 2020-21

## **35**<sub>(21</sub>

Pete Burnside, P, 1958 John Fitzgerald, P, 1958 Georges Maranda, P, 1960 Billy Pierce, P, 1962 Frank Linzy, P, 1963, 1965-70 Jerry Johnson, P, 1970 Chris Speier, IF, 1971-77, 1987-89 Art Gardner, OF, 1978 Dennis Littlejohn, C, 1979-80 Tom O'Malley, IF, 1982-84 Chris Brown, IF, 1984-87 Andres Santana, IF, 1990 Steve Decker, C, 1991-92 Larry Carter, P, 1993 Salomon Torres, P, 1993-95 Carlos Valdez, P, 1995 Rich Aurilia, IF, 1996-03, 2007-09 Deivi Cruz, IF, 2004-05 Brett Tomko, P, 2005 Matt Morris, P, 2006 Brandon Crawford, IF, 2011-21

## **36**<sub>(28)</sub>



Joe Shipley, P, 1958 Billy Muffett, P, 1959 Bud Byerly, P, 1959-60 Sherman Jones, P, 1960 Gaylord Perry, P, 1963-71 Jim Howarth, OF, 1971 Sam McDowell, P, 1972 Gary Matthews, OF, 1972-76 Skip James, IF, 1977-78 Jim Dwyer, OF, 1978 Bill North, OF, 1979-81 Dan Schatzeder, P, 1982 Tom McCraw, Coach, 1983 Brad Wellman, IF, 1982-86 Keith Comstock, P, 1987 Dennis Cook, P, 1988 Rafael Novoa, P, 1990 Gil Heredia, P, 1991-92 Steve Reed, P, 1992 Gino Minutelli, P, 1993 Rick Layana, P, 1993 Tony Menendez, P, 1994 Kenny Greer, P, 1995 Shawn Estes, P, 1995 Jay Canizaro, IF, 1996 Armando Rios, IF, 1998 Joe Nathan, P, 1999-2000, 2002-03 A.J. Pierzynski, C, 2004

## NUMBER RETIRED (JULY. 23, 2005) ◆GAYLORD PERRY, P, 1963-71 ►

## **37**<sub>(34)</sub>

Stu Miller, P, 1958-62 Masanori Murakami, P, 1965 Ray Sadecki, P, 1966-69 Steve Whitaker, OF, 1970 Frank Johnson, OF, 1970 Mike Caldwell, P, 1974-76 Ed Plank, P, 1978-79 Jeff Ransom, C, 1983 Randy Gomez, C, 1984 Kelly Downs, P, 1986-92 Andy Allanson, C, 1993 Terry Bross, P, 1993 Chris Hook, P, 1995-96 Joe Roa, P, 1997 John Johnstone, P, 1997 Miguel Del Toro, P, 1999 Damon Minor, OF, 2001-02 Alberto Castillo, C, 2003 Brian Cooper, P, 2004 Merkin Valdez, P, 2004 Jack Taschner, P, 2005-08 Matt Downs, IF, 2009 Dan Runzler, P, 2009 Todd Wellemeyer, P, 2010 Chris Stewart, C, 2011 Hensley Meulens, Coach, 2012 Dan Otero, P, 2012-13

Kensuke Tanaka, IF, 2013 Adam Duvall, IF, 2014 Kelby Tomlinson, IF, 2015-18 Drew Pomeranz, P, 2019 Joey Rickard, 0F, 2019-20 Tyler Chatwood, P, 2021 Matt Wisler, P, 2021

**38**(29)

Joe Shipley, P, 1958 Gordon Jones, P, 1958-59 Billy Loes, P, 1960 Manuel Mota, OF, 1962 Bob Hendley, P, 1964-65 Bob Priddy, P, 1965-66 Wes Westrum, Coach, 1968 Lee Pitlock, P, 1970 Steve Hamilton, P, 1971 Elias Sosa, P, 1972-74 Horace Speed, OF, 1975 Greg Minton, P, 1977-87 Roger Craig, Manager, 1988-92 Rikkert Faneyte, OF, 1993-94 Pat Gomez, P, 1994-95 Jose Bautista, P, 1995-96 Jeff Ball, IF, 1998 Aaron Fultz, P, 2000-02 Jim Brower, P, 2003-05 Brandon Puffer, P, 2005 Matt Kinney, P, 2005 Justin Knoedler, C, 2006 Mike Stanton, P, 2006 Brian Wilson, P 2008-2012 Heath Hembree, P, 2013 Michael Morse, OF, 2014, 2017 Brett Bochy, P, 2015 Grant Green, IF, 2016 Tyler Beede, P, 2018-19, 2021

**39**<sub>(30)</sub>

Leon Wagner, OF, 1958 Curt Barclay, P, 1958-59 Eddie Fisher, P, 1959, 1961 Dick LeMay, P, 1961-62 Randy Hundley, C, 1964-65 Lindy McDaniel, 1966-68 Bill Monbouquette, P, 1968 Frank Reberger, P, 1970-72 Randy Moffitt, P, 1972-75 Bob Knepper, P, 1976-80 Tom O'Malley, IF, 1982 Renie Martin, P, 1982 Mike Krukow, P, 1983-89 Tony Perezchica, IF, 1990-91 Ted Wood, OF, 1991-93 Paul Faries, IF, 1994 Rikkert Faneyte, OF, 1994 Allen Watson, P, 1996 Roberto Hernandez, P, 1997 Steve Reed, P, 1998 Pedro Feliz, IF, 2000-03 Todd Linden, OF, 2004-07 LaTroy Hawkins, P, 2005 Guillermo Rodriguez, C, 2007 Roberto Kelly, Coach, 2008-16 Justin Ruggiano, OF, 2017 Carlos Moncrief, OF, 2017 Rick Schu, Coach, 2018-19 Rico García, P, 2020 Thairo Estrada, IF, 2021


40(21)

Mike McCormick, P, 1958-62, 1967-70 John Pregenzer, P, 1963 Ozzie Virgil, IF/Coach, 1966 John Cumberland, P, 1970-72 Tom Bradley, P, 1973-75
John Curtis, P, 1977-79
Al Hargesheimer, P, 1980-81
Jose Barrios, OF, 1982
Mark Dempsey, P, 1982
Dave LaPoint, P, 1985
Juan Berenguer, P, 1985
Juan Berenguer, P, 1986
John Burkett, P, 1987
Don Robinson, P, 1987-89
Steve Bedrosian, P, 1989-90
Bud Black, P, 1991-94
Mark Dewey, P, 1995-96
Wilson Alvarez, P, 1997
Jason Christiansen, P, 2001-05
Doug Clark, OF, 2005
Daniel Ortmeier, OF, 2006-08
Madison Bumgarner, P, 2009-19

**41**<sub>(25)</sub>

Ramon Monzant, P, 1958, 1960
Matty Alou, OF, 1960-65
Don Mason, IF, 1966-68
Mike Davison, P, 1969-70
Miguel Puente, P, 1970
Jim Howarth, OF, 1971
Don Rose, P, 1974
Greg Minton, P, 1975
Darrell Evans, IF, 1976-83
Scot Thompson, IF, 1984-85
Mike Woodard, IF, 1985-87
John Burkett, P, 1987
Dave Henderson, OF, 1987
Trevor Wilson, P, 1988-91
Bryan Hickerson, P, 1991-94
Sergio Valdez, P, 1995
Scott Linebrink, P, 2000
Chad Zerbe, P, 2000-03
Brad Hennessey, P, 2004-08
Jeremy Affeldt, P, 2009-15
Mark Melancon, P, 2017-19
Wilmer Flores, IF, 2020-21

42(15)



Marv Grissom, P, 1958
Joe Shipley, P, 1960
Bob Bolin, P, 1961-69
John Morris, P, 1972
Jim Willoughby, P, 1973-74
Greg Minton, P, 1976-77
Terry Cornutt, P, 1978
Milt May, C, 1980
John Van Ornum, Coach, 1981-84
Jack Mull, Coach, 1985
Bill Fahey, Coach, 1986-91
Mike Jackson, P, 1992-94
John Roper, P, 1995
Keith Williams, OF, 1996
Kirk Rueter, P, 1996-97

NUMBER RETIRED BY MLB (1997)

◆JACKIE ROBINSON, IF, 1947-56▶

43(36)

Johnny Antonelli, P, 1958-60 Bob Barton, C, 1965 Don Landrum, OF, 1966 Ken Henderson, OF, 1967 Rich Robertson, P. 1967-68 Jim Rosario, OF, 1971-72 Charlie Williams, P, 1972 John Morris, P, 1973-74 Steve Barber, P, 1974 Glenn Adams, OF, 1975-76 Tom Griffin, P, 1979-81 Scott Garrelts, P, 1982-83 Gary Rajsich, OF, 1985 Dave Dravecky, P, 1987-89 Carl Bottenfield, P. 1994 Jeff Juden, P, 1996 Rene Arocha, P, 1997 Danny Darwin, P. 1997-98 Jerry Spradlin, P, 1999 Ryan Jensen, P, 2001, 2002-03 Brian Boehringer, P, 2001 Sidney Ponson, P, 2003 Dave Burba, P, 2004 Matt Cain, P, 2005-06 Geno Espineli, P, 2008 Alex Hinshaw, P, 2009-10 Orlando Cabrera, IF, 2011 Dan Otero, P, 2012 Sandy Rosario, P, 2013 Jake Peavy, P, 2014 Brett Bochy, P, 2014 Justin Maxwell, OF, 2015 Kevin Frandsen, IF, 2015 Tim Federowicz, C, 2017 Curt Young, Coach, 2018-19 Tyler Heineman, C, 2020

44(3)



Don Johnson, P, 1958 Ray Crone, P, 1958 Willie McCovey, IF/OF,1959-73, 1977-80

45 (28)

Dom Zanni, P, 1958-59 {#51-1958} Nick Testa, Coach, 1958 {#47-1958} Jim Duffalo, P, 1961-65 Bill Henry, P, 1965-68 Rich Robertson, P, 1969-71 Dave Kingman, OF, 1971 Frank Riccelli, P, 1976 Terry Whitfield, OF, 1977-80 Bill Laskey, P, 1982 {#19-1983-85} Rob Deer, OF, 1984-85 Terry Mulholland, P, 1986, 1988-89, 1995, 1997 {#46-1995} Jim Weaver, OF, 1989 Francisco Olivares, P, 1990-92 Mark Carreon, OF/IF, 1993-96 Dean Hartgraves, P, 1998 Chris Brock, P, 1999 {#51-1998} Todd Worrell, P, 2001-03, 2006 Tyler Walker, P, 2004-05, 2007-08 Justin Miller, P, 2009 Dan Runzler, P, 2010-12 Travis Ishikawa, IF/OF, 2014-15 Aleiandro DeAza, OF, 2015 Matt Moore, P, 2016-17 Derek Holland, P, 2018-19 Kyle Barraclough, P, 2019 Andrew Bailey, Coach, 2020 Brian Bannister, Coach, 2020 Caleb Baragar, P, 2021

## **46**(21)

Joe Shipley, P, 1959 Larry Jansen, Coach, 1961-71 Andy Gilbert, Coach, 1972 Gary Lavelle, P, 1974-84 Jim Gott, P, 1985 Jon Perlman, P, 1987 Craig Colbert, C, 1992-93 Steve Frey, P, 1994-95 Terry Mulĥolland, P, 1995 Rich DeLucia, P, 1996 Kirk Rueter, P, 1997-05 Dave Righetti, Coach, 2006-08 Bob Howry, P, 2009 Santiago Casilla, P, 2010-16 Drew Štubbs, OF, 2017 Orlando Calixte, IF, 2017 Abiatal Avelino, IF, 2018 Corban Joseph, IF, 2019 Pat Vednitte, P, 2019 Justin Smoak, IF, 2020 Zack Littell, P, 2021

## **47**<sub>(23)</sub>

Nick Testa, C, 1958 Bob Etheridge, IF, 1967 (#17-1969) Nestor Chavez, P, 1967 Don McMahon, P, 1969-72; Coach, 1973-75, 1980-82 Bill Faul, P, 1970 Lynn McGlothen, P, 1977-78 Dennis Littlejohn, C, 1978 Frank Williams, P, 1984-86 Joe Price, P, 1987-89 Steve Decker, C, 1990 Dan Quisenberry, P, 1990 Rod Beck, P, 1991-97 Jose Mesa, P, 1998 Felix Rodriguez, P, 1999-04 David Aardsma, P, 2004 Scott Eyre, P, 2005 Tyler Walker, P, 2006 Scott Munter, P, 2007 Merkin Valdez, P, 2008-09 Chris Ray, P, 2010 Eric Surkamp, P, 2011-2013 Jarrett Parker, OF, 2015 Johnny Cueto, P, 2016-21

## 48(22)

Jim Constable, P, 1958, 1963 Leon Wagner, OF, 1958-59 Al Stanek, P, 1963 Ollie Brown, OF, 1965 Rich Robertson, P, 1966 Sam McDowell, P, 1972-73
Butch Metzger, P, 1974
Fred Breining, P, 1980-83
Bob Miller, Coach, 1985
Roger Mason, P, 1986
Rick Reuschel, P, 1987-91
Paul McClellan, P, 1991
Pat Rapp, P, 1992 {
Dick Pole, Coach, 1993-97
Russ Ortiz, P, 1998-2002, 2007
Matt Herges, P, 2003-05
Jack Taschner, P, 2005
Jamey Wright, P, 2006
Erick Threets, P, 2008
Pablo Sandoval, IF-C, 2008-14, 2017-20
Steven Okert, P, 2016-17
Jose Alvarez, P, 2021

## 49(19)

Felipe Alou, OF, 1958 Ron Bryant, P, 1967 Jim Johnson, P, 1970 Rich Robertson, P, 1971 Charlie Williams, P. 1972-78 Max Venable, OF, 1979-83 Jeff Robinson, P, 1984-87 Jeff Brantley, P, 1988-93 Tom Lampkin, C, 1995-96 Pat Rapp, P, 1997 John Johnstone, P, 1998-2000 Scott Eyre, P, 2002-04 Armando Benitez, P, 2005-07 Clay Timpner, OF, 2008 Joe Martinez, P, 2009-10 Javier Lopez, P, 2010-16 Chris Marrero, OF, 2017 Sam Dyson, P, 2017-19 Jaylin Ďavis, ÓF, 2019-21

## **50**<sub>(21</sub>

Bob Schroder, IF, 1965 John Montefusco, P, 1974 Jeff Stember, P, 1980 Scott Garrelts, P, 1983-91 Greg Brummett, P, 1993 William VanLandingham, P, 1994-97 Julian Tavarez, P, 1998-99 Manny Aybar, P, 2002-03 Alberto Castillo, C, 2003 Kevin Correia, P, 2003 Todd Linden, OF, 2003 Brett Tomko, P, 2004-05 Eliezer Alfonzo, C, 2006-08 Matt Palmer, P, 2008 Conor Gillaspie, IF, 2008, 2011-12 Jose Mijares, P, 2012-13 Matt Duffy, IF, 2014-15 Ryan Lollis, OF, 2015 Ty Blach, P, 2016-19 Fernando Abad, P, 2019 Kai Correa, Coach, 2020-21

## **51**<sub>(21</sub>

Tommy Toms, P, 1975-77 Matt Nokes, C, 1985 Jim Gott, P, 1985-87 Rick Parker, OF, 1990 Greg Booker, P, 1990 Willie McGee, OF, 1991-94 Enrique Burgos, P, 1995 Doug Creek, P, 1996-97 Chris Brock, P, 1998 Jerry Spradlin, P, 1999 Ryan Vogelsong, P, 2000 Troy Brohawn, P, 2002 Brian Powell, P, 2003 Noah Lowry, P, 2004-08 Randy Johnson, P, 2009 Justin Christian, OF, 2011-12 Eric Hacker, P, 2012 Jake Dunning, P, 2013-14 Erik Cordier, P, 2014 Mac Williamson, OF, 2015-19 Conner Menez, P, 2019-21

## **52**(21

Chris Bourjos, OF, 1980 Mark Grant, P, 1986-87 Russ Swan, P, 1989-90 Larry Carter, P, 1993 Jeff Reed, C, 1993-95 Julian Tavarez, P, 1997 Alvin Morman, P, 1998 Felipe Crespo, IF, 2000-01 Trey Lunsford, C, 2002-03 Justin Knoedler, C, 2004 Brian Cooper, P, 2005 Scott Atchison, P, 2007 Alex Hinshaw, P, 2008 Brandon Medders, P, 2009-10 Ramon Ramirez, P, 2010-11, 2013 Yusmeiro Petit, P, 2012-15 Miguel Gomez, IF, 2017-18 Michael Reed, OF, 2019 Dany Jimenez, P, 2020 Ethan Katz, Coach, 2020 Dominic Leone, P, 2021

## **53**(16

Mike Rowland, P, 1980
Alan Fowlkes, P, 1982
Colin Ward, P, 1985
Eric Gunderson, P, 1990-91
Joe Rosselli, P, 1995
Keith Foulke, P, 1997
Orel Hershiser, P, 1998
Kevin Correia, P, 2003-05
Leo Estrella, P, 2004
Jonathan Sanchez, P, 2006-08
Denny Bautista, P, 2010
Melky Cabrera, 0F, 2012
Ehire Adrianza, IF, 2013-14
Chris Heston, P, 2014-16
Austin Slater, 0F, 2017-19
Trevor Cahill, P, 2020

## **54**(

Angel Escobar, P, 1988 Rich Gossage, P, 1989 Tim Scott, P, 1996 Kevin Walker, P, 2004 Scott Munter, P, 2005-06-07 Sergio Romo, P, 2008-16 Reyes Moronta, P, 2017-19, 2021

## **55**(6)

Gordie MacKenzie, Coach, 1986-88 Randy O'Neal, P, 1990 Rich Monteleone, P, 1994 Shawn Estes, P, 1996-2001 Luis Pujols, Coach, 2003-06 Tim Lincecum, P, 2007-15

## **56**(18)

Pete Falcone, P, 1975
Frank Funk, Coach, 1976
Joe Pittman, IF, 1984
Andres Santana, IF, 1991-93
Dax Jones, OF, 1996
Alan Embree, P, 1999-01
Dante Powell, OF, 2001
Jason Ellison, OF, 2003-05
Dan Giese, P, 2007
Osiris Matos, P, 2008
Ryan Sadowski, P, 2009
Andres Torres, OF, 2010-11, 2013
Travis Blackley, P, 2012
Gary Brown, OF, 2014
Trevor Brown, C, 2015
Albert Suarez, P, 2016-17
Tony Watson, P, 2018-20, 2021
Zack Littell, P, 2021

## **57**(16)

Doug Henry, P, 1997, 2000 Ben Weber, P, 2000 Jerome Williams, P, 2003-05 Julio Ramirez, OF, 2005 Eugenio Velez, OF, 2007 Ryan Rohlinger, IF, 2008 Jonathan Sanchez, P, 2009-11 Francisco Peguero, OF, 2012-Chad Gaudin, P, 2013 Juan Gutierrez, P, 2014 Mike Broadway, P, 2015-16 Matt Reynolds, P, 2016 Bryan Morris, P, 2017 Dan Slania, P, 2017 Dereck Rodriguez, P, 2018-20 Alex Wood, P, 2021

## **58**(5)

Roger Samuels, P, 1988 Denny Sommers, Coach, 1993-94 Bill Hayes, Coach, 2007-17 Pierce Johnson, P, 2018 Trevor Gott, P, 2019-20

## **59**(13)

Rick Rodriguez, P, 1990
Juan Lopez, Coach, 1996-2002
Jeremy Accardo, P, 2005-06
Justin Knoedler, C, 2005
Billy Sadler, P, 2005
Andres Torres, OF, 2009
Guillermo Mota, P, 2010-12
Mike Kickham, P, 2013
Cody Hall, P, 2015
Neil Ramirez, P, 2017
Kyle Crick, P, 2017
Andrew Suárez, P, 2018-20
John Brebbia, P, 2021

## **60**<sub>(12)</sub>

Dave Heaverlo, P, 1975-77 Russ Ortiz, P, 1998 Francisco Santos, IF-OF, 2003 Noah Lowry, P, 2003 Brian Dallimore, IF, 2004 Justin Knoedler, C, 2006 Erick Threets, P, 2007 Waldis Joaquin, P, 2009-11 Hunter Strickland, P, 2014-18 Travis Bergen, P, 2019 Wandy Peralta, P, 2019-21 Joey Bart, C, 2021

## **61**<sub>(6)</sub>

Livan Hernandez, P, 1999-2002 Shane Loux, P, 2012 Josh Osich, P, 2015-18 Burch Smith, P, 2019 Nick Vincent, P, 2019 Rob Brantly, C, 2020 Luis Basabe, 0F, 2020

## **62**(5)

Wilson Delgado, IF, 1996-97,1999-2000 Cory Gearrin, P, 2015-17 D.J. Snelten, P, 2018 Ray Black, P, 2018-19 Logan Webb, P, 2019-21

## **63**(6)

Jean Machi, P, 2012-15 Ryder Jones, IF, 2017 Williams Jerez, P, 2019 Donnie Ecker, Coach, 2020 Nick Tropeano, P, 2021 Jose Quintana, P, 2021

## 64(4)

Manny Aybar, P, 2002 Derek Law, P, 2016-18 Shaun Anderson, P, 2019-20 Jimmie Sherfy, P, 2021

## **65**(5)

Steve Soderstrom, P, 1996 Steve Edlefsen, P, 2011-2012 Sam Coonrod, P, 2019-20 Skye Bolt, OF, 2021 Jay Jackson, P, 2021

## **66**<sub>(5)</sub>

Doug Mirabelli, C, 1996-97 Gorkys Hernandez, OF, 2016-17 Jose Valdez, P, 2018 Andrew Triggs, P, 2020 Jarlin Garcia, P, 2021

## **67**<sub>(3)</sub>

Todd Linden, OF, 2003 Roberto Gomez, P, 2017-18 Sam Selman, P, 2019-21

## **68**(4)

Xavier Nady, OF, 2012 Chris Stratton, P, 2016 Casey Kelly, P, 2018 Zach Green, IF, 2019

## **70**<sub>(5)</sub>

Willie Upshaw, Coach, 2005-06 Justin Christian, OF, 2011 Joe Lefebvre, Coach, 2012 George Kontos, P, 2012-17 Joe McCarthy, OF, 2020

## **71**<sub>(2</sub>

Pat Misch, P, 2006-07 Tyler Rogers, P, 2019-21

**72**<sub>(1</sub>

Luis Aquino, P, 1995

**73**<sub>(2</sub>

Caleb Baragar, P, 2020 Sammy Long, P, 2021

**74**<sub>(2)</sub>

Joe Nathan, P, 2016 Jandel Gustave, P, 2019

**75**<sub>(3)</sub>

Barry Zito, P, 2007-13 Enderson Franco, P, 2019 Camilo Doval, P, 2021

**76**<sub>(3</sub>

Rob Brantly, C, 2020 Jarlín García, P, 2020 Kervin Castro, P, 2021

**77**<sub>(2)</sub>

Matt Herges, Coach, 2018-19 Justin Viele, Coach, 2021

**78**(1)

Gregory Santos, P, 2021

**79**<sub>(2)</sub>

Jean Machi, P, 2012 Nick Ortiz, Coach, 2020-21

**82**(1)

Donnie Ecker, Coach, 2021

**84**(1

Andrew Bailey, Coach, 2021

**87**<sub>(2</sub>

Dan Otero, P, 2012 J.P. Martinez, Coach, 2021

88(1)

Dustin Lind, Coach, 2020-21

**91**<sub>(1</sub>

Mark Hallberg, Coach, 2020-21

**92**<sub>(1)</sub>

Alyssa Nakken, Coach, 2020-21

## All-Time Playing Roster (1883-2021, 1,862 total players)

**A**(54)

Aardsma, David, P, 2004 Abad, Fernando, P, 2019 Abernathy, Virgil, P, 1946-47 Abreu, Tony, IF, 2013-14 Accardo, Jeremy, P, 2005-06 Adames, Cristhian, IF, 2019 Adams, Ace, P, 1941-46 Adams, Glenn, OF, 1975-76 Adams, Rick, IF, 1985 Adrianza, Ehire, IF, 2013-16



Affeldt, Jeremy, P, 2009-15 Ainsmith, Eddie, C, 1924 Ainsworth, Kurt, P, 2001-2003 Aldrete, Mike, IF, 1986-88 Aldridge, Vic, P, 1928 Alexander, Doyle, P, 1981 Alexander, Gary, C, 1975-77 Alfonzo, Edgardo, IF, 2003-05 Alfonzo, Eliezer, C, 2006-08 Allanson, Andy, C, 1993 Allen, Ethan, OF, 1930-32 Allen, Johnny, P, 1943-44 Allen, Myron, P, 1883 Alou, Felipe, OF, 1958-63 Alou, Jesus, OF, 1963-68 Alou, Matty, OF, 1960-65 Alou, Moises, OF, 2005-06 Altherr, Aaron, OF, 2019 Alvarez, Jose, P, 2021 Alvarez, Wilson, P, 1997 Amalfitano, Joey, IF, 1954-55,1960-61 Ames, Leon, P, 1903-13 Anderson, Dave, IF, 1990-91 Anderson, Fred, P, 1916-18 Anderson, Shaun, P, 2019-20 Anderson, Tyler, P, 2020 Andrews, Hub, P, 1947-48 Andrews, Nate, P, 1956 Andrews, Rob, IF, 1977-79 Antonelli, Johnny, P, 1954-60 Aoki, Nori, OF, 2015 Aquino, Luis, P, 1995 Aragon, Jack, PH, 1941 Arias, Joaquin, IF, 2012-15 Arnold, Chris, IF, 1971-76 Arnovich, Morris, OF, 1941 Arocha, Rene, P, 1997 Arroyo, Christian, IF, 2017 Atchison, Scott, P, 2007 Aurilia, Rich, IF, 1995-2003, 2007-09 Austin, Tyler, IF, 2019 Avelino, Abiatal, IF, 2018-19 Aybar, Manny, P, 2002-03 Ayers, Bill, P, 1947

**B** (187)

Babb, Charley, IF, 1903 Babington, Charlie, OF, 1915 Bader, Lore, P, 1912 Bailey, Cory, P, 1997-98 Bailey, Ed, C, 1961-63, 1965 Bailey, Mark, C, 1990, 1992 Bain, Loren, P, 1945 Baird, Al, IF, 1917 Baird, Doug, IF, 1920 Baker, Dusty, OF, 1984 Baker, Howard, IF, 1915 Baker, Tom, P, 1937-38 Baldwin, Harry, P, 1924-25 Baldwin, Mark, P, 1893 Ball, Jeff, IF, 1998 Bamberger, George, P, 1951-52 Bamberger, Hal, OF, 1948 Bancroft, Dave, IF, 1920-23, 1930 Bannon, Tom, OF, 1895-96 Baragar, Caleb, P, 2020-21 Barber, Steve, P, 1974 Barclay, Curt, P, 1957-59 Barna, Herbert, OF, 1941-43 Barnes, Jesse, P, 1918-23 Barnes, Virgil, P, 1919-28 Barraclough, Kyle, P, 2019 Barr, Bob, P, 1891 Barr, Jim, P, 1971-78, 1982-83 Barrios, Jose, OF, 1982 Barry, Shad, OF, 1908 Bart, Joey, C, 2020-21 Bartell, Dick, IF, 1935-46 Barthelson, Bob, P, 1944 Bartley, Bill, P, 1903 Barton, Bob, C, 1965-69 Barton, Shawn, P, 1995-96 Basabe, Luis, OF, 2020 Bass, Kevin, OF, 1990-92 Bassett, Charley, IF, 1890-1902 Bathe, Bill, C, 1989-90 Batiste, Kim, IF, 1996 Battam, Larry, IF, 1895 Bautista, Denny, P, 2010 Bautista, Jose, P, 1995-96 Bean, Joe, IF, 1902 Beatty, Des, IF, 1914 Becannon, James, P, 1887 Beck, Rod, P, 1991-97 Becker, Beals, F, 1910-12 Becker, Marty, OF, 1915 Beckham, Gordon, IF, 2016 Beckley, Jake, IF, 1896-97 Bedrosian, Steve, P, 1989-90 Beecher, LeRoy, P, 1907-08 Beede, Tyler, P, 2018-19, 2021 Beggs, Joe, P, 1947-48 Begley, Ed, P, 1884 Begley, Gene, C, 1886 Behrman, Hank, P, 1949 Bell, David, IF, 2002 Bell, Herman, P, 1932-34 Belt, Brandon, IF, 2011-21 Beltran, Carlos, OF, 2011 Benard, Marvin, OF, 1995-2003 Benitez, Armando, P, 2005-07 Benjamin, Mike, IF, 1989-95 Bentley, Jack, P, 1923-27 Benton, Larry, P, 1927-30 Benton, Rube, P, 1915-21 Benzinger, Todd, 1B, 1993-95 Berenguer, Juan, P, 1986 Bergen, Travis, P, 2019

Berger, Wally, OF, 1937-38 Bergman, Dave, IF, 1981-83 Berly, Jack, P, 1931 Bernard, Curt, OF, 1900-01 Berres, Ray, C, 1942-45 Berry, Joe, IF, 1921-22 Berryhill, Damon, C, 1997 Bertell, Dick, C, 1965 Bescher, Bob, OF, 1914 Blach, Ty, P, 2016-19 Black, Buddy, P, 1991-94 Black, Ray, P, 2018-19 Blackley, Travis, P, 2007, 2012 Blaemire, Rae, C, 1941 Blanco, Damaso, IF, 1972-74 Blanco, Gregor, OF, 2012-15, 2018 Blasingame, Don, IF, 1960-61 Blattner, Buddy, IF, 1946-48 Blaylock, Marv, IF, 1950 Blewitt, Bob, P, 1902 Blue, Vida, P, 1978-81, 1985-86 Blume, Clint, P, 1922-23 Boccabella, John, C, 1974 Bochy, Brett, P, 2014-15 Bockus, Randy, P, 1986-88 Bocock, Brian, IF, 2008 Boehringer, Brian, P, 2001 Boles, Carl, OF, 1962 Bolin, Bobby, P, 1961-69 Bolt, Skye, OF, 2021 Bonds, Barry, OF, 1993-2007 Bonds, Bobby, OF, 1968-74 Bonura, Zeke, IF, 1939 Boney, Hank, P, 1927 Booker, Greg, P, 1990 Boone, Ike, OF, 1922 Borbon, Pedro, P. 1979 Bordley, Bill, P, 1980 Boswell, Andy, P, 1895 Bottenfield, Kent, 1994 Bourgeois, Steven, P, 1996 Bourjos, Chris, OF, 1980 Bowen, Chick, OF, 1919 Bowen, Sutherland, P, 1896 Bowerman, Frank, C, 1900-07 Bowker, John, OF, 2008-2010 Bowman, Bob, P, 1941 Bowman, Ernie, IF, 1961-63 Bowman, Joe, P, 1934 Bowman, Roger, P, 1949-52 Boyle, Jack, C, 1892 Boyle, Jim, C, 1926 Bradford, Vic, OF, 1943 Bradley, Tom, P, 1973-75 Brain, Dave, IF, 1908 Brainard, Fred, IF, 1914-16 Brandt, Jackie, OF, 1956, 1958-59 Brantley, Jeff, P, 1988-1993 Brantly, Rob, C, 2020 Brebbia, John, P, 2021 Breining, Fred, P, 1980-83 Brenly, Bob, C, 1981-1988, 1989 Brennan, Don, P, 1937 Bresnahan, Roger, C, 1902-08 Bressoud, Ed, IF, 1956-61 Brewer, Jack, P, 1944-46 Brewington, Jamie, P, 1995 Bridwell, Al, IF, 1908-11 Brink, Brad, 1994 Broadway, Mike, P, 2015-16 Brock, Chris, 1998-99 Brodie, Steve, OF, 1902 Brohawn, Troy, P, 2002 Brondell, Ken, P, 1944 Bross, Terry, P, 1993

Brouthers, Dan, IF, 1904 Brower, Jim, P, 2003-05 Brown, Chris, IF, 1984-87 Brown, Eddie, IF, 1920-21 Brown, Gary, OF, 2014 Brown, Jake, OF, 1975 Brown, Jim, P, 1884 Brown, Jumbo, P, 1937-42 Brown, Ollie, OF, 1965-68 Brown, Trevor, C, 2015-16 Brown, Willard, C, 1887-89 Browne, George, OF, 1902-07 Brummett, Greg, P, 1993 Bryant, Kris, IF/OF, 2021 Bryant, Ron, P, 1967, 1969-74 Buckeye, Garland, P, 1928 Buckley, Dick, C, 1890-91 Budnick, Mike, P, 1946-47 Buelow, Charlie, IF, 1901 Bumgarner, Madison, P, 2009-19 Burba, Dave, P, 1992-95, 2004 Burda, Bob, IF, 1965-66, 1969-70 Burgos, Enrique, P, 1995 Burke, Eddie, OF, 1892-95 Burke, Frank, OF, 1906 Burke, John, OF, 1902 Burkett, Jesse, OF, 1890 Burkett, John, P, 1987, 1990-94 Burks, Ellis, OF, 1998-2000 Burns, George, OF, 1911-21 Burns, Thomas, OF, 1895 Burnside, Pete, P, 1955, 1957-58 Burrell, Pat, OF, 2010-11 Burrell, Frank, C, 1891 Burriss, Emmanuel, IF, 2008-12

Bush, Joe, P, 1927 Butler, Brett, OF, 1988-90 Butler, Frank, OF, 1895 Byerly, Bud, P, 1959-60 Byrd, Marlon, OF, 2015

### **(**135)

Cabell, Enos, IF, 1981 Cabrera, Melky, OF, 2012 Cabrera, Orlando, IF, 2011 Cadore, Leon, P, 1924 Cahill, Trevor, P, 2020 Cain, Matt, P, 2005-17 Calderone, Sam, C, 1950, 1953 Caldwell, Mike, P, 1974-76 Calixte, Orlando, IF, 2017 Callahan, Jim, OF, 1902 Calvert, Mark, P, 1983-84 Camacho, Ernie, P, 1989-90 Campfield, Sal, P, 1896 Canizaro, Jay, IF, 1996, 99 Cantwell, Ben, P, 1927-28, 1937 Carden, John, P, 1946 Cardenal, Jose, OF, 1963-64 Carey, Roger, IF, 1887 Carlson, Dan, P, 1996-97 Carlton, Steve, P, 1986 Carpenter, Bob, P, 1940-42, 1946-47 Carreon, Mark, OF, 1993-96 Carrick, Bill, P, 1898-1900 Carrithers, Don, P, 1970-73 Carsey, Wilfred, P, 1899 Carter, Blackie, OF, 1925-26 Carter, Gary, C, 1990 Carter, Joe, OF, 1998

Carter, Larry, P, 1992-93 Casali, Curt, C, 2021 Caskin, Ed, IF, 1883-84, 1886



Casilla, Santiago, P, 2010-16 Castillo, Alberto, C, 2003 Castillo, Jose, IF, 2008 Castleman, Clydell, P, 1934-39 Castleman, Foster, IF, 1954-57 Castro, Kervin, P, 2021 Causey, Cecil, P, 1918-22 Cepeda, Orlando, IF, 1958-66 Chagnon, Leon, P, 1935 Chaplin, James, P, 1928-31 Chase, Hal, IF, 1919 Chase, Ken, P, 1943 Chatwood, Tyler, P, 2021

### **ALL-TIME GIANTS COACHES (1900-2021)**


Aguacil, Jose, 2017-19 Aguacit, 308e, 2017-17 Albernaz, Craig, 2020-21 Alfonso, Carlos, 1992, 1997-99 Amalfitano, Joe, 1972-75 Bailey, Andrew, 2020-21 Baker, Dusty, 1988-92 Bancroft, Dave, 1930-32 Bannister, Brian, 2020-21 Benson, Vern, 1980 Bonds, Bobby, 1993-96 Brenly, Bob, 1992-95 Bresnahan, Roger, 1925-28 Bridges, Rocky, 1985 Bristol, Dave, 1978-79 Buford, Don, 1981-84 Burkett, Jesse, 1921 Burns, George, 1931 Clarke, Tommy, 1932-35, 1938 Clines, Gene, 1997-02 Correa, Kai, 2020-21 Davenport, Jim, 1970, 1976-82, 1996 Decker, Steve, 2015-17 Dolan, Cozy, 1922-24 Ecker, Donnie, 2020-21 Evers, Johnny, 1920 Fahey, Bill, 1986-91 Fitzsimmons, Freddie, 1949-55 Flannery, Tim, 2007-2014 Fox, Charlie, 1965-68 Franks, Herman, 1949-55, 1958, 1964 Frisch, Frankie, 1949 Funk, Frank, 1976 Gardner, Mark, 2003-17 Gilbert, Andy, 1972-75 Glynn, Gene, 2003-14 Gowdy, Hank, 1947-48 Hallberg, Mark, 2020-21 Haller, Tom, 1977-79 Hartley, Grover, 1946

Hartnett, Gabby, 1941 Hayes, Bill, 1999-17 Henrich, Tommy, 1957 Herges, Matt, 2018-19 Hiller, Chuck, 1985 Hiller, Chuck, 1785 Jackson, Travis, 1939-40, 1947-48 Jackson, Sonny, 1997-02 Jansen, Larry, 1954, 1961-71 Jennings, Hughie, 1921-25 Jonnard, Bubber, 1942-46 Kapler, Ġabe, 2020-21 Katz, Ethan, 2020 Kelly, Roberto, 2008-16 Kim, Wendell, 1989-96 Kress, Red, 1946-49 Lansford, Carney, 2008-2009 Latham, Arlie, 1909 Lavagetto, Cookie, 1964-67 Lefebvre, Jim, 1980-82 Lefebvre, Joe, 2002-07; 2012-15 Lillis, Bob, 1986-96 Lind, Dustin, 2020-21 Lockman, Whitey, 1961-64 Lopez, Juan, 1999-02 Lowrey, Peanuts, 1967-68 MacKenzie, Gordy, 1986-88 Mathewson, Christy, 1919-21 Martinez, J.P., 2021 McCraw, Tom, 1983-85 McMahon, Don, 1973-75, 1980-82 McNamara, John, 1971-73 Meulens, Hensley, 2010-19 Meusel, Irish, 1930 Miller, Bob, 1985 Mitchell, Clarence, 1932-33 Morales, Jose, 1986-88 Mueller, Ray, 1956 Mull, Jack, 1985 Nakken, Alyssa, 2020-21

Nevin, Phil, 2017 Niehoff, Bert, 1929 Olson, Ívy, 1932 O'Doul, Lefty, 1958 Ortiz, Nick, 2020-21 Orark, Danny, 1983-84 Parker, Salty, 1958-61, 1979 Perranoski, Ron, 1997-99 Pole, Dick, 1993-97 Posedel, Bill, 1959-60 Powell, Alonzo, 2018-19 Pujols, Luis, 2003-06 Richardson, Antoan, 2020-21 Righetti, Dave, 2000-17 Robinson, Wilbert, 1911-13 Rodgers, Bob, 1976 Sauer, Hank, 1979 Schu, Rick, 2018-19 Shellenback, Frank, 1950-55 Shepard, Larry, 1979 Sherry, Norm, 1986-91 Smith, Al, 1933 Snyder, Frank, 1933-41 Sommers, Denny, 1993-94 Southworth, Billy, 1933 Starrette, Hern, 1977-78, 1983-84 Testa, Nick, 1958 Thompson, Robby, 2000-2001 Inompson, Robby, 2000-2001 Upshaw, Willie, 2005-07 Van Ornum, John, 1981-84 Viele, Justin, 2020-21 Virgil, Ozzie, 1969-72, 1974-75 Westrum, Wes, 1958-63, 1968-71 Williams, Davey, 1956-57 Winkles, Bobby, 1976-77 Wotus, Ron, 1998-2021 Young, Curt, 2018-19 Young, Curt, 2018-19 Zimmer, Don, 1987

Chavez, Angel, IF, 2005 Chavez, Nestor, P, 1967 Cheeves, Virgil, P, 1927 Chiozza, Lou, IF, 1937-39 Choate, Don, P, 1960 Chris, Mike, P, 1982-83 Christian, Justin, OF, 2011-2012 Christiansen, Jason, P, 2001-05 Chulk, Vinnie, P, 2006-08 Cissell, Bill, IF, 1938 Clapp, John, C, 1883 Clark, Doug, OF, 2005 Clark, Jack, OF, 1975-84 Clark, Roy, OF, 1902 Clark, Watty, P, 1933-34 Clark, Will, IF, 1986-93 Clark, Willie, IF, 1895-97 Clarke, Artie, C, 1890-91 Clarke, William H., P, 1894-97 Clarke, William J., C, 1905 Clarkson, Arthur, P, 1891 Clarkson, Bill, P, 1927-28 Clayton, Royce, IF, 1991-95 Cleveland, Elmer, IF, 1888 Cline, Ty, OF, 1967-68 Coan, Gil, OF, 1955-56 Coffman, Dick, P, 1936-39 Cogan, Dick, P, 1900 Cohen, Andy, IF, 1926, 1928-29 Coker, Jim, C, 1963 Colbert, Craig, C, 1992-93 Colcolough, Tom, P, 1899 Coleman, Joe, P, 1979 Coles, Darnell, OF, 1991 Colvin, Tyler, OF, 2014 Compton, Pete, OF, 1918 Comstock, Keith, P, 1987 Connaughton, Frank, IF, 1896 Connell, Joe, OF, 1926 Connelly, Bill, P, 1952-53 Connolly, Joe, OF, 1921 Connor, Roger, IF, 1883-89, 1891-94 Constable, Jim, P, 1956-58, 1963 Consuegra, Sandalio, P, 1957 Conway, Jack, IF, 1948 Cook, Dennis, P, 1988-89 Coombs, Bobby, P, 1943 Cooney, Jimmy, IF, 1919 Coonrod, Sam, P, 2019-20 Cooper, Brian, P, 2004-05 Cooper, Claude, OF, 1913 Cooper, Mort, P, 1947 Cooper, Walker, C, 1946-49 Corcoran, Larry, P, 1885-86 Corcoran, Tommy, IF, 1907 Cordier, Erik, P, 2014 Cornell, Jeff, P, 1984 Cornutt, Terry, P, 1977-78 Correia, Kevin, P, 2003-08 Corwin, Al, P, 1951-55 Cote, Pete, OF, 1926 Coughlin, Roscoe, P, 1891 Cramer, Dick, OF, 1883 Crandall, Del, C, 1964 Crandall, Doc, P, 1908-13 Crane, Ed, P, 1890 Crane, Sam, IF, 1890 Crawford, Brandon, IF, 2011-21 Crawford, Pat, IF, 1929-30 Creek, Doug, P, 1996-97 Cregan, Pete, OF, 1899 Crespo, Felipe, IF/OF, 2000-01 Crick, Kyle, P. 2017 Critz, Hughie, IF, 1930-35

Crone, Ray, P, 1957-58 Cronin, John, P, 1902-03 Crump, Arthur, OF, 1924 Cruz, Deivi, IF, 2004-05 Cruz, Hector, OF, 1978-79 Cruz, Jacob, OF, 1996-98 Cruz, Jr., Jose, OF, 2003 Cuccinello, Al, IF, 1935 Cuccinello, Tony, IF, 1940 Cueto, Johnny, P, 2016-21 Culberson, Charlie, IF, 2012 Culler, Dick, IF, 1949 Cumberland, John, P, 1970-72 Cummings, Jack, C, 1926-29 Cunningham, Bill, OF, 1921-23 Curtis, Harry, C, 1907 Curtis, John, P, 1977-79 Cvengros, Mike, P, 1922



## **1** (103)

D'Acquisto, John, P, 1973-76 Dahlen, Bill, IF, 1904-07 Daily, Ed, OF, 1890 Dallimore, Brian, IF, 2004-05 Daly, George, P, 1909 Danning, Harry, C, 1932-42 Dark, Alvin, IF, 1950-56 Darwin, Danny, P, 1997-98 Davenport, Claude, P, 1920 Davenport, Jim, IF, 1958-70 Davies, George, P, 1893 Davies, Lloyd, P, 1925-26 Davis, Chili, OF, 1981-87 Davis, Eric, OF, 2001 Davis, George S., IF, 1893-1901, 1903 Davis, George W., OF, 1933, 1935-37 Davis, Harry, IF, 1895-96 Davis, Ira, IF, 1899 Davis, Jaylin, OF, 2019-21 Davis, Jim, P, 1957 Davis, John, IF, 1941 Davis, Mark, P, 1983-87 Davis, Rajai, OF, 2007-08 Davis, Ron, P, 1988 Davis, Russ, IF, 2000-01 Davison, Mike, P, 1969-70 Dean, Paul, P, 1940-41 Dean, Wayland, P, 1924-25 Deasley, Thomas, C, 1885-87 De Aza, Alejandro, OF, 2015 Decker, Steve, C, 1990-92, 1996 Deegan, William, P, 1901 Deer, Rob, OF, 1984-85 DeJesus, Ivan, IF, 1987 DeKoning, Bill, C, 1945

Del Toro, Miguel, P, 1999-2000 Delahanty, Jim, IF, 1902 De La Rosa, Tomas, IF, 2006 Delgado, Wilson, IF, 1996-99 DeLucia, Rich, P, 1996-97 Demaree, Al, P, 1912-13, 1917-18 Demaree, Frank, OF, 1939-41 Dempsey, Mark, P, 1982 Denker, Travis, IF, 2008 Denny, Jerry, IF, 1890-91 Denzer, Roger, P, 1901 DeRosa, Mark, IF, 2010-11 Deshaies, Jim, P, 1993 DeSclafani, Anthony, P, 2021 Devine, Jim, P, 1886 Devine, Mickey, C, 1925 Devlin, Art, IF, 1904-11 Devlin, Jim, P, 1886 Devore, Josh, OF, 1908-13 DeVormer, Al, C, 1927 Dewey, Mark, P, 1990, 95-96 Diaz, Alex, OF, 1998 Dickerson, Alex, OF, 2019-21 Dickshot, John, OF, 1939 Dickson, Walt, P, 1910 Diering, Charles, OF, 1952 Dietz, Dick, C, 1966-71 DiMaggio, Vince, OF, 1946 Doheny, Ed, P, 1895-1901 Dolan, Albert, OF, 1922 Dominguez, Chris, IF, 2014 Donahue, Francis, P, 1893 Donlin, Mike, OF, 1904-08, 1911 Donnelly, Jim, IF, 1897 Donohue, Pete, P, 1930-31 Dooin, Charles, C, 1915-16 Doolan, Mickey, IF, 1916 Dorgan, Mike, OF, 1883-87 Douglas, Phil, P, 1919-22 Doval, Camilo, P, 2021 Downs, Kelly, P, 1986-92 Downs, Matt, IF, 2009-2010 Doyle, Jack, IF, 1892-95, 1898-1902 Doyle, Larry, IF, 1907-16, 1918-20 Dravecky, Dave, P, 1987-89 Dreiseward, Clem, P, 1948 Dressen, Chuck, IF, 1933 Dressler, Rob, P, 1975-76 Driessen, Dan, IF, 1985-86 Drucke, Louis, P, 1909-12 Dubon, Mauricio, IF, 2019-21 Dubuc, Jean, P, 1919 Duffalo, Jim, P, 1961-65 Duffy, Frank, IF, 1971 Duffy, Matt, IF, 2014-16 Dunn, Jack, P, 1902-04 Dunning, Andy, P, 1891 Dunning, Jake, P, 2013-14 Dunston, Shawon, IF/OF 1996, 1998, 2001-02 Duggar, Steven, OF, 2018-21 Durham, Louis, P, 1908-09

1996, 1998, 2001-02 Duggar, Steven, OF, 2018-2 Durham, Louis, P, 1908-09 Durham, Ray, IF, 2003-08 Duvall, Adam, IF, 2014 Dwyer, Jim, OF, 1978 Dyer, Ben, IF, 1914-15 Dyson, Sam, P, 2017-19 d'Arnaud, Chase, IF, 2018

## **E** (29)

East, Hugh, P, 1941-43 Edlefsen, Steve, P, 2011-2012 Elliott, Bob, IF, 1952 Elliott, Claude, P, 1904-05 Elliott, Randy, OF, 1977 Ellison, Jason, OF, 2003-06 Embree, Alan, P, 1999-2001 Emmerich, Bill, P, 1945-46 English, Charlie, IF, 1936 English, Gil, IF, 1931-32 Erickson, Eric, P, 1914 Erickson, Paul, P. 1948 Escobar, Angel, IF, 1988 Espineli, Geno, P, 2008 Estalella, Bobby, C, 2000-01 Estelle, Dick, P, 1964-65 Esterbrook, Tom, IF, 1885-86, 1890 Estes, Shawn, P, 1995-2001 Estrada, Thairo, IF, 2021 Estrella, Leo, P, 2004 Etheridge, Bob, IF, 1967, 1969 Evans, Darrell, IF, 1976-83 Evans, LeRoy, P, 1902 Evans, Steve, OF, 1908 Evers, Joe, (NA), 1913 Evers, Walter, OF, 1954 Ewing, John, P, 1891 Ewing, William, IF, 1883-92 Eyre, Scott, P, 2002-05

F (64)



Falcone, Pete, P, 1975 Faneyte, Rikkert, OF, 1993-95 Faries, Paul, IF, 1993-94 Farley, Bob, IF, 1961 Farrell, Charles, C, 1894-96 Farrell, Edward, IF, 1925-29 Fassero, Jeff, P, 2005-06 Faul, Bill, P, 1970 Faulkner, Jim, P, 1927-28 Faust, Charlie, P, 1911 Federowicz, Tim, C, 2017 Felder, Mike, OF, 1991-92 Feldman, Harry, P, 1941-46 Felix, Harry, P, 1901 Feliz, Pedro, IF, 2000-2007 Ferguson, George, P, 1906-07 Fernandez, Osvaldo, P, 1996-98 Fields, Jocko, OF, 1892 Figueroa, Luis, IF, 2007 Filipowicz, Steve, C, 1944-45 Finigan, Jim, IF, 1958 Finley, Bill, OF, 1886 Finley, Steve, OF, 2006 Fischer, Reuben, P, 1941-46 Fishel, Leo, P, 1899 Fisher, Chauncey, P, 1901 Fisher, Don, P, 1945

Fisher, Ed, P, 1959-61 Fisher, Jack, P, 1963 Fitzgerald, John, P, 1958 Fitzgerald, Matty, C, 1906-07 Fitzsimmons, Fred, P,1925-37 Fleming, Tom, OF, 1899 Fletcher, Art, IF, 1909-20 Florence, Paul, C, 1926 Flores, Wilmer, IF, 2020-21 Flynn, Cornelius, P, 1896 Foley, Ray, OF, 1928 Foli, Tim, IF, 1977 Foppert, Jesse, P, 2003-05 Fontenot, Mike, IF, 2010-11 Ford, Darren, OF, 2010-11 Foreman, Frank, P, 1893 Foster, Clarence, OF, 1898-1900 Foster, Elmer, OF, 1888-89 Foster, George, OF, 1969-71 Foster, Oscar, OF, 1896 Foulke, Keith, P, 1997 Fowlkes, Alan, P, 1982 Fox, Charlie, C, 1942 Franco, Enderson, P, 2019 Francoeur, Jeff, OF, 2013 Frandsen, Kevin, IF, 2006-09, 2015 Franklin, Wayne, P, 2004 Franks, Herman, C, 1949 Frey, Lonny, IF, 1948 Frey, Steve, 1994-95 Frisbee, Charlie, OF, 1900 Frisch, Frankie, IF, 1919-26 Fromme, Art, P, 1913-15 Fuentes, Tito, IF, 1965-67, 1969-74 Fuller, William, IF, 1892-96 Fullis, Charles, OF, 1928-32 Fultz, Aaron, P, 2000-02

**G** (107)

Gabler, Frank, P, 1935-37 Gabrielson, Len, OF, 1965-66 Galan, Augie, OF, 1949 Galarraga, Andres, IF, 2001, 2003 Gale, Rich, P, 1982 Gallagher, Al, IF, 1970-73 Ganzel, John, IF, 1901 Garagiola, Joe, C, 1954 Garcia, Aramis, C, 2018-19 Garcia, Jarlin, P, 2020-21 Garcia, Rico, P, 2020 Gardella, Al, IF, 1945 Gardella, Danny, OF, 1944-45 Gardner, Art, OF, 1978 Gardner, Billy, IF, 1954-55 Gardner, Mark, P, 1996-2001 Garibaldi, Bob, P, 1962-63, 1966, 1969 Garko, Ryan, IF, 2009-Garner, Phil, IF, 1988 Garoni, Willie, P, 1899 Garrelts, Scott, P, 1982-91 Garrido, Gil, IF, 1964 Gaston, Alex, C, 1920-23 Gaudin, Chad, P, 2013 Gausman, Kevin, P, 2020-21 Gearhart, Lloyd, OF, 1947 Gearin, Dinty, P, 1923-24 Gearrin, Cory, P, 2015-18 Gee, Johnny, P, 1944-46 Genewich, Joe, P, 1928-30 Gennett, Scooter, IF, 2019 Gentry, Harvey, OF, 1954 George, Bill, P, 1887-89 Georgy, Oscar, P, 1938 Gerber, Mike, OF, 2019

Gerhardt, Joe, IF, 1885-87 German, Les, P, 1893-96 Gettel, Al, P, 1951 Gettig, Charley, P, 1896-99 Gibbon, Joe, P, 1966-69 Gibson, George, C, 1917-18 Gibson, Russ, C, 1970-72 Gibson, Sam, P, 1932 Giel, Paul, P, 1954-58 Giese, Dan, P, 2007 Gilbert, Billy, IF, 1903-06 Gilbert, Harold, IF, 1950, 1953 Gilbert, Jack, OF, 1898 Gillaspie, Conor, IF, 2008, 2011-12, 2016-17 Gillespie, Cole, OF, 2013 Gillespie, Pete, OF, 1883-87 Gladd, Jim, C, 1946 Gladden, Dan, OF, 1983-86 Glasscock, Jack, IF, 1890-91 Gleason, William, IF, 1896-1900 Glenn, Ed, OF, 1898 Glossop, Alban, IF, 1939-40 Gomes, Wayne, P, 2001 Gomez, Miguel, IF, 2017-18 Gomez, Pat, 1994-95 Gomez, Randy, C, 1984 Gomez, Roberto, P, 2017-18 Gomez, Ruben, P, 1953-58 Gonzalez, Mike, C, 1919-21 Goodson, Ed, IF, 1970-75 Goodwin, Tom, OF, 2002 Gordon, Sid, OF, 1941-43, 1946-49 Gore, George, OF, 1887-92 Gorman, Tom, P, 1939 Gossage, Rich, P, 1989 Gott, Jim, P, 1985-87 Gott, Trevor, P, 2019-20 Goulait, Ted, P, 1912 Gowdy, Hank, C, 1910-11, 1923-25 Grady, Mike, C, 1898-1900 Graham, Archibald, OF, 1905 Graham, Jack, IF, 1946 Grant, Eddie, IF, 1913-15 Grant, Mark, P, 1984, 1986-87 Grantham, George, IF, 1934 Grasso, Mickey, C, 1946 Green, David, IF, 1985 Green, Grant, IF, 2016 Green, Zach, IF, 2019 Greene, Todd, C, 2006 Greenfield, Kent, P, 1924-27 Greer, Kenny, P, 1995 Gregg, Hal, P, 1952 Griffin, Francis, IF, 1920 Griffin, Tobias, OF, 1884 Griffin, Tom, P, 1979-81 Grimes, Burleigh, P, 1927 Grimes, Roy, IF, 1920 Grissom, Marquis, OF, 2003-05 Grissom, Marv, P, 1946, 1953-58 Groat, Dick, IF, 1967 Groh, Heinie, IF, 1912-13, 1922-26 Grubbs, Tom, P, 1920 Guillen, Jose, OF, 2010 Gulden, Brad, C, 1986 Gumbert, Harry, P, 1935-41 Gunderson, Eric, P, 1990-91 Gustave, Jandel, P, 2019 Gutierrez, Cesar, IF, 1967, 1969 Gutierrez, Juan, P, 2014 Guzman, Edwards, IF/C, 1999, 2001 Guzman, Jesus, IF, 2009



Haad, Yamid, C, 2005 Haas, Bert, IF, 1949 Hacker, Eric, P, 2012 Hadley, Irving, P, 1941 Haeffner, Bill, C, 1928 Hafey, Tom, IF, 1939 Hale, Odell, IF, 1941 Halicki, Ed, P, 1974-80 Hall, Bill, IF, 2011 Hall, Bob, OF, 1905 Hall, Cody, P, 2015 Hall, Mel, OF, 1996 Haller, Tom, C, 1961-67 Hallett, Jack, P, 1948 Hamby, Sam, C, 1926-27 Hamilton, Darryl, OF, 1997-98 Hamilton, Steve, P, 1971 Hammaker, Atlee, P, 1982-90 Hammonds, Jeffrey, OF, 2003-04 Hands, Bill, P, 1965 Hankinson, Frank, IF, 1883-84 Hannifin, Jack, IF, 1906-08 Hansen, Andy, P, 1944-50 Hanson, Alen, IF, 2018 Hardesty, Scott, IF, 1899 Hardy, Francis, P, 1951 Hargesheimer, Al, P, 1980-81 Harper, George, OF, 1927-28 Harrell, John, C, 1969 Harrell, Ray, P, 1945 Harris, Gail, IF, 1955-57 Harris, Vic, IF, 1977-78 Harshman, Jack, P, 1952 Hart, Jim Ray, IF, 1963-73 Hartgraves, Dean, P, 1998 Hartley, Grover, C, 1911-13, 1924-26 Hartley, Walter, OF, 1902 Hartman, Fred, IF, 1898-99 Hartnett, Gabby, C, 1941 Hartung, Clint, P, 1947-52 Haslin, Mickey, IF, 1937-38 Hatfield, Gil, IF, 1887-89 Hausmann, George, IF, 1944-45, 1949 Hawkins, LaTroy, P, 2005 Hawley, Emerson, P, 1900 Hayes, Charlie, IF, 1988-89, 1998-99 Hayworth, Ray, C, 1939 Healy, Fran, C, 1971-72 Healy, Francis, C, 1930-32 Hearn, Bunn, P, 1913 Hearn, Jim, P, 1950-56 Heaverlo, Dave, P, 1975-77 Hegan, Jim, C, 1959 Heine, William, IF, 1921 Heineman, Tyler, C, 2020 Heintzelman, Tom, IF, 1977-78 Heise, Bob, IF, 1970-71 Hembree, Heath, P, 2013 Hemingway, Ed, IF, 1917 Henderson, Dave, OF, 1987 Henderson, Ken, OF, 1965-72 Hendley, Bob, P, 1964-65 Hendricks, Ed, P, 1910 Hendricks, Jack, OF, 1902 Henline, Butch, C, 1921 Hennessey, Brad, P, 2004-08 Henry, Bill, P, 1965-68 Henry, Doug, P, 1997, 2000 Henry, Frank, P, 1927-29 Henry, John, OF, 1890

Hensley, Chuck, P, 1986

Hensley, Clay, P, 2012

Herbel, Ron, P, 1963-69 Herbert, Fred, P, 1915 Heredia, Gil, P, 1991-92 Herges, Matt, P, 2003-05 Hermanson, Dustin, P, 2003-04 Hernandez, Gorkys, OF, 2016-18 Hernandez, Livan, P, 1999-2002 Hernandez, Roberto, P, 1997 Herndon, Larry, OF, 1976-81 Herr, Tom, IF, 1991 Hershiser, Orel, P, 1998 Herzog, Charles, IF, 1908-13,1916-17 Hesterfer, Larry, P, 1901 Heston, Chris, P, 2014-16 Heving, Joe, P, 1930-31 Hiatt, Jack, C, 1965-69 Hickerson, Bryan, P, 1991-94 Hickman, Charles, IF, 1900-01 Hicks, Brandon, IF, 2014 Higbe, Kirby, P, 1949-50 Higbee, Mahlon, OF, 1922 Hill, Aaron, IF, 2017 Hill, Carmen, P, 1922 Hill, Glenallen, OF, 1995-97 Hill, Marc, C, 1975-80 Hillenbrand, Shea, IF, 2006 Hiller, Chuck, IF, 1961-65 Hiller, Frank, P, 1953 Hinshaw, Alex, P, 2008-09 Hoeft, Bill, P, 1963, 1966 Hofman, Bobby, IF, 1949, 1952-57 Hogan, James, C, 1928-32 Holke, Walter, IF, 1914-18 Holland, Al, P, 1979-82 Holland, Derek, P, 2018-19 Holland, Howard, P, 1927 Holm, Steve, C, 2008-09 Holmes, James, OF, 1897 Hook, Chris, P, 1995-96 Hornsby, Rogers, IF, 1927 Hornung, Joe, OF, 1890 Horwitz, Brian, OF, 2008 Hosey, Steve, OF, 1992 Howarth, Jim, OF, 1971-74 Howe, John, IF, 1890 Howerton, Bill, OF, 1952 Howry, Bob, P, 2009 Hoyt, Waite, P, 1918 Hubbard, Trenidad, OF, 1996 Hubbell, Bill, P, 1919-20 Hubbell, Carl, P, 1928-43 Hudlin, Willis, P, 1940 Hudson, Johnny, IF, 1945 Hudson, Tim, P, 2014-15 Huenke, Al, P, 1914



Huff, Aubrey, IF, 2010-12 Huff, David, P, 2014 Humphries, John, C, 1883-84 Hundley, Nick, C, 2017-18 Hundley, Randy, C, 1964-65 Hunnefield, Bill, IF, 1931 Hunt, Ron, IF, 1968-70 Hunter, Herb, IF, 1916 Huntzinger, Walter, P, 1923-25 Hwang, Jae-gyun, IF, 2017

(4)

Iott, Clarence, P, 1947 Irvin, Monte, OF, 1949-55 Ishikawa, Travis, IF, 2006, 2008-10, 2014-15 Ivie, Mike, IF, 1978-81

**J** (61)

Jablonski, Ray, IF, 1957-58 Jackson, Austin, OF, 2018 Jackson, Jay, P, 2021 Jackson, Jim, OF, 1902 Jackson, Mike, P, 1992-94 Jackson, Travis, IF, 1922-36 Jacobson, Merwin, OF, 1915 Jahn, Art, OF, 1928 James, Bernie, IF, 1933 James, Chris, OF, 1992 James, Skip, IF, 1977-78 Jansen, Larry, P, 1947-54 Javier, Stan, OF, 1996-99 Jeanes, Ernest, OF, 1927 Jeffcoat, Mike, P, 1985 Jensen, Marcus, C, 1996-97 Jensen, Ryan, P, 2001-03 Jerez, Williams, P, 2019 Jimenez, Dany, P, 2020 Joaquin, Waldis, P, 2009-11 Joe, Connor, OF, 2019 Johnson, Art, P, 1927 Johnson, Brian, C, 1997-98 Johnson, Don, P, 1958 Johnson, Elmer, OF, 1914 Johnson, Erik, IF, 1993-94 Johnson, Frank, OF, 1966-71 Johnson, Fred, P, 1922-23 Johnson, Jerry, P, 1970-72 Johnson, Jim, P, 1970 Johnson, Pierce, P, 2018 Johnson, Randy, P, 2009 Johnson, Tom, P, 1899 Johnson, Wallace, IF, 1983 Johnston, Greg, OF, 1979 Johnston, Jimmy, IF, 1926 Johnstone, John, P, 1997-00 Joiner, Roy, P, 1940 Jones, Charlie, P, 1893 Jones, Chris, OF, 1986 Jones, Chris, OF, 1998 Jones, Dax, OF, 1996 Jones, Gordon, P, 1958-59 Jones, Jim, OF, 1901-02 Jones, Johnny, P, 1919 Jones, Ryder, IF, 2017-18 Jones, Sam, P, 1959-61 Jones, Sheldon, P, 1946-51 Jones, Sherman, P, 1960 Jones, Tracy, OF, 1989 Jonnard, Claude, P, 1921-24 Jordan, Baxter, IF, 1927 Jorgensen, John, IF, 1950-51 Joseph, Corban, IF, 2019 Joshua, Von, OF, 1975-76

Joyce, Bill, IF, 1896-98 Joyce, Bob, P, 1946 Judd, Ralph, P, 1929-30 Juden, Jeff, P, 1996 Jurak, Ed, IF, 1989 Jurges, Bill, IF, 1939-45

**(**62)

Kampouris, Alex, IF, 1938-39 Katt, Ray, C, 1952-57 Kauff, Benny, OF, 1916-20 Kaufman, Tony, P, 1929 Kazmir, Scott, P, 2021 Kearney, Bob, C, 1979 Keefe, Tim, P, 1885-91 Keeler, Willie, OF, 1892-93, 1910 Kelleher, Albert, C, 1916 Kelly, Casey, P, 2018 Kelly, George, IF, 1915-26 Kelly, Mike (King), C/OF, 1893 Kennedy, Monte, P, 1946-53 Kennedy, Terry, C, 1989-91 Kennedy, William, P, 1902 Kent, Jeff, IF, 1997-2002 Keppinger, Jeff, IF, 2011 Kerr, Buddy, IF, 1943-49 Kickham, Mike, P, 2013-14 Kieschnick, Roger, OF, 2013 Kilduff, Pete, IF, 1917 Killefer, Red, OF, 1916 King, Charles, P, 1892-93 King, Jim, OF, 1958 King, Lee, OF, 1919-22 Kingery, Mike, OF, 1990-91 Kingman, Brian, P, 1983 Kingman, Dave, IF-OF, 1971-74 Kinsella, Bob, OF, 1919-20 Kinney, Matt, P, 2005 Kinsler, William, OF, 1893 Kirby, LaRue, OF, 1912 Kirke, Jay, OF, 1918 Kirkland, Willie, OF, 1958-60 Klawitter, Al, P, 1909-10 Klesko, Ryan, IF, 2007 Kline, Ron, P, 1969 Kline, Steve, P, 2006-08 Klinger, Joe, C, 1927 Kluttz, Cyde, C, 1945-46 Knauss, Frank, P, 1895 Knepper, Bob, P. 1976-80, 1989-90 Knoedler, Justin, C, 2004-06 Knowles, Jim, IF, 1892 Kocher, Brad, C, 1915-16 Koehler, Horace, OF, 1925 Koenecke, Len, OF, 1932 Koenig, Mark, IF, 1935-36 Komminsk, Brad, OF, 1990 Konikowski, Alex, P, 1948-1951 Kontos, George, P, 2012-17 Kopf, Wally, IF, 1921 Koslo, Dave, P, 1941-42, 1946-53 Kramer, Jack, P, 1950-51 Kratz, Erik, C, 2019 Krauss, John, P, 1946 Kress, Ralph, IF, 1946 Krueger, Ernie, C, 1917 Krukow, Mike, P, 1983-89 Kuenn, Harvey, OF, 1961-65 Kuiper, Duane, IF, 1982-85 Kutcher, Randy, OF, 1986-87

(89)

Lacey, Bob, P, 1984 LaCoss, Mike, P, 1986-91



Laga, Mike, IF, 1989-90 Lajeski, Dick, IF, 1946 Lampkin, Tom, C, 1995-96 Lancellotti, Rick, IF/OF, 1986 Landrith, Hobie, C, 1959-61 Landrum, Don, OF, 1966 Lanier, Hal, IF, 1964-71 Lanier, Max, P, 1952-53 LaPoint, Dave, P, 1985 Larker, Norm, IF, 1963 Larkin, Pat, P, 1983 Larsen, Don, P, 1962-64 Laskey, Bill, P, 1982-85, 1986 LaStella, Tommy, IF, 2021 Latham, Arlie, IF, 1909 Latimer, Clifford, IF, 1898 Lauder, Bill, IF, 1902-03 Lavelle, Gary, P, 1974-84 Law, Derek, P, 2016-18 Lawing, Garland, OF, 1946 Layana, Tim, P, 1993 Layton, Les, OF, 1948 Lazzeri, Tony, IF, 1939 Leach, Freddy, OF, 1929-30 Leach, Jalal, OF, 2001 Leach, Rick, OF, 1990 Leake, Mike, P, 2015 Lear, Fred, IF, 1920 Ledee, Ricky, OF, 2004 Lee, Roy, P, 1945 Lee, Thornton, P, 1948 LeFevre, Al, IF, 1920 Lefferts, Craig, P, 1987-89 Leiber, Hank, OF, 1933-38, 1942 Leiter, Mark, P, 1995-96 Leitner, George, P, 1901 LeMaster, Johnnie, IF, 1975-85 LeMay, Dick, P, 1961-62 Lennon, Bob, OF, 1954 Leonard, Jeffrey, OF, 1981-88 Leonard, Mark, OF, 1990-92, 1994-95 Leone, Dominic, P, 2021 Lerch, Randy, P, 1983-84 Leslie, Sam, IF, 1929-33, 1936-38 Levine, Al, P, 2005 Lewis, Darren, OF, 1991-95 Lewis, Fred, OF, 2006-10 Lewis, Mark, IF, 1997 Liddle, Don, P, 1954-56 Lincecum, Tim, P, 2007-15 Linden, Todd, OF, 2003-07 Lindstrom, Fred, IF, 1924-32 Linebrink, Scott, P, 2000 Linzy, Frank, P, 1963, 1965-70 Littell, Zack, P, 2021

Littlejohn, Dennis, C, 1978-80 Littlefield, Dick, P, 1956 Litton, Greg, IF, 1989-92 Livingston, Mickey, C, 1947-49 Livingstone, Jake, P, 1901 Lobert, Hans, IF, 1915-17 Lockman, Whitey, IF-OF, 1945, 1947-58 Loes, Billy, P, 1960-61 Lofton, Kenny, OF, 2002 Lohrke, Jack, IF, 1947-51 Lohrman, Bill, P, 1937-43 Lollis, Ryan, OF, 2015 Lombardi, Ernie, C, 1943-47 Lombardo, Lou, P, 1948 Long, Dale, IF, 1960 Long, Sammy, P, 2021 Longoria, Evan, IF, 2018-21 Lopez, Javier, P, 2010-16 Loughran, (NFI), C, 1894 Loux, Shane, P, 2012 Lowery, Terrell, OF, 2000 Lowry, Noah, P, 2003-07 Luby, Hugh, IF, 1944 Lucas, Charles, P, 1923 Lucas, Ray, P, 1929-31 Lunsford, Trey, C, 2002-03 Lugue, Dolph, P, 1932-35 Lynch, Mike, P, 1907 Lynn, Japhet, P, 1939-40 Lyons, Denny, IF, 1892 Lyons, Harry, OF, 1889, 1892-93

M (198)

Machi, Jean, P, 2012-15 MacKenzie, Ken, P, 1964 MacPhee, Waddy, IF 1922 Maddox, Garry, OF, 1972-75 Madjeski, Ed, C, 1937 Madlock, Bill, IF, 1977-79 Magee, Bill, P, 1901-02 Maglie, Sal, P, 1945, 1950-55 Maguire, Freddy, IF, 1922-23 Maguire, Jack, OF, 1950-51 Mahady, Jim, IF, 1921 Malarkey, Bill, P, 1908 Malay, Joe, IF, 1933 Maldonado, Candy, OF, 1986-89 Mallory, Jim, OF, 1945 Mancuso, Gus, C, 1933-38, 1942-44 Mangan, Jim, C, 1956 Mangum, Leo, P, 1928 Manlove, Charlie, C, 1884 Mann, Les, OF, 1927-28 Manwaring, Kirt, C, 1987-96 Maranda, Georges, P, 1960 Marberry, Fred, P, 1936 Margoneri, Joe, P, 1956-57 Marichal, Juan, P, 1960-73 Marquard, Richard, P, 1908-15 Marrero, Chris, OF, 2017 Marshall, Dave, OF, 1967-69 Marshall, Edward, IF, 1929-32 Marshall, Jim, IF, 1960-61 Marshall, Willard, OF, 1942, 1946-49 Marshall, William, C, 1904 Martin, Frank, IF, 1899 Martin, Jerry, OF, 1981 Martin, Joe, IF, 1936 Martin, Renie, P, 1982-84 Martinez, Dave, OF, 1993-94 Martinez, Joe, P, 2009-10 Martinez, Ramon, IF, 1998-2002 Mason, Don, IF, 1966-70 Mason, Roger, P, 1985-87

ALL-TIME ROSTER (ALPHABETICAL) Mertes, Sam, OF, 1903-06 Mesa, Jose, P, 1998 Messenger, Randy, P, 2007 Metzger, Butch, P, 1974 Metzger, Roger, IF, 1978-80 Meusel, Emil, OF, 1921-26 Meyers, John, C, 1909-15 Middleton, Jim, P, 1917 Mijares, Jose, P, 2012-13 Miller, Bruce, IF, 1973-76 Miller, Jim, IF, 1901 Miller, Justin, 2009 Miller, Ken, P, 1944 Miller, Roscoe, P, 1902-03 Miller, Stu, P, 1957-62 Milligan, Bill, P, 1904 Milligan, John, C, 1893 Mills, Willie, P, 1901 Milne, Pete, OF, 1948-50 Milner, Eddie, OF, 1987 Minor, Damon, IF, 2000-02, 2004 Minton, Greg, P, 1975-87 Mintz, Stephen, P, 1995 Minutelli, Gino, P, 1993 Mirabelli, Doug, C, 1996-00 Misch, Patrick, P. 2006-08 Mitchell, Clarence, P, 1930-32 Mitchell, Kevin, IF, 1987-91 McCormick, Mike F., P, 1956-62, 1967-70 Mize, Johnny, IF, 1942, 1946-49 Moffitt, Randy, P, 1972-81

Matheny, Mike, C, 2005-06

Matos, Osiris, P, 2008

Maun, Ernie, P, 1924

Maxwell, Bert, P, 1911

Maxwell, Justin, OF, 2015

Mayne, Brent, C, 1998-99

McBride, Algie, OF, 1901

McCall, John, P, 1954-57

McCarty, Lew, C, 1916-20

McClain, Scott, IF, 2007-08

McClellan, Paul, P, 1991

McCament, Randy, P, 1989-90

McCarty, David, IF/OF, 1995-96

McCormick, Mike W., OF, 1950

McCreery, Tom, OF, 1897-98 McCutchen, Andrew, OF, 2018 McDaniel, Lindy, P, 1966-68 McDonald, Jim, OF, 1902

McDowell, Sam, P, 1972-73

McGee, Willie, OF, 1991-94

McGehee, Casey, IF, 2015 McGinnity, Joe, P, 1902-08 McGlothen, Lynn, P, 1977-78

McGowan, Mickey, P, 1948

McGraw, John, IF, 1902-06

McMahon, Don, P, 1969-72

McMahon, John, IF, 1892-93

McMillan, George, OF, 1890

McNamara, Tim, P, 1926

McPartlin, Frank, P, 1899

McMullen, Hugh, IF, 1925-26

McQuillan, Hugh, P, 1922-27

Medders, Brandon, P, 2009-10

Mead, Charlie, OF, 1943-45

Medwick, Joe, OF, 1943-45

Meekin, Jouett, P, 1894-99

Melo, Juan, IF, 2000

Melton, Cliff, P, 1937-44 Melvin, Bob, C, 1986-88

Menefee, John, P, 1898

Menendez, Tony, 1994 Menez, Conner, P, 2019-21

Mercer, Win, P, 1900

Mercedes, Luis, OF, 1993

Merkle, Fred, IF, 1907-16

Merritt, Howard, OF, 1913

Melancon, Mark, P, 2017-19

Melendez, Francisco, IF, 1987-88

McNamara, Jim, C, 1992-1993

McKechnie, Bill, IF, 1916

McKinnon, Alex, IF, 1884

McLarney, Art, IF, 1932 McLean, Larry, C, 1913-15

McGee, Jake, P, 2021

McGaffigan, Andy, P, 1982-83, 1990 McGann, Dan, IF, 1902-07 McGee, Bill, P, 1941-42

Mayo, Eddie, IF, 1936

Mays, Carl, P, 1929

May, Milt, C, 1980-83 Maynard, Jim, OF, 1940-43, 1946

Mays, Willie, OF, 1951-52, 1954-72 Mazzaro, Vin, P, 2016

McCardell, Roger, C, 1959 McCarthy, Johnny, IF, 1936-41, 1948 McCarthy, Joe, OF, 2020

McCormick, Harry, OF, 1904, 1908-13

Mattimore, Mike, P, 1887 Maul, Al, P, 1901

Mathewson, Christy, P, 1900-16

Mathewson, Henry, P, 1906-07

Matthews, Gary, OF, 1972-76



Molina, Bengie, C, 2007-10 Monbouquette, Bill, P, 1968 Moncrief, Carlos, OF, 2017 Monell, Johnny, C, 2013 Monroe, John, IF, 1921 Montanez, Willie, IF, 1975-76 Montefusco, John, P, 1974-80 Monteleone, Rich, 1994 Monzant, Ramon, P, 1954-58, 1960 Mooney, Jim, P, 1931-32 Moore, Al, OF, 1925-26 Moore, Eddie, IF, 1932 Moore, Euel, P, 1935 Moore, Joe, OF, 1930-41 Moore, Matt, P, 2016-17 Moore, Robert, P, 1985 Morgan, Joe, IF, 1981-82 Moronta, Reyes, P, 2018 Morman, Al, P, 1998 Moronta, Reyes, P, 2017-19, 2021 Morrell, Bill, P, 1930-31 Morris, Bryan, P, 2017 Morris, John, P, 1972-74 Morris, Matt, P, 2006-07

Morse, Michael, OF, 2014, 2017 Moscoso, Guillermo, P, 2013 Moss, Damian, P, 2003 Moss, Howie, OF, 1942 Mota, Guillermo, P, 2010-12 Mota, Manuel, OF, 1962 Mueller, Bill, IF, 1996-00, 2002 Mueller, Clarence, OF, 1926-27 Mueller, Don, OF, 1948-57 Mueller, Ray, C, 1949-50 Muffett, Billy, P, 1959 Mullholand, Terry, P, 1986, 1988-89, 1995, 1997 Mullins, Fran, IF, 1984 Mungo, Van, P, 1942-43, 1945 Munter, Scott, P, 2005-07 Murakami, Masanori, P, 1964-65 Murcer, Bobby, OF, 1975-76 Murphy, Bob, P, 1890 Murphy, Danny F., IF, 1900-01 Murphy, Danny J., C, 1892 Murphy, Frank, OF, 1901 Murphy, Pat, C, 1887-90 Murphy, Yale, IF, 1894-97 Murray, Calvin, OF, 1999-02 Murray, Red, OF, 1909-17 Murray, Rich, IF, 1980, 1983 Myatt, George, IF, 1938-39 Myatt, Glenn, C, 1935

Nady, Xavier, OF, 2012 Nastu, Phil, P, 1978-80 Nathan, Joe, P, 1999-00, 2002-03, 2016 Neal, Theophilus, IF, 1905 Needham, Tom, C, 1908 Nehf, Art, P, 1919-26 Nelson, Jack, IF, 1887 Nelson, Ray, IF, 1901 Nen, Robb, P, 1998-2002 Newman, Charlie, OF, 1892 Newson, Louis, P, 1948 Nichols, Chet, P, 1928 Nichols, Roy, IF, 1944 Nicosia, Steve, C, 1983-84 Niehoff, Bert, IF, 1918 Niekro, Lance, IF, 2003, 2005-07 Nieman, Bob, OF, 1962 Nixon, Donell, OF, 1988-89 Noble, Ray, C, 1951-53 Nokes, Matt, C, 1985 Noonan, Nick, IF, 2013, 2015 North, Bill, OF, 1979-81 Novoa, Rafael, P. 1990 Nunez, Eduardo, IF, 2016-17

Oberkfell, Ken, IF, 1989 O'Brien, Tom, OF, 1899 Ochoa, Ivan, IF, 2008 Ockey, Walter, P, 1944 O'Connell, Danny, IF, 1957-59 O'Connell, Jimmy, OF, 1923-34 O'Day, Hank, P, 1889 O'Dea, Ken, C, 1939-41 O'Dell, Billy, P, 1960-64 O'Doul, Francis, OF, 1928, 1933-34 Oeschger, Joe, P, 1919 O'Farrell, Bob, C, 1928-32 Ogden, Jack, P, 1918 O'Hagen, Hal, IF, 1902 O'Hara, Bill, OF, 1909 Okert, Steven, P, 2016-18

SFGIANTS.COM

Oliver, Al, IF, 1984 Oliver, Nate, IF, 1968 Oliveras, Francisco, P, 1990-92 O'Malley, Tom, IF, 1982-84 O'Neal, Randy, P, 1990 O'Neil, Mickey, C, 1927 O'Neill, James, OF, 1883 O'Neill, John, C, 1899 Onslow, Jack, C, 1917 Ontiveros, Steve, IF, 1973-76 Orengo, Joe, IF, 1941 Orsino, John, C, 1961-62 Ortiz, Russ, P, 1998-2002 Ortmeier, Daniel, OF, 2005-08 O'Rourke, Jim, OF, 1885-1904 O'Rourke, Tom, C, 1890 Orr, Dave, IF, 1883 Osich, Josh, P, 2015-18 Otero, Dan, P, 2012 O'Toole, Marty, P, 1914 Ott, Mel, OF, 1926-47 Ouellette, Phil, C, 1986 Oxley, Henry, C, 1884

**7** (78) Pagan, Angel, OF, 2012-16 Pagan, Jose, IF, 1959-65 Palmer, Matt, P, 2008 Palmero, Emilio, P, 1915-16 Panik, Joe, IF, 2014-19 Parker, Jarrett, OF, 2015-17 Parker, Rick, OF, 1990-91 Parmelee, LeRoy, P, 1929-35 Parra, Gerardo, OF, 2019 Patrick, Bronswell, P, 1999 Patterson, John, IF, 1992-95 Patterson, William, IF, 1921 Paulette, Gene, IF, 1911 Pearce, Grayson, IF, 1883 Peavy, Jake, P, 2014-16 Peel, Homer, OF, 1933-34 Peguero, Francisco, OF, 2012-2013 Peltier, Dan, IF, 1996 Pena, Jim, P, 1992 Pena, Ramiro, IF, 2016 Pence, Hunter, OF, 2012-18, 2020 Penny, Brad, P, 2009, 2012 Peralta, Wandy, P, 2019-21 Perez, Juan, OF, 2013-15 Perez, Marty, IF, 1976 Perez, Neifi, IF, 2003-04 Perezchica, Tony, IF, 1988, 1990-91 Perlman, Jon, P, 1987 Perritt, Pol, P, 1915-21 Perry, Gaylord, P, 1962-71 Peterson, Cap, OF, 1962-66 Petit, Yusmeiro, P, 2012-15 Pettini, Joe, IF, 1980-83 Petty, Charlie, P, 1893 Pfeffer, Fred, IF, 1896 Pfyl, Monte, IF, 1907 Philley, Dave, OF, 1960 Phillips, Dick, IF, 1962 Phillips, John, P, 1945 Phillips, J.R., IF, 1993-96 Phillips, Mike, IF, 1973-75 Phyle, Bill, P, 1901 Picone, Mario, P, 1947, 1952-54 Pierce, Billy, P, 1962-64 Pierzynski, A.J., C, 2004 Piez, Charles, OF, 1914 Pignatano, Joe, C, 1962 Pike, Jesse, OF, 1946 Pill, Brett, IF, 2011-2013

Pillar, Kevin, OF, 2019 Pitlock, Lee, P, 1970 Pittman, Joe, IF, 1984 Planeta, Emil, P, 1931 Plank, Ed, P, 1978-79 Plitt, Norman, P, 1927 Poat, Ray, P, 1947-49 Poetz, Joe, P, 1926 Poland, Hugh, C, 1943 Polli, Lou, P, 1944 Pomeranz, Drew, P, 2019 Ponson, Sidney, P, 2003 Poole, Jim, P, 1996-98 Porter, Ned, P, 1926-27 Portugal, Mark, 1994-95 Posey, Buster, C, 2009-19, 2021 Powell, Brian, P, 2003 Powell, Dante, OF, 1997-98, 2001 Powers, Les, IF, 1938 Pregenzer, John, P, 1963-64 Price, Joe P., OF, 1928 Price, Joe W., P, 1987-89 Priddy, Bob, P, 1965-66 Pruett, Hub, P, 1930 Pruitt, Ron, C, 1982-83 Puente, Miguel, P, 1970 Puffer, Brandon, P, 2005 Puhl, John, OF, 1898-99 Pyle, Ewald, P, 1944-45

Quintana, Jose, P, 2021 Quinones, Luis, IF, 1986 Quiroz, Guillermo, C, 2013-14 Quisenberry, Dan, P, 1990



**R** (102)

Rabb, John, C, 1982-84 Rader, Dave, C, 1971-76 Ragan, Pat, P, 1919 Rainey, John, OF, 1887 Rajsich, Gary, IF, 1985 Ramirez, Julio, OF, 2005 Ramirez, Neil, P, 2017 Ramirez, Ramon, P, 2010-11, 2013 Ransom, Cody, IF, 2001-04 Ransom, Jeff, C, 1981-83 Rapp, Earl, OF, 1951 Rapp, Joseph, IF, 1921 Rapp, Pat, P, 1992, 1997 Rariden, Bill, C, 1916-18 Rawlings, Johnny, IF, 1921-22 Ray, Chris, P, 2010 Raymond, Arthur, P, 1909-11 Reberger, Frank, P, 1970-72

Redmon, Glenn, IF, 1974 Reed, Jeff, C, 1993-95 Reed, Michael, OF, 2019 Reed, Steve, P, 1992, 1998 Reese, Andy, OF, 1927-30 Regan, Joe, OF, 1898 Reid, Jessie, OF, 1987-88 Reidy, Bill, P, 1896 Reitz, Ken, IF, 1976 Remlinger, Mike, P, 1991 Renfroe, Marshall, P, 1959 Renteria, Edgar, IF, 2009-2010 Reuschel, Rick, P, 1987-91 Reyes, Napoleon, IF, 1943-45, 1950 Reynolds, Matt, P, 2016 Rhawn, Bobby, IF, 1947-48 Rhodes, Dusty, OF, 1952-59 Riccelli, Frank, P, 1976 Richards, Gene, OF, 1984 Richards, Paul, C, 1933-35 Richardson, Danny, IF, 1884-91 Richardson, Hardy, OF, 1892 Rickard, Joey, OF, 2019-20 Ridzik, Steve, P, 1956-57 Righetti, Dave, P, 1991-93 Rigney, Bill, IF, 1946-53 Riles, Ernest, IF, 1988-90 Riley, George, P, 1984 Ring, Jimmy, P, 1926 Rios, Armando, OF, 1998-2001 Ripley, Allen, P, 1980-81 Ripple, Jimmy, OF, 1936-39 Ritter, William, P, 1914-16 Rivera, Ruben, OF, 2003 Roa, Joe P, 1997 Roach, John, P, 1887 Roberts, Dave, P, 1979 Roberts, Dave, OF, 2007-08 Robertson, Daniel, IF, 2020 Robertson, Dave, OF, 1912-19 Robertson, Rich, P, 1966-71 Robinson, Craig, IF, 1975-76 Robinson, Don, P, 1987-91 Robinson, Jeff, P, 1984-87 Robinson, John, C, 1902 Rodgers, Andre, IF, 1958-60 Rodin, Eric, OF, 1954 Rodriguez, Dereck, P, 2018-20 Rodriguez, Felix, P, 1999-2004 Rodriguez, Guillermo, C, 2007 Rodriguez, Jose, IF, 1916-18 Rodriguez, Rich, P, 1997-99 Rodriguez, Rick, P, 1990 Roenicke, Ron, OF, 1985 Roettger, Wally, OF, 1930 Rogers, Kevin, P, 1992-95 Rogers, Tyler, P, 2019-21 Rohlinger, Ryan, IF, 2008-11 Romo, Sergio, P, 2008-16 Roper, John, P, 1995 Rosario, Jim, OF, 1971-72 Rosario, Sandy, P, 2013 Rose, Don, P, 1974 Rosen, Goody, OF, 1946 Rosenberg, Harry, OF, 1930 Ross, Cody, OF, 2010-11 Ross, George, P, 1918 Rosselli, Joe, P 1995 Rosso, Frank, P, 1944 Roush, Edd, OF, 1916, 1927-29 Rowand, Aaron, OF, 2008-11 Rowland, Mike, P, 1980-81 Rucker, Johnny, OF, 1940-46 Rudolph, Dick, P, 1910-11 Rudolph, Ken, C, 1974, 1977

Rueter, Kirk, P, 1996-2005 Ruf, Darin, OF, 2020-21 Rufer, Rudy, IF, 1949-50 Ruggiano, Justin, OF, 2017 Runzler, Dan, P, 2009-13 Rusie, Amos, P, 1890-98 Ryan, Connie, IF, 1942 Ryan, John, IF, 1933-34, 1937-38 Ryan, Rosy, P, 1919-24

5 (181)

Sadecki, Ray, P, 1966-69 Sadek, Mike, C, 1973, 1975-81 Sadler, Biller, P, 2006, 2008 Sadowski, Ryan, 2009 Sallee, Harry, P, 1916-21 Salveson, Jack, P, 1933-34 Salvo, Manuel, P, 1939 Samardzija, Jeff, P, 2016-20 Samford, Ron, IF, 1954 Samuels, Roger, P, 1988 Sanchez, Aaron, P, 2021 Sanchez, Alex, OF, 1984 Sanchez, Alex, OF, 2005 Sanchez, Freddy, IF, 2009-11 Sanchez, Hector, C, 2011-15 Sanchez, Jonathan, P, 2006-11 Sanchez, Rey, IF, 1998 Sanders, Deion, OF, 1995 Sanders, Reggie, OF, 2002 Sanderson, Scott, P, 1993



Sandoval, Pablo, IF, 2008-2014, 2017-20 Sanford, Jack, P, 1959-65 Santana, Andres, IF, 1990-93 Santangelo, F.P., IF/OF, 1999 Santiago, Benito, C, 2001-03 Santos, Chad, IF, 2006 Santos, Francisco, IF/OF, 2003 Santos, Gregory, P, 2021 Sarni, Bill, C, 1956 Sasser, Mackey, C, 1987 Sauer, Hank, OF, 1957-59 Sayles, Bill, P, 1943 Scalzi, Frank, IF, 1939 Scanlon, M.J., IF, 1890 Scarsone, Steve, IF, 1993-96 Schalk, Ray, C, 1929 Schang, Bobby, C, 1915 Schatzeder, Dan, P, 1982 Schauer, Alexander, P, 1913-16 Schemer, Mike, IF, 1945-46 Schenz, Hank, IF, 1951 Schierholtz, Nate, OF, 2007-12 Schlei, George, C, 1909-11

Schmidt, Bob, C, 1958-61 Schmidt, Frederick, P, 1893 Schmidt, Jason, P, 2001-2006 Schoendienst, Red, IF, 1956-57 Schofield, Dick, IF, 1965-66 Schreiber, Hank, IF, 1921 Schriver, William C, 1895 Schroder, Bob, IF, 1965-68 Schumacher, Hal, P, 1931-42, 1946 Schupp, Ferdie, P, 1913-19 Scott, Jack, P, 1922-26 Scott, Tim, P, 1996 Scutaro, Marco, IF, 2012-Sechrist, Theodore, P, 1899 Seeds, Bob, OF, 1938-40 Segura, Jose, 1991 Selbach, Albert, OF, 1900-01 Selman, Sam, P, 2019-21 Servais, Scott, C, 1999, 2000 Service, Scott, P, 1995 Seward, Frank, P, 1943-44 Spohrer, Al, C, 1928 Seymour, Cy, OF-P, 1896-1900,1906-10 Spradlin, Jerry, P, 1999 Shabala, Adam, OF, 2005 Shafer, Arthur, IF, 1909-13 Shannon, William, OF, 1906-08 Shaw, Bob, P, 1964-66 Shaw, Chris, OF, 2018-19 Sharrott, John, P, 1890-92 Shay, Danny, IF, 1907 Shea, Patrick, P, 1921-22 Sheehan, Dan, IF, 1900 Sheehan, Jim, C, 1936 Sherfy, Jimmie, P, 2021 Sheridan, Pat. OF, 1989 Shinjo, Tsuyoshi, OF, 2002 Shinners, Ralph, OF, 1922-23 Shipley, Joe, P, 1958-60 Shore, Ernie, P, 1912 Shores, Bill, P, 1933 Sicking, Eddie, IF, 1918-20 Siebern, Norm, IF, 1967 Sigsby, Seth, P, 1893 Slania, Dan, P, 2017 Slater, Austin, OF, 2017-21 Slattery, Mike, OF, 1888-89 Slayback, Elbert, IF, 1926 Sloan, Bruce, OF, 1944 Smith, Al J., P, 1934-37 Smith, Al K., P, 1926 Smith, Alexander, IF, 1901 Smith, Billy, IF, 1981 Smith, Burch, P, 2019 Smith, Chris, IF, 1983 Smith, Earl, C, 1919-23 Smith, Elmer, OF, 1900 Smith, George, A., P, 1916-19 Smith, George, H., IF, 1901-02 Smith, Harry, C, 1914-15 Smith, James, C, 1927 Smith, Jimmy, IF, 1917 Smith, Mike, OF, 1926 Smith, Reggie, IF, 1982 Smith, Will, P, 2016-19 Smoak, Justin, IF, 2020 Smyly, Drew, P, 2020 Snelten, DJ, P, 2018 Snider, Duke, OF, 1964 Snodgrass, Fred, OF, 1908-15 Snover, Colonel, P, 1919 Snow, J.T., IF, 1997-2005, 2008 Snyder, Cory, OF, 1992 Snyder, Frank, C, 1919-26 Soderstrom, Steve, P, 1996 Solano, Donovan, IF, 2019-21

Solarte, Yangervis, IF, 2019 Solomon, Moses, OF, 1923 Sommers, Pete, C, 1890 Songer, Don, P, 1927 Sorensen, Lary, P, 1988 Sorrell, Bill, IF, 1967 Sosa, Élias, P, 1972-74 Southworth, Billy, OF, 1924-26 Spahn, Warren, P, 1965 Span, Denard, OF, 2016-17 Sparks, Tully, P, 1902 Speake, Bob, OF, 1958-59 Speed, Horace, OF, 1975 Speier, Chris, IF, 1971-77, 1987-89 Spencer, Daryl, IF, 1952-53, 56-59 Spencer, George, P, 1950-55 Spencer, Glenn, P, 1933 Spencer, Roy, C, 1936 Spencer, Vern, OF, 1920 Spilman, Harry, IF, 1986-88 St. Claire, Ebba, C, 1954 Stafford, Bob, OF, 1893-97 Stafford, Henry, OF, 1916 Stanek, Al, P, 1963 Stanky, Eddie, IF, 1950-51 Stanton, Mike, P, 2006 Starr, Ray, P, 1933 Statz, Arnold, OF, 1919-20 Steele, Bob, P, 1918-19 Steels, James, OF, 1989 Stember, Jeff, P, 1980 Stengel, Charles, OF, 1921-23 Stennett, Rennie, IF, 1980-81 Stephenson, Joe, C, 1943 Stephenson, John, C, 1969-70 Stewart, Chris, C, 2011 Stewart, Glen, IF, 1940 Stock, Milt, IF, 1913-14 Stone, Steve, P, 1971-72 Stout, Allyn, P, 1935 Strain, Joe, IF, 1979-80 Strang, Sammy, IF, 1901, 1905-08 Stratton, Chris, P, 2016-18 Strawberry, Darryl, OF, 1994 Strickland, Hunter, P, 2014-18 Stroud, Ralph, P, 1915-16 Stuart, Bill, IF, 1899 Stubbs, Drew, OF, 2017 Suarez, Albert, P, 2016-17 Suárez, Andrew, P, 2018-20 Sularz, Guy, IF, 1980-83 Sullivan, Mike, P, 1891, 1896-97 Summers, Champ, OF, 1982-83 Sunkel, Tom, P, 1941-43 Surkamp, Eric, P, 2011-2013 Surkont, Max, P, 1956-57 Susac, Andrew, C, 2014-15 Swabach, Bill, P, 1887 Swan, Russ, P, 1989-1990 Sweeney, Mark, IF/OF, 2006-07 Swift, Bill, P, 1992-94 Swigler, Ad, P, 1917

Tamargo, John, C, 1978-79 Tanaka, Kensuke, IF, 2013 Taschner, Jack, P, 2005-08 Tate, Stuart, P, 1989 Tauchman, Mike, OF, 2021 Taussig, Don, OF, 1958 Tavarez, Julian, P. 1997-99 Taylor, Bill, OF, 1954-57

Taylor, Bob, OF, 1970 Taylor, Jack, P, 1891 Taylor, Luther, P, 1900-08 Taylor, Zack, C, 1927 Tejada, Miguel, IF, 2011 Tejada, Ruben, IF, 2016 Tennant, Jim, P, 1929 Tenney, Fred, IF, 1908-09 Terry, Bill, IF, 1923-36 Terwilliger, Wayne, IF, 1955-56 Tesreau, Charles, P, 1912-18 Testa, Nick, C, 1958 Theriot, Ryan, IF, 2012 Thielman, Henry, P, 1902 Thomas, Derrel, IF, 1975-77 Thomas, Fay, P, 1927 Thomas, Herb, OF, 1927 Thomas, Valmy, C, 1957-58 Thomasson, Gary, OF, 1972-77 Thompson, Fresco, IF, 1926 Thompson, Gene, P, 1946-47 Thompson, Henry, IF, 1949-56 Thompson, Robby, IF, 1986-96 Thompson, Scot, IF, 1984-85 Thomson, Bobby, OF, 1946-53, 1957 Thorpe, Jim, OF, 1913-19 Threets, Erick, P, 2007-08 Thurmond, Mark, P, 1990 Tiernan, Mike, OF, 1887-99 Tillman, Rusty, OF, 1988 Timpner, Clay, OF, 2008 Titcomb, Ledell, P, 1887-89 Tobin, Johnny, OF, 1932 Tomasic, Andy, P, 1949 Tomko, Brett, P, 2004-05 Tomlinson, Kelby, IF, 2015-18 Toms, Tommy, P, 1975-77 Toney, Fred, P, 1918-22 Torcato, Tony, OF, 2002-05 Torrealba, Yorvit, C, 2001-05 Torres, Andres, OF, 2009-11, 2013 Torres, Salomon, P, 1993-95 Tramback, Stephen, OF, 1940 Treadway, Thadford, OF, 1944-45 Trevino, Alex, C, 1985 Triggs, Andrew, P, 2020 Trillo, Manny, IF, 1984-85 Trinkle, Ken, P, 1943, 1946-48 Tromp, Chadwick, C, 2020-21 Tropeano, Nick, P, 2021 Troy, John, IF, 1883 Tucker, Michael, OF, 2004-05 Tufts, Bob, P, 1981 Tyson, Ty, OF, 1926-27

(5)

Uggla, Dan, IF, 2014 Uhle, George, P, 1933 Ulrich, George, IF, 1896 Uribe, Jose, IF, 1985-92 Uribe, Juan, IF, 2009



Vail, Mike, OF, 1983
Valderrama, Carlos, OF, 2003
Valdez, Carlos, P, 1995
Valdez, Jose, P, 2018
Valdez, Merkin, P, 2004, 2008
Valdez, Sergio, P, 1995
Vandenburg, Hy, P, 1937-40
Vander Wal, Jon, OF, 2001
Van Haltren, George, OF, 1894-1903
Van Landingham, William, 1994-97
Van Zandt, P/OF, 1901

Velez, Eugenio, IF, 2007-10
Veltman, Art, C, 1928-29, 1932
Venable, Max, OF, 1979-83
Venditte, Pat, P, 2019
Vergez, Johnny, IF, 1931-34
Vincent, Nick, P, 2019
Virgil, Ozzie, IF, 1956-57, 1966, 1969
Vizcaino, Jose, IF, 1997, 2006
Vizquel, Omar, IF, 2005-08
Vogelsong, Ryan, P, 2000-01, 2011-15
Vogt, Stephen, C, 2019
Voisele, Bill, P, 1942-47
Vosberg, Ed, P, 1990
Vosler, Jason, IF, 2021



Wade, Abraham, OF, 1907 Wade Jr., LaMonte, OF, 2021 Wagner, Charles, IF, 1902 Wagner, Leon, OF, 1958-59, 1969 Wakefield, Dick, OF, 1952 Walberg, Rube, P, 1923 Walker, Bill, P, 1927-32 Walker, Curt, OF, 1920-21 Walker, Frank, OF, 1925 Walker, Kevin, P, 2004 Walker, Tyler, P, 2004-05, 2007-08 Wall, Joe, C, 1901-02 Waller, John, P, 1909 Ward, Colin, P, 1985 Ward, John, P/IF, 1883-89, 1893-94 Warner, John, C, 1896-1904 Warren, Bennie, C, 1946-47 Washburn, Libe, OF, 1902 Wasinger, Mark, IF, 1987 Watkins, George, OF, 1934 Watson, Allen, P, 1996 Watson, John, P, 1923-24 Watson, Tony, P, 2018-21 Weatherly, Roy, OF, 1950 Weaver, Jim, OF, 1989 Webb, Earl, OF, 1925 Webb, Logan, P, 2019-21 Webb, Samuel, P, 1948-49 Weber, Ben, P, 2000 Weidman, George, OF-P, 1887-88 Weimer, Jacob, P, 1909 Weintraub, Phil, IF, 1933-37, 1944-45 Welch, Michael, P, 1883-92 Wellemeyer, Todd, P, 2010 Wellman, Brad, IF, 1982-86 Welsh, Jimmy, OF, 1928-29 Wendell, Lew, C, 1915-16 Werber, Bill, IF, 1942 Westervelt, Huyler, P, 1894 Westrum, Wes, C, 1947-57 Whistler, Lew, IF, 1890-91 Whitaker, Steve, OF, 1970 White, Albert, OF, 1947 White, Bill, IF, 1956, 58 Whitehead, Burgess, IF, 1936-41 Whiteside, Eli, C, 2009-12 Whitfield, Terry, OF, 1977-80 Whitney, Art, IF, 1888-89 Whitson, Ed, P, 1979-81 Wicker, Floyd, OF, 1971 Wideman, George, P, 1887-1888 Wilfong, Rob, IF, 1987 Wilhelm, Hoyt, P, 1952-56 Wilhoit, Joe, OF, 1917-18 Wilkins, Rick, C, 1996-97 Williams, Bernie, OF, 1970-72 Williams, Charlie, P, 1972-78 Williams, Davey, IF, 1949-55 Williams, Frank, P, 1984-86

Williams, Jackson, C, 2015 Williams, Jerome, P, 2003-05 Williams, Keith, OF, 1996 Williams, Matt, IF, 1987-96 Williamson, Mac, OF, 2015-19 Willoughby, Jim, P, 1971-74 Wilmot, Walt, OF, 1897-98 Wilson, Art, C, 1908-13 Wilson, Artie, IF, 1951



Wilson, Brian, P, 2006-2012 Wilson, Desi, IF, 1996 Wilson, Lewis, OF, 1923-25 Wilson, Neil, C, 1960 Wilson, Parke, C, 1893-99 Wilson, George, OF, 1952-53, 1956 Wilson, Trevor, P, 1988-95 Wiltse, George, P, 1904-14 Winn, Randy, OF, 2005-2009 Winters, Jesse, P, 1919-20 Wisler, Matt, P, 2021 Wisner, John, P, 1925-26 Witasick, Jay, P, 2002 Witek, Nick, IF, 1940-43, 1946-47 Wittig, Johnny, P, 1938-39, 41, 43 Wohlford, Jim, OF, 1980-82 Wood, Alex, P, 2021 Wood, Ted, OF, 1991-93 Woodard, Mike, IF, 1985-87 Woodruff, Pete, OF, 1899 Worrell, Tim, P, 2001-03, 2006 Worthington, Al, P, 1953-54, 1956-60 Wright, Jamey, P, 2006 Wright, Roy, P, 1956 Wrightstone, Russ, IF, 1928 Wrigley, George, IF, 1899

**Y** (8

Yabu, Keiichi, P, 2008-2009 Yastrzemski, Mike, OF, 2019-21 Yeager, George, C, 1902 Young, Eric, IF, 2003 Young, Norman, IF, 1936, 1939-47 Youngblood, Joel, OF, 1983-88 Youngs, Ross, OF, 1917-26 Yvars, Sal, C, 1947-53

**Z** (9)

Zabala, Adrian, P, 1945-49 Zacher, Elmer, OF, 1910 Zanni, Dom, P, 1958-59, 1961 Zearfoss, Dave, C, 1896-98 Zerbe, Chad, P, 2000-03 Zimmerman, Heinie, IF, 1916-19 Zimk, Walt, P, 1921 Zito, Barry, P, 2007-13



# **POSTSEASON HISTORY**

The number of postseason games that catcher Buster Posey appeared in during his career, the most of any Giant in franchise history.

Posey also has the most postseason RBI (26) and at-bats (226) in franchise history.

Giants Postseason Summary & Awards
All-Time Postseason Roster
All-Time Wild Card Game Results
All-Time League Division Series Results
All-Time League Championship Series Results
All-Time World Series Results
Giants All-Time Postseason Leaders
Giants Franchise Postseason Records

## Giants Postseason History & Postseason Awards

#### **26 POSTSEASON APPEARANCES**

1905 \* 1911 \* 1912 \* 1913 \* 1917 \* 1921 \* 1922 \* 1923 \* 1924 \* 1933 1936 \* 1937 \* 1951 \* 1954 \* 1962 \* 1971 \* 1987 \* 1989 \* 1997 \* 2000 2002 \* 2003 \* 2010 \* 2012 \* 2014 \* 2016 \* 2021

#### **8 WORLD SERIES TITLES**

1905 \* 1921 \* 1922 \* 1933 \* 1954 \* 2010 \* 2012 \* 2014

### **21 NATIONAL LEAGUE PENNANTS**

1904 \* 1905 \* 1911 \* 1912 \* 1913 \* 1917 \* 1921 \* 1922 \* 1923 \* 1924 \* 1933 1936 \* 1937 \* 1951 \* 1954 \* 1962 \* 1989 \* 2002 \* 2010 \* 2012 \* 2014

#### 9 DIVISION TITLES

1971 \* 1987 \* 1989 \* 1997 \* 2000 \* 2003 \* 2010 \* 2012 \* 2021

### Postseason Awards

NLCS and World Series MVP Awards are issued by Major League Baseball in a voting process involving MLB officials and select reporters. Giants winners are noted below.

### NLCS MVP (awarded in NL since 1977)

1987 Jeffrey Leonard, OF 1989 Will Clark, 1B 2002 Benito Santiago, C 2010 Cody Ross, OF 2012 Marco Scutaro, 2B 2014 Madison Bumgarner, LHP

### WILLIE MAYS WORLD SERIES MVP (awarded since 1955)\*

2010 Edgar Renteria, SS 2012 Pablo Sandoval. 3B 2014 Madison Bumgarner, LHP
\*renamed Willie Mays World Series MVP in 2017

#### **BABE RUTH AWARD**

Established in 1949 by the New York Baseball Writers Association; from 1949 through 2006 it was given to the top player in the World Series; since 2007, it has been awarded to the best player in the postseason – including all rounds.

2010 Tim Lincecum, RHP 2012 Pablo Sandoval. 3B 2014 Madison Bumgarner, LHP

#### CIANTS DOSTSEASON ADDEADANCES

The Giants' 27 postseason appearances (since 1900) are the fifth-most all-time behind the New York Yankees (57), Brooklyn/Los Angeles Dodgers (35), St. Louis Cardinals (31) and Philadelphia/Kansas City/Oakland Athletics (29).

The Giants' eight championships are also the the fourth-most in Major League history. Only the Yankees (27), Cardinals (11) Red Sox (9) and Athletics (9) have more.

The Giants are one of four major American professional sports franchise in this century (2000-present) with three titles during a five-year span. The others are the New England Patriots (2001, 2003, 2004, 2015, 2017, 2019), Los Angeles Lakers (2000, 2001, 2002) and San Antonio Spurs (2003, 2005, 2007).

## Giants All-Time Postseason Roster

#### **WILD CARD SERIES**

(All players who were eligible for the Wild Card Game. \* before a year indicates the player was eligible for that series but did not play.)

| <b>A</b> (3)   | (1)  | <b>Q</b> (1)  |
|--|--|---|
| Adrianza, Ehire*2016   | Ishikawa, Travis2014                       | Quiroz, Guillermo*2014                                |
| Affeldt, Jeremy*2014<br>Arias, Joaquin2014                     | <b>J</b> (0)                               | <b>R</b> (1)  |
| <b>B</b> (5)   | <b>K</b> (1)                               | Romo, Sergio *2014, *2016                             |
| Belt, Brandon2014, 2016  | Kontos, George*2016                        | <b>S</b> (6)  |
| Blanco, Gregor   | <b>L</b> (3)                               | Samardzija, Jeff*2016<br>Sandoval, Pablo2014          |
| Brown, Trevor*2016   | Law, Derek*2016                            | Smith, Will*2016                                      |
| Bumgarner, Madison 2014, 2016                                  | Lincecum. Tim*2014                         | Span, Denard  |
| <b>C</b> (3)   | Lopez, Javier*2014, *2016                  | Strickland, Hunter *2014, *2016<br>Susac, Andrew*2014 |
| Casilla, Santiago *2014, *2016<br>Crawford, Brandon 2014, 2016 | <b>M</b> (1)                               | <b>T</b> (1)  |
| Cueto, Johnny*2014, 2016                                       | Machi, Jean*2014                           | Tomlinson, Kelby*2016                                 |
| <b>D</b> (2)   | <b>N</b> (0)                               | <b>U</b> (0)  |
| Duffy, Matt2014<br>Duvall, Adam*2014                           | <b>O</b> (1)                               | <b>V</b> (0)  |
| _  | Okert, Steven*2016                         | (0)   |
| <b>E</b> (0)   | <b>P</b> (8)                               | <b>W</b> (0)  |
| <b>F</b> (0)   | Pagan, Angel                               | <b>X</b> (0)  |
| <b>G</b> (1)   | Panik, Joe                                 | <b>Y</b> (0)  |
| Gillaspie, Conor2016   | Pence, Hunter2014, 2016                    |   |
| <b>H</b> (1)   | Petit, Yusmeiro* 2014                      | <b>Z</b> (0)  |
| Hernandez, Gorkys*2016   | Perez, Juan2014<br>Posey, Buster2014, 2016 |   |

#### **DIVISION SERIES** (Players appearing in one or more games)

### **A** (7)

Affeldt, Jeremy - 2010, 12, 14 Alfonzo, Edgardo - 2003 Alvarez, Jose - 2021 Alvarez, Wilson - 1997 Arias, Joaquin - 2012, 14 Aurilia, Rich - 2000, 02, 03 Aybar, Manny - 2002

#### **B** (14)

Beck, Rod - 1997
Bell, David - 2002
Belt, Brandon - 2012, 14, 16
Benard, Marvin - 1997, 2000
Berryhill, Damon - 1997
Blach, Ty - 2016
Blanco, Gregor - 2012, 14, 16
Bonds, Barry - 1997, 2000, 02, 03
Brower, Jim - 2003
Brown, Gary - 2014
Brown, Trevor - 2016
Bryant, Kris - 2021
Bumgarner, Madison - 2010, 12, 14, 16
Burks, Ellis - 2000
Burrell, Pat - 2010

#### **C** (9)

Cain, Matt - 2010, 12
Casali, Curt - 2021
Casilla, Santiago - 2010, 12, 14, 16
Castro, Kervin - 2021
Christensen, Jason - 2003
Crawford, Brandon - 2012, 14, 16, 21
Crespo, Felipe - 2000
Cruz, Jr Jose - 2003
Cueto, Johnny - 2016

#### **D** (8)

Davis, Russ - 2000 Del Toro, Miguel - 2000 DeSclafani, Anthony - 2021 Dickerson, Alex - 2021 Doval, Camilo - 2021 Duffy, Matt - 2014 Duggar, Steven - 2021 Dunston, Shawon - 2002 Durham, Ray - 2003

#### E (4)

Embree, Alan – 2000 Estalella, Bobby – 2000 Estes, Shawn – 1997, 2000 Eyre, Scott – 2002, 03

#### F (4

Feliz, Pedro – 2002, 03 Flores, Wilmer - 2021 Fontenot, Mike – 2010 Fultz, Aaron – 2000, 02

### **G** (7)

Galarraga, Andres - 2003 Garcia, Jarlin - 2021 Gardner, Mark - 2000 Gausman, Kevin - 2021 Gillaspie, Conor - 2016 Goodwin, Tom - 2002 Grissom, Marquis - 2003

#### **H** (11)

Hamilton, Darryl – 1997
Hammonds, Jeffrey – 2003
Henry, Doug – 1997, 2000
Herges, Matt – 2003
Hermanson, Dustin – 2003
Hernandez, Gorkys – 2016
Hernandez, Livan – 2000, 02
Hernandez, Roberto – 1997
Hill, Glenallen – 1997
Hudson, Tim – 2014
Huff, Aubrey – 2010, 12

(1)

Ishikawa, Travis - 2014

**J** (2)

Javier, Stan – 1997 Johnson, Brian – 1997

### **K** (2)

Kent, Jeff - 1997, 2000, 02 Kontos, George - 2012, 16

#### L (9)

La Stella, Tommy - 2021 Law, Derek - 2016 Leone, Dominic - 2021 Lewis, Mark - 1997 Lincecum, Tim - 2010, 12, 14 Littell, Zack - 2021 Lofton, Kenny - 2002 Longoria, Evan - 2021 Lopez, Javier - 2010, 12, 14, 16

#### M (9

Machi, Jean - 2014 Martinez, Ramon - 2000, 02 McGee, Jake - 2021 Mijares, Jose - 2012 Mirabelli, Doug - 2000 Mota, Guillermo - 2010, 12 Moore, Matt - 2016 Mueller, Bill - 1997, 2000 Murray, Calvin - 2000

#### N (4)

Nady, Xavier - 2012 Nathan, Joe - 2003 Nen, Robb - 2000, 02 Nunez, Eduardo - 2016

### 0 (1)

Ortiz, Russ - 2000, 02

### **P** (10)

Pagan, Angel - 2012, 16
Panik, Joe - 2014, 16
Peavy, Jake - 2014
Pence, Hunter - 2012, 14, 16
Perez, Juan - 2014
Perez, Neifi - 2003
Petit, Yusmeiro - 2014
Ponson, Sidney - 2003
Posey, Buster - 2010, 12, 14, 16, 21
Powell, Dante - 1997

#### $\mathbf{Q}$ (0)

#### **R** (11)

Ramirez, Ramon - 2010 Renteria, Edgar - 2010 Rios, Armando - 2000 Rodriguez, Felix - 2000, 02, 03 Rodriguez, Rich - 1997 Rogers, Tyler - 2021 Romo, Sergio - 2010, 12, 14, 16 Ross, Cody - 2010 Rowand, Aaron - 2010 Rueter, Kirk - 1997, 2000, 02, 03 Ruf, Darin - 2021

### **S** (17)

Samardzija, Jeff - 2016
Sanchez, Freddy - 2010
Sanchez, Hector - 2012
Sanchez, Jonathan - 2010
Sanders, Reggie - 2002
Sandoval, Pablo - 2010, 12, 14
Santiago, Benito - 2002, 03
Schierholtz, Nate - 2010
Schmidt, Jason - 2002, 03
Scutaro, Marco - 2012
Slater, Austin - 2021
Smith, Will - 2016
Snow, J.T. - 1997, 2000, 02, 03
Solano, Donovan - 2021
Span, Denard - 2016
Strickland, Hunter - 2014, 16
Susac, Andrew - 2014

#### **T** (5)

Tavarez, Julian – 1997 Theriot, Ryan – 2012 Tomlinson, Kelby – 2016 Torrealba, Yorvit – 2003 Torres, Andres – 2010

#### **U** (1)

Uribe, Juan - 2010

## **V** (2)

Vizcaino, Jose – 1997 Vogelsong, Ryan – 2012, 14

#### **W** (8)

Wade Jr., LaMonte - 2021 Webb, Logan - 2021 Whiteside, Eli - 2010 Williams, Jerome - 2003 Wilson, Brian - 2010 Witasick, Jay - 2002 Wood, Alex - 2021 Worrell, Tim - 2002, 03

#### X(0)

#### **Y** (1)

Yastrzemski, Mike - 2021

#### **Z** (1)

Zito, Barry - 2012

### Managers (4)

Alou, Felipe – 2003 Baker, Dusty – 1997, 2000, 02 Bochy, Bruce – 2010, 12, 14, 16 Kapler, Gabe – 2021

### **CHAMPIONSHIP SERIES** (Players appearing in one or more games)

### **A** (4)

Affeldt, Jeremy – 2010, 12, 14 Aldrete, Mike – 1987 Arias, Joaquin – 2012, 14 Aurilia, Rich – 2002

#### **B** (12)

Barr, Jim - 1971
Bathe, Bill - 1989
Bell, David - 2002
Belt, Brandon - 2012, 14
Blanco, Gregor - 2012, 14
Bonds, Barry - 2002
Bonds, Bobby - 1971
Brantley, Jeff - 1989
Brenly, Bob - 1987
Bryant, Ron - 1971
Bumgarner, Madison - 2010, 12, 14
Burrell, Pat - 2010

#### C (6

Cain, Matt - 2010, 12 Carrithers, Don - 1971 Casilla, Santiago - 2010, 12, 14 Clark, Will - 1987, 89 Crawford, Brandon - 2012, 14 Cumberland, John - 1971

#### **D** (6)

Davis, Chili – 1987 Dietz, Dick – 1971 Downs, Kelly – 1987, 89 Duffy, Frank – 1971 Duffy, Matt – 2014 Dunston, Shawon – 2002

#### **E** (1)

Eyre, Scott - 2002

#### F (4)

Feliz, Pedro – 2002 Fontenot, Mike – 2010 Fuentes, Tito - 1971 Fultz, Aaron - 2002

#### **G** (3)

Gallagher, Alan – 1971 Garrelts, Scott – 1987, 89 Goodwin, Tom – 2002

#### **H** (

Hamilton, Steve – 1971 Hammaker, Atlee – 1987, 89 Hart, Jim Ray – 1971 Henderson, Ken – 1971 Hernandez, Livan – 2002 Hudson, Tim – 2014 Huff, Aubrey – 2010, 12

### (1)

Ishikawa, Travis - 2010, 14

#### **J** (1

Johnson, Jerry - 1971

#### **K** (

Kent, Jeff – 2002 Kingman, Dave – 1971 Kontos, George – 2012 Krukow, Mike – 1987

#### L (6)

Lanier, Hal - 1971 Lefferts, Craig - 1987, 89 Lincecum, Tim - 2010, 12, 14 Litton, Greg - 1989 Lofton, Kenny - 2002 Lopez, Javier - 2010, 12, 14

#### M (13)

Machi, Jean – 2014 Maldonado, Candy – 1987, 89 Manwaring, Kirt – 1989 Marichal, Juan – 1971 Martinez, Ramon – 2002 Mays, Willie – 1971 McCovey, Willie – 1971 McMahon, Don – 1971 Melvin, Bob – 1987 Mijares, Jose – 2012 Milner, Eddie – 1987 Morse, Michael – 2014 Mota, Guillermo – 2010, 12

#### N (3)

Nady, Xavier – 2012 Nen, Robb – 2002 Nixon, Donnell – 1989

#### 0 (1)

Ortiz, Russ - 2002

#### **P** (8

Pagan, Angel - 2012 Panik, Joe - 2014 Peavy, Jake - 2014 Pence, Hunter - 2012, 14 Perez, Juan - 2014 Perry, Gaylord - 1971 Petit, Yusmeiro - 2014 Posey, Buster - 2010, 12, 14

#### **R** (10)

Ramirez, Ramon - 2010 Renteria, Edgar - 2010 Reuschel, Rick - 1987, 89 Riles, Ernest - 1989 Rodriguez, Felix - 2002 Romo, Sergio - 2010, 12, 14 Rosario, Angel - 1971 Ross, Cody - 2010 Rowand, Aaron - 2010 Rueter, Kirk - 2002

#### **S** (15)

Sanchez, Freddy - 2010 Sanchez, Hector - 2012 Sanchez, Jonathan - 2010 Sanders, Reggie – 2002 Sandoval, Pablo – 2010, 12, 14 Santiago, Benito – 2002 Schierholtz, Nate – 2010 Schmidt, Jason – 2002 Scutaro, Marco – 2012 Sheridan, Pat – 1989 Shinjo, Tsuyoshi – 2002 Snow, J.T. – 2002 Speier, Chris – 1971, 87 Strickland, Hunter – 2014

#### **T** (3)

Theriot, Ryan - 2012 Thompson, Robby - 1987, 89 Torres, Andres - 2010

#### **U** (2)

Uribe, Jose - 1987, 89 Uribe, Juan - 2010

#### **V**(1)

Vogelsong, Ryan - 2012, 14

### **W** (5)

Williams, Matt – 1989 Wilson, Brian – 2010 Witasick, Jay – 2002 Whiteside, Eli – 2010 Worrell, Tim – 2002

#### X(0)

**Y** (0)

#### **Z** (1)

Zito, Barry - 2012

### Managers (4)

Baker, Dusty - 2002 Bochy, Bruce - 2010, 12, 14 Craig, Roger - 1987, 89 Fox, Charlie - 1971

#### **WORLD SERIES**

Susac, Andrew - 2014

(All players who were eligible for a World Series. \* before a year indicates the player was eligible for that Series but did not play.)

#### **A** (7

Affeldt, Jeremy - 2010, 12, 14 Alou, Felipe - 1962 Alou, Matty - 1962 Anderson, Fred - 1917 Antonelli, John - 1954 Arias, Joaquin - 2012, 14 Aurilia, Rich - 2002

### **B** (30)

Baird, Albert - \*1917 Baker, Thomas - \*1937 Baldwin, Howard - 1924 Barnes, Jesse - 1921, 22 Barnes, Virgil - \*1922, 23, 24 Bartell, Richard - 1936, 37 Bathe, Bill - 1989 Becker, Beals - 1911, 12 Bedrosian, Steve - 1989 Bell, David - 2002 Belt, Brandon - 2012, 14 Bentley, John - 1923, 24 Benton, John – 1917 Berger, Walter – 1937 Blanco, Gregor - 2012, 14 Blume, Clinton - \*1922 Boles, Carl - \*1962 Bolin, Bobby - 1962 Bonds, Barry - 2002 Bowman, Ernest - 1962 Bowerman, Frank - \*1905 Brantley, Jeff - 1989 Brennan, Donald - 1937 Bresnahan, Roger - 1905 Brown, Edward - \*1921 Browne, George - 1905 Bumgarner, Madison - 2010, 12, 14 Burns, George - \*1912, 13, 17, 21 Butler, Brett - 1989 Burrell, Pat - 2010

#### C (14)

Cain, Matt - 2010, 12
Casilla, Santiago - 2010, 12, 14
Causey, Cecil - \*1921
Cepeda, Orlando - 1962
Chiozza, Louis - 1937
Clark, W. Watson - \*1933
Clark, Will - 1989
Clarke, William - \*1905
Coffman, Richard - 1936, 37

Cooper, Claude – 1913 Corwin, Elmer – 1951, \*54 Crandell, Otis – 1911, 12, 13 Crawford, Brandon – 2012, 14 Critz, Hugh – 1933 Cunningham, William – \*1921, 22, 23

#### **D** (16)

Dahlen, William - 1905 Danning, Harry - \*1933, 36, 37 Davenport, Jim - 1962 Davis, George - 1933, 36 Dean, Wayland - 1924 Demaree, Albert - 1913, \*17 Devlin, Arthur - 1905, \*11 Devore, Joshua - 1911, 12 Donlin, Michael - 1905 Downs, Kelly - 1989 Doyle, Lawrence - 1911, 12, 13 Dressen, Charles - \*1933 Drucke, Louis - \*1911 Duffalo, James - \*1962 Duffy, Matt - 2014 Dunston, Shawon - 2002

#### E (

Elliott, Slaude – \*1905 Eyre, Scott – 2002

### **F** (7)

Feliz, Pedro - 2002 Fitzsimmons, Fred - 1933, 36 Fletcher, Art - 1911, 12, 13, 17 Fontenot, Mike - 2010 Frisch, Frank - 1921, 22, 23, 24 Fromme, Art - \*1913 Fultz, Aaron - 2002

### **G** (15)

Gabler, Frank - 1936
Gardner, William - \*1954
Garibaldi, Bob - \*1962
Garrelts, Scott - 1989
Gaston, Alexander - \*1921,\*22, \*23
Gearin, Dennis - 1923
Giel, Paul - \*1954
Gilbert, William - 1905
Gomez, Rueben - 1954
Gonzalez, Miguel - \*1921
Goodwin, Tom - 2002
Grant, Edward - 1913

Grissom, Marvin – 1954 Groh, Henry – \*1912 Gumbert, Harry – 1936, 37

### H (14)

Haller, Tom - 1962
Hammaker, Atlee - 1989
Hartley, Grover - \*1911, \*12, \*13
Hartung, Clinton - 1951
Haslin, Michael - \*1937
Hearn, James - 1951, \*54
Hernandez, Livan - 2002
Herzog, Charles - 1911, 12, 13,17
Hill, Carmen - \*1922
Hiller, Charles - 1962
Hubbell, Carl - 1933, 36, 37
Huff, Aubrey - 2010, 12
Hudson, Tim - 2014
Huntzinger, Walter - \*1924

### (2)

Ishikawa, Travis - 2010, 14 Irvin, Monty - 1951, 54

#### **J** (5)

Jackson, Travis – 1923, 24, 33, 36 James, Bryne – \*1933 Jansen, Lawrence – 1951 Jones, Sheldon – 1951 Jonnard, Claude – \*1922, 23, 24

#### **K** (11)

Katt, Raymond - \*1954 Kauff, Benjamin - 1917 Kelly, George - 1921, 22, 23,24 Kennedy, Montia - 1951 Kent, Jeff - 2002 Koenig, Mark - 1936 Konikowski, Alex - 1951, \*54 Kontos, George - 2012 Kopf, Walter - \*1921 Koslo, George - 1951 Kuenn, Harvey - 1962

#### L (13)

LaCoss, Mike - 1989 Larsen, Don - 1962 Leiber, Henry - 1936, 37 Leslie, Samuel - 1936, 37 Liddle, Don - 1954 Lincecum, Tim - 2010, 12, 14 Lindstrom, Fred - 1924 Litton, Greg - 1989 Lobert, John - \*1917 Lockman, Carroll - 1951, 54 Lofton, Kenny - 2002 Lohrke, Jack - 1951 Lopez, Javier - 2010, \*12, 14

#### M (36)

Machi, Jean - 2014 Madjeski, Edward - \*1937 Maglie, Sal - 1951, 54 Maguire, Fred - 1923 Maldonado, Candy - 1989 Manwaring, Kirt - 1989 Marichal, Juan - 1962 Marquard, Rich - 1911, 12, 13 Martinez, Ramon - 2002 Mathewson, Christy - 1905, 11,12, 13 Maun, Ernest - \*1924 Mayo, Edward - 1936 Mays, Willie - 1951, 54, 62 McCall, John - \*1954 McCarthy, John - 1937 McCarty, Lewis - 1917 McCormick, Harry - 1912, 13 McCormick, Mike - \*1962 McCovey, Willie - 1962 McGann, Dennis - 1905 McGinnity, Joseph - 1905 McLean, John - 1913 McQuillan, Hugh - 1922, 23, 24 Melton, Clifford - 1937 Merkle, Fred - 1911, 12, 13 Mertes, Samuel - 1905 Meusel, Emil - 1921, 22, 23, 24 Meyers, John - 1911, 12, 13 Mijares, Jose - 2012 Miller, Stu - 1962 Mitchell, Kevin - 1989 Moore, Joseph - 1933, 36, 37 Morse, Michael - 2014 Mota, Guillermo - 2010, \*12 Mueller, Donald - \*1951, 54 Murray, John - 1911, 12, 13, \*17

#### N (6)

Nady, Xavier – \*2012 Nehf, Arthur – 1921, 22, 23, 24 Nen, Robb – 2002 Nieman, Robert – 1962 Nixon, Donnell – 1989 Noble, Rafael –1951

### 0 (5)

O'Connell, James – 1923, \*24 O'Dell, William – 1962 Orsino, John – 1962 Ortiz, Russ – 2002 Ott, Mel – 1933, 36, 37

### **P** (13)

Pagan, Angel – 2012 Pagan, Jose – 1962 Panik, Joe - 2014
Parmelee, LeRoy - \*1933
Paulette, Eugene - \*1911
Peavy, Jake - 2014
Peel, Homer - 1933
Pence, Hunter - 2012, 14
Perez, Juan - 2014
Perritt, William - 1917
Petit, Yusmeiro - 2014
Pierce, William - 1962
Posey, Buster - 2010, 12, 14

#### **R** (17)

Ramirez, Ramon - 2010 Rariden, William - 1917, \*22 Rawlings, John - 1921, \*22 Renteria, Edgar - 2010 Rhodes, James - 1954 Richards, Paul - \*1933 Rigney, William - 1951 Riles, Ernie - 1989 Ripple, James - 1936, 37 Robertson, Davis - 1917, \*22 Rodriguez, Felix - 2002 Romo, Sergio - 2010, 12, 14 Ross, Cody - 2010 Rowand, Aaron - 2010 Rueter, Kirk - 2002 Ryan, John - 1933, 37 Ryan, Wilfred - \*1921, 22, 23, 24

### **S** (34)

Sallee, Harry - 1917 Salveson, John - \*1933 Sanchez, Freddy - 2010 Sanchez, Hector - 2012 Sanchez, Jonathan - 2010 Sanders, Reggie – 2002 Sandoval, Pablo - 2010, 12, 14 Sanford, John - 1962 Santiago, Benito - 2002 Schenz, Henry - 1951 Schierholtz, Nate - 2010 Schmidt, Jason - 2002 Schumacher, Harold - 1933, 36, 37 Schupp, Ferdinand - 1917 Scott, John - 1922, 23 Scutaro, Marco - 2012 Shafer, Arthur - 1912, 13 Shea, Patrick - \*1921 Sheridan, Pat - 1989 Shinjo, Tsuyoshi - 2002 Shinners, Ralph - \*1923 Smith, Al - 1936, 37 Smith, Earl - 1921, 22 Smith, Jim - \*1917 Snodgrass, Fred - 1911, 12, 13 Snow, J.T. - 2002 Snyder, Frank - 1921, 22, 23, 24 Southworth, William - 1924 Spencer, George - 1951 Spencer, Glenn - \*1933

Stanky, Ed – 1951 Strang, Samuel – 1905 Strickland, Hunter – 2014 Susac, Andrew – 2014

#### T (11)

Taylor, Luther - \*1905 Taylor, William - \*1954 Terry, Bill - 1924, 33, 36 Tesreau, Charles - 1912, 13, 17 Theriot, Ryan - 2010 Thompson, Henry - 1951, 54 Thompson, Robby - 1989 Thorpe, James - \*1913, 17 Toney, Fred - 1921 Torrealba, Yorvit - \*2002 Torres, Andres - 2010

#### **U** (2)

Uribe, Jose - 1989 Uribe, Juan - 2010

### **V** (2)

Vergez, John - \*1933 Vogelsong, Ryan - 2012, 14

### **W** (13)

Watson, John - 1923, 24 Westrum, Wes - 1951, 54 Whiteside, Eli - \*2010 Wilhelm, Hoyt - 1954 Wilhoit, Joseph - 1917 Williams, David - 1951, 54 Williams, Matt - 1989 Wilson, Arthur - 1911, 12, 13 Wilson, Brian - 2010 Wilson, Lewis - 1924 Witasick, Jay - 2002 Worthigton, Al - \*1954 Worrell, Tim - 2002

#### X(0)

## **Y** (2)

Youngs, Ross - 1921, 22, 23, 24 Yvars, Sal - 1951

#### **Z** (2)

Zerbe, Chad – 2002 Zito, Barry – 2014

### Managers (7)

Baker, Dusty - 2002 Bochy, Bruce - 2010, 12, 14 Craig, Roger - 1989 Dark, Alvin - 1962 Durocher, Leo - 1951, 54 McGraw, John - 1905, 11, 12, 13, 17, 21, 22, 23, 24 Terry, Bill - 1933, 36, 37

## **National League Wild Card**

#### 2014 - SAN FRANCISCO GIANTS vs. PITTSBURGH PIRATES

(GIANTS WIN SERIES, 1 GAME TO 0)

PNC Park crowd of 40,629. Crawford became the first shortstop to hit a grand slam in postseason history and he joined Chuck Hiller (1962 World Series), Will Clark

League Wild Card game backed by the arm of Madison Bumgarner and the bat of Brandon Crawford. Bumgarner threw a four-hitter while striking out 10 batters and Crawford hit a grand slam in the 4th inning off Edinson Volguez, sending the Giants from a winner-take-all wildcard game to a National League Division Series matchup with the Washington Nationals.

The Giants defeated the Pirates, 8-0, in the National

With the bases loaded in the 4th inning and nobody out in a scoreless game, Crawford turned on Volquez's hanging breaking ball and sent it to right field, landing a few rows deep and giving the Giants a 4-0 lead while silencing a

(1989 National League Championship Series) and Buster Posey (2012 NLDS) as the only Giants to hit a grand slam in postseason play. Bumgarner, meanwhile, dominated one of the NL's best

lineups, walking one and allowing just four singles on 109 pitches, 79 for strikes. Moments after finishing his shutout, Bumgarner found himself surrounded by teammates in the middle of the diamond celebrating a playoff victory.

| 2014 | Date | Site          | W/L | Score | Winner    | Loser   | Save | Attendance |
|------|------|---------------|-----|-------|-----------|---------|------|------------|
| 1    | 10/1 | at Pittsburgh | W   | 8-0   | BUMGARNER | Volquez |      | 40,629     |

please note Bold Cap indicates a complete game performance

## 2016 – SAN FRANCISCO GIANTS vs. NEW YORK METS

(GIANTS WIN SERIES, 1 GAME TO 0)



A game billed as a matchup between two of the Majors' most dominant pitchers proved exactly that as Noah Syndergaard and **Madison Bumgarner** matched zeroes for the first 7.0 innings. Syndergaard held the Giants hitless through 5.2 innings until a **Denard Span** single ended the no-hit bid. Bumgarner went the distance, scattering just four hits and two walks to go with six strikeouts.

With Mets closer Jeurys Familia on the mound and the game still locked in a scoreless tie in the top of the 9th, Brandon Crawford ripped a double to left-center on one of the few hard-hit balls of the night. Familia struck out Angel Pagan, then walked Joe Panik.

Next up, Conor Gillaspie, who crushed a three-run homer that accounted for all the game's runs. Gillaspie became the third player in Major League history whose first career postseason home run was a go-ahead homer in the 9th inning or later in a winner-take-all game.

Meanwhile, Bumgarner became the first pitcher in baseball history with multiple postseason winner-take-all complete game shutouts.

| 2016 | Date | Site           | W/L | Score | Winner    | Loser       | Save | Attendance |
|------|------|----------------|-----|-------|-----------|-------------|------|------------|
| 1    | 10/5 | at New York-NL | W   | 3-0   | BUMGARNER | Syndergaard |      | 44,747     |



## **National League Division Series**

## 1997 - SAN FRANCISCO GIANTS vs. FLORIDA MARLINS

#### (MARLINS WIN SERIES, 3 GAMES TO 0)



San Francisco won its first National League West title since 1989 to become only the fourth team during the 20th century to win its division after finishing in last place the previous season.

The Giants outdueled the Dodgers in a classic pennant race for the N.L. West flag. Perhaps the crowning moment of San Francisco's magical ride came Sept. 18 when catcher **Brian Johnson** led off the 12th inning with a game-winning clout off Los Angeles' Mark Guthrie to put the Giants in a first place tie with nine games remaining.

New General Manager **Brian Sabean** revamped the Giants roster, bringing in 15 players who were not in the organization at the end of the 1996 campaign. He shocked the baseball world by acquiring All-Star pitchers **Wilson Alvarez** and **Roberto Hernandez** and 18-year Major League veteran pitcher **Danny Darwin** from the

Chicago White Sox in exchange for six minor leaguers at the July 31 trading deadline.

The renewed Giants made their first post season appearance in eight years when they faced National League Wild Card entry Florida Marlins in the Division Series. Despite losing all three games of the series, San Francisco gave Florida its toughest test en route to its first World Championship.

Both Games #1 and #2 came down to the last at-bat, with Florida taking advantage of being the home club and posting 2-1 and 7-6 victories, respectively.

Despite two solo home runs by Giants' second baseman **Jeff Kent** in Game #3, the Marlins finished off the sweep on the strength of Devon White's 6th inning grand slam off Alvarez.

| 1997 | Date | Site             | W/L | Score | Winner    | Loser        | Save | Attendance |
|------|------|------------------|-----|-------|-----------|--------------|------|------------|
| 1    | 9/30 | at Florida       | L   | 1-2   | Cook      | Tavarez      |      | 42,167     |
| 2    | 10/1 | at Florida       | L   | 6-7   | Nen       | R. Hernandez |      | 41,283     |
| 3    | 10/3 | at San Francisco | L   | 2-6   | Fernandez | Alvarez      |      | 57,188     |

#### 2000 - SAN FRANCISCO GIANTS vs. NEW YORK METS

#### (METS WIN SERIES, 3 GAMES TO 1)



San Francisco won its second National League West title in four years as the club posted a Major League-best 97-65 mark, only to see its October run stopped short by the Wild Card New York Mets, a club that would eventually win the NL flag.

The Giants enjoyed a truly magical regular season, its first in its new jewel of a home, Pacific Bell Park. Playing in front of 81 straight sellouts that accounted for a franchise-record 3,244,320 fans, San Francisco rattled off a 55-26 ledger, matching the Mets for the best home mark in the majors.

**Dusty Baker** won his third NL Manager of the Year award after guiding his troops to a Major League-best 51-26 record after the All-Star Break, resulting in an 11-game cushion, the Giants' largest winning margin since 1913.

San Francisco produced its most prolific offensive attack in 70 years, led by National League Most Valuable Player **Jeff Kent**. Teammate **Barry Bonds**, who finished second in the MVP voting, clubbed 49 home runs.

The Giants jumped out to a 1-0 lead in the NLDS with a 5-1 victory in front of a raucous Game #1 crowd at Pacific Bell Park. **Livan Hernandez** held New York to one run over 7.2 innings white **Ellis Burks** clubbed a three-run, 3rd-inning homer off the left field foul pole.

**J.T. Snow's** dramatic three-run, pinch-hit homer in the bottom of the 9th tied Game #2 4-4, but the Mets would rally to win 5-4 in 10 innings and even the series at a game apiece.

Unfortunately for San Francisco, its offense went south when the club went East, as the Giants could manage only two runs in 22 innings at Shea Stadium. New York's Benny Agbayani gave the Mets a 3-2 victory in Game #3 with a 13th inning solo home run, and Bobby Jones hurled a one-hit shutout for a 4-0 win in the Game #4 clincher.

| 2000 | Date | Site             | W/L | Score    | Winner       | Loser     | Save   | Attendance |
|------|------|------------------|-----|----------|--------------|-----------|--------|------------|
| 1    | 10/4 | at San Francisco | W   | 5-1      | L. Hernandez | Hampton   |        | 40,430     |
| 2    | 10/5 | at San Francisco | L   | 4-5 (10) | Benitez      | Rodriguez | Franco | 40,430     |
| 3    | 10/7 | at New York      | L   | 2-3 (13) | White        | Fultz     |        | 56,270     |
| 4    | 10/8 | at New York      | L   | 0-4      | B. JONES     | Gardner   |        | 52,888     |

#### 2002 – SAN FRANCISCO GIANTS vs. ATLANTA BRAVES

### (GIANTS WIN SERIES, 3 GAMES TO 2)



Following a 3-0 loss at Florida on August 18, a stagnant San Francisco club stood at 66-56, four games behind Los Angeles in the NL Wild Card chase. From then on, the Giants would play like champions, going 29-10 down the stretch to capture the league's fourth playoff spot by three and a half contests over the Dodgers.

Despite a 95-win campaign that tied for the fourth-most victories in San Francisco history, the Giants entered the NLDS as heavy underdogs to the Atlanta Braves, who captured their 11th-consecutive division crown by an astounding 19.0-game margin.

Undaunted by their opponents and buoyed by the right arm of starter **Russ Ortiz**, the Giants stormed into Turner Field and won the series opener by an 8-5 count as **Rich Aurilia**, **Benito Santiago** and **J.T. Snow** all collected two RBI apiece.

Yet, the hope of Game #1 quickly turned into despair, as Atlanta backed the stout pitching of Kevin Millwood and Greg Maddux, respectively, with 17 combined runs in a pair of routs to take a 2-1 series lead.

Facing the prospect of a long winter, San Francisco turned to past playoff hero **Livan Hernandez** to work his magic once again in Game #4 at Pacific Bell Park. The big right-hander responded by hurling 8.1-strong innings, while Aurilla finished 3-for-4 with a homer and four RBI as the Giants won 8-3 to force a return trip to Atlanta.

In the decisive Game #5, **Barry Bonds** exorcised his demons of postseasons past, singling and scoring the Giants' first run in the 2nd and clubbing an opposite-field, solo homer in the 4th that gave SF a 2-0 lead. Ortiz became the first Giants pitcher to win two games in the same post season series since **Carl Hubbell** went 2-0 in the 1933 World Series, yet San Francisco's 3-1 victory was in doubt until the end. With two men on and none out in the 9th, closer **Robb Nen** struck out Gary Sheffield then induced Chipper Jones to ground into a series-ending double play.

| 2002 | Date | Site             | W/L | Score | Winner       | Loser    | Save | Attendance |
|------|------|------------------|-----|-------|--------------|----------|------|------------|
| 1    | 10/2 | at Atlanta       | W   | 8-5   | Ortiz        | Glavine  | Nen  | 41,903     |
| 2    | 10/3 | at Atlanta       | L   | 3-7   | Millwood     | Rueter   |      | 47,167     |
| 3    | 10/5 | at San Francisco | L   | 2-10  | Maddux       | Schmidt  |      | 43,043     |
| 4    | 10/6 | at San Francisco | W   | 8-3   | L. Hernandez | Glavine  |      | 43,070     |
| 5    | 10/7 | at Atlanta       | W   | 3-1   | Ortiz        | Millwood | Nen  | 45,203     |

### 2003 - SAN FRANCISCO GIANTS vs. FLORIDA MARLINS

### (MARLINS WIN SERIES, 3 GAMES TO 1)



For the first time since 1936-37, the Giants earned consecutive appearances in postseason play, as the club won its third National League West title in seven years and became only the second team in franchise history to go wire-to-wire with an overall finish of 100-61.

A flurry of offseason moves brought new faces to San Francisco as the team introduced first year manager **Felipe Alou** and four new starters to the lineup. The revamped club breezed by their opposition, ending their campaign 15.5 games ahead of the Dodgers for the Giants' largest advantage in 91 years.

General Manager **Brian Sabean** garnered Executive of the Year accolades for constructing the team with the third best record in baseball and **Barry Bonds** earned his unprecedented sixth National League Most Valuable Player Award.

Headed into Game #1 of the NLDS rested and primed for success, pitching ace **Jason Schmidt** thrived in the intense atmosphere at SBC Park, tossing a completegame three-hitter as the Giants blanked the visiting Marlins 2-0.

A sudden turn of events plagued the Giants in Game #2, as San Francisco saw their 4-1 lead quickly vanish as Gold Glovers made costly miscues and the Marlins escaped SBC Park with a 9-5 win.

Knotted up at 1-1, both teams headed to South Florida, but the Giants' run of bad luck seemed to follow. After taking a 3-2 advantage in the 11th inning of Game #3, SF let the Marlins slip back into the contest after a dropped fly ball by **Jose Cruz, Jr.** allowed the tying run on base. With two out, the bases loaded and a 1-2 count on Ivan Rodriguez, **Tim Worrell's** next pitch was drilled into right field for a game-winning, two-run single.

In Game #4, San Francisco's furious comeback in the 9th fell short as **J.T. Snow** was thrown out at the plate on **Jeffrey Hammonds'** two-out single to left, giving the Marlins a 7-6 victory and ending the Giants' hopes for another playoff run.

| 2003 | Date | Site             | W/L | Score   | Winner  | Loser     | Save   | Attendance |
|------|------|------------------|-----|---------|---------|-----------|--------|------------|
| 1    | 9/30 | at San Francisco | W   | 2-0     | SCHMIDT | Beckett   |        | 43,704     |
| 2    | 10/1 | at San Francisco | L   | 5-9     | Pavano  | Nathan    |        | 43,766     |
| 3    | 10/3 | at Florida       | L   | 3-4(11) | Looper  | Worrell   |        | 61,488     |
| 4    | 10/4 | at Florida       | L   | 6-7     | Pavano  | Rodriguez | Urbina | 65,464     |

#### 2010 - SAN FRANCISCO GIANTS vs. ATLANTA BRAVES

#### (GIANTS WIN SERIES, 3 GAMES TO 1)



After clinching the 2010 NL West Crown in the final game of the regular season, the Giants entered the NL Division Series at home vs. the Atlanta Braves. In order to get there, Giants' General Manager **Brian Sabean** had built a pitching staff that led the Majors in ERA with a 3.36 figure, while also revamping his offense throughout the season by acquiring difference-making outfielders **Pat Burrell** and **Cody Ross** as well as bringing up eventual 2010 NL Rookie of the Year **Buster Posey** from the minor leagues in late Mav.

San Francisco made a push for the 2010 NL West title on August 27. Entering that day, SF was 6.0 games back of San Diego Padres, however the Giants were red hot in the season's final month, posting an 18-8 record, which was the second-best winning percentage in baseball.

The Giants would win the NLDS over the Braves 3-games-to-1 behind their stalwart pitching as all four games in the series were decided by a one-run margin, which marked the first time in postseason history in which every game

was decided by one run. The pitching staff posted a 1.66 ERA as **Tim Lincecum** was dominant in his postseason debut, tossing a two-hit, 14-strikeout shutout during the Giants' 1-0 win in Game #1.

San Francisco lost Game #2 as the Braves' Rick Ankiel hit a splash hit home run in the top of the 11th frame to help Atlanta pull ahead 5-4.

The next two games were won in dramatic fashion as SF rallied past the Braves 3-2 in Game #3, thanks in part to three fielding errors by Atlanta second baseman Brooks Conrad.

**Madison Bumgarner** came up aces in Game #4 as he held Atlanta to two runs in 6.0 innings in his postseason debut.

However, it was **Cody Ross** who played hero in the clinching game as he homered in the 6th inning to break up Derek Lowe's no-hit bid, while also driving in the go-ahead run in the 7th inning as SF won 3-2 and clinched their first division series since 2002.

| 2010 | Date  | Site             | W/L | Score   | Winner     | Loser   | Save   | Attendance |
|------|-------|------------------|-----|---------|------------|---------|--------|------------|
| 1    | 10/7  | at San Francisco | W   | 1-0     | LINCECUM   | Lowe    |        | 43,936     |
| 2    | 10/8  | at San Francisco | L   | 5-4(11) | Farnsworth | Ramirez |        | 44,046     |
| 3    | 10/10 | at Atlanta       | W   | 3-2     | Romo       | Kimbrel | Wilson | 53,284     |
| 4    | 10/11 | at Atlanta       | W   | 3-2     | Bumgarner  | Lowe    | Wilson | 44.532     |

### 2012 - SAN FRANCISCO GIANTS vs. CINCINNATI REDS

### (GIANTS WIN SERIES, 3 GAMES TO 2)



The 2012 edition of the Giants won the division title despite crushing injuries and unexpected slumps. All-Star closer **Brian Wilson** was lost for the year after a second Tommy John surgery, **Freddy Sanchez** never returned after battling back and shoulder issues, **Melky Cabrera**, acquired in the offseason, was lost in mid-August after testing positive for testosterone and two-time Cy Young award winner **Tim Lincecum** was having the worst season of his career.

Meanwhile, the Dodgers, with an influx of cash, shook the baseball world with a nine player trade with the Red Sox, centered around slugger Adrian Gonzalez going back to the West Coast.

However, All-Star catcher and 2012 MVP **Buster Posey**, along with mid-season acquisitions **Marco Scutaro** and **Hunter Pence**, ignited the Giants and after trailing the Dodgers by 7.5 games as late as May 28, they slowly chipped away and ended up winning the West by a whopping 8.0 games, their second division title in the last three seasons.

Their first round opponent in the playoffs, the Cincinnati Reds, led by Joey Votto and Brandon Phillips, stormed into San Francisco and took the first two games from the Giants, winning by scores of 5-2 and 9-0. Facing the daunting task of being down 2-0 in the best-of-five division series, the Giants now had to win three consecutive games on the road, something that had never been accomplished in baseball postseason history.

With all the local and national media counting the Giants out, Pence stood up and fired up his teammates with a football-like huddle and rallying speech in the dugout prior to Game #3, a game in which SF won 2-1, avoiding a sweep.

In Game #4, **Angel Pagan** hit the first leadoff home run in Giants' posteason history, and **Gregor Blanco** and **Pablo Sandoval** connected later for an 8-3 victory that evened the series at 2-2.

Not just any comeback would get SF back to playing for a pennant. It would take one of Giant proportions and Posey helped make it happen as he hit the third grand slam in Giants' postseason history and San Francisco pulled off an unprecedented revival, moving to the LCS with a 6-4 victory over the Reds in the deciding Game #5.

| 2012 | Date  | Site             | W/L | Score | Winner   | Loser     | Save | Attendance |
|------|-------|------------------|-----|-------|----------|-----------|------|------------|
| 1    | 10/6  | at San Francisco | L   | 2-5   | LeCure   | Cain      |      | 43,492     |
| 2    | 10/7  | at San Francisco | L   | 0-9   | Arroyo   | Bumgarner |      | 43,505     |
| 3    | 10/9  | at Cincinnati    | W   | 2-1   | Romo     | Broxton   |      | 44,501     |
| 4    | 10/10 | at Cincinnati    | W   | 8-3   | Lincecum | Leake     |      | 44,375     |
| 5    | 10/11 | at Cincinnati    | W   | 6-4   | Cain     | Latos     | Romo | 44,142     |

492 — SFGIANTS.COM

### 2014 - SAN FRANCISCO GIANTS VS. WASHINGTON NATIONALS

### (GIANTS WIN SERIES, 3 GAMES TO 1)



San Francisco defeated the heavily favored Washington Nationals, three-games-to-one in the National League Division Series.

Jake Peavy pitched no-hit ball for 4.0 innings and didn't allow a run in his 5.2-inning outing in Game #1. Hunter Strickland bailed Peavy out of a bases-loaded jam in the 6th by striking out lan Desmond. Bryce Harper and Asdrubal Cabrera each hit solo homers off Strickland in the 7th as the Nationals cut a 3-0 deficit to 3-2. Sergio Romo worked out of a jam in the 8th and Santiago Casilla retired all three hitters in the 9th for the save.

What became the longest-ever postseason game in terms of time (6:23) and tied for the longest in terms of innings had seemed headed for a conclusion in the 9th in Game #2. Washington's Jordan Zimmermann had a 1-0 lead, was working on a three-hitter and had retired 20 consecutive batters before walking Joe Panik with two outs in the final frame. Manager Matt Williams then brought in Drew Storen to face Buster Posey, who hit a first-pitch single, and then Pablo Sandoval tied the game by slicing a double into the left-field corner to bring home Panik. The Nats' relay was just in time to cut down Posey at the plate. The game soon spun into extra innings. Yusmeiro Petit threw 6.0-shutout innings, during which he allowed one

hit and struck out seven. Leading off the 18th, **Brandon Belt** drove a Tanner Roark pitch over the right-field wall to put the Giants in front. Strickland preserved the edge in the bottom of the inning to pick up the save.

The Giants' 10-game postseason winning streak ended with an error in Game #3. **Madison Bumgarner** and Doug Fister were locked in a scoreless matchup in the 7th before the San Francisco ace inaccurately threw to 3rd after fielding Wilson Ramos' sacrifice bunt. Two runs scored on the errant throw.

A bases-loaded walk to **Gregor Blanco** and an RBI groundout by Panik gave the Giants a 2-0 lead in the second inning of Game #4. **Hunter Pence** made one of the Giants' top defensive plays of the postseason in the 6th when he banged into the right-field wall as he tracked down Jayson Werth's drive. However, Bryce Harper homered off Strickland in the following inning to tie the game at 2-2. The Giants regained the lead for good in the bottom of the inning on Aaron Barrett's wild pitch on which Panik came home. With two outs and the bases empty in the 9th, Casilla walked Harper before getting Wilson Ramos on a grounder to Panik at second. The Giants soon would spray champagne and prepare to meet the Cardinals in the NLCS.

| 2014 | Date | Site             | W/L | Score   | Winner     | Loser     | Save       | Attendance |
|------|------|------------------|-----|---------|------------|-----------|------------|------------|
| 1    | 10/3 | at Washington    | W   | 3-2     | Peavy      | Strasburg | Casilla    | 44,035     |
| 2    | 10/4 | at Washington    | W   | 2-1(18) | Petit      | Roark     | Strickland | 44,035     |
| 3    | 10/6 | at San Francisco | L   | 1-4     | Fister     | Bumgarner |            | 43,627     |
| 4    | 10/7 | at San Francisco | W   | 3-2     | Strickland | Thornton  | Casilla    | 43,464     |

#### 2016 - SAN FRANCISCO GIANTS VS. CHICAGO CUBS

### (CUBS WIN SERIES, 3 GAMES TO 1)



The heavily favored Cubs defeated the Giants three-games-to-one in the best-of-five division series. Jon Lester outdueled **Johnny Cueto** in Game #1, a 1-0 Giants loss. Both Lester and Cueto logged 8.0 innings each, with the difference, a solo home run off the bat of Javier Baez in the 8th inning off Cueto making the Cubs Game #1 winners

Game #2 pitted **Jeff Samardzija** against Kyle Hendricks and both starters lasted less than four innings, with Hendricks being removed due to injury and Samardzija getting roughed up for four runs on six hits in just 2.0 innings of work. Cubs relief pitcher Travis Wood homered off **George Kontos** and the Giants could not overcome an early 4-0 deficit as they dropped a 5-2 decision to go down 0-2 in the series.

The Giants needed a win in Game #3 or they would find themselves packing their bags for the offseason. It took 13.0 innings, but the Giants outlasted the Cubs by a 6-5

score to get into the win column. The Giants rallied for three runs off LHP Aroldis Chapman in the 8th to go ahead 5-3, then the Cubs stormed back to tie the score at 5-5 in the 9th. Four innings later, **Brandon Crawford** led off the 13th with a double and **Joe Panik** followed with a double off the right field wall, giving San Francisco the walk-off win.

Game #4 will leave a sour taste in Giants' fans mouths for a while as the team led 5-2 in the 9th and were just three outs away from pushing the series back to Chicago for a deciding fifth and final game. However, the Giants' bullpen, a problem for SF the latter part of the season, unraveled by giving up four runs on four hits and an error in the final frame to allow the Cubs to take a 6-5 victory.

Giants starter **Matt Moore** had one of his best starts of the year, allowing just two runs on two hits with 10 strikeouts in 8.0 innings of work.

| 2016 | Date  | Site             | W/L | Score    | Winner | Loser      | Save    | Attendance |
|------|-------|------------------|-----|----------|--------|------------|---------|------------|
| 1    | 10/7  | at Chicago-NL    | L   | 0-1      | Lester | Cueto      | Chapman | 42,148     |
| 2    | 10/8  | at Chicago-NL    | L   | 2-5      | Wood   | Samardzija | Chapman | 42,392     |
| 3    | 10/10 | at San Francisco | W   | 6-5 (13) | Blach  | Montgomery |         | 38,571     |
| 4    | 10/11 | at San Francisco | L   | 5-6      | Rondon | Smith      | Chapman | 35,166     |

### 2021 - SAN FRANCISCO GIANTS vs. LOS ANGELES DODGERS





The 2021 NL West Champion Giants concluded their 139th regular season of play by winning their sixth NL West title and first since 2012, beating the Dodgers by just 1.0 game in the division with an overall record of 107-55, the Giants' best record in franchise history.

The Giants and Dodgers matched up in the Division Series, the first time these teams faced one another in the postseason. It was the first-ever postseason meeting that two teams played one another after winning at least 105 games in the regular season (LA won 106 games).

Game #1 pitted **Logan Webb** against Walker Buehler, with Webb outdueling the Dodgers ace by pitching 7.2-scoreless innings with 10 strikeouts. Webb became the fourth Giant to strike out double-digit batters in his first career postseason game and was the only one of the four to not allow a walk in the Giants 4-0 victory

The Dodgers dominated Game #2 by winning 9-2, scoring seven of the nine runs in the final four innings.

Game #3 was a matchup between former Dodger **Alex Wood** and Max Scherzer. **Evan Longoria** provided the game's only run in the 5th inning by hitting a solo homer and the Giants took a two games to one series lead. It marked the Giants' 100th career postseason win and their 27th postseason shutout all-time.

**Anthony DeSclafani**, making his postseason debut, lasted just 1.2 innings, allowing two runs on five hits in his Game #4 start as the Giants dropped the fourth game by a 7-2 count. Mookie Betts led the Dodgers with three RBI.

In the fifth and final game of the series on October 14 at Oracle Park, the Dodgers and Giants were tied at 1-1 heading into the 9th inning before LA took a 2-1 lead on a Cody Bellinger RBI single. That was all LA needed as Max Scherzer closed out the victory to advance the Dodgers to the NLCS.

| 2021 | Date  | Site             | W/L | Score | Winner    | Loser      | Save     | Attendance |
|------|-------|------------------|-----|-------|-----------|------------|----------|------------|
| 1    | 10/8  | at San Francisco | W   | 4-0   | Webb      | Buehler    |          | 41,934     |
| 2    | 10/9  | at San Francisco | L   | 2-9   | Urias     | Gausman    |          | 42,275     |
| 3    | 10/11 | at Los Angeles   | W   | 1-0   | T. Rogers | Scherzer   | Doval    | 53,299     |
| 4    | 10/12 | at Los Angeles   | L   | 2-7   | Kelly     | DeSclafani |          | 52,935     |
| 5    | 10/14 | at San Francisco | L   | 1-2   | Jansen    | Doval      | Scherzer | 42,275     |

## **National League Championship Series**

## 1971 - SAN FRANCISCO GIANTS vs. PITTSBURGH PIRATES

(PIRATES WIN SERIES, 3 GAMES TO 1)



After winning its first National League West crown, San Francisco entered the National League Championship Series as the favorite against Eastern Division titlists Pittsburgh. The Giants had posted nine wins in 12 contests vs. the Pirates during the regular season.

However, the Giants ran into the hot hitting of Pirates' first baseman Bob Robertson, who clubbed four home runs to lead Pittsburgh to a three games-to-one series victory.

Since staff ace Juan Marichal pitched San Francisco to the NL West flag in its season finale at San Diego, future Hall of Famer Gaylord Perry got the call in Game #1. The right-hander scattered four runs (three earned) and nine hits over his complete game effort as Willie McCovey and Tito Fuentes each delivered two-run home runs in the fourth inning to power SF to a 5-4 victory.

Then Robertson took over. He clubbed a NLCS record three home runs in Game #2 to lead the Pirates to a 9-4 triumph. The first baseman finished 4-for-4 with four runs scored and five RBI as Pittsburgh's victory ended a six-game losing streak at Candlestick Park.

Marichal pitched a four-hitter when the playoffs shifted to Three Rivers Stadium for Game #3, but home runs by Robertson and Richie Hebner gave the Pirates a 2-1 victory behind Bob Johnson and Dave Guisti. The Bucs advanced to the World Series when they tattooed Perry for seven runs and 10 hits over 5.2 innings in the fourth and final game of the series.

| 1971 | Date | Site             | W/L | Score | Winner     | Loser    | Save   | Attendance |
|------|------|------------------|-----|-------|------------|----------|--------|------------|
| 1    | 10/2 | at San Francisco | W   | 5-4   | PERRY      | Blass    |        | 40,977     |
| 2    | 10/3 | at San Francisco | L   | 4-9   | Cumberland | Ellis    | Giusti | 42,562     |
| 3    | 10/5 | at Pittsburgh    | L   | 1-2   | Johnson    | MARICHAL | Giusti | 38,322     |
| 4    | 10/6 | at Pittsburgh    | L   | 5-9   | Kison      | Perry    | Giusti | 35,487     |

### SAN FRANCISCO GIANTS 1971



THIRD ROW:

CHRIS SPEIER, JUAN MARICHAL, FRANK DUFFY, BATBOYS STEVE SOCKOLOV AND JIM SAUNDERS, RON BRYANT, DON CARRITHERS, JOHN CUMEBRIAND, JIM ROSAIRIO.

TRAVELING SCRETARY PRANK BERGONZI, DICK DIETZ, RUSS GIBSON, COACH OZZIE VIRGIL, COACH JOHNNY MCHAMARA, COACH WES WESTRUM, MANAGER CHARLIE FOX, COACH LARRY JANSEN, ALAN GALLAGHER, DON MCMAHON, GAZLORD PERFY, ASSISTANT TRAINER AL WYLDER (STANDING).

EQUIPMENT MANAGER EDDIE LOGAN, ASSISTANT EQUIPMENT MANAGER MIKE MURPHY, WILLIE MAYS, JERRY JOHNSON BOSBY BONS, JIM BARR, TYPO FURNES, STEVE HAMILTON, JIM HART, JIM WILLOUGHBY, WILLIE MACOVEY, FRAN HEALY, HAL LANIER, TRAINER LEG HUGHES. INSET: DAVE KINGMAN (LEFT), KEN HENDERSON (RIGHT).

### 1987 - SAN FRANCISCO GIANTS vs. ST. LOUIS CARDINALS

#### (CARDINALS WIN SERIES, 4 GAMES TO 3)



The Giants became only the fourth team in Major League history since 1900 to finish first within two years of a 100-loss disaster. SF rattled off a 90-72 mark to win the 1987 National League West crown after going 62-100 in 1985.

San Francisco battled back from a five-game deficit on Aug. 7 and went 37-17 the rest of the way to capture its first NL West title in 16 years.

Jeffrey Leonard, whose "one-flap-down" home run trot was the story of the series, became the first player on a losing team to capture the NLCS MVP honor when he hit .417 with four home runs and five RBI despite the Giants falling to the Cardinals in seven games. San Francisco split the first two games of the series in St. Louis, with Dave Dravecky, who was acquired from the San Diego

Padres in a seven-player deal on July 4, shutting out the Cardinals on two hits in Game #2. When the series moved to Candlestick Park, the Giants took a 4-0, fifth-inning advantage in Game #3 but the Cardinals roared back to post a 6-5 victory and take a 2-1 lead in the series.

Leonard responded by crushing a two-run clout in the fifth inning of the fourth game to push San Francisco to a series-evening 4-2 triumph. His four homers in four games tied the Championship Series record for a league playoff of any duration.

The Giants took a three games-to-two series advantage back to St. Louis after posting a 6-3 victory in the fifth contest. However, San Francisco didn't score a run in either of the last two games.

| 1987 | Date  | Site             | W/L | Score | Winner   | Loser       | Save    | Attendance |
|------|-------|------------------|-----|-------|----------|-------------|---------|------------|
| 1    | 10/6  | at St. Louis     | L   | 3-5   | Mathews  | Reuschel    | Dayley  | 55,331     |
| 2    | 10/7  | at St. Louis     | W   | 5-0   | DRAVECKY | Tudor       |         | 55,331     |
| 3    | 10/9  | at San Francisco | L   | 5-6   | Forsch   | D. Robinson | Worrell | 57,913     |
| 4    | 10/10 | at San Francisco | W   | 4-2   | KRUKOW   | COX         |         | 57,997     |
| 5    | 10/11 | at San Francisco | W   | 6-3   | Price    | Forsch      |         | 59,363     |
| 6    | 10/13 | at St. Louis     | L   | 0-1   | Tudor    | Worrell     | Dayley  | 55,331     |
| 7    | 10/14 | at St. Louis     | L   | 0-6   | COX      | Hammaker    |         | 55,331     |

### 1989 - SAN FRANCISCO GIANTS vs. CHICAGO CUBS





**Will Clark** carried the Giants to their first NL pennant in 27 years when San Francisco defeated the Chicago Cubs in five games.

Clark provided offensive bookends in the series, starting with six RBI in the opener and ending with a two-out, bases-loaded, series-winning two-run single in the eighth inning of Game #5. "Will the Thrill" established new NLCS standards for average (.650), hits (13), runs (eight), total bases (24) and slugging percentage (1.200).

Included in those opening-game six RBI for Clark was his fourth-inning grand slam off Cubs' starter Greg Maddux, which gave San Francisco an 8-3 lead. The Giants' first baseman finished the contest 4-for-4 with four runs scored, a double and two home runs.

The Cubs claimed victory in Game #2, so the series

headed to San Francisco tied a game apiece. However, **Robby Thompson** clubbed a two-run, 7th-inning homer off Les Lancaster to give the Giants a 5-4 victory in the third game

In one of the most intense at-bats in Giants' postseason history in Game #4, **Matt Williams** locked up with lefty Steve Wilson in a 12-pitch plate appearance that resulted in a two-run blast which propelled San Francisco to a 6-4 victory.

As broadcaster Hank Greenwald said, "27 years of waiting have come to an end" when the Giants posted a 3-2 come-from-behind victory in Game #5. Clark once again delivered the game-winner, a two-run single up the spine of the infield off Mitch "Wild Thing" Williams.

| 1989 | Date | Site             | W/L | Score | Winner    | Loser     | Save      | Attendance |
|------|------|------------------|-----|-------|-----------|-----------|-----------|------------|
| 1    | 10/4 | at Chicago       | W   | 11-3  | Garrelts  | Maddux    |           | 39,195     |
| 2    | 10/5 | at Chicago       | L   | 5-9   | Lancaster | Reuschel  |           | 39,195     |
| 3    | 10/7 | at San Francisco | W   | 5-4   | Robinson  | Lancaster | Bedrosian | 62,065     |
| 4    | 10/8 | at San Francisco | W   | 6-4   | Downs     | Wilson    | Bedrosian | 62,078     |
| 5    | 10/9 | at San Francisco | W   | 3-2   | Reuschel  | Bielecki  | Bedrosian | 62,084     |

496 — SFGIANTS.COM

### 2002 - SAN FRANCISCO GIANTS vs. ST. LOUIS CARDINALS

### (GIANTS WIN SERIES, 4 GAMES TO 1)



Following a furious late-season run to capture the Wild Card berth and a stirring five-game NLDS victory over Atlanta, the Giants provided the only truly fitting encorehey won the club's first NL pennant in 13 years by defeating the St. Louis Cardinals in a scintillating and highly competitive five-contest NLCS.

San Francisco began its run to the Fall Classic by winning each of the first two contests in St. Louis. The Giants pounded Cardinals ace Matt Morris early and often en route to a 9-6 victory in Game #1, while **Jason Schmidt** turned in a dominating Game #2 performance. The right-hander struck out eight and carried a shutout into the eighth inning, while **Rich Aurilia's** two-homer, three-RBI effort spurred a 4-1 triumph.

Despite **Barry Bonds'** dramatic three-run, fifth-inning homer into McCovey Cove that briefly tied Game #3 at Pacific Bell Park, a solo clout by St. Louis' Eli Marrero and stingy pitching by the Cardinal bullpen gave the visitors a 5-4 win and renewed hope.

St. Louis jumped out to a 2-0, 1st-inning lead in Game #4 and appeared on its way to evening the series until a pair

of Giants veterans turned the tide. In the 6th, **J.T. Snow** delivered a two-out, two-run double that knotted the contest. Following a two-out intentional walk to Bonds in the eighth, **Benito Santiago** cemented his series MVP honors by clubbing a full-count offering from Rick White into the left field bleachers for a 4-2 lead. **Robb Nen** struck out the final two hitters in the 9th to strand the tying run at third and close out a 4-3 SF victory.

Giants' lefty **Kirk Rueter** and Morris engaged in a classic October pitchers' duel in a Game #5 that was scoreless until St. Louis broke through with a run in the 7th. Bonds tied the contest 1-1 with an eighth-inning sacrifice fly, thus setting the stage for one of the most dramatic moments in San Francisco history.

Morris retired the first two Giants hitters in the bottom of the 9th inning, but was chased by consecutive singles from **David Bell** and **Shawon Dunston**. St. Louis turned to reliever Steve Kline, and **Kenny Lofton** greeted the southpaw by lining his first pitch into right-center field for a single that scored a sliding Bell as the jubilant NL champion Giants poured onto the field.

| 2002 | Date  | Site             | W/L | Score | Winner  | Loser    | Save         | Attendance |
|------|-------|------------------|-----|-------|---------|----------|--------------|------------|
| 1    | 10/9  | at St. Louis     | W   | 9-6   | Rueter  | Morris   | Nen          | 52,175     |
| 2    | 10/10 | at St. Louis     | W   | 4-1   | Schmidt | Williams | Nen          | 52,195     |
| 3    | 10/12 | at San Francisco | L   | 4-5   | Finley  | Witasick | Isringhausen | 42,177     |
| 4    | 10/13 | at San Francisco | W   | 4-3   | Worrell | White    | Nen          | 42,676     |
| 5    | 10/14 | at San Francisco | W   | 2-1   | Worrell | Morris   |              | 42,673     |



David Bell slides into home plate on a single from Kenny Lofton as the series-clinching run as the Giants clinched the National League pennant to advance to the World Series for the first time since 1989.

### 2010 - SAN FRANCISCO GIANTS vs. PHILADELPHIA PHILLIES

#### (GIANTS WIN SERIES, 4 GAMES TO 2)



The Giants again relied upon the strength of their pitching in the League Championship Series as they went on to win the best-of-seven LCS from the Phillies to clinch their 18th National League Pennant and fourth while in San Francisco.

**Tim Lincecum** outdueled Roy Halladay in Game #1 as **Cody Ross** hit a pair of solo home runs off of the eventual 2010 NL Cy Young award winner to help the Giants defeat the Phillies 4-3 in the opener.

Game #2 did not go as scripted for San Francisco as the Phillies' Roy Oswalt allowed just one run in 8.0 innings and Jimmy Rollins drove in four runs as the Phillies won 6-1. Ross was the lone bright spot for Giants' offense as he connected for his third home run of the series, which tied the game at one apiece in the 5th inning.

San Francisco grabbed a 2-1 edge in Game #3 with a 3-0 shutout behind **Matt Cain**, who stymied the Phillies in 7.0 innings, allowing just two hits. The Giants scored in that has once again it was Ross who delivered a run-scoring single, which helped cement his status as the NLCS MVP.

**Juan Uribe** delivered a walk-off sacrifice fly off Roy Oswalt with one out in the 9th inning as SF took Game #4 by a 6-5 count. **Buster Posey** also contributed offensively

going 4-for-4 and becoming the first rookie in the San Francisco era and second in club history to record four hits in a postseason game.

The Giants entered Game #5 just one win away from clinching their 18th NL Pennant and had their ace on the mound with Lincecum. However, the Phillies countered with Roy Halladay, who was pitching with an injured right groin. The injury did not deter him as the Phillies won 4-2, which sent the series back to Philadelphia.

Early during Game #6 it appeared as if the series would go to seven games, as Giants' starter **Jonathan Sanchez** worked just 2.0 innings, allowing a pair of runs. However, the bullpen was stellar, combining for 7.0-scoreless innings to keep the Giants in the game. **Juan Uribe** hit an opposite-field home run that barely cleared the right-field wall in the 8th inning, sending the Giants' dugout into a frenzy. **Brian Wilson** was called upon after Lincecum, and, allowed consecutive one-out singles in the 8th. Wilson got Carlos Ruiz to lineout into a double-play to escape the frame. The Giants' closer then made things interesting in the 9th, issuing walks to Jimmy Rollins and Chase Utley, before striking out Ryan Howard looking to end the game.

| 2010 | Date  | Site             | W/L | Score | Winner   | Loser    | Save   | Attendance |
|------|-------|------------------|-----|-------|----------|----------|--------|------------|
| 1    | 10/16 | at Philadelphia  | W   | 4-3   | Lincecum | Halladay | Wilson | 45,929     |
| 2    | 10/17 | at Philadelphia  | L   | 1-6   | Oswalt   | Sanchez  |        | 46,099     |
| 3    | 10/19 | at San Francisco | W   | 3-0   | Cain     | Hamels   | Wilson | 43,320     |
| 4    | 10/20 | at San Francisco | W   | 6-5   | Wilson   | Oswalt   |        | 43,515     |
| 5    | 10/21 | at San Francisco | L   | 2-4   | Halladay | Lincecum | Lidge  | 43,713     |
| 6    | 10/22 | at Philadelphia  | W   | 3-2   | Lopez    | Madson   | Wilson | 46,062     |



The Giants became the NL Champions after defeating the Phillies in a thrilling six games.

## 2012 – SAN FRANCISCO GIANTS vs. ST. LOUIS CARDINALS

#### (GIANTS WIN SERIES, 4 GAMES TO 3)



After a historic win over the Cincinnati Reds in the Division Series, the Giants faced the St. Louis Cardinals in the League Championship Series for the third time in postseason history. It marked the first time in LCS history that the previous two World Series winners had met.

The clubs split the first two games in San Francisco, with Carlos Beltran and David Freese each hitting two-run home runs to lift the Cardinals to a 6-4 victory in Game #1. In Game #2, **Marco Scutaro** hit a two-run single in San Francisco's four run 4th inning before leaving with a hip injury and the Giants received their first home win in the postseason, with a 7-1 victory to even the LCS at one game apiece.

The series shifted to St. Louis and the Cards took advantage of the home field as Matt Carpenter hit a two-run home run after subbing for Beltran, and the Cardinals chased **Matt Cain** before a three and a half hour rain delay in the 7th inning of a 3-1 Red Bird Game #3 win.

The Giants were routed 8-3 in Game #4. Adam Wainwright threw 7.0 innings of four-hit ball and St. Louis' offense roughed up **Tim Lincecum** and the Giants' bullpen.

Facing elimination for the fourth time in the 2012 postseason, the Giants' sent **Barry Zito** to the mound in Game #5 and the soft-tossing lefty was at his best, pitching San Francisco back into the series with a 5-0 win that narrowed SF's deficit to 3-2. Zito resembled the same guy who won the 2002 AL Cy Young Award with the A's, as he retired 11 consecutive batters in one stretch while striking out six in 7.2 innings.

Back in San Francisco for a Game #6, the Giants chased opposing starter Chris Carpenter to an early exit in their 6-1 victory that forced the series to a decisive Game #7. **Ryan Vogelsong** finished with nine strikeouts, a careerhigh for any game.

**Hunter Pence** got the Giants going with a weird double, Cain pitched his second clincher of the postseason and the Giants closed out Game #7 of the LCS in a rainstorm, routing the Cardinals 9-0 to advance to the World Series for the 19th time in franchise history, the fifth time since moving to San Francisco and for the second time in the last three seasons.

San Francisco won its record-tying sixth elimination game of the postseason, completing a lopsided rally from a 3-1 deficit. Scutaro recorded his sixth multi-hit game of the series and matched an LCS record with 14 hits and **Pablo Sandoval** drove in a run for his fifth straight game. After falling behind in the series 3-games-to-1, the Giants outscored the Cardinals 20-1 over the final three games behind stellar pitching performances from Zito, Vogelsong and Cain.

| 2012 | Date  | Site             | W/L | Score | Winner     | Loser     | Save  | Attendance |
|------|-------|------------------|-----|-------|------------|-----------|-------|------------|
| 1    | 10/14 | at San Francisco | L   | 4-6   | Mujica     | Bumgarner | Motte | 42,534     |
| 2    | 10/15 | at San Francisco | W   | 7-1   | Vogelsong  | Carpenter |       | 42,679     |
| 3    | 10/17 | at St. Louis     | L   | 1-3   | Lohse      | Cain      | Motte | 45,850     |
| 4    | 10/18 | at St. Louis     | L   | 3-8   | Wainwright | Lincecum  |       | 47,062     |
| 5    | 10/19 | at St. Louis     | W   | 5-0   | Zito       | Lynn      |       | 47,075     |
| 6    | 10/21 | at San Francisco | W   | 6-1   | Vogelsong  | Carpenter |       | 43,070     |
| 7    | 10/22 | at San Francisco | W   | 9-0   | Cain       | Lohse     |       | 43,056     |



Sergio Romo gets Cardinals' slugger Matt Holliday to pop out for the final out of SF's 9-0 clinching win in Game 7 of the NLCS at AT&T Park.

### 2014 - SAN FRANCISCO GIANTS VS. ST. LOUIS CARDINALS

#### (GIANTS WIN SERIES, 4 GAMES TO 1)



The underdog Giants beat the Cardinals four-games-toone in the National League Championship Series.

In Game #1, Madison Bumgarner (named the NLCS MVP) threw 7.2 innings, extending his road postseason scoreless streak to a major-league-record 26.2 innings. He allowed four hits, struck out seven and walked one. Sergio Romo and Santiago Casilla retired the final four St. Louis hitters in order.

Game #2 was one of the Giants' best postseason games in 2014. St. Louis led 2-0 before the Giants scored single runs in the 5th, 6th and 7th innings to go in front 3-2. Cardinals rookie Oscar Taveras hit a pinch-hit homer off Jean Machi in the bottom of the 7th to tie the game. In the following frame, Matt Adams homered off Hunter Strickland to make it 4-3, Cardinals. With men at first and second and two outs in the 9th, Trevor Rosenthal uncorked a wild pitch on a 3-2 delivery to Joe Panik. Going on the pitch, pinch-runner Matt Duffy motored home for a 4-4 game. The tie didn't last 9th inning by hitting an 0-1 pitch from Romo into the right field seats, giving the Cardinals a 5-4 win.

The Giants won Game #3, 5-4 in 10 innings. **Tim Hudson** had a 4-0 lead before the Cardinals would whittle the margin to 4-3 and tie the game on Hudson's final pitch. **Brandon Crawford** opened the bottom of the 10th inniby drawing a walk from lefty Randy Choate. **Juan Perez** then lined a single to left before **Gregor Blanco** followed by dropping down a bunt between the mound and the

third-base line. Choate grabbed it and made an errant throw to first base allowing Crawford to score the winning run.

After St. Louis built a 4-1 lead in the 3rd off **Ryan Vogelsong** in Game #4, the Giants answered with two in the bottom of the inning, getting two-out RBI singles from **Buster Posey** and **Hunter Pence**. **Yusmeiro Petit** blanked the Cardinals over the next three innings to pick up the win

Game #5 was perhaps one of the most memorable postseason games in Giants history. Panik put SF up 2-1 in the 3rd inning after hitting a two-run homer off Adam Wainwright. However, Matt Adams and Tony Cruz hit solo HRs off Bumgarner in the 4th, giving the Cards a 3-2 lead. Bumgarner did not allow a baserunner after Cruz's homer, setting down the final 13 men he faced. Wainwright had retired 10 straight through the 7th, but Pat Neshek replaced him to begin the 8th. Pinch-hitter Michael Morse greeted Neshek with a drive over the wall in left to tie the game and send the AT&T Park crowd into a frenzy. The Cardinals sent Michael Wacha to the mound in the 9th. Pablo Sandoval opened the inning with a single, and Joaquin Arias pinch-ran for him. With one out, Wacha lost all contact with the strike zone, throwing four consecutive balls to Brandon Belt and falling behind Travis Ishikawa 2-0. Ishikawa proceeded to etch his name next to Bobby Thomson's for hitting a home run that propelled the Giants to the World Series.

| 2014 | Date  | Site             | W/L | Score   | Winner    | Loser      | Save    | Attendance |
|------|-------|------------------|-----|---------|-----------|------------|---------|------------|
| 1    | 10/11 | at St. Louis     | W   | 3-0     | Bumgarner | Wainwright | Casilla | 47,201     |
| 2    | 10/12 | at St. Louis     | L   | 4-5     | Maness    | Romo       |         | 46,262     |
| 3    | 10/14 | at San Francisco | W   | 5-4(10) | Romo      | Choate     |         | 42,716     |
| 4    | 10/15 | at San Francisco | W   | 6-4     | Petit     | Gonzalez   | Casilla | 43,147     |
| 5    | 10/16 | at San Francisco | W   | 6-3     | Affeldt   | Wacha      |         | 43,217     |



Travis Ishikawa hits one of the most historic home runs in Giants postseason history sending the Club to the World Series

500

### **World Series**

### 1905 - NEW YORK GIANTS vs. PHILADELPHIA ATHLETICS

### (GIANTS WIN SERIES, 4 GAMES TO 1)



The Fall Classic returned after a year's hiatus and Hall of Famer **Christy Mathewson** made it his showcase, leading the Giants to their first World Championship with three shutout victories.

The 25-year-old right-hander, who had 32 victories in 1905 to register his third straight 30-win season, shut down the Philadelphia Athletics in New York's five-game victory. In the space of six days, he pitched three shutouts and permitted just 14 hits overall.

Mathewson even played a part in the Giants' offense during a 3-0 Game #1 victory in Philadelphia. He ignited a two-run rally in the fifth inning to break open a scoreless contest, then went on to shut out the Athletics on four hits.

New York skipper **John McGraw**, who boycotted the 1904 World Series vs. the Boston Red Sox, didn't have to rely solely on Mathewson to get him the title. He also had **Red** 

**Ames** and **Joe McGinnity**, who won 22 and 21 games during the regular season, respectively, in his rotation.

Those two hurlers worked in Game #2, but McGinnity was ticketed with the defeat after surrendering three unearned runs in a 3-0 defeat.

Mathewson was staked to a 2-0, 1st inning lead in Game #3 and responded by blanking Philadelphia on four hits. First baseman **Dan McGann** was the Giants' big gun in the 9-0 romp, collecting two singles and a double while driving in four runs.

McGinnity rebounded from his Game #2 defeat to shut out Eddie Plank and Philadelphia in a classic 1-0 pitchers' duel in Game #4.

But it was Mathewson who got to finish off the job he started when he blanked the Athletics 2-0 in the fifth and deciding game.

| 1905 | Date  | Site              | W/L | Score | Winner           | Loser     | Save | Attendance |
|------|-------|-------------------|-----|-------|------------------|-----------|------|------------|
| 1    | 10/9  | at Philadelphia-A | L W | 3-0   | <b>MATHEWSON</b> | PLANK     |      | 17,995     |
| 2    | 10/10 | at New York       | L   | 0-3   | BENDER           | McGinnity |      | 24,992     |
| 3    | 10/12 | at Philadelphia-A | L W | 9-0   | <b>MATHEWSON</b> | COAKLEY   |      | 10,991     |
| 4    | 10/13 | at New York       | W   | 1-0   | McGINNITY        | PLANK     |      | 13,598     |
| 5    | 10/14 | at New York       | W   | 2-0   | MATHEWSON        | BENDER    |      | 24,187     |

## 1911 - NEW YORK GIANTS vs. PHILADELPHIA ATHLETICS

## (ATHLETICS WIN SERIES, 4 GAMES TO 2)



The "running" Giants, who established a league record with 347 stolen bases, perservered through the rebuilding of the Polo Grounds and posted 99 victories to capture the National League pennant. New York had to play its home games through early June at the park of the American League's New York Highlanders (later the Yankees) after the Polo Grounds burned to the ground in April.

However, New York's offense was limited to only four stolen bases in its six-game World Series defeat to the Philadelphia Athletics.

1905 Series hero **Christy Mathewson** still anchored **John McGraw's** pitching staff, going 26-13 during the regular season. The Hall of Famer got New York off to a great start vs. Philadelphia in Game #1 of the Fall Classic, tossing a six-hitter in the 2-1 triumph.

The Athletics rebounded to take Games #2 and #3 with Frank "Home Run" Baker clubbing dramatic home runs in both outings.

Then the rains came. The World Series was put on hold for six days due to Mother Nature.

When the Fall Classic resumed exactly a week after Game #3 had been played, Mathewson was outdueled by Chief Bender in a 4-2 decision that gave the Athletics a three-games-to-one advantage.

The Giants escaped the inevitable in Game #5 by scoring a 4-3 triumph in 10 innings before getting clobbered 13-2 in the series' sixth and final game.

| 1911 | Date  | Site              | W/L | Score    | Winner    | Loser     | Save | Attendance |
|------|-------|-------------------|-----|----------|-----------|-----------|------|------------|
| 1    | 10/14 | at New York       | W   | 2-1      | MATHEWSON | BENDER    |      | 38,281     |
| 2    | 10/16 | at Philadelphia-A | LL  | 1-3      | PLANK     | Marquard  |      | 26,286     |
| 3    | 10/17 | at New York       | L   | 2-3 (11) | COOMBS    | MATHEWSON |      | 37,216     |
| 4    | 10/24 | at Philadelphia-A | LL  | 2-4      | BENDER    | Mathewson |      | 24,355     |
| 5    | 10/25 | at New York       | W   | 4-3 (10) | Crandall  | Plank     |      | 33,228     |
| 6    | 10/26 | at Philadelphia-A | LL  | 2-13     | BENDER    | Ames      |      | 20,485     |

#### 1912 - NEW YORK GIANTS vs. BOSTON RED SOX

#### (RED SOX WIN SERIES, 4 GAMES TO 3 - 1 TIE)



The Giants, bolstered by lefty **Rube Marquard's** modern Major League record 19-game winning streak, lived a storybook 1912 campaign. That's until the 10th inning of the final game of the World Series, when usually-reliable center fielder **Fred Snodgrass** dropped a fly ball that opened the door for a two-run Boston rally that gave the Red Sox the title.

New York, which featured two 20-game winners in Marquard (26) and **Christy Mathewson** (23), posted 103 victories during the regular season and coasted to the pennant with a ten-game cushion.

Newcomer **Jeff Tesreau**, who won 17 games for the Giants, got the nod in Game #1 but suffered a 4-3 defeat to the Red Sox.

Despite a see-saw contest that saw four lead changes, Game #2 was a wash as it was called due to darkness, thus making the 1912 World Series an eight-game affair. The Giants evened the score in Game #3, posting a 2-1 victory behind Marquard before the Red Sox got the better of Tesreau again in the fourth contest, this time by a 3-1 count.

Trailing two-games-to-one, the Giants posted 5-2 and 11-4 wins, respectively, in Games #6 and #7.

The Series came down to the 10th inning of the eighth and final game, as the Giants and Red Sox were deadlocked at 1-1 after nine innings. New York took a 2-1 lead in the top half of the 10th before the wheels fell off in the bottom half. Boston pinch hitter Clyde Engle opened the frame with a routine fly ball that Snodgrass was camped under and then dropped.

Boston eventually won the game 3-2 on a sacrifice fly in the 10th and ruined New York's magical season.

| 1912 | Date  | Site         | W/L | Score    | Winner   | Loser     | Save | Attendance |
|------|-------|--------------|-----|----------|----------|-----------|------|------------|
| 1    | 10/8  | at New York  | L   | 3-4      | WOOD     | Tesreau   |      | 35,730     |
| 2    | 10/9  | at Boston-AL | Т   | 6-6 (11) |          |           |      | 30,148     |
| 3    | 10/10 | at Boston-AL | W   | 2-1      | MARQUARD | O'Brien   |      | 34,624     |
| 4    | 10/11 | at New York  | L   | 1-3      | WOOD     | Tesreau   |      | 36,502     |
| 5    | 10/12 | at Boston-AL | L   | 1-2      | BEDIENT  | MATHEWSON |      | 34,683     |
| 6    | 10/14 | at New York  | W   | 5-2      | MARQUARD | O'Brien   |      | 30,622     |
| 7    | 10/15 | at Boston-AL | W   | 11-4     | TESREAU  | Wood      |      | 32,694     |
| 8    | 10/16 | at Boston-AL | L   | 2-3 (10) | Wood     | MATHEWSON |      | 17.034     |

### 1913 - NEW YORK GIANTS vs. PHILADELPHIA ATHLETICS





New York won its third straight National League flag, but couldn't get over the hump in the World Series for the third consecutive year, falling four-games-to-one to the Philadelphia Athletics.

After winning the pennant with a twelve-game cushion, the Giants were beset by injuries during the Fall Classic. First baseman **Fred Merkle** was limited to 13 at-bats due to a bad leg. Center fielder **Fred Snodgrass** played in only two games and made three trips to the plate after suffering from a severe charley horse. **Chief Meyers**, the Giants' catcher, was shelved for the Series after suffering a fractured finger in practice preceeding Game #2.

The Athletics jumped out to a 1-0 series advantage after shelling **Rube Marquard** for five runs and eight hits in five innings for a 6-4 victory in the opener.

Once again, **Christy Mathewson** provided New York with a fine postseason performance when he tossed a 3-0, 10-inning shutout in Game #2. He even drove in the game-winning run with his single in the 10th.

That was last highlight for the Giants as the Athletics rolled to the World Championship by posting victories in each of the last three contests.

Mathewson, pitching in what would be his final World Series, wound up with a 5-5 lifetime mark in the Fall Classic-he was 4-0 at one point-after splitting two decisions in 1913

Skipper **John McGraw** was determined to restore his club to World Series glory. However, it would be another four years until the Giants would take the field again in the championship series.

| 1913 | Date  | Site              | W/L | Score    | Winner    | Loser     | Save | Attendance |
|------|-------|-------------------|-----|----------|-----------|-----------|------|------------|
| 1    | 10/7  | at New York       | L   | 4-6      | BENDER    | Marquard  |      | 36,291     |
| 2    | 10/8  | at Philadelphia-A | L W | 3-0 (10) | MATHEWSON | PLANK     |      | 20,563     |
| 3    | 10/9  | at New York       | L   | 2-8      | BUSH      | Tesreau   |      | 36,896     |
| 4    | 10/10 | at Philadelphia-A | L L | 5-6      | BENDER    | Demaree   |      | 20,568     |
| 5    | 10/11 | at New York       | 1   | 1-3      | PLANK     | MATHEWSON |      | 36.632     |

12 SFGIANTS.COM

#### 1917 - NEW YORK GIANTS vs. CHICAGO WHITE SOX

#### (WHITE SOX WIN SERIES, 4 GAMES TO 2)



The Giants' run of bad luck continued in their fourth straight World Series defeat as they fell to the Chicago White Sox in six games.

In the sixth and deciding game, New York was in a scoreless deadlock with Chicago heading into the fourth inning. That's when the Giants' penchant for mistakes at inopportune times reared its ugly head once again. This time, Chicago second baseman Eddie Collins led off the frame with a grounder to New York third baseman Heinie Zimmerman, who made a two-base throwing error on the play. Joe Jackson's ensuing fly ball was dropped by right fielder Dave Robertson, positioning White Sox at the corners.

Chicago center fielder Happy Felsch then grounded back to the pitcher, **Rube Benton**, who saw Collins break from third and threw to Zimmerman in an attempt to get Collins

hung up. Zimmerman ran Collins toward the plate, but the runner bounded past catcher **Bill Rariden** to make it a Zimmerman-Collins race to the plate. The White Sox second baseman won the footrace and distracted the Giants' defense enough to allow the baserunners to advance to second and third. Both Chicago runners would score on an ensuing base hit. That's all the White Sox would need to salt away the World Championship as they went on to win Game #6 by a 4-2 count.

Famed Olympian and footballer **Jim Thorpe** was on the 1917 Giants' club, but made only one "appearance" during the World Series in Game #5. He was slated to start in right field, but never took the field. The right-handed hitting Thorpe was removed for a left-handed pinch hitter after the White Sox lifted lefty hurler Reb Russell in favor of right-hander Eddie Cicotte.

| 1917 | Date  | Site          | W/L | Score | Winner  | Loser    | Save | Attendance |
|------|-------|---------------|-----|-------|---------|----------|------|------------|
| 1    | 10/6  | at Chicago-AL | L   | 1-2   | CICOTTE | SALLEE   |      | 32,000     |
| 2    | 10/7  | at Chicago-AL | L   | 2-7   | FABER   | Anderson |      | 32,000     |
| 3    | 10/10 | at New York   | W   | 2-0   | BENTON  | CICOTTE  |      | 33,616     |
| 4    | 10/11 | at New York   | W   | 5-0   | SCHUPP  | Faber    |      | 27,746     |
| 5    | 10/13 | at Chicago-AL | L   | 5-8   | Faber   | Sallee   |      | 27,323     |
| 6    | 10/15 | at New York   | L   | 2-4   | FABER   | Benton   |      | 33,969     |

#### 1921 - NEW YORK GIANTS vs. NEW YORK YANKEES

#### (GIANTS WIN SERIES, 5 GAMES TO 3)



The Giants snapped a four-World Series losing streak when they outdueled the rival Yankees in a thrilling eightgame series. With both clubs playing their home contests at the Polo Grounds, it was the first Fall Classic to be played in its entirety at one stadium.

The National League champions were headlined by third baseman Frankie Frisch, right fielder Ross Youngs, first baseman George Kelly and left fielder Irish Meusel, while Babe Ruth and his 59 home runs was the sparkplug for the Yankees.

The American Leaguers jumped out to a two games-tonone lead after posting consecutive 3-0 victories. The Giants battled back from a 2-0, 2nd inning deficit in Game

#3 to post a 13-5 victory. **John McGraw's** club knotted the Fall Classic at two games apiece when it logged a 4-2 triumph in the fourth game, despite Ruth's first World Series home run

Ruth, hobbled by knee and arm aliments, spirited the Yankees to a 3-1 victory in Game #5 when he started the go-ahead rally with a bunt base hit.

However, the Bambino couldn't continue and the Giants took advantage of the situation to run off three straight victories and give the franchise its first World Championship since 1905. **Art Nehf** got the National Leaguers over the top with his four-hit, 1-0 victory in Game #8.

| 1921 | Date  | Site*           | W/L | Score | Winner  | Loser   | Save | Attendance |
|------|-------|-----------------|-----|-------|---------|---------|------|------------|
| 1    | 10/5  | vs. New York-AL | L   | 0-3   | MAYS    | Douglas |      | 30,202     |
| 2    | 10/6  | at New York-AL  | L   | 0-3   | HOYT    | NEHF    |      | 34,939     |
| 3    | 10/7  | vs. New York-AL | W   | 13-5  | Barnes  | Quinn   |      | 36,509     |
| 4    | 10/9  | at New York-AL  | W   | 4-2   | DOUGLAS | MAYS    |      | 30,372     |
| 5    | 10/10 | vs. New York-AL | L   | 1-3   | HOYT    | NEHF    |      | 35,758     |
| 6    | 10/11 | at New York-AL  | W   | 8-5   | Barnes  | Shawkey |      | 34,283     |
| 7    | 10/12 | vs. New York-AL | W   | 2-1   | DOUGLAS | MAYS    |      | 36,503     |
| 8    | 10/13 | at New York-AL  | W   | 1-0   | NEHF    | HOYT    |      | 25,410     |

<sup>\*</sup> all games were played at the Polo Grounds

#### 1922 - NEW YORK GIANTS vs. NEW YORK YANKEES

#### (GIANTS WIN SERIES, 4 GAMES TO 0 - 1 TIE)



The Giants, playing the second of four consecutive World Series, earned their berth by taking the National League pennant with a seven-game cushion.

John McGraw's club brought home its second straight title after defeating its fellow Polo Grounds tenants, the Yankees, in a four-victory sweep that actually took five games to complete due to a tie.

Third baseman **Heinie Groh**, who was acquired from Cincinnati the previous winter, led the Giants to a 3-2 triumph in the opener after logging a 3-for-3 showing. The National League entrant had been shut out by Joe Bush through seven innings, before it stormed back from a two-run deficit on **Irish Meusel's** two-run single and **Ross Youngs'** sacrifice fly.

Meusel got back in the act quickly in Game #2, drilling a three-run home run off Bob Shawkey in the 1st inning.

However, the Yankees battled back to tie the contest at 3-3 and it was inexplicably called because of "darkness" after the 10th inning by umpire **George Hildebrand**, despite at least a half-hour of daylight remaining.

**Jack Scott**, who went 8-2 in just 17 games for the Giants, tossed a four-hitter at the Yankees in Game #3 and led the National Leaguers to a 3-0 victory.

The Giants managed to post 4-3 and 5-3 victories in the fourth and fifth games, respectively, to advance to their second straight title. It also helped that the Giants' pitchers shut down Babe Ruth over the final three outings, holding him 0-for-9.

The 1922 World Championship would prove to be the third and final one in the illustrious career of the Giants' winningest skipper, John McGraw.

| 1922 | Date | Site*           | W/L | Score | Winner    | Loser | Save | Attendance |
|------|------|-----------------|-----|-------|-----------|-------|------|------------|
| 1    | 10/4 | vs. New York-AL | W   | 3-2   | Ryan      | Bush  |      | 36,514     |
| 2    | 10/5 | at New York-AL  | T   | 3-3   |           |       |      | 37,020     |
| 3    | 10/6 | vs. New York-AL | W   | 3-0   | J. SCOTT  | Hoyt  |      | 37,620     |
| 4    | 10/7 | at New York-AL  | W   | 4-3   | McQUILLAN | Mays  |      | 36,242     |
| 5    | 10/8 | vs. New York-AL | W   | 5-3   | NEHF      | BUSH  |      | 38,551     |

<sup>\*</sup> all games were played at the Polo Grounds

#### 1923 - NEW YORK GIANTS vs. NEW YORK YANKEES

#### (YANKEES WIN SERIES, 4 GAMES TO 2)



It was an all-New York World Series for the third straight year, but there were a few changes. First, the Yankees moved into their own ballpark, Yankee Stadium. Second and most importantly, the American League entrant ended the Giants' two-year reign as World Champions.

The man who proved to be a thorn in the side of the Yankees was a Giants' outfielder who would later become synonymous with the club from the Bronx—**Casey Stengel**.

The 34-year-old outfielder christened World Series play in Yankee Stadium when he lined a ninth inning Joe Bush offering into left-center field that got between the outfielders for an inside-the-park home run, breaking a 4-4 draw and giving the Giants a 5-4 triumph in Game #1.

The Yankees, who had not defeated the Giants in their last nine World Series meetings (eight defeats, one tie), finally broke through in Game #2 when Babe Ruth clubbed two home runs in the 4-2 victory.

When the Series returned to Yankee Stadium for Game #3, Stengel shared the stage with pitcher **Art Nehf**. The outfielder broke open a scoreless duel with a home run into the right field stands. Nehf finished off the American Leaguers after allowing five singles and a double in the 1-0 win.

That was all she wrote for the Giants as the Yankees rattled off three consecutive victories to win their first World Championship. The American Leaguers coasted to 8-4 and 8-1 victories in Games #4 and #5, respectively.

In the sixth and final contest, Ruth got the Yanks off to a great start with his first inning, upper deck blast. But the A.L. entrant would need a five-run 8th inning to post the 6-4 decider.

| 1923 | Date  | Site            | W/L | Score | Winner  | Loser     | Save | Attendance |
|------|-------|-----------------|-----|-------|---------|-----------|------|------------|
| 1    | 10/10 | at New York-AL  | W   | 5-4   | Ryan    | Bush      |      | 55,307     |
| 2    | 10/11 | vs. New York-AL | L   | 2-4   | PENNOCK | McQuillan |      | 40,402     |
| 3    | 10/12 | at New York-AL  | W   | 1-0   | NEHF    | Jones     |      | 62,430     |
| 4    | 10/13 | vs. New York-AL | L   | 4-8   | Shawkey | J. Scott  |      | 46,302     |
| 5    | 10/14 | at New York-AL  | L   | 1-8   | BUSH    | Bentley   |      | 62,817     |
| 6    | 10/15 | vs. New York-AL | L   | 4-6   | Pennock | Nehf      |      | 34,172     |

SFGIANTS.COM

#### 1924 - NEW YORK GIANTS vs. WASHINGTON SENATORS

#### (SENATORS WIN SERIES, 4 GAMES TO 3)



The Giants made their fourth straight appearance in the Fall Classic, but they faced someone other than the Yankees for the first time during that span when they squared off with the Washington Senators.

New York was the National League representative in the World Series for the eighth time in 14 years, but it had to scramble to win the flag by one-and-a-half games over Brooklyn.

With the World Series tied at three games apiece, horrored legacies of Merkle, Snodgrass and Zimmerman returned to longtime Giants' fans. Despite making three errors in the final contest, New York was done in twice by the infield at Washington's Griffith Stadium.

New York took a 3-1 advantage into the 8th inning of that final contest. With two outs and the bases-loaded, Senators' second baseman/manager Bucky Harris hit a grounder that skipped over the head of 18-year-old third baseman **Freddie Lindstrom**. Two runs scored on the bad-hop single to tie the game.

The contest remained deadlocked until the bottom of the 12th inning, when Giants' catcher **Hank Gowdy** tripped over his mask and dropped a Muddy Ruel pop. The Washington catcher responded with a double down the third base line. One batter later with runners on first and second, center fielder Earl McNeely grounded to third. But once again, the ball skipped over Lindstrom's head and Ruel came around to score the winning tally.

This would prove to be the final World Series appearance for Giants manager **John McGraw**. Although he owned a 3-6 lifetime mark in the Fall Classic, only one other manager appeared in more series — Casey Stengel with 10 trips.

| 1924 | Date  | Site          | W/L | Score    | Winner    | Loser    | Save | Attendance |
|------|-------|---------------|-----|----------|-----------|----------|------|------------|
| 1    | 10/4  | at Washington | W   | 4-3 (12) | NEHF      | JOHNSON  |      | 35,760     |
| 2    | 10/5  | at Washington | L   | 3-4      | Zachary   | BENTLEY  |      | 35,922     |
| 3    | 10/6  | at New York   | W   | 6-4      | McQuillan | Marberry |      | 47,608     |
| 4    | 10/7  | at New York   | L   | 4-7      | Mogridge  | Barnes   |      | 49,243     |
| 5    | 10/8  | at New York   | W   | 6-2      | Bentley   | JOHNSON  |      | 49,211     |
| 6    | 10/9  | at Washington | L   | 1-2      | ZACHARY   | Nehf     |      | 34,254     |
| 7    | 10/10 | at Washington | L   | 3-4 (12) | Johnson   | Bentley  |      | 31,667     |

#### 1933 - NEW YORK GIANTS vs. WASHINGTON SENATORS

# ₩ W

(GIANTS WIN SERIES, 4 GAMES TO 1)

New York, in its first full season under new manager **Bill Terry**, won the National League pennant on the strong pitching of **Carl Hubbell** and **Hal Schumacher**.

The Giants entered the World Series as the underdog to the high-powered offense of the Washington Senators. However, the New Yorkers tacked up a 1.53 ERA (8er, 47.0ip) en route to their four games-to-one series victory.

Hubbell and Schumacher, who had combined for 17 shutouts during the regular season, were selected to start the first two contests vs. the Senators.

Hubbell, the second winningest pitcher in Giants history, struck out 10 and didn't allow an earned run in the 4-2 victory. Outfielder **Mel Ott** accounted for three of New York's four runs, with his two-run home run and RBI single. Schumacher followed Hubbell's lead and allowed only a solo home run in the Giants' 6-1 Game #2 victory.

The good pitching turned on the Giants in Game #3 as

Washington's Earl Whitehill tossed a five-hit shutout to give the Senators a 4-0 triumph.

Hubbell, who led the National League with 23 wins, carried a 1-1 game into the 10th inning in Game #4 when the Giants edged ahead on third baseman **Travis Jackson's** bunt single, a sacrifice and shortstop **Blondy Ryan's** single. King Carl escaped a one-out, bases-loaded jam in the bottom half of the inning with a double play to preserve New York's 2-1 victory.

Schumacher helped himself offensively in the decisive Game #5 with his two-run single in the 2nd inning. Then 43-year-old reliever **Dolf Luque** took over a 3-3 game and worked the final four-and-one-third innings to get the Giants in position to win. Ott took care of the offense when he drilled a solo blast into the center field stands at Griffith Stadium in the top of the 10th inning to give New York a 4-3 victory.

| 1933 | Date | Site          | W/L | Score    | Winner     | Loser       | Save | Attendance |
|------|------|---------------|-----|----------|------------|-------------|------|------------|
| 1    | 10/3 | at New York   | W   | 4-2      | HUBBELL    | Stewart     |      | 46,672     |
| 2    | 10/4 | at New York   | W   | 6-1      | SCHUMACHER | Crowder     |      | 35,461     |
| 3    | 10/5 | at Washington | L   | 0-4      | WHITEHILL  | Fitzsimmons |      | 25,727     |
| 4    | 10/6 | at Washington | W   | 2-1      | HUBBELL    | Weaver      |      | 26,762     |
| 5    | 10/7 | at Washington | W   | 4-3 (10) | Luque      | Russell     |      | 28,454     |

#### 1936 - NEW YORK GIANTS vs. NEW YORK YANKEES

#### (YANKEES WIN SERIES, 4 GAMES TO 2)



The Giants locked horns with their cross-town rivals, the Yankees, in the Fall Classic for the fifth time after winning the National League flag by a five-game margin.

The Yankees, who were without Babe Ruth but had Joe DiMaggio, captured the Series in six games to start a run that saw them win 16 of the next 27 World Championships.

The National Leaguers rode the arm of Hall of Famer **Carl Hubbell** to their 11th World Series. The 33-year-old left-hander won his last 16 decisions of the regular season to finish with a 26-6 ledger that included a 2.31 ERA.

King Carl was on the mound for the Giants in Game #1 and got the National Leaguers a 6-1 victory after allowing just seven hits, including a third inning home run by George Selkirk. Trailing 1-0 in the 5th inning, shortstop **Dick Bartell** Launched a solo blast of his own before the Giants

added another run in the 6th and four more in the 8th.

The National Leaguers' victory in Game #1 snapped a 12-game winning streak owned by the Yankees in World Series action.

The Yankees went on to win each of the next three games, outscoring the Giants by a cumulative 25-7 count.

Staving off elimination, the Giants scored a 5-4, 10-inning victory in Game #5. Manager **Bill Terry**, playing in the next-to-last game of his playing career, drove in the game-winner with a sacrifice fly.

The American Leaguers finished off the Polo Grounds tenants in Game #6 as they pounded out 17 hits en route to their series-clinching 13-5 victory.

| 1936 | Date | Site            | W/L | Score    | Winner    | Loser       | Save | Attendance |
|------|------|-----------------|-----|----------|-----------|-------------|------|------------|
| 1    | 9/30 | vs. New York-AL | W   | 6-1      | HUBBELL   | RUFFING     |      | 39,419     |
| 2    | 10/2 | vs. New York-AL | L   | 4-18     | GOMEZ     | Schumacher  |      | 43,543     |
| 3    | 10/3 | at New York-AL  | L   | 1-2      | Hadley    | FITZSIMMONS |      | 64,842     |
| 4    | 10/4 | at New York-AL  | L   | 2-5      | PEARSON   | Hubbell     |      | 66,669     |
| 5    | 10/5 | at New York-AL  | W   | 5-4 (10) | SCHUMACHE | R Malone    |      | 50,024     |
| 6    | 10/6 | vs. New York-AL | L   | 5-13     | Gomez     | Fitzsimmons |      | 38,427     |

#### 1937 - NEW YORK GIANTS vs. NEW YORK YANKEES



#### (YANKEES WIN SERIES, 4 GAMES TO 1)

The two New York teams squared off once again in the Fall Classic, but the Yankees' offensive firepower proved to be too much for the Giants as the American League entrants took home the title in a five-game series.

The Giants, who boasted two 20-game winners in **Carl Hubbell** and rookie **Cliff Melton**, only had one big bat to combat the Yankee arsenal. **Mel Ott** clubbed 31 home runs and drove in 95 runs.

However, that was no match for the Yankees' lineup that had five different 100-RBI men in Lou Gehrig, Joe DiMaggio, Tony Lazzeri, Bill Dickey and George Selkirk.

Hubbell was once again the Giants' Game #1 starter and was coasting along with a 1-0 lead into the bottom of the 6th. Then the Yankees produced one of their vaunted

big-run innings, posting a six-run frame. The American Leaguers went on to post the 8-1 victory.

It was much of the same in Games #2 and #3 as the Yankees posted 8-1 and 5-1 triumphs, respectively.

The Giants turned the tables in Game #4 as they plated six runs in the 2nd inning, with the big blows coming from center fielder **Hank Leiber**. He opened the frame with a single and scored before capping off the rally with a two-run single. The National Leaguers had Hubbell on the hill and he shut down the Yankees on six hits for the 7-3 victory.

The Yankees captured their second straight title with a 4-2 win in the fifth contest.

| 1937 | Date  | Site            | W/L | Score | Winner  | Loser      | Save | Attendance |
|------|-------|-----------------|-----|-------|---------|------------|------|------------|
| 1    | 10/6  | at New York-AL  | L   | 1-8   | GOMEZ   | Hubbell    |      | 60,573     |
| 2    | 10/7  | at New York-AL  | L   | 1-8   | RUFFING | Melton     |      | 57,675     |
| 3    | 10/8  | vs. New York-AL | L   | 1-5   | Pearson | Schumacher |      | 37,385     |
| 4    | 10/9  | vs. New York-AL | W   | 7-3   | HUBBELL | Hadley     |      | 44,293     |
| 5    | 10/10 | vs. New York-AL | L   | 2-4   | GOMEZ   | Melton     |      | 38,216     |

SFGIANTS.COM

#### 1951 - NEW YORK GIANTS vs. NEW YORK YANKEES

#### (YANKEES WIN SERIES, 4 GAMES TO 2)



The 1951 World Series was overshadowed by an event that took place the day before it began – "The Shot Heard 'Round the World."

**Bobby Thomson's** three-run, 9th-inning homer off the Dodgers' Ralph Branca in the National League-deciding playoff game put an exclamation on one of the greatest stretch drives in the history of baseball.

Manager Leo Durocher's club trailed Brooklyn by 13-and-a-half games on Aug. 11. Then the Giants rattled off 16-straight victories and won 37 of their last 44 regular-season games to force a best-of-three playoff series with the Dodgers for the National League pennant.

The momentum seemed to carry over to the next day for the opener of the World Series as **Monte Irvin** stole home in the first inning to register the first swipe of home since

the Yankees' Bob Meusel did it in 1928. The Giants' left fielder finished the contest 4-for-5 and spearheaded a 5-1 victory.

Irvin would once again lead the National Leaguers' offense in Game #2, but his three hits weren't enough to overcome the Yankees in a 3-1 defeat.

Shortstop **Eddie Stanky** inspired a five-run, fifth-inning rally in Game #3 when he kicked the ball out of Phil Rizzuto's glove on a failed stolen base attempt and scrambled to third. The Giants would move on to a 6-2 triumph at the Polo Grounds.

Despite holding a two-games-to-one series lead, the Giants couldn't finish off the Yankees as the American Leaguers ran off three straight victories to claim the title.

| 1951 | Date  | Site            | W/L | Score | Winner   | Loser    | Save | Attendance |
|------|-------|-----------------|-----|-------|----------|----------|------|------------|
| 1    | 10/4  | at New York-AL  | W   | 5-1   | KOSLO    | Reynolds |      | 65,673     |
| 2    | 10/5  | at New York-AL  | L   | 1-3   | LOPAT    | Jansen   |      | 66,018     |
| 3    | 10/6  | vs. New York-AL | W   | 6-2   | Hearn    | Raschi   |      | 52,035     |
| 4    | 10/8  | vs. New York-AL | L   | 2-6   | REYNOLDS | Maglie   |      | 49,010     |
| 5    | 10/9  | vs. New York-AL | L   | 1-13  | LOPAT    | Jansen   |      | 47,530     |
| 6    | 10/10 | at New York-AL  | L   | 3-4   | Raschi   | Koslo    |      | 61,711     |

#### 1954 - NEW YORK GIANTS vs. CLEVELAND INDIANS

#### (GIANTS WIN SERIES, 4 GAMES TO 0)



Willie Mays got the National League champion Giants off to a great start in the 1954 World Series when he made perhaps the greatest defensive play in baseball history.

With New York and Cleveland tied 2-2 in the 8th inning of Game #1 at the Polo Grounds and two Indian runners on base, the Hall of Fame center fielder made an overther-shoulder catch of a 460-foot smash off the bat of the Indians' Vic Wertz.

The Giants went on to win 5-2 when pinch-hitter **Dusty Rhodes** hit a three-run, 10th-inning home run off Indians' starter Bob Lemon. Ironically, the game-winning clout went only 260 feet.

The Giants would go on to sweep the Indians in four games to register their last World Championship in an upset over the highly-touted American League champs.

Rhodes, who hit .341 in part-time duty and as a pinchhitter deluxe during the regular season, also delivered the game-winning hits in both Games #2 and #3. However, his services weren't needed in the fourth and final contest as New York jumped out to a 7-0 advantage and coasted to the 7-4 championship-clinching victory.

New York was the surprise National League champion. After finishing fifth in 1953, the Giants were led by Mays, who won the N.L. batting title with a .345 mark that included 41 home runs and 110 RBI. The center fielder had returned to the Giants after missing the 1953 campaign due to military service.

Johnny Antonelli, another newcomer who was acquired from Milwaukee in exchange for **Bobby Thomson** in the off-season, won 21 games to help New York to the N.L. flao.

| 1954 | Date | Site         | W/L | Score    | Winner    | Loser  | Save | Attendance |
|------|------|--------------|-----|----------|-----------|--------|------|------------|
| 1    | 9/29 | at New York  | W   | 5-2 (10) | Grissom   | LEMON  |      | 52,751     |
| 2    | 9/30 | at New York  | W   | 3-1      | ANTONELLI | Wynn   |      | 49,099     |
| 3    | 10/1 | at Cleveland | W   | 6-2      | Gomez     | Garcia |      | 71,555     |
| 4    | 10/2 | at Cleveland | W   | 7-4      | Liddle    | Lemon  |      | 78,102     |

#### 1962 - SAN FRANCISCO GIANTS vs. NEW YORK YANKEES

#### (YANKEES WIN SERIES, 4 GAMES TO 3)



A matter of inches was the difference between the Giants bringing a World Championship to San Francisco for the first time or losing to the New York Yankees in the Fall Classic for the fifth time.

With the Giants trailing 1-0 with two outs and runners on second and third in the bottom of the ninth inning of Game #7, San Francisco's clean-up hitter Willie McCovey stepped in to face Ralph Terry. The Giants' Hall of Famer lined a one-ball, one-strike pitch toward right field, but Yankees' second baseman Bobby Richardson moved slightly to his left and threw up his glove to register the final out and the Yankees' 20th World Series crown.

San Francisco captured the National League flag by posting a late-season rally to catch Los Angeles and force a three-game playoff, which the Giants won 2-1.

The Giants carried a 2-2 tie into the 7th inning of Game #1 at Candlestick Park until Clete Boyer drilled a solo home run to spur the Yankees onto a 6-2 triumph.

Jack Sanford fired a three-hit shutout to even the Series at one-game apiece in San Francisco's 2-0 Game #2 victory. In a seesaw World Series, the Yankees would log a 3-2 Game #3 win before Giants' second baseman Chuck Hiller drilled a grand slam in the seventh inning of the fourth game to propel San Francisco to a 7-3 victory. It was the first bases-loaded clout by a National League player in World Series history.

Despite Sanford's 10-strikeout effort in seven-and-a-third innings, the Yankees posted a 5-3 win in Game #5.

As the Series moved back to San Francisco, there was a five-day delay due to a travel day and three rainouts. Once play resumed, **Billy Pierce** pitched a three-hitter and **Orlando Cepeda** posted three hits and two RBI to force a seventh game with a 5-2 Game #6 win.

| 1962 | Date  | Site             | W/L | Score | Winner   | Loser   | Save | Attendance |
|------|-------|------------------|-----|-------|----------|---------|------|------------|
| 1    | 10/4  | at San Francisco | L   | 2-6   | FORD     | O'Dell  |      | 43,852     |
| 2    | 10/5  | at San Francisco | W   | 2-0   | SANFORD  | Terry   |      | 43,910     |
| 3    | 10/7  | at New York-AL   | L   | 2-3   | STAFFORD | Pierce  |      | 71,434     |
| 4    | 10/8  | at New York-AL   | W   | 7-3   | Larsen   | Coates  |      | 66,607     |
| 5    | 10/10 | at New York-AL   | L   | 3-5   | TERRY    | Sanford |      | 63,165     |
| 6    | 10/15 | at San Francisco | W   | 5-2   | PIERCE   | Ford    |      | 43,948     |
| 7    | 10/16 | at San Francisco | L   | 0-1   | TERRY    | Sanford |      | 43,948     |

#### 1989 - SAN FRANCISCO GIANTS vs. OAKLAND ATHLETICS

#### (ATHLETICS WIN SERIES, 4 GAMES TO 0)



The Bay Bridge Series, which pitted the Giants against their local rival, the Oakland Athletics, will always be remembered more for the Loma Prieta earthquake than the four-game brooming by the American Leaguers.

That might be a good thing for the Giants, as they were outclassed in almost every phase of the game by the Athletics, as was evidenced by the 32-14 cumulative run total

A's Game #1 starter Dave Stewart set the tone for this Fall Classic when he hurled a five-hit shutout at the Giants. He was backed by solo home runs from Dave Parker and Walt Weiss off San Francisco starter **Scott Garrelts**.

In much the same fashion, Oakland rolled to a 5-1 victory in Game #2 behind the pitching of Mike Moore.

Then it happened. Something that would make this fourgame Series sweep stand out in history. At 5:04 p.m. on Oct. 17, an earthquake with a 7.1-Richter scale reading rocked the Bay Area and the 60,000 fans at Candlestick Park. With reports of damage throughout the Bay Area, the ballpark was evacuated and the game was cancelled.

Finally, 10 days later, the Athletics picked up where they had left off, as they drilled five home runs on their way to a 13-7 rout in the rescheduled Game #3. The five-homer effort, two by Dave Henderson along with single clouts from Jose Canseco, Carney Lansford and Tony Phillips, tied a Series record set by the 1928 Yankees.

The A's never trailed in the series as Rickey Henderson opened Game #4 with a home run off Giants' starter **Don Robinson**. The Giants would close it to 8-6 in the seventh, but that was as close they would get in the 9-6 finale.

| 1989 | Date  | Site             | W/L | Score | Winner  | Loser    | Save      | Attendance |
|------|-------|------------------|-----|-------|---------|----------|-----------|------------|
| 1    | 10/14 | at Oakland       | L   | 0-5   | STEWART | Garrelts |           | 49,385     |
| 2    | 10/15 | at Oakland       | L   | 1-5   | Moore   | Reuschel |           | 49,388     |
| 3    | 10/27 | at San Francisco | L   | 7-13  | Stewart | Garrelts |           | 62,083     |
| 4    | 10/28 | at San Francisco | L   | 6-9   | Moore   | Robinson | Eckersley | 62,032     |

SFGIANTS.COM

#### 2002 - SAN FRANCISCO GIANTS vs. ANAHEIM ANGELS

#### (ANGELS WIN SERIES, 4 GAMES TO 3)



In the first World Series between two Wild Card teams, the Giants and Anaheim Angels lived up to the moniker, combining to set numerous offensive records in a memorable seven-game Fall Classic.

Anaheim emerged from the fireworks with its first World Championship in franchise history, while San Francisco was saddled with heartbreak after seeing a title slip away just five outs from the pinnacle.

The clubs split the first two contests in Anaheim, with Barry Bonds grabbing the spotlight in his first appearance on the World Series stage. San Francisco's left fielder clubbed a solo homer in his first at-bat to spark a 4-3 Giants win in Game #1, then connected for a mammoth 9th-inning shot in Game #2. Not to be outdone, the Angels' Tim Salmon homered twice as Anaheim won an 11-10 slugfest to even the series.

When the scene shifted north, the Angels seemed to take control with a convincing 10-4 win in Game #3. As they had all season, the Giants battled back in Game #4, rallying from a 3-0 deficit to earn a 4-3 victory on **David Bell's** two-out, RBI-single in the 8th inning.

Game #5 belonged to San Francisco, as the home club delighted the 42,713 fans at Pacific Bell Park with a 16-4 rout. **Jeff Kent** tied Giants World Series records with four runs, two homers and four RBI, **Rich Aurilia** drove in three runs to establish a franchise playoff mark with 17 RBI overall, and **J.T. Snow** had two of his series-high 11 hits.

The Giants were eight outs from their first World Series title since 1954, as **Shawon Dunston's** two-run homer, Bonds' record eighth post season clout (fourth of Series), and Kent's RBI-single propelled SF to a 5-0 lead in Game #6. But the ultimate prize was wrested away as Scott Spezio's three-run, 7th-inning homer and series MVP Troy Glaus' two-run, 8th-inning double highlighted Anaheim's rally to a 6-5 victory.

San Francisco scored first in Game #7, but ultimately could not overcome the pitching of John Lackey and the bat of Garret Anderson, who delivered the deciding three-run, 3rd-inning double in Anaheim's 4-1 triumph.

| 2002 | Date  | Site             | W/L | Score | Winner       | Loser         | Save     | Attendance |
|------|-------|------------------|-----|-------|--------------|---------------|----------|------------|
| 1    | 10/19 | at Anaheim       | W   | 4-3   | Schmidt      | Washburn      | Nen      | 44,603     |
| 2    | 10/20 | at Anaheim       | L   | 10-11 | Fr. Rodiguez | Fe. Rodriguez | Percival | 44,584     |
| 3    | 10/22 | at San Francisco | L   | 4-10  | Ra. Ortiz    | Hernandez     |          | 42,707     |
| 4    | 10/23 | at San Francisco | W   | 4-3   | Worrell      | Fr. Rodriguez | Nen      | 42,703     |
| 5    | 10/24 | at San Francisco | W   | 16-4  | Zerbe        | Washburn      |          | 42,713     |
| 6    | 10/26 | at Anaheim       | L   | 5-6   | Donnelly     | Worrell       | Percival | 44,506     |
| 7    | 10/27 | at Anaheim       | L   | 1-4   | Lackey       | Hernandez     | Percival | 44,598     |



Kirk Rueter tossed 6.0 innings while allowing just 3 runs in SF's 4-3 win in Game 4 of the World Series, tying the set at two games apiece.

#### 2010 - SAN FRANCISCO GIANTS vs. TEXAS RANGERS

#### (GIANTS WIN SERIES, 4 GAMES TO 1)



It was a different story for the San Francisco Giants during the World Series as the club was bolstered by their offense and pitching to win their sixth World Championship and first since they moved from New York to San Francisco in 1958 to capture the 106th Fall Classic, 4 games to 1 over the Texas Rangers. It marked the club's first World Series win since 1954, ending the Majors' 3rd-longest drought without a Championship at that time, behind the Cubs (102 years) and Indians (62 years) as the top 2 teams at the time.

The Giants' bats were on fire as they battered Cliff Lee and the Rangers' bullpen with an 11-7 victory in the opening game of the 2010 World Series. What was originally penned as a pitchers' duel between Lee and **Tim Lincecum** turned out to be an offensive outburst by both teams. **Freddy Sanchez** finished with four of the Giants' 14 hits as **Aubrey Huff** went 3-for-4 with an RBI and **Juan Uribe** capped a six-run 5th inning with a three-run home run, which set off the fog horn and blasts from water cannos out in right field. San Francisco took a commanding two game lead after **Matt Cain** held the Rangers' bats at bay in a 9-0 shutout in Game #2. Cain tossed 7.2-scoreless frames to extend his postseason scoreless innings total to 21.1 frames, while **Edgar Renteria** led the offense as he homered and drove in three runs.

The only mishap for the Giants was during Game #3 as they fell to the Rangers 4-2 at Texas. However, the team resorted back to their pitching heavy strategy in Game #4 as rookie **Madison Bumgarner** took to the mound and fired off 8.0-shutout innings as the Giants shut out the Rangers 4-0 on Halloween night. Huff (two-run home run) and **Buster Posey** (solo home run) supplied the club with enough offense as the team was one game away from winning their first Championship in over 54 years.

Lincecum and World Series MVP Renteria helped deliver the title in Game #5 as Lincecum outdueled Cliff Lee in a game that was scoreless until Renteria hit a three-run home run with two outs in the 7th inning. Lincecum defeated Lee for the second time in a week, allowing just three hits over 8.0 innings while recording 10 strikeouts. The game was scoreless until Cody Ross and Juan Uribe both singled to open the seventh inning before Huff layed down the first sacrifice bunt of his career to move the runners. Renteria stepped to the plate and sent a 2-0 pitch over the left-center field wall silencing a sold out crowd of 52,045. **Brian Wilson** was summoned for the 9th and retired Josh Hamilton on a called 3rd strike, getting Vladimir Guerrero on a grounder to shortstop and then struck out Nelson Cruz to cap the best season in San Francisco Giants history.

| 2010 | Date  | Site             | W/L | Score | Winner    | Loser   | Save   | Attendance |
|------|-------|------------------|-----|-------|-----------|---------|--------|------------|
| 1    | 10/27 | at San Francisco | W   | 11-7  | Lincecum  | Lee     |        | 43,601     |
| 2    | 10/28 | at San Francisco | W   | 9-0   | Cain      | Wilson  |        | 43,622     |
| 3    | 10/30 | at Texas         | L   | 2-4   | Lewis     | Sanchez | Feliz  | 52,419     |
| 4    | 10/31 | at Texas         | W   | 4-0   | Bumgarner | Hunter  |        | 51,920     |
| 5    | 11/1  | at Texas         | W   | 3-1   | Lincecum  | Lee     | Wilson | 52,045     |



Brian Wilson strikes out Nelson Cruz for the final out of Game 5 of the World Series at Texas, giving the Giants their first World Series Championship in San Francisco history.

510

#### 2012 – SAN FRANCISCO GIANTS vs. DETROIT TIGERS

#### (GIANTS WIN SERIES, 4 GAMES TO 0)

Playing in the World Series for the 19th time in franchise history and the fifth time since moving to San Francisco in 1958, the Giants were set to face the Detroit Tigers, the first time these two storied franchises had ever met in a postseason series.


Pablo Sandoval and Barry Zito both shined for the Giants in Game #1 as Sandoval hit three home runs, and joined Reggie Jackson, Babe Ruth and Albert Pujols as the only players to accomplish that in the Fall Classic, and Zito outdueled Justin Verlander, the reigning Cy Young winner, as the Giants won 8-3. Sandoval homered in his first three at-bats, hitting a solo shot in the 1st inning, a two-run blast in the 3rd that set off the fog horns and capped it with yet another solo shot to center that sent the festive AT&T Park crowd into a frenzy.

In Game #2, **Madison Bumgarner** tossed 7.0-scoreless innings, then the Giants took advantage of a bunt that stayed fair to scratch out the go-ahead run in a 2-0 win for a 2-0 advantage in the Series.

The Giants took a commanding 3-0 lead in the Fall Classic with a 2-0 win on a chilly night in Detroit in Game #3. SF won their franchise-record sixth straight postseason game as **Ryan Vogelsong** blanked the Tigers for 5.2 innings and **Gregor Blanco** hit an RBI triple and **Brandon Crawford** drove him home with a single in the 2nd inning. The Giants became the eighth team to post consecutive World Series shutouts and the first to accomplish the feat since the 1966 Baltimore Orioles.

Nearly knocked out in the playoffs time and time again, the Giants completed a four game sweep of the Tigers to win their second title in three seasons. Marco Scutaro's go-ahead single with two outs in the 10th inning lifted the Giants to a 4-3, 10-inning victory. Sergio Romo got Triple Crown winner Miguel Cabrera to look at strike three for the final out and the Giants finished the month of October with seven straight wins and their seventh World Series championship.

| 2012 | Date  | Site             | W/L | Score    | Winner    | Loser     | Save | Attendance |
|------|-------|------------------|-----|----------|-----------|-----------|------|------------|
| 1    | 10/24 | at San Francisco | W   | 8-3      | Zito      | Verlander |      | 42,855     |
| 2    | 10/25 | at San Francisco | W   | 2-0      | Bumgarner | Fister    | Romo | 42,982     |
| 3    | 10/27 | at Detroit       | W   | 2-0      | Vogelsong | Sanchez   | Romo | 42,262     |
| 4    | 10/28 | at Detroit       | W   | 4-3 (10) | Casilla   | Coke      | Romo | 42,152     |



The Giants clinch their second World Series title in San Francisco-era history with the 4-3 extra-innings win in Detroit.

#### 2014 - SAN FRANCISCO GIANTS VS. KANSAS CITY ROYALS

#### (GIANTS WIN SERIES, 4 GAMES TO 3)



Backed by the eventual World Series MVP **Madison Bumgarner**, the Giants beat the Kansas City Royals in seven games to capture their third championship in five years.

Kansas City hadn't lost in this postseason before the Series, but the Giants ended that streak at eight games with a 7-1 win in Game #1. SF scored three times in the 1st inning off James Shields; **Pablo Sandoval** hit an RBI double and **Hunter Pence** crushed a two-run homer to right-center. Bumgarner carried a shutout into the 7th before Salvador Perez homered, ending Bumgarner's World Series scoreless-innings streak at 21 and his road postseason scoreless-innings streak at 32.2. His three-hit, 7.0-inning performance gave the Giants the jump in the Series.

**Gregor Blanco** opened Game #2 by jumping on a 3-2 pitch from Yordano Ventura and jolting it over the wall in right. That lead was short-lived as the Royals scored single runs in the 1st and 2nd innings off **Jake Peavy**. The game was 2-2 in the 6th when the Royals put a five-spot on the board and finished it off with a 7-2 win.

**Tim Hudson,** made his first World Series appearance in Game #3 and retired 12 in a row in one stretch — but took the loss. The Royals scratched out a run in the 1st and added two in the 6th, the final run scoring on Eric Hosmer's single off **Javier Lopez. Michael Morse'**s pinchhit RBI double keyed the Giants' two-run 6th, but that would be the extent of SF's offense. Kansas City relievers Kelvin Herrera, Brandon Finnegan, Wade Davis and Greg Holland combined for four hitless innings.

Ineffective pitching by Ryan Vogelsong and bad defense

by the Giants allowed the Royals to score four twoout runs in the third to grab a 4-1 edge in Game #4. However, another three shutout innings from **Yusmeiro Petit**, enabled the Giants to mount their comeback. The Giants scored one in the 3rd and two in the 5th to tie the game. **Joe Panik**'s two-run double highlighted a four-run 7th, and helped the Giants secure an 11-4 win.

The Giants' final home game of the postseason was highlighted by Bumgarner, who threw another four-hit shutout to become the Giants' first pitcher since 1962 to throw a complete game (**Billy Pierce**) and shutout (**Jack Sanford**) in the World Series.

In Game #6, the Royals scored seven runs in the 2nd inning to put the game away early. Yordano Ventura held the Giants to three hits in seven innings, setting up Game 7.

Sandoval went 3-for-3 and scored twice, Morse drove in two runs and **Jeremy Affeldt** earned the win with 2.1 innings of shutout relief. However, it was Bumgarner who stole the show for the Giants and helped the team win its eighth championship. On just two days' rest, he entered the game in the 5th inning. After allowing a single to Omar Infante, the first batter he faced, Bumgarner retired the next 14 hitters. With two outs in the 9th, Alex Gordon lifted a single into left-center that Blanco misplayed. Gordon wound up at third, 90 feet from tying the game. On a 2-2 pitch, Bumgarner got Salvador Perez on a foul pop clutched by Sandoval, who then collapsed in joy. Bumgarner, who had been the NLCS MVP, was the only choice for Series MVP. He went 2-0 with a save and gave up all of one run and nine hits in 21 innings.

| 2014 | Date  | Site             | W/L | Score | Winner    | Loser    | Save      | Attendance |
|------|-------|------------------|-----|-------|-----------|----------|-----------|------------|
| 1    | 10/21 | at Kansas City   | W   | 7-1   | Bumgarner | Shields  |           | 40,459     |
| 2    | 10/22 | at Kansas City   | L   | 2-7   | Herrera   | Peavy    |           | 40,446     |
| 3    | 10/24 | at San Francisco | L   | 2-3   | Guthrie   | Hudson   | Holland   | 43,020     |
| 4    | 10/25 | at San Francisco | W   | 11-4  | Petit     | Finnegan |           | 43,066     |
| 5    | 10/26 | at San Francisco | W   | 5-0   | BUMGARNER | Shields  |           | 43,087     |
| 6    | 10/28 | at Kansas City   | L   | 0-10  | Ventura   | Peavy    |           | 40,372     |
| 7    | 10/29 | at Kansas City   | W   | 3-2   | Affeldt   | Guthrie  | Bumgarner | 40,535     |



The Giants capture their third title in a five-year span with a 3-2 win over the Royals in Game 7 of the World Series.

512

# Giants All-Time Postseason Leader BATTING Games Played Batting Average (min. 1 Frankie Frisch

| Games Played  |
|---|
| 1. Buster Posey       58         2. Brandon Crawford       43         3. Pablo Sandoval       39         4. Hunter Pence       38         5. Brandon Belt       37         Gregor Blanco       37 |
| At-Bats   |
| 1. Buster Posey   |
| Runs  |
| 1. Barry Bonds 23 2. Gregor Blanco 21 Pablo Sandoval 21 4. Hunter Pence 20 5. Buster Posey 18   |
| Hits  |
| 1. Buster Posey       57         2. Pablo Sandoval       53         3. Hunter Pence       39         4. Frankie Frisch       37         5. Brandon Crawford       35                              |
| Doubles   |
| 1. Pablo Sandoval       13         2. Hunter Pence       8         3. Brandon Crawford       7  |
| Triples   |
| 1. Frankie Frisch   |
| Home Runs   |
| 1. Barry Bonds       8         2. Rich Aurilia       6         Pablo Sandoval       6         4. Jeff Kent       5         Buster Posey       5         Cody Ross       5                         |
| RBI   |
| 1. Buster Posey       25         2. Barry Bonds       21         3. Pablo Sandoval       20         4. Brandon Crawford       19         5. Rich Aurilia       18                                 |
| Walks   |
| 1. Barry Bonds 38 2. Buster Posey 23 3. <b>Brandon Belt</b> 21 4. Gregor Blanco 18 Ross Youngs 17   |

| 3<br>4<br>7<br>2<br>0 |
|-----------------------|
|                       |
| 9<br>5<br>5<br>0      |
|                       |
| 5<br>4<br>4<br>4      |
|                       |
| 7<br>6<br>5<br>9      |
|                       |
| 4<br>1<br>9<br>8<br>7 |
|                       |
| 1                     |
|                       |

| Str            | ikeouts  |
|----------------|--|
|                |  |
| ER.            | A (min. 40.0IP)  |
|                | 001111000011111111111111111111111111111  |
| Sav            | ves (since 1969)   |
| 1.<br>2.<br>3. | Robb Nen         7           Brian Wilson         6           Santiago Casilla         4           Sergio Romo         4           Steve Bedrosian         3 |
| Shi            | utouts   |
|                | Christy Mathewson  |
| Coi            | mplete Games   |
| 1.<br>2.       | Christy Mathewson 10 Art Nehf 6 Carl Hubbell 4 Madison Bumgarner 3   |

Wins

| 1. | Christy Mathewson | Ę |
|----|-------------------|---|
| 2. | Art Nehf          | 4 |
| 3. | 6 players tied    | 3 |
|    |                   |   |

 1. Madison Bumgarner
 8

 2. Tim Lincecum
 5

 Christy Mathewson
 5

 4. Matt Cain
 4

 Carl Hubbell
 4

 Art Nehf
 4

513

#### **Giants All-Time World Series Leaders**

| BATTING                           |     | Batting Average (min. 50PA)              | ERA (min. 25.0IP)        |
|-----------------------------------|-----|--|--------------------------|
| Games Played                      |     | 1. Pablo Sandoval                        | 1. Madison Bumgarner0.25 |
| Frankie Frisch                    | 26  | 2. Frankie Frisch                        | 2. Christy Mathewson1.06 |
| George Kelly                      |     | 3. Chief Meyers                          | 3. Jesse Barnes1.71      |
| Ross Youngs                       |     | 4. Mel Ott295                            | 4. Carl Hubbell1.79      |
| 4. Art Fletcher                   |     | 5. Bill Terry295                         | 5. Art Nehf1.96          |
| Buck Herzog                       | 25  |  |                          |
|                                   | 1   | Slugging Percentage (min. 75PA)          | Saves (since 1969)       |
| At-Bats                           |     | 1. Pablo Sandoval                        | 1. Sergio Romo3          |
| Frankie Frisch                    | 102 | 2. Mel Ott                               | 2. Robb Nen              |
| George Kelly                      |     | 3. Frankie Frisch                        | 3. 8 players tied 1      |
| 3. Art Fletcher                   |     | 4. Irish Meusel                          |                          |
| Buck Herzog                       |     | 5. Bill Terry                            | Shutouts                 |
| 5. Ross Youngs                    | 91  |  | 1. Christy Mathewson 4   |
| D                                 |     | Stolen Bases                             | 2. Art Nehf 2            |
| Runs                              |     | 1. Frankie Frisch                        | 3. 6 players tied 1      |
| 1. Frankie Frisch                 |     | 2. Josh Devore                           |                          |
| Buck Herzog                       |     | Larry Doyle 4<br>Buck Herzog 4           | Complete Games           |
| George Kelly4. Irish Meusel       |     | Duck Herzog 4                            | 1. Christy Mathewson 10  |
| Hunter Pence                      |     | DITCHING                                 | 2. Art Nehf              |
| Ross Youngs                       |     | PITCHING                                 | 3. Carl Hubbell 4        |
| Noss roungs                       | 10  | Games                                    | 4. 3 players tied 2      |
|                                   |     | 1. Christy Mathewson 11                  |                          |
| Hits                              |     | 2. Art Nehf                              |                          |
| 1. Frankie Frisch                 |     | 3. Jeremy Affeldt 8                      |                          |
| 2. Ross Youngs                    |     | 4. Rube Marquard 7                       |                          |
| George Kelly      Irish Meusel    |     |  |                          |
| 5. Buck Herzog                    |     | Games Started                            |                          |
| 3. Buck Herzog                    | 25  | 1. Christy Mathewson 11                  |                          |
|                                   |     | 2. Art Nehf 9                            |                          |
| Doubles                           |     | 3. Carl Hubell 6                         |                          |
| George Burns                      |     | 4. Rube Marquard5                        |                          |
| Buck Herzog                       |     | Hal Schumacher 5                         |                          |
| 3. Frankie Frisch                 |     |  |                          |
| 4. 7 players tied                 | 4   | Innings Pitched                          |                          |
| Totales                           |     | 1. Christy Mathewson101.2                |                          |
| Triples                           |     | 2. Art Nehf                              |                          |
| 1. Frankie Frisch                 |     | 3. Carl Hubbell50.1                      |                          |
| 2. Heinie Groh                    |     | 4. Rube Marquard38.2                     |                          |
| Buck Herzog<br>Irish Meusel       |     | 5. Madison Bumgarner36.0                 |                          |
| 111511 Meuset                     | Z   |  |                          |
|                                   |     | Wins                                     |                          |
| Home Runs                         |     | 1. Christy Mathewson 5                   |                          |
| 1. Barry Bonds                    |     | 2. Madison Bumgarner 4                   |                          |
| Mel Ott                           |     | Carl Hubbell 4                           |                          |
| 3. Jeff Kent                      |     | Art Nehf 4                               |                          |
| Irish Meusel<br>Pablo Sandoval    |     |  |                          |
| Papilo Sandoval                   | ɔ   | Losses                                   |                          |
|                                   |     | 1. Christy Mathewson 5                   |                          |
| RBI                               |     | 2. Art Nehf 4                            |                          |
| 1. Irish Meusel                   |     | 3. Jack Bentley 3                        |                          |
| 2. George Kelly                   |     | Freddie Fitzsimmons                      |                          |
| 3. Mel Ott                        |     | Jell legleau3                            |                          |
| Ross Youngs<br>5. Pablo Sandoval  |     |  |                          |
| J. Faulu JanuUVal                 | 0   | Strikeouts                               |                          |
| Walke                             |     | 1. Christy Mathewson                     |                          |
| Walks                             |     | Carl Hubbell 32     Madison Bumgarner 31 |                          |
| 1. Ross Youngs                    |     | 4. Art Nehf28                            |                          |
| 2. Barry Bonds                    |     | 5. Jesse Barnes24                        |                          |
| Hank Thompson      Frankie Frisch |     | 5. 56556 Burnes24                        |                          |
| 5. Josh Devore                    |     |  |                          |
| J. JUSII DEVUIE                   | U   |  |                          |

514 SFGIANTS.COM

Mel Ott ...... 8

# Giants All-Time League Championship Series Leaders

| BATTING<br>Games Played   |                |
|---|----------------|
| Buster Posey     Pablo Sandoval     Players tied  | 15             |
| At-Bats   |                |
| Buster Posey     Pablo Sandoval     Kevin Mitchell     Will Clark Hunter Pence                      | 57<br>47<br>45 |
| Runs  |                |
| Will Clark      Brandon Belt  Gregor Blanco  Robby Thompson   | 9<br>9         |
| Hits  |                |
| Will Clark     Pablo Sandoval     Kevin Mitchell     Marco Scutaro     Buster Posey                 | 19<br>14<br>14 |
| Doubles   |                |
| Pablo Sandoval     Will Clark     Cody Ross     Marco Scutaro                                       | 5<br>3         |
| Triples   |                |
| Triples  1. 8 players tied  | 8              |
|   |                |
| Home Runs  1. Jeffrey Leonard  2. Will Clark Kevin Mitchell Cody Ross Robby Thompson                | 3<br>3         |
| RBI   |                |
| Will Clark     Kevin Mitchell     Matt Williams     Pablo Sandoval     Travis Ishikawa Buster Posey | 9<br>9<br>8    |
| Walks   |                |
| 1. Barry Bonds  | 9<br>8         |

Gregor Blanco .....

| 1.  | tting Average (min. 50PA)  Will Clark  Pablo Sandoval | 489<br>333  |
|---|---|---|
| 3.  |   | 298   |
|   | gging Percentage (min. 50PA                           |   |
|   | Will Clark  |   |
|   | Kevin Mitchell  |   |
| Sto   | olen Bases  |   |
|   | Robby Thompson  | 2   |
| 3.  | Jose Úribe<br>9 players tied                          | 2<br>1  |
| PI1   | rching  |   |
|   | mes   | 10  |
| 1.<br>2.  | Jeremy Affeldt<br>Javier Lopez<br>Sergio Romo         | . 12  |
| ,   | Sergio Romo   | . 11  |
| 4.  | Santiago Casilla                                      | . IU  |
|   | mes Started   |   |
| 1.  | Madison Bumgarner<br>Rick Reuschel                    |   |
| 3.  | Matt Cain   | 3   |
|   | Tim Lincecum  | 3   |
|   | Rydii voqetsoriq                                      | వే  |
|   | Ryan Vogelsong  | 3   |
|   | ings Pitched  |   |
| 1.<br>2.  | ings Pitched  Madison Bumgarner2 Tim Lincecum         | 6.0   |
| 1.<br>2.<br>3.  | ings Pitched  Madison Bumgarner2 Tim Lincecum         | 6.0   |
| 1.<br>2.  | iings Pitched  Madison Bumgarner2                     | 6.0<br>1.0<br>9.1<br>8.2                            |
| 1.<br>2.<br>3.<br>4.<br>5.  | Madison Bumgarner                                     | 6.0<br>1.0<br>9.1<br>8.2                            |
| 1.<br>2.<br>3.<br>4.<br>5.  | Madison Bumgarner                                     | 6.0<br>1.0<br>9.1<br>8.2<br>7.0                     |
| 1.<br>2.<br>3.<br>4.<br>5.  | Madison Bumgarner                                     | 6.0<br>1.0<br>9.1<br>8.2<br>7.0                     |
| 1.<br>2.<br>3.<br>4.<br>5.  | Madison Bumgarner                                     | 6.0<br>9.1<br>8.2<br>7.0<br>2                       |
| 1.<br>2.<br>3.<br>4.<br>5.<br><b>Wi</b> i<br>1.                           | Madison Bumgarner                                     | 6.0<br>9.1<br>8.2<br>7.0<br>2                       |
| 1.<br>2.<br>3.<br>4.<br>5.<br><b>Wi</b> i<br>1.                           | Madison Bumgarner                                     | 6.0<br>9.1<br>8.2<br>7.0<br>2<br>2                  |
| 1.<br>2.<br>3.<br>4.<br>5.<br><b>Wii</b><br>1.                            | Madison Bumgarner                                     | 6.0<br>1.0<br>9.1<br>8.2<br>7.0<br>2<br>2<br>1      |
| 1.<br>2.<br>3.<br>4.<br>5.<br><b>Wii</b><br>1.                            | Madison Bumgarner                                     | 6.0<br>1.0<br>9.1<br>8.2<br>7.0<br>2<br>2<br>1      |
| 1.<br>2.<br>3.<br>4.<br>5.<br><b>Wi</b> i<br>1.<br>4.<br><b>Los</b><br>3. | Madison Bumgarner                                     | 6.0<br>1.0<br>9.1<br>8.2<br>7.0<br>2<br>1           |
| 1. 2. 3. 4. 5. <b>Win</b> 1. 4. <b>Los</b> 1. 3. <b>Str</b> 1.            | Madison Bumgarner                                     | 6.00<br>1.00<br>9.11<br>8.22<br>7.00<br>2<br>2<br>1 |
| 1. 2. 3. 4. 5. <b>Win</b> 1. 4. <b>Los</b> 1. 3. <b>Str</b> 1. 2.         | Madison Bumgarner                                     | 6.00<br>1.00<br>9.11<br>8.22<br>7.00<br>2<br>2<br>1 |
| 1. 2. 3. 4. 5. <b>Win</b> 1. 4. <b>Los</b> 1. 3. <b>Str</b> 1.            | Madison Bumgarner                                     | 6.0<br>9.1<br>9.1<br>8.2<br>7.0<br>2<br>2<br>1      |

| 2.  | Dave Dravecky 0.60<br>Matt Cain 1.40<br>Ryan Vogelsong 3.18 |
|-----|---|
| Sav | ves (since 1969)  |
|     | Steve Bedrosian   |
| 4.  | Santiago Casilla  |
|     | utouts  |
| Sh  |   |
|     |   |
|     |   |
| 1.  | Dave Dravecky 1   |

Gaylord Perry......1

515

# **Giants All-Time League Division Series Leaders**

| BATTING                       |    | Walks                                      | Strikeouts                      |
|-------------------------------|----|--|---------------------------------|
| Games Played                  |    | 1. Barry Bonds 15                          | 1. Tim Lincecum                 |
| Buster Posey                  | 22 | 2. Buster Posey 8                          | 2. Madison Bumgarner19          |
| 2. Brandon Crawford           |    | 3. J.T. Snow 6                             | 3. Logan Webb 17                |
| 3. Barry Bonds                |    | 4. Jeff Kent 5                             | 4. Matt Cain 15                 |
| J.T. Snow                     |    | 5. 5 players tied 4                        | 5. Felix Rodriguez13            |
|                               |    |  |                                 |
| At-Bats                       |    | Batting Average (min. 50PA)                | ERA (min. 15.0IP)               |
| 1. Buster Posey               | 88 | 1. Buster Posey318                         | 1. Tim Lincecum0.59             |
| 2. Brandon Crawford           | 65 | 2. J.T. Snow                               | 2. Russ Ortiz2.04               |
| 3. Hunter Pence               | 56 | 3. Jeff Kent                               | 3. Livan Hernandez2.25          |
| 4. Barry Bonds                |    |  | 4. Matt Cain3.12                |
| 4. Rich Aurilia               |    | Slugging Percentage (min. 50PA)            |                                 |
| J.T. Snow                     | 51 | 1. Jeff Kent511                            | Saves (since 1969)              |
|                               |    | 2. Barry Bonds509                          | 1. Santiago Casilla 2           |
| Runs                          |    | 3. J.T. Snow                               | Robb Nen                        |
|                               | 10 | 3. Buster Posey466                         | Brian Wilson 2                  |
| Barry Bonds      Rich Aurilia |    | 5. Buster i 650y400                        | 4. Camilo Doval 1               |
| Buster Posey                  |    |  | Sergio Romo1                    |
| 4. Brandon Crawford           |    | Stolen Bases                               | Hunter Strickland 1             |
| Jeff Kent                     |    | 1. Barry Bonds 3                           |                                 |
| Jen Kent                      |    | 2. Hunter Pence                            |                                 |
|                               |    | 3. 7 players tied 1                        | Shutouts                        |
| Hits                          |    |  | 1. Tim Lincecum 1               |
| 1. Buster Posey               | 28 | PITCHING                                   | Jason Schmidt1                  |
| 2. Brandon Crawford           | 16 | Games                                      |                                 |
| J.T. Snow                     |    |  | Complete Games                  |
| 4. Jeff Kent                  | 14 | 1. Santiago Casilla 10                     |                                 |
| 5. Barry Bonds                |    | Sergio Romo                                | 1. Johnny Cueto                 |
| Hunter Pence                  | 13 | 3. Javier Lopez 9 Felix Rodriguez 9        | Tim Lincecum 1  Jason Schmidt 1 |
|                               |    | 5. 3 players tied                          | Jason Schilliot                 |
| Doubles                       |    | 3. 3 ptayers tieu                          |                                 |
| 1. Edgardo Alfonzo            | 4  | Compa Started                              |                                 |
| Barry Bonds                   |    | Games Started                              |                                 |
| Brandon Crawford              | 4  | 1. Madison Bumgarner 4                     |                                 |
| Buster Posey                  | 4  | 2. Matt Cain 3                             |                                 |
| 5. 3 players tied             | 3  | Russ Ortiz                                 |                                 |
| ,                             |    | Kirk Rueter                                |                                 |
| Triples                       |    | 5. 5 players tied2                         |                                 |
| 1. Barry Bonds                | 1  | Innings Ditched                            |                                 |
| Brandon Crawford              |    | Innings Pitched                            |                                 |
| Pedro Feliz                   |    | 1. Madison Bumgarner22.1                   |                                 |
| Mike Fontenot                 | 1  | 2. Kirk Rueter                             |                                 |
| Conor Gillaspie               |    | 3. Russ Ortiz                              |                                 |
| Joe Panik                     |    | 4. Matt Cain17.1<br>5. Livan Hernandez16.0 |                                 |
| Denard Span                   | 1  | 5. Livan Hernandez16.0                     |                                 |
|                               |    | Wins                                       |                                 |
| Home Runs                     |    | 1. Livan Hernandez 2                       |                                 |
| 1. Barry Bonds                |    | Tim Lincecum 2                             |                                 |
| Buster Posey                  |    | Russ Ortiz                                 |                                 |
| 3. Rich Aurilia               |    | Sergio Romo                                |                                 |
| Jeff Kent                     |    | 3c1 g10 1(01110 2                          |                                 |
| J.T. Snow                     | 2  | Lancas                                     |                                 |
| DD!                           |    | Losses  1 Madison Rumgarnar 2              |                                 |
| RBI                           |    | 1. Madison Bumgarner                       |                                 |
| 1. Buster Posey               |    | Felix Rodriguez                            |                                 |
| 2. Barry Bonds                | 9  | 3. 16 players tied1                        |                                 |
| J.T. Śnow                     |    |  |                                 |
| 4. Rich Aurilia               |    |  |                                 |
| 5. Edgardo Alfonzo            |    |  |                                 |
| Brandon Crawford              |    |  |                                 |
| Renito Santiago               | h  |  |                                 |

Benito Santiago...... 5

#### **Giants Franchise Postseason Records**

| TEAM MISCELLANEOUS   | SINGLE GAME PITCHING (cont.)  |
|--|---|
| Largest Win:12 runs (16-4), Oct. 24, 2002 vs. ANA (WS, Gm. 5)                    | Most Home Runs Allowed, Reliever:   |
| Largest Defeat: 14 runs (4-18), Oct. 2, 1936 vs. NYY (WS, Gm. 2)                 |   |
| Longest Game, Extra Innings:18.0 innings, Oct. 4, 2014 at WAS                    | Most Walks Allowed, Starter:  |
| Longest Game, Time: 6:23, Oct. 4, 2014 at WAS (NLDS, Gm. 2)                      | Jim Hearn, Oct. 6, 1951 vs. NYY (WS, Gm. 3) Most Walks Allowed, Reliever:   |
| Quickest Game:   |   |
| Times Shutout: 12x, last: Oct. 7, 2016 at CHC (NLDS, Gm. 1)                      | Most Strikeouts, Starter:   |
|  | Tim Lincecum, Oct. 7, 2010 vs. ATL (NLDS, Gm. 1)  |
| BATTING  | Most Strikeouts, Reliever:  |
| Most Runs, Game:   | Jesse Barnes, Oct. 11, 1921 vs. NYY (WS, Gm. 6)   |
| Most Runs, Inning:   | SINGLE SERIES BATTING   |
| Most Hits, Game:   | Most Plate Appearances:   |
| Most Hits, Inning: 8 (2x), last: Oct. 4, 1933 vs. WAS                            | Most At-Bats:   |
|  |   |
| Most Consecutive Hits: 6, Oct. 9, 2002 at STL (NLCS, Gm. 1)                      | Most Runs:  |
| (2nd inning)   |   |
| Most Doubles:6, Oct. 27, 2010 vs. TEX (WS, Gm. 1)                                | Most Hits:  |
| Most Triples:  | Most Doubles:4 (6x), last: Andres Torres, 2010 WS   |
| Most Home Runs: 4, Oct. 20, 2002 at ANA (WS, Gm. 2)                              | Most Triples:   |
| Most Extra-Base Hits:8, Oct. 10, 2012 at CIN (NLDS, Gm. 4)                       | Conor Gillaspie and Denard Span, 2016 NLDS  |
| Most Stolen Bases:   | Most Home Runs: 4 (2x), last: Barry Bonds, 2002 WS  |
| Most Walks: 8 (2x), last: Oct. 3, 2003 at FLA (NLDS, Gm. 3)                      | Most Total Bases:   |
| Most Strikeouts:   | Most Extra-Base Hits: 6 (3x), last: Cody Ross, 2010 NLCS  |
| Most GIDP's, Game: 4, Oct. 8, 1951 vs. NYY (WS, Gm. 4)                           | Most RBI:   |
| FIELDING   | Most Strikeouts:  |
| Errors, Game: 5 (2x), last: Oct. 9, 1912 vs. BOS (WS, Gm. 2)                     | Most Stolen Bases:  |
| Double Plays, Game: 4, Oct. 10, 1987 vs. STL (NLCS, Gm. 4)                       |   |
| SINGLE GAME BATTING  | SINGLE SERIES PITCHING  Most Appearances: 6, Felix Rodriguez and Tim Worrell, 2010 WS   |
| Most Plate Appearances:  | Most Games, Started:  |
| Brandon Belt, Gregor Blanco, Brandon Crawford,                                   | Most Innings Pitched:   |
| Joe Panik, Hunter Pence, Buster Posey,   | Most Wins:  |
|  | Most Losses:  |
| Most At-Bats:  | Most Saves: 3 (4x), last: Sergio Romo, 2012 WS  |
| Pablo Sandoval, Oct. 4, 2014 (NLDS, Gm. 2)                                       | Most Hits Allowed:25, Christy Matthewson, 1911 WS   |
| Most Runs: 4 (2x), last: Jeff Kent, Oct. 24, 2002 vs. ANA (WS, Gm. 5) Most Hits: | Most Runs Allowed: 11 (2x), last: Gaylord Perry, 1971 NLCS  |
|  |   |
|  | Most Home Runs Allowed:4, Scott Garrelts, 1989 WS   |
| Conor Gillaspie, Oct. 11, 2016 vs. CHC (NLDS, Gm. 4)                             | Most Home Runs Allowed:   |
|  | Most Home Runs Allowed:4, Scott Garrelts, 1989 WS   |
| Conor Gillaspie, Oct. 11, 2016 vs. CHC (NLDS, Gm. 4)                             | Most Home Runs Allowed:   |
|  | Most Home Runs Allowed:       4, Scott Garrelts, 1989 WS         Most Walks:       13, Art Nehf, 1921 WS         Most Strikeouts:       19, Jack Sanford, 1962 WS         SINGLE POSTSEASON BATTING         Most Plate Appearances:       84, Gregor Blanco, 2014         Most At-Bats:      72, Joe Panik, 2014         Most Runs:       18, Barry Bonds, 2002         Most Hits:       26, Pablo Sandoval, 2014   |
|  | Most Home Runs Allowed:       4, Scott Garrelts, 1989 WS         Most Walks:       13, Art Nehf, 1921 WS         Most Strikeouts:       19, Jack Sanford, 1962 WS         SINGLE POSTSEASON BATTING       84, Gregor Blanco, 2014         Most Plate Appearances:       84, Gregor Blanco, 2014         Most At-Bats:       72, Joe Panik, 2014         Most Runs:       18, Barry Bonds, 2002         Most Hits:       26, Pablo Sandoval, 2014         Most Doubles:       7, Pablo Sandoval, 2014  |
|  | Most Home Runs Allowed:   |
|  | Most Home Runs Allowed:       4, Scott Garrelts, 1989 WS         Most Walks:       13, Art Nehf, 1921 WS         Most Strikeouts:       19, Jack Sanford, 1962 WS         SINGLE POSTSEASON BATTING       84, Gregor Blanco, 2014         Most Plate Appearances:       84, Gregor Blanco, 2014         Most Runs:       18, Barry Bonds, 2014         Most Hits:       26, Pablo Sandoval, 2014         Most Doubles:       7, Pablo Sandoval, 2014         Most Triples:       2 (3x), last: Joe Panik, 2014         Most Home Runs:       8, Barry Bonds, 2002   |
|  | Most Home Runs Allowed:       4, Scott Garrelts, 1989 WS         Most Walks:       13, Art Nehf, 1921 WS         Most Strikeouts:       19, Jack Sanford, 1962 WS         SINGLE POSTSEASON BATTING       84, Gregor Blanco, 2014         Most Plate Appearances:       84, Gregor Blanco, 2014         Most Runs:       18, Barry Bonds, 2002         Most Rits:       26, Pablo Sandoval, 2014         Most Doubles:       7, Pablo Sandoval, 2014         Most Triples:       2 (3x), last: Joe Panik, 2014         Most Home Runs:       8, Barry Bonds, 2002         Most Total Bases:       47, Pablo Sandoval, 2012  |
|  | Most Home Runs Allowed:       4, Scott Garrelts, 1989 WS         Most Walks:       13, Art Nehf, 1921 WS         Most Strikeouts:       19, Jack Sanford, 1962 WS         SINGLE POSTSEASON BATTING       84, Gregor Blanco, 2014         Most Plate Appearances:       84, Gregor Blanco, 2014         Most At-Bats:       .72, Joe Panik, 2014         Most Runs:       18, Barry Bonds, 2002         Most Hits:       26, Pablo Sandoval, 2014         Most Doubles:       7, Pablo Sandoval, 2014         Most Triples:       2 (3x), last: Joe Panik, 2014         Most Home Runs:       8, Barry Bonds, 2002         Most Total Bases:       47, Pablo Sandoval, 2012         Most Extra-Base Hits:       11 (2x), last: Pablo Sandoval, 2012   |
|  | Most Home Runs Allowed:       4, Scott Garrelts, 1989 WS         Most Walks:       13, Art Nehf, 1921 WS         Most Strikeouts:       19, Jack Sanford, 1962 WS         SINGLE POSTSEASON BATTING       84, Gregor Blanco, 2014         Most Plate Appearances:       84, Gregor Blanco, 2014         Most Runs:       18, Barry Bonds, 2002         Most Rits:       26, Pablo Sandoval, 2014         Most Doubles:       7, Pablo Sandoval, 2014         Most Triples:       2 (3x), last: Joe Panik, 2014         Most Home Runs:       8, Barry Bonds, 2002         Most Total Bases:       47, Pablo Sandoval, 2012  |
|  | Most Home Runs Allowed:       4, Scott Garrelts, 1989 WS         Most Walks:       13, Art Nehf, 1921 WS         Most Strikeouts:       19, Jack Sanford, 1962 WS         SINGLE POSTSEASON BATTING       84, Gregor Blanco, 2014         Most Plate Appearances:       84, Gregor Blanco, 2014         Most Runs:       18, Barry Bonds, 2002         Most Hits:       26, Pablo Sandoval, 2014         Most Doubles:       7, Pablo Sandoval, 2014         Most Triples:       2 (3x), last: Joe Panik, 2014         Most Home Runs:       8, Barry Bonds, 2002         Most Total Bases:       47, Pablo Sandoval, 2012         Most Extra-Base Hits:       11 (2x), last: Pablo Sandoval, 2012         Most RBI:       17, Rich Aurilia, 2002   |
|  | Most Home Runs Allowed:       4, Scott Garrelts, 1989 WS         Most Walks:       13, Art Nehf, 1921 WS         Most Strikeouts:       19, Jack Sanford, 1962 WS         SINGLE POSTSEASON BATTING       Most Plate Appearances:         Most Plate Appearances:       84, Gregor Blanco, 2014         Most Runs:       18, Barry Bonds, 2002         Most Hits:       26, Pablo Sandoval, 2014         Most Doubles:       7, Pablo Sandoval, 2014         Most Triples:       2 (3x), last: Joe Panik, 2014         Most Home Runs:       8, Barry Bonds, 2002         Most Total Bases:       47, Pablo Sandoval, 2012         Most Extra-Base Hits:       11 (2x), last: Pablo Sandoval, 2012         Most RBI:       17, Rich Aurilia, 2002         Most Walks:       27, Barry Bonds, 2002   |
|  | Most Home Runs Allowed:       4, Scott Garrelts, 1989 WS         Most Walks:       13, Art Nehf, 1921 WS         Most Strikeouts:       19, Jack Sanford, 1962 WS         SINGLE POSTSEASON BATTING       84, Gregor Blanco, 2014         Most Plate Appearances:       84, Gregor Blanco, 2014         Most Runs:       18, Barry Bonds, 2002         Most Hits:       26, Pablo Sandoval, 2014         Most Doubles:       7, Pablo Sandoval, 2014         Most Triples:       2 (3x), last: Joe Panik, 2014         Most Home Runs:       8, Barry Bonds, 2002         Most Total Bases:       47, Pablo Sandoval, 2012         Most Extra-Base Hits:       11 (2x), last: Pablo Sandoval, 2012         Most RBI:       17, Rich Aurilia, 2002         Most Walks:       27, Barry Bonds, 2002         Most Strikeouts:       22, Pat Burrell, 2010  |
|  | Most Home Runs Allowed:         4, Scott Garrelts, 1989 WS           Most Walks:         13, Art Nehf, 1921 WS           Most Strikeouts:         19, Jack Sanford, 1962 WS           SINGLE POSTSEASON BATTING         84, Gregor Blanco, 2014           Most Plate Appearances:         84, Gregor Blanco, 2014           Most Runs:         18, Barry Bonds, 2002           Most Hits:         26, Pablo Sandoval, 2014           Most Doubles:         7, Pablo Sandoval, 2014           Most Triples:         2 (3x), last: Joe Panik, 2014           Most Home Runs:         8, Barry Bonds, 2002           Most Total Bases:         47, Pablo Sandoval, 2012           Most Extra-Base Hits:         11 (2x), last: Pablo Sandoval, 2012           Most RBI:         17, Rich Aurilia, 2002           Most Walks:         27, Barry Bonds, 2002           Most Strikeouts:         .22, Pat Burrell, 2010           Most Stolen Bases:         5, Kenny Lofton, 2002  |
|  | Most Home Runs Allowed:   |
|  | Most Home Runs Allowed:   |
|  | Most Home Runs Allowed:   |
|  | Most Home Runs Allowed:         4, Scott Garrelts, 1989 WS           Most Walks:         13, Art Nehf, 1921 WS           Most Strikeouts:         19, Jack Sanford, 1962 WS           SINGLE POSTSEASON BATTING         84, Gregor Blanco, 2014           Most Plate Appearances:         84, Gregor Blanco, 2014           Most Runs:         18, Barry Bonds, 2002           Most Runs:         18, Barry Bonds, 2002           Most Plate Appearances:         7, Pablo Sandoval, 2014           Most Doubles:         7, Pablo Sandoval, 2014           Most Triples:         2 (3x), last: Joe Panik, 2014           Most Home Runs:         8, Barry Bonds, 2002           Most Extra-Base Hits:         11 (2x), last: Pablo Sandoval, 2012           Most RBI:         17, Rich Aurilia, 2002           Most Walks:         27, Barry Bonds, 2002           Most Strikeouts:         22, Pat Burrell, 2010           Most Stolen Bases:         5, Kenny Lofton, 2002           SINGLE POSTSEASON PITCHING         Most Appearances:         13 (2x), last: Felix Rodriguez and           —         —         —         —           Most Games, Started:         6, Madison Bumgarner, 2014           Most Uninings Pitched:         52.2, Madison Bumgarner, 2014           Most Wins:         4 (2x), last: Madison Bumgarner                   |
|  | Most Home Runs Allowed:         4, Scott Garrelts, 1989 WS           Most Walks:         13, Art Nehf, 1921 WS           Most Strikeouts:         19, Jack Sanford, 1962 WS           SINGLE POSTSEASON BATTING         84, Gregor Blanco, 2014           Most Plate Appearances:         84, Gregor Blanco, 2014           Most Runs:         18, Barry Bonds, 2002           Most Hits:         26, Pablo Sandoval, 2014           Most Doubles:         7, Pablo Sandoval, 2014           Most Triples:         2 (3x), last: Joe Panik, 2014           Most Triples:         8, Barry Bonds, 2002           Most Total Bases:         47, Pablo Sandoval, 2012           Most Extra-Base Hits:         11 (2x), last: Pablo Sandoval, 2012           Most RBI:         17, Rich Aurilia, 2002           Most Walks:         27, Barry Bonds, 2002           Most Strikeouts:         22, Pat Burrell, 2010           Most Stolen Bases:         5, Kenny Lofton, 2002           SINGLE POSTSEASON PITCHING         Most Appearances:         13 (2x), last: Felix Rodriguez and Tim Worrell, 2002           Most Games, Started:         6, Madison Bumgarner, 2014           Most Unings Pitched:         52.2, Madison Bumgarner, 2014           Most Unings Pitched:         52.2, Madison Bumgarner, 2014           Most Losses:         2 (17x), |
|  | Most Home Runs Allowed:         4, Scott Garrelts, 1989 WS           Most Walks:         13, Art Nehf, 1921 WS           Most Strikeouts:         19, Jack Sanford, 1962 WS           SINGLE POSTSEASON BATTING         Most Plate Appearances:         84, Gregor Blanco, 2014           Most At-Bats:         .72, Joe Panik, 2014           Most Runs:         .18, Barry Bonds, 2002           Most Hits:         .26, Pablo Sandoval, 2014           Most Doubles:         .7, Pablo Sandoval, 2014           Most Triples:         .2 (3x), last: Joe Panik, 2014           Most Home Runs:         .8, Barry Bonds, 2002           Most Total Bases:         .47, Pablo Sandoval, 2012           Most Extra-Base Hits:         .11 (2x), last: Pablo Sandoval, 2012           Most Strikeouts:         .27, Barry Bonds, 2002           Most Strikeouts:         .22, Pat Burrell, 2010           Most Stolen Bases:         .5, Kenny Lofton, 2002           SINGLE POSTSEASON PITCHING         Most Appearances:         .13 (2x), last: Felix Rodriguez and Tim Worrell, 2002           Most Games, Started:         .6, Madison Bumgarner, 2014           Most Unings Pitched:         .52.2, Madison Bumgarner, 2014           Most Unings Pitched:         .52.2, Madison Bumgarner, 2014           Most Saves:         .7, Robb Nen, 2002   |
|  | Most Home Runs Allowed:         4, Scott Garrelts, 1989 WS           Most Walks:         13, Art Nehf, 1921 WS           Most Strikeouts:         19, Jack Sanford, 1962 WS           SINGLE POSTSEASON BATTING         84, Gregor Blanco, 2014           Most Plate Appearances:         84, Gregor Blanco, 2014           Most Runs:         18, Barry Bonds, 2002           Most Hits:         26, Pablo Sandoval, 2014           Most Doubles:         7, Pablo Sandoval, 2014           Most Triples:         2 (3x), last: Joe Panik, 2014           Most Home Runs:         8, Barry Bonds, 2002           Most Total Bases:         47, Pablo Sandoval, 2012           Most Extra-Base Hits:         11 (2x), last: Pablo Sandoval, 2012           Most RBI:         17, Rich Aurilia, 2002           Most Walks:         27, Barry Bonds, 2002           Most Strikeouts:         22, Pat Burrell, 2010           Most Stolen Bases:         5, Kenny Lofton, 2002           SINGLE POSTSEASON PITCHING           Most Appearances:         13 (2x), last: Felix Rodriguez and Tim Worrell, 2002           Most Games, Started:         6, Madison Bumgarner, 2014           Most Innings Pitched:         52.2, Madison Bumgarner, 2014           Most Losses:         2 (17x), last: Jake Peavy, 2014           Most Saves:                    |
|  | Most Home Runs Allowed:         4, Scott Garrelts, 1989 WS           Most Walks:         13, Art Nehf, 1921 WS           Most Strikeouts:         19, Jack Sanford, 1962 WS           SINGLE POSTSEASON BATTING         84, Gregor Blanco, 2014           Most Plate Appearances:         84, Gregor Blanco, 2014           Most Runs:         18, Barry Bonds, 2002           Most Hits:         26, Pablo Sandoval, 2014           Most Doubles:         7, Pablo Sandoval, 2014           Most Triples:         2 (3x), last: Joe Panik, 2014           Most Home Runs:         8, Barry Bonds, 2002           Most Triples:         47, Pablo Sandoval, 2014           Most Extra-Base Hits:         11 (2x), last: Pablo Sandoval, 2012           Most Extra-Base Hits:         11 (2x), last: Pablo Sandoval, 2012           Most RBI:         17, Rich Aurilia, 2002           Most Strikeouts:         27, Barry Bonds, 2002           Most Strikeouts:         22, Pat Burrell, 2010           Most Stolen Bases:         5, Kenny Lofton, 2002           SINGLE POSTSEASON PITCHING           Most Appearances:         13 (2x), last: Felix Rodriguez and           — Tim Worrell, 2002           Most Games, Started:         6, Madison Bumgarner, 2014           Most Unsings Pitched:         52.2, Madison Bumgarner, 2014                |
|  | Most Home Runs Allowed:         4, Scott Garrelts, 1989 WS           Most Walks:         13, Art Nehf, 1921 WS           Most Strikeouts:         19, Jack Sanford, 1962 WS           SINGLE POSTSEASON BATTING         84, Gregor Blanco, 2014           Most Plate Appearances:         84, Gregor Blanco, 2014           Most Runs:         18, Barry Bonds, 2002           Most Runs:         18, Barry Bonds, 2002           Most Boubles:         7, Pablo Sandoval, 2014           Most Doubles:         7, Pablo Sandoval, 2014           Most Triples:         2 (3x), last: Joe Panik, 2014           Most Home Runs:         8, Barry Bonds, 2002           Most Total Bases:         47, Pablo Sandoval, 2012           Most Extra-Base Hits:         11 (2x), last: Pablo Sandoval, 2012           Most RBI:         17, Rich Aurilia, 2002           Most Strikeouts:         22, Pat Burrell, 2010           Most Stolen Bases:         5, Kenny Lofton, 2002           SINGLE POSTSEASON PITCHING         Most Appearances:         13 (2x), last: Felix Rodriguez and Tim Worrell, 2002           Most Games, Started:         6, Madison Bumgarner, 2014           Most Uninings Pitched:         52.2, Madison Bumgarner, 2014           Most Losses:         2 (17x), last: Jake Peavy, 2014           Most Saves:         7, Robb Ne |
|  | Most Home Runs Allowed:         4, Scott Garrelts, 1989 WS           Most Walks:         13, Art Nehf, 1921 WS           Most Strikeouts:         19, Jack Sanford, 1962 WS           SINGLE POSTSEASON BATTING         84, Gregor Blanco, 2014           Most Plate Appearances:         84, Gregor Blanco, 2014           Most Runs:         18, Barry Bonds, 2002           Most Hits:         26, Pablo Sandoval, 2014           Most Doubles:         7, Pablo Sandoval, 2014           Most Triples:         2 (3x), last: Joe Panik, 2014           Most Home Runs:         8, Barry Bonds, 2002           Most Triples:         47, Pablo Sandoval, 2014           Most Extra-Base Hits:         11 (2x), last: Pablo Sandoval, 2012           Most Extra-Base Hits:         11 (2x), last: Pablo Sandoval, 2012           Most RBI:         17, Rich Aurilia, 2002           Most Strikeouts:         27, Barry Bonds, 2002           Most Strikeouts:         22, Pat Burrell, 2010           Most Stolen Bases:         5, Kenny Lofton, 2002           SINGLE POSTSEASON PITCHING           Most Appearances:         13 (2x), last: Felix Rodriguez and           — Tim Worrell, 2002           Most Games, Started:         6, Madison Bumgarner, 2014           Most Unsings Pitched:         52.2, Madison Bumgarner, 2014                |
|  | Most Home Runs Allowed:         4, Scott Garrelts, 1989 WS           Most Walks:         13, Art Nehf, 1921 WS           Most Strikeouts:         19, Jack Sanford, 1962 WS           SINGLE POSTSEASON BATTING         Most Plate Appearances:         84, Gregor Blanco, 2014           Most At-Bats:         .72, Joe Panik, 2014           Most Runs:         .18, Barry Bonds, 2002           Most Hits:         .26, Pablo Sandoval, 2014           Most Doubles:         .7, Pablo Sandoval, 2014           Most Triples:         .2 (3x), last: Joe Panik, 2014           Most Home Runs:         .8, Barry Bonds, 2002           Most Total Bases:         .47, Pablo Sandoval, 2012           Most Extra-Base Hits:         .11 (2x), last: Pablo Sandoval, 2012           Most RBI:         .17, Rich Aurilia, 2002           Most Walks:         .27, Barry Bonds, 2002           Most Strikeouts:         .22, Pat Burrell, 2010           Most Stolen Bases:         .5, Kenny Lofton, 2002           SINGLE POSTSEASON PITCHING           Most Appearances:         .13 (2x), last: Felix Rodriguez and  |

#### **Postseason Records & Miscellaneous Information**

#### **CAREER POSTSEASON BATTING**

| OMITEEN TOO TOE MOON DAT | 11110                           |
|--------------------------|---------------------------------|
| Most Games:              | 58, Buster Posey, 2010-2021     |
| Most Series:             | 13, Buster Posey, 2010-2021     |
| Most Plate Appearances:  | 252, Buster Posey, 2010-2021    |
| Most At-Bats:            | 226, Buster Posey, 2010-2021    |
|                          | 23, Barry Bonds, 1997-2003      |
| Most Hits:               | 57, Buster Posey, 2010-2021     |
| Most Doubles:            | 13, Pablo Sandoval, 2010-2014   |
| Most Triples:            | 3, Frankie Frisch, 1921-1924    |
| Most Home Runs:          | 8, Barry Bonds, 1997-2003       |
| Most Total Bases:        | 84, Pablo Sandoval, 2010-2014   |
| Most Extra-Base Hits:    | 19, Pablo Sandoval, 2010-2014   |
| Most RBI:                | 25, Buster Posey, 2010-2021     |
| Most Walks:              | 38, Barry Bonds, 1997-2003      |
| Most Strikeouts:         | 47, Buster Posey, 2010-2021     |
| Most Stolen Bases:       | 5,                              |
| Freddie Frisch, 19       | 921-1924 and Kenny Lofton, 2002 |
|                          |                                 |

#### **CAREER POSTSEASON PITCHING**

|                         | 27, Sergio Romo, 2010-2016    |
|-------------------------|-------------------------------|
|                         | Madison Bumgarner, 2010-2016  |
| Most Innings Pitched:   | 102.1,                        |
|                         | Madison Bumgarner, 2010-2016  |
| Most Wins: 8,           | Madison Bumgarner, 2010-2016  |
| Most Losses:            | Christy Matthewson, 1905-1913 |
| Most Saves:             | 7, Robb Nen, 2000-2002        |
| Most Hits Allowed:76,   | Christy Matthewson, 1905-1913 |
| Most Runs Allowed: 25,  | Madison Bumgarner, 2010-2016  |
| Most Home Runs Allowed: | 8,                            |
|                         | Madison Bumgarner, 2010-2016  |
| Most Walks:             | 31, Art Nehf, 1921-1924       |
| Most Strikeouts: 87,    | Madison Bumgarner, 2010-2016  |

#### **Giants Clinching Dates**

| Year   | Game | Date         | Details  |
|--------|------|--------------|--|
| 1905*  | 145  | September 30 | Giants won at STL, 9-2                                       |
| 1911*  | 145  | October 4    | Giants won at BRK, 2-0                                       |
| 1912*  | 143  | September 26 | Giants won vs. BOS, 4-0 (Game 2)                             |
| 1913*  | 144  | September 27 | Giants lost at BRK, 4-0; while PHI lost vs. BOS, 9-3         |
| 1917*  | 145  | September 24 | Giants won at STL, 2-1                                       |
| 1921*  | 150  | September 29 | PIT was swept in DH at STL (5-4 and 3-1)                     |
| 1922*  | 149  | September 25 | Giants won vs. STL, 5-4                                      |
| 1923*  | 149  | September 28 | Giants won vs. BRK, 3-0                                      |
| 1924*  | 153  | September 27 | Giants won vs. PHI, 5-1; while BRK lost vs. BOS, 3-2         |
| 1933*  | 147  | September 19 | Giants lost at STL, 12-3; while PIT lost at PHI, 3-2         |
| 1936*  | 150  | September 24 | Giants won at BOS, 2-1 (10 inn Game 1)                       |
| 1937*  | 148  | September 30 | Giants won at PHI, 2-1 (Game 1)                              |
| 1951*  | 157  | October 3    | Giants won vs. BRK, 5-4                                      |
| 1954*  | 148  | September 20 | Giants won at BRK, 7-1                                       |
| 1962*  | 165  | October 3    | Giants won at LA, 6-4  |
| 1971#  | 162  | September 30 | Giants won at SD, 5-1  |
| 1987#  | 156  | September 28 | Giants won at SD, 5-4  |
| 1989#  | 159  | September 27 | Giants lost at LA, 1-0; while SD lost vs. CIN, 2-1 (13 inn.) |
| 1997#  | 161  | September 27 | Giants won vs. SD, 6-1                                       |
| 2000#  | 152  | September 21 | Giants won vs. AZ, 8-7                                       |
| 2002%  | 161  | September 28 | Giants won vs. HOU, 5-2                                      |
| 2003#  | 150  | September 17 | Giants won vs. SD, 8-3; while LA lost vs. AZ, 2-0            |
| 2010#  | 162  | October 3    | Giants won vs. SD, 3-0                                       |
| 2012#  | 152  | September 22 | Giants won vs. SD, 8-4                                       |
| 2014%& | 159  | September 25 | Giants won vs. SD, 9-8                                       |
| 2016%& | 162  | October 2    | Giants won vs. LAD, 7-1                                      |
| 2021#  | 162  | October 3    | Giants won vs. SD, 11-4                                      |

Postseason Clinch Dates & Miscellaneous Clinching Information

<u>Year</u>

# Years when SF entered last day of regular season with a chance to clinch a Postseason berth

| 1700 | r-game debreaker for NE between Giants and Cubs, Cubs won (Giants missed World Series).   |
|------|---|
| 1934 | Entered 1 game back of Cardinals in NL, Giants lost and Cardinals won (Giants missed World Series).   |
| 1951 | 3-game tiebreaker for NL between Giants and Dodgers, Giants won on Bobby Thomson's Shot Heard Round the World (Giants made World Series).   |
| 1959 | Entered 1.5 games back of Dodgers and Braves in NL with DH on last day, Giants lost both (Giants missed-World Series).  |
| 1962 | 3-game tiebreaker for NL between Giants and Dodgers, Giants won first two games (Giants made World<br>Series) .   |
| 1966 | Entered 2 games back of Dodgers in NL (but each team had 2 games left), Giants won and Dodgers split doubleheader to clinch so Giants didn't need to play a makeup game the day after (Giants missed World Series). |
| 1971 | Entered 1 game ahead of Dodgers for division, both teams won (Giants made playoffs).  |
| 1993 | Entered tied with Braves for division, Braves won and Giants lost (Giants missed playoffs).   |
| 1998 | Wild card tiebreaker between Giants and Cubs, Cubs won (Giants missed playoffs)   |
| 2004 | Entered 1 game back of Astros for wild card, both teams won (Giants missed playoffs).   |
| 2010 | Entered 1 game ahead of Padres for division, Giants beat Padres to win division (Giants made playoffs).   |
| 2016 | Entered 1 game ahead of Cardinals for second wild card, both teams won (Giants made playoffs).  |
| 2020 | Entered game tied with Brewers for second wild card, both teams lost but Brewers held tie-breaker over the Giants (Giants missed playoffs).   |
|      |   |

<sup>\*</sup>clinched NL pennant

<sup>#</sup>clinched National League West

<sup>&</sup>amp;clinched second Wild Card spot

<sup>%</sup>clinched National League Wild Card

#### **Postseason Miscellaneous Information**

#### Walk-Off Wins (7)

| Date       | Series (Gm)      | Play                              | Final (Inn.) |
|------------|------------------|-----------------------------------|--------------|
| 10/25/1911 | WS (5) vs. PHI   | Fred Merkle Sac Fly               | 4-3 (10)     |
| 9/29/1954  | WS (1) vs. CLE   | Dusty Rhodes HR                   | 5-2 (10)     |
| 10/14/2002 | NLCS (5) vs. STL | Kenny Lofton single               | 2-1 (9)      |
| 10/20/2010 | NLCS (4) vs. PHI | Juan Uribe Sac Fly                | 6-5 (9)      |
| 10/14/2014 | NLCS (3) vs. STL | Gregor Blanco Reached on an Error | 5-4 (10)     |
| 10/16/2014 | NLCS (5) vs. STL | Travis Ishikawa HR                | 6-3 (9)      |
| 10/10/2016 | NLDS (3) vs. CHC | Joe Panik double                  | 6-5 (13)     |

#### Walk-Off Losses (8)

| Date       | Series (Gm)     | Play                      | Final (Inn.) |
|------------|-----------------|---------------------------|--------------|
| 10/16/1912 | WS (8) at BOS   | Larry Gardner Sac Fly     | 2-3 (10)     |
| 10/5/1924  | WS (2) at WSH   | Roger Peckingpaugh Double | 3-4 (9)      |
| 10/10/1924 | WS (7) at WSH   | Earl McNeely Double       | 3-4 (12)     |
| 9/30/1997  | NLDS (1) at FLA | Edgar Renteria Single     | 1-2 (9)      |
| 10/1/1997  | NLDS (2) at FLA | Moises Alou Single        | 6-7 (9)      |
| 10/7/2000  | NLDS (3) at NYM | Benny Agbayani HR         | 2-3 (13)     |
| 10/3/2003  | NLDS (3) at FLA | Ivan Rodriguez Single     | 3-4 (11)     |
| 10/12/2014 | NLCS (2) at STL | Kolten Wong HR            | 4-5 (9)      |

#### Giants Walk-Off Hits (4)

| Date       | Series (Gm)      | Player          | Hit Type | Final (Inn.) |
|------------|------------------|-----------------|----------|--------------|
| 10/29/1954 | WS (1) vs. CLE   | Dusty Rhodes    | Home Run | 5-2 (10)     |
| 10/14/2002 | NLCS (5) vs. STL | Kenny Lofton    | Single   | 2-1 (9)      |
| 10/16/2014 | NLCS (5) vs. STL | Travis Ishikawa | Home Run | 6-3 (9)      |
| 10/10/2016 | NLDS (3) vs. CHC | Joe Panik       | Double   | 6-5 (13)     |

#### Extra Inning Games (21)

| Date       | Series (Gm)          | Innings | Time of Game | Final  |
|------------|----------------------|---------|--------------|--------|
| 10/4/2014  | NLDS (2) SFG at WSH  | 18      | 6:23         | W, 2-1 |
| 10/7/2000  | NLDS (3) SFG at NYM  | 13      | 5:22         | L, 2-3 |
| 10/10/2016 | NLDS (3) SFG vs. CHC | 13      | 5:04         | W, 6-5 |
| 10/4/1924  | WS (1) NYG at WSH    | 12      | 3:07         | W, 4-3 |
| 10/10/1924 | WS (7) NYG at WSH    | 12      | 3:00         | L, 3-4 |
| 10/17/1911 | WS (3) NYG vs. PHI   | 11      | 2:25         | L, 2-3 |
| 10/9/1912  | WS (2) NYG at BOS    | 11      | 2:38         | T, 6-6 |
| 10/6/1933  | WS (4) NYG at WSH    | 11      | 2:59         | W, 2-1 |
| 10/3/2003  | NLDS (3) SFG at FLA  | 11      | 4:11         | L, 3-4 |
| 10/8/2010  | NLDS (2) SFG vs. ATL | 11      | 3:47         | L, 4-5 |
| 10/25/1911 | WS (5) NYG vs. PHI   | 10      | 2:33         | W, 4-3 |
| 10/16/1912 | WS (8) NYG at BOS    | 10      | 2:37         | L, 2-3 |
| 10/8/1913  | WS (2) NYG at PHI    | 10      | 2:22         | W, 3-0 |
| 10/5/1922  | WS (2) NYG at NYY    | 10      | 2:40         | T, 3-3 |
| 10/7/1933  | WS (5) NYG at WSH    | 10      | 2:38         | W, 4-3 |
| 10/5/1936  | WS (5) NYG at NYY    | 10      | 2:45         | W, 5-4 |
| 9/29/1954  | WS (1) NYG vs. CLE   | 10      | 3:11         | W, 5-2 |
| 10/5/2000  | NLDS (2) SFG vs. NYM | 10      | 3:41         | L, 4-5 |
| 10/9/2012  | NLDS (3) SFG at CIN  | 10      | 3:41         | W, 2-1 |
| 10/28/2012 | WS (4) SFG at DET    | 10      | 3:34         | W, 4-3 |
| 10/14/2014 | NLCS (3) SFG vs. STL | 10      | 3:10         | W, 5-4 |

#### **Longest Postseason Games By Time**

| Date       | Series (Gm)          | Innings | Time of Game | Final  |
|------------|----------------------|---------|--------------|--------|
| 10/4/2014  | NLDS (2) SFG at WSH  | 18      | 6:23         | W, 2-1 |
| 10/7/2000  | NLDS (3) SFG at NYM  | 13      | 5:22         | L, 2-3 |
| 10/10/2016 | NLDS (3) SFG vs. CHC | 13      | 5:04         | W, 6-5 |
| 10/3/2003  | NLDS (3) SFG at FLA  | 11      | 4:11         | L, 3-4 |

520 SFGIANTS.COM

## 10+ Game Postseason Hitting Streaks

Postseason Miscellaneous Information

| Games | Dates                 |
|-------|-----------------------|
| 14    | 10/15/2012-10/6/2014  |
| 11    | 10/9/2012-10/24/2012  |
| 11    | 10/7/1921-10/8/1922   |
| 10    | 10/11/2010-10/30/2010 |
| 10    | 10/4/1951-10/2/1954   |
|       | 14<br>11<br>11<br>10  |

#### **Postseason On-Base Streaks**

| Player         | Games | Dates                 |
|----------------|-------|-----------------------|
| Pablo Sandoval | 25    | 10/10/2012-10/22/2014 |
| Barry Bonds    | 21    | 10/2/2002-10/10/2004  |
| Hunter Pence   | 20    | 10/25/2012-10/29/2014 |
| Buster Posey   | 16    | 10/20/2010-10/17/2012 |
| J.T. Snow      | 14    | 10/3/1997-10/13/2002  |
| Kevin Mitchell | 14    | 10/9/1987-10/28/1989  |
|                |       |                       |

#### **Postseason Home Run Chart**

#### Multi-Homer Games (7)

Benny Kauff, October 11, 1917 vs. CWS (WS, Gm. 4)
Will Clark, October 4, 1989 at CHC (NLCS, Gm. 1)
Jeff Kent, October 3, 1997 vs. FLA (NLDS, Gm. 3)
Rich Aurilia, October 10, 2002 at STL (NLCS, Gm. 2)
Jeff Kent, October 24, 2002 vs. ANA (WS, Gm. 5)
Cody Ross, October 16, 2010 at PHI (NLCS, Gm. 1)
Pablo Sandoval (3), October 24, 2012 vs. DET (WS, Gm. 1)

#### Grand Slams (4)

Chuck Hiller, October 8, 1962 at NYY (WS, Gm. 4) Will Clark, October 4, 1989 at CHC (NLCS, Gm. 1) Buster Posey, October 11, 2012 at CIN (NLDS, Gm. 5) Brandon Crawford, October 1, 2014 at PIT (NLWC, Gm. 1)

#### Leadoff Home Runs (3)

Angel Pagan, October 10, 2012 at CIN (NLDS, Gm. 4) Angel Pagan, October 15, 2012 vs. STL (NLCS, Gm. 2) Gregor Blanco, October 22, 2014 at KC (WS, Gm. 2)

#### Walk-Off Home Runs (2)

Dusty Rhodes, September 29, 1954 vs. CLE (WS, Gm. 1) Travis Ishikawa, October 16, 2014 vs. STL (NLCS, Gm. 5)

#### Pinch-Hit Home Runs (5)

Dusty Rhodes, September 29, 1954 vs. CLE (WS, Gm. 1) Harry Spilman, October 9, 1987 vs. STL (NLCS, Gm. 3) Bill Bathe, October 27, 1989 vs. OAK (WS, Gm. 3) J.T. Snow, October 5, 2000 vs. NYM (NLDS, Gm. 2) Michael Morse, October 16, 2014 vs. STL (NLCS, Gm. 5)

#### Inside-the-Park Home Runs (2)

Benny Kauff, October 11, 1917 vs. CHW (WS, Gm. 4) Casey Stengel, October 10, 1923 at NYY (WS, Gm. 1)

#### Extra-Inning Home Runs (3)

Mel Ott, October 7, 1933 at WSH (WS, Gm. 5, Top 10) Dusty Rhodes, September 29, 1954 vs. CLE (WS, Gm. 1, Bot. 10) Brandon Belt, October 4, 2014 at WSH (NLDS, Gm. 2, Top 18)

#### Three-Home Run Games (1)

Pablo Sandoval, October 24, 2012 vs. DET (WS, Gm. 1)

#### 10+ Strikeout Postseason Games

| Player            | Strikeouts | Date       | Series (Gm)      |
|-------------------|------------|------------|------------------|
| Tin Lincecum      | 14         | 10/7/2010  | NLDS (1) vs. ATL |
| Jonathan Sanchez  | 11         | 10/10/2010 | NLDS (3) at ATL  |
| Logan Webb        | 10         | 10/8/2021  | NLDS (1) vs. LAD |
| Matt Moore        | 10         | 10/11/2016 | NLDS (4) vs. CHC |
| Johnny Cueto      | 10         | 10/7/2016  | NLDS (1) at CHC  |
| Madison Bumgarner | 10         | 10/1/2014  | NLWC (1) at PIT  |
| Tim Lincecum      | 10         | 11/1/2010  | WS (5) at TEX    |
| Jack Sanford      | 10         | 10/10/1962 | WS (5) at NYY    |
| Hal Schumacher    | 10         | 10/5/1936  | WS (5) at NYY    |
| Carl Hubbell      | 10         | 10/3/1933  | WS (1) vs. WSH   |
| Jesse Barnes      | 10         | 10/11/1921 | WS (6) at NYY    |

#### **Longest Postseason Scoreless Innings Streaks**


| Player            | Innings | Dates                 |
|-------------------|---------|-----------------------|
| Christy Mathewson | 27.0    | 10/9/1905-10/14/1905  |
| Madison Bumgarner | 24.0    | 10/26/2014-10/10/2016 |
| Jeremy Affeldt    | 23.1    | 10/30/2010-10/29/2014 |
| Madison Bumgarner | 16.0    | 10/25/2012-10/1/2014  |
| Matt Cain         | 14.2    | 10/19/2010-10/28/2010 |

#### **Postseason Miscellaneous Information**

#### The Last Time a Giant Achieved in the Postseason...

#### **Pitching**

| One-hitter:                           | None  |
|---------------------------------------|---|
| Two-hitter:                           | Tim Lincecum (2) vs. Atlanta, 2010 NLDS (Gm. 1)           |
| 10 or more strikeouts in a game:      | Logan Webb (10) vs. Los Angeles-NL, 2021 NLDS (Gm. 1)     |
| Complete game:                        | Johnny Cueto vs. Chicago-NL, 2016 NLDS (Gm. 1)            |
| Shutout:                              | Madison Bumgarner at New York-NL, 2016 WC (Gm. 1)         |
|                                       | Hal Schumacher (10.0) at New York-AL, 1936 WS (Gm. 5)     |
| Batting:                              |   |
| Two home runs in a game:              | Pablo Sandoval (3) vs. Detroit, 2012 WS (Gm. 1)           |
| Three home runs in a game:            | Pablo Sandoval vs. Detroit, 2012 WS (Gm. 1)               |
| Four home runs in a game:             | None  |
| Grand slam:                           | Brandon Crawford at Pittsburgh, 2014 NLWC (Gm. 1)         |
| Pinch-hit grand slam:                 | None  |
| Pinch-hit home run:                   |   |
| Walk-off home run:                    | Travis Ishikawa vs. St. Louis, 2014 NLCS (Gm. 5)          |
|                                       | None  |
| Leadoff home run:                     | Gregor Blanco at Kansas City, 2014 WS (Gm. 2)             |
| Inside-the-park home run:             |   |
| Back-to-Back home runs:               | Reggie Sanders and David Bell at Anaheim, 2002 WS (Gm. 2) |
| Three consecutive home runs:          | None  |
| A home run by a pitcher:              |   |
| Two home runs in a game by a pitcher: | None  |
| Five hits in a game:                  | None  |
| Five or more RBI in a game:           |   |
| Three or more steals in a game:       | None  |



# **ORACLE PARK**

# GIANT FACTS The number of Splash Hits by Barry Bonds, the most of any player in the ballpark's history. IF Brandon Belt is the only other Giant to reach the Cove at least 10 times after hitting his 10th career Splash last season.

| 524 | Oracle Park Overview  |
|-----|---|
| 527 | Oracle Park Statues   |
| 529 | Dr. Renel Brooks-Moon   PA Announcer                            |
|     | Oracle Park Ground Rules & Attendance Figures                   |
| 530 | McCovey Cove Splash Hits  |
| 533 | Inside-The-Park & Right-Handed Opposite Field HR<br>Information |
| 535 | Giants Home Ballpark History                                    |
|     | Year-By-Year Attendance   |
| 537 | Oracle Park Record Book   |
|     |   |



Opening Date: April 11, 2000

**Design:** Classic urban ballpark with an old-time feel and all the amenities of modern ballparks. Inspired by Wrigley Field and Fenway Park and modeled after Oriole Park at Camden Yards, Jacobs Field and Coors Field.

**Construction:** Commenced on December 11, 1997. Construction lasted 28 months, with Opening Day on April 11, 2000.

Name Change: Ballpark originally opened as Pacific Bell Park; name was changed to SBC Park on January 1, 2004; changed to AT&T Park on March 1, 2006 and then the name was changed to Oracle Park on January 10, 2019.

Financing: Oracle Park, the first privately financed Major League ballpark to be built in 38 years, cost \$357 million. The financing plan included \$172 million from naming rights, other sponsorships, pouring rights, concession rights and the selling of charter seats; a \$170 million bank loan; and \$15 million in tax increment financing from the City's Redevelopment Agency.

**LEED Certification:** In 2019, Oracle Park achieved LEED Platinum Certification for Existing Building Operations and Management, making Oracle Park the first Major League Baseball stadium to achieve this honor. The certification was achieved through numerous greening and sustainability programs the park has implemented and refined throughout the years since its first LEED Silver Certification in 2010.

Green Glove: Major League Baseball named the San Francisco Giants as recipient of the 2020 Green Glove Award, which recognizes the MLB Club with the highest waste diversion rate, after diverting 98 percent of all waste at Oracle Park from local landfills. The Giants, who collected nine consecutive awards between 2008 and 2016, secured their 12th Green Glove Award in 13 seasons in 2020.

**Location:** The 13-acre site is bounded by King, Second and Third Streets, and by the China Basin Channel. The site is owned by the Port of San Francisco and is leased to the Giants at fair market value.



#### Field Measurements:

Left Foul Line: 339 feet; Right Foul Line: 309 feet; Center Field: 391 feet;

Left-center Field Alley: 382 feet; Right-center Field Alley: 415 feet Stadium Operator: San Francisco Giants


Seating Capacity: 41,331

**Surface:** Overseeded Bermuda grass with a DuraEdge infield and crushed brick warning track.

Outfield Fences: 8 feet high from left field to center with 19-foot span that reaches 11 feet high at its peak in left field; 7 feet high from left of center to the Triples Alley notch in right center; 25 feet high in right field.

**Distance from Stands to Home Plate:** 48 feet from first row of seats behind home plate.

Lighting: In 2017, in partnership with PG&E, the ballpark upgraded more than 556 traditional light bulbs to new energy efficient LED lights. The switch resulted in an energy savings of 290,466 kilowatt hours during the regular baseball season, which is the same amount of energy it takes to power 30 homes.



LHP Jarlín García works in the bullpens prior to a game last season

Prior to the start of the 2020 season, the Giants moved the bullpens at Oracle Park off of the playing surface and behind the centerfield wall.

The new bullpens were finished prior to the start of the 2020 season. The new Giants' and visitors' bullpens are located on either side of The Garden at Oracle Park, just below the left field and centerfield bleachers. A portion of the Giants' bullpen will be incorporated into the Garden at Oracle Park and fans will now have direct views from the Garden into the Giants bullpen.

Construction for the bullpens began in December, 2019 but was halted in March when the Coronavirus pandemic shut down construction. Work resumed in late May of 2020 and the bullpens were completed ahead of the start of Spring Training 2.0 at Oracle Park in July of 2020.

The placement of the new bullpens brought some dimension changes to Oracle Park ahead of last season. Triples Alley went from being 421' to 415' while the centerfield wall was brought in from 399' to 391'. The centerfield wall was also lowered a foot to 7'.

Several bleacher seats directly overlook the bullpens and two new standing room terraces were built into the bleachers to enhance fan engagement.

Terraces adjacent to the bullpens are approximately three feet above the bullpens and will offer fans direct views into the bullpens and of the playing field beyond. The terraces were cut into existing bleacher seating and will enable natural light to brighten fan areas under the bleachers which feature new views into the ballpark.

The bullpen design was developed by the Giants with Hubbard Godfrey Architects.







Prior to the 2019, the Giants installed a brand new videoboard in center field, the third-largest videoboard in the Majors.

During the 2018-2019 offseason, the Giants embarked on a capital improvement project that greatly enhanced the fan experience at Oracle Park with the installation of a brand new videoboard in center field.

The \$10 million project represented the largest single capital improvement the Giants have undertaken at the ballpark since it opened in 2000. It replaced the old Mitsubishi Diamond Vision board (fifth-smallest and second-oldest in the Majors at the time) with the third-largest board in the Majors behind Cleveland and Seattle (and biggest in any sports venue in the state of California).

Fans can notice the difference as soon as they enter Oracle Park as the new board, also produced by Mitsubishi, fills the entire width between the two outfield light standards. The new display is 50% wider and more than twice as high as its predecessor.

All told, the new board covers 10,700 square feet, which is more than three times the surface area of the previous board. It features more pixels and less space between them, making the image much bolder.

In addition to higher-quality video, the board provides ample room to display an array of additional information never before available to fans in the ballpark. This includes more in-depth and advanced stats, such as launch angle, exit velocity and home run distance, along with split stats based on fielder shifts, pitch types and much more.

| MITSUBISHI DIAMOND VISION SPECS   |                         |
|---|-------------------------|
| Name Mitsubishi Electronic Diamond Vision Pixel-Pitch   | Brightness              |
| Main Display         153.28' wide by 70.87' high           Dimensions         4,672 x 2,160 pixels           Total Pixel Count         10,091,520 | Upper Circle Dimensions |

#### Giants Statue Dedications

Since the opening of Oracle Park in 2000, the San Francisco Giants have dedicated five statues of their greatest players donning a Giants uniform. Sculptures of Hall of Famers Willie Mays, Willie McCovey, Juan Marichal, Orlando Cepeda and Gaylord Perry were created by well-known American sculptor William Behrends and have been placed outside of Oracle Park for everyone to enjoy.

Behrends' portrait sculptures have been widely praised for their likeness, quality of detail and sensitive evocation of character. Unlike many other sculptors, Mr. Behrends was personally involved in every phase of the creation of the five bronze sculptures, including research, molding and bronzing.

Behrends divides his time between home and studio in Tyron, NC, bronze foundries in Colorado and New York and a marble studio in Pietrasanta, Italy. He studied architecture at North Carolina State University and fine arts and sculpture at the University of North Carolina at Chapel Hill, including anatomy training at the medical school. He has subsequently studied and worked in Italy, principally with Swietlan Kraczyna and Enzo Pasquini. He is the twice recipient of the Richard Portrait Prize by the National Sculpture Society and is a fellow board member of the National Sculpture Society.



March 31, 2000 – The Giants unveiled a nine-foot bronze sculpture of Hall of Fame outfielder Willie Mays, located at the corner of Third and King Streets. The statue depicts Mays in the graceful conclusion of his powerful swing. The sculpture was developed over a 12-month period.




May 4, 2003 – A nine-foot tall bronze statue of Giants Hall of Fame first baseman Willie McCovey was unveiled. The statue is prominently featured at the northeast portion of Oracle Park, which was officially designated as McCovey Point by the San Francisco Port Commission. The statue of Willie McCovey pays tribute to a man who exemplifies the spirit and leadership shown by many of those who have worn the Giants uniform.



May 21, 2005 – Former Giants great and Hall of Fame pitcher Juan Marichal had his statue dedicated in 2005. The nine-foot bronze statue is located at Oracle Park's Lefty O'Doul Plaza and features Marichal's famous high-leg kick.



September 6, 2008 – The Giants dedicated a bronze statue in honor of Hall of Fame first baseman Orlando Cepeda. The statue, which stands at nine feet tall on a five foot base, is located at the Second Street entrance to Oracle Park. The sculpture portrays a youthful and smiling Cepeda.



**August 13, 2016** – The Giants dedicated a bronze statue in honor of Hall of Fame pitcher **Gaylord Perry.** The statue, which stands at nine feet tall on a five foot base, is located at the Second and King Streets entrance to Oracle Park. The sculpture portrays Perry's intensity and focus on the mound at the point of his follow through.

**ORACLE PARK** 

#### Oracle Park Public Address Announcer



#### Dr. Renel Brooks-Moon

Renel is a Bay Area native, entering her 23rd season as P.A. Announcer. She is a graduate of Woodside High School, and received a B.A. in English Literature from Mills College. She spent 35 years as a local radio and television broadcaster, including stints at 106 KMEL, 98.1 KISS-FM and CBS-5, among others. Renel has been recognized by the Baseball Hall of Fame as the first woman to Public Address Announce a world championship game in any professional sport, following Game 3 of the 2002 World Series. Renel has received numerous awards, including honors from American Women in Radio and Television, Multi-Ethnic Sports Hall of Fame, 100 Black Women, Bay Area Black Journalists Association and Girls, Inc. Renel was a founding member of Friends of Faith, a non-profit that served low-income Bay Area breast cancer patients. March 18, 2005 was proclaimed "Renel Brooks-Moon Day" in San Francisco by Mayor Gavin Newsom, honoring her broadcasting career and community activism. Renel was profiled in O, The Oprah Winfrey Magazine, as "The Woman Who's Changing Baseball". In 2008, Renel received an honorary doctorate from her Alma Mater, Mills College, and in 2018 she received an honorary doctorate from the University of San Francisco and delivered the commencement address. In 2017, Renel was honored to MC the historic inauguration of San Francisco's first African-American Female Mayor, London Breed. Renel is an Emmy Award winner as host of the television series "Forever Giants" that airs on NBC Sports Bay Area, and is featured on a limited edition 2020 TOPPS baseball

#### Oracle Park Ground Rules & Attendance Figures

#### **Oracle Park Ground Rules**

#### **DUGOUTS AND PHOTOGRAPHERS AREAS**

- Ball entering dugout beyond yellow line or dugout camera well: **Out of Play** (Award by Book Rule).
- Batted ball caught by fielder who subsequently steps into dugout: In Play (Unless fielder falls in dugout-Book Rule).

#### **BACKSTOP AREA**

- Ball going into camera window in back of home plate: **Out of Play** (Award by Book Rule).
- Pitched or thrown ball on ledge of signage behind home plate: In Play.

#### **OUTFIELD AREA**

- Batted ball rolls on right field fence (foul territory): In Play.
- Batted balls strays on wall too long in umpire's judgment: Out of Play.
- Batted ball landing on green metal on top of right field wall: Home Run.
- Fair ball strikes rail in center field and rebounds onto playing field: Home Run.
- Batted ball in flight strikes to the left of vertical line on center field wall: **Home Run.**Batted ball in flight strikes center field wall right of yellow line and caroms left into stands: **Home Run.**

#### Oracle Park Attendance Records

| ATTENDANCE                      | HIGH ATTENDANCE | DATE                                     |
|---------------------------------|-----------------|--|
| Season                          | 3,387,303       | 2011                                     |
| Sellouts, season                | 81              | 2000, 2011, 2012, 2013, 2014, 2015, 2016 |
| Single Game                     | 44,046          | October 8, 2010 vs. Atlanta              |
| Single, Day Game                | 43,627          | October 6, 2014 vs. Washington           |
| Single, Night Game              | 44,046          | October 8, 2010 vs. Atlanta              |
| Three-Game Series               |                 | June 22-24, 2007 vs. New York-AL         |
|                                 |                 | July 23-26, 2007 vs. Atlanta             |
| Five-Game Series                | 204,650         | September 21-24, 2000 vs. Arizona        |
|                                 |                 | July 10, 2007                            |
| League Division Series Game     | 44,046          | October 8, 2010 vs. Atlanta              |
| League Championship Series Game | 43,713          | October 21, 2010 vs. Philadelphia        |
| World Series Game               | 43,087          | October 26, 2014 vs. Kansas City         |

#### Top Five Regular Season Crowds at Oracle Park

| 1. | 43,503 vs. New York-AL    | June 24, 2007 |
|----|---------------------------|---------------|
| 2. | 43,485 vs. New York-AL    | June 23, 2007 |
|    | 43,452 vs. Los Angeles-NL |               |
|    | 43,446 vs. Los Angeles-NL |               |
|    | 43,425 vs. New York-AL    |               |

## **Splash Hits**

147 home runs have been hit over the right field wall and landed in McCovey Cove on the fly. (91 by Giants, 56 by Opponents) (three in the Postseason; one by SF, two by opponents).

| No.             | Player, Team                                 | Date Date                 | Орр.      | Pitcher                               |
|-----------------|--|---------------------------|-----------|---------------------------------------|
| 1               | Barry Bonds, SF (1)                          | 5/1/00                    | NY        | Rich Rodriguez                        |
| 2               | Barry Bonds, SF (2)                          | 5/10/00                   | STL       | Andy Benes                            |
| 3               | Barry Bonds, SF (3)                          | 5/10/00                   | STL       | Heathcliff Ślocumb                    |
| 4               | Barry Bonds, SF (4)                          | 5/24/00                   | MON       | Mike Thurman                          |
| 5               | Todd Hundley, LA (1)                         | 6/30/00                   | SF        | Robb Nen                              |
| 6               | Barry Bonds, SF (5)                          | 7/19/00                   | SD        | Brian Meadows                         |
| 7               | Barry Bonds, SF (6)                          | 9/20/00                   | CIN       | Steve Parris                          |
| 8               | Luis Gonzalez, AZ (1)                        | 9/23/00                   | SF        | Shawn Estes                           |
| 9               | Barry Bonds, SF (7)                          | 4/17/01                   | LA        | Terry Adams                           |
| 10              | Barry Bonds, SF (8)                          | 4/18/01                   | LA        | Chan Ho Park                          |
| 11              | Barry Bonds, SF (9)                          | 5/24/01                   | COL       | John Thomson                          |
| 12              | Felipe Crespo, SF (1)                        | 5/28/01                   | AZ        | Bret Prinz                            |
| 13              | Mark Grace, AZ (1)                           | 5/28/01                   | SF        | Tim Worrell                           |
| 14              | Barry Bonds, SF (10)                         | 5/30/01                   | AZ        | Robert Ellis                          |
| 15              | Barry Bonds, SF (11)                         | 6/12/01                   | ANA       | Pat Rapp                              |
| 16              | Felipe Crespo, SF (2)                        | 7/8/01                    | MIL       | Curtis Leskanic                       |
| 17              | Barry Bonds, SF (12)                         | 8/4/01                    | PHI       | Nelson Figueroa                       |
| 18              | Barry Bonds, SF (13)                         | 8/14/01                   | FLA       | Ricky Bones                           |
| 19              | Barry Bonds, SF (14)                         | 8/31/01                   | COL       | John Thomson                          |
| 20<br>21        | Barry Bonds, SF (15)                         | 9/29/01                   | SD<br>ATL | Chuck McElroy                         |
| 22              | Barry Bonds, SF (16)                         | 5/13/02                   | FLA       | Kevin Millwood                        |
| 23              | Barry Bonds, SF (17)                         | 5/18/02                   | FLA       | Brad Penny                            |
| 23<br><b>24</b> | Barry Bonds, SF (18)                         | 5/18/02<br><b>5/30/02</b> | SF        | Vic Darensbourg<br><b>Kirk Rueter</b> |
| 25              | Luis Gonzalez, AZ (2)                        | 9/8/02                    | AZ        | Brian Anderson                        |
| 26              | Barry Bonds, SF (19)<br>Barry Bonds, SF (20) | 9/28/02                   | HOU       | Jeriome Robertson                     |
| 27              | Barry Bonds, SF (P.S.) (21)                  | 2002 NLCS #2              | STL       | Chuck Finley                          |
| 28              | Ryan Klesko, SD (1)                          | 4/9/03                    | SF        | Ryan Jensen                           |
| 29              | Barry Bonds, SF (22)                         | 4/14/03                   | HOU       | Wade Miller                           |
| 30              | Barry Bonds, SF (22)                         | 4/30/03                   | CHI       | Matt Clement                          |
| 31              | J.T. Snow, SF (1)                            | 6/5/03                    | MIN       | Kyle Lohse                            |
| 32              | Barry Bonds, SF (24)                         | 6/27/03                   | OAK       | Ted Lilly                             |
| 33              | Jose Cruz, Jr., SF (1)                       | 7/8/03                    | STL       | Dan Haren                             |
| 34              | Barry Bonds, SF (25)                         | 8/8/03                    | PHI       | Jose Mesa                             |
| 35              | Barry Bonds, SF (26)                         | 8/19/03                   | ATL       | Ray King                              |
| 36              | Barry Bonds, SF (27)                         | 9/13/03                   | MIL       | Doug Davis                            |
| 37              | Barry Bonds, SF (28)                         | 4/12/04                   | MIL       | Matt Kinney                           |
| 38              | Barry Bonds, SF (29)                         | 4/13/04                   | MIL       | Ben Ford                              |
| 39              | Hee Seop Choi, FLA (1)                       | 4/30/04                   | SF        | Kevin Correia                         |
| 40              | Michael Tucker, SF (1)                       | 5/30/04                   | COL       | Joe Kennedy                           |
| 41              | A.J. Pierzynski, SF (1)                      | 7/6/04                    | COL       | Denny Stark                           |
| 42              | Barry Bonds, SF (30)                         | 7/30/04                   | STL       | Chris Carpenter                       |
| 43              | Barry Bonds, SF (31)                         | 8/3/04                    | CIN       | Cory Lidle                            |
| 44              | Corey Patterson, CHC (1)                     | 8/7/04                    | SF        | Tyler Walker                          |
| 45              | Cliff Floyd, NY (1)                          | 8/21/04                   | SF        | Brett Tomko                           |
| 46              | Michael Tucker, SF (2)                       | 4/9/05                    | COL       | Scott Dohmann                         |
| 47              | Russell Branyan, MIL (1)                     | 4/23/05                   | SF        | Brett Tomko                           |
| 48              | Larry Walker, STL (1)                        | 6/8/05                    | SF<br>SF  | Jason Schmidt                         |
| <b>49</b><br>50 | Carlos Delgado, FLA (1)                      | 7/23/05                   | SD        | Brad Hennessey                        |
| 50              | Randy Winn, SF (1)                           | 9/14/05                   | LA        | Woody Williams                        |
| <b>52</b>       | Barry Bonds, SF (32)<br>Cliff Floyd, NY (2)  | 9/18/05<br><b>4/25/06</b> | SF        | Hong-Chih Kuo<br><b>Jamey Wright</b>  |
| 53              | Carlos Delgado, NY (2)                       | 4/26/06                   | SF        | Matt Morris                           |
| 54              | Barry Bonds, SF (33)                         | 8/21/06                   | AZ        | Livan Hernandez                       |
| 55              | Barry Bonds, SF (34)                         | 4/18/07                   | STL       | Ryan Franklin                         |
| 56              | Carlos Delgado, NY (3)                       | 5/9/07                    | SF        | Matt Morris                           |
| 57              | Ryan Klesko, SF (2)                          | 5/21/07                   | HOU       | Trever Miller                         |
| 58              | Ryan Klesko, SF (3)                          | 6/29/07                   | AZ        | Livan Hernandez                       |
| 59              | Barry Bonds, SF (35)                         | 8/8/07                    | WSH       | Tim Redding                           |
| 60              | Adam LaRoche, PIT (1)                        | 8/11/07                   | SF        | Tim Lincecum                          |
| 61              | Fred Lewis, SF (1)                           | 4/26/08                   | CIN       | Matt Belisle                          |
| 62              | Lance Berkman, HOU (1)                       | 5/15/08                   | SF        | Vinnie Chulk                          |
| 63              | John Bowker, SF (1)                          | 7/2/08                    | CHI       | Ryan Dempster                         |
| 64              | Prince Fielder, MIL (1)                      | 7/19/08                   | SF        | Osiris Matos                          |
| 65              | Brian Giles, SD (1)                          | 8/24/08                   | SF        | Kevin Correia (1st pitch of game)     |
| 66              | Andres Torres, SF (1)                        | 6/15/09                   | LAA       | John Lackey                           |
| 67              | Pablo Sandoval, SF (1)                       | 7/30/09                   | PHI       | Rodrigo Lopez                         |
| 68              | Pablo Sandoval, SF (2)                       | 8/29/09                   | COL       | Jason Marquis                         |
|                 |  |                           |           |                                       |

| Pitch  | Орр.                    | Date               | Player, Team   | lo.                                |
|--|-------------------------|--------------------|--|------------------------------------|
| Jonathan Sanche  | SF                      | 9/29/09            | Miguel Montero, AZ (1)                               | 9                                  |
| Rafael Bentancou   | COL                     | 5/1/10             | Aubrey Huff, SF (1)                                  | 0                                  |
| Jeremy Guthr   | BAL                     | 6/16/10            | Aubrey Huff, SF (2)                                  | 1                                  |
| Tim Lincecu  | SF                      | 6/27/10            | David Ortiz, BOS (1)                                 | 2                                  |
| Jorge Sos  | FLA                     | 7/28/10            | Andres Torres, SF (2)                                | '3                                 |
| Randy Wel  | CHI                     | 8/12/10            | Pablo Sandoval, SF (3)                               | 4                                  |
| Tim Lincecu  | SF                      | 8/27/10            | Adam LaRoche, AZ (2)                                 | 5                                  |
| Sergio Rom   | SF                      | 8/28/10            | Adam LaRoche, AZ (3)                                 | 6                                  |
| Barry Enrig  | AZ                      | 9/30/10            | Pablo Sandoval, SF (4)                               | 7                                  |
| Ramon Ramire   | SF                      | 2010 NLDS #2       | Rick Ankiel, ATL (P.S.) (1)                          | 8                                  |
| Ernesto Frie   | SD                      | 7/4/11             | Pablo Sandoval, SF (5)                               | 9                                  |
| R.A. Dicke   | NYM                     | 7/8/11             | Nate Schierholtz, SF (1)                             | 80                                 |
| Tim Lincecu  | SF                      | <b>7/20/11</b>     | Dioner Navarro, LAD (1)                              | 13                                 |
| Rodrigo Lope<br>Mat Late                                       | CHC<br>SD               | 8/31/11<br>9/14/11 | Pablo Sandoval, SF (6)                               | 12<br>13                           |
| Alex Whi   | COL                     | 9/27/11            | Carlos Beltran, SF (1)                               | 34                                 |
| Ryan Vogelsor  | SF                      | 6/9/12             | Brandon Belt, SF (1)  Mitch Moreland, TEX (1)        | 15                                 |
| Wandy Rodrigue   | HOU                     | 6/14/12            | Brandon Belt, SF (2)                                 | 16                                 |
| lan Kenned   | ARI                     | 9/4/12             | Brandon Belt, SF (3)                                 | 37                                 |
| Matt Ca  | SF                      | 5/10/13            | Brian McCann, ATL (1)                                | 18                                 |
| Kris Medle   | ATL                     | 5/12/13            | Pablo Sandoval, SF (7)                               | 9                                  |
| Barry Zi   | SF                      | 5/25/13            | Carlos Gonzalez, COL (1)                             | Ó                                  |
| Matt Ca  | SF                      | 8/22/13            | Garret Jones, PIT (1)                                | 1                                  |
| Madison Bumgarn  | SF                      | 4/11/14            | Carlos Gonzalez, COL (2)                             | 2                                  |
| Rex Brothe   | COL                     | 4/13/14            | Brandon Crawford, SF (1)                             | 3                                  |
| Tim Hudso  | SF                      | 4/30/14            | Yasmani Grandal, SD (1)                              | 4                                  |
| Gavin Flov   | ATL                     | 5/12/14            | Tyler Colvin, SF (1)                                 | 5                                  |
| Javier Lope  | SF                      | 5/12/14            | Freddie Freeman, ATL (1)                             | 6                                  |
| David Carpent  | ATL                     | 5/14/14            | Brandon Crawford, SF (2)                             | 7                                  |
| Tim Lincecu  | SF                      | 6/8/14             | Curtis Granderson, NYM (1)                           | 8                                  |
| Jake Peav  | SF                      | 8/13/14            | Adam Dunn, CWS (1)                                   | 9                                  |
| Tim Hudso  | SF                      | 8/27/14            | Corey Dickerson, COL (1)                             | 00                                 |
| Yusmeiro Pet   | SF                      | 9/9/14             | Ender Inciarte, AZ (1)                               | 01                                 |
| Kevin Corre  | LA                      | 9/12/14            | Travis Ishikawa, SF (1)                              | 02                                 |
| Andrew Cashn   | SD                      | 9/25/14            | Brandon Belt, SF (4)                                 | 03                                 |
| Hunter Stricklar   | SF                      | 2014 NLDS #4       | Bryce Harper, WAS (P.S.) (1)                         | 04                                 |
| Ryan Vogelsor  | SF                      | 7/11/15            | Cody Asche, PHI (1)                                  | 05                                 |
| George Konto   | SF                      | 5/20/16            | Ben Zobrist, CHC (1)                                 | 06                                 |
| David Prid   | BOS                     | 6/8/16             | Brandon Belt, SF (5)                                 | 07                                 |
| Hunter Stricklar   | SF                      | 6/12/16            | Joc Pederson, LAD (1)                                | 08                                 |
| Chase Anderso  | MIL                     | 6/13/16            | Denard Span, SF (1)                                  | 09                                 |
| Johnny Cue   | SF                      | 8/19/16            | Curtis Granderson, NYM (2)                           | 10                                 |
| Bartolo Colo   | NYM                     | 8/20/16            | Denard Span, SF (2)                                  | 11                                 |
| Lisalverto Bonil   | CIN                     | 5/13/17            | Brandon Belt, SF (6)                                 | 12                                 |
| Jose Berrio  | MIN                     | 6/10/17            | Brandon Belt, SF (7)                                 | 13                                 |
| Dan Strai  | MIA                     | 7/7/17             | Denard Span, SF (3)                                  | 14                                 |
| Carlos Carraso   | CLE                     | 7/19/17            | Denard Span, SF (4)                                  | 15                                 |
| Kenta Maed   | LAD                     | 9/11/17            | Denard Span, SF (5)                                  | 16                                 |
| Johnny Cue   | SF                      | 9/12/17            | Chase Utley, LAD (1)                                 | 17                                 |
| Matt Moo   | SF                      | 9/13/17            | Cody Bellinger, LAD (1)                              | 18                                 |
| Felix Hernande   | SEA                     | 4/4/18             | Pablo Sandoval, SF (8)                               | 19                                 |
| Tyler Mah  | CIN                     | 5/15/18            | Brandon Belt, SF (8)                                 | 20                                 |
| Ray Blad   | SF                      | 7/8/18             | Matt Carpenter, STL (1)                              | 21                                 |
| Will Smi   | SF                      | 8/24/18            | Rougned Odor, TEX (1)                                | 22                                 |
| Chris Stratto  | SF                      | 9/30/18            | Max Muncy, LAD (1)                                   | 23                                 |
| Madison Bumgarn  | SF                      | 6/9/19             | Max Muncy, LAD (2)                                   | 24                                 |
| Connor Mene  | SF                      | 7/21/19            | Michael Cofnorto, NYM (1)                            | 25                                 |
| Shaun Anderso  | SF                      | 7/22/19            | Robel Garcia, CHC (1)                                | 26                                 |
| Drew Smy   | PHI                     | 8/9/19             | Stepehen Vogt, SF (1)                                | 27                                 |
| Tony Watso   | SF                      | 8/9/19             | Bryce Harper, PHI (2)                                | 28                                 |
| Ranger Suare   | PHI                     | 8/11/19            | Scooter Gennett, SF (1)                              | 29                                 |
| Chris Padda  | SD                      | 8/29/19            | Brandon Belt, SF (9)                                 | 30                                 |
| Matt Strah   | SD                      | 7/29/20            | Mike Yastrzemski, SF (1)                             | 31                                 |
| Jeff Samardzi  | SF                      | 8/2/20             | Shin-Soo Choo, TEX (1)                               | 32                                 |
| Trevor Go  | SF                      | 9/5/20             | Daulton Varsho, ARI (1)                              | 33                                 |
|  | SD                      | 9/25/20            | Mike Yastrzemski, SF (2)                             | 34                                 |
| Chris Padda  | SF                      | 4/12/21            | Joey Votto, CIN (1)                                  | 35                                 |
| Jarlin Garc  |                         |                    |  | 36                                 |
| Jarlin Garc<br>Kevin Gausma                                    | SF                      | 4/13/21            | Mike Moustakas, CIN (2)                              |                                    |
| <b>Jarlin Garc</b><br><b>Kevin Gausma</b><br>Yimi Garc         | <b>SF</b><br>MIA        | 4/24/21            | Mike Yastrzemski, SF (3)                             | 37                                 |
| <b>Jarlin Garc<br/>Kevin Gausma</b><br>Yimi Garc<br>Daniel Bal | <b>SF</b><br>MIA<br>COL | 4/24/21<br>4/27/21 | Mike Yastrzemski, SF (3)<br>Brandon Crawford, SF (3) | 37<br>38                           |
| <b>Jarlin Garc</b><br><b>Kevin Gausma</b><br>Yimi Garc         | <b>SF</b><br>MIA        | 4/24/21            | Mike Yastrzemski, SF (3)                             | 37<br>38<br><b>39</b><br><b>40</b> |

#### ALL-TIME SPLASH HITS

| No. | Player, Team             | Date    | Орр. | Pitcher              |
|-----|--------------------------|---------|------|----------------------|
| 141 | Joc Pederson, ATL (2)    | 6/3/21  | ŠF   | Anthony DeSclafani   |
| 142 | Steven Duggar, SF (1)    | 6/15/21 | ARI  | Alex Young           |
| 143 | Mike Yastrzemski, SF (4) | 6/15/21 | ARI  | Humberto Castellanos |
| 144 | Brandon Belt, SF (10)    | 6/19/21 | PHI  | Aaron Nola           |
| 145 | LaMonte Wade Jr., SF (1) | 7/31/21 | HOU  | Zack Greinke         |
| 146 | Alex Dickerson, SF (1)   | 8/11/21 | ARI  | Tyler Clippard       |
| 147 | LaMonte Wade Jr., SF (2) | 9/17/21 | ATL  | lan Anderson         |

**Bold** indicates Splash Hits by opponents

#### **SPLASH HIT NOTES**

- Of the 91 home runs hit into the Bay by Giants players; 35 of those were by Barry Bonds. The only Giants other than Bonds to have reached the Cove more than once are Brandon Belt (10), Pablo Sandoval (eight), Denard Span (five), Mike Yastrzemski (four), Brandon Crwaford (three) and six players with two each: Felipe Crespo, Michael Tucker, Ryan Klesko, Aubrey Huff, Andres Torres, and LaMonte Wade Jr.
- Carlos Beltran's "splash hit" on September 14, 2011 marked his 300th career home run.
- Ryan Klesko is the only player to have splash hits as both a Giant and as an opposing player.
- Tyler Colvin's "splash hit" on May 12, 2014 was also his first hit for the Giants and came on his first at-bat at Oracle Parksince joining the team.
- During the postseason, the Giants have one "splash hit" (Bonds) and opponents have recorded two (**Rick Ankiel** & **Bryce Harper**).
- No right-handed hitter has ever hit an opposite field home run into McCovey Cove.
- Of visiting players who have hit the cove, Carlos Delgado, Adam LaRoche and Max Muncy have performed the feat the most, doing it three times each.
- David Ortiz, Mitch Moreland, Adam Dunn, Rougned Odor and Shin-Soo Choo are the only American League players to hit the cove.
- **Daulton Varsho** became the first visiting player to hit his first career home run with a "splash hit".

# Inside the Park & Right-Handed Batter Opposite Field HRs

#### Inside the Park Home Runs in Oracle Park History

#### Giants' Inside the Park Home Runs at Oracle

| Date            | <b>Player</b><br>Dustin Mohr | Inning | Pitcher           |
|-----------------|------------------------------|--------|-------------------|
| 8/4/04 vs. CIN  | Dustin Mohr                  | 5th    | Jose Acevedo      |
| 6/14/09 vs. OAK | Nate Schierholtz             | 3rd    | Brett Anderson    |
| 4/14/10 vs. PIT | Aubrey Huff                  | 2nd    | Charlie Morton    |
| 9/27/11 vs. COL | Conor Gillaspie              | 7th    | Esmil Rogers      |
| 5/25/13 vs. COL | Angel Pagan                  | 10th   | Rafael Betancourt |
| 10/3/15 vs. COL | Kelby Tomlinson              | 1st    | Chris Rusin       |
| 8/19/17 vs. PHI | Denárd Span                  | 1st    | Jerad Eickhoff    |

#### Opposing Inside the Park Home Runs at Oracle

| Date            | Player         | Inning | Pitcher     |
|-----------------|----------------|--------|-------------|
| 5/9/00 vs. STL  | Fernando Vina  | 2nd    | Russ Oritz  |
| 7/10/07 vs. NL* | Ichiro Suzuki  | 5th    | Chris Young |
| 6/14/14 vs. COL | Brandon Barnes | 9th    | Sergio Romo |

<sup>\* -</sup> During All-Star Game Hosted at AT&T Park

#### Right-Handed Batter Opposite-Field Home Runs at Oracle Park (65

| Right-Handed Batter Opposite-Field Home Runs at Oracle Park (65)  |   |  |  |  |  |
|---|---|--|--|--|--|
| <b>Date</b> 5/28/00 7/15/00 <b>8/20/00</b> 9/21/00  | Batter, Team<br>Sammy Sosa, CHC<br>Miguel Tejada, OAK<br>Ellis Burks, SF<br>Alex Cabrera, ARI   | Pitcher, Team Felix Rodriguez, SF Aaron Fultz, SF Tom Glavine, ATL Kirk Rueter, SF   | Date<br>4/9/14<br>4/30/14<br>5/14/14<br>5/15/14  | Batter, Team Paul Goldschmidt, ARI Brandon Hicks, SF Hunter Pence, SF Michael Morse, SF  | Pitcher, Team Tim Lincecum, SF Robbie Erlin, SD Julio Teheran, ATL Nathan Eovaldi, MIA   |
| 9/24/00   | Matt Williams, ARI  | Livan Hernandez, SF  | 7/10/14  | Josh Donaldson, OAK  | Tim Hudson, SF   |
| 4/29/01   | Sammy Sosa, CHC   | Livan Hernandez, SF  | 7/29/14  | Josh Harrison, PIT   | Tim Hudson, SF   |
| <b>5/13/01</b> 7/7/01   | Jeff Kent, SF   | <b>Kevin Appier, NYM</b>   | 7/10/15  | Hunter Pence, SF   | Cole Hamels, PHI   |
|   | Jose Hernandez, MIL   | Chad Zerbe, SF   | 10/3/15  | Kelby Tomlinson, SF  | Chris Rusin, COL   |
| <b>5/19/02</b> 8/8/02 9/3/2002  | Reggie Sanders, SF  | Vladimir Nunez, FLA  | 7/7/17   | Giancarlo Stanton, MIA   | Matt Moore, SF   |
|   | Sammy Sosa, CHC   | Livan Hernandez, SF  | <b>7/9/17</b>  | Nick Hundley, SF   | Jose Urena, MIA  |
|   | Jay Payton, COL   | Tim Worrell, SF  | 8/7/17   | Javier Baez, CHC   | Matt Moore, SF   |
| <b>9/10/02</b> 5/1/03 <b>6/27/03</b>  | Benito Santiago, SF   | Kevin Brown, LAD   | <b>8/9/17</b>  | Hunter Pence, SF   | Pedro Strop, CHC   |
|   | Sammy Sosa, CHC   | Tim Worrell, SF  | 8/17/17  | Cameron Rupp, PHI  | Jeff Samardzija, SF  |
|   | Pedro Feliz, SF   | Mike Neu, OAK  | <b>9/2/17</b>  | Nick Hundley, SF   | Ryan Sherriff, STL   |
| <b>8/8/03</b>   | Andres Galarraga, SF  | Randy Wolf, PHI  | 5/2/18   | Nick Hundley, SF   | Clayton Richard, SD  |
| 9/3/03  | Jay Payton, COL   | Kirk Rueter, SF  | 6/3/18   | Andrew McCutchen, SF   | Jake Arrieta, PHI  |
| <b>4/17/04</b>  | Pedro Feliz, SF   | Brett Tomko, SF  | 4/10/19  | Manny Machado, SD  | Dereck Rodriguez, SF   |
| 4/18/04   | Adrian Beltre, LAD  |  | 4/30/19  | David Freese, LAD  | Drew Pomeranz, SF  |
| 4/26/05   | Ramon Hernandez, SD   | Jason Schmidt, SF  | 5/22/19  | Tyler Austin, SF   | Max Fried, ATL   |
| <b>6/20/05</b>  | Pedro Feliz, SF   | Lance Cormier, ARI   | 6/8/19   | Aramis Garcia, SF  | Rich Hill, LAD   |
| 5/9/06<br>8/2/06<br>8/2/06<br>5/1/07<br>7/10/07<br>9/26/08<br>5/11/09<br>9/29/09<br>5/30/10<br>7/17/10<br>8/31/10 | Lance Niekro, SF<br>Alfonso Soriano, WAS<br>Alfonso Soriano, WAS<br>Matt Holliday, COL<br>Alfonso Soriano, NLS<br>Bengie Molina, SF<br>Ryan Zimmerman, WAS<br>Justin Upton, ARI<br>Chris Snyder, ARI<br>Buster Posey, SF<br>Melvin Mora, COL<br>Jayson Werth, PHI | Scott Eyre, CHC Steve Kline, SF Jason Schmidt, SF Russ Ortiz, SF J.J. Putz, ALS* Scott Proctor, LAD Osiris Matos, SF Jeremy Affeldt, SF Todd Wellemeyer, SF Hisanori Takahashi, NYM Jeremy Affeldt, SF Ramon Ramirez, SF | 7/6/19<br>9/1/19<br>7/28/20<br>8/1/20<br>9/27/20<br>9/27/20<br>4/27/21<br>5/7/21<br>5/7/21<br>6/26/21<br>8/11/21 | Austin Slater, SF<br>Ty France, SD<br>Fernando Tatis Jr., SD<br>Scott Heineman, TEX<br>Mauricio Dubón, SF<br>Wilmer Flores, SF<br>CJ Cron, COL<br>Buster Posey, SF<br>Austin Slater, SF<br>Matt Chapman, OAK<br>Buster Posey, SF<br>CJ Cron, COL | Miles Mikolas, STL<br>Fernando Abad, SF<br>Jeff Samardzija, SF<br>Sam Selman, SF<br>Adrian Morejon, SD<br>Tim Hill, SD<br>Gregory Santos, SF<br>Blake Snell, SD<br>Keone Kella, SD<br>Zack Littell, SF<br>Merrill Kelly, ARI<br>Sammy Long, SF |
| 7/23/12   | Buster Posey, SF  | Clayton Richard, SD  | 10/5/21*   | Buster Posey, SF   | Walker Buehler, LAD  |

Orange denotes Giants player / \* - In Postseason

# Giants Home Ballparks

| Ballpark   | Years Used      | First Game                       | Last Game                |
|--|-----------------|----------------------------------|--------------------------|
| Polo Grounds I   | 1883-1888       | N.Y. 7, Boston 5                 | Indianapolis 6, N.Y. 4   |
| (110th St. and Sixth Ave.)                               |                 | May 1, 1883                      | Oct. 13, 1888            |
| <b>Oakdale Park</b>                                      | 1889 (2 games)  | Boston 8, N.Y. 7                 | N.Y. 11, Boston 10       |
| (Oakdale and Hoboken Avenues, Jers                       | ey City)        | April 24, 1889                   | April 25, 1889           |
| <b>St. George Grounds</b>                                | 1889 (25 games) | N.Y. 4, Washington 2             | N.Y. 14, Philadelphia 4  |
| (Staten Island, St. George section on the                | the harbor)     | April 29, 1889                   | June 14, 1889            |
| Polo Grounds II  | 1889-1890       | N.Y. 7, Pittsburgh 5             | Boston 8, N.Y. 5         |
| (155th St. and 8th Ave.)                                 |                 | July 8, 1889                     | Sept. 10, 1890           |
| Polo Grounds III   | 1891-1911       | Boston 4, N.Y. 3                 | Philadelphia 6, N.Y. 1   |
| (155th St. and 8th Ave.)                                 |                 | April 22, 1891                   | April 13, 1911           |
| <b>Hilltop Park</b> (165th St. and Fort Washington Ave.) | 1911            | N.Y. 6, Brooklyn 3               | N.Y. 4, 3, Brooklyn 1, 0 |
|  | April 15, 1911  | May 30, 1911 (doublehea          | der)                     |
| Polo Grounds IV  | 1911-1957       | N.Y. 3, Boston 0                 | Pittsburgh 9, N.Y. 1     |
| (157th St. and 8th Ave.)                                 |                 | June 28, 1911                    | Sept. 29, 1957           |
| Seals Stadium  | 1958-1959       | S.F. 8, L.A. 0                   | L.A. 8, S.F. 2           |
| (15th and Bryant)  |                 | April 15, 1958                   | Sept. 20, 1959           |
| Candlestick Park   | 1960-1999       | S.F. 3, St. Louis 1              | L.A. 9, S.F. 4           |
| (Candlestick Point)                                      |                 | April 12, 1960                   | Sept. 30, 1999           |
| Oracle Park<br>(Third and King)                          | 2000-present    | L.A. 6, S.F. 5<br>April 11, 2000 |                          |

### **Year-By-Year Attendance**

| Year  | Home<br>Dates | Total Home<br>Attendance | Home<br>Average | Total Road<br>Attendance |
|-------|---------------|--------------------------|-----------------|--------------------------|
| 1958* | 75            | 1,272,625                | 16,968          | 1,484,994                |
| 1959* | 77            | 1,422,130                | 18,469          | 1,581,837                |
| 1960  | 76            | 1,795,356                | 23,623          | 1,479,188                |
| 1961  | 74            | 1,390,679                | 18,793          | 1,274,170                |
| 1962  | 76            | 1,592,594                | 20,955          | 1,684,377                |
| 1963  | 76            | 1,571,306                | 20,675          | 1,664,488                |
| 1964  | 76            | 1,504,364                | 19,794          | 1,803,709                |
| 1965  | 76            | 1,546,075                | 20,343          | 1,810,414                |
| 1966  | 77            | 1,657,192                | 21,522          | 2,207,530                |
| 1967  | 74            | 1,242,480                | 16,790          | 1,658,859                |
| 1968  | 75            | 837,220                  | 11,163          | 1,585,762                |
| 1969  | 74            | 873,603                  | 11,805          | 1,583,209                |
| 1970  | 72            | 740,720                  | 10,288          | 1,557,513                |
| 1971  | 72            | 1,106,043                | 15,362          | 1,989,704                |
| 1972  | 69            | 647,744                  | 9,388           | 1,349,166                |
| 1973  | 74            | 834,193                  | 11,273          | 1,619,162                |
| 1974  | 74            | 519,987                  | 7,027           | 1,409,100                |
| 1975  | 74            | 522,919                  | 7,066           | 1,423,196                |
| 1976  | 73            | 626,868                  | 8,587           | 1,362,276                |
| 1977  | 74            | 700,056                  | 9,460           | 1,494,234                |
| 1978  | 74            | 1,740,477                | 23,520          | 1,849,690                |
| 1979  | 77            | 1,456,402                | 18,914          | 1,863,475                |
| 1980  | 78            | 1,096,115                | 14,053          | 1,328,715                |
| 1981  | 51            | 632,274                  | 12,398          | 1,018,093                |
| 1982  | 77            | 1,200,948                | 15,597          | 1,716,700                |
| 1983  | 77            | 1,251,530                | 16,254          | 1,814,771                |
| 1984  | 77            | 1,001,545                | 13,007          | 1,602,232                |
| 1985  | 79            | 818,697                  | 10,363          | 1,855,080                |
| 1986  | 78            | 1,528,748                | 19,599          | 1,926,091                |
| 1987  | 79            | 1,917,168                | 24,268          | 2,157,748                |
| 1988  | 79            | 1,785,297                | 22,599          | 2,064,932                |
| 1989  | 79            | 2,059,701                | 26,072          | 2,231,679                |
| 1990  | 80            | 1,975,528                | 24,694          | 2,233,522                |
| 1991  | 81            | 1,737,478                | 21,450          | 2,197,203                |
| 1992  | 79            | 1,561,987                | 19,772          | 2,027,649                |
| 1993  | 81            | 2,606,354                | 32,177          | 2,772,975                |
| 1994  | 59            | 1,704,608                | 28,892          | 1,839,137                |
| 1995  | 72            | 1,241,500                | 17,243          | 1,830,081                |
| 1996  | 80            | 1,413,922                | 17,243          | 2,243,910                |
| 1997  | 80            | 1,690,869                | 21,136          | 2,425,865                |
| 1998  | 80            | 1,925,634                | 24,070          | 2,425,605                |
| 1999  | 81            | 2,078,399                | 25,659          | 2,430,344                |
| 1777  | 01            | 2,070,377                | 25,059          | 2,430,344                |

534

| Home<br>Year                     | Dates        | Total Home<br>Attendance | Home<br>Average | Total Road<br>Attendance |
|----------------------------------|--------------|--------------------------|-----------------|--------------------------|
| 2000@                            | 81           | 3,244,167                | 40,051          | 2,595,222                |
| 2001@                            | 81           | 3,277,244                | 40,460          | 2,856,092                |
| 2002@                            | 81           | 3,253,205                | 40,163          | 2,673,101                |
| 2003@                            | 81           | 3,264,903                | 40,307          | 2,671,916                |
| 2004@                            | 81           | 3,256,858                | 40,208          | 2,895,206                |
| 2005@                            | 81           | 3,181,023                | 39,272          | 2,536,371                |
| 2006@                            | 81           | 3,129,785                | 38,639          | 2,628,251                |
| 2007@                            | 81           | 3,223,217                | 39,793          | 2,846,460                |
| 2008@                            | 81           | 2,863,843                | 35,356          | 2,581,736                |
| 2009@                            | 81           | 2,862,111                | 35,335          | 2,578,982                |
| 2010@                            | 81           | 3,037,443                | 37,499          | 2,594,942                |
| 2011@                            | 81           | 3,387,303                | 41,819          | 2,653,334                |
| 2012@                            | 81           | 3,377,371                | 41,696          | 2,631,177                |
| 2013@                            | 81           | 3,369,106                | 41,594          | 2,790,872                |
| 2014@                            | 81           | 3,368,697                | 41,589          | 2,667,841                |
| 2015@                            | 81           | 3,375,882                | 41,678          | 2,763,811                |
| 2016@                            | 81           | 3,375,882                | 41,678          | 2,763,811                |
| 2017@                            | 81           | 3,303,652                | 40,786          | 2,541,497                |
| 2018@                            | 81           | 3,156,185                | 38,965          | 2,747,164                |
| 2019@                            | 81           | 2,707,760                | 33,429          | 2,628,666                |
| 2020@                            | 30           | , , 0                    | , 0             | , , 0                    |
| 2021@                            | 81           | 1,679,484                | 20,734          | 1,797,376                |
| Seals Stadium (2                 | Seasons)     | 2,694,755                | •               | , ,                      |
| Candlestick Park                 | (40 Seasons) | 54,134,580               |                 |                          |
| Oracle Park (21 9                | Seasons)     | 65,695,495               |                 |                          |
| San Francisco Total (63 Seasons) |              | 122,513,830              |                 | 131,341,430              |

YEAR-BY-YEAR ATTENDANCE

<sup>@</sup> Oracle Park (all other years at Candlestick Park)

#### **Oracle Park Attendance Highlights**

All Oracle Park information below is courtesy of David Kronheim

- Giants' yearly total attendance has been above the Major League Baseball average total attendance per team in each year since 2000, including 2021.
- Since moving to Oracle Park in 2000, the Giants have finished in the Top 5 in Major League attendance in 14 different seasons (2000-2005, 2011-2018). They've been in the Top-12 in MLB total attendance in every season since 2000, including 2021.

#### 2021 Attendance Notes

- Full season total attendance was 1,679,484, and average per date was 20,734. Both of these figures ranked #12 in each category in Major League Baseball for 2021.
- After full capacity at Oracle Park was allowed, starting June 25, 2021, the Giants drew 1,351,206 in 47 dates, an average of 28,749 per date. That was the 10th best average per date in the Majors in 2021, only counting those dates when full capacity was allowed in each team's ballpark.
- The first 34 home dates of 2021 at Oracle Park were played with capacity restrictions. Those dates drew a total of 328,278, an average of 9,655 per date.
- 20 dates drew at least 30,000, and 9 of them topped 35,000. There were three full-capacity sellouts.
- Largest regular season crowd was 41,155 on September 5 vs. the Dodgers. Largest postseason crowds were 42,275 on both October 9 and October 14, vs. the Dodgers.
- 2019 Attendance 2,707,760, an average of 33,429 per date. Average per date ranked #11 among all MLB teams in 2019. The Giants ranked #4 in average per date in 2018, #3 in 2017, #4 in 2016, #3 in 2015, #4 in 2014, #3 in 2013, and they were #4 in average per date in 2012. The 2019 season marked the lowest total attendace in Oracle Park history (2000-pres).
- The Giants' National League record sellout streak ended on July 17, 2017. 530 consecutive regular season dates, plus 25 dates in the post-season, for a total of 555, were sold out. It was the second longest sellout streak in MLB history. The streak began with the last three regular season dates in 2010, starting on October 1, continued through the next six full seasons, through the game of July 9, 2017.
- The old National League sellout streak record was 257 regular season games, plus 16 in the post season, for a total of 273, by Philadelphia from 2009 to August, 2012. Boston holds the MLB record of 820 straight sellouts (794 regular season, 26 post-season) from 2003 through Opening Day 2013.
- Oracle Park (cost-\$357 million) was the first privately financed MLB park since Dodger Stadium opened in 1962.
- Oracle Park opened on April 11, 2000. Its original name was Pacific Bell Park. The name was changed to SBC Park on January 1, 2004, changed to AT&T Park on March 1, 2006, and then changed to Oracle Park on January 10, 2019.
- Of all teams that have moved into a new ballpark in the last 45 years, the Giants are the only team whose
  attendance has been higher every single year in their current park, than it ever was in their former park.
  Kansas City has drawn better at Kauffman Stadium each year than they ever did at Municipal Stadium. But
  the Royals only played four seasons (1969-1972) at Municipal Stadium before Kauffman opened in 1973.
- In 2015, the Giants surpassed 50 million in attendance at Oracle Park, reaching this level faster than at any ballpark in Major League history. This total was achieved in the park's 16th season, and on the 1,261st regular season date played there. The old record was held by Baltimore, who reached 50 million at Oriole Park at Camden Yards in 1,311 dates, and in that park's 17th season. San Francisco, Baltimore, Colorado, and Toronto are the only teams to reach 50 million in attendance at a ballpark in less than 1,500 regular season dates.
- Largest regular season crowd at Oracle Park was 43,503 vs. the Yankees on June 24, 2007. The biggest
  postseason crowd was 44,046 on October 8, 2010 for a National League Division Series game with Atlanta.
- The smallest crowd was 23,934 on May 11, 2009 vs. Washington. The only games that drew less than 30,000 at Oracle Park have been in 2009 (12 dates), in 2010 (five dates), and in 2019 (14 dates).
- Highest season attendance at Oracle Park is 3,387,303 (41,819 per date all sellouts) in 2011.
- Attendance has topped three million in 17 of the 21 years at Oracle Park, including eight straight years from 2000 through 2007, and also in nine straight years from 2010 through 2018. The only teams with an equal or longer streak of three million seasons are the Dodgers (1996-2010), Yankees (2000-2018), Angels (2003-2018), Cardinals (2004-2018) and Rockies (1993-2001).
- The Giants have topped three million in 17 seasons. The only teams to draw three million more often than the Giants are the Dodgers (33 times), the Cardinals (23), and the Yankees (21). All these teams play in ballparks with a higher capacity than Oracle Park.
- The Giants have outdrawn the A's in 36 of the 53 years these teams have shared the Bay Area, including every
  year starting in 1993. This includes 2021, but of course, excludes 2020.
- In their first year at Oracle Park, the Giants drew 3,244,167 (40,051 per date all sellouts). This was up 1,165,768 (56.1%) from what they drew at Candlestick Park in 1999. That increase in total attendance was the 5th best gain in Major League history.
- In the first 20 years (2000-2019) at Oracle Park, the Giants drew 64,005,011, an average of 3,200,251 per season, and 39,509 per date. In that same period, only the Yankees (71,571,346), Dodgers (70,910,969), and Cardinals (66,559,544) outdrew the Giants. All 2000-2021 home ballparks of these 3 teams have, and had, a higher capacity than Oracle Park.
- In the 21 years with attendance (2000-2019, 2021) at Oracle Park, the Giants have drawn 65,684,495, an
  average of 3,127,833 per season, and 38,615 per date. In this same period, only the Dodgers (73,715,662),
  Yankees (73,531,200), and Cardinals (68,662,074) have outdrawn the Giants. All 2000-2021 home ballparks
  of these 3 teams have, and had, a higher capacity than Oracle Park.
- Giants' attendance topped 30,000 at 742 consecutive regular season dates from the last 6 at Candlestick
  Park in 1999 through the first 7 dates of 2009. Another streak of regular season dates with attendance
  of 30,000+ began with the last 57 dates of 2010, and ended at 708 straight dates after April 8, 2019.

# Oracle Park Record Book

| Oracte Fark Nectora Book   |   |
|--|---|
| TEAM MISCELLANEOUS   | Most Ks, Game, SF:24, April 12, 2019 vs. COL                            |
| Most Games Won, Season:  | Most Ks, Game, Opponents: 18 (2x), last: July 18, 2019 vs. NYM          |
| Most Games Lost, Season:   | Most Walks, Game, SF:12 (2x) last: May 11, 2010 vs. SD                  |
| Most Shutout Games Won, Season:14, 2009, 2015  | Most Walks, Game, Opponents: 13, Aug. 7, 2000 vs. MIL                   |
| Most One-Run Games Won, Season:24, 2011  | Most Consecutive Scoreless Innings, Season:                             |
| Longest Winning Streak, Season:11, July 7-25, 2003   | 39.0, May 10 (9th) - May 29 (2nd), 2015                                 |
| Longest Losing Streak, Season:9, May 30-June 15, 2015  | TEAM FIELDING   |
| Biggest Winning Margin:18, May 24, 2000 vs. MON (18-0)   | Most Errors, Game, SF:5 (2x), last: Aug. 25, 2010 vs. CIN               |
| Biggest Losing Margin: 17, Sept. 13, 2014 vs. LAD (0-17)<br>Longest Game, Extra Innings: 18 (2x), last: April 12, 2019 | Most Errors, Game, Opponents:   |
| Longest Game, Time: 5:53, May 29, 2001 vs. AZ (18 inn.)  |   |
| Longest Game, Time - 9 Innings:4:27, Oct. 5, 2001 vs. LAD  | Most Double Plays, Game, SF:  |
| Quickest Game:   | 6, last: Aug. 21, 2004 vs. NYM  |
| Largest Attendance, Season:3,387,303, 2011   | Most Double Plays, Game, Opponents:                                     |
| Largest Attendance, Game:  | 5 (4x), last: Sept. 28, 2018 vs. LAD                                    |
|  | INDIVIDUAL BATTING  |
| 2000, 2011, 2012, 2013, 2014, 2015, 2016   | Highest Batting Average, Season:412, Barry Bonds, 2004                  |
| Sellouts, All-Time: 1,009, last: Sept. 29, 2019 vs. LAD  | Highest Batting Average, Career (Min. 1,000 PAs):                       |
| TEAM BATTING   | Most Games, Season:   |
| Highest Batting Average, Season:284, 2004  | Most Games, Career: 721, Brandon Crawford, 2011-2021                    |
| Most Runs, Season:   | Most At-Bats, Season:312, Hunter Pence, 2014                            |
| Most Runs, Game, Combined: 26, April 9, 2003 vs. SD  | Most At-Bats, Career: 2,401, Brandon Crawford, 2011-21                  |
| Most Runs, Game, SF: 18, (2x) last: Sept. 3, 2004 vs. ARI  | Most At-Bats, Game8 (4x), Brandon Belt, Gregor                          |
| Most Runs, Game, Opponents: 18, May 24, 2019 vs. ARI   | Blanco & Buster Posey, July 8, 2013 vs. NYM;                            |
| Most Runs, Inning, SF: 10, last: Sept 7, 2008 vs. PIT (4th)  | Armando Rios, May 29, 2001 vs. ARI                                      |
| Most Runs, Inning, Opponents:  | Most Hits, Season:  |
|  | Most Hits, Game, SF:  |
| Most Hits, Game, SF:   | 6, Andrew McCutchen, April 7, 2018 vs. LAD                              |
| Fewest Hits, Game, SF: 1 (4x), last: April 14, 2019 vs. COL  | Most Hits, Game, Opponent:  |
| Most Hits, Game, Opponents:24, Sept. 13, 2014 vs. LAD  | 5 (7x), last: Ildemaro Vargas, May 24, 2019 vs. ARI                     |
| Fewest Hits, Game, Opponents:  | Most Runs, Season:  |
|  | Most Runs, Career:395, Barry Bonds, 2000-07<br>Most Runs, Game, SF:     |
| Most Hits, Inning, SF: 9 (2x), last: Sept 7, 2008 vs. PIT (4th)<br>Most Hits, Inning, Opponents:                       |   |
|  | Most Runs, Game, Opponent:  |
| Most Doubles, Season:  |   |
| Most Doubles, Game, SF:8, June 11, 2017 vs. MIN  | Most Doubles, Season:   |
| Most Doubles, Game, Opponents: 8, April 26, 2006 vs. NYM   | Most Doubles, Career:   |
| Most Triples, Season:  | Most Doubles, Game, SF:   |
| Most Triples, Game, SF:4 (3x), last: Sept. 27, 2016 vs. COL<br>Most Triples, Game, Opponents:5, July 25, 2014 vs. LAD  | Most Doubles, Game, Opponent:   |
| Most Home Runs, Season:110, 2000   |   |
| Most Home Runs, Game, SF: 6 , Sept. 5, 2000 vs. PHI  | Most Triples, Season:9, Brandon Crawford, 2016                          |
| Most Home Runs, Game, Total  | Most Triples, Career:   |
|  | 27, Brandon Belt & Brandon Crawford, 2011-21                            |
| Most Home Runs, Game, Opponents:   | Most Triples, Game, SF:2 (5x), last: Stephen Vogt, June 5, 2019 vs. MIL |
| Most Pinch Home Runs, Season:  | Most Triples, Game, Opponent:   |
| Most Grand Slams, Season:  | 3, Yasiel Puig, July 25, 2014 vs. LAD                                   |
| Most Pinch Grand Slams, Season:  | Most Home Runs, Season:   |
| Most Stolen Bases, Season:58, 2008   | Most Home Runs, Career:160, Barry Bonds, 2000-07                        |
| Most Stolen Bases, Game, SF:   | Most Home Runs, Game, SF:   |
| Most Stolen Bases, Game, Opponents:  | Most Home Runs, Game, Opponent:   |
| 7, May 14, 2009 vs. NYM Longest Streak of Innings with No Runs Scored, Season:   | Most Grand Slams, Season:   |
|  | Madison Bumgarner, 2014   |
|  | Pinch Home Runs, Season:2, Felipe Crespo, 2001;                         |
| TEAM PITCHING  | Aaron Rowand, 2010  |
| Most Shutouts, Season:   | Tyler Austin, 2019  |
| Most Saves, Season:  | Pinch Home Runs, Career:4, Brandon Belt, 2013-2021                      |
| Fewest Hits Allowed, Season: 268, 2020 (60 games)  | Most Lead-off Home Runs, Season: 4, Ray Durham, 2004                    |
| Fewest Hits Allowed, Game, SF:   | Most Lead-off Home Runs, Career:  |
| Fewest Hits Allowed, Game, Opponents:  | 6, Randy Winn, 2005-2009  |
|  | Most Home Runs By Pitcher, Season:                                      |
| Fewest Runs Allowed, Season: 158, 2020 (60 games)  | 4, Madison Bumgarner, 2015  |

#### ORACLE PARK RECORD BOOK

| Most Home Runs By Pitcher, Career:                        | Most Games Started, Career: 173, Matt Cain, 2005-17     |
|---|---|
|   | Most Wins, Season:                                      |
| Most RBI, Season:   | Most Wins, Career:                                      |
| Most RBI, Career:   | and Madison Bumgarner, 2009-2019                        |
| Most RBI, Game, SF:                                       | Most Losses, Season:                                    |
| 6 (5x), last: Hunter Pence, Sept. 10, 2013 vs. COL        | Most Losses, Career:60, Matt Cain, 2005-17              |
| Most RBI, Game, Opponent:                                 | Lowest ERA, Season (min. 81 inn.):                      |
| 7, Juan Uribe, July 5, 2013 vs. LAD                       | 1.88, Tim Lincecum, 2009                                |
| Most Walks, Season:115, Barry Bonds, 2004                 | Lowest ERA, Career (min. 400 inn.):                     |
| Most Walks, Career:                                       |   |
| Most Walks, Game, SF:                                     | Most Shutouts, Season:2 (7x) last: Johnny Cueto, 2016   |
| 5, Barry Bonds, Sept. 25, 2004 vs. LAD                    | Most Shutouts, Career:                                  |
| Most Walks, Game, Opponent:                               | 5, Madison Bumgarner, 2009-19                           |
|   | Most Consecutive Shutouts:                              |
|   |   |
| Most Strikeouts, Season:70, Mike Yastrzemski, 2021        | 2, Livan Hernandez, Aug. 18-23, 2000                    |
| Most Strikeouts, Career: 547, Brandon Crawford, 2011-21   | Most Complete Games, Season:                            |
| Most Strikeouts, Game, SF:                                | 5, Livan Hernandez, 2000                                |
|   | Most Complete Games, Career:                            |
| Most Strikeouts, Game, Opponent:                          | 9, Livan Hernandez, 2000-02                             |
| 5 (2x), last: Ted Lilly, June 30, 2008 vs. CHC            | Most Saves, Season:                                     |
| Most Times Hit By Pitch, Season:                          | Most Saves, Career:82, Brian Wilson, 2006-2012          |
| 8 (3x), last: Aaron Rowand, 2009                          | Most Strikeouts, Season: 146, Tim Lincecum, 2009        |
| Most Times Hit By Pitch, Career: 27, Barry Bonds, 2000-07 | Most Strikeouts, Career:926, Madison Bumgarner, 2009-19 |
| Most Times Hit By Pitch, Game:                            | Most Strikeouts, Game, SF Pitcher:                      |
| 2 (9x), last: Matt Duffy, June 12, 2015 vs. ARI           | 16, Jason Schmidt, June 6, 2006 vs. FLA                 |
| Most Sacrifice Hits, Season: 11, Omar Vizquel, 2005       | Most Strikeouts, Game, Opposing Pitcher:                |
| Most Sacrifice Hits, Career:46, Matt Cain, 2005-17        | 14, Kerry Wood, April 27, 2001 vs. CHC                  |
| Most Sacrifice Hits, Game:                                | Fewest Hits Allowed, CG, SF Pitcher:                    |
| 3 (4x), last: Matt Cain, Sept. 27, 2009 vs. CHC           |   |
| Most Sacrifice Flies, Season:                             | Fewest Hits Allowed, CG, Opposing Pitcher:              |
| Most Sacrifice Flies, Career:                             |   |
|   | Most Walks, Season:                                     |
| Most Sacrifice Flies, Game:                               | Most Walks, Career:377, Matt Cain, 2005-17              |
| 2 (4x), last: Buster Posey, May 27, 2014 vs. CHC          | Most Walks, Game, SF Pitcher:                           |
| Most Stolen Bases, Season:                                |   |
| Most Stolen Bases, Career:45, Angel Pagan, 2012-16        | Most Walks, Game, Opposing Pitcher:                     |
| Most Stolen Bases, Game, SF:                              | 8, Edwin Jackson, Sept. 27, 2003 vs. LAD                |
| 3 (3x), last: Angel Pagan, Sept. 13, 2015 vs. SD          | Most Innings, Season: 126.2, Livan Hernandez, 2000      |
| Most Stolen Bases, Game, Opponents:                       | Most Innings, Career:1,111.2, Matt Cain, 2005-17        |
|   | Longest Scoreless Innings Streak:                       |
| Longest Hitting Streak:                                   | 29.1, Johnny Cueto, April 21-May 23, 2016               |
|   | Longest Winning Streak:                                 |
| 20 games, Angert agan, April 13 3 and 4, 2012             |   |
| INDIVIDUAL PITCHING                                       | Longest Losing Streak:                                  |
|   | 10, Dereck Rodríguez, August 29, 2019-Sept. 29, 2019    |
| Most Games, Season:                                       | 10, Dereck Nouriguez, August 27, 2017 Sept. 27, 2017    |
| Most Games, Career:                                       |   |
| Most Games Started, Season: 19, Livan Hernandez, 2001     |   |
| and Madison Bumgarner, 2019                               |   |



## **ADMINISTRATION BIOS**

542

Administration Executive Bios



# MISSION ROCK

## SAN FRANCISCO'S NEWEST WATERFRONT NEIGHBORHOOD





Located along the waterfront, just south of Oracle Park, Mission Rock at full completion will deliver approximately 1,200 housing units - 40 percent of which will be affordable for low-to moderate-income households; 1.4 million square feet of high quality offices and biotech research space, including the new Global and North American headquarters for Visa – long-time partner of the San Francisco Giants. Eclectic neighborhood-serving retail and local manufacturing facilities will encompass 250,000 square feet and historic Pier 48 will be rehabilitated. Thousands of construction and permanent jobs will be produced. China Basin Park near McCovey Cove will expand along with enhanced waterfront access and open space experiences that totals eight acres and will link the neighborhood to the broader San Francisco shoreline and Bay Trail. In 2018 the Giants selected first-class real estate global developer and property manager Tishman Speyer as the development partner. Together, the Giants and Tishman Speyer work closely with the Port of San Francisco, the City of San Francisco, neighbors, and the community to build an inspired new neighborhood called Mission Rock. The first phase of construction is currently underway and includes four buildings and the expansion of China Basin Park.



### Visa's Global & North American HQ

The Visa Building at Mission Rock is designed by Henning Larsen, Adamson Associates, and Y.A. Studio. The building's overall massing volume is carved into smaller bays, which creates a dynamic and varied appearance from street level reminiscent of traditional San Francisco neighborhoods.



### The Canyon

The Canyon at Mission Rock is a residential building designed by MVRDV and Perry Architects. The Canyon features a signature narrow valley that runs between the steep rocky walls.

### Residential >

Designed Studio Gang Quezada Architecture, this residential building is strategically placed just north of what will be Mission Rock Square. Outdoor terraces are dispersed throughout the building comfortable creating outdoor spaces that complement San Francisco's indoor-outdoor lifestyle.





### Life Science/Office 🗸

Designed by architects WORKac, Adamson Associates, and Y.A. Studio, this life science building forms a series of horizontally-shifting layers and green characteristics that reflect San Francisco ecological values.





### China Basin Park

Designed by architects SCAPE, Miller and Company, and Min Design, the park design offers a diverse array of experiences, employing different architectural treatments for each of its four edges. To the west, an entry plaza welcomes visitors from the urban edge of Third Street and the O'Doul Bridge. A raised grove of trees helps mitigate wind impacts and simultaneously serves as an intimate gathering place. To the south, an engaging promenade connects the park to restaurants, shops, and cafes spilling out of office and residential buildings. To the east, a sweeping lawn stretches downwards towards the water capturing dramatic views of the San Francisco Bay and the Bay Bridge. To the north, the park interacts with the Bay in a creative fashion. In the center of it all, a generous plaza captures the energy of the park and features a small restaurant for casual dining.



### Neighborhood Experience

A unique pedestrian and community experience will incorporate shared streets, inspired parks and open space networks, Bay Trail connections, and dynamic storefronts curated to serve visitors, residents, and workers alike.

### Mission Rock Community Pillars frame an ongoing commitment to the neighborhood



**Advancing Economic Vitality** 



### **Building Sustainability**





- Commitments to hire 30% of construction workers from San Francisco, award ~20% of contract dollars to local businesses,
- and invest \$1 million to a construction workforce development program.
- > Street names honoring extraordinary trailblazers with San Francisco ties: Toni Stone Crossing and Dr. Maya Angelou Lane.
- In 2021 Mission Rock became LEED Gold certified under the Neighborhood Development program of the US Green Building Council

### **Creating Connections**

### Fostering Health & Wellbeing

- ▶ The Mission Rock District Energy System (DES) will use a shared energy plant to supply both hot and cold water to the entire development, replacing the need for equipment in each building and reducing annual energy, water, sewage, and CO2 emissions.
- The Black Water Recycling System will allow water collected from sinks, showers, and toilets to be treated on-site to meet non-potable needs such as irrigation, toilet flushing, and cooling tower makeup water.



### **Administration**



### Mario Alioto → Executive Vice President, Business Operations

A member of the Giants organization for over 40 years, Mario Alioto serves on the Giants Executive Committee, and is responsible for key revenue areas of the organization and all marketing functions. This includes ticket sales, promotions, special events, branding and advertising, content and entertainment, and retail. He also oversees the relationship with the team's concessionaire Bon Appetit, and the organization's TV and radio partners NBC Sports Bay Area, NBC Bay Area and KNBR 104.5 FM/680 AM.

When Oracle Park opened in 2000, Alioto was responsible for overseeing a record breaking sales strategy that continues to place the Giants as one of the top sponsorship generating teams in all of Major League Baseball. Alioto leads the effort that continues to attract millions of fans through the ballpark turnstiles, and is a key member of the leadership team that is responsible for making the ballpark experience at Oracle Park one of the best in professional sports.

Alioto served as Vice President, Sales & Marketing during the Giants' final years at Candlestick Park. He oversaw a promotional lineup in 1999 that included the first ever bobblehead promotion, which has since become one of the most popular premium items in professional sports. Alioto also played an integral role in developing the Charter Seat program and Winner's Circle sponsorship program as the Giants prepared to build Oracle Park.

Alioto is a board member and Chairman Emeritus of the San Francisco Chamber of Commerce, the Chairman of the Board of the Bay Area Sports Hall of Fame, and a committee member of A Chance in Life.

The St. Mary's graduate lived out every youngster's dream by starting with the organization as a batboy in 1973 and later served as visiting clubhouse manager prior to moving to the front office in 1983.

Alioto and his wife, Kelly, live in the East Bay and have four children.



### Jack F. Bair → Executive Vice President & Chief Legal Officer

Jack Bair has served as a trusted counselor and key strategist to the San Francisco Giants baseball team since January 1993. As he enters his 30th season with the Giants, Bair has made his mark on many aspects of the organization. He is responsible for all of the team's legal matters and for managing the team's many and complex relations with the City & County of San Francisco and other governmental entities. Bair also serves as President of Giants Development Services, the wholly-owned subsidiary of the San Francisco Giants responsible for real estate matters, including the planned Mission Rock Project currently under construction just south of Oracle Park. Bair also led the effort to develop the team's international headquarters and player development facility in the Dominican Republic.

Bair played a critical role in the Giants successful effort to develop a new ballpark in downtown San Francisco. Bair coordinated the effort to select the site for the new ballpark and contributed significantly to the ballpark's architectural design. Bair was the Giants liaison and chief spokesperson for the successful 1996 ballpark campaign. Bair also negotiated the business transaction with the City and coordinated the successful effort to gain all of the local, regional, state and federal governmental approvals necessary for the ballpark to meet its timetable for Opening Day in April of 2000.

Throughout his tenure with the Giants, Bair has been very active in the community, serving as a volunteer on several non-profit boards. Bair currently serves as an officer of the Giants Community Fund and the San Francisco Neighborhood Theater Foundation. The Theater Foundation is responsible for saving and renovating several historic theatres in San Francisco. Bair is also active in The Olympic Club, serving in volunteer positions, including its Board of Directors and competing for the Club in several sports, including golf, tennis and softball. Bair is a graduate of the University of California, Davis and Yale Law School.



### Alfonso Felder → Executive Vice President, Administration

ADMINISTRATION



Alfonso Felder, who enters his 27th season in the Giants front office, oversees the Ballpark Operations, Event Strategy and Services, Guest Services and Giants Enterprises departments. Felder is also responsible for the Giants' City of Scottsdale spring training operations in Arizona where he manages the Giants relationship with the City Scottsdale and the development of the Giants new minor league training complex at Papago Park in Phoenix. Felder works with the Giants' executive team to lead strategic organizational initiatives and is actively engaged in the Mission Rock development.

Felder began his front office career at Candlestick Park where he was a key player in the planning and construction of Oracle Park. Felder oversaw the development of the original transportation plan for the ballpark and is now responsible for assuring the continued operational success of Oracle Park. Felder manages the Giants capital improvements at the ballpark encompassing a wide range of projects including the new bleacher bullpens, the Gotham Club and the Garden at Oracle Park. Felder was the point person for hosting the Major League Baseball All-Star Game in 2007 and the World Baseball Classic in 2006 (Scottsdale) and in 2013 (San Francisco).

Felder's first job was as a 16-year-old Giants usher at Candlestick Park. He attended UC Berkeley and graduated from Harvard. Felder is also a graduate of the City Year national service program (Boston). He is the President and co-founder of the San Francisco Neighborhood Theater Foundation, the non-profit behind the Vogue Theatre, the Balboa Theatre and San Francisco's longest running outdoor film series. Felder resides in San Francisco with his wife Tara, and sons, Leo and Max.



### Brian R. Sabean → Executive Vice President

Brian Sabean begins his 30th season with the San Francisco Giants. In 2019, he transitioned into a new role as Executive Vice President, working on strategic initiatives as a senior advisor and evaluator.

As head of the baseball division from 1997-2018, Sabean oversaw the most successful era in the club's history, including three World Championships (2010, 2012, 2014), four National League pennants (2002, 2010, 2012, 2014), five NL West Division flags (1997, 2000, 2003, 2010 and 2012) and three Wild Card entries (2002, 2014, 2016). During this stretch, the Giants joined the Cardinals and Yankees as one of only three teams in the Major Leagues to have been to the World Series four-or-more times.

Under Sabean, the organization was named the Topps Organization of the Year in both 2009 and 2011 and the Baseball America Organization of the Year in 2010 for outstanding performance, depth and talent throughout the Major and Minor league teams.

In 2003, Sabean was named MLB Executive of the Year by both The Sporting News and Baseball America. Baseball America named him Executive of the Year again in 2012 following the Giants' second World Series championship in three years. He also was awarded the 2010 Major League Baseball Executive of the Year by the Boston Chapter of the BBWAA. In 2018, Sabean received the John Schuerholz Longevity Achievement Award.

Prior to joining the Giants, Sabean played a vital role in developing the Yankees' farm system into one of baseball's finest. During his eight-year tenure with the Yankees, he held several positions, including Director of Scouting from 1986-90 and Vice President of Player Development/Scouting from 1990-92.

A graduate of Eckerd College, Sabean began his career in coaching at the collegiate level. From 1983-84, he served as the head coach at University of Tampa, compiling a 61-36 record and making the school's first-ever appearance in an NCAA regional tournament in 1984.

Sabean and his wife, Amanda, have two sons, Aidan and Declan. They are also the proud dad and stepmom to Colin, Sean, Brendan and Darren.



### Jorge Costa → Senior Vice President & Chief Venue Officer, Oracle Park

Jorge Costa enters his 34th year with the Giants. Costa oversees all operations staff and event personnel, which includes First Aid, security, guest services, groundskeepers, parking, janitorial and engineering. He also serves as the team's liaison to local, state, and federal law enforcement agencies.

Under Costa's direction, the Giants implemented the TEAM (Techniques for Effective Alcohol Management) program in 1989 and became pioneers in venue management by being the first professional sports team to create a Traffic Safety Day in 1990. Because of his continued growth of safety and alcohol awareness programs, Costa has been bestowed numerous awards such as the Superior Achievement Award from the National Highway Traffic Safety Administration and was named a charter member of the Designated Driver Advisory Committee.

Costa has been instrumental in Oracle Park's LEED Certification success. The park earned Silver Certification in 2010, Gold in 2015 and finally Platinum in 2019. Oracle Park is the only MLB Park to achieve this level of greening sustainability excellence. In addition, in 2019 MLB named the Giants as the recipient of the 2019 Green Glove Award securing the Club's 11th Green Glove Award in 12 seasons. During the COVID-19 pandemic Costa guided Oracle Park to become the first MLB stadium to receive ISSA's GBAC accreditation, certifying that the park is adhering to the gold standard for prepared facilities in cleaning, disinfecting and infectious disease prevention.

Prior to his tenure with the Giants, the St. Mary's College graduate served as Commissioner Peter Ueberroth's West Coast liaison for stadium operations and security, and was Director of Operations for eight years at the Oakland Coliseum. Costa has also worked dozens of world-class international events as a venue operator. These events include the Melbourne Cricket Grounds in 1988, baseball venues in Spain for the 1992 Olympics, Stanford Stadium for the 1994 FIFA World Cup, the first international regular season baseball game in Monterrey, Mexico in 1996, the Pan-American Games in Rio de Janeiro in 2007 and the Olympics in Beijing, China in 2008. In 2012, Costa operated the World Baseball Classic Qualifier in Regensburg, Germany followed by hosting the 2013 World Baseball Classic Finals at Oracle Park. Most recently, Costa worked the inaugural MLB London Series in 2019 at London Stadium and the inaugural Field of Dreams game in 2021.



### Shana Daum >>> Senior Vice President, Communications & Community Relations

Shana Daum is entering her 24th season with the Giants and oversees media relations, business and internal communications, external affairs, community relations and player, alumni and family relations. She also works in collaboration with the Giants Community Fund to support the organization's flagship community program Junior Giants. In addition to managing the Club's communications strategy and community outreach, programs and initiatives, Daum has played an integral role in many of the organization's ceremonies, celebrations and awareness events including the opening of Oracle Park in 2000, Until There's A Cure Day, Strike Out Violence Day, Girls Day, Opening Day festivities, Wall of Fame inductions, World Series Trophy tours, Bochy's farewell, the BP28 Gala and bringing fans back to Oracle Park throughout the pandemic. She currently serves as co-chair of the Giants DE&I Council which has led the organization through some of its most challenging times in confronting social injustices and working to create a more diverse, equitable and inclusive workplace for Giants employees.

Daum's career in sports media and public relations spans three decades and includes stops with three professional Bay Area teams before joining the Giants, including the Golden State Warriors, San Francisco Spiders (International Hockey League) and San Jose Lasers (American Basketball League).

She is a graduate of the University of California, Davis and received her Master's in Sport Management from the University of San Francisco. Daum serves on the board of Bishop O'Dowd High School and is a member of Multiplying Good/Jefferson Awards Students In Action Bay Area Advisory Board.

Daum lives in Oakland with her husband, Rick, and has two daughters, Eleanor and Grace.



### Sara Grauf → Senior Vice President, Event Strategy & Services

Sara Grauf oversees event strategy and services for the Giants organization. She played an integral role in the production of the organization's three World Series celebrations and managed the first-ever commercial spectator program for the America's Cup. Grauf led the organization's effort to secure and produce the 2018 Rugby Sevens World Cup, which the Giants hosted at Oracle Park in July of 2018. In 2010, Grauf initiated the Giant Race, which has evolved into an annual health and wellness initiative for the club, operating in four cities and drawing 20,000 participants to the San Francisco events. In addition to her event responsibilities, Grauf oversees the club's spring training operations and is engaged in open space design and programming for the Mission Rock development.

Grauf began her career with the Giants 22 years ago, interning for the club's community relations department. She is a graduate of the University of California, Berkeley, Past International President of the International Live Events Association, a member of the Board of Directors for Leadership San Francisco and serves on the board of Experience Scottsdale and the marketing committee for San Francisco Travel.

Grauf lives in Walnut Creek with her husband, Dietmar, and their sons, Kyle and Brady.



### Jose Martín >>> Senior Vice President & Chief People Officer

Jose Martín is entering his fourth season leading the club's global Human Resources function. He brings over 25 years of progressive human resources experience distinguishing himself as a global multifaceted executive who works in close partnership with Leadership teams to develop and operationalize creative people strategies and initiatives. He's held senior global roles at the United States Olympic Committee, Yelp, Electronic Arts (EA) and Adobe, where he was a principal architect in shaping global talent management systems and mission-driven cultures, and oversaw the integration of numerous company acquisitions.

A graduate from the School of Business at San Francisco State University, Martín lives in San Francisco with his wife, Nicole, daughter, Dahlia and son, Sebastian.



### Lisa Pantages → Senior Vice President & Chief Financial Officer

Lisa Pantages enters her 20th season with the Giants organization and currently serves as Senior Vice President & Chief Financial Officer overseeing the company's financial affairs. She joined the company in 2003 as the Vice President of Finance after 16 years at Deloitte & Touche in its San Francisco office serving such clients as the Giants, the San Francisco 49ers, and the MLB Authentication program. As a member of Deloitte's team, she worked with the Giants CFO in the efforts to secure financing to save the team from moving to Tampa in 1993. She spent her first 11 seasons overseeing the daily financial operations of the club and its affiliates, including all general accounting activities, financial reporting, budgets and payroll.

Pantages serves as the Treasurer of the Giants Community Fund and a member of the Board of Directors of The Marine Mammal Center in Sausalito.

The fourth generation San Franciscan is a graduate of San Francisco State University with both a Bachelors in Accounting and Masters in Business Administration – Finance.



### Jason Pearl → Senior Vice President & Chief Business Development Officer

Jason Pearl, in his 30th season with the Giants, oversees the organization's business development efforts. He works cross-departmentally to consider and pursue business opportunities with a specific focus on corporate marketing partnerships, the Mission Rock real estate development, the G-Tech investment portfolio and other non-traditional revenue generating programs.

The San Rafael, CA native started his career with the Giants in the ticket office in 1993, before moving his focus to corporate sponsorship within the marketing department in 1994. He played an integral role in developing the original naming rights agreement with Pacific Bell as well as the creation of the Winner's Circle sponsorship model as part of the funding strategy to build the privately financed ballpark. More recently, Pearl led the negotiations on the new 20-year naming rights agreement with Oracle that began in 2019. In addition to his business development responsibilities, he oversees the organization's Hispanic marketing, broadcast and outreach efforts, and the business relationship with the team's flagship radio station, KNBR.

Pearl has been a longtime supporter of the non-profit social enterprise, Juma Ventures, and currently serves as Vice Chairman of Juma's National Board of Directors.

A 1991 graduate of Cornell University, Pearl lives in San Francisco with his wife, Nikki, daughter, Ella, son, Ruben and their two dogs, Redmond and Juniper.

## ADMINISTRATION Stephen Revetria → President, Giants Enterprises

Stephen Revetria oversees the strategy and vision of Giants Enterprises. In his role, he is responsible for developing new ventures beyond the Major League Baseball franchise in addition to increasing the visibility and use of Oracle Park, Pier 48, The Gotham Club, Giants Maritime Services and projects that leverage the organization's resources and capabilities. Currently in his 23rd year, he remains focused on the creation of larger-than-life experiences for millions through increasing overall visibility and the strategic creation of new revenue streams and business endeavors.

Under Revetria's leadership, Giants Enterprises has received international recognition for the execution of its programming during the 2007 All-Star Game and the 2010, 2012 & 2014 World Series, including, the Official World Series Galas and downtown ticker-tape parades among others. He also played an integral role in the development and creation of the first dedicated full-time events team at a Major League venue.

In July 2018, Giants Enterprises hosted Rugby World Cup Sevens at Oracle Park, marking the first time this tournament was held on American soil. The tournament featured 40 teams from 28 countries, making it the largest rugby event ever to be held in the U.S. Over the course of the tournament, more than 100,000 fans poured into Oracle Park, making it the highest-attended rugby event in U.S. history.

Revetria serves on a number of industry Boards including the Executive Committee of U.S. Travel Association; Chairman of Meeting Professionals International; as a member of the U.S. Department of Commerce Travel and Tourism Advisory Board and a Trustee at the University of San Francisco.

In April of 2020 Revetria was appointed by Governor Newsom to serve on California's Task Force on Business and Jobs Recovery which focused on the long-term recovery of the state during COVID-19.

Revetria is the recipient of the 2021 Catholic Charities Faith in Action Award, the organization's highest honor in recognition of his leadership and longstanding devotion to the community. In addition to the numerous industry awards, Revetria received the prestigious Hotel Council of San Francisco's Peter Goldman Award of Excellence in 2016.

Revetria is also a past-Chair of the San Francisco Travel Association as well as the Meeting Professionals International Foundation and past-President of the International Special Events Society of Northern California and The Guardsmen of San Francisco.

Revetria lives in San Francisco with his wife, Elizabeth and their two children.

#### **GIANTS ENTERPRISES**



**ENTERPRISES** 

Dedicated to the curation and development of new ventures complementing the San Francisco Giants baseball franchise, Giants Enterprises delivers larger-than-life experiences to millions at Oracle Park and beyond.

Through creativity, can-do management and top-tier venues, they make bold things happen, from private dinners, meetings and receptions in their iconic spaces to glob-al-scale public events throughout San Francisco. Notable events have included the 34th America's Cup, Rugby World Cup Sevens, sold-out public concerts and the annual Giant Race series. Giants Enterprises also operates a daily tourism program at Oracle Park and the Gotham Club, the first private social club in professional sports.

At the intersection of sports, entertainment, meetings, events, tourism and hospitality, Giants Enterprises provides the rare collaboration of people and places to create Giant impressions. For more information, visit www.giantsenterprises.com



### Bill Schlough → Senior Vice President & Chief Information Officer

Since Bill Schlough's arrival in 1999, the Giants have been recognized as one of the most innovative teams in sports, playing a pioneering role in the world of mobile connectivity, video, ticketing and payment systems. The Giants were the first team to provide free Wi-Fi to all fans beginning in 2004, and Oracle Park is currently the home of the third largest and first 4K-capable video board in MLB. Schlough's IT team has also supported the baseball operation in implementing an array of proprietary analytic tools that helped the team secure three World Series titles in recent years.

In addition to his technology leadership responsibilities in San Francisco, Schlough served as Interim President and subsequently Chairman of the Giants' Class-A San Jose affiliate, ultimately overseeing the team's recent sale after a decade at the helm.

An Olympic enthusiast, Schlough assisted in crafting the technology vision and operations plans for San Francisco's bids to host the 2012, 2016 and 2024 Olympic Games. His event experience includes assignments at the 1994 World Cup along with Olympics in Atlanta, Salt Lake, Torino, PyeongChang, and Beijing. Previously, he worked as a consultant with Booz-Allen & Hamilton and EDS.

Schlough serves on the board of Junior Achievement of Northern California and is an avid supporter of Junior Giants, raising over \$150,000 through speaking appearances and other fundraisers. Schlough was inducted into CIO.com's CIO Hall of Fame in 2017, was named Trace3's 2016 CIO Outlier of the Year, InformationWeek's 2012 IT Chief of the Year, and is a Sports Business Journal "Forty Under 40" honoree.

A San Francisco native and Ironman triathlete, Schlough holds a Mechanical Engineering degree from Duke University and an MBA from the Wharton School. He resides in Los Altos with his wife, Erin, and sons, Xavier and Quinlan.



### Russ Stanley → Senior Vice President, Ticket Sales & Services

Russ Stanley, who enters his 33rd season with the San Francisco Giants, is responsible for the ticket sales and fulfillment of all events at Oracle Park and Spring Training games at Scottsdale Stadium. Stanley and his All-Star ticketing team have been pioneers in sports ticketing. They were the first to develop and implement a team sponsored, online secondary market website called the Double Play Ticket Window. They also introduced a Dynamic Pricing model which is common place today in professional sports and other demand-based businesses. Russ' team also employed the first client retention team in 2000 and that group remains mostly intact providing stellar customer service for our best customers. The team also orchestrated a 530-game consecutive sell-out streak beginning October 2010 running into July of the 2017 season.

Stanley and his team of sales, operations, client relations, and luxury suites staff have implemented many progressive ideas that are designed to continually improve the fan experience at Oracle Park and Scottsdale Stadium. His team continues to stay focused on adapting to the latest mobile ticketing technology. Under Stanley's leadership, his team continues to set the bar for the sports ticketing industry.

In addition to his Giants duties, Stanley serves on the board of the American Heart Association, San Francisco State University, and San Mateo Police Activities League. The San Francisco State graduate spent eight years at Marine World Africa USA before embarking on his Giants career in 1989.



#### Amy Tovar → Senior Vice President & General Counsel

Amy Tovar serves as Senior Vice President & General Counsel for the Giants, providing counsel to all departments within the organization. Entering her seventh season, she handles a wide range of legal matters involving business transactions, litigation, intellectual property, real estate, and other initiatives. She is a member of the Giants' DE&I Council and is the Executive Sponsor for Momentum, the Giants' women's network.

Prior to joining the Giants, Tovar served in the Obama Administration at the Department of Transportation and worked as a litigator at Munger, Tolles & Olson in San Francisco. She currently sits on the California ChangeLawyers Board of Directors. She is on the Board of Directors of the California ChangeLawyers and the Lawyers' Committee for Civil Rights of the San Francisco Bay Area.

A Peninsula native, Tovar attended Stanford University and Stanford Law School, and now lives in Burlingame with her husband, Ben, and children, Jack and Carolina.

SFGIANTS.COM





### Matt Chisholm → Vice President, Media Relations

Matt Chisholm is entering his 15th season with the Giants and oversees baseball communications, day-to-day baseball information, media relations, broadcasting services and Hispanic outreach and communications.

Chisholm has spent 19 years in Major League Baseball including an internship with the Giants in 2004 and four years with the Colorado Rockies in their media relations department from 2005-08. Prior to his start in Major League Baseball, he worked for a year for the Sonoma County Crushers, an independent baseball team in Sonoma County, and he spent a year in Sonoma State's Sports Information Department after graduating from SSU in 2002 with a degree in Communications.

The Petaluma, CA native makes his home in Novato, CA along with his wife, Liz and two kids, Luke and Charlotte.



### Paul Hodges >>> Vice President, Content & Entertainment

Paul Hodges III serves as the Vice President in charge of Content and Entertainment and oversees SFG Productions, Design Studio, Photography and Live Experience and Ballpark Entertainment. The Content and Entertainment department is responsible for all aspects of content, from design to video, which also includes overall strategy, creative, technical and workflow. Additionally, Hodges oversees the Entertainment and the ballpark experience.

Over Paul's career he has received 15 Local Emmys for excellence from the San Francisco/ Northern California Chapter of The National Academy of Television Arts & Sciences.

Hodges graduated from San Francisco State University and lives in Hayward with his wife, three kids, Eleanor, Makenna and Paul IV.



### Rocky Koplik >>> Vice President, Business Analytics

Rocky Koplik is now in his 24th season with the Giants. He is responsible for defining the strategic priorities and leading the day to day execution for Business Analytics.

The business unit provides analytic and strategic support across the full business side of the enterprise. Areas of influence and responsibility include data infrastructure, reporting, research and consumer insights, predictive analytics, customer segmentation, strategic planning, and internal consultation.

Koplik lives in the Outer Sunset neighborhood of San Francisco with his wife and two children. He is an active member of the community, recently serving on the board for Horizons, which provides summer education programming to underserved students, and currently acts as PTA Treasurer for a SFUSD elementary school.

A New York native, Koplik graduated from Cornell University with a degree in Economics.



### Lan Huynh Lee ➤ Vice President, Human Resources

Lan Huynh Lee is entering her 12th season with the San Francisco Giants. In her role, Lan leads the development and execution of the organization's people operations strategy and programs. She oversees a people operations team responsible for talent acquisition, employee engagement, workforce planning and HR technology. Lan has been a member of the Giants DE&I Council since 2017 and currently serves as the Chief of Staff working alongside 26 Council members to create a more diverse, equitable and inclusive workplace for all employees.

Prior to joining the Giants, she worked for five years at Mercer in San Francisco consulting on human capital engagements across various industries including technology, healthcare, tax-exempt and retail. Lan graduated from the University of California, Berkeley with a Business Administration degree from the Haas School of Business and currently resides in San Francisco with her husband, Lawrence, and their two children, Harper and Haves.



### Ken Logan → Vice President, Information Technology

Ken Logan is entering his 26th season with the San Francisco Giants. As Vice President of Information Technology, Logan oversees an IT team responsible for implementing and supporting a wide array of innovative technical systems for the front office, Oracle Park and Spring Training facilities.

Prior to joining the Giants, Logan worked for the San Jose Arena and the Santa Barbara Foresters Baseball Club. The 2015 winner of San Francisco Business Times and Silicon Valley Business Journal's C10 of the Year – Rising Star Award. In 2019 Logan was nominated by his peers and was co-awarded the Sprinkles of Love Award. Named in honor of late front office employee Anita Sprinkles, the award is considered the "Willie Mac Award" of the Giants front office and recognizes individuals for dedication to their job and the organization, belief in the power of teamwork and cheerful enjoyment of life. An alum of the San Mateo County Leadership Program and San Carlos Little League volunteer. Logan is a graduate of the University of California, Santa Barbara.



### Alexis Lustbader → Vice President, Guest Services

Alexis Lustbader is entering her 17th year with the San Francisco Giants. In her role, she leads and supports the Guest Services event staff at Oracle Park who play a collaborative and integral role within the Ballpark Operations team with the goal to deliver the highest quality experience to all guests at events and on game days. Alexis began her career with the Giants managing the Ballpark Tours program within Giants Enterprises. During which time she contributed to the creation of initiatives such as Educational Tours and Distance Learning. Alexis has been a member of the Giants Diversity, Equity & Inclusion Council since 2017. In July 2020, she became co-chair of the Employee Resource Group committee, which focuses on the support of employees' sense of community and belonging within the Giants.

Alexis graduated from San Francisco State University with a degree in Hospitality Management and recently earned a Human Resources Management Certificate from Cornell University. She resides in Livermore with her husband Jason and their Pembroke Welsh Corgi, Ivy.



### Roscoe Mapps → Vice President, External Affairs

Roscoe Mapps is entering his seventh season with the San Francisco Giants working in communications, community relations, government relations, and on the Mission Rock development project. Roscoe is a Co-Chair of the Giants' Diversity, Equity, and Inclusion Council and Chair of Black Excellence, the organization's professional Black employee resource group. Roscoe joined the Giants after leading several successful electoral campaigns including the effort to earn voter approval of the Mission Rock project - the exciting 28-acre mixeduse waterfront neighborhood currently under construction just south of Oracle Park and McCovey Cove.

From 2008 through 2012 Roscoe served as Regional Field Director and Deputy Campaign Manager for ONE, a global movement to end extreme poverty and preventable diseases. Prior to political campaigns Roscoe was a recruiter at a Fortune 500 company and studied political science at Texas A&M University.

Roscoe currently sits on the Board of Directors at SPUR, a public policy nonprofit organization; and serves on the Board of the Directors for the San Francisco AIDS Foundation, a nonprofit focused on health, wellness, and social justice for communities most impacted by HIV.



### Joey Nevin → Vice President, Giants Enterprises

Joey Nevin joined the Giants in 2007 and is currently responsible for leading the sales, marketing and development efforts related to all public & private programming throughout the year at Oracle Park, Lot A and Pier 48. Nevin's team also manages the Giants Maritime Division, Ballpark Tours Department, The Gotham Club and The Giant Race Series.

A native San Franciscan, Nevin currently serves on the Board of Directors for the San Francisco Travel Association, the Global Board of Trustees of Meeting Professionals International and Board of Regents at his alma mater, Sacred Heart Cathedral Preparatory. He is also a Past-President of both Meeting Professionals International (Northern CA Chapter) and Hibernian Newman Club of San Francisco.

Beginning in 2021, he also serves as the Senior Advocate of the Families with Special Needs Employee Resource Group at the Giants. Nevin is a graduate of the University of San Diego and also received a Master's Degree in Sport Management from the University of San Francisco.

Nevin resides in San Francisco with his wife and three children.

SFGIANTS.COM



### Julian Pancoast → Vice President, Development

Julian Pancoast is in his sixth season with the Giants. As Vice President of Development, Julian is responsible for managing Mission Rock, a partnership with the City of San Francisco that includes a mixed-use neighborhood just south of the ballpark with over eight acres of parks, 40% affordable housing, and 3.5 million square feet of commercial and residential development. Julian leads the Giants' day-to-day development activities and represents the Giants interests in all aspects of the project.

Prior to joining the Giants, Julian devoted himself to building sustainable communities in other parts of San Francisco, including Treasure Island and the former site of Candlestick Park. Julian received is bachelor's degree in Psychology from the University of British Columbia in Vancouver, Canada and master's degrees in Architecture and Real Estate Development from Columbia University in New York. He currently serves on the Property Development Advisory Committee for the Oregon Museum of Science and Industry (OMSI) and the Board of Mission Rock Utilities, the district-wide provider of thermal energy and recycled water for Mission Rock.

Julian loves exploring new places, eating lovingly-prepared meals, making beautiful things, and acting silly with his wife Liz and their daughter Laurel. They live in Portland, Oregon, with their three chickens: Bok Choy, She-Ra and Gato.



### Tinie Roberson → Vice President, Security

Emma "Tinie" Roberson-Yertzell is entering her 29th season with the Giants Ballpark Operations Team. Roberson-Yertzell began her career as a seasonal Giants security officer in 1990. As a student, she worked part-time as a security officer ascending through the ranks, promoted to Security Manager in 1993, then to the position of Senior Director of Security in 2003. Roberson-Yertzell monitors safety and security and oversees 150 Event Staff Employees and 20 Year-Round Security Officers.

Along with certifications from FEMA and the Department of Homeland Security, Roberson-Yertzell has both experience in the private and public sector of security and is certified in the state of California as a Private Patrol Operator (PPO). Roberson-Yertzell is also a proud member of National Organization for Women (NOW), Women in Security (WIS), National Center for Spectator Sports Safety and Security (NCS4), and the American Society for Industrial Security (ASIS).

Born and raised in San Francisco and the youngest of ten children, Roberson-Yertzell currently resides in Pacifica with her husband Jim and their Chocolate Labrador, Benji Bear.



### Chris Rossi → Vice President, Finance

Entering his second season with the San Francisco Giants, Chris Rossi oversees all day to day financial activities including accounting, financial planning and analysis, taxes, cash management, accounts payable, and payroll.

Chris has over 25 years of finance experience across a variety of industries ranging from high tech (Advanced Micro Devices), retail (Safeway), e-commerce (Rodan & Fields), and others. His key areas of focus have been analysis, operational finance, and strategy.

Chris is a graduate of UC Berkeley and a long time Giants fan. He and his wife Lisa live in Piedmont and have two children, Alan and Alexa.



### Bryan Srabian → Vice President, Brand Development & Digital Media

Bryan Srabian enters his 26th season with the San Francisco Giants, currently serving as the VP of Digital Media & Brand Development. He leads the Giants social media team, in addition to playing a key role in developing marketing and advertising concepts. He also oversees the Ballpark App, the official app of Oracle Park.

Srabian first interned with the Giants in 1995, while attending Santa Clara University, and has had a variety of roles with the organization during his tenure.

He and his wife, Selena, stay busy with their three boys, George, Henry and Joseph Francisco.



### Gene Telucci → Vice President & General Manager, Oracle Park

Gene Telucci is entering his 41st season in the Ballpark Operations Department. Telucci began his career with the Giants in 1976 putting himself through school as a part-time ticket taker. Telucci assists in overseeing the day-to-day operation of Oracle Park which entails maintenance, security, groundskeeping, parking and engineering. Telucci also manages the budget for the ballpark operations department.

Telucci is a native San Franciscan and lives with his wife, Chrissy, in South San Francisco. They have one grown son, Joey, who resides in San Francisco.



#### Jeff Tucker → Vice President, Ticket & Premium Revenue

Entering his 27th season with the Giants, Jeff Tucker is responsible for all aspects of ticketing and premium revenue including, Season Tickets, Group Tickets, Luxury Suites, Premium Seating, and Club Experiences.

Tucker began his career in Ticket Sales then explored the team's Public and Private Event business during his five years in Giants Enterprises. Over the last decade he has been an innovator in creating and developing premium spaces at Oracle Park, including: Dockers' Deck, Anchor Brewing Suite, Vintner's Suite, and Lexus Lounge.

Tucker and his team's latest endeavor, the Cloud Club, is an innovative premium. The Cloud Club allows clients to purchase and manage hospitality needs in a simple and flexible manner, while providing an all-inclusive experience. As the sports hospitality landscape continues to evolve, Tucker and his team are at the forefront, pioneering creative product solutions.

He is a native San Franciscan and currently resides in the city with his wife, Bridget, and their two daughters.



### Willie Mays ➤ Assistant to the President

Regarded by many as the best all-around player in baseball history, Willie Mays returned to San Francisco in 1986 and now enters his 36th season in the Giants' front office. In 1993, in one of his first public statements after assuming ownership of the team, former Giants President and Managing General Partner Peter Magowan announced that the franchise was signing Mays to a lifetime contract.

Magowan also announced in 1997 that the front entrance of the club's new ballpark would feature a world-class statue of Mays and the official address of the park would be 24 Willie Mays Plaza. The 90-year-old Mays serves as a Giant emissary. He visits the Giants' minor league teams, as well as Spring Training camp and attends nearly every single Giants home game during the season. The Westfield, AL native also makes appearances on behalf of the club at a variety of civic and charitable events throughout the Bay Area for the Giants Community Fund. He has also made generous contributions to needy children throughout the country through his own Say Hey Foundation charity.

During his 22-year Major League playing career, Mays was named Most Valuable Player twice, 11 years apart, first as a New York Giant and then as a San Francisco Giant. He holds the all-time record for putouts by an outfielder, with a career total of 7,095. He compiled 3,283 hits, won 12 Gold Gloves and appeared in 24 All-Star games. He was third on the all-time home run list with 660 until 2003 when his godson, Barry Bonds, passed him. His career batting average was .302 and for eight consecutive years, he drove in more than 100 runs a season. The "Say Hey Kid" was inducted into the Hall of Fame in 1979, the first year of his eligibility (the ninth player to make it on his first try). Mays' uniform number, 24, has been retired by the Giants, as he remains the franchise leader in games played (2,857), at-bats (10,477), runs (2,011), hits (3,187), doubles (504), home runs (646), total bases (5,907) and extra base hits (1,289). He was named team captain of the Giants prior to the 1961 season by manager Alvin Dark.

Mays was presented with the Presidential Medal of Freedom by President Barack Obama in 2015. He joined fellow Hall of Famers Ernie Banks, Yogi Berra and Stan Musial as the only baseball players who have been awarded the Medal of Freedom. Mays has also received numerous honors as one of the premier athletes of the past 100 years. *The Sporting News* ranked him second only to Babe Ruth among the 100 greatest baseball players of the 20th century. ESPN listed him as eighth in their ranking of the top 50 athletes of the century. In 2003, former Governor Gray Davis appointed Willie Mays to the State Board of Directors of the California African American Museum. He spent part of his 85th birthday aboard cable car No. 24, which was dedicated to him.

He is the spokesperson for The Institute on Aging in San Francisco as well as the President and CEO of the Say Hey Foundation, supporting underprivileged youth. He is also a member of the Concordia Club. Mays has received honorary degrees from Dartmouth, Miles College, Ohio State University, San Francisco State and Yale University.

Mays makes his home in Atherton.



### Barry Bonds → Special Advisor

Barry Bonds serves as a Special Advisor to the CEO. Bonds represents the organization at various community and organizational events in San Francisco. He also attends the Giants' Spring Training Camp in Scottsdale, AZ and works with the organization's young players.

Bonds signed with the Giants in 1993 and spent his final 15 Major League seasons in a San Francisco uniform, compiling a .312 batting average with 381 doubles, 41 triples, 586 home runs and 1,440 RBI in 1,976 games. He can be found throughout the SF-era record books, ranking in the top 10 for batting average (first), games (third), at-bats (third - 6,263), runs (first - 1,555), hits (third - 1,951), doubles (first), triples (fourth), home runs (first), RBI (first), stolen bases (first - 263) and walks (first - 1,947).

Bonds won seven NL MVP awards, eight Gold Glove awards and received 14 All-Star selections during his storied 22-year Major League career with the Pittsburgh Pirates (1986-92) and San Francisco Giants (1993-2007). He was a two-time winner of the National League batting title and the lone member of baseball's 500 homer-500 steal club holds Major League Baseball's all-time records for home runs (762) and walks (2,558).

Bonds' impressive resume also includes baseball's single-season records for home runs (73 in 2001), walks (232 in 2004), intentional walks (120 in 2004), on-base percentage (.609 in 2004) and slugging percentage (.863 in 2001).

In 2018, the Giants retired Bonds' uniform number 25. Bonds joined an elite group of New York and San Francisco Giants players as the 12th player to receive this honor.



### Bruce Bochy → Special Advisor

Bruce Bochy is in his third year as a Special Advisor after retiring from 25 seasons as a big league manager following the 2019 season. During his 25-year managerial career he compiled 2,003 victories, the 11th-most by any manager in MLB history, and his 4,032 games managed are the seventh-most in MLB. He's the only manager in MLB history to win 900-plus games with multiple franchises, winning 951 games with San Diego and 1,052 with San Francisco, the second-most managerial wins by a Giants manager behind Hall of Famer John McGraw. Bochy managed four All-Star teams (1999, 2011, 2013, 2015) and was a member of the All-Star coaching staff eight times: 1997, 1999, 2001, 2007, 2010, 2011, 2013, 2015. In 2011, he was the skipper for the MLB All-Stars in Taiwan.

Named the 38th manager in Giants franchise history, and 16th in San Francisco annals on October 27, 2006, Bochy guided the Giants to three World Series titles in 2010, 2012 and 2014. The Giants' championship in 2010 was their first in San Francisco history (since 1958) and their first overall since the New York Giants won in 1954. Overall, Bochy led his teams to four Pennants and three World Series championships with his teams posting a 44-33 (.571) record in postseason play.

Prior to joining the Giants' organization, Bochy was the manager of the San Diego Padres from 1995-2006. To this day, his 951 victories with the Padres are the most in franchise history. Bochy became the first Padres skipper to earn NL Manager of Year honors when he led the 1996 club to their first NL West title since 1984. Overall, Bochy logged a 24-year affiliation with the Padres organization from 1983-2006. He was named Padres manager on October 21, 1994.

The former catcher spent parts of nine Major League seasons with Houston (1978-80), New York-NL (1982) and San Diego (1983-87) and compiled a lifetime .239 batting average with 26 home runs and 93 RBI in 358 career games. He made his big league debut on July 18, 1978 in an Astros uniform, going 2-for-3 at Shea Stadium.

Born in Landes de Bussac, France on April 16, 1955, Bochy is one of eight Major Leaguers to be born in France, where his father, Sgt. Major Gus Bochy, was stationed as a U.S. Army NCO at the time. He graduated from Melbourne (FL) High School and attended Brevard Community College for two years on a partial scholarship, winning a state championship in 1975. He decided to turn pro when he was drafted in the first round (24th overall) by the Astros in 1975

Bochy and his wife, Kim, reside in Nashville and have two sons, Greg and Brett, and three grandchildren, Braxton Douglas, born Jan. 24, 2018 and Maddox Melrose born Feb. 25, 2020 to Greg and McKenna and Blakely Grace, born Aug. 4, 2018 to Brett and Kelsey.

Greg spent several seasons playing minor league baseball in the Padres system. Brett was drafted by the Giants in 2010 and was called up to the Majors on Sept. 2, 2014, making Bruce the eighth manager in MLB history to manage his own son. On Sept. 13, 2014, Bruce became the first manager to give the ball to his son coming out of the bullpen.



### Will Clark >>> Special Assistant

Longtime Giants icon Will Clark joined the Giants front office in January 2009. In his role, the six-time All-Star first baseman represents the organization at various in-season and off-season community and organizational events in San Francisco. He also attends the Giants Spring Training Camp in Scottsdale, AZ and visits several of the Giants' minor league teams each year. Clark, who brings the experience of a 15-year Major League playing career to the Giants, previously worked as an advisor to the Arizona Diamondbacks' coaching staff in spring training from 2004-2008.

Drafted by the Giants in the first round (second overall pick) of the 1985 June draft, Clark spent his first eight big league seasons in a San Francisco uniform, compiling a .299 batting average with 176 home runs and 709 RBI in 1,160 games. One of the best clutch hitters of his time, Clark hit over .300 on 10 occasions. In 1988, he became the first Giants player to drive in 90 or more runs in consecutive seasons since Bobby Murcer in 1975-76. He had one of his finest seasons in 1989, when he batted .333 with 111 RBI, and finished second in the NL Most Valuable Player voting to Giants teammate Kevin Mitchell. He was, however, named MVP of the '89 NLCS, after batting .650 with a pair of homers and eight RBI, helping San Francisco defeat Chicago four-games-to-one.

One of the premier first basemen in the National League during his time with San Francisco, Clark was also an outstanding defensive player, winning a Rawlings Gold Glove in 1991. The New Orleans, LA native owned a .303 lifetime average with 284 home runs and 1,205 RBI over 1,976 career games for the Giants (1986-1993), Rangers (1994-98), Orioles (1999-2000) and Cardinals (2000).

Clark, who was a two-time All American at Mississippi State University, was the winner of the Golden Spikes Award as the country's top collegiate player in 1985, hitting .420 with 25 home runs and 77 RBI in 65 games. He was inducted into the inaugural class of the College Baseball Hall of Fame in 2006 and was inducted into the Mississippi Sports Hall of Fame in 2008.

Will and his family are heavily involved in supporting and giving back to the Autism community. He has worked closely with the Giants in creating and supporting the annual Autism Awareness special event at Oracle Park.

He resides in Prairieville, LA with his wife, Lisa, and their son, Trey, and daughter, Ella.

Clark's No. 22 is scheduled to be retired by the Giants in a ceremony on July 30, 2022.



### Orlando Cepeda → Community Ambassador

Orlando Cepeda, who was inducted into the Baseball Hall of Fame in 1999, is recognized nationally for his humanitarian efforts as an ambassador for baseball and the San Francisco Giants. He begins his 27th season as a community representative for the team and is a member of the Giants Community Fund Advisory Board.

In his current role, the "Baby Bull" visits hospitals, senior centers and inner-city schools in the Bay Area and throughout the United States, speaking to "at-risk" children about the dangers of drugs and alcohol. The 84-year-old Ponce, P.R. native also serves as the honorary spokesman for the Crohn's & Colitis Foundation of America, Meals on Wheels San Francisco and the Curry Senior Center.

A lifetime .297 hitter with 379 home runs and 1,364 RBI during his 17-year playing career with the Giants, Cardinals, Braves, A's, Red Sox and Royals, Cepeda hit a home run against the Dodgers in his very first Major League game April 15, 1958. He went on to win 1958 Rookie of the Year honors, the 1966 Comeback Player of the Year award, the 1967 NL Most Valuable Player trophy and 1973 Designated Hitter of the Year laurels. He appeared in three World Series, was a six-time All-Star and hit over .300 nine times in his career.

On July 25, 1999, Cepeda was inducted into the Baseball Hall of Fame during ceremonies in Cooperstown, NY. He became only the second Puerto Rico native to enter the Hall, joining Roberto Clemente. Two weeks earlier on July 11, 1999, Cepeda had his uniform No. 30 retired by the Giants during ceremonies at Candlestick Park. As one of the 12 players in the Giants' 136-year history to have their jersey number retired, he joins Willie Mays, Willie McCovey, Juan Marichal, Gaylord Perry and Barry Bonds as the only six San Francisco players to receive such an honor.

In 1993, the Baby Bull was also inducted into the Puerto Rico Sports Hall of Fame, while in 1999, he was elected to the Missouri Sports Hall of Fame for his great years with the St. Louis Cardinals which followed his tenure with the Giants. In 2004, he was one of four men to receive the Major League Baseball Players Alumni Association's Achievement Awards, the MLBPAA's highest alumni honor. He was joined by Jim Bunning, Al Kaline and Roger Maris.

Orlando and his wife, Nydia, reside in Concord, CA. He has four sons — Orlando Jr., Carl, Malcolm and Ali Manuel, and several grandchildren.



### Dave Dravecky → Community Ambassador

Former San Francisco Giant pitcher Dave Dravecky currently serves as a community ambassador for the team. In his role, Dave represents the organization at a number of community and organizational events in San Francisco and the Bay Area. He also attends Giants Spring Training Camp in Scottsdale, AZ, and enjoys representing the organization all over Northern California at various speaking engagements and alumni appearances.

Dravecky was an All-Star with the San Diego Padres in 1983, and was traded to the Giants in 1987. Winner of the 1989 Willie Mac Award, Dravecky's story is both touching and inspiring. After discovering a cancerous tumor in his pitching arm in October of 1988, Dave battled back and returned to the majors in August of 1989. After winning his first start, his humerus bone snapped just five days later while throwing a pitch in the 6th inning. The doctors discovered another mass in his left arm, and Dravecky was forced to retire from baseball. After two more surgeries in the next two years, Dravecky's left arm and shoulder were amputated.

Dravecky is currently a motivational and inspirational speaker, author, and proud grand-father. He and his wife, Jan, reside in Arizona to be closer to their family as well as the spring training home of the Giants.



### Jeffrey Leonard → Community Ambassador

Jeffrey Leonard joined the San Francisco Giants front office as a Community Ambassador, prior to the 2014 season. In his role, the two-time All-Star outfielder represents the organization at various in-season and offseason community and organizational events in San Francisco. He also attends the Giants Spring Training Camp in Scottsdale, AZ to attend several organizational events.

Leonard, a 14-year Major League veteran played for the Giants from 1981-88, compiling a .275 batting average with 139 doubles, 24 triples, 99 home runs and 435 RBI in 789 games. His .275 average as a Giant ranks ninth in the SF-era record books and his 115 stolen bases rank seventh.

Nicknamed "HacMan" after the popular video game PacMan, Leonard was known for his "one flap down" routine, running around the bases after hitting a home run with one arm hanging motionless at his side. He had one of his finest seasons in 1987, when he batted .280 with 19 home runs and was named to the National League All Star team. He was named MVP of the '87 NLCS, after batting .417 with four homers and five RBI, despite San Francisco losing the series to St. Louis four-games-to-three.

The Philadelphia, PA native owned a .266 lifetime average with 144 home runs, 614 runs scored and 723 RBI over 1,415 career games for the Dodgers (1977), Astros (1978-81), Giants (1981-1988), Brewers (1988) and Mariners (1989-90).

Leonard, who currently lives in the Greater Bay Area, is heavily involved in youth sports. He has his own organization, "Hac-Man Baseball," centered around youth baseball but supporting kids of all ages.







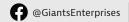




Giants Enterprises is dedicated to the curation and development of new ventures complementary to the San Francisco Giants franchise by delivering larger-than-life experiences to millions at Oracle Park and beyond.

When it comes to making memories, Giants Enterprises believes in being bold as illustrated by past programming including notable sports events such as the 34th America's Cup, 2018 Rugby World Cup Sevens and the annual Giant Race Fitness series. Along with sold out public concerts, exclusive private events (dinners, off-site meetings & receptions) at 15 iconic Park venues, inside 2 transformable spaces on the Park's edge and on 2 luxury yachts, Giants Enterprises operates the daily Tourism program at Oracle Park as well as The Gotham Club (the first private membership, year-round social club in professional sports).

At the intersection of sports, entertainment, meetings, events, tourism and hospitality, Giants Enterprises provides the rare combination of people and places to create Giant impressions for locals and visitors from around the world. For more information, please visit giantsenterprises.com.









### **PRIVATE EVENTS**

When you're all in for a one-of-a-kind event, you can't beat the venues, views and vintage charm of "baseball's perfect address." Oracle Park, home of the San Francisco Giants, offers a diverse array of flexible event spaces, sweeping views of the Bay and insider access to an exclusive landmark. Make memories with a VIP ticket inside the home of World Series champions.





### **ON THE WATER**

Make a splash and charter one of our premier luxury yachts out on the Bay. Conveniently docked at Pier 40, just steps away from Oracle Park, our Giants Maritime fleet offers unforgettable on-the-water experiences crafted to impress. From game day outings and casual luncheons on the spacious California Spirit to intimate sunset dinner cruises aboard the Diamond Seas, guests can cruise in style while enjoying sweeping views of the City and San Francisco Bay.

# OUTDOOR & OPEN-AIR VENUES -

With in-person gatherings returning, we have developed a number of new, exclusively outdoor and hybrid indoor / outdoor venues guaranteed to make a Giant impression. Seamlessly flow through our iconic openair locations with exceptional views, amenities and activation opportunities.







# DIGITAL/HYBRID/LIVE EXPERIENCES

Reimagine digital engagement opportunities and let our event experts transform Oracle Park into an enticing backdrop for broadcast capture, filming and sensory inspiring imagery. Whether a program is virtual, hosted at the ballpark or a hybrid experience - Giants Enterprises has created a wide range of virtual experiences designed to increase engagement. Choose from a variety of Giants Baseball, Food & Beverage, Health & Wellness and Interactive Team Building options to create a custom digital experience designed to impress your attendees.



## **OTHER INFORMATION**

## GIANT FACTS

10,860

The amount of boys and girls that participated in Junior Giants in 2021 across 57 leagues in California, Nevada and Oregon.

The Giants Community Fund also served 3,000 players virtually through Junior Giants at Home and two new online programs: Junior Giants Spring Training and Giants on the Go.



Scottsdale Stadium

561 2022 Spring Training Schedule

562 All-Time Spring Training Results

563 English Broadcasters

560

567 Spanish Broadcasters

569 Ford C. Frick Award Winners

570 Hispanic Marketing & SFG Productions

571 Community Relations Efforts

573 Media Relations Staff

574 2022 Regular Season Schedule

### Scottsdale Stadium



The 2020 campaign marked the opening of a new clubhouse and world class training facility at Scottsdale Stadium. Nestled in the heart of historic Old Town Scottsdale and surrounded by art galleries, restaurants and boutique shops, Scottsdale Stadium has become the home of not only the San Francisco Giants and the Arizona Fall League, but also of numerous special events, festivals, concerts, and parties. Designed by the architects of Camden Yards in Baltimore, the stadium is adorned with turn-of-the-century lamps, framed antique baseball gloves, and sidewalk bricks in the shape of home plate.

Headlining Phase 1 of the Scottsdale Stadium renovations was the new multi-story clubhouse and event center on the Osborn Road side of the ballpark. The 10,000 square-foot event facility is the largest in downtown Scottsdale and is used year-round by the Giants and the City of Scottsdale. The event space currently holds the team's dining room. The Giants also utilize the space if rain keeps them from working out outside.



The new clubhouse sits at the base of the three-story, 40,000 square foot building and includes 10 televisions, plenty of comfortable seating, and mood lighting that can be changed with a flick of a switch. In the back of the building is the first floor of the two-story world-class weight room and training facility, which has views of the back field at Scottsdale Stadium, where the Giants do workouts in the spring and hold simulated games. The second floor includes a float tank for players to recover. The third floor has a lounge for players to hang out and includes two decks overlooking the stadium.

From the fan side, there is a new, expanded entrance to Scottsdale Stadium off Drinkwater Blvd that also includes a new box office. Fans also notice aesthetic changes to the ballpark in right field where there are new right field concourse bleachers with standing room decks as well as an expansion of the Charro Lodge in right field. The expanded Charro Lodge increases shade and capacity for Giants Spring Training games.

Lastly, there have been updates to the press and suite level at Scottsdale Stadium that include upgrades to the Giants administrative offices.

Phase Two of the project will bring further upgrades to fan amenities and the stadium concourses.

**OTHER INFO** 

### 2022 Spring Training Schedule

| Date     | Opponent          | Time       | TV             | Radio          | Internet     |
|----------|-------------------|------------|----------------|----------------|--------------|
| March 18 | Chicago-NL        | 7:05 p.m.  | NBCS BA        | KNBR 104.5/680 |              |
| March 19 | at Colorado       | 1:10 p.m.  |                | KNBR 104.5/680 |              |
| March 20 | at Cincinnati     | 1:05 p.m.  |                | KNBR 104.5/680 |              |
| March 21 | Milwaukee         | 7:05 p.m.  | <b>NBCS BA</b> | KNBR 104.5/680 |              |
| March 22 | Off Day           |            |                |                |              |
| March 23 | Arizona           | 1:05 p.m.  |                |                | sfgiants.com |
| March 24 | at Chicago-AL     | 1:05 p.m.  |                |                | sfgiants.com |
| March 25 | Cleveland         | 1:05 p.m.  |                | KNBR 104.5/680 |              |
| March 26 | Cincinnati        | 1:05 p.m.  | <b>NBCS BA</b> | KNBR 104.5/680 |              |
| March 27 | at Los Angeles-AL | 1:10 p.m.  |                | KNBR 104.5/680 |              |
| March 28 | at Milwaukee      | 1:10 p.m.  |                |                | sfgiants.com |
| March 29 | San Diego         | 1:05 p.m.  |                |                | sfgiants.com |
| March 30 | at Kansas City    | 3:05 p.m.  |                |                | sfgiants.com |
| March 31 | Colorado          | 1:05 p.m.  |                |                | sfgiants.com |
| April 1  | Texas             | 12:05 p.m. |                | KNBR 104.5/680 |              |
| April 2  | at Los Angeles-NL | 12:05 p.m. | NBCS BA        | KNBR 104.5/680 |              |
| April 3  | Off Day           |            |                |                |              |
| April 4  | at Oakland        | 1:05 p.m.  |                | KNBR 104.5/680 |              |
| April 5  | Oakland           | 1:05 p.m.  |                | KNBR 104.5/680 |              |

### Scottsdale Stadium Information

Location: 7408 East Osborn Road, Scottsdale, Arizona 85251

Date opened: March 6, 1992

Giants Media Relations Telephone: (480) 990-2924

Turf: Natural Grass

 $\textbf{Dimensions:} \ \mathsf{LF-360} \ \mathsf{ft.} \ \mathsf{CF-430} \ \mathsf{ft.} \ \mathsf{RF-360} \ \mathsf{ft.}$ 

Capacity: 12,000 (8,500 fixed seats; 3,500 lawn seating)

Spring Training Single Game Attendance Record: 12,258, March 15, 2014 vs. Oakland

Ticket Information: Available through tickets.com outlets, Giants' Dugout Stores, Oracle Park box

office, Scottsdale Stadium box office, sfgiants.com and sfgigantes.com.

### Spring Training Information

Media Information:

For broadcast space please contact Matt Chisholm (mchisholm@sfgiants.com), Megan Brown (mbrown@sfgiants.com), Mike Passanisi (mpassanisi@sfgiants.com) or Erwin Higueros (abiqueros @sfaiants.com)

(ehigueros@sfgiants.com).

Credentials:

All requests for spring training credentials must be submitted on Major League Baseball's online credential site: https://credentials.mlb.com. Media will need to apply on the website 24 hours in advance of each game requested.

## **Spring Training History**

| 1900   New York, New York   -   1962   Phoenix, Arizona   13-13   5th   | Year | Site                    | Record | N.L. Finish | Year | Site                | Record      | N.L. Finish |
|---|------|-------------------------|--------|-------------|------|---------------------|-------------|-------------|
| 1902   New York, New York   -   1964   Phoenix, Arizona   25-8   2nd   1903   Savannah, Georgia   -   1965   Phoenix, Arizona   12-8   4th   1904   Savannah, Georgia   -   1966   Phoenix, Arizona   15-11   3rd   1905   Savannah, Georgia   -   1967   Phoenix, Arizona   17-9   1st   1906   Memphis, Tennessee   -   1968   Phoenix, Arizona   13-17   5th   1907   Los Angeles, California   -   1969   Phoenix, Arizona   19-7   1st   1908   Martin Springs, Texas   -   1970   Phoenix, Arizona   19-7   7th   1910   Martin Springs, Texas   -   1971   Phoenix, Arizona   15-11   4th   1910   Martin Springs, Texas   -   1972   Phoenix, Arizona   15-11   4th   1911   Martin Springs, Texas   -   1972   Phoenix, Arizona   13-8   3rd   1912   Martin Springs, Texas   -   1973   Phoenix, Arizona   13-8   3rd   1913   Martin Springs, Texas   -   1974   Phoenix, Arizona   12-9   3rd   1914   Martin Springs, Texas   -   1975   Phoenix, Arizona   12-7   3rd   1915   Martin Springs, Texas   -   1975   Phoenix, Arizona   12-7   3rd   1914   Martin Springs, Texas   -   1976   Phoenix, Arizona   17-7   7th   1915   Martin Springs, Texas   -   1976   Phoenix, Arizona   11-15   10th   1916   Martin Springs, Texas   -   1978   Phoenix, Arizona   11-15   10th   1916   Martin Springs, Texas   -   1979   Phoenix, Arizona   14-12   7th   1918   Martin Springs, Texas   -   1980   Phoenix, Arizona   14-12   7th   1919   Gainsville, Florida   -   1981   Phoenix, Arizona   14-12   1st   1920   San Antonio, Texas   -   1982   Scottsdale, Arizona   14-13   1st   1921   San Antonio, Texas   -   1983   Scottsdale, Arizona   14-13   1st   1922   San Antonio, Texas   -   1985   Scottsdale, Arizona   14-14   1th   1924   Sarasota, Florida   -   1985   Scottsdale, Arizona   14-14   1th   1924   Sarasota, Florida   -   1985   Scottsdale, Arizona   14-14   1th   1924   Sarasota, Florida   -   1985   Scottsdale, Arizona   14-14   1th   1924   Sarasota, Florida   -   1989   Scottsdale, Arizona   14-14   1th   1925   Sarasota, Florida   -   1989   Scottsdale, |      | New York, New York      | -      | -           |      | Phoenix, Arizona    | 13-13       | 5th         |
| 1903   Savannah, Georgia   -   1965   Phoenix, Arizona   12-8   4th   1904   Savannah, Georgia   -   1967   Phoenix, Arizona   15-11   3rd   1905   Savannah, Georgia   -   1967   Phoenix, Arizona   17-9   1st   1906   Memphis, Temessee   -   1968   Phoenix, Arizona   13-17   5th   1907   Los Angeles, California   -   1969   Phoenix, Arizona   19-7   1st   1908   Martin Springs, Texas   -   1970   Phoenix, Arizona   9-7   7th   1909   Martin Springs, Texas   -   1971   Phoenix, Arizona   9-7   7th   1910   Martin Springs, Texas   -   1972   Phoenix, Arizona   3-6   2nd   1911   Martin Springs, Texas   -   1972   Phoenix, Arizona   13-8   3rd   1912   Martin Springs, Texas   -   1973   Phoenix, Arizona   12-7   3rd   1914   Martin Springs, Texas   -   1975   Phoenix, Arizona   12-7   3rd   1915   Martin Springs, Texas   -   1976   Phoenix, Arizona   12-7   3rd   1916   Martin Springs, Texas   -   1976   Phoenix, Arizona   11-7   10th   1916   Martin Springs, Texas   -   1976   Phoenix, Arizona   11-7   10th   1916   Martin Springs, Texas   -   1977   Phoenix, Arizona   11-7   10th   1917   Martin Springs, Texas   -   1978   Phoenix, Arizona   14-7   1st   1918   Martin Springs, Texas   -   1978   Phoenix, Arizona   14-7   1st   1919   Gaiswitle, Florida   -   1981   Phoenix, Arizona   14-7   1st   1910   Martin Springs, Texas   -   1978   Phoenix, Arizona   14-7   1st   1910   Martin Springs, Texas   -   1978   Phoenix, Arizona   14-7   1st   1911   Martin Springs, Texas   -   1980   Phoenix, Arizona   14-7   1st   1912   San Antonio, Texas   -   1982   Scottsdale, Arizona   14-7   1st   1913   San Antonio, Texas   -   1982   Scottsdale, Arizona   14-7   1st   1922   San Antonio, Texas   -   1985   Scottsdale, Arizona   14-1   1st   1923   San Antonio, Texas   -   1985   Scottsdale, Arizona   16-14   5th   1924   Sarasota, Florida   -   1986   Scottsdale, Arizona   16-14   5th   1925   Sarasota, Florida   -   1986   Scottsdale, Arizona   16-14   5th   1931   San Antonio, Texas   -   1999   Scottsdale, Arizona  |      | New York, New York      |        |             |      | Phoenix, Arizona    |             | 10th        |
| 1905  |      |                         |        |             |      |                     |             |             |
| 1906  |      |                         |        |             |      |                     |             |             |
| 1906   Memphis, Tennessee   |      |                         |        |             |      |                     |             |             |
| 1908  |      |                         |        |             |      |                     |             |             |
| 1909  |      |                         |        |             |      |                     |             |             |
| Martin Springs, Texas   |      |                         |        |             |      |                     |             |             |
| 1910   Martin Springs, Texas  |      |                         |        |             |      |                     |             |             |
| 1911   Martin Springs, Texas  |      |                         |        |             |      |                     |             |             |
| 1913   Martin Springs, Texas   -   1974   Phoenix, Arizona   12-9   3rd   |      |                         |        |             |      |                     |             |             |
| 1913  |      |                         | _      | _           |      |                     |             |             |
| 1915   Martin Springs, Texas  |      |                         | _      | _           |      |                     |             |             |
| 1915   Martin Springs, Texas   -   1977   Phoenix, Arizona   11-15   10th   |      |                         |        |             |      |                     |             |             |
| 1916  |      |                         |        | _           |      |                     |             |             |
| 1917   Martin Springs, Texas  |      |                         |        |             |      |                     |             |             |
| 1918  |      |                         |        |             |      |                     |             |             |
| 1919  |      |                         | _      | _           |      |                     |             |             |
| 1920  |      |                         | _      | _           |      |                     |             |             |
| 1921   San Antonio, Texas   |      |                         |        |             |      |                     |             |             |
| 1922   San Antonio, Texas   |      |                         |        |             |      |                     |             |             |
| 1923  |      |                         | _      |             |      |                     |             |             |
| 1924   Sarasota, Florida  |      |                         | _      |             |      |                     |             |             |
| 1925  |      |                         |        | _           |      |                     |             |             |
| 1926  |      |                         | _      |             |      |                     |             |             |
| 1927  |      |                         | _      | _           |      |                     |             |             |
| 1928  |      |                         | _      | _           |      |                     |             |             |
| 1929   San Antonio, Texas   |      |                         | _      | _           |      |                     |             |             |
| 1930  |      |                         | _      | -           |      |                     |             |             |
| 1931  | 1930 |                         | _      | _           |      |                     | 18-13       | 3rd         |
| 1932  | 1931 |                         | _      | _           | 1993 | '                   | 14-17       | 11th-T      |
| 1933  | 1932 | Los Angeles, California | -      | _           | 1994 |                     | 17-13       | 5th         |
| 1934   Miami Beach, Florida   | 1933 |                         | -      | _           | 1995 |                     | 12-25       | _           |
| 1936  | 1934 |                         | -      | _           | 1996 |                     | 12-21       | 12th        |
| 1937   Havana, Cuba   | 1935 | Miami Beach, Florida    | -      | -           | 1997 | Scottsdale, Arizona | 18-15       | 6th         |
| 1938   Baton Rouge, Louisiana   -     2000   Scottsdale, Arizona   12-17   12th   1939   Baton Rouge, Louisiana   -     2001   Scottsdale, Arizona   11-20-1   16th   1940   Winter Haven, Florida   -   2002   Scottsdale, Arizona   16-16-1   8th   1941   Miami, Florida   -   2003   Scottsdale, Arizona   15-16-2   10th   1942   Miami, Florida   -   2004   Scottsdale, Arizona   12-16-2   13th   1943   Lakewood, New Jersey   -   2005   Scottsdale, Arizona   12-16-2   13th   1944   Lakewood, New Jersey   -   2005   Scottsdale, Arizona   13-17-1   13th   1945   Lakewood, New Jersey   -   2006   Scottsdale, Arizona   13-17-1   13th   1945   Lakewood, New Jersey   -   2007   Scottsdale, Arizona   13-17-1   13th   1946   Miami, Florida   -   2008   Scottsdale, Arizona   15-18-1   10th   1946   Miami, Florida   -   2008   Scottsdale, Arizona   9-23   12th   1947   Phoenix, Arizona   18-13   4th   2010   Scottsdale, Arizona   21-19   5th   1948   Phoenix, Arizona   18-14   2nd   2011   Scottsdale, Arizona   23-12   1st   1949   Phoenix, Arizona   12-18   6th   2012   Scottsdale, Arizona   18-15-3   5th   1951   St. Petersburg, Florida   19-12   2nd   2013   Scottsdale, Arizona   16-16-4   5th   1952   Phoenix, Arizona   11-16   6th   2014   Scottsdale, Arizona   13-21-2   14th   1955   Phoenix, Arizona   16-13   4th   2016   Scottsdale, Arizona   13-21-2   14th   1955   Phoenix, Arizona   16-11   2nd   2017   Scottsdale, Arizona   20-16   3rd   1956   Phoenix, Arizona   20-15   3rd   2018   Scottsdale, Arizona   13-16-4   11th   1958   Phoenix, Arizona   20-14   3rd   2019   Scottsdale, Arizona   13-16-4   11th   1958   Phoenix, Arizona   15-13   3rd   2020   Scottsdale, Arizona   11-12-5   12th   1960   Phoenix, Arizona   13-13   5th   All-Time ST Results   1,085-1,012-33   |      | Pensacola, Florida      | -      | -           |      | Scottsdale, Arizona | 9-21        | 15th        |
| 1939   Baton Rouge, Louisiana   -   2001   Scottsdale, Arizona   11-20-1   16th     1940   Winter Haven, Florida   -   2002   Scottsdale, Arizona   16-16-1   8th     1941   Miami, Florida   -   2003   Scottsdale, Arizona   15-16-2   10th     1942   Miami, Florida   -   2004   Scottsdale, Arizona   12-16-2   13th     1943   Lakewood, New Jersey   -   2005   Scottsdale, Arizona   12-16-2   13th     1944   Lakewood, New Jersey   -   2006   Scottsdale, Arizona   13-17-1   13th     1945   Lakewood, New Jersey   -   2007   Scottsdale, Arizona   13-17-1   13th     1946   Miami, Florida   -   2008   Scottsdale, Arizona   15-18-1   10th     1947   Phoenix, Arizona   -   2009   Scottsdale, Arizona   21-19   5th     1948   Phoenix, Arizona   18-13   4th   2010   Scottsdale, Arizona   23-12   1st     1949   Phoenix, Arizona   18-14   2nd   2011   Scottsdale, Arizona   23-12   1st     1950   Phoenix, Arizona   12-18   6th   2012   Scottsdale, Arizona   18-15-3   5th     1951   St. Petersburg, Florida   19-12   2nd   2013   Scottsdale, Arizona   16-16-4   5th     1952   Phoenix, Arizona   11-16   6th   2014   Scottsdale, Arizona   13-21-2   14th     1953   Phoenix, Arizona   16-13   4th   2016   Scottsdale, Arizona   13-21-2   14th     1954   Phoenix, Arizona   16-13   4th   2016   Scottsdale, Arizona   13-21-2   14th     1955   Phoenix, Arizona   16-11   2nd   2017   Scottsdale, Arizona   11-18-3   13th     1956   Phoenix, Arizona   20-15   3rd   2018   Scottsdale, Arizona   13-16-4   11th     1958   Phoenix, Arizona   20-15   3rd   2018   Scottsdale, Arizona   13-16-4   11th     1959   Phoenix, Arizona   21-11   1st   2020   Scottsdale, Arizona   11-12-5   12th     1960   Phoenix, Arizona   13-13   5th   All-Time ST Results   1,085-1,012-33  |      | Havana, Cuba            | -      | -           | 1999 | Scottsdale, Arizona | 13-18       | 13th        |
| 1940         Winter Haven, Florida         -         -         2002         Scottsdale, Arizona         16-16-1         8th           1941         Miami, Florida         -         -         2003         Scottsdale, Arizona         15-16-2         10th           1942         Miami, Florida         -         -         2004         Scottsdale, Arizona         12-16-2         13th           1943         Lakewood, New Jersey         -         -         2005         Scottsdale, Arizona         20-12-1         1st           1944         Lakewood, New Jersey         -         -         2006         Scottsdale, Arizona         20-12-1         1st           1945         Lakewood, New Jersey         -         -         2006         Scottsdale, Arizona         15-18-1         10th           1945         Lakewood, New Jersey         -         -         2007         Scottsdale, Arizona         15-18-1         10th           1945         Lakewood, New Jersey         -         -         2007         Scottsdale, Arizona         15-18-1         10th           1945         Lakewood, New Jersey         -         -         2007         Scottsdale, Arizona         23-12         1st           1947         Phoenix, Ar   |      | Baton Rouge, Louisiana  |        |             |      | Scottsdale, Arizona |             |             |
| 1941         Miami, Florida         -         -         2003         Scottsdale, Arizona         15-16-2         10th           1942         Miami, Florida         -         -         2004         Scottsdale, Arizona         12-16-2         13th           1943         Lakewood, New Jersey         -         -         2005         Scottsdale, Arizona         20-12-1         1st           1944         Lakewood, New Jersey         -         -         2006         Scottsdale, Arizona         13-17-1         13th           1945         Lakewood, New Jersey         -         -         2007         Scottsdale, Arizona         15-18-1         10th           1946         Miami, Florida         -         -         2008         Scottsdale, Arizona         15-18-1         10th           1946         Miami, Florida         -         -         2008         Scottsdale, Arizona         21-19         5th           1947         Phoenix, Arizona         18-13         4th         2010         Scottsdale, Arizona         23-12         1st           1949         Phoenix, Arizona         18-14         2nd         2011         Scottsdale, Arizona         23-12         1st           1950         Phoenix, Arizona   |      | Baton Rouge, Louisiana  |        |             |      | Scottsdale, Arizona |             | 16th        |
| 1942         Miami, Florida         -         -         2004         Scottsdale, Arizona         12-16-2         13th           1943         Lakewood, New Jersey         -         -         2005         Scottsdale, Arizona         20-12-1         1st           1944         Lakewood, New Jersey         -         -         2006         Scottsdale, Arizona         13-17-1         13th           1945         Lakewood, New Jersey         -         -         2007         Scottsdale, Arizona         15-18-1         10th           1946         Miami, Florida         -         -         2008         Scottsdale, Arizona         9-23         12th           1947         Phoenix, Arizona         -         -         2009         Scottsdale, Arizona         21-19         5th           1948         Phoenix, Arizona         18-13         4th         2010         Scottsdale, Arizona         23-12         1st           1949         Phoenix, Arizona         18-14         2nd         2011         Scottsdale, Arizona         23-12         1st           1950         Phoenix, Arizona         12-18         6th         2012         Scottsdale, Arizona         18-15-3         5th           1951         St. Petersburg, Fl   |      | Winter Haven, Florida   |        |             |      | Scottsdale, Arizona |             | 8th         |
| 1943   Lakewood, New Jersey   -   2005   Scottsdale, Arizona   20-12-1   1st     1944   Lakewood, New Jersey   -   2006   Scottsdale, Arizona   13-17-1   13th     1945   Lakewood, New Jersey   -   2007   Scottsdale, Arizona   15-18-1   10th     1946   Miami, Florida   -   2008   Scottsdale, Arizona   9-23   12th     1947   Phoenix, Arizona   18-13   4th   2010   Scottsdale, Arizona   21-19   5th     1948   Phoenix, Arizona   18-13   4th   2010   Scottsdale, Arizona   23-12   1st     1949   Phoenix, Arizona   18-14   2nd   2011   Scottsdale, Arizona   23-12   1st     1950   Phoenix, Arizona   12-18   6th   2012   Scottsdale, Arizona   18-15-3   5th     1951   St. Petersburg, Florida   19-12   2nd   2013   Scottsdale, Arizona   16-16-4   5th     1952   Phoenix, Arizona   11-16   6th   2014   Scottsdale, Arizona   17-12-1   2nd     1953   Phoenix, Arizona   14-16   7th   2015   Scottsdale, Arizona   17-12-1   2nd     1954   Phoenix, Arizona   16-13   4th   2016   Scottsdale, Arizona   11-18-3   13th     1955   Phoenix, Arizona   16-11   2nd   2017   Scottsdale, Arizona   20-16   3rd     1956   Phoenix, Arizona   20-15   3rd   2018   Scottsdale, Arizona   13-16-4   11th     1957   Phoenix, Arizona   20-14   3rd   2019   Scottsdale, Arizona   13-16-4   11th     1958   Phoenix, Arizona   21-11   1st   2020   Scottsdale, Arizona   11-9-2   10th     1959   Phoenix, Arizona   15-13   3rd   2021   Scottsdale, Arizona   11-12-5   12th     1960   Phoenix, Arizona   13-13   5th   All-Time ST Results   1,085-1,012-33  |      |                         |        |             |      |                     |             |             |
| 1944         Lakewood, New Jersey         -         -         2006         Scottsdale, Arizona         13-17-1         13th           1945         Lakewood, New Jersey         -         -         2007         Scottsdale, Arizona         15-18-1         10th           1946         Miami, Florida         -         -         2008         Scottsdale, Arizona         9-23         12th           1947         Phoenix, Arizona         18-13         4th         2010         Scottsdale, Arizona         23-12         1st           1949         Phoenix, Arizona         18-14         2nd         2011         Scottsdale, Arizona         23-12         1st           1950         Phoenix, Arizona         12-18         6th         2012         Scottsdale, Arizona         18-15-3         5th           1951         St. Petersburg, Florida         19-12         2nd         2013         Scottsdale, Arizona         16-16-4         5th           1952         Phoenix, Arizona         11-16         6th         2014         Scottsdale, Arizona         17-12-1         2nd           1953         Phoenix, Arizona         16-13         4th         2015         Scottsdale, Arizona         13-21-2         14th           1954   |      | •                       |        |             |      | '                   |             |             |
| 1945         Lakewood, New Jersey         -         -         2007         Scottsdale, Arizona         15-18-1         10th           1946         Miami, Florida         -         -         2008         Scottsdale, Arizona         9-23         12th           1947         Phoenix, Arizona         -         -         2009         Scottsdale, Arizona         21-19         5th           1948         Phoenix, Arizona         18-13         4th         2010         Scottsdale, Arizona         23-12         1st           1949         Phoenix, Arizona         18-14         2nd         2011         Scottsdale, Arizona         23-12         1st           1950         Phoenix, Arizona         12-18         6th         2012         Scottsdale, Arizona         18-15-3         5th           1951         St. Petersburg, Florida         19-12         2nd         2013         Scottsdale, Arizona         16-16-4         5th           1952         Phoenix, Arizona         11-16         6th         2014         Scottsdale, Arizona         17-12-1         2nd           1953         Phoenix, Arizona         14-16         7th         2015         Scottsdale, Arizona         17-21-2         2nd           1953         P   |      |                         |        |             |      |                     |             |             |
| 1946   Miami, Florida   -     2008   Scottsdale, Arizona   9-23   12th     1947   Phoenix, Arizona   -     2009   Scottsdale, Arizona   21-19   5th     1948   Phoenix, Arizona   18-13   4th   2010   Scottsdale, Arizona   23-12   1st     1949   Phoenix, Arizona   18-14   2nd   2011   Scottsdale, Arizona   23-12   1st     1950   Phoenix, Arizona   12-18   6th   2012   Scottsdale, Arizona   18-15-3   5th     1951   St. Petersburg, Florida   19-12   2nd   2013   Scottsdale, Arizona   16-16-4   5th     1952   Phoenix, Arizona   11-16   6th   2014   Scottsdale, Arizona   17-12-1   2nd     1953   Phoenix, Arizona   14-16   7th   2015   Scottsdale, Arizona   13-21-2   14th     1954   Phoenix, Arizona   16-13   4th   2016   Scottsdale, Arizona   11-18-3   13th     1955   Phoenix, Arizona   16-11   2nd   2017   Scottsdale, Arizona   20-16   3rd     1956   Phoenix, Arizona   20-15   3rd   2018   Scottsdale, Arizona   13-16-4   11th     1958   Phoenix, Arizona   20-14   3rd   2019   Scottsdale, Arizona   13-16-4   11th     1958   Phoenix, Arizona   21-11   1st   2020   Scottsdale, Arizona   11-9-2   10th     1959   Phoenix, Arizona   15-13   3rd   2021   Scottsdale, Arizona   11-12-5   12th     1960   Phoenix, Arizona   13-13   5th   All-Time ST Results   1,085-1,012-33  |      |                         |        |             |      |                     |             |             |
| 1947         Phoenix, Arizona         -         -         2009         Scottsdale, Arizona         21-19         5th           1948         Phoenix, Arizona         18-13         4th         2010         Scottsdale, Arizona         23-12         1st           1949         Phoenix, Arizona         18-14         2nd         2011         Scottsdale, Arizona         23-12         1st           1950         Phoenix, Arizona         12-18         6th         2012         Scottsdale, Arizona         18-15-3         5th           1951         St. Petersburg, Florida         19-12         2nd         2013         Scottsdale, Arizona         16-16-4         5th           1952         Phoenix, Arizona         11-16         6th         2014         Scottsdale, Arizona         17-12-1         2nd           1953         Phoenix, Arizona         14-16         7th         2015         Scottsdale, Arizona         13-21-2         14th           1954         Phoenix, Arizona         16-13         4th         2016         Scottsdale, Arizona         11-18-3         13th           1955         Phoenix, Arizona         16-11         2nd         2017         Scottsdale, Arizona         20-16         3rd           1956  |      |                         | _      |             |      |                     |             |             |
| 1948         Phoenix, Arizona         18-13         4th         2010         Scottsdale, Arizona         23-12         1st           1949         Phoenix, Arizona         18-14         2nd         2011         Scottsdale, Arizona         23-12         1st           1950         Phoenix, Arizona         12-18         6th         2012         Scottsdale, Arizona         18-15-3         5th           1951         St. Petersburg, Florida         19-12         2nd         2013         Scottsdale, Arizona         16-16-4         5th           1952         Phoenix, Arizona         11-16         6th         2014         Scottsdale, Arizona         17-12-1         2nd           1953         Phoenix, Arizona         14-16         7th         2015         Scottsdale, Arizona         13-21-2         14th           1954         Phoenix, Arizona         16-13         4th         2016         Scottsdale, Arizona         11-18-3         13th           1955         Phoenix, Arizona         16-11         2nd         2017         Scottsdale, Arizona         20-16         3rd           1956         Phoenix, Arizona         20-15         3rd         2018         Scottsdale, Arizona         15-16         10th           1957<  |      | ,                       | _      |             |      |                     |             |             |
| 1949         Phoenix, Arizona         18-14         2nd         2011         Scottsdale, Arizona         23-12         1st           1950         Phoenix, Arizona         12-18         6th         2012         Scottsdale, Arizona         18-15-3         5th           1951         St. Petersburg, Florida         19-12         2nd         2013         Scottsdale, Arizona         16-16-4         5th           1952         Phoenix, Arizona         11-16         6th         2014         Scottsdale, Arizona         17-12-1         2nd           1953         Phoenix, Arizona         14-16         7th         2015         Scottsdale, Arizona         13-21-2         14th           1954         Phoenix, Arizona         16-13         4th         2016         Scottsdale, Arizona         11-18-3         13th           1955         Phoenix, Arizona         16-11         2nd         2017         Scottsdale, Arizona         20-16         3rd           1956         Phoenix, Arizona         20-15         3rd         2018         Scottsdale, Arizona         15-16         10th           1957         Phoenix, Arizona         20-14         3rd         2019         Scottsdale, Arizona         13-16-4         11th           19  |      |                         |        |             |      |                     |             |             |
| 1950         Phoenix, Arizona         12-18         6th         2012         Scottsdale, Arizona         18-15-3         5th           1951         St. Petersburg, Florida         19-12         2nd         2013         Scottsdale, Arizona         16-16-4         5th           1952         Phoenix, Arizona         11-16         6th         2014         Scottsdale, Arizona         17-12-1         2nd           1953         Phoenix, Arizona         14-16         7th         2015         Scottsdale, Arizona         13-21-2         14th           1954         Phoenix, Arizona         16-13         4th         2016         Scottsdale, Arizona         11-18-3         13th           1955         Phoenix, Arizona         16-11         2nd         2017         Scottsdale, Arizona         20-16         3rd           1956         Phoenix, Arizona         20-15         3rd         2018         Scottsdale, Arizona         15-16         10th           1957         Phoenix, Arizona         20-14         3rd         2019         Scottsdale, Arizona         13-6-4         11th           1958         Phoenix, Arizona         21-11         1st         2020         Scottsdale, Arizona         11-9-2         10th           1  |      |                         |        |             |      | '                   |             |             |
| 1951         St. Petersburg, Florida         19-12         2nd         2013         Scottsdale, Arizona         16-16-4         5th           1952         Phoenix, Arizona         11-16         6th         2014         Scottsdale, Arizona         17-12-1         2nd           1953         Phoenix, Arizona         14-16         7th         2015         Scottsdale, Arizona         13-21-2         14th           1954         Phoenix, Arizona         16-13         4th         2016         Scottsdale, Arizona         11-18-3         13th           1955         Phoenix, Arizona         16-11         2nd         2017         Scottsdale, Arizona         20-16         3rd           1956         Phoenix, Arizona         20-15         3rd         2018         Scottsdale, Arizona         15-16         10th           1957         Phoenix, Arizona         20-14         3rd         2019         Scottsdale, Arizona         13-16-4         11th           1958         Phoenix, Arizona         21-11         1st         2020         Scottsdale, Arizona         11-9-2         10th           1959         Phoenix, Arizona         15-13         3rd         2021         Scottsdale, Arizona         11-12-5         12th <td< td=""><td></td><td></td><td></td><td></td><td></td><td></td><td></td><td></td></td<>  |      |                         |        |             |      |                     |             |             |
| 1952         Phoenix, Arizona         11-16         6th         2014         Scottsdale, Arizona         17-12-1         2nd           1953         Phoenix, Arizona         14-16         7th         2015         Scottsdale, Arizona         13-21-2         14th           1954         Phoenix, Arizona         16-13         4th         2016         Scottsdale, Arizona         11-18-3         13th           1955         Phoenix, Arizona         16-11         2nd         2017         Scottsdale, Arizona         20-16         3rd           1956         Phoenix, Arizona         20-15         3rd         2018         Scottsdale, Arizona         15-16         10th           1957         Phoenix, Arizona         20-14         3rd         2019         Scottsdale, Arizona         13-16-4         11th           1958         Phoenix, Arizona         21-11         1st         2020         Scottsdale, Arizona         11-9-2         10th           1959         Phoenix, Arizona         15-13         3rd         2021         Scottsdale, Arizona         11-12-5         12th           1960         Phoenix, Arizona         13-13         5th         All-Time ST Results         1,085-1,012-33   |      |                         |        |             |      |                     |             |             |
| 1953         Phoenix, Arizona         14-16         7th         2015         Scottsdale, Arizona         13-21-2         14th           1954         Phoenix, Arizona         16-13         4th         2016         Scottsdale, Arizona         11-18-3         13th           1955         Phoenix, Arizona         16-11         2nd         2017         Scottsdale, Arizona         20-16         3rd           1956         Phoenix, Arizona         20-15         3rd         2018         Scottsdale, Arizona         15-16         10th           1957         Phoenix, Arizona         20-14         3rd         2019         Scottsdale, Arizona         13-16-4         11th           1958         Phoenix, Arizona         21-11         1st         2020         Scottsdale, Arizona         11-9-2         10th           1959         Phoenix, Arizona         15-13         3rd         2021         Scottsdale, Arizona         11-12-5         12th           1960         Phoenix, Arizona         13-13         5th         All-Time ST Results         1,085-1,012-33  |      |                         |        |             |      |                     |             |             |
| 1954         Phoenix, Arizona         16-13         4th         2016         Scottsdale, Arizona         11-18-3         13th           1955         Phoenix, Arizona         16-11         2nd         2017         Scottsdale, Arizona         20-16         3rd           1956         Phoenix, Arizona         20-15         3rd         2018         Scottsdale, Arizona         15-16         10th           1957         Phoenix, Arizona         20-14         3rd         2019         Scottsdale, Arizona         13-16-4         11th           1958         Phoenix, Arizona         21-11         1st         2020         Scottsdale, Arizona         11-9-2         10th           1959         Phoenix, Arizona         15-13         3rd         2021         Scottsdale, Arizona         11-12-5         12th           1960         Phoenix, Arizona         13-13         5th         All-Time ST Results         1,085-1,012-33  |      |                         |        |             |      |                     |             |             |
| 1955         Phoenix, Arizona         16-11         2nd         2017         Scottsdale, Arizona         20-16         3rd           1956         Phoenix, Arizona         20-15         3rd         2018         Scottsdale, Arizona         15-16         10th           1957         Phoenix, Arizona         20-14         3rd         2019         Scottsdale, Arizona         13-16-4         11th           1958         Phoenix, Arizona         21-11         1st         2020         Scottsdale, Arizona         11-9-2         10th           1959         Phoenix, Arizona         15-13         3rd         2021         Scottsdale, Arizona         11-12-5         12th           1960         Phoenix, Arizona         13-13         5th         All-Time ST Results         1,085-1,012-33  |      |                         |        |             |      |                     |             |             |
| 1956         Phoenix, Arizona         20-15         3rd         2018         Scottsdale, Arizona         15-16         10th           1957         Phoenix, Arizona         20-14         3rd         2019         Scottsdale, Arizona         13-16-4         11th           1958         Phoenix, Arizona         21-11         1st         2020         Scottsdale, Arizona         11-9-2         10th           1959         Phoenix, Arizona         15-13         3rd         2021         Scottsdale, Arizona         11-12-5         12th           1960         Phoenix, Arizona         13-13         5th         All-Time ST Results         1,085-1,012-33   |      |                         |        |             |      |                     |             |             |
| 1957         Phoenix, Arizona         20-14         3rd         2019         Scottsdale, Arizona         13-16-4         11th           1958         Phoenix, Arizona         21-11         1st         2020         Scottsdale, Arizona         11-9-2         10th           1959         Phoenix, Arizona         15-13         3rd         2021         Scottsdale, Arizona         11-12-5         12th           1960         Phoenix, Arizona         13-13         5th         All-Time ST Results         1,085-1,012-33   |      |                         |        |             |      |                     |             |             |
| 1958         Phoenix, Arizona         21-11         1st         2020         Scottsdale, Arizona         11-9-2         10th           1959         Phoenix, Arizona         15-13         3rd         2021         Scottsdale, Arizona         11-12-5         12th           1960         Phoenix, Arizona         13-13         5th         All-Time ST Results         1,085-1,012-33   |      |                         |        |             |      |                     |             |             |
| 1959         Phoenix, Arizona         15-13         3rd         2021         Scottsdale, Arizona         11-12-5         12th           1960         Phoenix, Arizona         13-13         5th         All-Time ST Results         1,085-1,012-33  |      |                         |        |             |      |                     |             |             |
| 1960 Phoenix, Arizona 13-13 5th <u>All-Time ST Results</u> 1,085-1,012-33   |      |                         |        |             |      |                     |             |             |
|   |      |                         |        |             |      |                     |             |             |
|   |      |                         |        |             |      |                     | .,000 1,012 |             |

### San Francisco Giants Broadcast Information

### **ENGLISH BROADCASTERS**



Jon Miller

Jon Miller, honored by the National Baseball Hall of Fame as the 2010 Ford C. Frick award winner for baseball broadcasting excellence, the "Voice of the Giants", enters his 26th season in the broadcast booth on KNBR Radio, NBC Bay Area and NBC Sports Bay Area. Miller was thrilled to broadcast his 16th World Series in 2014 as the Giants won it all for the third time in five years. Miller was inducted into the National Radio Hall of Fame in 2014. In 1990 when ESPN TV first began its coverage of Major League Baseball, Miller was chosen as the first play-by-play commentator on the award-winning ESPN Sunday Night Baseball game of the week broadcast. Miller and his Hall of Fame partner, Joe Morgan, teamed up on the prime time telecast for 21 seasons. During his tenure at ESPN, he was nominated twice for a national Emmy Award, and broadcast 13 consecutive World Series on ESPN Radio. He has broadcast 16 World Series overall. In 2020 Miller was named "one of the 50 most significant off-field figures in baseball in the past 50 years" by the Society of American Baseball Research (SABR). It was one of a series of such lists published as part of the 50th Anniversary of SABR's founding. He was also nominated six times for an "ACE" award, emblematic of cable television excellence, and won the award in 1991 - the first ESPN play-by-play announcer to win the award, and 1996. Miller was named National Sportscaster of the Year by the American Sportscasters Association (ASA) in 1998. That same year, Miller was inducted into the Hall of Fame of the National Sportswriters and Sportscasters Association of America (NSSAA). In 2018, Miller received a Northern California Emmy Award, the fourth local Emmy for his Giants television work. Prior to his work on ESPN, Miller broadcast an occasional game

on NBC-TV with either Tony Kubek or Joe Garagiola. Miller spent 14 years with the Baltimore Orioles before coming to the Giants. Prior to joining Baltimore in 1983, the talented broadcaster spent two seasons with the Texas Rangers (1978-79) and three seasons with the Boston Red Sox (1980-82). Miller got his first baseball play-by-play job in 1974 at age 22 calling radio and TV for that year's World Series Champion Oakland Athletics. The Bay Area native has also broadcast NHL hockey, NBA basketball and championship soccer games on national television in his distinguished career. In 2018, Miller was inducted into the College of San Mateo (CA) Hall of Fame. Miller began his broadcasting career as a student at CSM and broadcast baseball, football and basketball games on KCSM, the college's radio and TV stations. Jon and his wife, Janine, reside in Moss Beach. They are parents to three daughters, Misha, Holly (married to Paul Gallagher) and Emilie, and a son, Alexander (married to Christina Vanoverbeck).



Giants Hall of Fame broadcaster Jon Miller and Hall of Famer Willie Mays at the annual San Mateo County History Makers Dinner that honored Miller, and benefitted the San Mateo County Historical Association (www.historysmc.org).



### **Duane Kuiper**

Duane Kuiper, a 13-time Emmy award-winning broadcaster, begins his 38th season as a Major League announcer. He embarks on his 29th consecutive year in the NBC Sports Bay Area, NBC Bay Area and KNBR Radio broadcast booths in 2022. He was named California's 2020 Sportscaster of the Year as selected by the National Sports Media Association. Kuiper was one of 10 finalists for the 2014 Ford C. Frick Award for baseball broadcasting excellence. Kuiper emerged as one of the top three fan selections in online voting. The former 11-year big league infielder has received 13 local Emmy awards for his distinguished broadcasting career: On-Camera talent (9); Sports Live Broadcast (2); and Sporting Event/Game-Live (2). He provided commentary for the Giants from 1987-92 and served a one-year stint with the expansion Colorado Rockies in 1993. The former infielder spent the last four years of his career with the Giants, following seven campaigns with the Cleveland Indians. In 2004 he was voted by Cleveland fans as one of the 100 greatest players in Tribe history. After retiring in 1985, Kuiper provided commentary on Giants radio and TV broadcasts through the end of that season, and had his own radio

show on KNBR from 1982-85. Kuiper's scorecards from Barry Bonds' historic 756th home run game, Randy Johnson's 300th career victory, Matt Cain's perfect game in 2012 and the scorecard from Gaylord Perry Day (August 13, 2016 - BAL @ SF) are displayed at the National Baseball Hall of Fame in Cooperstown. The Wisconsin native previously served as a board member of the Giants Community Fund and was a member of the Junior Giants Committee and the former Chair of the Junior Giants Glove Drive. Kuiper lends his time and support to ARF (Animal Rescue Foundation, http://www.arflife.org). A graduate of Southern Illinois University in Carbondale, IL, Kuiper resides in Danville. He and his late wife, Michelle, are parents to two children, Cole (married to Rachel Jensen) and Dannon (married to Zach Rease), and have two granddaughters, Andy and Kit.



#### Mike Krukow

Mike Krukow enters his 32nd season in the television booth, and his 28th full season on the radio side. A 13-time Emmy award winner, Krukow is the broadcast team's color analyst on NBC Sports Bay Area and NBC Bay Area telecasts, and on KNBR Radio broadcasts. Krukow was one of eight finalists for the 2017 Ford C. Frick Award for baseball broadcasting excellence. He was named California's 2015 and 2017 Sportscaster of the Year, as selected by the National Sports Media Association. The former big league

pitcher has received 13 local Emmy awards: On-Camera talent (7); Sports Live Broadcast (2); Sporting Event/Game-Live (2); Arts/Entertainment-Program/Special (1); and Executive Producer Baseball Ballet (1). In 2021, he was inducted into the National Poilsh-American Sports Hall of Fame. Krukow's playing career in the Major Leagues spanned 14 years and three teams: the Chicago Cubs (1976-81), Philadelphia Phillies (1982) and San Francisco Giants (1983-89), where his enthusiasm both on and off the field made him a fan favorite. "Kruk", named as the starting right-handed pitcher to the 1980's Giants All-Decade Team in a vote by Bay Area media in 1999, is noted for his deep knowledge of the game and tremendous sense of humor, A 20-game winner for the Giants in 1986. Krukow retired after the 1989 season with a 124-117 career record and a 3.90 ERA. In 2008, Kruk was honored as a member of the inaugural class of Giants alumni with a plague in the Giants Wall of Fame which lines the wall outside of Oracle Park. Krukow's scorecard from Tim Lincecum's no hitter in 2014 is displayed at the National Baseball Hall of Fame in Cooperstown. Krukow supports Canine Guardians (www.canineguardians.org), a non-profit organization that provides trained service dogs to assist and enrich the daily lives of wounded veterans with PTSD, diabetics, children with cancer and others with disabilities. Krukow resides in Reno, NV with his wife, Jennifer. The couple has five children, Jarek, Baker (married to Celina Roberge), Tessa, Chase (married to Alix Roe) and Weston, one grandson, Coen, and two granddaughters, Reagan and Sailor Lucille.



#### Dave Flemming

Dave Flemming begins his 19th year of broadcasting for the Giants. The 45-year-old will join Jon Miller and Duane Kuiper on the team's KNBR radio broadcasts and is involved in select games on television. In addition to his work with the Giants, he serves as a lead play-by-play voice for ESPN television, working college football, Major League Baseball, basketball and golf, providing coverage of the PGA Championship and The Masters. Flemming also serves as a lead play-by-play analyst on MLB playoffs for ESPN Radio. He has served as a primary voice of the Little League World Series on ESPN since 2013. He was named California's 2019 Sportscaster of the Year, as selected by the National Sports Media Association. Flemming has previously called Major League Baseball on FOX, and for six years was the play-by-play voice of Stanford football and basketball. In 2008, Sports Business Journal named Flemming "the best of the new generation of baseball announcers". He has won three Northern California Area Emmy Awards for his Giants play-by-play work. The Alexandria, VA native received a Bachelor's and Master's degrees from Stanford, and a Master's degree in Broadcast Journalism from Syracuse University. For more than a decade, Flemming has served on the board of the Good Tidings Foundation, a Bay Area charity that has worked closely with the Giants in building and refurbishing



Manager Gabe Kapler (left) and Flemming (right) honored Junior Giants players and volunteers at Oracle Park in November 2019.

baseball fields and other athletic facilities across Northern California. Good Tidings also grants college scholarships for economically disadvantaged students who have demonstrated extraordinary community service, and builds art studios in underserved schools and neighborhoods. In 2017, Good Tidings presented Flemming with the Nate Thurmond Medal, in recognition of lifetime contributions to community service. Since 2011, Dave has participated in the Giants Community Fund's annual Education Day pre-game program where 60 Harmon and Sue Burns scholars and their guests learn about the importance of higher education. Flemming has also participated in the Willie Mac Award Luncheon and the Junior Giants Commissioner's Meeting. Flemming and his wife, Jessica, reside in San Francisco with their twin daughters, Katie and Carter, and son, David Henry.



Javier Lopez enters his fifth season in the in the NBC Sports Bay Area TV booth and will broadcast select road games. In addition to broadcasting games for the Giants, Lopez has broadcast college baseball for ESPN's ACC Network. The former left-hander pitched for Colorado (2003-05), Arizona (2005), Boston (2006-2009), Pittsburgh (2010), and San Francisco (2010-2016). He won three World Series rings (2010, 2012, 2014) as a member of the Giants and one World Series ring with the Red Sox in 2007. Lopez attended the University of Virginia and earned a degree in psychology despite leaving early to begin his baseball career. In 2011, Lopez was one of two major league relief pitchers to throw at least 50 innings without giving up a home run. In 2013, Lopez posted a career-best 1.83 ERA. A left-handed specialist known for his sidearm delivery, Lopez, along with teammate Brandon Crawford, won the Willie Mac Award in 2016. The award honors the Giants' most inspirational player. Lopez supports two charities: Word of Honor Fund (www.wordofhonorfund.com) and The Ribbon Classic (www.ribbonclassic.org). Lopez is married to Renee, and they reside in Suwanee, GA with their two children, Kylan and Cristian.

BROADCASTER INFORMATION

#### **Shawn Estes**

Shawn Estes begins his third year in the NBC Sports Bay Area TV booth and on select road telecasts. Estes pitched for the Giants (1995-2001), Mets (2002), Reds (2002), Cubs (2003), Rockies (2004), Diamondbacks (2005), and Padres (2006, 2008). Estes had his best professional season in 1997, when he went 19-5 with a 3.18 ERA for the Giants. He was selected to the NL All-Star team in 1997. He also had four career home runs and 28 RBI, including a grand slam in 2000. Estes initially commit-

ted to play college baseball at Stanford, but instead signed with the Seattle Mariners after being selected in the first round of the 1991 MLB Draft. In 2010, he was honored with a plaque on the Giants Wall of Fame that lines the wall outside of Oracle Park. Estes began his broadcast career as a television color commentator for the Reno Aces of the Pacific Coast League in 2011. He has appeared as a pre and post-game show analyst on Giants telecasts on NBC Sports Bay Area since 2011. He supported the Multiple Sclerosis Read-A-Thon as a player, and continues his active support of charity work through his involvement with the Wender Weis Foundation for Children (www.wenderweis. org) and the Challenged Athletes Foundation (www. challengedathletes.org). In 2021, Estes received the Community Philanthropy Award from the Wender Weis Foundation (WWFC). The WWFC focuses on improving the lives of underserved children in the Bay Area. Estes and his wife, Nathalie, have four children Park in September, 2019. and reside in Phoenix.



Giants broadcaster Shawn Estes, Giants Vice-Chairman Rob Dean (far left) and NFL Hall of Famer Ronnie Lott (back right) supported the CAF Running and Mobility Clinic held at Oracle



#### **Hunter Pence**

Hunter Pence is a former Major League Baseball player, broadcaster, gamer, entrepreneur, and philanthropist. Pence's 14-year MLB career included two World Series Championships as a member of the San Francisco Giants (2012 and 2014), and four All-Star appearances. Pence was drafted by the Houston Astros in 2007 and went on to play for the Philadelphia Phillies (2011-2012), San Francisco Giants (2012-2018, 2020), and the Texas Rangers (2019). Pence was a four-time Heart and Hustle Award winner, which is voted on by former MLB players and presented annually to an active player who demonstrates a passion for the game of baseball and best embodies the values, spirit, and traditions of the game.

Now in retirement from baseball, Pence can be seen on broadcast appearances for NBC Sports Bay Area and MLB Network. In addition, he co-hosts the only year round global radio show devoted to college baseball "Perfect Game College Baseball" on SiriusXM.

Pence is the co-owner of Coral Sword Coffee in Houston, Texas, and Pineapple Labs, a coffee and lifestyle brand. Pence is an avid gamer streaming on Twitch regularly. Follow Hunter Pence on social media @hunterpence.

### ENGLISH RADIO & TELEVISION AFFILIATES & PRODUCTION

#### **NBC Sports Bay Area**

NBC Sports Bay Area, part of NBC Sports Regional Networks, has been the club's cable television rightsholder since 1990. In 2008, NBC Sports Bay Area (formerly CSN Bay Area) was formed as a partnership between NBC Sports Group and the San Francisco Giants and the network signed



a 25-year agreement to broadcast Giants games through the 2033 baseball season. In 2022, the network will continue to present all Giants regular season games in HDTV and will feature Giants related programming all year long. NBC Sports Bay Area serves more than four million households in Northern California, Nevada, Southern Oregon and Hawaii. In addition to the Giants, NBC Sports Bay Area serves as the television home of the Golden State Warriors and is the official regional sports network of the San Francisco 49ers.

#### **NBC Bay Area**

NBC Bay Area returns as the exclusive over the air ty rights holder to broadcast Giants games.



#### KNBR-104.5 FM/680 AM

The 50,000-watt Sports Leader, begins its 44th campaign with the orange and black. Giants fans can tune into all 162 games during the baseball season.





Darren Chan KNBR Radio Engineer/ Producer



Jeff Kuiper NBC Sports Bay Area/NBC Bay NBC Sports Bay Area/NBC Bay Area Television Producer



Jim Lynch Area Television Director



Carlos Orellana KSFN Radio Engineer/ Producer

MediaOne is the leading digital media company in the San Francisco Bay Area. MediaOne offers a wide range of services including live video production, broadcast engineering/venue management, transmission, webcasting, and corporate creative services. MediaOne is the official broadcast services provider for the San Francisco Giants and Oracle Park. MediaOne has managed the broadcast services for the Giants for the past 21 seasons, including the 2007 All-Star Game, the 2010 World Series, 2012 World Series, 2013 World Baseball Classic and 2014 World Series.



MediaOne operates three full service broadcast studios for TV and film production out of its Embarcadero facility. MOS works with some of Silicon Valley's largest corporations on-location to create video for a wide range of internal and external functions. It is the right choice for distributing your event to a worldwide audience, or seeing your company's vision come to life through our cameras.

For more information, check out www.mediaoneservices.com, and connect on Facebook at MediaOne.Services and Twitter @MediaOne Live.

## BROADCASTER INFORMATION SPANISH BROADCASTERS



#### **Erwin R. Higueros**

Erwin Higueros, a 34-year veteran of Bay Area sports broadcasting, begins his 24th full season, his 25th overall in the Giants' Spanish language radio booth. In addition to his broadcast responsibilities, Higueros is a member of the Giants front office, working in both the media relations and Hispanic marketing departments, and serves as the official Spanish language translator for the Club. In 2016, Higueros received a Northern California Area Emmy Award in the category of Outstanding Achievement Sporting Game Live for the first Giants game to be televised in Spanish on Telemundo/ KSTS-Channel 48. In 2018, Higueros was awarded a second Emmy for Outstanding Achievement Sports-News Feature/Segment (Spanish). In 2019, he was awarded a third Emmy for Outstanding Achievement Commercial-Single Spot or Campaign (Spanish). A multi-talented announcer, Higueros hosts several programs in Spanish including: G-Cast En Español, an in-season program which features exclusive interviews with Giants uniformed personnel in Spanish and four 30-minute television shows on Telemundo; Gigantes Podcast, a weekly podcast with interviews featuring former Giants players, coaches and staff members discussing the difficulties and sacrifices each of them has faced throughout his professional baseball journey; and Conversación Gigante, a 30-minute show that airs on Telemundo with in-depth interviews with Giants Latin players that allows each individual to tell the story about his personal journey to the Majors. An active participant in community programs, last November Higueros was the host for the virtual walk experience for the National Kidney Foundation Walk that originated from Oracle Park. In addition, prior to the 2020 presidential election he was the MC for a special voter engagement Chalk Talk that featured California Secretary of State Alex Padilla. In 2019, Higueros was the Spanish play-by-play radio announcer for the Anaheim Ducks first-ever hockey game in Spanish. The Ducks hosted the Vancouver Canucks as part of the celebration of Día de los Muertos at the Honda Center. This past year, Higueros once again provided the play-by-play for the Ducks' Día de los Muertos game vs. New Jersey. Higueros began his broadcasting career with the Oakland A's (1988-97), and was the play-by-play announcer for games that were televised on Telemundo-Channel 48 from 1995-97. A versatile broadcaster, Higueros was the Spanish play-by-play voice for a number of Bay Area professional sports teams including the San Francisco 49ers in 2000 and 2012-2013 seasons, the San Jose Sharks in 1995, and the Oakland Raiders in 1995-96 and 2002-06. He also handled the radio play-by-play duties on Spanish radio for the Fresno State Bulldogs football team (2009-14). Higueros broadcast the League Division Series for FOX Sports International in 2004-06. In 2013, Higueros was the recipient of the Community Service Award from the Hispanic Heritage Baseball Museum. Born in Guatemala, he moved to the United States when he was 12 years old. A graduate of Fremont High School in Oakland, he attended Cal State Hayward and the Columbia School of Broadcasting. Higueros resides in Brentwood with his wife, Maria. The couple has two grown children, Claudia and Erwin, Jr., and two grandchildren, Alison and Erwin, III.



#### Tito Fuentes

Tito Fuentes returns to the Giants' Spanish language broadcast booth for his 18th season. Fuentes previously served as a member of the Spanish language broadcast team from 1981-92, and in 1996-2004 he broadcast for FOX Sports International which is aired in Latin America. An active participant in the Giants' marketing efforts, he is a regular participant in the Giants Fantasy Camps. A former Major League second baseman who played for the Giants from 1965-74, Fuentes saw big league action with San Diego, Detroit and Oakland. The Havana, Cuba native was initially signed as an 18-year-old amateur before the start of the 1962 season and was the last baseball player signed directly out of Cuba before the United States embargo against Cuba. A .268 hitter over his 13-year career, he was voted the starting second baseman on the Dream Team for the Giants 25th Anniversary team by San Francisco fans in 1982. In 1997, "23" was inducted into the Cuban Baseball Hall of Fame. He and his wife, Maritza, reside in Reno, NV.



#### Carlos Orellana

Carlos Orellana is entering his 14th season as a Spanish radio engineer and producer in Major League Baseball and his 11th overall with the San Francisco Giants (2009-2011, 2015-present). Orellana began his radio career with the Giants in 2009, at the age of 18, as an assistant producer for KIQI Radio. He was the Oakland Athletics Spanish radio network producer from 2012-2014. In 2015, he rejoined the Giants Spanish radio booth as one of the producers for ESPN Deportes Radio and has remained a part of the broadcast team since. In addition to his producing duties, Orellana has been serving as the back-up play-by-play announcer for Erwin Higueros since the 2015 season. Aside from producing baseball games, the multi-talented San Francisco native has worked with the San Francisco 49ers (2009) and the Oakland Raiders (2013-2019). Orellana has also produced international broadcasts, including the NFL International Series Games in Mexico City (2016 and 2017) and the 2016 NHL Stanley Cup Final for Viasat Sports (Finland). In his young career Orellana has also engineered and produced prestigious events including the 2010 MLB World Series, 2012 and 2013 ALDS, 2012 NFC Divisional Playoffs, 2014 AL Wild Card, 2014, 16, and '21 NLDS, 2016 AFC Wild Card, and Super Bowl 50 Radio Row. He currently resides in Hayward with his wife, Daniela.



## OUR TEAM COVERING YOUR TEAM



## GIANTS BASEBALL PLAY BY PLAY PROGRAMMING WITH KRUK & KUIP, MILLER AND FLEM

PLUS WEEKENDS WITH

MARTY LURIE, BILL LASKEY & KERRY CROWLEY

OTHER INFO

### Ford C. Frick Award Winners

The Ford C. Frick Award is presented annually to a broadcaster for "major contributions to baseball." The award, named after the broadcaster, National League President, Commissioner, and Hall of Famer, has been presented annually since 1978. Frick was a driving force behind the creation of the Hall of Fame in Cooperstown and he helped foster the relationship between radio and the game of baseball.

Mel Allen and Red Barber were the first two recipients in 1978. A single winner has been selected in each year following.

The annual Frick Award ballot is created by a subcommittee of the voting electorate. A new election cycle has been established starting with the 2017 Award, rotating annually between Major League Markets (team-specific announcers); National Voices (broadcasters whose contributions were realized on a national level); and Broadcasting Beginnings (early team voices and pioneers of baseball broadcasting). This cycle will repeat every three years.

The Frick Award Committee casts ballots during November, and the results are announced during the Baseball Winter Meetings in December. The Frick Award electorate is comprised of the living Frick Award recipients and four broadcast historians/columnists.

Voters are asked to base their selections on "Commitment to excellence, quality of broadcasting abilities, reverence within the game, popularity with fans, and recognition by peers." To be considered, an active or retired broadcaster must have a minimum of 10 years of continuous major league broadcast service with a ball club, network, or a combination of the two.

The Ford C. Frick Award is presented annually during Hall of Fame Weekend. Each award recipient (not to be confused with an inductee) is presented with a calligraphy of the award and is recognized in the "Scribes & Mikemen" exhibit in the Library of the National Baseball Hall of Fame.

Below is a list of Giants broadcasters who have been recipients of the Ford C. Frick Award:



### **Russ Hodges**

Frick Award Winner: 1980

"Voice of Giants" for 21-year run that spanned both coasts...began in New York Giants' radio booth in 1949, followed club west in 1958, and broadcast San Francisco Giants games through 1970...author of most famous call in franchise annals, and perhaps in baseball history, with his "Giants Win the Pennant!" description of Bobby Thomson's playoff-winning homer against Brooklyn Dodgers Oct. 3, 1951...his "Bye-Bye Baby" call became synonymous with Giants home runs...Ford C. Frick Award winner entered Hall of Fame in 1980.



### Lindsey Nelson

Frick Award Winner: 1988

Nelson spent three seasons on the airwaves with the Giants from 1979-1981 after spending 17 seasons working in the New York Mets radio booth from 1962-1978...was nicknamed "Mr. New Year's Day" for calling the play-by-play of the Cotton Bowl Classic for 26 seasons on CBS...Nelson also called many Army-Navy games and was also the first announcer during the first NFL game on CBS that used instant replay where he had to remind viewers the programming wasn't live...was the Ford C. Frick Award winner in 1988.



### Lon Simmons

Frick Award Winner: 2004

One of original voices of San Francisco Giants, teaming with fellow Hall of Famer Russ Hodges to form arguably finest broadcast team in sports history...brought trademark "Tell It Goodbye" home run call to Giants broadcast booth for 23 years over three different stints (1958-'73, '76-'78 and '96-2002)...is only man to broadcast debuts for each of club's three San Francisco ballparks—Seals Stadium in 1958, Candlestick Park in 1960 and Pacific Bell Park in 2000...beloved for his wit and charm, Bay Area legend was inducted into Hall of Fame in 2004 as 29th winner of Ford C. Frick Award.



#### Jon Miller

Frick Award Winner: 2010

Miller, who has gained accolades for his attention to detail and his intellect, has spent four decades calling Major League Baseball games for the A's, Rangers, Red Sox, Orioles and his current team the Giants...was voice of ESPN's national Sunday Night Baseball telecasts for 21 years...broadcast 13 straight World Series on ESPN Radio and 16 overall...his energy, preparation and thoroughness has helped bring game to life in homes and hearts of so many listeners...Miller was honored as 35th Ford C. Frick Award recipient during Hall of Fame Weekend 2010.



### Al Michaels

Frick Award Winner: 2021

Al Michaels, whose passionate and authoritative voice was the nationwide soundtrack of the game for more than a decade, was the lead announcer for the Cincinnati Reds in 1971 and then the San Francisco Giants in 1974...Michaels joined ABC Sports in 1976, the beginning of a 30-year tenure with the network...he became lead announcer of Monday Night Baseball in 1983 while calling an array of other sports, including nearly two decades of Monday Night Football and calling the Miracle on Ice at the 1980 Winter Olympics...Michaels becomes the 45th winner of the Frick Award.

### San Francisco Giants Hispanic Marketing

The San Francisco Giants continue to grow and extend their reach within the Hispanic community of the Bay Area. The goal is to engage and interact with the Hispanic community, while simultaneously creating an experience that will resonate with the fan and make them identifiable with Gigantes baseball.

#### Media

SPANISH RADIO: Giants fans in the Bay Area can tune into Giants Spanish Radio Network to listen to broadcasts in San Francisco on Radio Lazer 1510 AM - KSFN, Radio Lazer San Jose 93.7 FM - KXZM, on La Mejor in Santa Rosa 104.1 FM - KJOR, on Radio Lazer in Sacramento 103.3 FM - KBAA, La Mexicana in Salinas 95.1 FM - KMLY and on La Mejor 107.3 FM - KNEZ in Reno. Veteran baseball announcers Erwin Higueros and Tito Fuentes deliver colorful and insightful play-by-play coverage.



Lazer Media owns and operates 40 radio stations across 19 markets in California and one in Nevada, with its top-rated Radio Lazer (Regional Mexican) and La Mejor (Spanish Adult Hits) networks, Latino (Spanish CHR Hits), La Mexicana (Ranchera), and KSTV-TV in Sacramento. Lazer Media is a privately-held, minority-owned and certified radio group. Visit https://lazermedia.com/ for more information.

**TELEMUNDO 48** is an owned and operated station of Telemundo, a division of NBCUniversal Owned TV Stations and a subsidiary of Comcast. Telemundo 48 has been the essential entertainment, sports and news source for the Bay Area local Hispanic community for over 30 years.



Telemundo 48 Area de la Bahía, **"Primeros Contigo",** is the breaking news station in Spanish TV.

The Official Spanish-Language Broadcast station of the FIFA World Cup 2022™

#### **Grassroots**

#### **Hispanic Heritage Events**

The Giants continue to establish events throughout the season that tailor to the Hispanic community and their respective culture. The following Hispanic events will take place during the 2022 season:

#### Mexican Heritage Day - May 5, 2022

Fiesta Gigantes - September 18, 2022

The San Francisco Giants host an annual Fiesta Gigantes event outside of Oracle Park. This popular event will be held on September 18, 2022 and celebrates the rich and diverse Hispanic culture in the Bay Area. The event features live music, entertainment, food and a children's area. In 16 seasons, Fiesta Gigantes has grown in popularity and continues to be one of the trademark community events of the season. In addition, the Giants will celebrate Mexican Heritage Day on May 2, 2022. For more information on the Giants Hispanic Marketing efforts, or for advertising opportunities, please call (415) 972-2028

### **SFG Productions**

SFG Productions is the in-house video production team for the San Francisco Giants and part of the Content and Entertainment Department and staffed with a team of editors, producers, motion designers and cinematographers. SFG Productions content and personnel are integrated with the 4K centerfield scoreboard for live in-game entertainment and Giants Enterprises events as well as producing original content for television, web, social media, commercials, promotional items and corporate initiatives. Since 2010, SFG Productions has won 14 Northern California Emmy® Awards.



**OTHER INFO** 

### THE SAN FRANCISCO GIANTS ARE DEDICATED TO ENRICHING OUR COMMUNITY THROUGH INNOVATION AND EXCELLENCE ON AND OFF THE FIELD

In a collaborative effort, the Giants Community Fund, the club's 501(c)(3) non-profit, and the team's Community Relations Department, work to identify, develop, support and raise awareness for people, issues and programs that are important to our fans and communities throughout the Bay Area and Northern and Central California.

On and off the field the 2021 season was a year marked by uncertainties, challenges, perseverance, and resiliency. The Giants on the field won a historic 107 games through grit, hustle, determination, preparation and hard work. Off the field the Giants helped encourage people to get vaccinated, recognized front line and essential workers for their dedication to assisting others during the COVID-19 Pandemic, continued to lead our community in addressing social justice causes, provided space for a pop-up food pantry to alleviate food insecurity in the community, and created college scholarships for San Francisco's Black youth to help pursue their dreams.



2021 Community Relations Highlights

### MLB VACCINATE AT THE PLATE

The Giants and Major League Baseball partnered with the San Francisco Department of Public Health and the COVID Command Center to get as many residents vaccinated against COVID-19 as possible. During the month of June, people who got vaccinated at one of San Francisco's designated vaccination sites received two complimentary tickets (1 voucher) for a Giants game between July and September. Overall 2,500 ticket vouchers were distributed throughout 50 vaccination sites in San Francisco.



The Giants became the first MLB team to incorporate Pride colors into their on-field uniforms when they faced the Chicago Cubs on Saturday, June 5 at Oracle Park. Players and coaches wore jerseys that featured an SF logo "Pride Patch" on their right sleeves and caps that incorporated the Pride colors into the SF



### **WILLIE MAYS** SCHOLARS PROGRAM

The Willie Mays Scholarship makes college aspirations come true for San Francisco's Black youth and empowers them to pursue their goals to achieve success in high school, college and beyond. Beginning in Fall 2021, five Scholars will be inducted annually and receive a scholarship of up to \$20,000 as part of \$70,000 worth of support through high school and college that includes hands-on mentoring and tailored wraparound support services. In partnership with Alive & Free and 100% College Prep, the Willie Mays Scholars will be equipped to succeed, through college and bevond.

### GILMAN FIELD DEDICATION WITH BRANDON CRAWFORD

In partnership with the Good Tidings Foundation, San Francisco Recreation and Parks, and shortstop Brandon Crawford, the Giants Community Fund restored the Gilman Playground baseball field to create a safer, equitable, state-of-the-art location for children to play baseball and softball. The field features a brand-new grass infield and outfield, a refurbished plaza entryway to the field, a fresh coat of paint on the backstop and new dugout fencing and benches





### **JUNIOR GIANTS**

Junior Giants returned to the field this summer with 10,860 boys and girls playing in 57 leagues throughout California, Nevada and Oregon. In 2021, Junior Giants introduced Play Ball Events and hosted 15 preseason clinics for 480 kids throughout Northern California to provide local players with an extra opportunity to get on the field. The Giants Community Fund also served 3,000 players virtually through Junior Giants at Home and two new online programs: Junior Giants Spring Training and Giants on the Go.



### **NIKE CITY CONNECT**

The Giants in partnership with Nike created a unique themed jersey featuring the Golden Gate Bridge Towers peeking over the thick San Francisco fog. These jerseys represent the fusion of cultures, vibrancy from the City streets, having a dream and believing in yourself, and the impactful work in the diverse communities of San Francisco. City ConnectED highlighted the stories of perseverance, hard work, dedication, grit and drive. These stories define success as impact –on their community, on those less fortunate, on their friends, family and teammates. Each story is a piece of San Francisco.

### COMMUNITY SPIRIT

Giants employees, from the players to the front office staff, are expected to give back to the community and our fans. Players and uniformed personnel do this through developing their own community programs or supporting existing programs in the form of appearances, financial contributions and relaying important messages through videos, press conferences and appearances. The front office staff supports many of the organization's community initiatives and actively volunteers their time throughout the year. Additionally, autographed items were donated to over 400 community partners who used them for fundraising purposes. A total of 33,879 tickets were distributed and donated through MLB's Players Give Back Program and MLB's Community Commissioner's Initiative which focused on giving back to essential workers, front line employees and local non-profits.

### WHO WE SUPPORT

Each season, the Giants team up with community organizations to raise awareness for various causes. The Giants used TV and radio broadcast spots, social media posts and in-game assets to support these causes. Programs included: Alzheimer's Awareness, Salute to the Military, Pediatric Cancer Awareness, Until There's A Cure, Strike Out Violence Day, Mental Health Awareness, Lou Gehrig Day, Junior Giants Stretch Drive, Heritage Nights, Step Up to the Plate for Homelessness, and many others.



### **MEDIA RELATIONS**



Matt Chisholm Vice President, Media Relations (415) 972-2441 mchisholm@sfqiants.com



Maria Jacinto
Senior Director, Broadcast
Communications & Media Operations
(415) 972-2447
mjacinto@sfgiants.com



Erwin Higueros Senior Manager, Hispanic Communications & Marketing (415) 972-2442 ehigueros@sfgiants.com



Megan Brown Manager, Media Relations (415) 972-2440 mbrown@sfgiants.com



Mike Passanisi Manager, Baseball Information (415) 972-2445 mpassanisi@sfgiants.com



Mariana De Paula Coordinator, Media Relations (415) 972-2443 mdepaula@sfgiants.com



Shana Daum
Senior Vice President,
Communications & Community
Relations
(415) 972-2496
sdaum@sfgiants.com



**Joan Ryan**Media &
Communications Consultant



Bobby Baksa Director, Player, Alumni & Community Relations (415) 972-1856 bbaksa@sfqiants.com

#### RADIO VOICES OF THE SF GIANTS

| English Radio   |   |
|---|---|
| Angel, Joe  | 1977-1978; 2002-2003  |
|   | 1974-1975   |
| Fairly, Ron   | 1987-1992   |
| Flemming, Dave  | 2004 - current  |
|   | 1981-1985   |
| Greenwald, Hank   | 1979-1986; 1989-1996  |
| Hagin, Wayne  | 1987-1988   |
| Higgins, Dennis   | 2000  |
| Hodges, Russ  | 1958-1970   |
| Krukow. Mike  | 1994 - current  |
|   |   |
| Kuiper, Duane   | 1985-1986; 1994 - current   |
| Kuiper, Duane   | <b>1985-1986; 1994 - current</b>  |
| Kuiper, Duane<br>Michaels, Al   | 1985-1986; 1994 - current   |
| Kuiper, Duane<br>Michaels, Al<br>Miller, Jon  | <b>1985-1986; 1994 - current</b><br>1974-1976   |
| Kuiper, Duane   | 1985-1986; 1994 - current<br>1974-1976<br>1997 - current<br>1979-1981   |
| Kuiper, Duane   | 1985-1986; 1994 - current<br>1974-1976<br>1997 - current  |
| Kuiper, Duane   | 1985-1986; 1994 - current<br>1974-1976<br>  |
| Kuiper, Duane   | 1985-1986; 1994 - current<br>1974-1976<br>1997 - current<br>1979-1981<br>2004 - 2010<br>1993-2001<br>1973; 1976-1978; 1996-2002<br>1986 |
| Kuiper, Duane Michaels, Al. Miller, Jon Nelson, Lindsey Papa, Greg Robinson, Ted Simmons, Lon Stone, Phil Thompson, Bill. | 1985-1986; 1994 - current 1974-1976 1997 - current 1979-1981 2004 - 2010 1993-2001 1973; 1976-1978; 1996-2002 1986 1965-1975            |
| Kuiper, Duane Michaels, Al. Miller, Jon Nelson, Lindsey Papa, Greg Robinson, Ted Simmons, Lon Stone, Phil Thompson, Bill. | 1985-1986; 1994 - current<br>1974-1976<br>1997 - current<br>1979-1981<br>2004 - 2010<br>1993-2001<br>1973; 1976-1978; 1996-2002<br>1986 |

### Spanish Radio

| Alfonso, Carlos   | 2021                       |
|-------------------|----------------------------|
| Areas, Evelio     | 1981                       |
| Benard, Marvin    | 2016-2018                  |
| Bolaños, Enrique  | 1982                       |
|                   | 1993-1998                  |
| Fuentes, Tito     | 1981-1991; 2004 - current* |
| González, Julio   | 1989-1990; 1993-1997       |
| Higueros, Erwin   | 1998 - current             |
| Martinez, Edgard  | 1981-1982, 1986-1988, 1993 |
| Martinez, Ramon   | 1983                       |
|                   | 2017-2019                  |
| Ortega, Eduardo   | 1991                       |
|                   | 1995-2006                  |
| Provedor, Armando | 1984-1985                  |
|                   |                            |
|                   | 1985-1986                  |
| Valentín, Rubén   | 1981                       |
|                   |                            |

NOTE: Hodges also broadcast New York Giants games from 1949-1957.

\* - Did not broadcast games in 2020 due to COVID-19. **Javier Lopez** and **Shawn Estes** did not broadcast any games due to COVID-19 in 2020.

### 2022 Regular Season Schedule



12:10 **COL** 

NYM

31

19

26

CIN

27

:10 **28** 

| JUNE \$                   |                              |                          |                                      |  |                                  |                                  |  |  |  |  |  |
|---------------------------|------------------------------|--------------------------|--------------------------------------|--|----------------------------------|----------------------------------|--|--|--|--|--|
| SUN                       | MON                          | TUE                      | 3:05 1<br>PHI $\diamondsuit$         | 3:40 <b>2</b> MIA $\diamondsuit$       | 3:40 <b>3</b> MIA $\diamondsuit$ | 1:10 <b>4</b> MIA $\diamondsuit$ |  |  |  |  |  |
| 10:40am <b>5</b><br>MIA � | 6                            | 6:45 <b>7</b>            | 6:45 <b>8 COL ♦</b>                  | 12:45 <b>9</b> COL �                   | 7:15 <b>10</b><br>LAD 💠 🗆        | 4:15 <b>11 LAD</b>               |  |  |  |  |  |
| 1:05<br>LAD •             | 6:45<br>KC ◆                 | 6:45 <b>14</b><br>KC •   | 12:45 <b>15 KC</b> •                 | 16                                     | 4:05<br>PIT 💠                    | 1:05<br>PIT 💠                    |  |  |  |  |  |
| 10:35am 19<br>PIT 💠       | <sub>4:20</sub> 20<br>ATL <> | 4:20 <b>21</b><br>ATL \$ | 4:20 <b>22</b><br>ATL $\diamondsuit$ | 9:20am <b>23</b><br>ATL $\diamondsuit$ | 7:15 <b>24</b><br>CIN �          | 4:15 <b>25</b><br>CIN <b>=</b>   |  |  |  |  |  |
| 1:05 <b>26</b> CIN •      | 27                           | 6:45<br>DET <            | 12:45 <b>29</b><br>DET •             | 30                                     |                                  |                                  |  |  |  |  |  |

| HOME EXHIBITION | ROAD EXHIBITION       | HOME AWAY |
|-----------------|-----------------------|-----------|
| Dates time a    | and annonents subject | to change |

| Jl   | JI         | Y    |            |      |            |       |            |      |            |      |            | G G  | ð        |
|------|------------|------|------------|------|------------|-------|------------|------|------------|------|------------|------|----------|
| SU   | N          | М    | ИС         | TI   | JE         | WE    | D          | TH   | U          | 7:15 | 1          | 1:05 | 2        |
|      |            |      |            |      |            |       |            |      |            | CWS  | <b>♦</b>   | CWS  | <b>♦</b> |
| 1:05 | 3          | 6:10 | 4          | 6:40 | 5          | 6:40  | 6          | 6:40 | 7          | 6:40 | 8          | 4:15 | 9        |
| CWS  | <u> </u>   | ARI  | $\Diamond$ | ARI  | $\Diamond$ | ARI   | $\Diamond$ | SD   | $\Diamond$ | SD   |            | SD   | •        |
| 1:10 | 10         | 6:45 | 11         | 6:45 | 12         | 12:45 | 13         | 6:45 | 14         | 7:15 | 15         | 4:15 | 16       |
| SD   | $\Diamond$ | ARI  | <b>♦</b>   | ARI  | <b>♦</b>   | ARI   | <b>♦</b>   | MIL  | <b>♦</b>   | MIL  | <b>♦</b>   | MIL  |          |
| 1:05 | 17         |      | 18         |      | 19         |       | 20         | 7:09 | 21         | 7:10 | 22         | 4:15 | 23       |
| MIL  | <b>♦</b>   | AL   | L-S        | TA   | R B        | REA   | <b>IK</b>  | LÄD  | $\Diamond$ | LAD  | $\Diamond$ | LÄĎ  |          |
| 1:10 | 24         | 6:40 | 25         | 6:40 | 26         | 12:40 | 27         | 6:45 | 28         | 7:15 | 29         | 6:05 | 30       |
| LAD  | $\Diamond$ | ARI  | $\Diamond$ | ARI  | $\Diamond$ | ARI   | $\Diamond$ | CHC  | <b>♦</b>   | CHC  | <b>♦</b>   | CHC  | <b>♦</b> |
| 1:05 | 31         |      |            |      |            |       |            |      |            |      |            |      |          |
| CHC  | <b>♦</b>   |      |            |      |            |       |            |      |            |      |            |      |          |

| AU                            | AUGUST §       |             |            |        |                 |       |          |      |                 |      |            |  |  |  |
|-------------------------------|----------------|-------------|------------|--------|-----------------|-------|----------|------|-----------------|------|------------|--|--|--|
| SUN                           | MON            | TU          | E          | WE     | D               | TH    | U        | F    | ₹I              | SAT  |            |  |  |  |
|                               | 6:45           | 6:45        | 2          | 6:45   | 3               | 12:45 | 4        |      | 5               | 4:07 | 6          |  |  |  |
|                               | ĽÄĎ <          | LIAD        | <b>♦</b>   | ĽÄĎ    | <b>♦</b>        | LAD   | <b>♦</b> |      |                 | ÖÄK  | $\Diamond$ |  |  |  |
| 1:07 <b>7</b>                 | 6:40           | 6:40        | 9          | 1:10   | 10              |       | 11       | 7:15 | 12              | 6:05 | 13         |  |  |  |
| OAK 💠                         | SD <           | <u>  SD</u> | $\Diamond$ | SD     | $\Diamond$      |       |          | PIT  | <b>♦</b>        | PIT  | <b>♦</b>   |  |  |  |
| 1.05                          | 6·45 15        | 6:45        | 16         | 6:45   | 17              | 12:45 | 18       | 5:40 | 19              | 5:10 | 20         |  |  |  |
| 1:05 PIT                      | 6:45 C         | 1.01        | <b>♦</b>   | ĂŔĬ    | <b>♦</b>        | ÄRI   | <b>♦</b> | ĊŎŁ  | $\Diamond \Box$ | ČÖĽ  | $\Diamond$ |  |  |  |
| <sub>12:10</sub> <b>21</b>    | 22             | 4:10        | 23         | 10:10a | <sub>1</sub> 24 |       | 25       | 5:10 | 26              | 4:15 | 27         |  |  |  |
| COL 💠                         |                | DET         | $\Diamond$ | DET    |                 |       |          | MIN  | $\Diamond$      | MIN  | $\Diamond$ |  |  |  |
| 11:10 <sub>AM</sub> <b>28</b> | 6:45 <b>29</b> | 6:45        | 30         | 12:45  | 31              |       |          |      |                 |      |            |  |  |  |
| MIN 💠                         | SD 💠           | l on        | <b>♦</b>   | SD     | <b>♦</b>        |       |          |      |                 |      |            |  |  |  |

| S                  | SEPT/OCT §    |                    |            |                    |             |                     |            |                     |    |                    |             |                       |                  |
|--------------------|---------------|--------------------|------------|--------------------|-------------|---------------------|------------|---------------------|----|--------------------|-------------|-----------------------|------------------|
| su                 | N             | МС                 | N          | TU                 | E           | WE                  | D          | TH                  | 1  | 7:15               | 2           | S.A<br>1:05           | <b>3</b>         |
|                    |               |                    |            |                    |             |                     |            |                     |    | ΡΉĬ                | _           | ΡΉĬ                   | <b>♦</b>         |
| 1:05<br><b>PHI</b> | 4             | 7:10<br><b>LAD</b> | <b>5</b>   | 7:10<br><b>LAD</b> | 6<br>\$     | 1:10<br><b>LAD</b>  | <b>7</b> ♦ | 1:10<br><b>MIL</b>  | 8  | 1:05<br><b>CHC</b> | 9           | 11:20 <i>/</i><br>CHC |                  |
| 11:20/<br>CHC      | 11<br>♦       | 6:45<br><b>ATL</b> | 12         | 6:45<br><b>ATL</b> | 13          | 12:45<br><b>ATL</b> | 14         |                     | 15 | 7:15<br><b>LAD</b> | <b>16</b>   | 6:05<br><b>LAD</b>    | 17<br>•          |
| 1:05<br><b>LAD</b> | 18            | 5:40<br><b>COL</b> | 19<br>♦    | 5:40<br><b>COL</b> | <b>20</b> ♦ | 5:40<br><b>COL</b>  | 21<br>♦    | 12:10<br><b>COL</b> | 22 | 6:40<br><b>ARI</b> | 23          | 5:10<br><b>ARI</b>    | <b>24</b> ♦      |
| 1:10<br><b>ARI</b> | 25<br>♦       |                    | 26         | 6:45<br><b>COL</b> | <b>27</b>   | 6:45<br><b>COL</b>  | 28         | 6:45<br><b>COL</b>  | 29 | 7:15<br><b>ARI</b> | <b>30</b> ♦ | 1:05<br><b>ARI</b>    | 1                |
| 1:05<br><b>ARI</b> | <b>2</b><br>♦ | 6:40<br><b>SD</b>  | <b>3</b> ♦ | 6:40<br><b>SD</b>  | <b>4</b> ♦  | TBD<br><b>SD</b>    | <b>5</b> ♦ |                     | 6  |                    | 7           | 03/2                  | <b>8</b><br>1/22 |

Watch the Giants on: NBC Sports Bay Area ♦ NBCSBA+♦ NBC Bay Area ☐ FOX SATURDAY ESPN ♦ YouTube ▷ Follow the Giants on radio: KNBR 104.5FM/800AM En Espaind: KSFN 1510 AM | Live Stream on MyTeams App | MLB.TV

Join the Giants on Twitter and Facebook at sfgiants.com/connect

The 2022 Giants Media Guide was written, edited and produced by Mike Passanisi, Megan Brown, Maria Jacinto, Erwin Higueros, Mariana De Paula and Matt Chisholm; designed and edited by Theodore Wu, and published by the Giants Creative Services Department.

Layout and design: Theodore Wu, Jessica Siao and Mike Passanisi

Photography: Andy Kuno, Suzanna Mitchell, MLB Photos, Austin Ginn, Ashley Grems, Chris Bowersox, Jim Kirkland, Cincinnati Reds Creative Services, Blaine Ohigashi/Los Angeles Angeles Angels, Scott Paulus/Milwaukee Brewers, Brace Hemmelgarn/Minnesota Twins, Pittsburgh Pirates Photography, St. Louis Cardinals Archive, Chiba Lotte Marines/Nippon Professional Baseball, Barney Yoo/KBO, Japan Vector Art courtesy FreeVectorFlags.com.

Cover designed by Brian Bisio

Special thanks to Shana Daum, Bobby Baksa, Joan Ryan, Tess Oliphant, Bertha Fajardo, Brian Bisio, Suzanna Mitchell, Terri Guess, Jeremy Shelley, Yeshayah Goldfarb, Kyle Haines, Eric Flemming, Jose Bonilla, Gabe Alvarez, Mike Navolio, Karen Sweeney, Brad Grems, Abe Silvestri and Dave Groeschner. Also thanks to David Kronheim and Doug Kelly.

The Giants Media Guide is printed by H&H Printing, Inc.

4:08

10:40<sub>44</sub>**29** 

5:40

1:05

30

PHI

# Giants fans, shop at Safeway...



## ...save on fuel at Chevron.



Shop at Safeway and earn Gas Rewards.

Redeem Gas Rewards to save up to 20¢/gallon\*
at participating Chevron stations.





### Scan QR to download the Chevron Mobile App today!

Message and data rates may apply.
\*MAXIMUM CAS PEWARD AT DAR

\*MAXIMUM GAS REWARD AT PÁRTICIPATING CHEVRON OR TEXACO STATIONS IS \$0.20 PER GALLON OF CHEVRON OR TEXACO BRANDED FUEL AND \$1 PER GALLON AT ALBERTSONS COMPANIES BANNER GAS STATIONS. Points are redeemed in increments of 100, which is equal to 1 reward ("Reward"): 100 points = 10¢ per gallon Gas Reward, 200 points = 20¢ per gallon Gas Reward, 500 points = 50¢ per gallon Gas Reward, 1000 points = 51 per gallon Gas Reward, provided that in no event will the final fuel price be less than \$0.01 per gallon. Point totals less than 100 expire at the end of the calendar month in which they were earned. Rewards earned during each month can be used through the end of the following calendar month. Gas Reward savings are limited to 25 gallons for one vehicle per transaction—subject to rounding for Chevron or Texaco in-store fuel transactions and/or transaction dollar limits on your payment card set by your financial institution. Gas Rewards eligibility must be established before pumping fuel to be able to redeem Gas Rewards in that transaction. Gas Rewards are available for use at participating Chevron and Texaco stations approximately 4 hours after earning them and may be redeemed only at participating Chevron and Texaco stations and at Safeway, Vons, and Carrs/Safeway branded fuel stations (collectively, "Albertsons Companies Banner stores"). Fast Forward and SmartCheck are not accepted as forms of payment at Chevron and Texaco stations. Other restrictions and exclusions apply. See full program details in the Albertsons Companies Banner stores mobile apps or websites.



Partners in innovation on and off the field



