

2018 MEDIA GUIDE



HEARTHE ROCKIES 850 AM - 94.IFM

Listen to every Rockies game on KOA NewsRadio 850 AM & 94.1 FM. Jack Corrigan and Jerry Schemmel bring you the excitement of your Colorado Rockies.

KOANewsRadio.com







Colorado Rockies Baseball Club

Coors Field • 2001 Blake Street • Denver, CO 80205

www.Rockies.com

Facebook.com/Rockies ◆ Twitter: @Rockies ◆ PR Twitter: @RockiesPR ◆ Spanish Twitter: @LosRockies

GENERAL CLUB INFORMATION

Home: Coors Field (Seating cap 46,897; Ballpark cap 50,144)

First Game: April 26, 1995

Surface: Grass

Fences (LF-CF-RF): 347', 415', 350' League/Division: National League West Founded: 1990, Colorado Baseball Partnership

Inaugural Season: 1993

Colors: Purple, Black and Silver

Owner/Chairman & CEO: Richard L. Monfort Owner/General Partner: Charles K. Monfort Senior Vice President/GM: |eff Bridich

Manager: Bud Black

Coors Field Main Number......(303) 292-0200 Fax.....(303) 312-2116

Important Contact Numbers

Rockies Customer Service.....(303) ROCKIES Rockies Tickets......(303) ROCKIES Salt River Fields at Talking Stick.....(480) 362-2800

Rockies Communications Department

Warren Miller......(303) 312-2326 Cory Little(303) 312-2232 Nick Parson/Credentials......(303) 312-2327 Abby Sanders......(303) 312-2229 MLB Public Relations (212) 931-7878

TABLE OF CONTENTS

FRONT OFFICE	3-24
2018 ROCKIES	25-177
Coaches/Support Staff	26-40
40-Man Roster	41-44
Players A-D	46-90
Players E-K	91-113
Players L-M	114-129
Players N-R	130-155
Players S-Z	156-177
2017 IN REVIEW	179-190
RECORDS & HISTORY	191-284
Team Record, All-Time and By Month	192-200
Home and Road, Team Batting and Pitching	201-203
Batting, Pitching and Fielding, Individual Leaders	204-212
Franchise Record Book	213-230
Home Run History	231-239
Low-Run Games & Comebacks	240-241
Rockies on Opening Day, Special Occasions	242-246
The Last Time It Happened	247-250
All-Time Roster, alphabetical	251-254
All-Time Roster, numerical	254-256
Key Dates in Rockies History	257-260
Franchise Firsts	261

Award Winners and All-Stars	262-26
Postseason History	265-28
Attendance	284
2018 OPPONENTS	
SCOUTING & PLAYER DEVELOPMENT.	297-372
Player Development	298-300
Scouting	301-30!
Triple-A	30
Double-A	30
High-A	308
Low-A	309
Short Season-A	310
Rookie	31
Dominican Summer League	312-314
Minor League Affiliate Reviews & Stats, by Team	315-32
Minor League Players	328-37
MEDIA INFORMATION	373-379
SPRING TRAINING	381-384
GENERAL INFORMATION	387-392
Community	388-390
Coors Field Information & Promotions	391-392

2018 COLORADO ROCKIES MEDIA GUIDE


The 2018 Colorado Rockies Media Guide was produced by the club's Communications & Marketing Department. Information is as of February 20, 2018. Statistics provided by Elias Sports Bureau, STATS, LLC., Baseball Information System, Baseball-Reference and SABR. This publication was printed by Ben Franklin Press. All photos-unless otherwise noted-are courtesy of the Colorado Rockies Baseball Club and Clarkson Creative. This guide is an official copyrighted publication; all rights reserved. Any reproduction of the guide without written permission from the Colorado Rockies Baseball Club is strictly prohibited.

© 2018 Colorado Rockies



Don Baylor

June 28, 1949 - Aug. 7, 2017



Don Baylor was the franchise's first manager and there was never a doubt that the hard-nosed player who was known for his leadership on and off the field was the perfect man to oversee the day-to-day world of an expansion team.

He knew how to get players to relax, like the first day of Spring Training when he greeted the expansion roster for the first time. Well aware that many of them didn't know one another, and that they basically had come from franchises that felt they were expendable, he and Bryn Smith, a veteran pitcher, handed out name tags, which became a lighthearted point of discussion.

But he also demanded a respect for the game and the franchise. From day one, Baylor had all players standing on the top step of the dugout for the playing of the national anthem before every game.

"If we can't find three minutes out of a day to show unity, we are in trouble," he replied when a visitor asked him about it.

And players wore sport coats, ties and slacks when the team traveled, regardless of the time they were to arrive in the next city.

"We will have enough people look at us as the Bad News Bears, we don't need to act like them," he told his team. "We need to respect ourselves and the game. We need to have pride in who we are."

The pride was heightened in the franchise's third year of existence. The Rockies claimed the 1995 Wild Card spot to advance to the postseason quicker than any of the 10 previous expansion teams.

The respect for Baylor was so strong that when Clint Hurdle, who was a hitting coach for Baylor, became manager of the team, he brought Baylor back as a member of his coaching staff.

"It was a no-brainer," says Hurdle. "He was the man who opened the door for me and he was the man who showed me how to handle the job. He was so much more than a manager. He was an inspiration."

Diagnosed with multiple myeloma in 2003, Baylor passed away on Aug. 7, 2017.

- Tracy Ringolsby



Front Office Directory

Tiont Office Directory	
EXECUTIVE OFFICERS	
Owner/Chairman & Chief Executive Officer	Richard L. Monfort
Owner/General Partner	
Executive Vice President/Chief Operating Officer	Gregory D. Feasel
Executive Vice President/Chief Financial Officer & Chief Legal Officer	Harold R. Roth
Senior Vice President & General Manager	Jeffrey T. Bridich
Vice President - Communications & Marketing	Jill Campbell
Vice President - International Scouting and Development	Rolando Fernandez
Vice President/Chief Customer Officer - Ballpark Operations	
Vice President - Community & Retail Operations	
Vice President - Finance	Michael J. Kent
Vice President - Ticket Sales, Operations & Services	
Vice President - Corporate Partnerships	
Vice President - Scouting	VVIIIIam E. Schmidt
Vice President - Human Resources	Elizadeth E. Stecklein
EXECUTIVE OFFICE	
Executive Assistant to the Owner/Chairman & Chief Executive Officer	Terry Douglass
BASEBALL OPERATIONS	
Assistant to the Senior Vice President & General Manager	
Special Assistant to the General Manager	
Director - Pitching Operations	Mark Wiley
Assistant General Manager - Baseball Operations/Assistant General Counsel	
Manager - Baseball Operations	
Manager - Baseball Research and Development	
Systems Developer - Baseball Research and Development	
Data Architect - Baseball Research and Development	
Full Stack Developer - Baseball Research and Development	Bryce Leonard
Senior Director - Player Development	
Manager - Player Development	
Coordinator - Minor League Video/Baseball Operations Assistant	
Coordinator - Minor League Operations	
Senior Director - Scouting Operations	Marc Gustafson
Assistant Director - Scouting Operations	Sterling Monfort
Assistant Director - Scouting	
Coordinator - Scouting Research/Staff Counsel	
Assistant - Scouting/Baseball Operations	Irma Castañeda
Assistant General Manager - Player Personnel	Jon Weil
Special Assistant - Player Personnel	Ty Coslow
Advance Scout	Joe Little
Advance Scout	
Director - Major League Operations	Paul_ Egins
Senior Director - Medical Operations & Special Projects	Tom Probst
Head Athletic Trainer	
Assistant Athletic Trainer	
Director - Physical Performance	Gabe Bauer
Coordinator - Major League Physical Performance	
Major League Operations Assistant/Bullpen Catcher	Aaron Munoz
Manager - Major League Clubhouse	
Coordinator - Major League Clubhouse	
Culinary Nutritionist	
Video Coordinator	
video Cool dillatol	Briair joiles
BUSINESS OPERATIONS	
Assistant to the Executive Vice President/Chief Operating Officer	Kimberly Olson
DALL DARK OPERATIONS	
BALLPARK OPERATIONS	1
Assistant to the Vice President/Chief Customer Officer - Ballpark Operations	
Senior Director - Food Service Operations & Development	
Ballpark Services & Events Coordinator	
Senior Director - Guest Services	Steven burke



(Front Office Directory, continued)

Manager - Guest Services	Brian Schneringer
Manager - Guest Services	
Supervisor - Guest Services	Steve Wierenga
Assistant - Guest Services	
Director - Security	
Head Groundskeeper	
Assistant Head Groundskeeper	
Groundskeeping Assistant	
Groundskeeping Assistant	
Senior Director - Engineering and Facilities	
Director - Engineering	
Director - Facilities	
Engineering Administrator	
Maintenance Mechanic	
Maintenance Mechanic	
Manager - Audio & Video Engineer - Audio & Video	
Engineer - Audio & Video	
Manager - Engineering	
Engineer	
Senior Director - Information Systems	Mike Bush
Senior Technology Advisor	Bill Stephani
Manager - Information Systems	Matt Stack
Voice/Network Administrator	Jeff Von Feldt
Help Desk Coordinator	
Assistant - Information Systems Support	Alex Abbott
COMMUNICATIONS & MARKETING	
Senior Director - Communications	Warren Miller
Supervisor - Communications	
Coordinator - Communications	
Assistant - Spanish Language Translator/Communications	
Director - Digital Media & Publications	
Assistant - Social Media & Publications	
Editor/Designer - Communications & Marketing	
Graphic Designer and Marketing Coordinator	Erin Shneider
Team Photographer	Matt Dirksen
0 1	
COMMUNITY & RETAIL OPERATIONS	
Assistant to the Vice President - Community & Retail Operations	
Assistant Director - Community Affairs	
Administrator - Community and Retail Operations	
Senior Director - Retail Operations	
Assistant Director - Retail Operations	Kristi Baxter
Manager - Community Affairs/Archives	
Manager - Authentics Program, Coors Field	
Manager - Rockies Dugout Store, Aurora	
Manger - Rockies Dugout Store, Colorado Springs	
Manager - Rockies Dugout Store, FlatIron Crossing	
Manager - Rockies Dugout Store, Greeley	
Manager - Rockies Dugout Store, Littleton	
Supervisor - Coors Field Reciving & Distribution	renny Stermer
CORPORATE PARTNERSHIPS	
Assistant to the Vice President - Corporate Partnerships	
Director - Client Services and Events	Kari Anderson
Coordinator - Client Services and Events	
Coordinator - Client Services and Events	Katie Shepard



(Front Office Directory, continued)

Senior Account Executive - Corporate Partnerships	
Account Executive - Corporate Partnerships	
Senior Director - In-Game Entertainment & Broadcasting	Vant Vrashalden
Supervisor - Rockies Vision	Leff Doneboo
Motion Graphics Artist - RockiesVision	Paul Borger
Videographer/Editor - Rockies Vision	Kyle Woodiel
Public Address Announcer	
Manager - Promotions & Event Operations	
Coordinator - Promotions & Event Operations/Broadcasting	Beverly Coleman
Coordinator - Promotions & Event Operations	Alex Hill
Coordinator - Promotions & Event Operations	Emily Willson
Mascot Coordinator	Justin Roe
HUMAN RESOURCES	
Human Resources Administrator	Melanie James
TICKET SALES, OPERATIONS & SERVICES	
Senior Director - Season Tickets, Renewals & Business Strategy	loff Pannar
Assistant Director - Season Tickets	
Season Ticket Representative - Data Development	
Season Ticket Representative - Data Development	
Senior Director - Ticket Services, Finance & Technology	
Assistant Director - Ticket Operations	Kevin Flood
Manager - Ticket Operations	Scott Nivon
Coordinator - Ticket Operations	Ashlay Schultz
Coordinator - Ticket Operations	
Manager - Ticket Technology	
Representative - Ticket Technology	
Representative - Ticket Technology	
Assistant - Ticket Finance/Analytics	Brenna Nelson
Manager - Ticket Services	
Representative - Ticket Services	Iohn Dickson
Senior Director - Groups, Suites & Outbound Sales	
Supervisor - Group Sales	Reuben Donnelly
Account Executive - Group Sales	Hannah Browne
Account Executive - Group Sales	Daniel Murphy
Coordinator - Group Sales	Sydney Ware
Manager - Suites & Party Facilities	
Supervisor - Suites & Party Facilities Operations	Andy Finley
Representative - Suites & Party Facilities	Ryan Keeler
Manager - Inside & Outbound Sales	
Supervisor - Inside Sales	Justin Bennett
Senior Account Executive - Outbound Sales	Todd Thomas
Account Executive - Outbound Sales	
Assistant - Inside & Outbound Sales	Danielle Brooks
FINANCE	
Assistant to the Executive Vice President/Chief Financial Officer & General Counsel	Tammy Vargara
General Counsel	Brian Gaffnoy
Senior Director - Procurement	
Coordinator - Procurement	,
Business Intelligence Analyst	
Senior Director - Accounting	
Accountant	
Accountant	
Payroll Administrator	
Payroll Assistant	
. 47. 5 7. 55.54416	





Richard L. Monfort Owner/Chairman & Chief Executive Officer

Dick Monfort enters his 21st season with the Rockies franchise in 2018 and continues in his role as Owner/Chairman and Chief Executive Officer for the club. A Colorado native, Monfort and the Colorado Rockies Ownership Group have established the Colorado Rockies Baseball Club as a leading organization in the Rocky Mountain Region in both sports and

Brothers Dick and Charlie Monfort have done extensive community outreach through their family-directed Monfort Family Foundation. In September 2004, the Monfort Family Foundation gifted \$10 million to Children's Hospital Colorado for the construction of a new medical facility in Aurora, Colo. The oncology floor of the new hospital is named in memory of Rick Wilson, a cousin of the Monfort family. The foundation is a longtime provider of

funding and endorsement for the Boys & Girls Clubs in Metro Denver and Weld County. Also active in higher education, the Monfort family supports the Monfort School of Business at the University of Northern Colorado and the Monfort Excellence Fund at Colorado State University; both impact students, faculty and the Northern Colorado community through scholarships for exceptional students and support of outstanding faculty. Other organizations that have benefited from the Monfort family's

years of philanthropic work include CU Cancer Center, Craig Hospital, United Way, the Denver Art Museum and Habitat for Humanity.


Individually, Monfort was the 2008 recipient of the United Way of Weld County Humanitarian of the Year Award-an award his father, Kenny Monfort, received twenty years earlier. Monfort is currently the Chairman of the University of Northern Colorado Board of Trustees and the Chairman of the Board of Directors of University of Colorado Health

Monfort spent 25 years in the cattle business, primarily with his family's company. He became president of Monfort of Colorado, Inc., a subsidiary of ConAgra, in 1987 and in 1991 became president and CEO of ConAgra Red Meats. After retiring from ConAgra in 1995, he helped launch the Montera Cattle Company in 1996. Currently, he owns the Hyatt Regency Indian Wells Resort & Spa in Indian Wells, Calif.

A 1976 graduate of the University of Northern Colorado, Monfort has a Bachelor of Arts Degree in business management. In May 2012, Colorado State University President Tony Frank awarded the honorary degree of Doctor of Humane Letters to Monfort in recognition of his significant contributions to Colorado industry and higher education. Also in May 2014, he was awarded an honorary Doctor of Business Administration in Entrepreneurship by Johnson & Wales University.

Born April 27, 1954, Monfort makes his home in Greeley, Colo., and he has three children: daughter Dr. Lyndsey Graber M.D. and sons Walker and Sterling, who both work with him at the Colorado Rockies.









Charles K. Monfort Owner/General Partner

Charlie Monfort, Owner/General Partner, is a club founder and has been one of the Rockies' managing general partners since 1992.

Brothers Dick and Charlie Monfort have done extensive community outreach through their family-directed Monfort Family Foundation. In September 2004, the Monfort Family Foundation, gifted \$10 million to Children's Hospital Colorado for the construction of a new medical facility in Aurora, Colo. The oncology floor of the new hospital is named in memory of Rick Wilson, a cousin of the Monfort family. In addition, the family funded a display of artwork, photography and Rockies memorabilia to enhance the seventh floor of the hospital. The foundation is a longtime provider of funding and endorsement for the Boys & Girls Clubs in Metro Denver and Weld County. In 2012, they matched dollar for dollar on fans' collected

contributions for Coloradoans devastated by summer wildfires. Also active in higher education, the Monfort family supports the Monfort School of Business at the University of Northern Colorado and the Monfort Excellence Fund at Colorado State University; both impact students, faculty and the Northern Colorado community through scholarships for exceptional students and support of outstanding faculty. Other organizations that have benefited from the Monfort family's years of philanthropic

work include CU Cancer Center, Craig Hospital, United Way, the Denver Art Museum and Habitat for Humanity.

Charlie was named president of Monfort International Sales Corporation in 1988, and under his guidance, it became one of the largest beef exporters in the world and the leading exporter of beef products to Asia. In 1990, Monfort became president of ConAgra Refrigerated Foods International, Inc., which consolidated Monfort International Sales Corporation with all of ConAgra's international refrigerated foods companies. Charlie resigned from ConAgra in late 1997 in order to concentrate on his leadership role with the Rockies.

Born Oct. 30, 1959, Monfort has a Bachelor of Science degree in marketing & business management from the University of Utah (1982) and served as president of Kappa Sigma Fraternity. He currently serves on the Special Olympics Board of Directors, is a member of the Advisory Board for the University of Utah and is an active supporter of the Denver Dream program.

Monfort continues to make his home in Greeley, Colo., and has four children: son Kenny, daughter Ciara and twins, son Lucas and daughter Danica.







Colorado Rockies Ownership Group

Linda Alvarado

Alvarado Construction, Inc.

Linda Alvarado is President and CEO of Alvarado Construction, Inc., a Denver-based commercial general contractor, construction manager, development, design/build and property management firm that has built projects across the United States and internationally.

Alvarado is also a corporate director of 3M Company and Pitney Bowes.

She is an inductee of the Latin American International Sports Hall of Fame, the National Women's Hall of Fame in Seneca Falls, New York, the National Minority Business and Women's Business Enterprise Hall of Fame.

Among her many leadership positions in civic and charitable organizations, Alvarado is a founding trustee of The Rose Community Foundation, a director of the Taco Bell Foundation, founding member and past chairman of the board of the Denver Hispanic Chamber of Commerce, the Colorado Latino Community Foundation and Commissioner of the White House Initiative for Hispanic Excellence in Education.

Marne Obernauer, Jr. Breakthru Beverage Group

Marne Obernauer, Jr., is a director of Breakthru Beverage Colorado, a major wholesale distributor of fine wines, spirits and craft beers in Colorado, and he is a member of the Board of Directors of its parent, Breakthru Beverage Group, a national wholesale organization.

From 1982-98, Obernauer was chairman and CEO of Devon Group, Inc., a publicly traded company engaged in a broad range of graphic arts services and products.

Obernauer is a founding member of the American Business Conference and is a director of the Committee for a Responsible Federal Budget. He is a member of the Leadership Council of the Yale School of Forestry and Environmental Studies and is a member of the Visiting Committee of the Dana Farber Cancer Institute. He is also the chairman emeritus of the Board of LIFT, a national student volunteer service organization linking families in need with the resources and opportunities necessary to become self-sufficient.

The Denver Post, LLC

The Denver Post, LLC is a full-service media company, reaching more Denver-area adults every day of the week than any other medium in the market. The Denver Post's diverse portfolio of digital, mobile, search, social, video and print products includes Colorado's largest daily newspaper, the state's most-visited website, DenverPost.com, and the largest network of local news websites, (including DenverPost.com, DailyCamera.com and ColoradoDaily.com) and a DPTV video channel.

As Colorado's leading source for news and information, The Denver Post has the largest social media following, with more Facebook fans and Twitter followers than any other local media competitor. The Post also offers a Digital Replica Edition, free news apps and a membership program that includes exclusive content and money saving offers. Subscribe at DenverPostMemberServices.com.

SAMT Sports 2013 LLC

SAMT Sports 2013 LLC is an investment group led by Jay D. Stein and David N. Eskenazi. Stein and Eskenazi are commercial real estate developers (Sandor Development) with offices in Arizona and Indiana. Sandor is one of the nation's largest privately held shopping center owners. In addition to the core Sandor enterprise, Stein and Eskenazi own Sand Capital, which purchases distressed real estate assets and notes. Both are active in various not-forprofit boards in their respective communities, with Stein instrumental in the establishment of Camp Daisy and Harry Stein (named in honor of his parents), a summer camp in Prescott, Ariz., and Eskenazi taking a lead role on the board serving the Sidney D. and Lois Eskenazi Hospital, the public hospital serving Indianapolis, Ind., and greater Marion County.

Other members of the group include Sandy Eskenazi, Dori Eskenazi Meyers, Sheldon Gross, Alan Zekelman and John McEvoy.



Colorado Rockies Officers



Greg FeaselExecutive Vice President/Chief Operating Officer

Greg Feasel enters his 23rd year with the Colorado Rockies and eighth as chief operating officer. In this role, Feasel manages all aspects of the organization's business operations, including all revenue areas, customer service, ticket sales and operations, corporate partnerships, communications, marketing, broadcasting, community affairs, merchandising, promotions, special events, premier suites and party facilities, information systems, human resources, ballpark operations and capital improvements.

Feasel joined the Rockies prior to the 1996 season after serving as a division director of sales and marketing for Coca-Cola Enterprises, where he was responsible for all revenue areas and key accounts while overseeing the day-to-day operations of a distribution and sales center. Feasel is also a former educator in Texas and Colorado.

A graduate of Abilene Christian University, Feasel was inducted into the school's Sports Hall of Fame in 2005. Along with his brother, Grant, he was also selected for the ACU All-Century Team in 2005. Feasel was a professional football player from 1983–1987, and his career included time with the Green Bay Packers, San Diego Chargers and the Denver Gold in the United States Football League.

In addition to his responsibilities with the Rockies, Feasel is also active in the community. He currently serves as a board member of the Downtown Denver Partnership/Denver Civic Ventures Board, VISIT DENVER and is executive director of the Colorado Rockies Baseball Club Foundation.

Greg and his wife Lynn have one daughter, Zoie.



Hal Roth Executive Vice President - CFO & Chief Legal Officer

Hal Roth begins his 26th year with the Colorado Rockies. He has served as the Rockies' chief financial officer since August 1993 and chief legal officer since the summer of 2000. Roth is responsible for the financial and legal functions of the club, including accounting, banking, insurance, contracts and litigation. He also currently serves as a trustee of Major League Baseball's Non-Uniformed Personnel Pension Plan, as well as being a member of the MLB Insurance Committee.

Prior to joining the club, Roth was a partner with the public accounting firm of Coopers & Lybrand for 19 years, 1975-93, where he specialized in taxation. He holds a bachelor's degree from Albion College, an M.B.A. and J.D. from the University of Denver and an L.L.M (in taxation) from New York University. Roth is also a certified public accountant (inactive).

Roth has served on a variety of charitable boards, including the Colorado Council on Economic Education, Colorado Children's Chorale, the Colorado Neurological Institute and Seniors, Inc. He is currently an advisor to DECA, a high school business program. Roth's hobbies include golf, skiing and hiking in Colorado and Wyoming during the summer. Hal and his wife, Connie, reside in Englewood and have two sons, Rory (wife, Lisa) and Reilly (wife, Laura), and one granddaughter, Penelope.



Jeff Bridich Senior Vice President & General Manager

Jeff Bridich enters his fourth season as the senior vice president & general manager of the Colorado Rockies after being promoted to the role on Oct. 8, 2014. Last year marked his 13th season in a leadership role within the Rockies' baseball operations department.

Prior to his promotion, he served as the Rockies' senior director of player development from December 2011-October 2014. He joined the Rockies' front office in December 2004 as manager of Minor League operations and held the position of senior director of baseball operations from 2006 to 2011. Bridich came to Colorado after working in the Office of the Commissioner for Major League Baseball from 2001-04. In that role, he worked closely with each Major League team in areas pertaining to Minor League contracts and transactions.

A graduate of Harvard University in 2000, the Milwaukee native played four seasons as a catcher and outfielder for the Crimson, serving as a tri-captain his senior year.

Jeff and his wife, Sarah, reside in Denver. They have two children.





Jill Campbell Vice President - Communications & Marketing

Jill Campbell enters her 26th season with the Rockies, fourth as vice president of communications & marketing. Campbell oversees all aspects of advertising, marketing, publications, photography and social media, as well as the club's public relations and media relations functions.

Campbell began her career with the Rockies in the fall of 1992 and has served a variety of business, ticketing, marketing and advertising roles with the organization, including senior director of advertising, marketing, publications and social media prior to her promotion to vice president in November 2014. She has been instrumental in designing and developing the club's print and broadcast advertising campaigns, social media strategies, marketing programs, special

events like Rockies Fest and the Caravan, a variety of organizational publications, including the monthly *Rockies Magazine*, as well as overseeing baseball and business communications/PR functions for the organization.

Born in Santa Clara, Calif., and raised in St. Louis, Mo., Jill earned a Bachelor of Arts in English at UCLA, while working in entertainment publicity and on staff at UCLA's Daily Bruin newspaper.



Rolando Fernandez Vice President - International Scouting & Development

Rolando Fernandez begins his 26th season with the Rockies organization and fourth as vice president of international scouting & development. He previously served as the senior director of international scouting. Fernandez oversees all aspects of international scouting, including player signings, scouting, player development and day-to-day operations.

In 2005, Fernandez was honored as the Rockies' Herb Hippauf Scouting Award recipient, presented annually to the individual that exemplifies loyalty, dedication, honesty and a commitment to doing what is in the best interest of the Colorado Rockies. Prior to his current role, he spent four seasons as the roving Latin American coordinator and, in 1999, was named the Rockies' Player Development "Man of the Year."

Prior to heading up the Rockies' international scouting efforts, Fernandez also coached the Rockies' Arizona Rookie League club from 1994-97 and the High-A Visalia affiliate for half of the 1993 season. Before joining the Rockies, the former outfielder played three years in the Chicago Cubs organization. Fernandez was drafted by the Cubs in the 1990 First-Year Player Draft.

A 1990 graduate of Northwestern State University of Louisiana, Fernandez has a bachelor's degree in advertising. Rolando is married to Kim Velazquez and has two daughters, Sofia Camille and Adriana.



Kevin KahnVice President/Chief Customer Officer - Ballpark Operations

Kevin Kahn begins his 26th season with the Rockies and 18th as vice president of ballpark operations. In December 2003, the club named Kahn its first-ever chief customer officer, charging him with the responsibility of overseeing the Coors Field Customer Service Committee—a diverse group of Rockies and partner employees whose sole purpose is to continually strive for and uphold the highest standards of service provided by the Rockies and Coors Field service partners for all of the club's employees, guests and sponsors. Kahn also directs all aspects of ballpark operations, including the club's partnership with the Coors Field food service provider, Aramark.

Prior to being named vice president, Kahn was senior director of Coors Field operations from 1997-2000. He was the director of stadium services his first three seasons with the club.

Overall, Kahn has been involved with professional baseball for 37 years, previously working for the Oakland Athletics from 1981 to 1993. He started as an operations assistant before being named director of stadium operations in 1987. He spent his last seven seasons with the A's in that capacity.

The Oakland, Calif., native graduated from Bishop O'Dowd High School. He went on to receive his bachelor's degree in business administration from California State University-Hayward.

He currently serves on the Board of Directors for the Police Activities League of Denver, and is also a member of Major League Baseball's Security & Facility Management Advisory Committee.

Kevin has two children, Haley and Kyle. He resides in Highlands Ranch with his wife, Lisa.



(Colorado Rockies Officers, continued)



Jim KelloggVice President - Community & Retail Operations

Jim Kellogg enters his 13th year as vice president of community and retail operations after being named to the position on Jan. 1, 2006. Overall, 2018 will be his 25th season with the Rockies organization.

Kellogg is responsible for directing the Rockies' retail operations as well as heading the community affairs department. He works directly with players and coaches as the liaison between the organization and the community. His community work is a reflection of the Rockies' contributions to youth education and health. His duties include overseeing the Colorado Rockies Baseball Club Foundation, in addition to overseeing the Rockies Dugout Stores, Coors Field retail and club archives.

Prior to joining the Rockies, Kellogg spent eight years with Mercantile Stores. He serves on the board of directors for the Lower Downtown District, Inc., on the executive committee of the Colorado Sports Hall of Fame and is the current chairman of the Children's Hospital Colorado Foundation's Corporate Leadership Council and is on the Board of Denver Sports.

A graduate of Denver's J.K. Mullen High School, Kellogg attended Colorado State University and received his bachelor's degree from Regis University in 1987. Jim and his wife, Cheli, reside in Highlands Ranch, Colo. They have a son, Danny, and a daughter, Amanda (husband, Austin).



Michael Kent Vice President - Finance

One of the original Rockies officers, Michael Kent joined the organization in January 1992, and enters his 27th year with the club.

Kent is in contact with every department in the organization, assisting them with financial planning and budgeting. He is responsible for financial reporting, cash management, club insurance and benefits. Kent came to Colorado after a decade with the Phillies, Phillies (1982-91) where he served as controller. Prior to joining the Phillies, he worked in the Long Island, N.Y., office of Deloitte Haskins & Sells, providing accounting services to small and growing businesses.

He attended Villanova University and graduated with a degree in accounting in 1979. Michael and his wife, Mary, have five children: Jonathan, Laura, Timothy, Bryan and Nicole. The family resides in Highlands Ranch, Colo.



Sue Ann McClaren
Vice President - Ticket Sales, Operations & Services

Sue Ann McClaren joined the Rockies in October of 1992 and was responsible for beginning the ticket sales department for the new expansion team. This included hiring a staff, developing policies and managing the sales of all tickets before the inaugural season. Entering her 26th season with the club and her 41st year in Major League Baseball, McClaren was named vice president on Dec. 1, 1995, becoming the Rockies first female officer.

McClaren served as director of ticket sales in 1993, during which the Rockies set Major League records for highest attendance in a single game, night game, three-game series and single season. Colorado led the Majors in attendance for each of its first seven seasons of existence (1993-99) and has drawn more than 71 million since 1993.

Prior to joining Colorado, McClaren worked 15 years in the sales department with the St. Louis Cardinals, who won three NL pennants and one World Series title during that time. She was director of ticket sales with the Cardinals before joining the expansion Rockies. Sue Ann is a graduate of William Woods College in Fulton, Mo.



Walker Monfort Vice President - Corporate Partnerships

Walker Monfort enters his ninth year working in a full-time capacity for the Colorado Rockies, and his fourth year as the club's vice president of corporate partnerships.

Monfort is responsible for the oversight and management of the club's revenue generated through sponsorship of the Rockies, including oversight of the club's promotions department, in-game entertainment and Rockies Vision production.

Monfort officially joined the Rockies front office on a full-time basis in December 2009, after four years of work in a part-time capacity in several departments across the organization. From 2005-08, Monfort worked summers on the grounds crew, in the visiting clubhouse, in the ticket office and on the game-day promotions team. From 2009-13, Monfort worked in the baseball operations department with a focus on the Rockies' Minor League operations

and player development. In 2014, Monfort was appointed director of corporate partnerships which led to a promotion to vice president of the department. Since 2015, Monfort has participated as an active board member of both the University of Colorado Hospital Foundation and the Executive Committee of ACE Scholarships.

Monfort, 31, graduated from Colorado State University in December 2009. He earned a bachelor's degree in journalism and a minor in business administration. Walker is a product of Eaton (Colo.) High School, and currently resides in Denver.



Bill Schmidt Vice President - Scouting

Bill Schmidt began his direction of the scouting department on Oct. 1, 1999. He was named vice president of scouting on Jan. 2, 2007.

Schmidt, 58, joined the Rockies from the Cleveland Indians, where he served four seasons (1995-1999) as a national crosschecker. Before that, Schmidt supervised the Southern California, Arizona and Nevada regions for the New York Yankees (1988-95). He worked for the Major League Baseball Scouting Bureau from 1987-88 and he launched his scouting career with the Cincinnati Reds (1982-84). All told, Schmidt has over 30 years of scouting experience. His first job out of college was as head baseball coach at his alma mater, Magnolia High School, in Anaheim, Calif. He also assisted at Santa Ana Junior College (1982-84) and Arizona State University (1985). Professionally, he coached in the Pioneer League for the Reds (1984) and

Brewers (1986) before his three seasons coaching the Yankees' New York-Penn League club (1991-93).

Schmidt has a master's degree from Azusa Pacific and a bachelor's degree from Cal State, Long Beach. Bill and his wife, Linda, have two sons, Andrew and Matthew.



Elizabeth Stecklein Vice President - Human Resources

One of the Rockies' first employees, Liz Stecklein was hired in December 1991 and enters her 13th year as vice president of human resources after being named to the position on Jan. 1, 2006. Prior to that, she was director of personnel and administration (1995-1998) and senior director of human resources (1998-2005).

Stecklein oversees all human resources matters for the organization. Prior to joining the Rockies, Stecklein spent 20 years in employee relations for Exxon Company, USA, before the company's relocation. Stecklein is a graduate of Denver's Cathedral High School.

Liz and her husband, Steve, have two children, Stephen and Kristin, and five grandchildren.

Colorado Rockies Baseball Operations Department



Zack Rosenthal

<u>Assistant General Manager - Baseball Operations/Assistant General Counsel</u>

Zack Rosenthal enters his 13th season with the Rockies and fourth as assistant general manager of baseball operations and assistant general counsel.

Rosenthal joined the Rockies in 2006 as an intern in player development, after interning for the Boston Red Sox in Fenway Affairs and working as an account manager with the Oakland Athletics. After his internship with the Rockies, Rosenthal was hired as a baseball operations assistant and assistant general counsel, a post he held for four seasons, before serving as the club's director of baseball operations and assistant general counsel for five seasons.

In his current role, Rosenthal assists General Manager Jeff Bridich with contract matters, player transactions, payroll management, salary arbitration, statistical analysis, Major League roster oversight, rules administration, advanced scouting, as well as team operations, daily

budgeting and capital expense management, and all legal matters involving the baseball operations department. Additionally, as the club's assistant general counsel he assists with business matters, litigation and other legal issues as needed.

After receiving his Bachelor of Arts in mass communication from the University of California, Berkeley, Rosenthal earned his J.D. at Boston University School of Law as well as his Master of Science in communication from Boston University College of Communication.

Zack and his wife, Kara, were married in October 2007, and currently live in Denver with their daughter, Preston.



Jon WeilAssistant General Manager - Player Personnel

Jon Weil begins his 13th season with the Rockies organization and his 23rd season working in Major League Baseball. Weil has led the Rockies' professional scouting department for the past 11 seasons. In 2012, he was awarded the Herb Hippauf Scouting Award, presented annually to the individual that exemplifies loyalty, dedication, honesty and a commitment to doing what is in the best interest of the Colorado Rockies.

In his current role, Weil assists General Manager Jeff Bridich in player personnel acquisitions at both the Major and Minor League levels. Additionally, he evaluates the Rockies' Major League club and Minor League system, while also evaluating players for acquisition. Prior to his work in professional scouting, Weil worked as the Rockies' manager of Minor League operations, assisting in the operations of the Rockies' player development department. Weil

came to the Rockies after spending four and a half years as an area scout for the Kansas City Royals, where his territory included Georgia, Tennessee and Kentucky. His baseball career began as a Florida Marlins bat boy in 1996, working for two seasons, including the 1997 World Champion team. In 1998 and 1999, he interned in Florida's player relations and scouting departments, and then went on to complete MLB's Scout Development Program in 2000.

A native of Hollywood, Fla., Weil graduated from Hollywood Hills High School in 1996. In 2000, he earned a Bachelor of Science in business management from the University of Florida, graduating with honors. Subsequently, he received a Master of Science in sports management from Nova Southeastern University.

Jon and his wife, Laura, reside in Denver with their daughters, Anabella and Kendall.



Zach WilsonSenior Director - Player Development

Zach Wilson enters his 17th season with the Rockies organization and fourth as senior director of player development. Wilson began his baseball career with the Rockies' amateur scouting department, where he spent nine seasons, with his most recent post being assistant director of scouting. During that time, he supervised all amateur scouting personnel, managed the day-to-day operations of the department, organized the First-Year Player Draft and served as the area scout for Colorado and Wyoming. In 2010, Wilson was recognized with the Herb Hippauf Scouting Award, presented annually to the individual that exemplifies loyalty, dedication, honesty and a commitment to doing what is in the best interest of the Colorado Rockies.

In January 2011, Wilson was promoted to assistant director of player development, working closely with then senior director of player development and current Senior Vice eff Bridich. In his current role, Wilson oversees all of player development and is tasked with

President & General Manager Jeff Bridich. In his current role, Wilson oversees all of player development and is tasked with ensuring the development of each Minor League player within the Rockies' eight affiliated farm teams.

A former collegiate second baseman, Wilson played two years at Vincennes University (1997-98), earning Junior College All-American honors in 1997, and two years at Indiana-Purdue University at Fort Wayne (1999-2000), where he was inducted into the Athletic Hall of Fame in February of 2016. He received his bachelor's degree in business from Indiana University. He and his wife, Jenny, reside in Denver with their daughter, Jadie.





Adele Armagost Assistant to the Sr. Vice President & General Manager

Adele Armagost is now in her 26th season as a member of the Rockies front office. She took over her current role in August 2002.

Armagost joined the club in April 1993 and spent her first seven years as assistant director of team travel and coordinator of player relations. She then spent three years as executive assistant to the Rockies ownership group.

For nine years before joining the Rockies, Armagost worked in the housing development industry. She is a charter member of the New Millennium Book Club, which began in April of 2000. A Colorado native, Adele currently resides in Denver.



Irma Castañeda Assistant - Scouting/Baseball Operations

Irma Castañeda begins her 22nd season with the Rockies and her fourth year as an assistant in the baseball operations department.

Castañeda began working in baseball in 1985 for Milwaukee's Double-A affiliate, the El Paso Diablos, as a seasonal worker until the 1993 season. During the 1995 All-Star FanFest in Arlington, Texas, she served as an event manager, and in 1996, she worked as a ticketing trainee with the Atlanta Braves Triple-A affiliate, the Richmond Braves. In September 1996, Castañeda was hired part-time in the Rockies call center before becoming a full-time employee in the group sales department. In May 2001, she was named assistant to the director of communications/public relations and eventually assistant to the vice president of communications/public relations.

A 1996 graduate of the University of Texas at Austin, Castañeda majored in sport management with a minor in business administration. She worked in the sports information department during her time at UT. Born and raised in El Paso, Texas, Irma lives in Morrison, Colo. and has two daughters, Larissa and Tatiana.



Vinny Castilla Special Assistant to the General Manager

Vinny Castilla is a club original and one of the most popular players in franchise history; 2018 marks his 11th season as special assistant to the general manager.

Castilla was selected by the Rockies in the 1992 Expansion Draft, playing for Colorado's inaugural club in 1993 and being named to the All-Star team twice over eight seasons with the Rockies organization. Castilla is a native of Oaxaca, Mexico, and he finished his playing career as MLB's all-time leader among Mexican-born players in runs (902), hits (1,884), doubles (349), home runs (320) and RBI (1,105). In Rockies history, Castilla ranks third in home runs (239), fourth in games (1,098), RBI (745) and hits (1,206), and sixth in doubles (208).

After stints in Tampa Bay, Houston, Atlanta, Washington and San Diego from 2000-06, Castilla returned to Denver in mid-August of 2006 and finished his playing career with the Rockies. Vinny currently lives in Denver with his wife, Samantha, and three sons, Marco, Daulton and Cristian.



Hank Cole Systems Developer, Baseball Research and Development

Hank Cole enters his second season as a systems developer in the baseball research and development group. His primary responsibility is creating and maintaining pipelines pointed towards a rapidly growing database which supports internal applications and reports. He also contributes research concerning player skills, market trends and baseball physics.

Cole, 25, moved from Findlay, Ohio to Golden, Colo., in 2012 to attend Colorado School of Mines where he received a geophysical engineering degree in 2016. While in school he worked in a planetary science research group and published work that modeled tectonic features related to the formation of Valles Marineris on Mars. After graduation, he was employed by the U.S. Geological Survey.

He has summited 25 of Colorado's 14ers and is looking to complete all 53 in coming years. Hank and his fiancée, Jackie, reside in Golden, Colo., and enjoy backpacking, rock climbing, fishing, and stargazing.



Ty CoslowSpecial Assistant, Player Personnel

Ty Coslow, an original Rockies hire, enters his 27th season with the club and fourth in his current role. Coslow's career began as an associate scout with the Montreal Expos in 1988, before becoming one of Pat Daugherty's first scouting hires with the Rockies in 1992. In his current role, Coslow evaluates professional players on special assignment and assists in player personnel acquisitions.

From Louisville, Ky., Coslow was an area scouting supervisor for 10 seasons before being promoted to Midwest crosschecker in 2002. After three seasons, he was promoted to national crosschecker, a post he held for five seasons. In 2010, Coslow moved over to the professional scouting department, where he scouted opposing organizations for professional acquisitions. Coslow was awarded the Pat Daugherty Scout of the Year Award in 1997 in recognition of

scouting excellence and was also awarded the Herb Hippauf Scouting Award in 2006, presented annually to the individual that exemplifies loyalty, dedication, honesty and a commitment to doing what is in the best interest of the Colorado Rockies. Over the course of his scouting career, Coslow signed Rockies great Todd Helton as well as big leaguers Mark Thompson and Clint Barmes, among others. Ty and his wife, Kim, reside in Louisville, Ky., and have two daughters, Courtney and Morgan.



Domenic Di Ricco Manager - Baseball Operations

Domenic Di Ricco enters his sixth season in baseball operations and fourth season with the Rockies organization after joining the club in December 2014. Di Ricco, 30, is primarily involved in Major League operations, and assists the general manager in matters of rule compliance, player contracts, waivers, roster management and statistical analysis. In addition, he provides support in salary arbitration and free-agent acquisition.

Di Ricco came to Colorado after working in the Office of the Commissioner for Major League Baseball from 2013-14, where he worked closely with each Major League team in Major League waivers, rules and transactions. A graduate of Cornell University in 2009, the San Francisco Bay Area native played four seasons as an outfielder for the Big Red, serving as a co-captain his senior year, and one year professionally for the Rio Grande Valley White Wings of the United Baseball League. Domenic currently resides in Denver.



Paul EginsDirector - Major League Operations

An original hire, Paul Egins officially joined the club on Oct. 30, 1991. In his current role, Egins, coordinates the Rockies Spring Training operations, Major League team travel, player relations and has special scouting assignments. The Columbus, Ga., native was promoted to director of Major League operations on Nov. 16, 2000, after serving as director of player development from 1997-99.

Prior to joining the Rockies, Egins worked for the Atlanta Braves from 1988-91, finishing his time there as assistant to the director of player development and scouting. He also spent two seasons as the team trainer of the Burlington Braves in the Midwest League, and in a similar role at both the University of Georgia and Florida A&M. Born Sept. 22, 1963, Egins received a bachelor's degree in biology from the University of Georgia in 1986, with graduate work at Florida A&M in sports administration. Paul currently resides in Denver.



Evan EshlemanSystems Developer - Baseball Research and Development

Evan Eshleman begins his second season as an analyst with the Rockies after joining the organization in March of 2017.

Eshleman, works in the baseball research and development department and is responsible for statistical analysis and report creation to assist front office personnel at the amateur and professional levels. He works closely with other members of the front office to support player evaluation and acquisition, salary arbitration and analysis, and data retrieval.

A Denver native, Eshleman graduated from Chatfield High School in 2013, before attending the University of Denver where he graduated in 2017 with a bachelor's degree in business information and analytics. He currently resides in Littleton, Colo.





Chris Forbes Manager - Player Development

Chris Forbes enters his fourth year in a front office role after serving the previous eight seasons as an area scouting supervisor. As manager of player development, Forbes assists Senior Director of Player Development Zach Wilson in all aspects of the Rockies Minor League system.

Over the course of his time in the amateur scouting department, Forbes was the area scout in several different parts of the country. He began his tenure scouting Southern Texas, moving from there to the Pacific Northwest, and spent five years scouting Arizona, Utah, New Mexico and Las Vegas. Forbes' scouting skills earned him the Pat Daugherty Scout of the Year Award in 2011.

Prior to joining the Rockies in 2007, Forbes held several coaching positions at the collegiate level, including stints at Kansas State and University of Northern Colorado. Chris, his wife Lisa, and their children TJ and Madison, currently reside in Highlands Ranch, Colo.



Marc Gustafson Senior Director - Scouting Operations

Marc Gustafson begins his 26th season with the organization. He was named senior director of scouting operations on Sept. 15, 2011. Gustafson was previously in the player development department, rising to the level of senior director before moving to the scouting department. Prior to joining the front office, he was a trainer in the Rockies' Minor League system for five years.

In his current role, Gustafson supervises and administers all amateur scouting personnel throughout the season, manages the day-to-day operations of the scouting department, organizes the annual First-Year Player Draft in June, serves as the area scout for Colorado and Wyoming and evaluates other talent as assigned.

Born Sept. 14, 1969, Gustafson lettered in football, baseball and basketball at Eaton (Colo.) High School. His great grandparents immigrated to Eaton and his family has lived there for four generations. He went on to play baseball at Doane College in Crete, Neb., and graduated from Colorado State University, earning a bachelor's degree in exercise and sport science.

Marc and his wife, Amy, and their two sons, Jack and Charlie, reside in Broomfield, Colo.



Jamie Hollowell Data Architect - Baseball Research and Development

Jamie Hollowell enters his third full season with the Rockies organization as the baseball data architect after joining the Rockies' baseball research and development department in May 2015.

Hollowell is responsible for creating and maintaining the Rockies' proprietary analytics database and website, as well as supporting the baseball operations and scouting departments in player evaluations, player predictions and data collection. He also works with third-party vendors to integrate new tools within the Rockies' internal systems. Prior to joining the Rockies, Hollowell worked as a software developer for a mobile application company, developing APIs, databases, websites and iOS applications.

Born and raised in Erie, Colo., Hollowell graduated from Niwot High School in 2005 before continuing on to Haverford College in Pennsylvania, where he earned a Bachelor of Arts in computer science while playing varsity baseball for four years.

He and his wife, Kacey, currently reside in Denver, with their daughter, Addi Rae.





Damon IannelliAssistant Director - Scouting

Damon lannelli enters his 23rd season with the Rockies working in various scouting roles. He started scouting the Deep South in June of 1995, adding crosschecking to his duties in 2014. In his current role, lannelli covers the United States, Canada and Puerto Rico while still crosschecking and scouting.

lannelli was named the Rockies Scout of the Year in 2000 and 2012, and Southeast Scout Association Scout of the Year in 2009 and 2014. He has signed 16 players who have reached the Majors, including All-Stars Brad Hawpe, Dexter Fowler, Will Harris and Corey Dickerson.

Born in Whittier, Calif., Iannelli played baseball at Wallace Dothan Junior College in 1986 and Southeastern Louisiana University from 1987-89. He received a Bachelor of Science

from Southern Mississippi College and an education degree from Mississippi College. Damon and his wife Lisa, a first grade school teacher, reside in Flowood, Miss., with their daughter, Nicole, and son, Joseph.



Brian JonesVideo Coordinator

Brian Jones, enters his 17th season with the Rockies and his 12th as Major League video coordinator. He was originally hired by the club in 2002.

"Jonesy" oversees all video operations, including player analysis and scouting video for the manager and coaching staff. In addition to his video responsibilities, Jones oversees instant replay operations for the Rockies.

The native of Stillwater, Okla., is a graduate of Oklahoma State University, where he earned his bachelor's degree in management information systems. Jones worked in the OSU athletic department all four years as a student, helping with video for the baseball, basketball and football teams.

Jones resides in Centennial, Colo. with his wife, Courtney, and two daughters, Everett and Maddox.



Bryce LeonardFull Stack Developer- Baseball Research and Development

Bryce Leonard enters his first season as a full stack developer, specializing in creating innovative digital experiences. He has spent over a decade working in product development and user experience design. Leonard co-founded the mobile startup Glad to Have You and developed digital solutions for Homeaway Inc., Copper Mountain, Killington Mountain Resort and Camp Woodward. His passion for entrepreneurship has provided him opportunities to mentor early stage startups.

As a full stack developer, Leonard is responsible for developing intuitive applications that leverage operations and MLB data. He is also responsible for creating design standards and style for various Colorado Rockies internal applications. He studied business administration at Belmont University in Nashville, Tenn.

A native of Denver, Colo., Leonard enjoys traveling with his camera, collecting vinyl records and cooking plant-based meals with his fiancée, Lindsey.



Joe Little
Advance Scout

Joe Little enters his 11th season with the Rockies, his first as a Major League advance scout after spending the previous five seasons as an assistant advance scout. Prior to joining the Rockies, he pitched parts of three seasons in the Tampa Bay Rays organization after being drafted in the 26th round of the 2003 First-Year Player Draft out of the University of Arizona.

Little and Chris Warren collaborate in the advance scouting of Rockies opponents. They work closely with the coaching staff, Major League video coordinator and players on breaking down opponents in order to gain a competitive advantage.

Little is a graduate of Arvada (Colo.) High School and received his Bachelor of Arts from the University of Arizona in interdisciplinary studies and applied political economy (2007). Little also attended MLB Scout School and received his scouting certificate in 2012.

Joe and his wife, Leah, reside in Arvada, Colo.





Sterling MonfortAssistant Director - Scouting Operations

Sterling Monfort begins his fourth year working in a full-time capacity for the Rockies, his eighth year overall with the organization.

In his current role, Monfort assists in all aspects of the amateur scouting department, handling the day-to-day administrative tasks incorporated within the department, including the First-Year Player Draft. He evaluates and reports on amateur players during the spring, summer and fall seasons, as well as supports the operations of the Rockies Fall Scout Team.

Monfort previously spent two seasons working for the Rockies grounds crew and one year as the coaching assistant for the Grand Junction Rockies.

Sterling graduated from Eaton (Colo.) High School where he played varsity baseball all four years. He earned his bachelor's degree in business administration - tourism and hospitality

management, and a Masters of Science in management from Arizona State University. He currently resides in Denver.



Danny MontgomerySpecial Assistant to the General Manager

An original hire, Danny Montgomery has been with the Rockies organization since November 1991. He started as an area scout in the Carolinas and is in his fourth season as a special assistant to the general manager. He most recently served as assistant director of scouting/national crosschecker, a position he had held since 2005.

Montgomery works closely with Senior Vice President & General Manager Jeff Bridich and Vice President of Scouting Bill Schmidt, and is one of the key contributors in the annual MLB First-Year Player Draft in June. During the 1998-99 seasons, he was the Rockies' West Coast crosschecker, moving to the East Coast as crosschecker in 2000, ultimately earning the national crosschecker role in 2002. In 2001, Montgomery received the Herb Hippauf Scouting Award, an honor given every year by the Rockies' scouting department, presented annually

to the individual that exemplifies loyalty, dedication, honesty and a commitment to doing what is in the best interest of the Colorado Rockies.

Montgomery was drafted as a shortstop by the Los Angeles Dodgers in 1986 and played in the Minor Leagues until a knee injury curtailed his career. He retired as a player in 1989 and immediately became a coach with the Rookie Level Dodgers affiliate in Kissimmee, Fla. Following that season, he became an area scout with the Dodgers until he joined the Rockies' front office. Montgomery attended the University of North Carolina Charlotte, where he played shortstop and studied psychology. He is a graduate of T.C. Roberson High School in Asheville, N.C., where he starred in baseball and basketball. He was a high school teammate of current Rockies bullpen coach and former Rockies pitcher Darren Holmes.

Montgomery currently resides in Charlotte, N.C.



Jeff Nelson
Coordinator - Minor League Video/Assistant - Baseball Operations

This is Jeff Nelson's ninth season with the Rockies and his fourth in baseball operations, after spending the previous five years in the ticket services department.

Nelson oversees all Minor League video and assists the player development department during both Spring Training and the fall instructional league. He also works closely with the professional scouting department to ensure complete and accurate coverage. During the Major League season, he assists Video Coordinator Brian Jones with all video operations at the big league level.

Nelson is a graduate of Smoky Hill High School in Aurora, Colo., where he was born and raised. He attended the University of Colorado, where he earned his degree in business administration with an emphasis in marketing in 2011.

He currently resides in Littleton, Colo., with his wife, Kaitlyn.



Matthew Obernauer Coordinator - Scouting Research/Staff Counsel

Matt Obernauer begins his sixth full season in the Rockies baseball operations department, while also assisting with legal matters for the club.

On the baseball side, Obernauer leads the club's statistical and advanced data analysis in the amateur scouting department as part of the club's amateur draft preparations. Obernauer provides additional research and oversees long-term projects in the amateur and international scouting departments, while also advising and providing research in Major League salary arbitration. Additionally, he assists the club's general counsel in carrying out any necessary legal functions, including business, contractual and litigation matters.

Obernauer earned his undergraduate degree from Yale University and his J.D. from the University of Pennsylvania Law School. He joined the Rockies after two years at Proskauer Rose LLP in New York, N.Y., where he worked on corporate matters with the firm's sports law group.

Matt currently resides in Denver.



Trevor PatchManager - Baseball Research and Development

Trevor Patch enters his seventh season with the Rockies organization and third as the manager of baseball research and development.

Patch, leads the team responsible for developing internal applications and proprietary analytical models to assist with player personnel decisions at the amateur and professional levels, along with the development of baseball technology. In addition, he assists the general manager and baseball operations staff with player transactions, payroll management, salary arbitration, roster management and free-agent acquisitions.

A native of Louisville, Colo., Patch attended Peak to Peak Charter School before continuing to college where he competed in NCAA golf and completed the AmeriCorps program. He graduated from Colorado State in 2013 with a Bachelor of Science in mathematics with

a concentration in statistics. He then earned his Master of Science in data science from Northwestern University in 2016.

Trevor and his wife, Elisabeth, currently reside in Denver.



Tom ProbstSenior Director - Medical Operations & Special Projects

Tom Probst begins his seventh season as the club's senior director of medical operations and special projects after six seasons as the club's director of medical operations.

In his current role, Probst oversees all medical personnel at both the Major and Minor League levels as well as the organization-wide workers compensation program. He has also been instrumental in overseeing the club's facilities projects, including Salt River Fields at Talking Stick in Scottsdale, Ariz., the Rookie League club transition to Grand Junction and the Dominican academy complex in Boca Chica, Dominican Republic.

An original hire when the team began Minor League play in 1992, Probst joined the Rockies after five years in the Montreal Expos organization. Probst served as athletic trainer for the franchise's first group of draftees at a June 1992 mini-camp and was the athletic trainer

for the first team in organizational history, the Bend Rockies. He went on to work in the Major League training room for the Rockies for the next 12 seasons, first as assistant athletic trainer (1993-98), then as head athletic trainer, beginning on Oct. 27, 1998. In 2003, he and current Head Athletic Trainer Keith Dugger were named Major League Training Staff of the Year by their peers. That same year, Probst was selected to represent the National League as one of its trainers at the All-Star Game in Chicago. Following the 2004 season, he toured Japan with the Major League Baseball All-Stars.

Probst is treasurer for the Executive Board of the Professional Baseball Athletic Trainers Society (PBATS), a position he also held in 2004. An active member of PBATS, Probst was the NL representative for the organization in 2002 and 2003, and he was asked to speak in Nagoya, Japan in December 2004. Probst has been a member of the MLB Workers Compensation Quality Council since 2005 and most recently has assisted MLB with development of the Electronic Medical Records System and Injury Surveillance System, and he has participated in the EMR Advisory Committee.

Probst has a degree in physical education from Mankato State University (1981) and a Bachelor of Science in physical therapy from Florida International University (1988).

Tom and his wife, Gina, reside in Littleton with their three sons, Daniel, Nicholas and Christopher.





Jesse Stender Coordinator - Minor League Operations

Jesse Stender is in his seventh year in the player development department and his fifth as the club's coordinator of Minor League operations. Working alongside Zach Wilson and Chris Forbes, he assists in all aspects of the department and is responsible for many administrative tasks within the Rockies' Minor League operations.

This is Stender's fifth year as a full-time member of the Rockies front office, which followed two years of part-time work between the ticketing and player development departments. He was the recipient of the 2017 P.J. Carey Player Development award, was recognized as the organization's Employee of the Month in September 2015, and is an original member of the Colorado Rockies Health and Wellness Committee.

Stender, graduated from the University of Colorado in May 2011. He earned a bachelor's

degree in business marketing and finished at the top of his class in CU's Business of Sports Certificate Program. Stender attended ThunderRidge High School (Highlands Ranch, Colo.), and was a member of many successful baseball and basketball teams there. Jesse currently resides in Denver.



Chris Warren Advance Scout

A former Rockies draft pick, Chris Warren begins his 14th season as the club's Major League advance scout. He works closely with the coaching staff and players on breaking down upcoming opponents and developing strategy.

Warren was drafted in the 20th round of the 1999 First-Year Player draft by the Rockies. He played six seasons with the organization, including 2001 when he played under former Rockies coach Dave Collins at Salem, helping the Avalanche win the Carolina League Championship. The middle infielder retired after spending the 2003 season at Double-A Tulsa.

Warren played baseball at Howard University in Washington, D.C., where he was named team MVP three of the four seasons. A graduate of Cedar Shoals High School in Athens, Ga., Chris was a three-time All-State selection in baseball.



Mark Wiley Director - Pitching Operations

Mark Wiley enters his sixth season as the Rockies director of pitching operations. In his current role, Wiley is responsible for overseeing the organization's pitching efforts, from draft preparation to the Minor League clubs to the big league team. Wiley was with the Rockies previously, from 2006-07, as a special assistant to player development and in 2000 as director of player personnel.

Wiley has 49 seasons in professional baseball, including 20 as a player and Minor League coach, 17 as a Major League pitching coach and 12 seasons in the front office. He made his Major League coaching debut in 1987 with the Baltimore Orioles before becoming the pitching coach for the Cleveland Indians (1988-91 and 1995-98), guiding the Indians pitching staff to the lowest ERA in the American League in 1995 and 1996. Prior to returning to the Rockies

in 2013, Wiley worked in the Marlins organization as the special assistant to the general manager (2010-12) and pitching coach (2005, 2008-09). Wiley's playing career spanned 11 seasons in professional baseball, including two years in the Major Leagues, appearing with Minnesota in 1975, and San Diego and Toronto in 1978.

A graduate of California State Polytechnic University, Pomona, Wiley was inducted into the Broncos Hall of Fame in February 2016.

Mark and his wife, Jo Ann, have two children: son, Clint, and daughter, Kristen.

Colorado Rockies Front Office



Alex Abbott Information Services



Dan Abe Engineering



Traci Abeyta Suites



Kari Anderson Corp. Partnerships



Becky Arrieta Ticket Technology



Isaiah Bachicha Engineering



Kristi Baxter Merchandising



Grayson Beatty
Outbound Sales



David Beckel Merchandising



Jeff Benner Season Tickets



Justin Bennett Inside Sales



Matthew Bensko Engineering



Sara Bergerson Season Tickets



Joel Binfet Accounting



Marat Biyashev Finance



Paul Borger Broadcasting



Danielle Brooks Ticket Sales



Hannah Browne Group Sales



Steve Burke Ballpark Operations



Mike Bush Information Systems



Laine Campbell Accounting



Randy Carlill Engineering



Holden Chase Merchandising



Beverly Coleman Promotions



Richard Cordova Engineering



Tony Cowell Engineering



Juli Daedelow Accounting



Dallas Davis Community Affairs



Marty DeRosier Ballpark Operations



John Dickson Ticket Services



Dinger Team Mascot



Matt Dirksen Team Photographer



Jeff Donehoo Broadcasting



Reuben Donnelly Group Sales



Emma D'Orazio Ballpark Operations



Terry Douglass Executive Office

(Colorado Rockies Front Office, continued)



Phil Emerson Accounting



Andy Finley Suites



Andrew Finney Outbound Sales



Kevin Flood Ticket Operations



Brian Gaffney General Counsel



David Gaston Ticket Sales



Donny Gerber Engineering



Gloria Giraldi Procurement



Amy Gomez Corp. Partnerships



Allyson Gutierrez Engineering



Matt Haddad Ticket Sales



Kent Hakes Ticket Operations



Kelly Hall Community/Retail



Aaron Heinrich Merchandising



Gilbert Hernandez Engineering



Alex Hill Promotions



Lauren Jacaruso Comm/Marketing



Melanie James Human Resources



Ryan Keeler Suites



Brandon Krueger Accounting



Tina Kopp Merchandising



Kent Krosbakken Broadcasting



Gary Lawrence Procurement



James Leflar Engineering



Cory Little Communications



Lenus Lucero Ballpark Operations



Farrah Magee Season Tickets



Scott Magennis Engineering



Colleen McBride Engineering



Megan McMahil Ticket Technology



Warren Miller Communications



Daniel Murphy Group Sales



Brenna Nelson Ticket Operations



Scott Nixon Ticket Operations



Jeff Olson Engineering



Oly Olsen Ballpark Operations



(Colorado Rockies Front Office, continued)



Kim Olson Business Operations



Brady O'Neill Promotions



Luella Ozawa Information Systems



Nick Parson Communications



Sam Porter Corp. Partnerships



Josh Rickey Ticket Technology



Adam Ritter Outbound Sales



Justin Roe Promotions



Robin Rollins Merchandising



Michael Ryan Merchandising



Abby Sanders Communications



Ernest Sandoval Engineering



Nicole Scheller Corp. Partnerships



Brian Schneringer Ballpark Operations



Ashley Schultz Ticket Operations



Sandy Seta Ballpark Operations



Greg Sexton Security



Katie Shepard Corp. Partnerships



Erin Shneider Comm/Marketing



Matt Stack Information Systems



Tyler Starkey Outbound Sales



Bill Stephani Information Systems



Penny Stermer Merchandising



John Swenson Outbound Sales



Todd Thomas Outbound Sales



Michelle Timmons Ticket Operations



Sarah Topf Comm/Marketing



David Turley Engineering



Albert Valdes Ballpark Operations



James Valdez Ticket Services



Julian Valentin Comm/Marketing



Nate VanderWal Corp. Partnerships



Tammy Vergara Finance



Antigone Vigil Community Affairs



Jeff Von Feldt Information Systems



Drew Wagner Engineering



(Colorado Rockies Front Office, continued)



Sydney Ware Group Sales



Ryan Wetterich Season Tickets



Steve Wierenga Ballpark Operations



Jon Willemain Merchandising



Emily Willson Promotions



Kyle Woodiel Broadcasting



Mark Young Engineering




Chris Zumbrennen Corp. Partnerships

Not pictured: Trent Hale, Merchandising

COLORADO ROCKIES CHARITIES

Since the organization's inception in 1993, the Colorado Rockies have demonstrated a passionate commitment to their philanthropic mission of making an impact in the community through significant corporate investment, involvement in community projects and improvement in quality of life. Previously, the Colorado Rockies operated two charities: the Colorado Rockies Baseball Club Foundation and the Colorado Rockies Charity Fund, a McCormick Foundation fund. Since their inception in 1993, these charitable arms of the organization granted over \$26 million to agencies that support their mission of assisting youth in education, child abuse prevention and health. In 2018, the Colorado Rockies will continue to focus their charitable contributions solely through the Colorado Rockies Foundation. The Foundation will continue to support agencies that benefit the youth of our community.



BUD BLACK

Manager

Opening Day Age: 60 Born: June 30, 1957 in San Mateo, Calif. Residence: Castle Pines, Colo. Managing Experience: 10 Years Named: Manager on Nov. 7, 2016

COACHING CAREER: Bud Black enters his second season as manager of the Colorado Rockies, his 11th season overall as a Major League manager ... is the seventh manager in Colorado Rockies franchise history ... in 2017 led the Rockies to their first postseason appearance since 2009 and was named a National League Manager of the Year finalist... Black spent the 2016 season as the special assistant to the general manager with the Los Angeles Angels of Anaheim ... prior to joining the Angels front office, Black spent eight seasons and part of a ninth (2007-2015) as the manager of the San Diego Padres, where he compiled a 649-713 record (.477) ... his 649 managerial wins are second most in Padres history ... is the second manager in Major League History to record 600 wins as a manager and 100 wins as a pitcher (Clark Griffith; 1,491 wins as manager, 237 as a pitcher) ... Black was named National League Manager of the Year in 2010, after guiding the Padres to a 90-72 record and a second-place finish in the National League West ... before joining the Padres organization, Black served as the pitching coach for the Angels for seven seasons (2000-06) ... during his tenure, the Angles advanced to the playoffs three times and were the 2002 World Series Champions ... prior to his time with the Angels, he spent four years in the Cleveland Indians organization as both a special assistant to the general manager (1996-97, 1999) and as a pitching coach for Triple-A Buffalo (1998).

PLAYING CAREER: Black played in parts of 15 seasons with Seattle (1981), Kansas City (1982-88), Cleveland (1988-90, 1995), Toronto (1990) and San Francisco (1991-94) ... over his 15 seasons in the Major Leagues, he went 121-116 with a 3.84 ERA ... made his Major League debut on Sept. 5, 1981 as a member of the Seattle Mariners ... in 1983, Black was the starting pitcher for the Royals during the famous George Brett pinetar game ... Black won a career-high 17 games in 1984, with a career-low 3.12 ERA, a career-high eight complete games and an American League-best 1.128 WHIP ... he also made 33 starts for the 1985 World Series Champion Kansas City Royals, including one start and one relief appearance in the World Series.

PERSONAL: Harry "Bud" Ralston Black ... he and his wife Nanette (Nan) have two daughters, Jamie and Jessie, and during the season reside in Castle Pines, Colo. ... born in San Mateo, Calif., he is a graduate of Mark Morris High School in Longview, Wash. ... also attended and played two seasons of college baseball at Lower Columbia Junior College (1976-77) in Longview ... went on to play two seasons at San Diego State University (1978-79) where he earned his bachelor's degree in finance and became a 1992 inductee into the SDSU Aztec Hall of Fame ... while playing at SDSU, Black was a teammate of Hall of Famer Tony Gwynn ... was drafted by the Seattle Mariners in the 17th round of the 1979 First-Year Player Draft.

	BLACK'S MAJOR LEAGUE PITCHING RECORD												
Year	Club	W-L	ERA	G	GS	CG	SV	IP	Н	R	ER	BB	so
1981	SEATTLE	0-0	0.00	2	0	0	0	1.0	2	0	0	3	0
1982	KANSAS CITY	4-6	4.58	22	14	0	0	88. I	92	48	45	34	40
1983	KANSAS CITY	10-7	3.79	24	24	3	0	161.1	159	75	68	43	58
1984	KANSAS CITY	17-12	3.12	35	35	8	0	257.0	226	99	89	64	140
1985	KANSAS CITY	10-15	4.33	33	33	5	0	205.2	216	111	99	59	122
1986	KANSAS CITY	5-10	3.20	56	4	0	9	121.0	100	49	43	43	68
1987	KANSAS CITY	8-6	3.60	29	18	0	- 1	122.1	126	63	49	35	61
1988	KANSAS CITY	2-1	4.91	17	0	0	0	22.0	23	12	12	- 11	19
	CLEVELAND	2-3	5.03	16	7	0	- 1	59.0	59	35	33	23	44
1989	CLEVELAND	12-11	3.36	33	32	6	0	222.I	213	95	83	52	88
1990	CLEVELAND	11-10	3.53	29	29	5	0	191.0	171	79	75	58	103
	TORONTO	2-1	4.02	3	2	0	0	15.2	10	7	7	3	3
1991	SAN FRANSISCO	12-16	3.99	34	34	3	0	214.1	201	104	95	71	104
1992	SAN FRANSISCO	10-12	3.97	28	28	2	0	177.0	178	88	78	59	82
1993	SAN FRANSISCO	8-2	3.56	16	16	0	0	93.2	89	44	37	33	45
1994	SAN FRANSISCO	4-2	4.47	10	10	0	0	54.1	50	31	27	16	28
1995	CLEVELAND	4-2	6.85	11	10	0	0	47.I	63	42	36	16	34
Majo	r League Totals	121-116	3.84	398	296	32	11.3	2053.1	1978	982	876	623	1039

		BLACK'S M	IAJOR LEA	GUE	MAN	AGERIAL	RECORD
Year	Club	League	W	L	Pct.	Finish	Postseason
2007	SAN DIEGO	National	89	74	.546	3rd	NONE
2008	SAN DIEGO	National	63	99	.389	5th	NONE
2009	SAN DIEGO	National	75	87	.463	4th	NONE
2010	SAN DIEGO	National	90	72	.556	2nd	NONE
2011	SAN DIEGO	National	71	91	.438	5th	NONE
2012	SAN DIEGO	National	76	86	.469	4th	NONE
2013	SAN DIEGO	National	76	86	.469	3rd	NONE
2014	SAN DIEGO	National	77	85	.475	3rd	NONE
2015	SAN DIEGO	National	32	33	.492		NONE
2017	COLORADO	National	87	75	.537	3rd	NL Wild Card, L 8-11
TOTA	LS		736	788	.483	-	

2018 ROCKIES BIRTHDAYS

<u>January</u>		Tune	
leff Hoffman	1/8/93	Yency Almonte	6/4/94
Ron Gideon	1/13/64	Zac Rosscup	6/9/88
Dom Nuñez	1/17/95	Tony Wolters	6/9/92
Anthony Bemboom	1/18/90	Duane Espy	6/23/52
Antonio Senzatela	1/21/95	Bud Black	6/30/57
Tony Diaz	1/23/77	200 2.001	0,00,0
Austin House	1/24/91	Iuly	
/ tustiii i louse	1/21/71	Charlie Blackmon	7/1/86
February		DI LeMahieu	7/13/88
Raimel Tapia	2/4/94	D) Let lattica	7713700
Stu Cole	2/7/66	August	
Jordan Patterson	2/12/92	Jake McGee	8/6/86
Jerry Vasto	2/12/92	Brendan Rodgers	8/9/96
Sam Hilliard	2/21/94	Steve Foster	8/16/66
German Márquez	2/22/95	Shane Broyles	8/19/91
Yonathan Daza	2/28/94	Shalle bi Oyles	0/17/71
Brian Mundell	2/28/94	Sontombor	
brian Plundell	Z/ Z0/ 74	September Wade Davis	9/7/85
March		Pat Valaika	9/9/92
	3/3/03		
Harrison Musgrave	3/3/92	lan Desmond	9/20/85
Sam Howard	3/5/93	Brooks Pounders	9/26/90
Scott Oberg	3/13/90	October	
April		Noel Cuevas	10/2/91
Ryan Castellani	4/1/96	Garrett Hampson	10/10/94
David Dahl	4/1/94	Rayan González	10/18/90
Tom Murphy	4/3/91	Chris Rusin	10/22/86
lames Farris	4/4/92	Citi is reasiii	10/22/00
Zach Jemiola	4/6/94	November	
Chris lannetta	4/8/83	on Gray	11/5/91
Nolan Arenado	4/16/91	Bryan Shaw	11/8/87
Peter Lambert	4/18/97	Daniel Castro	11/14/92
Chris Rabago	4/22/93	Trevor Story	11/13/92
Darren Holmes	4/25/66	Adam Ottavino	11/13/92
Chad Bettis	4/26/89	leff Salazar	11/24/80
Jan Vázquez	4/29/91	Jen Salazar	11/27/00
		December	
Jesus Tinoco	4/30/95	Mike Tauchman	12/2/90
May		Ryan McMahon	12/3/90
Mike Redmond	F/F/71	,	12/14/94
	5/5/71	Carlos Estévez	12/28/92
Gerardo Parra	5/6/87	Shawn O'Malley	12/28/87
Kyle Freeland	5/14/93	Tyler Anderson	12/30/89
Mike Dunn	5/23/85		
Jairo Díaz	5/27/91		

STU COLE

Third Base Coach



Opening Day Age: 52

Born: Feb. 7. 1966 in Charlotte, N.C.

Residence: Charlotte, N.C.

Coaching Experience: 23 Years Named: Coach on

Nov. 15, 2012



COACHING CAREER: Stu Cole begins his 23rd season with the Rockies organization, his sixth as the Major League third base coach ... Cole also assists in handling infield instruction at the Major League level ... during Cole's tenure, two Rockies infielders have won Gold Gloves, DJ LeMahieu (2014, 2017) and Nolan Arenado (2013-17) ... prior to joining the Major League staff, Cole was the manager at Triple-A Colorado Springs for parts of four seasons (2009-12) ... Cole was promoted to manage the Sky Sox in the middle of the 2009 season, replacing Tom Runnells after Runnells was named as the Rockies' bench coach ... Cole has 12 years of experience as a manager in the Minor Leagues with a 794-830 (.489) record ... prior to joining the Sky Sox, Cole was the manager of the Double-A Tulsa Drillers beginning in 2006 ... he led the Drillers to a first-half North Division title with a 41-29 record in his first season ... prior to managing the Drillers, Cole was at the helm of Colorado's High-A Visalia Oaks for four seasons ... in 2003, he guided Visalia to a league and organizational-best 79-61 record (.564) en route to being named California League Manager of the Year ... the Oaks swept Modesto in the opening round of the Cal League playoffs and then came within one win of advancing to the finals ... prior to his managerial jobs, Cole spent six years as a Minor League coach, all with Colorado.

PLAYING CAREER: A former infielder, Cole played nine seasons of professional baseball, his last three with the Rockies' Triple-A affiliate in Colorado Springs from 1993-95 ... he began his professional career in 1987 after being selected in the third round of the First-Year Player Draft by Kansas City ... a former University of North Carolina, Charlotte star, Cole made his Major League debut Sept. 5, 1991 at Chicago-AL and played nine games for the Royals that year ... collected his first and only Major League hit Sept. 13, 1991, a 12th-inning single off Mariners' pitcher Mike Jackson.

PERSONAL: Stu and his wife Maria make their home in Charlotte, N.C., with their two kids Stu Jr. and Victoria.

OPENING DAY RECORDS

Career

- Games: 16, Todd Helton
- Hits: 24, Todd Helton
- Doubles: 9, Todd Helton
- Triples: I, Matt Holliday, Juan Pierre, Larry Walker
- Home Runs: 3, Vinny Castilla, Carlos Gonzàlez, Troy Tulowitzki
- RBI: 9, Dante Bichette, Larry
- Steals: 2, Todd Helton, Eric Young
- Wins: 2, Darryl Kile
- Starts: 2, Aaron Cook, Jorge De La Rosa, Mike Hampton, Darryl Kile, Jason Jennings, Ubaldo Jiménez, Kevin Ritz
- Innings: 13.2, Darryl Kile Saves: I, Rafael Betancourt,
- Manny Corpas, Greg Holland, Franklin Morales
- Strikeouts: 14, Jorge De La

Single Game

- Hits: 5, Aaron Miles, April 4, 2005 vs. San Diego
- Doubles: 3, Aaron Miles, April 4, 2005 vs. San Diego; Gerardo Parra, April 4, 2016 at Arizona
- Triples: I, Matt Holliday, April 4, 2005 vs. SD; Juan Pierre, April 2, 2001 vs. St. Louis; Larry Walker, April I, 2003 at Houston
- Home Runs: 2, Vinny Castilla, March 31, 1998 at Arizona; Trevor Story, April 4, 2016 at Arizona
- RBI: 5, Vinny Castilla, March 31, 1998 at Arizona
- SB: I, I6x, last: Gerardo Parra April 4, 2016 at Arizona

Consecutive Starts (years)

- 16, Todd Helton (1998-2013)
- 9, Troy Tulowitzki (2007-2015)

Consecutive Starts (pitching)

- 2, Kevin Ritz (1996-97)
- 2, Darryl Kile (1998-99)
- 2, Mike Hampton (2001-2002)
- 2, Ubaldo Jiménez (2010-11)

Most Opening Day Starts

- C: Chris Ianetta, 4
- IB: Todd Helton, 16 2B: DJ LeMahieu, 4
- · 3B: Vinny Castilla, 6
- SS: Troy Tulowitzki, 9
- LF: Carlos Gonzàlez, 5
- CF: Charlie Blackmon, 4
- RF: Larry Walker, 7

Tony DIAZ

First Base Coach



Opening Day Age: 41

Born: Jan. 23, 1977 in Santo Domingo, D.R.

Residence: Scottsdale, Ariz.

Coaching Experience: 18 years

Named: Coach on Dec. 22, 2016

COACHING CAREER: Tony Diaz enters his second season on the Major League coaching staff after 17 seasons as a Minor League coach or supervisor in the Rockies organization ... spent four seasons as Rookie Level Grand Junction's supervisor of development (2013-2016) ... prior to moving into that role, was the Rookie Level manager for six seasons with Grand Junction (2012) and Casper (2007-11) ... guided the Grand Junction Rockies to a 43-33 record in their first season in Grand Junction in 2012 and was inducted into the Pioneer League Hall of Fame the following year ... prior to becoming a manager, spent six seasons as the hitting coach for Casper (2001-06) ... was named Colorado's Player Development "Man of the Year" in 2002 ... began his Minor League coaching career as the hitting coach for the Tucson Rockies in the Arizona Rookie League in 2000 ... prior to coaching in the Minor Leagues, was the assistant coach at both Columbus (1999) and Braddock (1998) High Schools in South Florida ... also assists in the Rockies Dominican Instructional League every year ... served as the third base coach and bench coach for Gigantes del Cibao in the Dominican Winter League during the 2015-16 season and as the third base coach for the Toros del Este of the Dominican Winter League during the 2015-13 season.

PLAYING CAREER: Was selected by the California Angels in the 46th round of the 1995 First-Year Player Draft out of Gulf Coast Community College ... played shortstop for one year before suffering a careerending shoulder injury in 1996 ... was named the Athlete of the Year and Defensive Player of the Year in 1995 at Gulf Coast Community College.

PERSONAL: Diaz authored the manual *Practical English for Latin Players* to help Latin baseball players diminish their language barrier ... graduated from Florida International University in 1999 with a bachelor's degree in marketing ... was awarded the Excellence Award in 1998 while at Florida International ... Diaz has a daughter, Gabriela, and a son, Anthony, and resides in Scottsdale, Ariz.

OPENING DAY RECORDS, continued

Overall Record: Home/Road: Neutral: Coors Field: Mile High Stadium:	14-11 4-3 / 9-8 1-0 4-2 0-1	Longest Game (extra	a innings): 4:49 (14 innings) April 26, 1995 vs. NY Mets	(Monday, continued)	2007, Lost 2009, Lost 2010, Won 2013, Lost
Day:	10-11	Consecutive Wins:	3, 2x,		2014, Lost
Night:	4-0		last: 2015-17		2015, Won
		Consecutive Losses:	2, 3x,		2016, Won
New York (NL)	1-1		last: 2013-2014		2017, Won
Philadelphia	1-1			Tuesday	4-2 record
Cincinnati	0-1	Consecutive Opener	rs at Home:		1996, Won
Arizona	4-3		3, 2005-07		1997, Lost
San Diego	2-0	Consecutive Opener	rs on Road:		1998, Won
Atlanta	0-1		6, 2012-17		2003, Lost
St. Louis	2-1				2004, Won
Houston	1-1	Sunday	I-0 record		2008, Won
Milwaukee	3-1		1999, Won	Wednesday	I-0 record
Miami	0- I	Monday	7-8 record		1995, Win
Extra innings:	2-2		1993, Lost	Friday	I-I record
Shortest Game:	2:14,		1994, Lost		2011, Lost
	April 3, 2000		2000, Lost		2012, Won
	at Atlanta		2001, Won		
Longest Game:	4:11,		2002, Lost		
	April 4, 2016		2005, Won		
	at Arizona		2006, Won		

Duane ESPY

Hitting Coach



Opening Day Age: 65

Born: June 23, 1952 in Aberdeen, Wash.

Residence: Mesa, Ariz.

Coaching Experience: 39 years

Named: Coach on Dec. 22, 2016



COACHING CAREER: Duane Espy begins his second consecutive season, sixth overall, serving as the Rockies hitting coach ... originally filled the role for four seasons under Manager Clint Hurdle from 2003 through 2006 ... from 2015-2016 served as the Rockies' Minor League hitting coordinator ... prior to that role, Espy worked as the supervisor of development for Short-Season Tri-City (2014) and Double-A Tulsa (2013), and was manager at Tulsa from 2011-12 ... after his first stint as the Rockies hitting coach, Espy spent one season as the hitting coach for Rookie Level Casper (2007) and three seasons as the hitting coach for High-A Modesto (2008-10) ... prior to joining the Rockies, Espy served parts of three seasons as hitting coach for the San Diego Padres (2000-02), his first stint with a Major League staff after 30 seasons as a Minor League player, coach, manager and hitting instructor ... began the 2000 season as the manager of San Diego's Triple-A affiliate in Las Vegas before being named the Padres' hitting coach two months into the 2000 season ... was San Diego's Minor League hitting instructor the previous four seasons (1996-99), his first position with the club ... previously worked in the San Francisco Giants Minor League system, where he served as a hitting instructor, Minor League hitting coordinator (1992), manager of Triple-A Phoenix (1990-91) and manager of High-A San Jose (1988-89), where he was named the 1989 California League Manager of the Year ... Espy also served as a coach with Triple-A Phoenix (1986-87) and with Double-A Shreveport (1983-85) ... his first professional coaching stint came with the Milwaukee Brewer's organization, where he coached at High-A Stockton (1981-82) and Low-A Burlington (1979).

PLAYING CAREER: Originally drafted by the Milwaukee Brewers in the seventh round of the 1970 First-Year Player Draft out of Santa Monica High School in Santa Monica, Calif. ... played eight seasons of Minor League baseball in the Brewers system, where he reached the Triple-A level ... hit a combined .273 with 125 doubles, 34 home runs and 284 RBI across those eight seasons.

PERSONAL: Espy and his wife, Lea, have a daughter, Jessica, and a son, Dean ... his son, Dean Espy, played in the Rockies organization from 2013-15.



STEVE FOSTER

Pitching Coach



Opening Day Age: 51

Born: Aug. 16, 1966 in Dallas, Texas
Residence: Highlands Ranch, Colo.
Coaching Experience: 20 Years

Named: Coach on Nov. 4, 2014

COACHING CAREER: Steve Foster enters his fourth season as pitching coach for the Rockies ... Foster came to Colorado from the Kansas City Royals, where he worked during the 2013-14 seasons as special assistant to the general manager/pitching coordinator after serving the 2010-12 campaigns as the Major League bullpen coach ... prior to his stint with the Royals, he served as a coach for five seasons with the Florida Marlins, including three seasons (2007-09) as their bullpen coach ... he was also the pitching coach at the Marlins' Low-A Greensboro affiliate (2005-06) ... Foster has also worked as a scout for the Tampa Bay Rays (1996, 1999-2000) ... Foster coached at the University of Wisconsin-Stevens Point (1997-98) and the University of Michigan (2001-02) ... he also served as the manager of the Wisconsin Woodchucks of the Northwoods League for two seasons (2002-03) where he was named Manager of the Year in 2003.

PLAYING CAREER: Foster was originally drafted by Cincinnati in the 12th round of the 1988 First-Year Player Draft and played three seasons in the Major Leagues with Cincinnati (1991-93) ... suffered a career-ending shoulder injury in 1993, after compiling a career Major League record of 3-3 with a 2.41 ERA (89.2 IP, 24 ER) in 59 appearances ... Foster played baseball at the University of Texas-Arlington, earning Southland Conference Pitcher of the Year honors in 1988.

PERSONAL: Steven Eugene Foster ... he and his wife, Cori, live in Highlands Ranch, Colo. ... they have two children: son, Casey, and daughter, Lauren ... Casey is a student at the University of North Texas ... Lauren plays softball at the University of Wisconsin.

	FOSTER'S MAJOR LEAGUE PLAYING RECORD												
Year	Club	W-L	ERA	G	GS	CG	sv	IP	Н	R	ER	ВВ	so
1991	CINCINNATI	0-0	1.93	П	0	0	0	14.0	7	5	3	4	П
1992	CINCINNATI	1-1	2.88	31	- 1	0	2	50.0	52	16	16	13	34
1993	CINCINNATI	2-2	1.75	17	0	0	0	25.2	23	8	5	5	16
Major	League Totals	3-3	2.41	59		0	2	89.2	82	29	24	22	61

POSITION PLAYERS TO PITCH

Two position players have pitched in games for the Rockies. Working a scoreless 12th, catcher **Brent Mayne** was the winning pitcher on Aug. 22, 2000, in a 12-inning, 7-6 win vs. Atlanta. Catcher **Todd Zeile** threw a scoreless ninth inning in a 16-3 loss to the Los Angeles Dodgers on Sept. 14, 2002 at home.

PITCHERS TO PLAY THE FIELD

Jason Gurka is the only pitcher to play in the field in Rockies history. He played right field in the 16th inning of a 5-4 win at Dodger Stadium on Sept. 15, 2015.



RON GIDEON

Coach



rs 2016

COACHING CAREER: Ron Gideon enters his 22nd season in the Rockies organization, his 27th as a professional coach and his second as a member of a Major League coaching staff ... spent four seasons as a supervisor of development (2013-16) after serving the previous five seasons as a roving field coordinator (2008-12) and as the manager of Double-A Tulsa (2009-10) ... in 2014, as the Double-A supervisor of development, Gideon was named the winner of the P.J. Carey Player Development Award, given to the top player development staff member in the Rockies organization ... managed Short-Season Tri-City for four seasons (2002-05) and Double-A Carolina for two seasons (2000-01) ... in 1999, he managed High-A Salem to a .500 record (69-69), the best record in the Rockies organization that season ... Gideon also managed at Low-A Asheville (1997-98) and Short-Season Portland in 1996, his first position in the Rockies organization ... prior to joining the Rockies organization ... his first professional coaching stint came with Double-A Binghamton and High-A St. Lucie in the Mets organization.

PLAYING CAREER: Gideon's professional playing career began in 1984 after he was drafted by the Philadelphia Phillies in the first round (22nd overall) of the 1984 First-Year Player Draft ... played two seasons in the Phillies system before being traded to the Mets in 1986 ... was a first baseman and a pitcher for the Mets, where he reached as high as the Double-A level ... finished his career with a .250 batting average (440-for-1761), 69 home runs and 298 RBI and a 1-4 record with a 2.97 ERA (78.2 IP, 26 ER) ... played collegiately at Panola Junior College where he was a two-time All-American.

PERSONAL: Gideon and his wife, Kim, have two daughters, Shelby and Bailey, a son, Ronnie Jr., and a grandchild, Luke Michael Dawson, who was born December 2015 ... Gideon resides in Hallsville, Texas, in the offseason.

MOST SEASONS WITH ROCKIES

Players	Seasons	Years
Todd Helton	17	1997-2013
Larry Walker	10	1995-2004
Troy Tulowitzki	10	2006-2015
Aaron Cook	10	2002-2011
Vinny Castilla	9	1993-1999,
		2004, 2006
Jorge De La Rosa	9	2008-2016
Carlos González	9	2009-2017

DARREN HOLMES

Bullpen Coach



Born: April 25, 1966 in Asheville, N.C.

Residence: Asheville, N.C.

Coaching Experience: Four years Named: Coach on Nov. 4, 2014

COACHING CAREER: Darren Holmes enters his fourth season as the club's bullpen coach ... prior to joining the Rockies, he spent the 2014 season as the Atlanta Braves' biomechanics pitching consultant ... this was a return to the Rockies organization for Holmes, who was drafted by Colorado in the 1992 Expansion Draft from the Milwaukee Brewers (third pick) and was a member of the inaugural Rockies roster in 1993.

PLAYING CAREÉR: Holmes spent parts of 13 seasons in the Major Leagues (1990-2003) with the Los Angeles Dodgers (1990), Milwaukee Brewers (1991-92), Rockies (1993-97), New York Yankees (1998), Arizona Diamondbacks (1999-2000), St. Louis Cardinals (2000), Baltimore Orioles (2000) and Atlanta Braves (2002-03) ... Holmes made at least 60 appearances in a season three times, all with Colorado (1993, 1995-96) ... he ranks among the Rockies' all-time leaders in appearances (263, 12th), saves (46, 6th) and innings pitched as a reliever (296.1, 7th) ... he has pitched in three postseason runs: 1995 with the Rockies, 1999 with the Diamondbacks and 2002 with the Braves ... he also made 34 appearances for the 1998 World Series Champion Yankees and 48 appearances for the 2003 Braves that won 101 regular-season games ... he was selected by Los Angeles Dodgers in the 16th round of the 1984 First-Year Player Draft out of T.C. Roberson High School in Asheville, N.C.

PERSONAL: Darren Lee Holmes has been married to Kathy for 31 years and the couple has four children: Courtney, Hayleigh, Branson and Brentlie ... prior to joining the coaching staff for the Rockies, Darren served as a director and biomechanics specialist at Acceleration Sports Institute, owned by the Greenville Health System in Greenville, S.C., where he oversaw training protocols for high school, college and professional baseball players as well as Olympic athletes.

	HOLMES' MAJOR LEAGUE PLAYING RECORD												
Year	Club	W-L	ERA	G	GS	CG	sv	IP	н	R	ER	ВВ	so
1990	LOS ANGELES	0-1	5.19	14	0	0	0	17.1	15	10	10	П	19
1991	MILWAUKEE	1-4	4.72	40	0	0	3	76.1	90	43	40	27	59
1992	MILWAUKEE	4-4	2.55	41	0	0	6	42.I	35	12	12	11	31
1993	COLORADO	3-3	4.05	62	0	0	25	66.2	56	31	30	20	60
1994	COLORADO	0-3	6.35	29	0	0	3	28.1	35	25	20	24	33
1995	COLORADO	6-I	3.24	68	0	0	14	66.2	59	26	24	28	61
1996	COLORADO	5-4	3.97	62	0	0	- 1	77.0	78	41	34	28	73
1997	COLORADO	9-2	5.34	42	6	0	3	89.1	113	58	53	36	70
1998	NEW YORK-AL	0-3	3.33	34	0	0	2	51.1	53	19	19	14	31
1999	ARIZONA	4-3	3.70	44	0	0	0	48.2	50	21	20	25	35
2000	ARIZONA	0-0	8.53	8	0	0	- 1	6.1	12	6	6	- 1	5
	ST. LOUIS	0-I	9.72	5	0	0	0	8.1	12	9	9	3	5
	BALTIMORE	0-0	25.07	5	0	0	0	4.2	13	13	13	5	6
2002	ATLANTA	2-2	1.81	55	0	0	- 1	54.2	41	12	- 11	12	47
2003	ATLANTA	1-2	4.29	48	0	0	0	42.0	47	22	20	11	46
Majo	League Totals	35-33	4.25	557	6	0	59	680.0	709	348	321	256	581

MIKE **REDMOND**

Bench Coach



Born: May 5, 1971 in Seattle, Wash.

Residence: Spokane, Wash.

Coaching Experience: Six years

Named: Coach on Nov. 16, 2016

MANAGING/COACHING CAREER: Mike Redmond enters his second season as the Rockies bench coach ... served as the manager for the Miami Marlins for three seasons (2013-2015) where he posted a record of 155-207 (.428) ... Redmond began his managerial career in 2011 with Low-A Lansing (Toronto Blue Jays affiliate) where he was named the Midwest League Manager of the Year ... subsequently, Redmond was promoted to High-A Dunedin where he managed for the 2012 season ... he posted a record of 78-55 (.586), winning the Florida State League North Division but eventually lost in the postseason semifinals.

PLAYING CAREER: Redmond, a catcher, played parts of 13 seasons with Florida (1998-2004), Minnesota (2005-09) and Cleveland (2010) ... was originally signed by Florida as a non-drafted free agent on Aug. 18, 1992, and made his Major League debut on May 30, 1998 vs. Milwaukee where he went 3-for-3 with a solo home run ... in his career, Redmond batted .287 (649-for-2264) with 208 runs, 117 doubles, three triples, 13 home runs, 243 RBI, 145 walks, 255 strikeouts and one stolen base ... during his career, he allowed 382 stolen bases while throwing out 177 base runners (32%) ... in 2003, Redmond was a member of the Marlins World Series Championship team.

PERSONAL: Michael Patrick Redmond ... he and his wife Michelle, have two sons, Ryan Patrick and Michael Anthony ... from Spokane, Wash., he graduated from Gonzaga Preparatory School in 1989 ... went on to play baseball at Gonzaga University, where he was named a First Team Pac-10 All-Conference Selection in both 1991 and 1992 ... in 2002, Redmond founded the "Red's Rally Cap" program, which helps give inspiration and strength to patients receiving cancer treatment.

REDMOND'S MAJOR LEAGUE PLAYING RECORD													
Year	Club	Avg.	G	AB	R	Н	2B	3B	HR	RBI	BB	so	SB
1998	FLORIDA	.331	37	118	10	39	9	0	2	12	5	16	0
1999	FLORIDA	.302	84	242	22	73	9	0	1	27	26	34	0
2000	FLORIDA	.252	87	210	17	53	8	1	0	15	13	19	0
2001	FLORIDA	.312	48	141	19	44	4	0	4	14	13	13	0
2002	FLORIDA	.305	89	256	19	78	15	0	2	28	21	34	0
2003	FLORIDA	.240	59	125	12	30	7	1	0	11	7	16	0
2004	FLORIDA	.256	81	246	19	63	15	0	2	25	14	28	- 1
2005	MINNESOTA	.311	45	148	17	46	9	0	1	26	6	14	0
2006	MINNESOTA	.341	47	179	20	61	13	0	0	23	4	18	0
2007	MINNESOTA	.294	82	272	23	80	13	0	1	38	18	23	0
2008	MINNESOTA	.287	38	129	14	37	6	0	0	12	5	11	0
2009	MINNESOTA	.237	45	135	9	32	5	1	0	7	11	19	0
2010	CLEVELAND	.206	22	63	7	13	4	0	0	5	2	10	0
Major	r League Totals	.287	764	2264	208	649	117	3	13	243	145	255	

REDMOND'S MANAGERIAL RECORD								
Year	Club	League	W	L	Pct.	Finish	Postseason	
2013	MIAMI	National	62	100	.383	6th	None	
2014	MIAMI	National	77	85	.475	4th	None	
2015	MIAMI	National	16	22	.421		None	
Major	League Tota	ls	155	207	.428			



JEFF SALAZAR

Assistant Hitting Coach



Opening Day Age: 37

Born: Nov. 24, 1980 in Oklahoma City, Okla.

Residence: Scottsdale, Ariz.

Coaching Experience: Four years

Named: Coach on Dec. 22, 2016

COACHING CAREER: Jeff Salazar begins his second season as the assistant hitting coach for the Rockies, the first assistant hitting coach in franchise history ... spent two seasons (2015-16) as the hitting coach for Double-A Hartford, his first coaching stint with a Major League organization ... prior to joining the professional coaching ranks, Salazar served as a hitting coach at Santa Barbara (Calif.) High School, while also starting a club baseball program for middle school, high school and collegiate players.

PLAYING CAREER: Salazar was selected by Colorado in the eighth round of the 2002 First-Year Player Draft out of Oklahoma State University ... he was named the Rockies Organizational Player of the Year in 2003 after he led the Minor Leagues in runs scored ... also led the Minors in runs scored in 2004 ... made his Major League debut on Sept. 7, 2006 for the Rockies vs. Washington, going 2-for-2 ... played a total of 168 games in parts of four Major League seasons with Colorado (2006), Arizona (2007-08) and Pittsburgh (2009) ... the outfielder's last Minor League season came in 2012 with Triple-A Durham in the Tampa Bay organization.

PERSONAL: Jeff Salazar resides in Scottsdale, Ariz. during the offseason with his wife, Adrianna ... attended Putnam City High School in his hometown of Oklahoma City ... went on to attend Connors State College in Warner, Okla., before transferring to Oklahoma State.

		SA	LAZA	R'S MA	JOR L	EAGUI	E PLA	'ING	RECO	RD			
Year	Club	Avg.	G	AB	R	Н	2B	3B	HR	RBI	BB	so	SB
2006	COLORADO	.283	19	53	13	15	4	0	ı	8	- 11	16	2
2007	ARIZONA	.277	38	94	13	26	6	1	- 1	10	9	19	2
2008	ARIZONA	.211	90	128	17	27	5	3	2	12	21	41	0
2009	PITTSBURGH	.043	21	23	1	1	0	0	0	1	3	7	- 1
Major	League Totals	.232	168	298	44	69	15	4	4	31	44	83	5

SWITCH-HIT HOME RUNS

Two Rockies have homered from both sides of the plate in a single game. **Aaron Miles** accomplished the feat on April 14, 2004 vs. Arizona. **Dexter Fowler** is the most recent player to homer from both sides, Sept. 5, 2011, also vs. Arizona.



Colorado Rockies Medical Staff



Keith Dugger Head Athletic Trainer

Keith Dugger enters his 14th season as head athletic trainer after being named to the post on Nov. 18, 2004. Dugger, who spent six seasons as the club's assistant trainer, is the third head trainer in franchise history.

The 2018 season will be Dugger's 26th with the Rockies organization and 28th in professional baseball. The 52-year-old spent six seasons in the Rockies' Minor League system before being promoted to assistant trainer on Nov. 1, 1998. He joined Colorado after three years (1990-92) as a trainer in the Padres organization and has also worked in both the Arizona Fall League and Hawaiian Winter League.

In 2003, he and Tom Probst were named Major League Training Staff of the Year by their peers. Dugger was also named the National League's All-Star Game trainer for the 2010 game in Anaheim. He currently serves on the Executive Board, the MLB Advisory Committee, the Pitchsmart Advisory Committee and is the National League representative for Professional Baseball Athletic Trainers Society (PBATS).

A graduate of San Diego State University in 1988, Keith and his wife, Shannon, reside in Morrison, Colo., with their daughter, Tianna, and son, Cashel.



Scott Gehret Assistant Athletic Trainer

Scott Gehret begins his 14th season as Colorado's assistant athletic trainer after being named to the position on Nov. 18, 2004. This marks his 22nd overall season with the organization. Gehret was named one of the National League's All-Star athletic trainers for the 2015 All-Star Game at Great American Ballpark.

Gehret spent five years as the club's rehabilitation coordinator from 2000-2004, working with injured players at both the Major and Minor League levels. He was hired by the Rockies in a full-time capacity in 1998, serving as Single-A Portland's athletic trainer. He also worked in a part-time role with the Rockies in 1995 before going to graduate school.

A graduate of Colorado State University in 1993, he went on to get his Master of Science in physical therapy from Thomas Jefferson University in Philadelphia ('97). The Englewood, Colo., native attended Cherry Creek High School and resides in Denver.



Kunio Nakatani Team Massage Therapist

Kunio Nakatani is in his 11th season as the Rockies massage therapist and acupuncturist. He is a state licensed acupuncturist in both Colorado and California. He earned his Master of Science in oriental medicine from SAMRA University of Oriental Medicine in Los Angeles in 2002 and is a 1998 graduate of the Shiatsu Massage School of California. Nakatani has been practicing acupuncture for 15 years and massage for 20 years.

Prior to working for the Rockies, Nakatani worked as an interpreter in Japanese and English for the Texas Rangers for two seasons (2006-07). Kunio has lived in Denver since 2008.



Gabe Bauer **Director of Physical Performance**

Gabe Bauer begins his fourth season as the director of physical performance. Bauer served as the organization's Minor League physical performance coordinator for six seasons (2009-14) and physical performance coach prior to that (2007-08). A native of Stevens Point, Wisc., he received his Bachelor of Science degree from the University of Wisconsin-Stevens Point and his Master of Science degree from St. Cloud State University. He is a registered strength and conditioning coach (RSCC) and certified strength and conditioning specialist (CSCS) through the National Strength and Conditioning Association (NSCA).

Gabe and his wife Cierra, reside in Scottsdale, Ariz., with their daughter Ellie and son Greyson.



(Colorado Rockies Medical Staff, continued)



Mike Jasperson
Physical Performance Coach

Mike Jasperson enters his ninth season with the Rockies, his third season as the Major League physical performance coach.

Originally from Salt Lake City, Utah, "Jaspy" graduated with a Bachelor of Science in exercise science from Colorado State University-Pueblo, where he played baseball his junior and senior years. After graduating, he interned at the University of Denver with the strength and conditioning department. He is a registered strength and conditioning coach (RSCC) and certified strength and conditioning specialist (CSCS) through the National Strength and Conditioning Association (NSCA).

Jasperson currently resides in Scottsdale, Ariz., during the offseason.



Scott Murayama
Rehabilitation Coordinator/Athletic Trainer

Scott Murayama begins his 18th season with the Colorado Rockies and 14th season as the rehabilitation coordinator. From 2001-04, he worked as an athletic trainer for Short-Season Tri-City in the Northwest League. In 2005, he was promoted to his current position as the rehab coordinator, where he works with injured players at the Major League level, helps with daily duties as an athletic trainer and supervises all medical and injury issues with the seven Minor League teams, including in the Dominican Republic.

Murayama graduated from Colorado State University in 1998 with a bachelor's degree in exercise and sport science with a minor in anatomy and neurobiology. He is a Colorado native, attended Bear Creek High School, and currently resides in Littleton, Colo.



Dr. Shawn Caldwell Team Chiropractor

Shawn Caldwell, D.C., is in his 19th season as the Rockies chiropractor.

In addition to his Rockies duties, Dr. Caldwell has been the team chiropractor for the Denver Broncos and also operates a private practice in Wheat Ridge, Colo., Caldwell Chiropractic Center.

Caldwell graduated cum laude from Life Chiropractic College in Atlanta, Ga. (1987). In addition to his post-graduate work, he also served as the team chiropractor for the Colorado School of Mines in Golden and for Synergy Racing.

A 1981 graduate of Pomona High School, Caldwell played football at Fort Lewis College in Durango. Shawn and his wife, Laura, have four children: Davis, Jordan, Gunnar and Brooke.



Dr. Thomas J. Noonan Medical Director

Thomas J. Noonan, M.D., was named the Colorado Rockies' medical director on Sept. 24, 2004. Dr. Noonan has been with the Rockies medical team since 2002 as an associate orthopedist, working out of the Steadman Hawkins Clinic in Denver.

Prior to joining the Rockies medical staff, Noonan gained his fellowship in sports medicine at the Steadman Hawkins Clinic in Vail, Colo., and then spent two years as an orthopedic surgeon with Charlotte Orthopedic Specialists in Charlotte, N.C.

Noonan received his undergraduate degree at Princeton University, where he played football. He earned his medical degree and completed his residency at Duke University. He graduated in 1984 from C.E. Jordan High School in Durham, N.C., where he was all-conference in football.



Dr. Allen Schreiber Internal Medicine

Now in his 26th season with the Rockies, Allen Schreiber, M.D., has handled the club's internal medicine needs since 1993.

Dr. Schreiber is the former chief of the Division of Gastroenterology at Rose Medical Center. He operates a private practice and is president of the Schreiber Clinic. In previous winters, Schreiber has served as the Denver Nuggets team physician and has also worked with the Colorado Avalanche.

A cum laude graduate of Johns Hopkins University (1973), he completed medical school at New York Medical Ćollege, where he graduated in 1976 with valedictorian honors and the David Spiro Award for excellence in pathology. He and his wife, Lisa, have a son, David, and two daughters, Jillian and Arielle.



Dr. Jennifer Kummer Orthopedic Surgeon - Hand and Upper Extremity

Jennifer Kummer, M.D., is an orthopedic surgeon who specializes in hand and upper extremity surgery. The Denver native graduated from the University of Rochester with degrees in both biology and economics. Dr. Kummer attended the University of Colorado School of Medicine and was selected to the Alpha Omega Alpha medical honor society. She performed her orthopedic residency at the University of Chicago Hospital, followed by a fellowship in hand and upper extremity surgery at the Hospital for Special Surgery in New York City. After completing her fellowship in 2008, Kummer joined the Steadman-Hawkins Clinic-Denver

Jennifer enjoys outdoor activities, including running, skiing and cycling.



Dr. James Genuario Orthopedist

A native of Colorado, James Genuario, M.D., began his love of sports medicine while participating in athletics at University of Notre Dame. There, he earned a Bachelor of Science in biology and a minor in anthropology. He received his medical degree from Northwestern University and was selected to the Alpha Omega Alpha medical honor society. After medical school, Dr. Genuario pursued an orthopedic surgery residency at Dartmouth. While at Dartmouth, he earned a master's degree focused on health policy with the American Academy of Orthopedic Surgery's Health Policy Fellowship.

Dr. Genuario returned to Colorado in 2009, joining the Steadman Hawkins Clinic-Denver. He has served as a physician for both the Colorado Rockies and the Denver Broncos (2012-2014). Specializing in the care of recreational and professional athletes, Dr. Genuario's areas of expertise include athletic hip injuries and femoral acetabular impingement and the cutting-edge science of platelet-rich plasma (PRP) therapy and stem cell therapy. As an active researcher, Dr. Genuario has contributed to the advancement of orthopedics by publishing numerous articles, abstracts and book chapters. He has presented at conferences across the country and has a particular interest in the establishment of cost-effective patient care.

Colorado Rockies Clubhouse Staff



Mike Pontarelli Manager - Major League Clubhouse

Mike "Tiny" Pontarelli is entering his second season as the home clubhouse manager after previously serving as the Rockies' visiting clubhouse manager for two seasons. This will be Pontarelli's 12th season in the Rockies home clubhouse. In his previous role, Pontarelli served as the assistant to the director of home clubhouse operations, where he oversaw the club's equipment inventory and budget. He also traveled with the club throughout the season and to Spring Training.

Pontarelli got his start with the Rockies organization as a bat boy and clubhouse attendant in the visiting clubhouse.

Pontarelli was born in Denver and raised in Arvada, Colo. He is a graduate of Arvada West High School and Regis University. He also played baseball while attending Monterey Peninsula College in Monterey, Calif. Mike resides in Arvada.



Tyler Sanders Coordinator - Major League Clubhouse

Tyler Sanders enters his sixth season with the Rockies and his fourth in his current role in the home clubhouse. Prior to joining the Rockies, Sanders spent five seasons in the Atlanta Braves visiting clubhouse, two seasons as the graduate assistant equipment manager for the University of Georgia football team and assisted the Jacksonville Jaguars.

Born May I, 1987, in Macon, Ga., Sanders graduated from the University of Georgia in 2009 before going on to earn his master's degree in sport management and policy in 2012. He served as a student manager for the 2008 Georgia baseball team that finished as SEC Champions and College World Series finalists.

Tyler and his wife, Abby, reside in Denver.



Alan BossartManager - Clubhouse Purchasing/Visiting Clubhouse

Alan Bossart enters his second season in his current role with the visiting clubhouse/purchasing manager duties after three seasons as the director of home clubhouse operations. Bossart was previously the visiting clubhouse manager from 2007-2013, where he and his staff were awarded the Pete Sheehy Clubhouse Award for the National League Visiting Clubhouse of the Year in 2009. One of the club's original employees, Bossart is beginning his 27th year with the Rockies. Previously, he oversaw the promotions, special events, in-game entertainment and TV/radio broadcasting departments.

Bossart is a 47-year resident of Denver and was a member of the Colorado Baseball Commission charged with the task of bringing Major League Baseball to the

city. He attended South High School, where he played baseball and soccer, earning all-conference honors in soccer. Bossart attended Colorado College and University of Denver, studying business management.

Born Aug. 17, 1961, in Northampton, Mass., Alan and his wife, Kim, have three boys: Kyle, Corey and CJ. The Bossart family resides in Centennial, Colo.



Shane Gillooly Clubhouse Assistant/ Umpire Attendant



(Colorado Rockies Clubhouse Staff, continued)



Tyler Hines **Culinary Nutritionist**

Tyler Hines begins his second season with the Colorado Rockies organization. A graduate of Johnson and Wales University, Hines has most recently worked as the assistant nutritionist for the Denver Broncos.

Hines began his career in the food industry at the age of 14. After playing sports in high school and college, Hines developed a deeper passion for sports nutrition and desired to have an impact on the day-to-day health and nutrition of professional athletes.

He currently resides in Greenwood Village, Colo.

Colorado Rockies Grounds Crew



Mark Razum Head Groundskeeper

Mark Razum is in his 23rd season as head groundskeeper for Coors Field, and his 39th year in the profession. Razum and his staff have built one of the best playing surfaces in professional sports at the corner of 20th and Blake.

"Raz" recently completed a two-year term as president of The Association of Major League Baseball Groundskeepers. Razum's peers named him the 1998 Turf/ Grass Professional of the Year, an award presented by the Rocky Mountain Turf/ Grass Association. He was recognized, in part, for the star design he and his staff cut into the Coors Field grass for the 1998 All-Star Game.

Prior to joining the Rockies in October 1994, Razum served six years as head of the Oakland Athletics' grounds crew at the Oakland-Alameda County Coliseum, where players voted the field the best in the American League for three consecutive

seasons (1992-94). He spent seven years in charge of spring surfaces for Oakland (1984-89) and the California Angels (1982-84). His groundskeeping career began in 1978 at Municipal Stadium in his native Cleveland, Ohio.



Jon Larson Assistant Head Groundskeeper



Doug Zabinsky Groundskeeping Assistant



Adam Steward Groundskeeping Assistant

Making the 40-Man Roster

JUNE FIRST-YEAR PLAYER DRAFT (18)

•			· /
<u>Player</u>	Year	Round	<u>School</u>
Charlie Blackmon Nolan Arenado	2008	2nd	Georgia Tech University
Nolan Arenado	2009	2nd	El Toro HS (CA)
Chad Bettis	2010	2nd	Texas Tech University
Tyler Anderson			
Trevor Story	2011	Ist	Irving HS (TX)
David Dahl	2012	Ist	Oak Mountain HS (AL)
Tom Murphy	2012	3rd	SUNY Buffalo
Zach Jemiola	2012	9th	Great Oak HS (CA)
Scott Oberg	2012	I 5th	University of Connecticut
Rayan González	2012	21st	Bethune-Cookman University
Jon Gray	2013	Ist	University of Oklahoma
Ryan McMahon	2013	2nd	Mater Dei HS (CA)
Jordan Patterson	2013	4th	University of South Alabama University of California, Los Angeles
Pat Valaika	2013	9th	University of California, Los Angeles
Mike Tauchman	2013	I 0th	Bradley University
Kyle Freeland	2014	Ist	University of Evansville
Sam Howard	2014	3rd	Georgia Southern University
Chris Rabago	2014	13th	University of California, Irvine

NON-DRAFTED INTERNATIONAL FREE AGENT (4)

<u>Player</u>	Date Signed	School / Country
Yonathan Daza	Oct. 20, 2010	Venezuela
Raimel Tapia	Nov. 29, 2010	Dominican Republic
Carlos Estévez	May 31, 2011	Dominican Republic
Antonio Senzatela	lulý 8. 2011	Venezuela

MAJOR LEAGUE FREE AGENT (7)

<u>Player</u>	Date Signed	Last Organization
Gerardo Parra	. Jan. 20, 2016	Baltimore
lan Desmond	. Dec. 13, 2016	Texas
Mike Dunn	. Dec. 15, 2016	Miami
Chris lannetta	. Dec. 8, 2017	Arizona
Jake McGee	. Dec. 15, 2017	Colorado (re-signed)
Bryan Shaw	. Dec. 15, 2017	Cleveland
Wade Davis	. Dec. 29, 2017	Chicago-NL

TRADE (8)

<u>Player</u>	<u>Team</u>	<u>Date</u>	In Exchange For
DJ LeMahieu	Chicago-NL	Dec. 8, 2011	Ian Stewart/Casey Weathers
Jairo Díaz	Los Angeles-AL	Dec. 11, 2014	Josh Rutledge
Noel Cuevas	Los Angeles-NL	Dec. 14, 2014	Juan Nicasio
Jeff Hoffman	Toronto	July 28, 2015	LaTroy Hawkins/Troy Tulowitzki
Jesus Tinoco	Toronto	July 28, 2015	LaTroy Hawkins/Troy Tulowitzki
Yency Almonte	Chicago-AL	Nov. 24, 2015	Tommy Kahnle
German Márquez	Tampa Bay	Jan. 28, 2016	Corey Dickerson/Kevin Padlo
Zac Rosscup	Chicago-ŃL	June 26, 2017	Matt Carasiti

WAIVER CLAIM (3)

<u>Player</u>	Date Claimed	Last Organization
	April 3, 2012	St. Louis
Chris Rusin	Sept. 27, 2014	Chicago-NL
	Feb. 18, 2016	



								Colorado F	Rockie	Colorado Rockies 40-Man Roster	ste	ų.										
Ž	No. PITCHERS (22)	(22)	8	Н	Ħ t	Wt.	Born	Birthplace	Service	2017 Club	W-L	L ERA	O A	gs	Ö	S	<u>-</u>	I	~	E	88	SO
62	Yency Almonte	te	S	~	6.2.,	226	6/4/1994	Miami, FL	0.000	Hartford (AA)	5-3			4	0	0	76.1	28	6	17	3	71
4	Tyler Anderson	Ş	_	_	6,3	215	6861/02/21	VIN sepay sel	2 0.65	Albuquerque (AAA)	3-1 C-0	4.89	ω 4	۲ ر	00	0 0	35.0	1 4 4	20 4	6 ,	Z 4	22
		5	,		2	2	500			COLORADO	9-9	4.81	- 1	15	0	0	86.0		8	4	76	2 8
35	Chad Bettis		~	~	0.9	209	4/26/1989	Lubbock, TX	3.096	Hartford (AA)	0-0	1.93		-	0	0	4.2		7	_	_	9
										Albuquerque (AAA)	0-3	4.82	4	4	0	0	18.2		2	9	9	=
										COLORADO	2-4	5.05		6	0	0	46.1	-,	27	76	=	30
_	Wade Davis		~	~	6.5	225	9/7/1985	Lake Wales, Fla.	8.032	CHICAGO-NL	4-2	2.30	29	0	0	32	58.2	39	9	12	78	79
47	7 Jairo Díaz				0.9	242	5/27/1991	Puerto La Cruz, VZ	1.124	Lancaster (A+)	0-0	9.00	7	0	0	0	2.0	٣	7	7	0	٣
										Albuquerque (AAA)	- 0	5.00	70	0	0	٣	18.0		0	0	7	1
										COLORADO	0-0	9.00	4	0	0	0	2.0		9	2	2	7
88	Mike Dunn			_	0.9	208	5/23/1985	Farmington, NM	7.079	COLORADO	5-1	4.47	89	0	0	0	50.1	43	22	25	78	22
54	Carlos Estévez	ze	~		.,9,9	264	12/28/1992	Santo Domingo, DR	1.085	Albuquerque (AAA)	4	1.34	33	0	0	4	33.2	23	9	2	9	34
								•		COLORADO	2-0	-,		0	0	0	32.1	39	21	20	4	3.
7	Kyle Freeland	T.		_	6,4,,	203	5/14/1993	Denver, CO	000.1	COLORADO	Ξ	_	33	28	0	0	156.0	156.0 169	28	7	63	107
4	Rayan González	lez	~	~	6'4"	234	10/18/1990	Arecibo, PR	0.000	Did not pitch, injury												
22	on Gray		~		6,4,,	232	11/2/1991	Shawnee, OK	2.062	Lancaster (A+)	0-0	0.00	_	-	0	0	4.0	4	0	0	_	2
										Albuquerque (AAA)	0-0		7	7	0	0	9.1	0	9	7	2	13
										COLORADO	10-4	1 3.67	20	70	0	0	1.01	113	47	45	30	112
34	f Jeff Hoffman		~	~	6,2,,	509	1/8/1993	Latham, NY	0.155	Albuquerque (AAA)	3-3		9	0	0	0	49.2	4	31	76	6	47
										COLORADO	6-5	5.89	23	91	0	0	1.66	901	99	65	9	82
9	Sam Howard		~	_	6,4,,	161	3/5/1993	Cartersville, GA	0.000	Hartford (AA)	4	2.33		6	_	0	46.1	٠,	2	12	0	40
										Albuquerque (AAA)	4-4	3.89	- 12	4	0	0	81.0		35	32	33	64
46	5 Zach Jemiola		_	~	6,4,,	225	4/6/1994	Temecula, CA	0.000	Boise (A-)	<u> </u>			e	0	0	Ξ		2	2	2	œ
										Albuquerque (AAA)	5-5		9	12	0	0	81.2		9	62	38	9
84	3 German Márquez	dnez	~	~	l.9	220	2/22/1995	San Felix, VZ	1.027	Albuquerque (AAA)	0-0			7	0	0	10.0	œ	m	m	0	<u>8</u>
										COLORADO	11-7			29	0	0	162.0	$\overline{}$	87	2	49	147
2			_	_	6.4"	237	9861/9/8	San Jose, CA	6.127	COLORADO	0-7	3.61	62	0	0	m	57.1	47	73	23	9	28
45	Scott Oberg				6,5,,	204	3/13/1990	Tewksbury, MA	2.081	Albuquerque (AAA)	<u> </u>	2.08		0	0	0	4.	7	_ ;	_ :	_ ;	2
•						;				COLORADO	-0	4.94		0 (0 (0 (58.	2	35	32	24	55
- S	Adam Ottavino	ou	Λ ^c	× -	6.5	246	11/22/1985	New York, NY	6.08/	COLOKADO	2-7	5.06	1 8	o -	o o	o -	53.1	8 - 20 -	જ	೪ ,	ۍ د د	50 60
8					7 0	677	0071700	Ciackallias, Ol e.	7.101	Albuquesiano (AAA)	7-7	2.00		- c	0		4:72	7 0	۰ ،	۰ ٥	0 <	5 -
										CHICAGO-NL	9 0	0.00		0	0	- 0	0.2	0 0	n 0	n 0	r 0	2 0
										COLORADO	0-0	5.14	6	0	0	0	7.0	6	4	4	0	. 9
52	2 Chris Rusin		_	_	6.5.,	16	10/22/1986	Detroit, MI	3.092	Albuquerque (AAA)	<u>-</u>	0.00	_	0	0	0	2.2	7	0	0	0	٣
										COLORADO	5-1	2.65	09	0	0	7	85.0	75	3	25	6	71
49	Antonio Senzatela	zatela	~	~	"I.9	230	1/21/1995	Valencia, VZ	000.1	Albuquerque (AAA)	0-0			_	0	0	3.1	4	_	_	_	2
										COLORADO	10-5		٠.,	70	0	0	134.2		72	2	47	102
53			S	~	I.9	225	11/8/1987	Livermore, CA	180'9	CLEVELAND	4-6		79	0	0	٣	76.2		36	30	22	73
74	f Jesus Tinoco				6'4"	240	4/30/1995	San Antonio, VZ	0.000	Lancaster (A+)	<u>=</u>	4 4.67	7 24	74	0	0	140.2	2 157	78	73	20	107
_																						

	_																									_				_	
SB	0	0	0	25	0	0	SB	m	9	7	4	0	-	7	0	0	SB	4	9	0	-	3	0	15	0			12	2	91	_
SO	87	26	6	23	15	22	SO	106	8	39	23	2	٣	161	=	23	SO	135	102	-	1	88	_	87	m	29	128	45	36	73	0
88	37	6	7	35	٣	33	BB	62	29	70	71	2	7	49	4	7	BB	65	25	_	٣	30	_	24	_	20	36	<u>2</u>	œ	9	2
RB	43	6	_	43	6	9	RBI	130	49	32	26	_	7	82	=	9	RBI	104	79	7	4	87	_	40	0	7	92	30	9	8	7
Ĭ		4	0	_	7	0	H	37	œ	9	4	0	_	24	_	13	H	37	15	_	7	m	_	7	0	9	76	7	7	91	0
38	0	_	0	∞	_	_	38	7	4	7	7	0	0	٣	_	0	38	4	12	0	7	=	0	_	0	_	7	œ	7	œ	_
2B	6	0	_	<u>&</u>	2	∞	2B	43	28	9	23	_	0	32	7	=	2B	35	17	0	7	34	_	=	0	74	32	70	12	30	0
I	69	36	_	83	4	22	I	187	189	29	801	٣	٣	120	12	47	I	213	154	٣	1	177	٣	93	7	121	137	26	46	139	9
~	38	22	_	25	9	30	~	001	95	28	46	7	7	89	9	78	~	137	6/	7	12	93	_	47	0	26	28	45	27	82	7
AB	272	4	24	305	54	229	AB	909	609	8	289	6	=	503	45	182	AB	644	493	7	2	619	6	339	0	392	484	263	09	420	27
ט	68	38	12	68	4	83	U	159	155	49	20		4	145	=	0	U	159	128	2		125	٣	95	3	12	3	28	2	0	31
AVG	254	.255	.042	.272	.259	.240	AVGG	309	310	.326	374	.158	.273	.239	.267	.258	AVG	.331	312	.429	.243	341	.333	.274	.200	309	.283	369	.288	.331	.222
		(AA			(AA						(AA		A A		(A)				(AA		(A)		A A		(Y		(AA	(AA		(A)	
٩	_	Albuquerque (AAA)	0	(A+)	Albuquerque (AAA)	00	q	00	00	(AA)	Albuquerque (AAA)	0	Albuquerque (AAA)	0	Albuquerque (AAA)	DO	q	00	Albuquerque (AAA)	(+ + V	Albuquerque (AAA)	(+ (+	Albuquerque (AAA)	00	Albuquerque (AAA)	8	Albuquerque (AAA)	Albuquerque (AAA)	0	Albuquerque (AAA)	0
2017 Club	ARIZONA	ndner	COLORADO	Lancaster (A+)	ndner	COLORADO	2017 Club	COLORADO	COLORADO	Hartford (AA)	ndner	COLORADO	rdner	COLORADO	ndner	COLORADO	2017 Club	COLORADO	ndner	Lancaster (A+)	ndner	Lancaster (A+)	rdner	COLORADO	rdner	COLORADO	ndner	ndner	COLORADO	ndner	COLORADO
	ARI	Albi	8	Lan	Alb	8		8	8	Har	Albi	8	Albı	0	Alb	8		8	Alb	Lan	Albi	Lan	Albı	8	Alb	8	Albi	Albi	8	Albı	0
Service	11.013	1.004		0.000	191.1		Service	4.155	5.128	0.052			2.000		1.027		Service	5.102	0.000	1.007		0.000	8.027		8.145		0.028	0.136		0.047	
Ň	=	<u> </u>		ö	-		Ň		5.	0.0			7.		Ξ.		Ň	5.	ö	Ξ.		Ö.	89		œί		ö	o.		Ö.	
	=	e, N		_				Newport Beach, CA		Ą										٦					ı, VZ			~			
lace	ence, F	Jonro		de, CA	K		lace	rt Bea	8	∟inda,			×		a, CA		lace	×	, PR	sham,		y, VZ	я, F		arbara		٩٢	Iro, D		۱,	
Birthplace	Providence, RI	West Monroe, NY		Riverside, CA	Vista, CA		Birthplace	Jewpo	Visalia, CA	Yorba Linda, CA			Irving, TX		Valencia, CA		Birthplace	Dallas, TX	Camuy, PR	Birmingham, AL		Maracay, VZ	Sarasota, FL		Santa Barbara, VZ		Mobile, AL	San Pedro, DR		Palatine, IL	
Ī																															
Born	4/8/1983	4/3/1991		4/22/1993	6/9/1992		Born	4/16/1991	7/13/1988	12/14/1994			11/15/1992		9/9/1992		Born	9861/1/2	10/7/1991	4/1/1994		2/28/1994	9/20/1985		2/6/1987		2/12/1992	2/4/1994		12/3/1990	
Wt. Bo																											• •				
	, 232	, 216		1" 205	0" 194		Wt	,, 220	, 220	,, 216			" 212		1" 212		Wt	, 215	, 223	190		, 209	, 215		1" 214		227			, 214	
Ŧ	6.0,	9		5'11"	5,10,,		H.	6.5	6'4"	6.5.			6.5.,		5'11"		H.	6,3,,	6,5,,	6.5		6,5,,	6,3,,		5,11"		6.4"	6,3,,		6.5.	
H	~	R R		~ R	~		В	~	~ R	~			~		~		В		~ R	~		~	~		_		_	٠,		_	
	-	4		~	_			~	~	_			~		~				~	_		~	~		_		_	_		_	
(S (4)	E			0	LS.		RS (5)	op.		on							ERS (cmon				ıza	_		ra		rson			nan	
HER	annet	1urph)		Rabago	Nolte		LDE	Arena	1ahieu	1cMah			· Stor)		aika		ELD	Black	Suevas	Dahl		an D	smone		do Par		Patte	Tapia		auchn	
CATCHERS (4)	Chris lannetta	Tom Murphy		Chris Rabago	Tony Wolters		INFIELDERS (5)	Nolan Arenado	DJ LeMahieu	Ryan McMahon			Trevor Story		Pat Valaika		OUTFIELDERS (9)	Charlie Blackmon	Noel Cuevas	David Dahl		Yonathan Daza	lan Desmond		Gerardo Parra		Jordan Patterson	Raimel Tapia		Mike Tauchman	
Š		. 23			4		Š.	28		54			. 22		4		Š.		26			. 22			œ		25			e	

	SO	78	132	28	4	53	131	39	12	49		SB	0	7	0	3	SB	_	51	0	_	_	0	0	7	0	SB	37
	88	9 0	47							15		SO		83	3	84	20	43		44	76	2	7	_ :	32	36	SO	154
	æ	= 0	8 4		20				12	2 - 4		88	24		0	52	88	24		32		4	&	4	9	&	88	20
	œ	2 0	94	4	77	91	75	4	12	8 4		RBI	20	28	_	34	RBI				_	7	m	ا	47	1	RBI	92
	I	36	163	4	37	26	147	64	17	42		품	4	=	_	9	£	Ю	8		3	_	_	_ !	2	9	Ħ	21
	٩	53.2	_	18.2		0.89			10.1	51.1		38	7	_	_	_	38	_	17	_	0	_	0	0 (m	0	38	7
	S	21	. 0	6	2			0	0	9 0		2B	80	0	_	7	2 B	25	24	91	12	0	_	m	21	2	2B	23
(11)	ဗ္ဗ	0 0			0					0 0		I	37	09	9	54	I	121	174	4	52	2	7	9 ;	98	39	I	191
dw)	SS	0 0	27				76		0	0 7		œ	20	37	7	28	~	43	13	44	30	9	2	ω :	44	20	œ	95
Can	ט	74 -	27	1	31	49	79	12	=	38		AB	133	297	61	187	AB	395	533	797	172	<u>2</u>	78	8/	222	120	AB	236
ning	ERA	- 84 - 84		1.45	4.62	1.85	4.17	6.79	10.45 11	2.63		ט	45	95	9	62	U	115	127	29	52	2	œ	70	21	38	ט	133
rair	W-L	3-1	~	0-0	<u>۳</u>	8-2	8-6	3-1	<u> </u>	2-2		AVG G	.278	202	316	788	AVG	306	.326	299	302	382	.250	205	387	.260	AVG G	300
Non-Roster Invitees to 2018 Major League Spring Training Camp (17)						_			7				- - - - - - -		· ≨	·		\$	·	·	·	∵					Ì	·
Spri	Ф	Hartford (AA) Albuquerque (AAA)	()	(Y	Albuquerque (AAA)	Albuquerque (AAA)	(\ \	Albuquerque (AAA)	LOS ANGELES-AL	Salt Lake (AAA) Albuquerque (AAA)		p	Albuquerque (AAA)	(AA)	Albuquerque (AAA)	A	p	Albuquerque (AAA)	(\ \	(A+)	(Y	AZL Mariners (RK)	§	AAA	(\ +)	(\	р	(A+)
gue	2017 Club	Hartford (AA)	Hartford (AA)	Hartford (AA)	ndnerc	ndnerc	Lancaster (A+)	ndner	SANG	Lake		2017 Club	ndner	Hartford (AA)	ndner	Hartford (AA)	2017 Club	uquero	Lancaster (A+)	Lancaster (A+)	Hartford (AA)	L Mari	Arkansas (AA)	Facoma (AAA)	Lancaster (A+)	Hartford (AA)	2017 Club	Lancaster (A+)
Lea	1	Har	Har	Har	Alb	Alb	Lan	Alb	0	Salt			Alb	Har	Alb	Har		Alb	Lan	Lan	Har	ΑZ	Ark	Lac .	Lan	Har		Lan
ajor	Service	0.000	0.000	0.000		0.000	0.000	0.000	0.082	0.000		Service	0.000	0.000	0.000		Service	0.139	0.000	0.000		1.157			0.000		Service	0.000
8 M	S	0	0	0		0	0	0	0			S	0	0	0		0		0	0		_		•	0		S	0
201		×	<	_		Σ	_	\		Atlantic Highlands, NI					<u>م</u>			Guaymas, Sonora, MX		Ą					ب			
es t	ace	orth, T	ohia, P.	us, O		rdue,	ias, C⊅	town,	e, CA	Highla	0	ace	Å, MN	ve, CA	enzo, F		ace	s, Sone	≥	arita, (, WA			Park, F		ace	d, TX
vite	Birthplace	Fort Worth, TX	Philadelphia, PA	Columbus, OH		Albuquerque, NM	San Dimas, CA	Morgantown, WV	Riverside, CA	tlantic		Birthplace	St. Cloud, MN	Elk Grove, CA	San Lorenzo, PR		Birthplace	iuayma	Reno, NV	Santa Clarita, CA		Richland, WA			Winter Park, FL		Birthplace	Mansfield, TX
ır In	-	ш	△	U		∢	Š	2	~	∢		-	Ś	ш	Ś		"			Š				:	>		-	۷
loste	_	1661/61/8	4/1/1996	1992		1/24/1991	4/18/1997	3/3/1992	9/26/1990	2/12/1992		E E	1/18/1990	1/17/1995	4/29/1991		ے	11/14/1992	10/10/1994	2/28/1994		12/28/1987			9661/6/8		2	2/21/1994
on-R	Born			4/4/1992								Born					Born										Born	
Ž	W.t.	186	213	247		216		220	279	210		Wt.	206	200	198		Ķ.	" 192	193	245		5.11" 178			209		Wt.	241
	Ŧ	.1.9	6.4"	6.5,,		6.4"	6.5,,	"I.9	6,2,,	0.9		Ŧ	6.5	9	5'10"		벌	5'11"	5'11"	6,3,,		5,11			,,0,9		Ħ,	6.5
	H	~		~		~	~	_	~	_		Н	~	~	~		H	~		~		∝			~		H	_
	æ	~	~	~		~	~	e L	~	_		8	m L	_	S		8	~		~		S			~		- B	_
	(8)	es	lani			se	ert	usgrav	nders			(S)	ooqua	z			RS (5)	5	npson	e e		alley			dgers		ERS (_
	HERS	Shane Broyles	Ryan Castellani	James Farris		Austin House	Peter Lambert	Harrison Musgrave	Brooks Pounders	Vasto		CHER	Anthony Bemboom	Dom Nunez	Jan Vázquez		ELDE	Daniel Castro	Garrett Hampson	Brian Mundell		ر آ			Brendan Rodgers		FIELD	Sam Hilliard
	No. PITCHERS (8)	Shane	Ryan	James		Austin	Peter	Harri	Brook	83 lerry Vasto		No. CATCHERS (3)	Antho	Dom	Jan Vä		No. INFIELDERS (5)	Danie	Garre	Brian		Shawn O'Malley			Brend		No. OUTFIELDERS (I)	Sam F
	Š.	02	98	63		4		29	20	83		Š.	8	84	76		 ģ	9	89	11		73			65		Š.	29
16	7																_											

SHARE THE GAME WITH THE NEXT GENERATION

GET INVOLVED AT PLAYBALL.org



































YENCY ALMONTE

Right-Handed Pitcher



B/T: S/R

Opening Day Age: 23

Major League Service: 0.000

Obtained: Acquired via trade

from Chicago-AL, Nov. 24, 2015

Pronunciation: YIN-see al-MAHN-tav



CAREER HIGHLIGHTS

- Reached Triple-A for the first time in his professional career in 2017
- An Eastern League Mid-Season All-Star and an MiLB.com Organization All-Star in 2017
- Pitched in the Arizona Fall League, where he was named to the 2017 Fall Stars Game
- Second Major League Spring Training in 2018
- Contract selected by the Rockies, Nov. 18, 2016

2017: Made 14 starts at Double-A Hartford prior to first-ever promotion to Triple-A Albuquerque, where he pitched in eight games.

- Honored as an Eastern League Mid-Season All-Star as well as a MiLB.com Organization All-Star prior to pitching in the Arizona Fall League for the Salt River Rafters.
- Named Eastern League Pitcher of the Week after beating Harrisburg April 20 ... recorded seven shutout innings in Hartford's 1-0 victory ... allowed just four hits and finished with a franchise-best 10 strikeouts with no walks over seven innings, his win the first for the Yard Goats at new Dunkin' Donuts Park.
- Posted I.27 ERA (28.1 IP, 4 ER) in five road starts for Hartford ... went 3-2 with a 2.44 ERA (48.0 IP, 13 ER) in nine home games for the Yard Goats ... allowed five earned runs in 30.1 innings pitched over six starts combined in April and May at Double-A.
- Had two stints on the Hartford disabled list May 4-27 (shoulder) and June 5-23 (knee) ... prior to first DL stint, was 2-0 with a 1.37 ERA (26.1 IP, 4 ER).
- Suffered a knee injury June I and did not pitch again until June 27 ... lost three straight starts May 27-June I7 despite allowing four earned runs in 14 innings.
- Was 3-0 with a 2.79 ERA (29.0 IP, 9 ER) over five home games for Albuquerque ... his final game of the year was in relief on Sept. 4 ... did not allow a run over his final 12 innings from Aug. 25-Sept. 4 after a season-high six runs Aug. 19 at Sacramento.
- · Won consecutive home starts vs. Salt Lake and Reno Aug. 25 and Aug. 31, allowing a combined eight hits and no runs over II innings.

2016: In his first season with the Rockies organization, made 27 starts between High-A Modesto and Hartford, finishing with a 3.58 ERA (168.1 IP, 67 ER) across the two levels.

- Named a California League Post-Season All-Star after finishing third in the league in ERA (3.71) and tied for second in strikeouts (134).
- · Named the California League Pitcher of the Week July 25-31 after he went 2-0 with a 0.00 ERA, three walks and 20 strikeouts in two starts.
- Recorded his first career shutout Aug. 17 with Hartford, pitching seven scoreless innings in the first game of a doubleheader.

2015: Went 11-7 with a 3.41 ERA (137.1 IP, 52 ER) between Low-A Kannapolis and High-A Winston-Salem in his only season with the Chicago White Sox organization.

- Struck out a career high 12 batters Aug. 30 vs. Frederick.
- Named the South Atlantic League Pitcher of the Week July 6 after pitching 8.2 shutout innings vs. Augusta.
- Acquired by the Rockies via trade with the White Sox in exchange for RHP Tommy Kahnle, Nov. 24.
- Prior to the 2015 season, was acquired by the White Sox via trade with the Angels in exchange for INF Gordon Beckham on Feb. 4.

2014: Spent the majority of the season with Low-A Burlington.

Went 2-6 with a 5.91 ERA (42.2 IP, 30 ER) in 11 starts between Low-A Burlington and Arizona League Angels.

2013: Made 13 appearances, 11 starts, with Rookie Level Orem.



(ALMONTE, continued)

· Finished the season with two relief appearances (3.1 IP, 5 ER) after starting previously during the year.

2012: Was selected out of Christopher Columbus High School (Miami, Fla.) in the 17th round of the First-Year Player Draft by the Los Angeles Angels of Anaheim.

· Made three relief appearances for the Arizona League Angels in his first professional season.

PERSONAL: Yency Almonte, son of Ramon and Sandra ... born and raised in Miami, Fla. ... has one brother, Denny, who played professional baseball with the Seattle Mariners organization.

- · Attended Christopher Columbus High School in Miami, Fla.
- · Played baseball as a kid with Chicago Cubs outfielder Albert Almora Jr.
- Enjoys going fishing and playing basketball ... enjoys Latin food ... he is fluent in Spanish.
- During the offseason, he helps coach at a baseball academy his father owns.
- Twitter handle is @showtimealmonte.

						AL	.MO	ITN	<u> 'S</u>	CAR	REER	REC	ORL)							
Year	Team	w	L	ERA	G	GS	CG	SHO	GF	sv	IP	н	R	ER	HR	НВ	ВВ	IBB	so	WP	вк
2012	AZL Angels	0	0	6.00	3	0	0	0	0	0	3.0	5	3	2	0	0	- 1	0	0	- 1	0
2013	Orem	3	3	6.92	13	- 11	0	0	- 1	0	53.1	66	46	41	5	7	21	0	35	13	- 1
2014	AZL Angels	0	- 1	17.18	2	2	0	0	0	0	3.2	7	7	7	0	- 1	- 1	0	5	2	- 1
	Burlington	2	5	4.93	9	9	0	0	0	0	42.0	40	23	23	5	2	14	0	32	3	0
2015	Kannapolis	8	4	3.88	17	16	0	0	- 1	0	92.2	92	42	40	8	8	26	0	71	12	0
	Winston-Salem	3	3	2.42	7	6	0	0	- 1	0	44.2	28	14	12	- 1	- 1	12	0	39	0	0
2016	Modesto	8	9	3.71	22	22	- 1	0	0	0	138.1	124	66	57	14	9	39	0	134	6	0
	Hartford	3	- 1	3.00	5	5	- 1	- 1	0	0	30.0	22	- 11	10	4	0	16	0	22	0	0
2017	Hartford	5	3	2.00	14	14	0	0	0	0	76.1	58	19	17	4	3	31	0	71	0	- 1
	Albuquerque	3	- 1	4.89	8	7	0	0	- 1	0	35.0	41	20	19	7	2	21	0	22	2	- 1
Minor	r League Totals	35	30	3.95	100	92	2	- 1	4	0	519.0	483	25 I	228	48	33	182	0	43 I	39	4

ALMONTE'S CAREER TRANSACTIONS

- 2012: Selected by Los Angeles-AL in the 17th round of the First-Year Player Draft.
- 2015: Acquired by Chicago-AL from Los Angeles-AL in exchange for INF Gordon Beckham, Feb. 4 ... acquired by Colorado from Chicago-AL in exchange for RHP Tommy Kahnle, Nov. 24.

TYLER ANDERSON

Left-Handed Pitcher





CAREER HIGHLIGHTS

- Made his first Opening Day roster in 2017
- Posted a 3.39 ERA (119.1 IP, 45 ER) in 20 career appearances, 19 career starts, at Coors Field, the lowest ERA at Coors Field in franchise history (min. 100 IP)
- His 3.54 ERA (114.1 IP, 45 ER) for the Rockies in 2016 was the second-lowest ERA by a rookie in club history (min. 100 IP)
- Is the first Rockies pitcher with two starts of 5.2 or more innings pitched with four or fewer hits allowed within his first five career starts (last: three starts, Ubaldo Jiménez, Oct. 1, 2006-June, 29, 2007)
- The 2014 Texas League Pitcher of the Year after leading the league with a 1.98 ERA (118.1 IP, 26 ER)
- Named MiLB.com Organization All-Star in each of his three Minor League seasons (2012-2014)

MAJOR LEAGUE DEBUT

6/12/16 vs. SD

FIRST ML WIN

7/9/16 vs. PHI

2017: Made his first career Opening Day roster and went 6-6 with a 4.81 ERA (86.0 IP, 46 ER) across 17 appearances, 15 starts.

- Made 15 starts and also worked the first two relief appearances of his professional career ... was 5-6 with a 5.11 ERA (81.0 IP, 46 ER) as a starter, 1-0 with a 0.00 ERA (5.0 IP, 0 ER) in his two relief appearances.
- Had two different stints on the 10-day disabled list and one on the 60-day DL ... placed on the 10-day disabled list on June 4 (retroactive to June 1) with left knee inflammation ... reinstated on June 22 but made just two appearances (one start) before being placed on the disabled list again on June 26 ... underwent arthroscopic surgery on his left knee on July 3 and was transferred to the 60-day DL on July 26.
- After being reinstated from the 60-day disabled list on Sept. 10, was 3-1 with a 1.19 ERA (22.2 IP, 3 ER), three
 walks and 18 strikeouts in four appearances, three starts.
- Pitched seven scoreless innings in his last start of the season, Sept. 26 vs. Miami, the longest scoreless outing
 of his career.
- Career-high tying 10 strikeouts May 6 vs. Arizona (also: Aug. 24, 2016 at Milwaukee), the first double-digit strikeout game of his career at Coors Field.
- Pitched one inning of relief in the National League Wild Card Game at Arizona, allowing two runs on two hits, including one home run.

2016: Made his Major League debut on July 12 and went 5-6 with a 3.54 ERA, the second-lowest ERA by a rookie in franchise history (min. 100 IP).

- Made his Major League debut June 12 vs. San Diego ... pitched 6.1 innings, allowing one run on six hits with no walks and six strikeouts, earning the no-decision in a 2-1 Rockies win.
- Earned his first career win July 9 vs. Philadelphia ... pitched six innings and allowed two runs on a career-high nine hits with no walks and six strikeouts ... also went 2-for-2 with a home run and two RBI ... singled in the third inning and homered in his next at-bat, the only home run by a Rockies pitcher in 2016 ... became the second Rockies pitcher to record his first Major League win, hit and home run in the same game (also: Jason Jennings, Aug. 23, 2001 at New York-NL).
- After his June 11 recall, ranked among MLB rookie pitchers in FIP (3.64-1st), innings pitched (114.1-1st), ERA (3.54-2nd), starts (19-T3rd) and strikeouts (99-4th).
- Made six starts in the Minors, including one rehab outing for High-A Modesto, going 2-2 with a 2.64 ERA (30.2 IP, 8 ER).



(ANDERSON, continued)

Began the season on the 15-day disabled list after straining his oblique in Spring Training ... reinstated
and optioned to Hartford on May 8 after the rehab start that day at Modesto ... transferred to Triple-A
Albuquerque on May 26 ... recalled on June 11 and would spend the rest of the season with the Rockies.

2015: Missed the entire 2015 season due to a left elbow injury.

2014: Named the Double-A Texas League Pitcher of the Year after going 7-4 with a league-leading 1.98 ERA (118.1 IP, 26 ER), 40 walks and 106 strikeouts for Double-A Tulsa.

- Was also named MiLB.com Organization All-Star and a Baseball America Double-A All-Star.
- Went 4-I with a I.0I ERA (62.2 IP, 7 ER) in II starts after the All-Star break ... was 3-3 with a 3.07 ERA (55.2 IP, 19 ER) prior to the break.

2013: Made 13 starts for High-A Modesto and three starts for Short-Season Tri-City, going a combined 4-3 with a 2.81 ERA (89.2 IP, 28 ER).

- · Began the season with Modesto and went 0-1 with a 3.80 ERA (42.2 IP, 18 ER) in eight first-half starts.
- Made three starts with the Dust Devils while on a rehab assignment from July 22-Aug. I and went I-I with a 0.60 ERA (15.0 IP, I ER) before returning to Modesto for the remainder of the season.
- · Was a Spring Training non-roster invitee.

2012: Made 20 starts for Low-A Asheville in his first professional season, going 12-3 with a South Atlantic League-leading 2.47 ERA (120.1 IP, 33 ER).

- Was named to the South Atlantic League Post-Season All-Star-Team and MiLB.com Organization All-Star after going 7-2 with a 2.01 ERA (71.2 IP, 16 ER) in 12 starts after the All-Star break (7-2, 71.2 IP, 16 ER).
- Rated by MLB.com as the Rockies' second-best pitching prospect and sixth-best prospect overall ... ranked the seventh-best Rockies prospect by Baseball America.

PERSONAL: Tyler John Anderson, son of John and Mary ... resides in Las Vegas, Nev., in the offseason.

- Attended Valley High School in Las Vegas, Nev.
- · Studied political science at the University of Oregon, where he was drafted in the first round of the MLB Draft.
- Played for Team USA's Collegiate National Team, helping USA win the silver medal at the FISU World Championships.
- Enjoys playing golf ... his favorite food is Mexican.
- Twitter handle is @AndersonTJ08.

2017	HIGHS AND LOWS	CAREER
7.0, 2x, last: Sept. 26 vs. MIA	Most IP	7.1, Sept. 6, 2016 vs. SF
None	Low-hit CG	None
6, 2x, last: May 30 vs. SEA	Runs	6, 3x, last: May 30, 2017 vs. SEA
6, 2x, last: May 30 vs. SEA	ER	6, 2x, last: April 29, 2017 at ARI
II, May 30 vs. SEA	Hits	II, May 30, 2017 vs. SEA
3, April 29 at ARI	HRs	
4, April 9 vs. LAD	Walks	4, April 9, 2017 vs. LAD
10, May 6 vs. ARI	Strikeouts	10, 2x, last: May 6, 2017 vs. ARI
I, May 6 vs. ARI (10 SO)	10+ Strikeout Games	2, last: May 6, 2017 vs. ARI (10 SO)
2, Sept. 11-16	Win Streak	4, July 9-Aug. 3, 2016
3, April 9-19	Losing Streak	3, 2x, last: April 9-19, 2017

10+ ST	TRIKEOUT G	AMES (2)
Date	Орр.	Strikeouts
8/24/16	at MIL	10
5/6/17	ARI	10

Н	OME RUN	S (I)
Date	Орр.	Pitcher
7/9/16	PHI	Jerad Eickhoff

2017 COLORADO

Major League Totals

.038

.082

17 26

(ANDERSON, continued)

						ANI	DEF	RSO	N'S	CA	REE	R	REC	OR	D								
Year	Team	W	L	ERA	G	GS	CG	SHO	GF	S۷	'	ΙP	Н	R	ER	HR	HB	В	B IE	зв	SO	WP	BK
2012	Asheville	12	3	2.47	20	20	2	- 1	0	(120). I	102	43	33	5	3	3 2	8	0	81	5	- 1
2013	Tri-City	- 1	1	0.60	3	3	0	0	0	() 13	5.0	9	6	- 1	0	()	3	0	13	2	0
	Modesto	3	2	3.25	13	13	0	0	0	(7-	1.2	62	34	27	10	2	2 2	4	0	63	3	0
2014	Tulsa	7	4	1.98	23	23	0	0	0	(118	3.1	91	37	26	3	4	1 4	0	0	106	8	3
2015	Did not pitch	-	-	-	-	-	-	-	-			-	-	-	-	-			-	-	-	-	-
2016	Modesto	0	0	4.91	- 1	- 1	0	0	0	() :	3.2	2	2	2	0	()	5	0	6	0	0
	Hartford	- 1	1	1.80	2	2	0	0	0	() [0.0	6	3	2	0	()	2	0	- 11	3	0
	Albuquerque	- 1	1	2.12	3	3	0	0	0	() 13	7.0	15	4	4	- 1	()	6	0	13	2	- 1
	COLORADO	5	6	3.54	19	19	0	0	0	0	114	l.I	119	50	45	12	3	3 2	8	2	99	4	3
2017	COLORADO	6	6	4.81	17	15	0	0	- 1	0	86	0.0	88	48	46	16	- 2	2 2	6	0	81	6	2
	Albuquerque	0	2	4.38	4	2	0	0	0	() 13	2.1	14	6	6	0	()	4	0	13	0	0
Minor	League Totals	25	14	2.45	69	67	2	- 1	0	C	371	.I	30 I	135	101	19	9	11	2	0	306	23	5
Major	League Totals	Ш	12	4.09	36	34	0	0			200). I	207	98	91	28		5	4	2	180	10	5
Year	Team	A'	/G	G	АВ	R	н	2B	3B	HR	RBI S	SAC	SF	НВР	вв	IBB	so	SB	cs	G	IDP (ОВР	SLG
2016	COLORADO	.1	14	20	35	- 1	4	0	0	- 1	3	3	0	0	4	0	11	0	0		0	.205	.200

				A	M	DERS	40	i's c	ARI	EER I	POS	TSE	ASC	N	RE	CO	RD						
Year	Series	Team	Орр	W	L	ERA	G	GS	CG	SHO	GF	sv	IP	Н	R	ER	HR	НВ	ВВ	IBB	so	WP	вк
2017	NLWC	COL	ARI	0	0	18.00	- 1	0	0	0	0	0	1.0	2	2	2	- 1	0	0	0	- 1	0	0
Posts	eason To	otals		0	0	18.00	- 1	0	0	0	0	0	1.0	2	2	2	- 1	0	0	0	- 1	0	0

.074 .038

.152 .131

17

	ANDE	RSC	S'NC	CA	REE	R FII	ΕLD	ING	i	
Pos.	G	GS	INN	TC	РО	Α	Е	DP	PCT	_
D	24	24	200 I		-	14	1	1	927	

ANDERSON'S CAREER TRANSACTIONS

- 2008: Selected by Minnesota in the 50th round in the 2008 First-Year Player Draft; did not sign.
- 2011: Selected by Colorado in the first round (20th overall) in the First-Year Player Draft.
- 2015: Placed on the 60-day disabled list (stress fracture, left elbow), July 10; reinstated from the 60-day disabled list, Nov. 6.
- 2016: Placed on 15-day disabled list (strained oblique), April 3; sent to Minors for rehabilitation (Modesto), May 8; reinstated from 15-day disabled list and optioned to the Minors (Hartford), May 8.
- 2017: Placed on the 10-day disabled list (left knee inflammation), June 4; sent to Minors for rehabilitation (Albuquerque), June 18; reinstated from the 10-day disabled list, June 22 ... placed on the 10-day disabled list (left knee inflammation), June 26; transferred to the 60-day disabled list, July 26; sent to Minors for rehabilitation (Albuquerque), Aug. 27; reinstated from the 60-day disabled list, Sept. 10.



NOLAN ARENADO

Infielder



Ht: 6-2 Wt: 220 B/T: R/R Opening Day Age: 26 Born: April 16, 1991 in

Newport Beach, Calif.

Major League Service: 4.155 Contract: Through 2018

Obtained: Selected in the second round of the 2009 First-Year Player Draft

Pronunciation: ahr-uh-NAH-doe

CAREER HIGHLIGHTS

- · Is the first infielder in Major League history to begin career with five straight Gold Glove Awards
- Voted as the Rawlings Platinum Glove Award winner in 2017
- · Voted as an All-Star starter for the first time in 2017, his third consecutive All-Star appearance
- Won his third consecutive Silver Slugger Award in 2017
- Recorded 130 RBI for the third consecutive time in 2017, the first Rockie and the first MLB third baseman in MLB history to accomplish the feat, the 11th player overall
- First NL player with three consecutive seasons of 130 or more RBI since Ryan Howard had four from 2006-09
- One of eight players in MLB history to have at least three consecutive seasons with 35-plus home runs and 130-plus RBI, the first since Ryan Howard did so from 2006-09
- He and Jimmie Foxx are the only players in Major League history to have three or more seasons of at least 35 home runs and 130 RBI before the age of 27
- The fourth Major Leaguer all-time with multiple seasons of 40 doubles, 35 home runs and 130 RBI before turning 27 (Hank Greenberg, Chuck Klein and Hal Trosky)
- Is the only third baseman ever with three seasons of 80-plus extra-base hits ... also the only third baseman ever with three seasons of 35-plus home runs and 130-plus RBI
- Third Rockies player in franchise history to have three consecutive seasons of at least 35 home runs (Todd Helton, 1999-2001 and Vinny Castilla, 1996-98)

MAJOR LEAGUE DEBUT

4/28/13 at ARI

FIRST ML HIT

4/29/13 at LAD (single, Josh Wall)

FIRST ML HOME RUN

4/29/13 at LAD (Josh Wall)

2017: Set career highs in hits (187), triples (seven), batting average (.309), on-base percentage (.373) and slugging percentage (.586), while winning his fifth consecutive Gold Glove Award and his third consecutive Silver Slugger Award.

- Tied with Adrian Beltre for the most Gold Gloves among active players at his position and is the first NL
 third baseman to take five straight since Scott Rolen (2000-04) ... only Ichiro Suzuki began his career with
 more consecutive Gold Glove Awards (2001-10) ... Arenado's five Gold Gloves are tied with outfielder Larry
 Walker for the Rockies club record.
- Hit 19 home runs at Coors Field, 18 on the road.
- Ranked among NL leaders in doubles (T1st), RBI (2nd), home runs (T3rd), hits (6th), runs (T7th), triples (T5th), batting average (8th), slugging percentage (4th), extra-base hits (2nd) and total bases (3rd) ... per Baseball Reference, finished third among NL position players with a 7.2 WAR.
- Made his first career postseason appearance in the National League Wild Card Game and went I-for-5 with a solo home run.
- Voted by fans as an All-Star starter for the first time and went 2-for-2 ... became the first Rockies player
 in franchise history to record multiple hits in an All-Star Game.
- Finished second in MLB, first in the NL, with a .420 batting average (63-for-150) against left-handed pitchers
 ... his 16 home runs off left-handed pitching were the most in the Majors and the most by a Rockies player
 in franchise history.
- Third in MLB, second in the NL, with a .385 average (60-for-156) with runners in scoring position ... led MLB with a .801 slugging percentage with RISP, the second-highest in franchise history with RISP (Andres



- Galarraga, .810 in 1996) and the highest in MLB since Albert Pujols slugged .802 with runners in scoring position in 2006.
- Led MLB with 22 game-winning RBI ... recorded three walk-off RBI, tied for the Rockies single-season franchise record (also: Dante Bichette in 1996, Jeff Cirillo in 2001) ... his seven career walk-off RBI are tied for the third-most in franchise history with Brad Hawpe (most: Todd Helton and Dante Bichette, nine).
- Hit an MLB-leading .413 (57-for-138) in the first inning (min. 75 PA) with 11 doubles, one triple, 10 home runs, 31 RBI and eight walks.
- Named the NL Player of the Month for July ... finished the month first in RBI (30), second in batting average (.389), tied for third in home runs (eight) and fourth in hits (35).
- Career-high five hits and career-high three home runs on July 19 vs. San Diego ... tied his career high in runs (four) and RBI (seven) ... the 12th Rockies player (16th time) to have a three-home run game ... his 14 total bases tied a franchise record (also: Larry Walker, 2004 and Jeff Cirillo, 2000).
- Hit a walk-off home run to complete the cycle on Father's Day, June 18 vs. San Francisco ... became the fifth player in Major League history to complete the cycle with a walk-off home run (last: Carlos González, July 31, 2010 vs. Chicago-NL) ... it was the first walk-off home run to complete the cycle with the batter's team trailing in Major League history ... eighth player in franchise history to complete the cycle, the first since Michael Cuddyer on Aug. 17, 2014 vs. Cincinnati.
- Led all third basemen with 20 defensive runs saved ... led NL third basemen in total chances (423), assists
 (311) and double plays (39) ... ranked second in fielding percentage (.979).

2016: Selected to the All-Star Game and won the Silver Slugger for the second consecutive season en route to capturing his fourth consecutive Gold Glove.

- · For the second consecutive year, tied for National League home run lead and led the Majors in RBI.
- Finished the season tied for the NL lead with 41 home runs and led the Major Leagues with 133 RBI ... was the
 first NL player since Mike Schmidt in 1980-81 to lead the league in home runs and RBI in consecutive seasons.
- Became the third player in MLB history to have consecutive 40-home run, I30-RBI seasons before turning 26, joining Chuck Klein and Jimmie Foxx.
- Became the third Rockies player to have multiple seasons of 40 or more home runs and 130 or more RBI, joining Andres Galarraga (1996-97) and Todd Helton (2000-01).
- Joined Miguel Cabrera (2012-13) and Alex Rodriguez (2005, 2007) as the only players whose primary position
 was third base to have multiple 40-130 seasons.
- His 133 RBI were tied for the ninth-most for a single season in franchise history, the most since Matt Holliday recorded 137 RBI in 2007 ... his 41 homers tied for the seventh-most in club annals.
- According to Elias, the second player in the last 75 years to produce 125 or more RBI in consecutive seasons at age 25 or younger (Pujols, 2001-02).
- Finished first in the NL in total bases (352), second in runs (116), second in extra-base hits (82), second in slugging percentage (.570), seventh in hits (182) and tied for second with 57 multi-hit games.
- slugging percentage (.570), seventh in hits (182) and tied for second with 57 multi-hit games.

 Hit .356 (53-for-149) with runners in scoring position, the fourth-highest average in the National League.
- Played in 160 games, the most by a Rockies player since 2003 (Todd Helton) ... is only the fifth player in franchise history to play in 160 or more games.
- Fourth grand slam of his career Sept. 21 vs. St. Louis ... one grand slam in each of his first four seasons in MLB.
- · Recorded five multi-home run games.
- Hit .356 (37-for-104) in August with 10 home runs and a Major League-leading 36 RBI, tied for the third-most
 in a month in franchise history, the most ever in the month of August.
- Hit his 30th home run of the season, the 100th of his career, Aug. 8 vs. Texas (Hamels).
- · Per Elias, the first NL player since Carlos Lee (2007-08) to reach the 100-RBI mark first in consecutive seasons.
- Went 4-for-5 with two home runs and a career-high seven RBI April 13 vs. San Francisco ... his 10 RBI in the series the most by a Rockie in any three-game series since 2010 (Troy Tulowitzki vs. San Diego).
- Recorded 24 RBI vs. the Giants for the second straight season ... the only other Rockies player to record 24 RBI in a season vs. any opponent was Preston Wilson vs. San Francisco in 2003.
- Was named National League Co-Player of the Week April 12-17 ... in six games, batted .333 (9-for-27) and tied for the NL lead with four home runs and 12 RBI.
- Led all NL third baseman in total chances (490), assists (378), double plays (39) and defensive runs saved (20)
 ... was third in putouts (99) and second in fielding percentage (.973).

2015: Was selected to his first career All-Star Game, won his first career Silver Slugger and won his third consecutive Gold Glove in his third Major League season.

- His 89 extra-base hits led MLB and were the most by a third baseman in MLB history.
- Led MLB with 130 RBI, the most by a Rockies player since Matt Holliday drove in 137 in 2007 ... was the fourth Rockies third baseman to reach the 100 RBI mark (Castilla 5x, Atkins 2x, Cirillo) ... 130 RBI the third-most all-time by a Rockies third baseman.
- · Finished with 42 home runs, tied for most in the National League and tied for third in MLB.
- Home runs tied for fifth-most for a single season in franchise history ... one of eight players in Rockies history
 to hit 40 home runs (12th time overall) ... first with at least 40 home runs since Todd Helton in 2001 (49).



- Led the NL with 22 road home runs and his 56 road RBI were tied for second ... sixth player in franchise
 history to hit 20 home runs on the road, first since Vinny Castilla in 2004 ... 15th time in franchise history a
 Rockie has recorded 50 RBI on the road, first since Todd Helton in 2007.
- Led the Major Leagues with 56 hits with runners in scoring position while his .373 average ranked second.
- Named the September National League Player of the Month ... led the Majors with 11 home runs and 32 RBI while hitting .339 (38-for-112) with 19 runs scored and eight doubles in 28 games.
- · Go-ahead solo home run in the 16th inning Sept. 15 at Los Angeles-NL, the latest by inning in Rockies history.
- Hit home runs in a club-record six consecutive games Sept. 1-5 ... it was the longest stretch by a Major League player since Chris Davis homered in six straight for Baltimore in 2012.
- Drove in a run in a career-high eight consecutive games Aug. 30-Sept. 5, the longest stretch by a Rockies player since Carlos González' club-record 11-game RBI streak in 2011.
- From June 21-28, was 11-for-27 (.407) with eight home runs and 15 RBI, winning NL Player of the Week.
- Hit 10 home runs and recorded 24 RBI vs. San Francisco ... per Elias Sports Bureau, he is the fourth player with that many home runs and RBI in a season vs. the Giants, joining Dolph Camilli in 1941 (11 HR, 30 RBI), Roy Campanella in 1953 (10, 28) and Stan Musial in 1954 (12, 27).
- Led all Major League third baseman in total chances (507), assists (385), double plays (42) and range factor per game (3.12) ... led all NL third baseman in games (157), putouts (105) and zone rating (.811).

2014: Earned his second consecutive Gold Glove and set a Rockies franchise record when he hit safely in 28 consecutive games in his first full season in the Major Leagues.

- Set a franchise record when he recorded a 28-game hitting streak, April 9-May 8 ... the streak was the longest in the Majors in 2014 and the longest since Denard Span's 29-game streak in 2013 ... the streak was one game longer than Michael Cuddyer's previous club record of 27 games set in 2013 ... during the streak, batted .360 (40-for-111) with 16 runs, 11 doubles, four home runs and 20 RBI.
- Hit streak tied for the fourth-longest by a third baseman in the Divisional Era (1969) behind Ryan Zimmerman (30 in 2009), Wade Boggs (28 in 1985), George Brett (39 in 1980) and Pete Rose (43 in 1978).
- Missed 37 games from May 24-June 28 due to a fracture on his left middle finger ... was his first career stint on the disabled list ... also missed time at the end of 2014 due to a chest contusion and early onset pneumonia.
- Finished third among NL third basemen in doubles (34) and tied for fourth in home runs (18).
- Earned his first career NL Player of the Week honor for the week of Aug. 18-24 ... hit .545 (12-for-22) with six runs, three doubles, one triple, two home runs, three RBI and a 1.645 OPS.
- Had his first career multi-home run game April 5 vs. Arizona, hitting both homers off Brandon McCarthy.
- Hit his second-career grand slam off Jenrry Mejia, May 3 vs. the New York Mets.
- Batted .315 (23-for-73) with 10 doubles, four home runs and 12 RBI in close and late situations in 2014 ... hit
 .299 (40-for-134) with 10 doubles, five home runs and 16 RBI in one-run games.

2013: Won his first Gold Glove at third base in his first season in the Major Leagues ... the first rookie in franchise history to win a Gold Glove and the second rookie third baseman ever to win the award.

- Became the 10th rookie in Major League history to be awarded a Gold Glove since the award's inception in 1957, joining Malzone (1957, 3B), Ken Hubbs (1962, 2B), Tommie Agee (1966, OF), Johnny Bench (1968, C), Carlton Fisk (1972, C), Fred Lynn (1975, OF), Sandy Alomar Jr. (1990, C), Charles Johnson (1995, C) and Ichiro Suzuki (2001, OF).
- Contract selected from Triple-A Colorado Springs on April 28 and made his Major League debut at Arizona, going 0-for-3.
- First MLB hit, home run and RBI (all off RHP Josh Wall) as part of a 3-for-6 day April 29 at Los Angeles-NL.
- Led the club in games played (133) and ranked second in doubles (29).
- Ranked among the top five of Major League rookies in hits (130, first), doubles (29, first), RBI (52, fourth), average (.267, first among qualifiers), extra-base hits (43, second) and total bases (197, third).
- · Hit first grand slam in his second career home game, May 4 vs. Tampa Bay, off left-handed pitcher David Price.
- Had the Rockies' lone walk-off home run in 2013, a solo home run June 7 vs. San Diego.
- Played in 133 games, the seventh-most in franchise history for a rookie and the second-most by a rookie third baseman (Garrett Atkins, 138 in 2005).

2017	HIGHS AND LOWS	CAREER
5, July 19 vs. SD	Hits	5, July 19, 2017 vs. SD
3, July 19 vs. SD	Home Runs	3, July 19, 2017 vs. SD
7, July 19 vs. SD	RBI	7, 2x, last: July 19, 2017 vs. SD
9, Aug. 15-24	Hit Streak	28, April 9-May 8, 2014 (franchise record)
4, July 19 vs. SD	Runs	4, 2x, last: July 19, 2017 vs. SD
3, June 15 vs. SF	Doubles	
I, 7x, last: Aug. 18 vs. MIL	Triples	
		14, July 19, 2017 vs. SD
		4, 2x, last: June 6, 2017 vs. CLE



- Hit .298 (64-for-215) after the All-Star break, which included a .317 (32-for-101) batting average with seven doubles in August.
- Led NL third basemen in total chances per nine innings (3.33), tied for second in double plays (27) and total chances (411), and finished fourth in fielding percentage (.973).

2012: Led the Double-A Tulsa Drillers in games (134), hits (147), doubles (36) and RBI (56).

- Named to the Texas League Mid-Season All-Star team after hitting .293 (83-for-283) with 17 doubles, seven home runs and 38 RBI prior to the All-Star break.
- · Hit at least 30 doubles for third consecutive season ... his 36 doubles were tied for second in the Texas League.
- · Appeared in his second Futures Game at Kauffman Stadium in Kansas City, going I-for-3 with a run scored.

2011: Spent the entire season at High-A Modesto where he led all of Minor League Baseball and set a Rockies Minor League record with 122 RBI.

- Batted .298 (154-for-517) with 82 runs, 32 doubles, three triples, 20 home runs and 122 RBI in 134 games.
- · Was a California League Post-Season All-Star and played in his first Futures Game.
- Played in the Arizona Fall League with the Salt River Rafters and was named the circuit's MVP after batting .388
 (47-for-121) with 12 doubles, six home runs and 33 RBI in 29 games for the league champion Rafters ... was
 also named to the AFL All-Prospect Team and selected to play in the AFL Rising Stars game.
- Named by MLB.com its 22nd overall prospect, top third base prospect and top Rockies prospect entering 2012.

2010: Spent the season with Low-A Asheville, finishing fifth in the South Atlantic League in batting average (.308), second in doubles (41) and third in slugging percentage (.520).

- Set then-career highs in nearly every offensive category, including hitting 10 more home runs than in 2009.
- · Among qualified Tourists, led team in average and doubles and also had the second-most home runs.
- Was named the third-best prospect in the Rockies system by Baseball America prior to the 2011 season ... also received "Best Hitter for Average" and "Best Infield Arm" in the Rockies system per Baseball America.

2009: Played his first professional season with Rookie Level Casper, finishing the season with a .300 batting average.

- Hit .300 (61-for-203) with 15 doubles, two triples and 22 RBI for the Ghosts, drawing nearly as many walks (16) as he had strikeouts (18).
- Following the season, was named the eighth-best prospect in the Pioneer League, the 10th-best prospect in the Rockies organization and the "Best Hitter for Average" in the Rockies system by Baseball America.

PERSONAL: Nolan James Arenado ... son of Fernando and Millie ... resides in Lake Forest, Calif. during the offseason.

- He is of Cuban (father) and Puerto Rican (mother) descent ... visited Cuba for the first time with his family after the 2016 season.
- Attended El Toro High School in Lake Forest, Calif., where he played shortstop and catcher.
- Was high school teammates with New York Yankees catcher Austin Romine ... they both had their high school numbers retired in a joint ceremony in Feb. 2014.
- Committed to Arizona State University ... was rated the 17th best catcher available in the draft by Baseball America, although he was drafted as an infielder.
- Brother of Jonah Arenado, a third baseman in the Giants organization, and cousin of Josh Fuentes, a third baseman in the Rockies organization ... they all lived together during 2015 Spring Training in Arizona.
- Some of his favorite musicians include Kings of Leon, Travis Scott and Post Malone ... enjoys playing golf and Wiffle Ball in his free time.

					AR	EN.	ADC	D'S	CAI	REE	R RE	CC	ORD								
Year	Team	AVG	G	AB	R	Н	2B	3B	HR	RBI	SAC	SF	HBP	ВВ	IBB	SO	SB	CS	GIDP	OBP	SLG
2009	Casper	.300	54	203	28	61	15	0	2	22	0	4	2	16	0	18	5	2	6	.351	.404
2010	Asheville	.308	92	373	45	115	41	- 1	12	65	0	7	- 1	19	0	52	- 1	3	8	.338	.520
2011	Modesto	.298	134	517	82	154	32	3	20	122	4	14	- 1	47	3	53	2	- 1	21	.349	.487
2012	Tulsa	.285	134	516	55	147	36	- 1	12	56	- 1	10	7	39	5	58	0	2	18	.337	.428
2013	Colo. Springs	.364	18	66	14	24	- 11	0	3	21	- 1	3	0	5	- 1	9	0	2	0	.392	.667
	COLORADO	.267	133	486	49	130	29	4	10	52	2	2	- 1	23	- 1	72	2	0	16	.301	.405
2014	Colo. Springs	.350	5	20	2	7	2	0	0	3	0	0	0	0	0	3	0	0	- 1	.350	.450
	COLORADO	.287	111	432	58	124	34	2	18	61	- 1	5	4	25	- 1	58	2	- 1	13	.328	.500
2015	COLORADO	.287	157	616	97	177	43	4	42	130	0	-11	4	34	13	110	2	5	17	.323	.575
2016	COLORADO	.294	160	618	116	182	35	6	41	133	0	8	2	68	10	103	2	3	17	.362	.570
2017	COLORADO	.309	159	606	100	187	43	7	37	130	- 1	6	4	62	9	106	3	2	21	.373	.586
Minor	League Totals	.300	437	1695	226	508	137	5	49	289	6	38	Ш	126	9	193	8	10	54	.345	.473
Major	League Totals	.290	720	2758	420	800	184	23	148	506	4	32	15	212	34	449	- 11	- 11	84	.340	.534



				A	RE	NA	۱D	O'S	s c	AR	ŒΕ	R PC	STS	EΑ	SON	RE	CO	RD					
Year	Series	Team	Opp.	AVG	G	AB	R	Н	2B	3B	HR	RBI	SAC	SF	HBP	BB	IBB	SO	SB	CS	GIDP	OBP	SLG
2017	NLWC	COL	ARI	.200	-1	5	2	- 1	0	0	- 1	- 1	0	0	0	0	0	- 1	0	0	0	.200	.800
Posts	season T	otals		.200	- 1	5	2	- 1	0	0	- 1	- 1	0	0	0	0	0	- 1	0	0	0	.200	.800

		AR	REN	ADO	'S C	CAR	खब	R AL	L-S	TAI	R ST	AR	GA	ME	RE	COF	RD				
Year	Team	AVG	GS	AB	R	Н	2B	3B	HR	RBI	SAC	SF	НВР	ВВ	IBB	so	SB	CS	GIDP	ОВР	SLG
2015	NL	.000	0	I	0	0	0	0	0	0	0	0	0	0	0	- 1	0	0	0	.000	.000
2016	NL	.000	0	3	0	0	0	0	0	0	0	0	0	0	0	- 1	0	0	- 1	.000	.000
2017	NL	1.000	- 1	2	0	2	0	0	0	0	0	0	0	0	0	0	0	0	0	1.000	1.000
ASG T	otals	.333		6	0	2	0	0	0	0	0	0	0	0	0	2	0	0	\neg	.333	.333

		AREN	ΑD	O'S	CAF	REE	RΜ	OR	LD	BAS	SEB/	\LL	.CL	AS:	SIC	REC	OR	D			
Year	Team	AVG	G	AB	R	Н	2B	3B	HR	RBI	SAC	SF	НВР	вв	IBB	so	SB	cs	GIDP	ОВР	SLG
2017	USA	.161	8	31	6	5	- 1	0	- 1	3	0	0	0	2	0	-11	0	0	- 1	.212	.290
WBC	Totals	.161	8	31	6	5	$\overline{}$	0		3	0	0	0	2	0	- 11	0	0		.212	.290

	AR	EN/	ADO'S	CA	REE	R FI	=11	DINC	•	
Pos.	G	GS	INN	TC	PO	Α	Е	DP	PCT	
3B	715	710	6159.2	2915	467	1663	65	178	.970	-

ARENADO'S CAREER TRANSACTIONS

- 2009: Selected by Colorado in the second round of the First-year Player Draft.
- 2014: Placed on the 15-day disabled list (fractured left middle finger), May 24; sent to Minors for rehabilitation (Colorado Springs), June 28; reinstated from the disabled list, July 3.
- 2017: Signed a two-year contract to avoid arbitration, Jan. 13.

CAREER AWARDS	
All-Star	2015 2016 2017
Silver Slugger	2015 2016 2017
Rawlings Gold Glove	2013 2014 2015 2016 2017
Rawlings Platinum Glove Award	2017
Wilson Defensive Player of the Year	2015 2016 2017
Mel Ott Award	2015 2016
All-Rookie Team	2013
National League Player of the Week	8/25/14 6/29/15 4/18/16 7/24/17
National League Player of the Month	Sept., 2015 July, 2017

	GRAN	D SLAMS ((4)
Date	Орр.	Inning	Pitcher
5/4/13	TB	7	David Price
5/3/14	NYM	5	Jenrry Mejia
9/26/15	LAD	1	Brett Anderson
9/21/16	STL	2	Luke Weaver

WALK-OFF RBI (7)												
Date	Орр.	Pitcher	Play									
6/27/13	SD	Joe Thatcher	Solo home run									
6/29/13	SF	Jeremy Affeldt	RBI single									
5/20/14	SF	Sergio Romo	Two-rbi double									
6/13/15	LAD	Chris Hatcher	Sacrifice fly									
6/18/17	SF	Mark Melancon	Three-run home run									
8/1/17	NYM	Hansel Robles	RBI single									
8/3/17	NYM	Hansel Robles	Walk									

MLB PLAYERS,	2013-17
Player	RBI
I. Nolan Arenado	393
2. Edwin Encarnacion	345
3. Paul Goldschmidt	325
4. Anthony Rizzo	319
5. Nelson Cruz	317



MULTI-HOME RUN GAMES (12)

No.	Date	Орр.	Pitcher(s)
2	4/5/14	ARI	B. McCarthy
2	5/3/15	at SD	J. Shields
2	6/23/15	ARI	C. Anderson
2	6/26/15	at SF	T.Hudson/M. Broadway
2	6/28/15	at SF	M. Bumgarner/S.Romo
2	4/13/16	SF	J. Peavy/J. Osich
2	4/17/16	at CHI	J. Lester/J. Grimm
2	5/31/16	CIN	J. Moscot/D. Wright
2	8/7/16	MIA	A. Conley
2	8/21/16	CHI	J. Hammel
2	4/18/17	at LAD	Ryu
3	7/19/17	SD	Richard/Quackenbush(2)

HOME RUNS, **MLB PLAYERS, 2015-17**

Player	HR
I. Nelson Cruz	126
2. Nolan Arenado	120
3. Edwin Encarnacion	119
4. Giancarlo Stanton	113
5. Kris Davis	112

HOME RUNS, NL PLAYERS, 2016

Player	HR
It. Nolan Arenado	41
It. Chris Carter	41
3. Kris Bryant	39
4. Matt Kemp	35
5. Freddie Freeman	34

HOME RUNS, NL PLAYERS, 2015

Player	HR
It. Nolan Arenado	42
It. Bryce Harper	42
3. Carlos González	40
4.Todd Frazier	35
5. Paul Goldschmidt	33

RUNS BATTED IN, MIR PLAYERS 2017

FILD FLATERS, 2017	
Player	RBI
I. Giancarlo Stanton	132
2. Nolan Arenado	130
3. Marcell Ozuna	124
4. Paul Goldschmidt	120
5. Nelson Cruz	119

RUNS BATTED IN,

Player	RBI
I. Nolan Arenado	133
2. Anthony Rizzo	109
3. Matt Kemp	108
4. Daniel Murphy	104
5. Adam Duvall	103

RUNS BATTED IN, NI PLAYERS 2015

Player	RBI
I. Nolan Arenado	130
2. Paul Goldschmidt	110
3. Anthony Rizzo	101
4. Matt Kemp	100
5t. Kris Bryant	99
5t. Bryce Harper	99

EXTRA-BASE HITS, MLB PLAYERS, 2015-17

Player	XHB
I. Nolan Arenado	258
2. Brian Dozier	221
3t. Mookie Betts	218
3t. Anthony Rizzo	218
5t. Charlie Blackmon	212
5t. Josh Donaldson	212

ANTHONY BEMBOOM

Catcher / Non-Roster Invitee

Ht: 6-2
Opening
Born:
Majo

t: 6-2 **W**t: 206 **B/T**: L/R

Opening Day Age: 28

Born: Jan. 18, 1990 in St. Cloud, Minn.

Major League Service: 0.000 Contract: Through 2018

Obtained: Selected from the

Los Angeles Angels in the Minor League phase of

the 2016 Rule 5 Draft

CAREER HIGHLIGHTS

- Second Major League Spring Training in 2018
- Made his Triple-A debut in 2016
- Was selected by the Rockies in the Minor League phase of the 2016 Rule 5 Draft
- · Originally drafted by Los Angeles-AL in the 22nd round of the 2012 First-Year Player Draft

2017: Spent the entire season with Triple-A Albuquerque in his first season with the Rockies.

- Set career highs in batting average (.278) and on-base percentage (.390).
- Hit .310 (18-for-58) in May over 17 games ... batted .293 (24-for-82) in 24 road games.
- Did not play from July 1-Aug. 20 (back) ... was on seven-day disabled list July 14-Aug. 20.

2016: Made his Triple-A debut with the Salt Lake Bees on May 22 in his final season with the Angels.

- Split the season between Double-A Arkansas and Triple-A Salt Lake, combining to bat .222 (53-for-239) with 11 doubles, three triples, one home run, 14 RBI and 23 walks.
- Allowed 33 stolen bases while throwing out 23 baserunners (41%).

2015: Spent the entire season with Double-A Arkansas.

· Saw time at catcher, third base and in the outfield throughout the season.

2014: Split the season between Low-A Burlington and High-A Inland Empire.

 Went on the seven-day disabled list May 3 with a right forearm fracture, and played two rehab games with the AZL Angels prior to his reinstatement on June 22.

2013: Played across three levels and made his Double-A debut May 17.

· Hit a career-high nine home runs.

2012: Made his professional debut with Short-Season Orem.

• Batted .250 (31-for-124) with the Owlz in his first professional season.

PERSONAL: Anthony John Bemboom ... son of Greg and Debbie, resides in Sauk Rapis, Minn., in the offseason.

- Attended Iowa Western Community College from 2008-2010, prior to transferring to Creighton University in Omaha, Neb., where he majored in communication studies.
- Attended Sauk Rapids High School (Minn.).
- In his free time he enjoys fishing and golfing.

	BEMBOOM'S CAREER RECORD																				
Year	Team	AVG	G	AB	R	Н	2B	3B	HR	RBI	SAC	SF	HBP	ВВ	IBB	so	SB	CS	GIDP	OBP	SLG
2012	Orem	.250	40	124	15	31	3	0	2	20	0	- 1	- 1	16	- 1	21	- 1	0	3	.338	.323
2013	Burlington	.245	61	229	35	56	-11	0	8	25	3	- 1	0	21	0	43	0	- 1	3	.307	.397
	Inland Empire	.160	23	75	4	12	- 1	0	- 1	7	- 1	0	2	4	0	19	0	0	2	.222	.213
	Arkansas	.154	8	26	- 1	4	0	0	0	4	0	0	2	- 1	0	5	- 1	0	0	.241	.154
2014	AZL Angels	.167	2	6	3	- 1	0	- 1	0	0	0	0	0	3	0	2	0	0	0	.444	.500
	Burlington	.217	19	60	8	13	3	2	2	13	0	0	- 1	4	0	7	- 1	0	3	.277	.433
	Inland Empire	.244	46	172	21	42	6	2	3	30	0	- 1	- 1	8	0	27	2	2	3	.280	.355
2015	Arkansas	.253	80	257	29	65	7	- 1	5	35	7	4	0	23	0	60	2	- 1	3	.310	.346
2016	Arkansas	.146	25	82	6	12	3	0	0	- 1	0	0	- 1	7	- 1	17	0	2	- 1	.222	.183
	Salt Lake	.261	47	157	20	41	8	3	- 1	13	4	0	0	16	0	31	5	2	2	.329	.369
2017	Albuquerque	.278	45	133	20	37	8	2	4	20	- 1	- 1	- 1	24	- 1	30	0	0	- 1	.390	.459
Minor	League Totals	.238	396	1321	162	314	50	Ш	26	168	16	8	9	127	3	262	12	8	21	.307	.351

BEMBOOM'S CAREER TRANSACTIONS

- 2012: Selected by Los Angeles-AL in the 22nd round of the First-Year Player Draft.
- 2016: Selected by Colorado in the Minor League phase of the Rule 5 Draft.



CHAD BETTIS

Right-Handed Pitcher





CAREER HIGHLIGHTS

- Returned to the starting rotation and made nine starts in 2017 after recovering from a testicular cancer diagnosis and subsequent surgery
- Recipient of the 2017 Tony Conigliaro Award, given every year since 1990 to a Major Leaguer who has overcome adversity through the attributes of spirit, determination and courage.
- In 30 starts at Coors Field since 2015, the Rockies are 22-8, with Bettis going 13-6 with a 4.46 ERA (173.2 IP, 86 ER)
- Set Major League career highs in wins, starts, innings and strikeouts in 2016
- Recorded his first career complete-game shutout vs. the San Francisco Giants at Coors Field, Sept. 5. 2016
- Retired 18 straight batters and took a no-hitter into the eighth inning May 29, 2015 at Philadelphia
- Was a member of his first Opening Day roster in 2014

MAJOR LEAGUE DEBUT

8/1/13 at ATL

FIRST ML WIN

9/16/13 vs. STL

2017: Made nine starts after recovering from a testicular cancer diagnosis received in the offseason, going 2-4 with a 5.05 ERA (46.1 IP, 26 ER).

- Underwent surgery in November 2016 and continued cancer treatments throughout the spring and into the 2017 season ... was placed on the 60-day disabled list on March 26.
- Made his first rehab appearance with Double-A Hartford on July 13 ... made five total rehab appearances, two with Hartford and three with Triple-A Albuquerque ... was reinstated from the 60-day disabled list and optioned to Albuquerque on Aug. 4 ... made one more start with Albuquerque before being recalled on Aug. 14 ... in six Minor League appearances, went 0-3 with a 4.24 ERA (23.1 IP, 11 ER), seven walks and 17 strikeouts.
- · Made his first Major League start of the season on Aug. 14 vs. the Atlanta Braves and Julio Teheran ... pitched seven shutout innings, allowing six hits with no walks and two strikeouts in a 3-0 Rockies win ... also made his Major League debut against the Braves and Teheran on Aug. 1, 2013 at Turner Field.
- · Pitched seven innings again in his second start of the season, Aug. 19 vs. Milwaukee ... it was the first time in his career that he pitched at least seven innings in consecutive home starts.
- · Received an average of 4.08 runs of support per game across his nine starts ... received no runs of support four times ... the Rockies scored nine runs behind him in his last start of the season.
- Was 1-1 with a 3.45 ERA (31.1 IP, 12 ER), four walks and 19 strikeouts in five starts at Coors Field.

2016: Established career highs in wins (14), starts (32), innings pitched (186.0) and strikeouts (138).

- Went 7-6 in the first half, posting a 5.65 ERA (102.0 IP, 64 ER) ... over the second half, went 7-2 with a 3.75 ERA (84.0 IP, 35 ER) in 14 starts.
- · Rockies were 21-11 over his 32 games.
- · Pitched his first career complete-game shutout Sept. 5 vs. San Francisco at Coors Field ... allowed two hits with no walks and seven strikeouts ... became the seventh Rockie in franchise history to throw a nine-inning shutout and allow two hits or fewer ... first to do so since Ubaldo Jiménez' 2010 no-hitter vs. Atlanta ... was only the second Colorado pitcher to accomplish the feat at home, joining Jeff Francis on July 24, 2006 vs. St. Louis.
- Rockies won 16 of his final 20 starts, including his final 10 outings at Coors Field ... was 10-3 with a 4.32 ERA (116.2 IP, 56 ER) over that span, allowing 11 home runs with 40 walks and 89 strikeouts.
- The Rockies did not lose two consecutive games when he started over his final 20 outings, going 16-4.



(BETTIS, continued)

2015: Returned to the starting rotation in 2015, making 20 starts and going 8-6 with a 4.23 ERA (115.0 IP, 54 ER) in 20 starts.

- Worked six or more innings 12 times, going 6-1 with a 2.66 ERA (77.2 IP, 19 ER).
- Retired 18 straight batters and took a no-hitter into the eighth inning in a 4-1 win at Philadelphia May 29 ...
 had his no-hit bid spoiled with one out in the eighth.
- Was placed on the 15-day disabled list July 19 with right elbow inflammation ... was sent to the Minors on a rehab stint Aug. 15 and was reinstated from the disabled list Aug. 24.
- In seven starts following his return from the disabled list, went 3-2 with a 2.97 ERA (39.1 IP, 13 ER).
- Snapped a career-high 0-for-34 skid with his first Major League hit Aug. 25 at Atlanta.
- Started six games for Triple-A Albuquerque, going 2-2 with a 3.97 ERA (34.0 IP, 15 ER) ... recalled May 14.

2014: Was a member of his first career Opening Day roster, but was optioned to Triple-A Colorado Springs four times and recalled four times throughout the course of the season.

- Originally optioned to Triple-A April 25, recalled April 30 ... optioned again May 3, recalled June 3 ... optioned June 11 and recalled June 30 ... optioned July 29.
- Made 21 relief appearances with Colorado, going 0-2 with a 9.12 ERA (24.2 IP, 25 ER).
- At Triple-A, went 3-4 with a 3.09 ERA (55.1 IP, 19 ER) in 20 games, five starts.

2013: Spent second half of the year on the active roster after making Major League debut on Aug. I at Atlanta.

- Pitched five innings and allowed five runs on five walks with one strikeout in a 11-2 Rockies defeat in his Aug.
 I debut at Atlanta ... contract selected Aug. I from Double-A Tulsa.
- Was 0-3 with a 5.02 ERA (37.2 IP, 21 ER) with the Rockies winning one of eight starts ... final eight appearances
 came from the bullpen where he went I-0 with a 9.00 ERA (7.0 IP, 7 ER).
- · Earned his first career Major League win Sept. 16 vs. St. Louis, pitching one inning and allowing one run.
- Made 12 starts for Tulsa, going 3-4 with a 3.71 ERA (63.0 IP, 26 ER) with 13 walks and 68 strikeouts

2012: Missed the entire season due to a right shoulder injury.

2011: Named California League Pitcher of the Year after leading the league in strikeouts (187), innings (169.2), WHIP (1.10) and opponent batting average (.225) in 27 starts for High-A Modesto.

- Named a California League Mid-Season and Post-Season All-Star, MiLB.com Organization All-Star and a Baseball America High-A All-Star.
- His 3.34 ERA (169.2 IP, 63 ER) was second-lowest in the California League.
- Named Rockies Organizational Pitcher of the Month in July when he went 4-1 with a 3.07 ERA.
- · Following the season, was named the 66th overall prospect in baseball by MLB.com.

2010: Made 10 appearances, nine starts for Short-Season Tri-City, before finishing the season with Low-A Asheville in his first professional season.

- · Named a Northwest League Post-Season All-Star after going 4-1 with a 1.12 ERA (48.1 IP, 6 ER) for Tri-City.
- Promoted to Asheville Aug. 22 and made three starts, going 2-0 with a 0.96 ERA (18.2 IP, 2 ER).
- Rated as the ninth-best prospect in the Rockies system by Baseball America after the season.

PERSONAL: Chad Robert Bettis ... son of Cody and Nadine, has a sister, Larhee ... resides in Gilbert, Ariz. with his wife, Kristina, and their daughter, Everleigh.

- Hosted a golf tournament, the Chad Bettis Charity Classic, in Scottsdale in January 2018 to benefit the Testicular Cancer Society.
- · Has participated as a coach in the past two Rockies Fantasy Camps at Salt River Fields.
- Native of Lubbock, Texas ... played collegiately at Texas Tech where he was majoring in human development and family studies prior to being drafted.
- Graduated from Lubbock Monterey High School in 2007 as one of the top high school pitchers in Texas.
- Twitter handle is @cbettis35.

TONY C. AWARD

Chad Bettis was the recipient of the 2017 Tony Conigliaro Award in voting conducted by a 21-person committee of media members, Major League Baseball executives, Boston Red Sox officials, fan representatives, and Conigliaro's brothers, Richie and Billy. The Conigliaro Award has been given every year since 1990 in memory of the former Red Sox outfielder, whose career was tragically shortened by a beanball in 1967 and whose life ended in 1990 at the age of 45. It is awarded to a "Major Leaguer who has overcome adversity through the attributes of spirit, determination, and courage that were trademarks of Tony C." Bettis is the second Colorado Rockie to receive the Conigliaro Award. Pitcher Aaron Cook was honored in 2005.



(BETTIS, continued)

	BETTIS' CAREER RECORD																					
Year	Team	w	L	ERA	G	GS	CG	sно	GF	sv		IP	н	R	ER	HR	НВ	ВВ	IB	B SO	WP	вк
2010	Tri-City	4	- 1	1.12	10	9	0	0	0	0	48	3.1	44	- 11	6	0	0	10)	0 39	4	0
	Asheville	2	0	0.96	3	3	0	0	0	0	18	3.2	14	2	2	- 1	0	3	}	0 17	0	0
2011	Modesto	12	5	3.34	27	27	0	0	0	0	169	9.2	142	72	63	10	8	45	,	0 184	10	- 1
2012	Did not pitch	-	-	-	-	-	-	-	-	-		-	-	-	-	-	-				-	-
2013	Tulsa	3	4	3.71	12	12	0	0	0	0	63	3.0	60	28	26	9	3	13	}	0 68	- 1	0
	COLORADO	- 1	3	5.64	16	8	0	0	0	0	44	1.2	55	34	28	6	2	. 20)	2 30	2	- 1
2014	COLORADO	0	2	9.12	21	0	0	0	9	0	24	.2	42	26	25	4	- 1	- 10)	2 13	5	0
	Colo. Springs	3	4	3.09	20	5	0	0	7	3	55	i. l	45	22	19	- 1	3	21		0 55	2	0
2015	Albuquerque	3	2	3.46	7	7	0	0	0	0	39		41	16	15	5	- 1	10		0 33	- 1	0
	COLORADO	8	6	4.23	20	20	0	0	0	0	115	.0	120	56	54	- 11	3	42	2	2 98	6	0
2016	COLORADO	14	8	4.79	32	32	- 1	- 1	0	0	186	.0	204	107	99	22	7	59)	5 138	4	0
2017	COLORADO	2	4	5.05	9	9	0	0	0	0	46	ı.	52	27	26	8	- 1	- 11		0 30	3	0
	Hartford	0	0	1.93	2	- 1	0	0	0	0	4	1.2	3	2	- 1	- 1	0			0 6	0	0
	Albuquerque	0	3	4.82	4	4	0	0	0	0		3.2	22	13	10	2		- 6		0 11	0	0
	r League Totals	27	19	3.04	86	69	0	0	7	3	420		373	166	142	29	16			0 417	18	
Major	League Totals	25	23	5.01	98	69			9	0	416	.2	473	250	232	51	14	142	<u> </u>	1 309	20	- 1
Year	Team		۷G	G	AB	R	Н		3B			AC				IBB	so		CS		OBP	_
2013	COLORADO		000	17	11	0	0	0	0	0	0	3	0	0	0	0	4	0	0	0	.000	.000
2014	COLORADO		000	21	3	0	0	0	0	0	0	0	0	0	0	0	- 1	0	0	0	.000	.000
2015	COLORADO		169	20	29	2	2	0	0	0	- 1	0	0	0	4	0	13	0	0	0	.182	.069
2016	COLORADO		141	32	49	2	2	0	0	0	2	5	0	0	4	0	21	0	0	- 1	.113	.041
2017	COLORADO		91	9	-11			0	0	0		3	0	0		0	6	0	0	0	.167	.091
Major	League Totals	.0	149	99	103	5	5	0	0	0	4	Ш	0	0	9	0	45	0	0	1	.125	.049

	BETTIS' CAREER FIELDING									
Po	s. G	GS	INN	TC	РО	Α	Е	DP	PCT	
P	98	69	416.2	104	29	72	3	2	.971	_

BETTIS' CAREER TRANSACTIONS

- 2010: Selected by Colorado in the second round of the First-Year Player Draft.
- 2015: Placed on 15-day disabled list (right elbow inflammation), July 19; sent to Minors for rehabilitation (New Britain), Aug. 15; reinstated from the 15-day disabled list, Aug. 24.
- 2017: Placed on the 60-day disabled list (recovery from cancer treatments), March 26; sent to Minors for rehabilitation (Hartford, Albuquerque), July 13; reinstated from the 60-day disabled list and optioned to Albuquerque, Aug. 4.

2017	HIGHS AND LOWS	CAREER
7.0, 3x, last: Sept. 29 vs. LAD	Most IP	9.0, Sept 5, 2016 vs. SF (CG)
None	Low-hit CG	2, Sept. 5, 2016 vs. SF
5, 3x, last: Sept. 14 at ARI	Runs	10, July 7, 2015 vs. LAA
5, 3x, last: Sept. 14 at ARI	ER	10, July 7, 2015 vs. LAA
8, Aug. 19 vs. MIL	Hits	12, June 26, 2016 vs. ARI
2, 3x, last: Sept. 4 vs. SF	HRs	4, July 7, 2015 vs. LAA
3, Sept. 14 at ARI	Walks	
6, Aug. 19 vs. MIL	Strikeouts	
None	10+ Strikeout Games	None
I, 2x, last: Sept. 29	Win Streak	4, July 7-Aug. 6, 2016
2, 2x, last: Sept. 14-23		
' ' ' ' ' ' ' ' ' ' ' ' ' ' ' ' ' ' '	· ·	

COM	1PLETE C	SAMES (I)	
Date	Орр.	Runs Allowed	
9/5/16	SF	0	

CHARLIE BLACKMON

Outfielder

Ht: 6-3 Wt: 215 B/T: L/L Opening Day Age: 31 Contract: Through 2018

Born: July 1, 1986 in Dallas, Texas

Major League Service: 5.102

Obtained: Selected in second round of the 2008 First-Year Player Draft

CAREER HIGHLIGHTS

- Captured his first career National League Batting Title in 2017 after batting a career-high .331 ... also set new career highs in games played (159), runs (137), hits (213), triples (14), home runs (37), RBI (104), walks (65), on-base percentage (.399) and slugging percentage (.601)
- Was an All-Star for the second time in his career in 2017 (also 2014) ... started in center field and batted leadoff for the National League
- Set a Major League record with 103 RBI from the leadoff position
- Won the Silver Slugger Award for the second consecutive season in 2017
- · Broke his own single-season team record (six, 2015) with a Major League-leading 10 leadoff home runs in 2016 ... his 28 career leadoff home runs are a franchise record and the second-most in Major League Baseball since his Major League debut in 2011
- In 2015, stole a career-high 43 bases, the most by a Rockie since 2008 and the fifth-highest total in franchise history

MAJOR LEAGUE DEBUT

6/7/11 at SD

FIRST ML HIT

6/8/11 at SD (single, Dustin Mosely)

FIRST ML HOME RUN

7/1/11 vs. KC (Joakim Soria)

2017: Became the first center fielder to win the National League Batting Title since Willie McGee with the St. Louis Cardinals in 1990.

- · Won his second consecutive Silver Slugger Award after leading the Major Leagues in hits (213), runs (137), triples (14) and total bases (386).
- · Set career highs in batting average (.331), games (159), runs (137), hits (213), triples (14), home runs (37), total bases (387), RBI (104), walks (65), on-base percentage (.399) and slugging percentage (.601).
- · His 213 hits were the fourth-most in franchise history, the most for a Rockies player and in the National League since Matt Holliday had 216 in 2007.
- · Set a Major League record with 103 RBI from the leadoff position, surpassing Darin Erstad's previous mark of 100 set with the Angels in 2000.
- · His 383 total bases from the leadoff position were also the most all-time ... 37 home runs were the thirdmost all-time by a leadoff hitter, trailing Alfonso Soriano's 38 in 2002 with the Yankees and 39 in 2006 with the Nationals.
- Recorded 86 extra-base hits, the third-most by a leadoff hitter in Major League history and the most by a NL leadoff hitter.
- · His 68 multi-hit games were a franchise record and the most in the National League since 2004 (Mark Loretta, Juan Pierre).
- Became one of seven players (eight times) in MLB history to record at least 135 runs, 210 hits, 35 doubles, 14 triples, 35 home runs and 100 RBI in a single season ... joins Stan Musial (1948), Joe DiMaggio (1937), Chuck Klein (1932), Al Simmons (1930), Lou Gehrig (1930, 1927) and Rogers Hornsby (1922).
- · Named the National League Player of the Month in May after batting .359 with 24 runs, six doubles, five triples, six home runs and 22 RBI ... led the National League in hits, batting average and triples, tied for the lead in extra-base hits and finished fifth in RBI ... his 42 hits tied the club record for hits in the month of May ... the NL Player of the Week for May 22-28, after hitting .400 (12-for-30) with three home runs, 12 RBI, six runs scored, a double, a triple, and a stolen base over seven games.
- Selected by the MLB Players Alumni Association as the Rockies' 2017 Heart and Hustle Award Winner.
- · Voted by the fans as the starting center fielder for the NL in the All-Star game, his second career All-Star selection and first career start ... participated in the Home Run Derby and hit 14 home runs.



2016: Won his first career Silver Slugger after setting then-career highs in runs (111), hits (187), home runs (29), RBI (82), batting average (.324), on-base percentage (.381) and slugging percentage (.552).

- · Led NL outfielders in batting average, slugging, hits and runs ... his 29 home runs were tied for fifth.
- His 29 home runs as a leadoff hitter were the most in Major League Baseball and the most in the National League since Alfonso Soriano and Hanley Ramirez hit 29 and 32 home runs, respectively, in 2008 ... the 29 home runs were tied for the seventh-most by a leadoff hitter in NL history (now tied for eighth).
- His 82 RBI from the leadoff spot were tied for the fourth-most in National League history (now tied for fifth), the most since limmy Rollins recorded 82 RBI in 2006.
- Led MLB with 10 leadoff home runs ... became the fifth player in Major League history to record double-digit leadoff home runs in a season, the third in National League history (Alfonso Soriano, 12, 2007; Bobby Bonds, 11, 1973).
- Batted .335 (93-for-278) with 12 home runs at home, .313 (94-for-300) with 17 home runs on the road ... batting average on the road was the 10th-highest in the NL and the seventh-highest for a single season in franchise history, the highest since Todd Helton batted .326 (88-for-270) on the road in 2004.
- Was on the 15-day disabled list due to a left foot injury (turf toe) from April 14-29.
- Had five hitting streaks of 10 or more games, tied for the most such streaks in Rockies history (Larry Walker, 2002; Eric Young, 1996).
- Had five multi-home run games, including a three-home run game Aug. 12 at Philadelphia ... became the 11th Rockies player to hit three home runs in a game (15th time).
- Hit five home runs in the three-game series at Philadelphia Aug. 12-14, the most in a three-game series by a Rockies player and tied for the most in any series in franchise history (Todd Helton, 1999 vs. Montreal, five games).
- Recorded career-long 32-game on-base streak May 3-June 6 ... batted .331 (43-for-130) with a .390 on-base percentage over that span.

2015: His 43 steals were third in the Majors behind Miami's Dee Gordon (58) and Cincinnati's Billy Hamilton (57).

- Finished seventh in the NL with 175 hits ... ranked second in the league with nine triples ... tied for sixth in NL with 13 hit by pitches.
- His 43 stolen bases ranked third in the NL, fifth-most in a single season in club history ... fourth player in Rockies history to steal 40 or more bases in a season (sixth time overall) ... first Rockie to steal 40 or more bases since Willy Taveras stole 68 in 2008.
- Tied for the team lead in games (157), while leading the Rockies in triples (9) and on-base percentage.
- · Hit six leadoff home runs, four on the road and two at home.
- Career-high 48 multi-hit games led team, tied for ninth in the NL ... 15 three-hit games tied for eighth in the league.
- Eight assists in center field tied for most among NL center fielders.

2014: Earned his first selection to the National League All-Star team in his first full season in the Major Leagues.

- · Voted to the All-Star team via the player vote ... went 0-for-2 in the game and played center field as a reserve.
- Played the majority of the season as the Rockies' leadoff hitter ... led all NL players from the leadoff spot in RBI (69) and was second in home runs (19).
- On the Rockies' Opening Day roster for the first time in his career, and made the start in the Rockies' home
 opener, April 4 vs. Arizona ... went 6-for-6 with three doubles, one home run, five RBI and four runs ... the
 six hits tied a Rockies record originally set by Andres Galarraga (6-for-6, July 3, 1995 vs. Houston) ... became
 the 10th player since 1920, when RBI became an official statistic, to go 6-for-6 or better with that many RBI
 and runs scored in a game.
- Had three games of 5-for-5 or better ... went 5-for-5 July 12 vs. Minnesota and 5-for-5 Sept. 17 vs. Los Angeles-NL ... according to Elias, he was the fifth player since 1900 to record at least three games of 5-for-5 or better, joining Hall of Fame members Ty Cobb (1922), Tris Speaker (1923), Stan Musial (1948) and Tony Gwynn (1993), plus Ichiro Suzuki in 2004.
- Had his first career multi-home run game April 21 vs. San Francisco, hitting home runs off Ryan Vogelsong and Juan Gutierrez ... was one of six multi-home run games for a Rockies player in 2014.

2013: Split the season between Triple-A Colorado Springs, where he began the campaign, and with the Rockies.

- Played in 82 games for the Rockies, batting .309 (76-for-246) with 35 runs, 17 doubles, two triples, six home runs, 22 RBI, seven walks and seven stolen bases without being caught stealing.
- Played 52 of his 82 total games in August and September and combined to hit .332 (61-for-184) with 14 doubles, one triple, five home runs and 18 RBI over the season's final two months.
- His nine doubles in September were tied for the fifth-most in the NL with teammate Todd Helton (Matt Carpenter led with 12 doubles in September).



2012: Began the season on the 15-day disabled list with turf toe in his left big toe, then spent the first four and a half months in the Minors prior to his recall from Triple-A on Aug. 18.

- Hit .146 (6-for-41) in his first 13 games, all in August, then hit .361 (26-for-72) over his final 29 games.
- Batted .289 (83-for-287) with 23 doubles, four triples, six home runs and 37 RBI in 76 Minor League games between Short-Season Tri-City and Triple-A Colorado Springs.
- Saw time at all three outfield positions, though split his time nearly evenly between left field (114.2 innings) and right field (107.1 innings).

2011: Made his Major League debut June 7 at San Diego and played in 27 games for the Rockies in his first Major League stint.

- Hit .255 (25-for-98) with one double, one home run, eight RBI, nine runs and five steals in his 27 games ...
 played mostly left field, though he also saw action in center field as well.
- Collected his first Major League hit in his second game, June 8 at San Diego off Dustin Moseley, a single.
- Hit his first career home run July 1 vs. Kansas City off Joakim Soria, a pinch-hit home run on his 25th birthday.
- Finished the season on the 60-day disabled list with a right foot fracture suffered July 7 at Atlanta while rounding second base.

2010: Spent the entire season at Double-A Tulsa as the club's regular center fielder, batting .297 (100-for-337) with 22 doubles, four triples, 11 home runs and 55 RBI in 86 games.

 Missed nearly all of the first two months of the season due to injury and did not make his 2010 debut until May 31 at Frisco.

2009: Played his entire second professional season with High-A Modesto in the California League.

• Led the Nuts in batting average (.307), RBI (69), stolen bases (30) and runs scored (30).

2008: In his first professional season, led Short-Season Tri-City with a .338 (98-for-290) batting average.

 Was named to the Northwest League Post-Season All-Star team ... named the 10th-best prospect in the Northwest League after the season by Baseball America ... also tabbed by the same publication as the Rockies' 10th-best prospect.

PERSONAL: Charles Cobb Blackmon ... son of Myron and Ellen Blackmon, he has one younger sister, Katie ... resides in Atlanta, Ga., in the offseason.

- · Born in Dallas, Tex., but was raised in Suwanee, Ga.
- Attended North Gwinnett High School, where he played baseball, basketball and football ... three-time Academic Player of the Year.
- Was a Dean's List student at Young Harris College, where he pitched and helped lead the Mountain Lions to back-to-back GJCAA titles.
- Transferred to Georgia Tech where he made the full-time transition from pitcher to outfielder ... earned his Bachelor of Science in business administration with a concentration in finance from Georgia Tech in the fall of 2011 (while on the disabled list with a broken foot).
- He and his father both participated in the 2016 Rockies Fantasy Camp at Salt River Fields.
- · He is a big fan of Star Wars.
- · Enjoys the outdoors and fishing in his free time.
- Twitter handle is @Chuck_Nazty ... Instagram is @chuck_nazty.

2017	HIGHS AND LOWS	CAREER
4, 3x, last: Aug. 12 at MIA	Hits	6, April 4, 2014 vs. ARI
2, May 23 at PHI	Home Runs	3, Aug. 12, 2016 at PHI
4, 2x, last: Sept. 16 vs. SD	RBI	
		14, 3x, last: July 2-19, 2017
4, July 30 at WAS	Runs	
3, Aug. 6 vs. PHI	Doubles	
I, I4x, last: Aug. I4 vs. ATL	Triples	
3, 4x, last: July 8 vs. CWS	Strikeouts	4, Aug. 28, 2013 vs. SF
		3, May 25, 2015 at CIN

CAREER AWARDS					
All-Star	2014 (NL) 2017 (NL)				
National League Batting Title	2017				
Silver Slugger	2016 2017				
MLBPAA Heart and Hustle Award	2016 2017				
National League Player of the Month	May, 2017				
National League Player of the Week	9/23/13 4/7/14 6/26/16 8/14/16 5/28/17				

LEADOFF		` '
Date	Орр.	Pitcher
9/24/13	BOS	John Lackey
5/6/14	TEX	Robbie Ross
5/10/14	at CIN	Alfredo Simon
6/5/14	ARI	Bronson Arroyo
7/9/14	SD	Eric Stults
9/24/14	at SD	Joe Wieland
5/3/15	at SD	James Shields
6/14/15	at MIA	Dan Haren
7/3/15	at ARI	Chase Anderson
8/4/15	SEA	Vidal Nuno
8/24/15	at ATL	Julio Teheran
9/20/15	SD	James Shields
5/3/16	at SD	Andrew Cashner
5/30/16	CIN	Dan Straily
5/31/16	CIN	Jon Moscot
6/21/16	at NYY	Ivan Nova
6/25/16	ARI	Shelby Miller
8/6/16	MIA	Andrew Cashner
8/9/16	TEX	A.J. Griffin
8/11/16	at TEX	Lucas Harrell
9/14/16	at ARI	Rubby De La Rosa
10/2/16	MIL	Tyler Cravy
4/16/17	at SF	Jeff Samardzija
6/22/17	ARI	Zack Godley
6/30/17	at ARI	Robbie Ray

SD at CLE

MIL

PINCH-HIT HOME RUNS (2)					
Date	Орр.	Inning	Pitcher		
7/1/11	KC	8	Joakim Soria		
8/6/13	at NYM	6	Jenrry Mejia		

INSIDE-THE-PARK HOME RUNS (2)					
Date	Орр.	Inning	Pitcher		
4/21/17	SF	4	Johnny Cueto		
7/16/17	at NYM	7	Chasen Bradford		

M	MULTI-HOME RUN GAMES (8)					
No.	Date	Орр.	Pitcher(s)			
2	4/21/14	SF	R. Vogelsong / J. Gutierrez			
2	5/3/15	at SD	J. Shields / C. Kimbrel			
3	8/12/16	at PHI	J. Thompson / E. Ramos/ D. Hernandez			
2	5/31/16	CIN	J. Moscot / J. Díaz			
2	6/21/16	at NYY	I. Nova			
2	8/14/16	at PHI	S. González / D. Hernandez			
2	8/27/16	at WAS	A. Cole / Y. Petit			
2	5/23/17	at PHI	Z. Eflin			

GRAND SLAMS (I)				
Date	Opp.	Inning	Pitcher	
5/31/16	CIN	7	Dayan Diaz	

WALK-OFF RBI (I)				
Орр.	Pitcher	Play		
SF	Sergio Romo	RBI single		
	Орр.	Opp. Pitcher		

STOLEN BASES, ROCKIES FRANCHISE HISTORY				
Player	SB			
I. Eric Young	180			
2. Larry Walker	126			
3. Charlie Blackmon	115			
4. Carlos González	113			
5. Dante Bichette	105			

7/17/17

8/8/17

8/18/17

Luis Perdomo

Corey Kluber

Matt Garza

	BLACKMON'S CAREER RECORD																				
Year														SLG							
2008	Tri-City	.338	68	290	42	98	21	5	2	33	3	2	10	16	2	37	13	7	2	.390	.466
2009	Modesto	.307	133	550	87	169	34	7	7	69	3	5	19	39	- 1	83	30	13	5	.370	.433
2010	Tulsa	.297	86	337	53	100	22	4	- 11	55	3	5	4	32	2	43	19	7	4	.360	.484
2011	Colo. Springs	.337	58	243	49	82	19	4	10	49	2	3	5	19	0	34	12	5	2	.393	.572
	COLORADO	.255	27	98	9	25	- 1	0	- 1	8	- 1	0	0	3	- 1	8	5	- 1	2	.277	.296
2012	Colo. Springs	.303	59	228	55	69	18	4	5	34	2	2	3	29	- 1	42	10	0	6	.385	.482
	COLORADO	.283	42	113	15	32	8	0	2	9	0	- 1	3	4	0	17	- 1	2	4	.325	.407
2013	Colo. Springs	.288	68	257	56	74	15	6	3	40	- 1	3	3	35	2	41	7	5	6	.376	.428
	COLORADO	.309	82	246	35	76	17	2	6	22	2	0	3	7	0	49	7	0	- 1	.336	.467
2014	COLORADO	.288	154	593	82	171	27	3	19	72	6	5	13	31	5	96	28	10	3	.335	.440
2015	COLORADO	.287	157	614	93	176	31	9	17	58	5	4	13	46	2	112	43	13	4	.347	.450
2016	COLORADO	.324	143	578	111	187	35	5	29	82	3	4	13	43	4	102	17	9	2	.381	.552
	Modesto	.125	2	8	- 1	- 1	0	0	0	0	0	0	0	0	0	- 1	0	0	0	.125	.125
2017	COLORADO	.331	159	644	137	213	35	14	37	104	3	3	10	65	9	135	14	10	4	.399	.601
Mino	r League Totals	.308	491	1972	351	607	134	30	39	283	14	20	47	177	8	29 I	94	37	26	.375	.466
Major	r League Totals	.305	764	2886	482	880	154	33	111	355	21	16	55	199	21	519	115	45	20	.359	.497

	BLACKMON'S CAREER POSTSEASON RECORD																						
Year	Series	Team	Opp.	AVG	G	AB	R	Н	2B	3B	HR	RBI	SAC	SF	HBP	BB	IBB	so	SB	CS	GIDP	OBP	SLG
2017	NLWC	COL	ARI	.000	-1	4	0	0	0	0	0	- 1	- 1	0	0	0	0	- 1	0	0	0	.000	.000
Post:	season T	otals		.000	T	4	0	0	0	0	0			0	0	0	0		0	0	0	.000	.000

		BL/	ACK	10M	٧'S	CA	₹ 1==	RΑ	LL-	STA	R ST	ΓΑ	R GA	M	E RE	CO	RD				
Year	Team	AVG	GS	AB	R	н	2B	3B	HR	RBI	SAC	SF	HBP	ВВ	IBB	so	SB	CS	GIDP	OBP	SLG
2014	NL	.000	0	2	0	0	0	0	0	0	0	0	0	0	0	- 1	0	0	0	.000	.000
2017	NL	.000	- 1	3	0	0	0	0	0	0	0	0	0	0	0	- 1	0	0	0	.000	.000
ASG T	Γotals	.000	- 1	5	0	0	0	0	0	0	0	0	0	0	0	2	0	0	0	.000	.000

	BL	AC	(MON	'S CA	AREE	R FII	ΞLÞ	ING		
Pos.	G	GS	INN	TC	PO	Α	Е	DP	PCT	
CF	540	516	4493.0	1175	1143	17	15	5	.987	
RF	131	105	955.0	222	216	5	- 1	2	.995	
LF	93	58	574.0	138	126	7	5	2	.964	

BLACKMON'S CAREER TRANSACTIONS

- 2008: Selected by Colorado in the second round of the First-Year Player Draft.
- 2011: Placed on 15-day disabled list (fractured left foot), July 8; transferred to 60-day disabled list, July 15; reinstated from the 60-day disabled list, Oct. 31.
- 2012: Placed on 15-day disabled list (turf toe, right foot), April 4; sent to Minors for rehabilitation (Colorado Springs), April 13; reinstated from the 15-day disabled list. April 14.
- 2016: Placed on 15-day disabled list (turf toe, left foot), April 14; sent to Minors for rehabilitation (Albuquerque), April 26; reinstated from the disabled list, April 29.



SHANE BROYLES

Right-Handed Pitcher / Non-Roster Invitee





CAREER HIGHLIGHTS

- A member of his first Major League Spring Training in 2018
- In 2017, was named a MiLB.com Organization All-Star, as well as a Double-A Eastern League Mid-Season and Post-Season All-Star after finishing tied for sixth in the Minor Leagues with 21 saves
- Named a MiLB.com Organization All-Star in 2014, his first full season as a reliever

2017: Was named a MiLB.com Organization All-Star and a Double-A Eastern League Mid-Season and Post-Season All-Star.

- · In 47 relief appearances for Double-A Hartford went 3-1 with a league-leading 21 saves in 23 opportunities, a 1.84 ERA (53.2 IP, 11 ER), 16 walks and 78 strikeouts ... his 21 saves were the most by a Rockies Minor Leaguer and tied for the sixth-most in the Minors ... limited opponents to a .186 batting average and recorded
- Made one relief appearance with Triple-A Albuquerque, pitching a scoreless inning, in his last appearance of the season.
- · Pitched for the Salt River Rafters in the Arizona Fall League, recording a team-high three saves with a 2.25 ERA (8.0 IP, 2 ER) in eight relief appearances.

2016: Made 36 relief appearances for Double-A Hartford, going 0-1 with a 5.65 ERA (51.0 IP, 32 ER).

 Posted a 3.90 ERA (32.1 IP, 14 ER) in 22 first-half appearances and an 8.68 ERA (18.2 IP, 18 ER) in 14 appearances in the second-half.

2015: Appeared in 42 games across three levels, going 0-6 with a 4.34 ERA (64.1 IP, 31 ER).

- · Spent a majority of the season with Double-A New Britain, making 27 relief appearances and one start.
- · Had two separate, two-game stints with Triple-A Albuquerque, where he pitched 5.1 scoreless innings across four games.

2014: Was named a MiLB.com Organization All-Star in his first season as a full-time reliever.

- Made 41 relief appearances for High-A Modesto, going 2-2 with a 3.43 ERA (63.0 IP, 24 ER) while leading all Nuts pitchers with a 1.21 WHIP.
- Finished the season with Double-A Tulsa where he made two relief appearances and one start and went 0-1 with a 1.17 ERA (7.2 IP, I ER).

2013: In 32 combined appearances, including 15 starts, between Short-Season Tri-City and Low-A Asheville, went 6-9 with a 5.03 ERA (102.0 IP, 57 ER).

- Made 15 starts with Asheville to begin the season, going 1-9 with a 6.94 ERA (70.0 IP, 54 ER) before being transferred to Tri-City where he went 5-0 with a 0.81 ERA (22.1 IP, 2 ER) in 11 relief appearances.
- Transferred back to Asheville in August and posted a 0.93 ERA (9.2 IP, 1 ER) in six relief appearances.

PERSONAL: Shane Allen Broyles ... son of Allen and Sherry Broyles ... has one sister, Shelby ... resides in his hometown of Burleson, Texas during the offseason.

- Married to Bridgette Broyles ... they got married on New Year's Eve 2017.
- Attended Seminole State College in Oklahoma ... transferred to Texas Tech.
- · In the off-season enjoys going hunting, fishing and cooking.
- Twitter handle is @ShaneBro91.



(BROYLES, continued)

	BROYLES' CAREER RECORD																				
Year	Team	W	L	ERA	G	GS	CG	SHO	GF	sv	IP	Н	R	ER	HR	НВ	ВВ	IBB	so	WP	вк
2012	Tri-City	5	3	3.69	13	- 11	0	0	0	0	68.1	64	33	28	4	4	- 11	0	60	- 1	0
2013	Tri-City	5	0	0.81	- 11	0	0	0	2	0	22.2	9	2	2	0	- 1	8	0	38	0	0
	Asheville	- 1	9	6.21	21	15	0	0	- 1	0	79.2	101	64	55	- 11	3	32	0	65	7	0
2014	Modesto	2	2	3.43	41	0	0	0	-11	- 1	63.0	55	29	24	7	- 1	21	0	68	0	0
	Tulsa	0	- 1	1.17	3	- 1	0	0	0	0	7.2	5	- 1	- 1	0	0	- 1	0	5	0	0
2015	Modesto	0	0	5.60	10	- 1	0	0	0	0	17.2	21	- 11	- 11	- 1	- 1	6	0	28	- 1	0
	New Britain	0	6	4.35	28	- 1	0	0	-11	2	41.1	37	21	20	4	2	22	- 1	44	0	0
	Albuguerque	0	0	0.00	4	0	0	0	- 1	0	5.1	- 1	0	0	0	0	3	0	4	0	0
2016	Hartford	0	- 1	5.65	36	0	0	0	16	- 1	51.0	45	32	32	4	4	33	- 1	69	2	- 1
2017	Hartford	3	- 1	1.84	47	0	0	0	37	21	53.2	36	15	- 11	7	0	16	2	78	6	0
	Albuquerque	0	0	0.00	1	0	0	0	- 1	0	1.0	0	0	0	0	0	0	0	0	0	0
Mino	r League Totals	16	23	4.03	215	29	0	0	80	25	411.0	374	208	184	38	16	153	4	459	17	$\overline{}$

BROYLES' CAREER TRANSACTIONS

- 2012: Selected by Colorado in the 14th round of the First-Year Player Draft.

RYAN CASTELLANI

Right-Handed Pitcher / Non-Roster Invitee





CAREER HIGHLIGHTS

- Second Major League Spring Training in 2018
- Led the league in innings pitched and strikeouts in both 2016 with High-A Modesto and 2017 with Double-A Hartford
- Was a Baseball America High Class A All-Star as well as a Mid-Season All-Star with High-A Modesto
- Was named Pitcher of the Week in the California League for the week of May 8, 2016

2017: Spent the season with Double-A Hartford, and led the Eastern League with 157.1 innings pitched and 132 strikeouts.

- Overall, went 9-12 with a 4.81 ERA (157.1 IP, 84 ER) across 27 starts.
- · Pitched his first career complete-game shutout July 21 at Portland, allowing three hits with no walks and six strikeouts across seven innings.
- Was 4-5 with a 4.04 ERA (78.0 IP, 35 ER) in 13 starts at home, 5-7 with a 5.56 ERA (79.1 IP, 49 ER) in 14 starts on the road.

2016: Named the top prospect in the California League by Baseball America after spending the season with High-A Modesto, making 26 starts for the Nuts.

- Finished first in the California League in innings pitched (167.2) and strikeouts (142) and sixth in ERA (3.81).
- · Pitched his first career complete game July 30, holding San Jose to one run on four hits with two walks and six strikeouts.
- · Named Pitcher of the Week for the week of May 8 after holding Lake Elsinore to one hit and one walk over eight shutout innings with 10 strikeouts May 3.
- Recorded a career-high 11 strikeouts July 8 vs. Lake Elsinore (8.0 IP, 4 H, 2 R, 1 ER).

2015: Went 2-7 with a 4.45 ERA (113.1 IP, 56 ER) as a starter for Low-A Asheville.

- Went 0-4 with a 3.23 ERA (47.1 IP, 17 ER) in 13 first-half starts.
- Ranked the Rockies' 15th-best prospect by Baseball America following the 2015 season.

2014: Made 10 starts for Short-Season Tri-City in his first professional season, going 1-2 with a 3.65 ERA (37.0 IP, 15 ER).

• Ranked as the Rockies' 11th-best prospect by Baseball America following the 2014 season.

PERSONAL: Ryan Michael Castellani ... married to Christy ... resides in Scottsdale, Ariz. in the offseason.

- Attended high school at Brophy College Preparatory in Phoenix, Ariz.
- · Originally from Philadelphia ... his mother worked in the Philadelphia Phillies front office for 30 years.
- Enjoys spending time with his dogs and golfing in the offseason ... Twitter handle is @rcastellani26.

	CASTELLANI'S CAREER RECORD																				
Year	Team	W	L	ERA	G	GS	CG	SHO	GF	SV	IP	Н	R	ER	HR	HB	BB	IBB	SO	WP	BK
2014	Tri-City	- 1	2	3.65	10	10	0	0	0	0	37.0	35	20	15	2	4	9	0	25	- 1	0
2015	Asheville	2	7	4.45	27	27	0	0	0	0	113.1	134	71	56	5	4	29	0	94	4	0
2016	Modesto	7	8	3.81	26	26	- 1	0	0	0	167.2	156	79	71	8	4	50	0	142	13	2
2017	Hartford	9	12	4.81	27	27	- 1	- 1	0	0	157.1	163	94	84	16	12	47	0	132	13	- 1
Mino	r League Totals	19	29	4.28	90	90	2		0	0	475.I	488	264	226	31	24	135	0	393	31	3

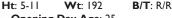
CASTELLANI'S CAREER TRANSACTIONS

2014: Selected by Colorado in the second round of the First-Year Player Draft.



DANIEL CASTRO

Infielder / Non-Roster Invitee



Opening Day Age: 25

Born: Nov. 14, 1992 in Guaymas, Sonora, Mexico

Major League Service: 0.139 Contract: Through 2018

Obtained: Signed as a Minor League free agent, November 16, 2017

TM



CAREER HIGHLIGHTS

- Was on the roster for Team Mexico in the 2017 World Baseball Classic
- · A member of his third Major League Spring Training, second with Colorado
- Named a 2017 MiLB Rawlings Gold Glove Award recipient as the shortstop for Triple-A Albuquerque
- Named a 2014 Arizona Fall League Rising Star as a member of the Peoria Javelinas
- A Mexican League Mid-Season All-Star in 2013 as a member of the Saraperos de Saltillo

MAJOR LEAGUE DEBUT

6/17/15 with ATL vs. BOS

FIRST ML HIT

6/17/15 with ATL vs. BOS (single, Junichi Tazawa)

FIRST ML HOME RUN

9/11/15 with ATL vs. NYM (Steven Matz)

2017: Spent the entire season with Triple-A Albuquerque where he was named a 2017 Rawlings Minor League Baseball Gold Glove Award recipient.

- Batted a Minor League career-high .306 (121-for-395) with 25 doubles, one triple, three home runs and 45 RBI.
- Led all Minor League shortstops with a .989 fielding percentage in 96 games ... led the Pacific Coast League with 435 total chances, 298 assists and turned 63 double plays.

2016: Split the season between Triple-A Gwinnett and Atlanta, appearing in a career-high 47 games with the Braves.

- · Across three stints with Atlanta, batted .200 (26-for-130) with eight runs, one double and seven RBI.
- · Stole his first career base April 20 vs. Los Angeles-NL.
- Recorded a career-high six-game hitting streak April 19-24, batting (10-for-28) over the streak.
- As a member of Triple-A Gwinnett, batted .257 (55-for-214) with 10 doubles, three home runs and 20 RBI.

2015: Made his Major League debut and recorded his first career hit June 17 vs. Boston as a pinch hitter.

- Batted .240 (23-for-96) with two doubles, one triple, two home runs, five RBI and three walks in 33 games with Atlanta.
- Recorded his first Major League home run on Sept. 11 vs. New York-NL off left-hander Steven Matz.
- · Split the season between Double-A, Triple-A and the Braves, appearing in a combined 145 games.
- Committed one error in 104 total chances at the Major League level.

2014: Began the season with High-A Lynchburg before being promoted to Double-A Mississippi.

- Batted .292 (75-for-257) with 16 doubles and 10 RBI over his 70 games with Lynchburg.
- In 51 games with Mississippi, batted .277 (48-for-173) with nine doubles, one triple, four home runs and 20 RBI.
- · Combined for a career-high 25 doubles between both levels of play.

2013: Played in the Mexican League with Saraperos de Saltillo and finished the season with High-A Lynchburg.

- In 80 games with Saltillo, batted .312 (88-for-282) with 38 RBI.
- Recorded the fifth-highest batting average with High-A Lynchburg, batting .284 (25-for-88) over 26 games.

2012: Spent the entire season with the Saltillo of the Mexican League.

• Batted .308 (34-for-117) in 60 games and led the team with three triples.



(CASTRO, continued)

2011: Played his second full season as a member of the DSL Braves, batting .195 (38-for-195).

- His 29 runs scored were tied for first on the club.
- Batted .228 (34-for-149) with seven doubles, one triple and 18 RBI in the first half of the season.

2010: Made 19 appearances with the DSL Braves in his first professional season.

PERSONAL: Daniel Alejandro Castro ... resides in Guaymas, Mexico in the offseason.

- · Was signed by Atlanta Braves scout Manuel Samaniego.
- · Instagram handle is @danycas33.

2016	HIGHS AND LOWS	CAREER
3, 2x, last: Sept. 28 vs. PHI	Hits	3, 6x, last: Sept. 28, 2016 vs. PHI
None	Home Runs	
3, Sept. 28 vs. PHI	RBI	
6, April 19-24	Hit Streak	6, April 19-24, 2016
I, 8x, last: June 8, 2016 at SD	Runs	3, Sept. 13, 2015 vs. NYM
I, April 21 vs. LAD	Doubles	
None	Triples	
3, 2x, last: Sept. 29 vs. PHI	Total Bases	
	Walks	
	Strikeouts	
	Stolen Bases	

	CASTRO'S CAREER RECORD																				
Year	Team	AVG	G	AB	R	Н	2B	3B	HR	RBI	SAC	SF	HBP	BB	IBB	SO	SB	CS	GIDP	OBP	SLG
2010	DSL Braves	.176	19	51	7	9	2	0	0	- 1	0	0	2	8	0	5	2	- 1	0	.311	.216
2011	DSL Braves	.195	55	195	29	38	7	- 1	0	18	10	2	4	22	0	25	10	9	4	.287	.241
2012	Saltillo (Mex.)	.291	60	117	22	34	3	3	3	18	6	0	0	3	0	19	0	- 1	6	.308	.444
2013	Saltillo (Mex.)	.312	80	282	49	88	15	3	8	38	18	3	0	13	0	36	6	0	6	.339	.472
	Lynchburg	.285	26	88	10	25	- 1	- 1	0	7	- 1	0	0	7	0	6	3	- 1	- 1	.337	.318
2014	Lynchburg	.292	70	257	33	75	16	3	- 1	34	10	- 1	- 1	10	0	20	7	4	8	.320	.389
	Mississippi	.277	51	173	23	48	9	- 1	4	20	0	- 1	- 1	5	0	18	2	- 1	5	.300	.410
2015	Mississippi	.389	23	90	17	35	5	0	0	10	3	- 1	0	4	0	8	4	2	- 1	.411	.444
	Gwinnett	.268	89	310	19	83	9	0	0	36	7	5	- 1	22	0	32	- 1	- 1	7	.314	.297
	ATLANTA	.240	33	96	14	23	2	- 1	2	5	- 1	0	0	3	0	15	0	0	4	.263	.344
2016	Gwinnett	.257	61	214	29	55	10	0	3	20	3	4	0	8	0	25	0	- 1	2	.279	.346
	ATLANTA	.200	47	130	8	26	- 1	0	0	7	2	0	0	7	- 1	24	- 1	- 1	4	.241	.208
2017	Albuquerque	.306	115	395	43	121	25	- 1	3	45	5	5	- 1	24	3	43	- 1	3	10	.344	.397
Mexic	an League Totals	.306	140	399	71	122	18	6	_11	56	24	3	0	16	0	55	6		12	.330	.464
Minor	League Totals	.276	509	1773	210	489	84	7	-11	191	39	19	10	110	3	182	30	23	38	.319	.350
Major	League Totals	.217	80	226	22	49	3	_1	2	12	3	0	0	10		39	1_		8	.250	.265

	CA	STR	lo's	CAF	REER	FIE	LD	ING		
Pos.	G	GS	INN	TC	РО	Α	Ε	DP	FPCT	
SS	30	22	204.0	98	27	71	0	20	1.000	
2B	28	22	199.2	115	47	68	0	20	1.000	
3B	14	6	73.I	20	7	12	- 1	4	.950	

CASTRO'S CAREER TRANSACTIONS

- 2009: Signed by Atlanta as a non-drafted international free agent, Aug. 10.
- 2016: Signed by Colorado as a Minor League free agent, Nov. 21.
- 2017: Signed by Colorado as a Minor League free agent, Nov. 16.



NOEL CUEVAS

Outfielder



Ht: 6-2 Wt: 223 B/T: R/R Opening Day Age: 26

Born: Oct. 2, 1991 in Camuy, P.R. Major League Service: 0.000

Contract: Through 2018

Obtained: Acquired via trade with Los Angeles-NL, Dec. 14, 2014

CAREER HIGHLIGHTS

- · Added to the Rockies' 40-man roster, Nov. 6, 2017
- Was a Pacific Coast League Mid-Season All-Star in 2017 with Triple-A Albuquerque
- Became the first of four Minor League players in 2017 to record 10 or more doubles, triples and home runs
- · In 2017, became the seventh player in Isotopes history to record at least 150 hits
- · In 2016, was named Eastern League Player of the Month for July
- Named a California League All-Star in 2013

2017: Played his first full season in Triple-A and was named a Mid-Season All-Star.

- Played a career-high 128 games and batted .312 (154-for-493) with 79 runs, 17 doubles, 12 triples, 15 home runs, 79 RBI, 25 walks and 102 strikeouts.
- Ranked second in the Pacific Coast League and led Albuquerque with 12 triples ... also led the Isotopes with 154 hits, the third-most in the PCL ... his .312 batting average ranked second on the Isotopes, and the 79 RBI and .487 slugging percentage ranked third.
- · Was the first of four Minor League players to record at least 10 doubles, triples and home runs.
- · Became the seventh player in Isotopes history to record at least 150 hits.
- · Named a Mid-Season All-Star for the first time at any level ... went I-for-I in the Triple-A All-Star Game.

2016: Played in 44 games with Triple-A Albuquerque, batting .234 (32-for-137) before being sent to Double-A Hartford where he played for the remainder of the season and batted .340 (66-for-194).

- Named Eastern League Player of the Month of July after batting .425 (37-for-87) with seven doubles, one triple, two home runs, 14 RBI, a .440 on base percentage and a .598 slugging percentage.
- Earned the Eastern League Player of the Week for the week of July 11-17, where he batted .692 (9-for-13) with one home run, three RBI, five runs scored, two walks and a .923 slugging percentage in four games.

2015: Appeared in 112 games with Double-A New Britain in his first season in the Rockies organization.

- His stolen base total of 31 was second to his career high of 38 from 2013.
- Was second in the Eastern League with 31 stolen bases, caught 12 times.
- · His 51 RBI were second on the club and he was in the top three on the club in runs, hits and doubles.

2014: Reached Dodgers' Double-A level for the first time, tying for third in the league with nine triples for Chattanooga.

Spent the season as the club's starting center fielder.

2013: Batted .284 (135-for-476) with 12 home runs, 66 RBI and 10 triples in 123 games for High-A Rancho Cucamonga.

- En route to a Cal League All-Star game selection, batted .306 (70-for-229) over 60 games in the first half ... hit .366 (34-for-93) in May with five doubles, five triples, three homers and 24 RBI in 26 games.
- Finished second on the team with 38 stolen bases and was tied for the team lead with 11 sacrifice flies.

2012: Had three stops in the Dodgers' Minor League system, and batted .340 (17-for-50) in 13 games to finish the year with Rookie Level Ogden.

- Began the year at Low-A Great Lakes, hitting .227 before being sidelined with a hand injury ... transferred to the Arizona League Dodgers, where he hit .295 (26-for-88) in 23 games before the promotion to the Pioneer League.
- Hit safely in 11 of 13 games with Ogden, including a five-hit performance Aug. 30.



(CUEVAS, continued)

2011: In his first full professional season, began the year with High-A Rancho Cucamonga, playing in 23 contests.

· Played in 60 games after transfer to Ogden, ranking third on the team with 29 extra-base hits.

2010: Played in only three games in the Arizona League after the Major League Baseball First-Year Player Draft.

PERSONAL: Noel A. Cuevas ... son of Noel Cuevas and Enid Bermudez, has two younger brothers, Christian and Ricardo ... resides in Camuy, Puerto Rico in the offseason.

- · Attended Montverde Academy in Montverde, Fla.
- · Played one collegiate season with Universidad Interamericana in Puerto Rico.
- · In his free time, he enjoys photography, the beach and mountain biking.
- · Twitter handle is @nolocuber.

					(CUE	VA:	s, c	AR	EER	REC	CO	RD								
Year	Team	AVG	G	AB	R	Н	2B	3B	HR	RBI	SAC	SF	HBP	ВВ	IBB	so	SB	CS	GIDP	OBP	SLG
2010	AZL Dodgers	.333	3	6	0	2	- 1	0	0	0	0	0	0	0	0	2	0	0	0	.333	.500
2011	Rancho Cucamonga	.220	23	91	- 11	20	4	- 1	0	- 11	0	0	0	4	0	17	2	2	3	.253	.286
	Ogden	.285	60	246	38	70	16	5	8	32	0	4	3	14	0	55	13	6	- 1	.326	.488
2012	Great Lakes	.227	40	150	14	34	5	2	2	18	- 1	- 1	4	8	0	25	7	- 1	3	.282	.327
	AZL Dodgers	.295	23	88	22	26	5	- 1	0	12	0	2	4	9	0	9	22	4	3	.379	.375
	Ogden	.340	13	50	15	17	4	- 1	0	8	0	2	- 1	7	0	6	6	2	- 1	.417	.460
2013	Rancho Cucamonga	.284	123	476	80	135	25	10	12	66	- 11	5	7	37	0	107	38	15	8	.341	.454
2014	Chattanooga	.231	131	425	50	98	12	9	7	44	12	- 1	2	31	- 1	92	6	3	10	.285	.351
2015	New Britain	.264	112	406	47	107	21	2	4	41	10	2	8	17	- 1	87	31	12	8	.305	.355
2016	Hartford	.340	50	194	28	66	14	3	2	27	5	3	- 1	6	- 1	27	4	4	0	.358	.474
	Albuquerque	.234	44	137	13	32	4	3	- 1	8	- 1	- 1	4	8	0	28	4	2	3	.293	.328
2017	Albuquerque	.312	128	493	79	154	17	12	15	79	- 1	2	7	25	3	102	16	3	22	.353	.487
Minor	League Totals	.276	750	2762	397	761	128	49	51	356	41	23	41	166	6	557	149	54	62	.324	.413

CUEVAS' CAREER TRANSACTIONS

- 2010: Selected by Los Angeles-NL in the 21st round of the First-Year Player Draft.
- 2014: Acquired by Colorado from Los Angeles-NL as the player to be named later in exchange for RHP Juan Nicasio, Dec. 14.

DAVID DAHL

Outfielder



It: 6-2 Wt: 190 B/T: L/R Opening Day Age: 23

Born: April I, 1994 in Birmingham, Ala.

Major League Service: 1.007
Contract: Through 2018
Obtained: Selected in the first

round (10th) in the 2012 First-Year Player Draft

CAREER HIGHLIGHTS

- In 2016, recorded a hit in each of his first 17 career games, tying the MLB record for the longest hitting streak to begin a career, set by the Cincinnati Reds' Chuck Aleno in 1941
- Started in center field for Team USA in the 2016 Futures Game in San Diego, going 0-for-2
- Prior to the 2016 season, was ranked the 39th-best prospect by Baseball America
- Limited to 73 games at Double-A New Britain in 2015 after suffering a lacerated spleen in an outfield collision
- Named MiLB.com Organization All-Star four times (2012, 2014-16)

MAJOR LEAGUE DEBUT

7/25/16 at BAL

FIRST ML HIT

7/25/16 at BAL (single, Yovani Gallardo)

FIRST ML HOME RUN

7/27/16 at BAL (Dylan Bundy)

2017: Appeared in only 19 total Minor League games, missing most of the season with a stress reaction in his ribcage.

- Began the season on the 10-day disabled list after suffering a stress reaction in his rib cage in Spring Training ...
 transferred to the 60-day disabled list on June 27 ... reinstated from the disabled list on July 17 and optioned
 to Albuquerque.
- Played in two rehab games with High-A Lancaster July 12-13, where he batted .429 (3-for-7) with one home run and two RBI.
- Played in 17 games for the Isotopes, batting .243 (17-for-70) with two doubles, two triples, two home runs and 14 RBI ... played in his last game of the season on July 31.

2016: Made his Major League debut in a start, July 25 at Baltimore, and recorded his first Major League hit in the seventh inning off Yovani Gallardo.

- Recorded a hit in each of his first 17 career games, tying the MLB record for longest hitting streak to begin a career (also: Cincinnati Reds' Chuck Aleno in 1941).
- His .315 batting average (70-for-222) tied Todd Helton (1998) for the highest by a Rockies rookie (min. 200 at-bats).
- Recorded at least one hit in 50 of 63 games overall, with 16 multi-hit games.
- Hit leadoff for the first time Aug. 19 and hit a home run in his first at-bat ... was the first Rockies player other than Charlie Blackmon to hit a leadoff home run since Dexter Fowler on June 2, 2013 vs. Los Angeles-NL.
- Started in center field for Team USA in the Futures Game in San Diego, going 0-for-2.
- Began the season with Double-A Hartford, where he was named a Mid-Season All-Star ... batted .278 (80-for-288) with 21 doubles, two triples, 13 home runs and 16 stolen bases.
- Promoted to Triple-A Albuquerque July 4, where he batted .484 (30-for-62) with six doubles, two triples, five home runs and 16 RBI in 16 games prior to having his contract selected by the Rockies.

2015: Spent a majority of the season with Double-A New Britain ... suffered a lacerated spleen May 28 after an on-field collision and underwent surgery immediately thereafter.

- Played six rehab games with Short-Season Boise July 6-15, and batted .125 (3-for-24) with a double and an RBI.
- Returned to New Britain and hit .292 (31-for-106) with nine doubles, one triple, three home runs, eight RBI and eight stolen bases over the remainder of the season.

2014: Split the season between Low-A Asheville and High-A Modesto, hitting a combined .299 (153-for-512) across both levels.

 Named a Mid-Season and Post-Season All-Star in the South Atlantic League, a Baseball America Low Class A All-Star, as well as MiLB.com Organization All-Star.



(DAHL, continued)

- Finished in the top 10 in the South Atlantic League in both batting average (.309) and slugging percentage (.500).
- Recorded double-digit home run and stolen base totals in a single season for the first time in his career.
- After the season, was ranked the 22nd overall prospect in baseball by Baseball America, and the top prospect in the Rockies organization.

2013: Appeared in 10 games for Low-A Asheville before missing the remainder of the season with a hamstring injury.

- Following the season, was ranked the Rockies' sixth-best prospect by Baseball America.
- · Named the "Best Hitter for Average" in the Rockies system by Baseball America.
- Ranked as the number 71 overall prospect in baseball by MLB.com.

2012: In his first professional season, led the Pioneer League in batting average (106-for-280, .379), slugging percentage (.625) and OPS (1.048).

- Ranked second in triples (10), tied for second in runs (62) and doubles (22) and tied for fourth in RBI (57).
- Named the Pioneer League Player of the Year and a Pioneer League Post-Season All-Star ... named to the Topps Short Season All-Star Team, and was named MiLB.com Organization All-Star.
- Named the second-best Rockies prospect by Baseball America.

PERSONAL: David Martin Dahl, son of Mike and Kelli, has a younger brother, Justin ... he resides in Scottsdale, Ariz., in the offseason.

- Attended Oak Mountain High in Birmingham, Ala. ... committed to Auburn University prior to draft.
- Won a gold medal in the Pan American Games as a member of Team USA when he was a senior in high school.
- Favorite baseball memory was winning a championship with Low-A Asheville.
- Enjoys watching Netflix in his spare time.
- Twitter handle is @ddahl21.

HIGHS A	AND LOWS
Hits	
Home Runs	
RBI	
Hit Streak	
Runs	
Doubles	2, 2x, last: Aug. 27, 2016 at WAS
Total Bases	
Walks	
Strikeouts	
Stolen Bases	2, 2x, last: Aug. 31, 2016 vs. LAD

						DA	HĽ	S C	ARE	ER	REC	OF	RD								
Year	Team	AVG	G	AB	R	Н	2B	3B	HR	RBI	SAC	SF	НВР	вв	IBB	so	SB	cs	GIDP	ОВР	SLG
2012	Grand Junction	.379	67	280	62	106	22	10	9	57	- 1	2	2	21	3	42	12	7	4	.423	.625
2013	Asheville	.275	10	40	9	- 11	4	- 1	0	7	0	0	0	2	0	8	2	0	0	.310	.425
2014	Modesto	.267	29	120	14	32	8	2	4	14	0	0	0	5	0	27	3	0	0	.296	.467
	Asheville	.309	90	392	69	121	33	6	10	41	4	2	- 1	23	0	65	18	5	4	.347	.500
2015	Boise	.125	6	24	- 1	3	- 1	0	0	- 1	0	0	0	0	0	9	0	0	0	.125	.167
	New Britain	.278	73	288	46	80	16	3	6	24	3	0	0	- 11	0	72	22	7	- 1	.304	.417
2016	Hartford	.278	76	288	53	80	21	2	13	45	2	- 1	2	39	- 1	85	16	5	- 1	.367	.500
	Albuquerque	.484	16	62	17	30	6	2	5	16	0	0	0	6	- 1	- 11	- 1	2	- 1	.529	.887
	COLORADO	.315	63	222	42	70	12	4	7	24	0	0	0	15	0	59	5	0	3	.359	.500
2017	Lancaster	.429	2	7	2	3	0	0	- 1	2	0	0	0	- 1	0	- 1	0	0	0	.500	.857
	Albuquerque	.243	17	70	12	17	2	2	2	14	- 1	0	0	3	0	17	- 1	- 1	- 1	274	.414
Minor	League Totals	.307	386	1571	285	483	113	28	50	221	- 11	5	5	111	5	337	75	27	12	.354	.511
Major	League Totals	.315	63	222	42	70	12	4	7	24	0	0	0	15	0	59	5	0	3	.359	.500

		DA	HL'S C	ARE	ER F	IELD	ING			
POS.	G	GS	INN	TC	PO	Α	Е	DP	PCT	
LF	54	46	423.0	70	65	3	2	0	.971	
CF	6	5	45.0	- 11	10	- 1	0	0	1.000	
RF	4	- 1	13.1	4	4	0	0	0	1.000	

DAHL'S CAREER TRANSACTIONS

- 2012: Selected by Colorado in the first round (10th overall) of the First-Year Player Draft.
- 2017: Placed on the 10-day disabled list (stress reaction in ribcage), April 2; transferred to 60-day disabled list (stress reaction in ribcage), June 27; sent to Minors for rehabilitation (Lancaster), July 12; reinstated from 60-day disabled list and optioned to Minors (Albuquerque), July 19.



WADE **DAVIS**

Right-Handed Pitcher



B/T: R/R

Born: Sept. 7, 1985 in Lake Wales, Fla.

Major League Service: 8.032 Contract: Through 2020

Obtained: Signed as a Major League

free agent, Dec. 29, 2017

CAREER HIGHLIGHTS

- · Has made three consecutive All-Star teams, twice with the American League in 2015 and 2016, and once with the National League in 2017
- Over the past two seasons, ranks ninth in the Major Leagues with 59 saves and second with a 93.7 save percentage (59 saves, 63 opportunities)
- · Since becoming a full-time reliever in 2014, has gone 23-6 with 79 saves in 87 opportunities with a 1.45 ERA (241.1 IP, 39 ER)
- · Since 2014, leads all qualified Major League relievers in ERA, ranks fourth with 0.34 home runs allowed per nine innings and ranks sixth with a .169 opponent batting average
- In 2014 and 2015, became the first pitcher in Major League history to record consecutive seasons with an ERA of 1.00 or lower ... finished eighth in American League Cy Young voting in 2014 and sixth in Cy Young voting in 2015
- · In 28 career postseason appearances, has gone 4-0 with eight saves in eight opportunities and a 1.40 ERA (38.2 IP, 6 ER)
- Struck out the final batter of the 2015 World Series to clinch the title for Kansas City

MAJOR LEAGUE DEBUT

9/6/09 with TB vs. DET

FIRST ML WIN

9/17/09 with TB at BAL

FIRST ML SAVE

9/5/14 with KC at NYY

2017: Was named a National League All-Star in his only season with the Chicago Cubs.

- Went 4-2 with 32 saves and a 2.30 ERA (58.2 IP, 15 ER), 28 walks and 79 strikeouts.
- Converted a Cubs franchise-record 32 consecutive saves from the beginning of the season through Sept. 19, the ninth-longest saves streak to begin a season in Major League history ... suffered his only blown save of the season and took the loss in the Cubs' extra-inning defeat at Milwaukee on Sept. 23.
- Struck out 12.12 batters per nine innings, the second-highest rate of his career (highest: 13.63, 2014) and the 10th-highest rate among National League relievers.
- · Limited opponents to a .186 batting average, the seventh-lowest by an NL reliever ... recorded a 28.0 soft contact percentage according to Fangraphs, the third-highest rate among all NL relievers.
- · Was selected to the NL All-Star team by the player vote and allowed one run in one inning pitched in the All-Star Game in Miami ... went 2-0 with 16 saves and a 1.80 ERA (30.0 IP, 6 ER) in 31 games in the first half
- · Did not allow a run over his first 15 outings (14.1 IP) and did not allow an earned run over his first 18 outings (17.1 IP) ... the 18 outings without an earned run was the longest stretch by a Cubs pitcher to begin a season since Les Lancaster in 1989 (20 outings).
- Pitched 1.1 innings on Sept. 15 vs. St. Louis, snapping a streak of 215 consecutive appearances of 1.0 IP or fewer ... was the fifth-longest streak in MLB since at least 1913.
- Made five postseason appearances, recording four saves in four opportunities with a 4.26 ERA (6.1 IP, 3 ER) ... recorded two multi-inning saves, Game 5 of the Division Series at Washington and Game 4 of the League Championship Series vs. Los Angeles-NL.

2016: In his final season with the Royals, was named to his second career All-Star team and recorded a career-high 27 saves in 30 chances.

- Had two stints on the 15-day disabled list, July 1-16 (right forearm strain) and July 28-Sept. 2 (right flexor) strain).
- Posted a 1.87 ERA (43.1 IP, 9 ER), the sixth-lowest among American League relievers (min. 40.0 IP).
- Did not allow a home run in 43.1 innings pitched.



(DAVIS, continued)

- The Royals went 39-6 (.867) in his 45 appearances ... five of those six losses occurred when he entered with the team already trailing.
- Pitched three-straight days, June 11-13, recording two saves ... was the seventh time he pitched three straight
 days, the first time since June 7-9, 2015 (also did it five times in 2014).
- Suffered his only loss on Sept. 2 vs. Detroit, his first game back from his second DL stint ... snapped a stretch
 of 81-striaght appearances without a loss, tied for the fifth-longest streak in Royals history.

2015: Was named to his first career All-Star team and helped the Royals to a World Series title.

- Served as both a setup man and the closer due to injuries to Greg Holland ... went 8-1 with a 0.94 ERA (67.1 IP, 7 ER) with 17 saves in 18 opportunities.
- Led all relievers with a 0.94 ERA (67.1 IP, 7 ER), the lowest in Royals history by a reliever and the 12th-lowest ERA by a reliever in MLB history (min. 50 IP).
- Also led all relief pitchers in opponent batting average (.144) and was second in WHIP (0.79).
- Did not allow a run over his first 22 outings, April 6-May 31, while posting a 0.46 ERA (39.0 IP, 2 ER) before
 the All-Star break ... the 0.46 ERA was the lowest before the break since Brendan Donnelly posted a 0.38
 ERA in the first half of 2003 (min. 35 IP).
- Pitched a scoreless eighth inning with two strikeouts in the All-Star Game in Cincinnati.
- Had his club record streak of 125.2 innings without allowing a home run snapped on Aug. I at Toronto (Jose Bautista), his first home run allowed since Aug. 23, 2013, the date of his last start.
- Made eight postseason appearances, going 1-0 with four saves in four opportunities in 10.2 scoreless innings
 ... recorded two-inning saves in Game 4 of the ALDS at Houston and Game 4 of the World Series at New
 York-NL ... struck out the final batter of the World Series, clinching Game 5.

2014: Led all Major League relievers with a 1.00 ERA (72.0 IP, 8 ER) and was named the MLB.com Setup Man of the Year.

- Established several Royals all-time pitching marks, totaling the most strikeouts (109) and holds (33) by a reliever in Kansas City franchise history.
- · His nine wins were the most among AL relievers and the most by a Royals relief pitcher since 2000.
- Held opponents to a .151 batting average, a .229 on-base percentage and a .179 slugging percentage.
- Did not allow a run in 33-straight games (31.2 IP) from June 27-Sept. 15 ... allowed 17 hits and six walks over that span while striking out 42.
- · Recorded his first professional save, Sept. 5 at Yankee Stadium.

2013: Spent most of his first season with the Royals in the starting rotation before transitioning to the bullpen in late August.

- Was 6-10 with a 5.67 ERA (125.1 IP, 79 ER) in 24 starts ... allowed six earned runs or more in six starts.
- In seven relief appearances to finish the season, went 2-1 with a 0.90 ERA (10.0 IP, 1 ER).

2012: In his last season with Tampa Bay, and his first season used exclusively out of the bullpen, went 3-0 with a 2.43 ERA (70.1 IP, 19 ER) in 54 appearances.

- Tied for fourth among AL relievers with 87 strikeouts and led all relievers with 11.1 strikeouts per nine innings (min. 70 IP) ... struck out the side 10 times, second-most in the Majors behind Atlanta's Craig Kimbrel (17).
- Traded to the Royals on Dec. 9 with RHP James Shields and a player to be named later (Elliot Johnson) in exchange for RHP Jake Odorizzi, OF Wil Myers, LHP Mike Montgomery and INF Patrick Leonard.

2011: Made 29 starts for Tampa Bay, going 11-10 with a 4.45 ERA (184.0 IP, 91ER).

- Made a pair of scoreless relief appearances in the ALDS vs. Texas, pitching out of the bullpen for the first time
 in his professional career.
- Pitched his second career complete game, Sept. 9 vs. Boston.
- Placed on the disabled list with a right forearm strain on July 7, 2011 and was reinstated on July 22.

2010: Led American League rookies with 12 wins, finishing fourth in Rookie of the Year voting.

Compiled a seven-game winning streak from July 8-Sept. 11.

2009: Made his Major League debut as a September call-up, going 2-2 with a 3.72 ERA (36.1 IP, 15 ER).

- Made his debut on Sept. 6 vs. Detroit, one day before his 24th birthday ... pitched seven innings and allowed one
 run on three hits with one walk and nine strikeouts in a no-decision.
- On Sept. 17 at Baltimore, his third start, pitched a complete-game, four-hit shutout for his first Major League
 win ... was the first pitcher to throw a nine-inning complete-game shutout in his third Major League game or
 sooner since Boston's Clay Buchholz's no-hitter on Sept. I, 2007 vs. Baltimore in his second game ... was the
 first pitcher to throw a complete-game shutout with 10-plus strikeouts in his first win since California's Tim
 Fortugno on July 25, 1992 vs. Detroit.

2008: Split the season between Double-A Montgomery and Triple-A Durham, combining to go 13-8 with a 3.47 ERA (160.2 IP, 62 ER).

- Named a Southern League Mid-Season All-Star and started the Southern League All-Star Game.
- Named the Rays #3 prospect after the season by Baseball America.



(DAVIS, continued)

2007: Selected as the Rays Minor League Pitcher of the Year after going a combined 10-3 with a 2.50 ERA (158.1 IP, 44 ER) in 27 starts between High-A Vero Beach and Double-A Montgomery.

- · His 169 strikeouts were second-most in the organization and the seventh-most in the Minor Leagues.
- Pitched his second career no-hitter, May 4 at Jupiter, striking out six in the seven inning victory.
- Named the Rays #4 prospect and the #17 prospect in baseball by Baseball America following the season.

2006: Finished second in the Midwest League and the Rays organization with 165 strikeouts while pitching for Low-A Southwest Michigan.

• Pitched a 7.0 inning no-hitter on Aug. 31 against Beloit.

AVG

.000 29 п 0 0 0 0 O 0 0 0 0 0 0 0 0 0 0

Year Team 2010 TAMPA BAY

2011 TAMPA BAY

2012 TAMPA BAY

2013 KANSAS CITY

Major League Totals

AB

2005: Spent the season with Short-Season Hudson Valley, going 7-4 with a 2.72 ERA (86.0 IP, 26 ER).

Named Hudson Valley's Pitcher of the Year after leading the staff in ERA, second-lowest among Rays Minor Leaguers ... led the league with 97 strikeouts and finished seventh in ERA.

2004: In his first professional season, led the Princeton Rays with 13 starts and 57.2 innings pitched.

PERSONAL: Wade Allen Davis ... resides in Hudson Valley, N.Y., during the offseason with his wife, Katelyn, daughter, Sully, and son, Ty.

- He and his wife, Katelyn, are very involved with and support Warriors' Ascent, a program which helps Veterans and First Responders overcome the feelings of isolation, anger and hopelessness through evidence-based healing
- Attended Lake Wales High School in Lake Wales, Fla., and was committed to the University of Florida before signing with the Rays in 2004.
- His second cousin is two-time All-Star Jody Davis (1981-88 Cubs; 1988-90 Braves)
- The family has two German shepherds, Charlie and Ruth, that travel with them to every city they go to.


2017	HIGHS AND LOWS	CAREER
I.2, Sept. 21 at MIL	Most IP	
None	Low-hit CG	4, Sept. 17, 2009 at BAL
3, Sept. 23 at MIL	Runs	
3, Sept. 23 at MIL	ER	
4, Aug. 3 vs. ARI	Hits	
2, 2x, last: Sept. 23 at MIL	HRs	3, July 3, 2010 at MIN
2, 6x, last: Sept. 10 vs. MIL	Walks	
4, Sept. 21 at MIL	Strikeouts	
None	10+ Strikeout Games	
2, 2x, last: Aug. 16-Sept. 21	Win Streak	7, 2x, last: June 7, 2015-April 10, 2016
		5, June 4-27, 2010
•	, and the second se	•

							DA'	VIS	CA	REE	R RE	COF	RD								
Year	Team	w	L	ERA	G	GS	CG	SHO	GF	sv	IP	н	R	ER	HR	НВ	ВВ	IBB	so	WP	вк
2004	Princeton	3	5	6.09	13	13	0	0	0	0	57.2	71	46	39	8	2	19	0	38	3	0
2005	Hudson Valley	7	4	2.72	15	15	0	0	0	0	86.0	75	35	26	5	5	23	0	97	3	0
2006	SW Michigan	7	12	3.02	27	27	- 1	0	0	0	146.0	124	61	49	5	8	64	0	165	4	- 1
2007	Vero Beach	3	0	1.84	13	13	- 1	- 1	0	0	78.1	54	20	16	5	4	21	0	88	4	0
	Montgomery	7	3	3.15	14	14	0	0	0	0	80.0	74	37	28	3	4	30	0	81	5	0
2008	Montgomery	9	6	3.85	19	19	0	0	0	0	107.2	104	49	46	7	9	42	- 1	81	4	0
	Durham	4	2	2.72	9	9	0	0	0	0	53.0	39	16	16	5	4	24	- 1	55	0	0
2009	Durham	10	8	3.40	28	28	0	0	0	0	158.2	139	71	60	14	6	60	- 1	140	7	0
	TAMPA BAY	2	2	3.72	6	6	- 1	- 1	0	0	36.1	33	19	15	2	0	13	- 1	36	- 1	0
2010	TAMPA BAY	12	10	4.07	29	29	0	0	0	0	168.0	165	77	76	24	5	62	2	113	4	0
2011	TAMPA BAY	11	10	4.45	29	29	- 1	0	0	0	184.0	190	96	91	23	8	63	1	105	6	0
2012	TAMPA BAY	3	0	2.43	54	0	0	0	15	0	70.1	48	20	19	5	0	29	2	87	2	0
2013	Wilmington	0	0	0.00	- 1	0	0	0	0	0	2.0	- 1	0	0	0	0	0	0	5	- 1	0
	KANSAS CITY	8	11	5.32	31	24	0	0	2	0	135.1	169	89	80	15	4	58	2	114	7	0
2014	KANSAS CITY	9	2	1.00	71	0	0	0	-11	3	72.0	38	8	8	0	3	23	0	109	- 1	0
2015	KANSAS CITY	8	1.0	0.94	69	0	0	0	24	17	67.1	33	8	7	3	0	20	1	78	- 1	0
2016	AZL Royals	0	0	0.00	- 1	0	0	0	0	0	1.0	- 1	0	0	0	0	0	0	- 1	0	0
	Omaha	0	0	0.00	2	0	0	0	0	0	2.0	2	0	0	0	0	0	0	3	0	0
	KANSAS CITY	2	i.	1.87	45	0	0	0	40	27	43.1	33	9	9	0	3	16	0	47	4	0
2017	CHICAGO-NL	4	2	2.30	59	0	0	0	56	32	58.2	39	16	15	6	3	28	- 1	79	7	0
Minor	League Totals	50	40	3.26	142	138	2	ī	0	0	772.1	684	335	280	52	42	283	3	754	31	T
	League Totals		39	3.45	393	88	2	- 1	148	79	835.1	748	342	320	78	26	312	10	768	33	0

HR

in the first walk-off win in franchise history.

2B 3B



SF HBP BB IBB

so

CS

SB

RBI SAC

.000 .000

GIDP OBP SLG

(DAVIS, continued)

						DAV	S' (CAR	EER	POS	TSE	EAS	ON I	REC	0	RD							
Year	Series	Team	Орр	W	L	ERA	G	GS	CG	SHO	GF	SV	IP	Н	R	ER	HR	НВ	BB	IBB	so	WP	ВК
2010	ALDS	TB	TEX	-1	0	3.60	- 1	- 1	0	0	0	0	5	7	2	2	- 1	0	3	0	7	0	0
2011	ALDS	TB	TEX	0	0	0.00	2	0	0	0	2	0	2.1	- 1	0	0	0	0	- 1	0	- 1	0	0
2014	ALWC	KC	OAK	0	0	0.00	-1	0	0	0	0	0	- 1	0	0	0	0	0	0	0	- 1	0	0
	ALDS	KC	LAA	0	0	2.70	3	0	0	0	0	0	3.1	3	- 1	- 1	0	0	2	0	3	- 1	0
	ALCS	KC	BAL	2	0	0.00	4	0	0	0	0	0	5	2	0	0	0	0	0	0	6	0	0
	WS	KC	SF	0	0	0.00	4	0	0	0	- 1	0	5	3	-1	0	0	0	0	0	10	0	0
2015	ALDS	KC	HOU	0	0	0.00	3	0	0	0	3	2	4	- 1	0	0	0	0	- 1	0	5	0	0
	ALCS	KC	TOR	- 1	0	0.00	2	0	0	0	2	- 1	2.2	2	0	0	0	0	2	0	5	- 1	0
	WS	KC	NYM	0	0	0.00	3	0	0	0	2	- 1	4	3	0	0	0	0	0	0	8	0	0
2017	NLDS	CHC	WAS	0	0	4.15	4	0	0	0	3	3	4.1	4	2	2	- 1	0	3	0	5	0	0
	NLCS	CHC	LAD	0	0	4.50	- 1	0	0	0	- 1	- 1	2	- 1	1	- 1	- 1	0	3	0	3	0	0
Posts	eason To	tals		4	0	1.40	28	- 1	0	0	14	8	38.2	27	7	6	3	0	15	0	54	2	0

					DAVI	S' (CAR	EE	RAL	L-S	ΓAR	STAF	R G	AME	RE	COF	RD					
Year	Team	V	/	L	ERA	G	GS	CG	SHO	GF	SV	IP	н	R	ER	HR	НВ	ВВ	IBB	so	WP	ВК
2015	AL	(0	0	0.00	- 1	0	0	0	0	0	1.0	- 1	0	0	0	0	0	0	2	0	0
2016	AL		D	ID N	NOT PITO	CH	-	-	-	-	-	-	-	-	-	-	-	-	-	-	-	-
2017	NL		0	1	9.00	- 1	0	0	0	- 1	0	1.0	2	- 1	- 1	- 1	0	0	0	- 1	0	0
ASG.	Totals	(0	1	4.50	2	0	0	0	- 1	0	2.0	3	ı	- 1	ı	0	0	0	3	0	0

	D	ΑV	IS' C	ARE	ER I	-IEL		IG	
Pos.	G	GS	INN	TC	РО	Α	Е	DP	PCT
Р	393	88	835.I	149	66	77	6	-11	.960

DAVIS' CAREER TRANSACTIONS

- 2004: Selected by Tampa Bay in the third round of the First-Year Player Draft.
- 2010: Placed on the 15-day disabled list (strained right shoulder), Aug. 10; reinstated from the disabled list, Aug.
 24
- 2011: Placed on the 15-day disabled list (strained right forearm), July 7; reinstated from the disabled list, July 22.
- 2012: Acquired by Kansas City from Tampa Bay along with RHP James Shields and a player to be named later (Elliot Johnson) in exchange for RHP Jake Odorizzi, OF Wil Myers, LHP Mike Montgomery and INF Patrick Leonard.
- 2013: Placed on the paternity list, July 11; reinstated July 14 ... placed on the bereavement list, Aug. 4; reinstated from the disabled list, Aug. 11.
- 2016: Placed on the 15-day disabled list (right forearm strain), July 5; reinstated from the disabled list, July 16 ... placed on the 15-day disabled list (right flexor strain), July 31; sent to Minors for rehabilitation (AZL Royals, Omaha), Aug. 24; reinstated from the disabled list, Sept. 2 ... acquired by Chicago-NL from Kansas City in exchange for OF Jorge Soler, Dec. 7.
- 2017: Placed on the paternity list, June 5; reinstated June 6 ... signed by Colorado to a three-year contract as a Major League free agent, Dec. 29.

CAREER AWARDS	
All-Star	2015 (AL) 2016 (AL)
	2017 (NL)
MLB Esurance "Top Performer, Postseason"	2015
MLB.com Setup Man of the Year (GIBBY)	2014
American League Rookie of the Month	July, 2010

Player	ERA
.Wade Davis	1.45
2. Zach Britton	1.61
.Andrew Miller	1.72
.Aroldis Chapman	2.05
. Kenley Jansen	2.05

YONATHAN DAZA

Outfielder



Wt: 209 **B/T**: R/R

Born: Feb. 28, 1994 in Maracay, Venezuela

Major League Service: 0.000

Contract: Through 2018 Obtained: Signed as a non-drafted international free agent,

Oct. 20, 2010

Pronunciation: YONE-a-ton DAH-za

CAREER HIGHLIGHTS

- First Major League Spring Training in 2018 ... added to the 40-man roster, Nov. 20, 2017
- In 2017, led the California League with a .341 batting average and 177 hits
- Two-time MiLB.com Organization All-Star (2014, 2017) ... Cal League Post-Season All-Star in 2017
- Named a Mid-Season and Post-Season All-Star while with Low-A Asheville in 2016

2017: Spent the whole season with High-A Lancaster where he led the California League in batting average (.341) and hits (177).

- Reached career highs in games, at-bats, runs, hits, triples, RBI, walks and stolen bases.
- Was named a MiLB.com Organization All-Star and California League Post-Season All-Star.
- · Recorded a career-high six hits on June 23 vs. Rancho Cucamonga, the first Lancaster player with six hits since Willie Bloomquist on April 1, 2000.
- Appeared in 19 games with the Salt River Rafters in the Arizona Fall League and batted .318 (21-for-66) with two doubles, one triple and six RBI ... stole II bases, second-most in the league.

2016: Played in 116 games with Low-A Asheville and was named a South Atlantic League Mid-Season and Post-Season All-Star.

- · Was third in the SAL league in batting average, second in hits and fourth in doubles.
- Played in six games with High-A Modesto after being promoted on Aug. 26 and batted .242 (8-for-33).

2015: Began the season with Short-Season Boise before being promoted to Low-A Asheville.

- Was named Offensive Player of the Week for Short-Season Boise in the Northwest League for the week ending July 5, after stringing together six consecutive multi-hit games June 28-July 3.
- In 86 combined games, batted .325 (106-for-326) with 20 doubles, six triples, three home runs and 53 RBI.

2014: Was named a MiLB.com Organization All-Star after batting .370 with Rookie Level Grand Junction.

- Led Grand Junction in hits (71), average (.370) and stolen bases (19).
- His .370 (71-for-192) batting average was also second-best in the Pioneer League.

2013: Appeared in 53 games in his third season with the DSL Rockies.

Batted .291 (55-for-189) tied for the third-highest batting average on the team.

2012: Played in a career-high 53 games with the DSL Rockies, the second-most on the team.

Played 51 of his 53 games in the outfield, 43 coming in left field.

2011: Was the primary left fielder in his first professional season with the DSL Rockies.

Batted .231 (31-for-134) with 19 runs, six doubles, three triples and 14 RBI in 49 games.

PERSONAL: Yonathan Daza, son of Jose Francisco and Maritza Daza ... resides in his hometown of Caña de Azucar in Maracay, Venezuela during the offseason.

- Has two sisters, Jany Daza and Yenny Daza, and one brother, Jose Daza.
- · Graduated from Pedro Jose Muguerza High School.
- Started playing baseball at the age of eight years old.
- · Enjoys playing video games on his PlayStation and going to the beach with his family.
- · Favorite movie is League of Justice.



(DAZA, continued)

						DA	ZA'	s C	ARE	ER	REC	OF	RD							
Year	Team	AVG	G	AB	R	н	2B	3B	HR	RBI	SAC	SF	НВР	вв	IBB	so	SB	cs	GIDP	OBP SLG
2011	DSL Rockies	.231	49	134	19	31	6	- 1	0	14	4	0	6	12	0	16	8	5	4	.322 .291
2012	DSL Rockies	.213	53	150	22	32	3	- 1	- 1	10	6	0	7	5	0	22	3	2	- 1	.272 .267
2013	DSL Rockies	.291	53	189	26	55	- 11	- 1	- 1	28	7	- 1	7	9	0	19	6	3	- 1	.345 .376
2014	Grand Junction	.370	47	192	38	71	- 11	0	4	35	- 1	0	4	-11	0	25	19	7	4	.415 .490
2015	Boise	.418	16	67	18	28	7	2	2	14	0	0	- 1	4	0	- 11	4	2	- 1	.458 .672
	Asheville	.301	70	259	27	78	13	4	- 1	39	7	- 1	6	6	0	36	6	11	6	.331 .394
2016	Asheville	.307	119	475	63	146	35	2	3	58	14	2	2	23	- 1	78	2	7	9	.341 .408
	Modesto	.242	8	33	- 1	8	2	0	0	3	0	0	2	- 1	0	7	- 1	- 1	0	.306 .303
2017	Lancaster	.341	125	519	93	177	34	- 11	3	87	5	10	5	30	- 1	88	31	8	8	.376 .466
Minor	League Totals	.310	540	2018	307	626	122	22	15	288	44	14	40	101	2	302	80	47	34	.353 .415

DAZA'S CAREER TRANSACTIONS

– 2010: Signed by Colorado as a non-drafted, international free agent, Oct. 20.

IAN DESMOND

Outfielder/Infielder



Ht: 6-3 Wt: 215 B/T: R/R Opening Day Age: 32

Born: Sept. 20, 1985 in Sarasota, Fla.

Major League Service: 8.027

Contract: Through 2021

Obtained: Signed as a Major League

free agent, Dec. 13, 2016

CAREER HIGHLIGHTS

- Was an All-Star for the second time in his career in 2016 (also: 2012 with Washington)
- Converted to a full-time outfielder in 2016 with Texas after making 889 starts at shortstop and five at second base with the Nationals
- Won three consecutive Silver Slugger awards from 2012-14, and has won the MLB Player's Alumni Association Heart and Hustle Award five times in his career (2011, 2013-15 with Washington; 2016 with Texas)
- Was a member of the final draft class of the Montreal Expos, having been selected in the third round
 of the 2004 First-Year Player Draft

MAJOR LEAGUE DEBUT

9/10/09 with WAS vs. PHI

FIRST ML HIT

9/10/09 vs. PHI (double, Joe Blanton)

FIRST ML HOME RUN

9/10/09 vs. PHI (Joe Blanton)

2017: Signed a five-year contract with Colorado on Dec. 13, 2016 ... appeared in 95 games, his fewest since his rookie season in 2009 after landing on the disabled list three separate times.

- Fractured his left hand in a Spring Training game and was reinstated on April 30 at Arizona, his first stint on the disabled list since 2012 ... went 1-for-5 in his Rockies debut that night.
- Had two separate stints on the disabled list with a right calf strain: July 3-16 and July 28-Aug. 28.
- Led the Rockies with 15 stolen bases ... was caught stealing four times for a 78.9 stolen base percentage.
- Started 64 games in left field, 22 games at first base, one game in center field and one game at shortstop ...
 made his first career start at first base on May 2 at San Diego, and made his one start at shortstop on Sept. 4
 vs. San Francisco, his first start at shortstop since Oct. 4, 2015.
- Four of his seven home runs came at Petco Park, including his third career multi-home run game on May 3 and his third career grand slam on June 3.

2016: Signed a one-year contract with the Texas Rangers and converted to outfield after spending parts of seven Major League seasons as a shortstop ... was selected as an All-Star for the second time in his career.

- Set career highs in at-bats (625), runs (107), hits (178) and total bases (279).
- Became just the fifth player in Rangers history to record at least 100 runs, 20 home runs, 80 RBI and 20 stolen bases in a single season, joining Rafael Palmeiro (1993), Ivan Rodriguez (1999), Alfonso Soriano (2005) and Ian Kinsler (2009).
- Batted .322 (113-for-351) with 65 runs, 22 doubles, two triples, 15 home runs, 55 RBI, 28 walks, 94 strikeouts
 and 15 stolen bases in 89 first-half games en route to his second career All-Star selection ... reached on a
 fielder's choice in his one plate appearance at the All-Star game in San Diego.
- Stole home plate for the second time in his career, Sept. 3 vs. Houston.

2015: Batted .233 (136-for-583) with 19 home runs and 62 RBI with Washington ... at the time of his departure from the Nationals organization, was the one remaining player in the system drafted as a Montreal Expo.

- Became just the second player since the franchise moved to Washington, D.C., to reach the 100-home run plateau, July 23 at Pittsburgh (also: Ryan Zimmerman).
- · Recorded 34 multi-hit games, which ranked third on the Nationals.
- · On Aug. 10 at Los Angeles-NL, recorded his second career multi-home run game.



(DESMOND, continued)

2014: Won his third consecutive Silver Slugger after batting .255 (151-for-593) with 24 home runs and 91 RBI.

- Recorded his third consecutive season of 20 or more home runs and 20 or more stolen bases ... was the third shortstop in Major League history to record three or more such seasons (Hanley Ramirez, Jimmy Rollins).
 - Set career highs in RBI (91) and walks (46).
- Recorded 15 game-winning RBI, which was the most for Major League shortstops in 2014.

2013: Recorded a career-high 38 doubles and batted .280 (168-for-600) en route to his second consecutive Silver Slugger award.

- Made a career-high 158 starts, all at shortstop.
- His 28 RBI in June were a single-month Nationals record.
- Recorded a career-high 15-game hitting streak from May 27-June 13 ... batted .404 (23-for-57) with seven runs, four doubles, two home runs, 12 RBI, three walks and one stolen base over the streak.
- Recorded 24 home runs and 24 stolen bases, making him the only infielder in MLB with at least 20 home runs and 20 stolen bases.

2012: Was selected as an All-Star for the first time in his career, having batted .285 (98-for-334) with 24 doubles, two triples, 17 home runs, 51 RBI, 16 walks and 11 stolen bases prior to the All-Star break.

- Set career highs in batting average (.292, 150-for-513), home runs (25) and on-base percentage (.335).
- Won his first career Silver Slugger award.
- Did not play in the All-Star game due to a torn left oblique, which he went on the 15-day disabled list for on July 23 until his Aug. 17 reinstatement.
- · Hit his only career walk-off home run, May 2 vs. Arizona off of J.J. Putz.

2011: Played 154 games for the second consecutive season, his second full season in the Major Leagues.

- Batted .223 (71-for-318) in the first half of the season, and then improved to a .289 (77-for-266) batting average for the second half of the season.
- Recorded a career-high 25 stolen bases, which was the most on the Nationals for the season.

2010: Made his first Opening Day roster and spent the entire season with the Major League club.

- Was one of two rookies on the Nationals' Opening Day roster.
- Recorded 10 home runs, becoming the first Nationals shortstop with double-digit home runs ... the only other shortstop in franchise history to record 10 or more home runs was Orlando Cabrera with the Expos in 2003.
- · His 42 multi-hit games were the most among all NL rookies.

2009: Made his Major League debut Sept. 10 vs. Philadelphia and went 2-for-4 with one run, one double, one home run and four RBI.

- Became the first shortstop since Ted Kazanski on June 25, 1953 at Chicago-NL, to post four RBI in a Major League debut.
- Became the second Major League player since 1920 to record at least six hits and four RBI across his first two
 Major League games ... across his first four games, went 10-for-17 with four doubles, one home run and four
 RBI ... became the first player to collect 10 or more hits in his first four career games since Jim Davenport
 went 10-for-18 in his first four games for the Giants in 1958.

2008: Played 96 games between Double-A Harrisburg and the Gulf Coast League Nationals, combining to bat .256 (86-for-336) with a Minor League career-high 12 home runs.

Played for the Peoria Saguaros of the Arizona Fall League following the season and batted .267 (27-for-101) with six doubles, four triples, four home runs and 17 RBI in 28 games.

2007: Spent the entire season with High-A Potomac, leading the team with 69 runs and 27 stolen bases.

• Was named the 10th-best prospect in the Nationals system prior to the season by Baseball America.

2006: Made his Double-A debut and played in 129 games between Double-A Harrisburg and Single-A Potomac.

· Played 26 games with the Waikiki BeachBoys of the Hawaiian Winter League.

2005: Attended Major League Spring Training and batted .306 (11-for-36) with one double, one triple and four RBI in 20 Grapefruit League games for the Nationals.

 Split the season between Low-A Savannah and High-A Potomac and hit .250 (129-for-515) with 23 doubles, five triples, seven home runs, 38 RBI and 33 stolen bases.



(DESMOND, continued)

2004: Was selected by the Montreal Expos in the third round of the First-Year Player Draft, the final draft class of the Expos prior to the team moving to Washington D.C.

Made his professional debut for the Gulf Coast League Expos June 21, and finished the season with a Aug. 31 promotion to Short-Season Vermont.

PERSONAL: Ian M. Desmond ... resides in Sarasota, Fla., in the offseason.

- Married to Chelsey and father to sons, Grayson, Cruz and Ashton.
- Graduated from Sarasota High School in 2004.
- · Committed to play collegiately at University of South Florida prior to signing with the Expos in 2004.
- In 2014, worked to start an Indiegogo charity campaign to combat neurofibromatosis, "End NF," which raised over \$30,000 to support research ... hosted a group on the field during batting practice prior to every Rockies Friday home game in 2017 as part of his "End NF" campaign.

2017	HIGHS AND LOWS	CAREER
3, 5x, last: June 27 at SF	Hits	
2, May 3 at SD	Home Runs	
4, 3x, last: Sept. 27 vs. MIA	RBI	5, June 9, 2014 at SF
7, May 23-30	Hit Streak	
2, 8x, last: Sept. 27 vs. MIA	Runs	3, 8x, last: April 26, 2016 vs. NYY
2, May 11 vs. LAD	Doubles	3, June 26, 2012 at COL
I, May 24 at PHI	Triples	
9, May 3 at SD	Total Bases	
2, 2x, last: Sept. I vs. ARI	Walks	3, 3x, last: April 23, 2016 at CWS
3, 5x, last: Sept. 16 vs. SD	Strikeouts	
I, I5x, last: Sept. 30 vs. LAD	Stolen Bases	2, 10x, last: April 23, 2016 at CWS

					DI	ESM	ON	D'S	CA	REE	R R	EC	ORE)							
Year	Team	AVG	G	АВ	R	н	2B	3B	HR	RBI	SAC	SF	НВР	вв	IBB	so	SB	cs	GIDP	ОВР	SLG
2004	GCL Expos	.227	55	234	28	49	- 11	0	- 1	27	2	2	4	10	0	40	13	3	6	.272	.292
	Vermont	.250	4	12	2	3	0	0	- 1	- 1	0	0	- 1	0	0	2	0	- 1	2	.308	.500
2005	Savannah	.247	73	296	37	73	10	2	4	23	4	- 1	6	13	0	60	20	6	5	.291	.224
	Potomac	.256	55	219	37	56	13	3	3	15	5	- 1	2	21	0	53	13	6	6	.325	.384
2006	Potomac	.244	92	365	50	89	20	2	9	45	2	3	9	29	0	79	14	8	7	.313	.384
	Harrisburg	.214	37	121	8	22	4	- 1	0	3	6	0	0	5	0	35	4	- 1	- 1	.214	.231
2007	Potomac	.264	129	458	69	121	30	4	13	45	6	4	- 11	57	0	99	27	- 11	8	.357	.432
2008	GCL Nationals	.385	3	13	- 1	5	- 1	0	0	2	0	0	0	0	0	2	3	0	0	.385	.846
	Harrisburg	.251	93	323	42	81	14	0	12	44	6	2	2	31	4	78	12	8	7	.318	.406
2009	Harrisburg	.306	42	170	29	52	12	- 1	6	18	- 1	0	2	16	2	40	13	4	2	.372	.494
	Syracuse	.354	55	178	25	63	12	2	- 1	14	4	0	3	20	- 1	31	8	- 1	5	.428	.461
	WASHINGTON	.280	21	82	9	23	7	2	4	12	- 1	- 1	0	5	0	14	- 1	0	2	.318	.561
2010	WASHINGTON	.269	154	525	59	141	27	4	10	65	9	7	5	28	3	109	17	5	9	.308	.392
2011	WASHINGTON	.298	154	584	65	148	27	5	8	49	- 11	5	4	35	2	139	25	10	9	.298	.358
2012	WASHINGTON	.292	130	513	72	150	33	2	25	73	0	- 1	3	30	- 1	113	21	6	17	.335	.511
2013	WASHINGTON	.280	158	600	77	168	38	3	20	80	2	5	5	43	3	145	21	6	16	.331	.453
2014	WASHINGTON	.255	154	593	73	151	26	3	24	91	0	3	6	46	0	183	24	5	17	.313	.430
2015	WASHINGTON	.233	156	583	69	136	27	2	19	62	6	4	3	45	0	187	13	5	9	.290	.284
2016	TEXAS	.285	156	625	107	178	29	3	22	86	0	3	5	44	2	160	21	6	- 11	.335	.446
2017	COLORADO	.274	95	339	47	93	- 11	- 1	7	40	2	4	4	24	- 1	87	15	4	13	.326	.375
	Albuquerque	.333	3	9	- 1	3	- 1	0	- 1	- 1	0	0	0	- 1	0	- 1	0	0	0	.400	.778
Minor	League Totals	.259	641	2380	329	617	128	15	51	238	36	13	40	203	7	520	127	49	49	.326	.390
Major	League Totals	.267	1178	4444	578	1188	225	25	139	558	31	33	35	300	12	1137	158	47	103	.317	.423

		D	ΕŞ	MC	N	D'	s c	AR	盽	R PC	STS	EΑ	SON	RE	CO	RD					
Year Series Team	1 Орр.	AVG	G	AB	R	Н	2B	3B	HR	RBI	SAC	SF	HBP	BB	IBB	so	SB	CS	GIDP	OBP	SLG
2012 NLDS WAS	STL	.368	5	19	2	7	- 1	0	0	0	0	0	0	0	0	3	0	0	0	.368	.421
2014 NLDS WAS	SF	.167	4	18	2	3	0	0	0	0	0	0	0	- 1	0	6	- 1	0	0	.211	.167
2016 ALDS TEX	TOR	.368	3	14	0	3	- 1	0	0	2	0	0	0	0	0	3	0	0	0	.214	.286
2017 NLWC COL	ARI	.500	- 1	2	-1	1	0	0	0	0	0	0	0	0	0	- 1	0	0	0	.500	.500
Postseason Totals		.264	13	53	5	14	2	0	0	2	0	0	0	- 1	0	13	- 1	0	0	.278	.302

	DESMOND'S CAREER ALL-STAR GAME RECORD																				
Year	Team	AVG	GS	AB	R	Н	2B	3B	HR	RBI	SAC	SF	НВР	ВВ	IBB	so	SB	cs	GIDP	ОВР	SLG
2012	NL	DID	NOT	PLAY	-	-	-	-	-	-	-	-	-	-	-	-	-	-	-	-	-
2016	AL	.000	0	- 1	0	0	0	0	0	0	0	0	0	0	0	0	0	0	0	.000	.000
ASG T	otals	.000	0	- 1	0	0	0	0	0	0	0	0	0	0	0	0	0	0	0	.000	.000

	D	ESM	OND'S	CAR	EER	FIEL	DING	;		
POS.	G	GS	INN	TC	PO	Α	Е	DP	PCT	
SS	91	4 890	7943.1	3916	3 1319	2450	147	523	.962	_
CF	13	1 129	1118.0	313	298	6	9	2	.971	
LF	95	91	808.1	148	138	4	6	0	.959	
IB	27	22	190.2	206	200	5	- 1	12	.995	
2B	5	5	39.2	26	12	12	2	2	.923	
RF	2	- 1	7.1	3	3	0	0	0	1.000	

DESMOND'S CAREER TRANSACTIONS

- 2004: Selected by Montreal in the third round of the First-Year Player Draft.
- 2012: Placed on the 15-day disabled list (torn left oblique), July 23; reinstated from the 15-day disabled list, Aug.
- 2016: Signed by Texas to a two-year contract as a Major League free agent, Feb. 29 ... signed by Colorado to a five-year contract as a Major League free agent, Dec. 13.
- 2017: Placed on the 10-day disabled list (fractured left hand), April 2; reinstated from the 10-day disabled list, April 30 ... placed on the 10-day disabled list (right calf strain), July 3; reinstated from the 10-day disabled list, July 16 ... placed on the 10-day disabled list (right calf strain), July 28; sent to Minors for rehabilitation (Albuquerque), Aug. 24; reinstated from the 10-day disabled list, Aug. 28.

CAREER AWARDS	,
All-Star	2012 (NL) 2016 (AL)
Silver Slugger	2012 (NL) 2013 (NL) 2014 (NL) 2016 (AL)
MLBPAA Heart and Hustle Award	2011 2013 2014 2015 2016

LEADO	FF HOME	RUNS (3)	
Date	Орр.	Pitcher `	
9/3/11	NYM	Dillon Gee	
9/5/11	LAD	Hiroki Kuroda	
4/10/12	at NYM	Dillon Gee	

MU	LTI-HO	ME RU	N GAMES (3)
No.	Date	Opp.	Pitcher(s)
2	8/11/10	FLA	C. Volstad / J. Veras
2	8/10/15	at LAD	B. Anderson / J. Howell
2	5/3/17	at SD	Jered Weaver

	WA	LK-OFF RBI (6)
Date	Opp.	Pitcher	Play
8/26/10	STL	Blake Hawksworth	RBI single
7/31/11	NYM	Bobby Parnell	RBI single
4/21/12	MIA	Edward Mujica	Sacrifice fly
5/2/12	ARI	J.J. Putz	Two-run home run
6/24/15	ATL	David Aardsma	Sacrifice fly
9/19/16	LAA	José Álvarez	RBI single

GF	AMS (3)	
Date	Орр.	Pitcher
6/19/13	at PHI	Michael Stutes
4/10/14	MIA	Arquimedes Caminero
6/3/17	at SD	José Torres

JAIRO DÍAZ

Right-Handed Pitcher



Wt: 242 **B/T**: R/R

Opening Day Age: 26

Born: May 27, 1991 in Puerto La Cruz, Ven.

Major League Service: 1.124 Contract: Through 2018

> Obtained: Acquired via trade with Los Angeles-AL, Dec. 10, 2014

> > Pronunciation: HI-rob DEF-az

CAREER HIGHLIGHTS

Missed all of 2016 after undergoing Tommy John surgery

- In 30 Major League appearances across three seasons, has posted a 3.64 ERA (29.2 IP, 12 ER)
- In 2015, appeared in 21 games for Colorado in his first season with the club, going 0-1 with a 2.37 ERA (19.0 IP, 5 ER)
- Switched positions from catcher to pitcher following the 2009 season

MAJOR LEAGUE DEBUT

9/8/14 with LAA at CLE

FIRST ML WIN

No Major League Wins

FIRST ML SAVE

No Major League Saves

2017: Spent most of the season with Triple-A Albuquerque ... made four appearances for Colorado between two stints.

- · Went 0-0 with a 9.00 ERA (5.0 IP, 5 ER) in four appearances with the Rockies ... pitched a career-high tying 2.0 innings on July 19 vs. San Diego.
- Was 0-1 with a 5.00 ERA (18.0 IP, 10 ER) and three saves over 20 appearances for Triple-A Albuquerque.
- Placed on the 10-day disabled list on April 2 to continue his recovery from Tommy John surgery ... made two rehab appearances with High-A Lancaster before being reinstated April 20 ... placed on the 60-day disabled list on Sept. 10 with right elbow inflammation.

2016: Missed the entire 2016 season due to Tommy John surgery.

2015: Spent a majority of the season with Triple-A Albuquerque before being recalled on Aug. 23 by Colorado, where he would finish the remainder of the season.

- Went 0-1 with a 2.37 ERA (19.0 IP, 5 ER) in 21 appearances with the Rockies, striking out 18 batters and walking six ... pitched five scoreless appearances (4.0 IP) to begin his Rockies career.
- Was 3-5 with a 4.58 ERA (55.0 IP, 28 ER) over 47 relief appearances for Albuquerque with eight saves in 14 opportunities.

2014: Appeared in games at three levels for the Angels, including making his Major League debut Sept. 8 at Cleveland.

- In five appearances for the Angels allowed two runs over 5.2 innings while striking out eight with three walks.
- Began the season with High-A Inland Empire, going 2-3 with four saves and a 4.78 ERA (32.0 IP, 17 ER).
- Promoted to Double-A Arkansas June 25 where he made 27 relief appearances and was a perfect 11-for-11 in save opportunities.

2013: Split the season between Low-A Burlington and High-A Inland Empire, going 0-5 with a 5.91 ERA (56.1 IP, 37 ER) in 45 combined appearances.

Limited opponents to a .220 average (27-for-123) at Burlington with a 3.97 ERA (34.0 IP, 15 ER) before being promoted July 10 ... finished the season with Inland Empire and went 0-2 with a 8.87 ERA (22.1 IP, 22 ER).

2012: Made a combined 27 appearances, all starts, between Low-A Cedar Rapids and Rookie Level Orem, his last season as a full-time starting pitcher.

 Went 7-13 with a 6.45 ERA (143.2 IP, 103 ER), 52 walks and 106 strikeouts ... struck out 61 batters for Orem, the second-most on the club and ninth-most in the Pioneer League.



(DÍAZ, continued)

2011: Went a combined 4-4 with a 5.09 ERA (76.0 IP, 43 ER) between the Rookie Level Arizona Angels and Low-A Cedar Rapids.

 Opened the year with the Arizona League Angels, going 4-1 with a 4.08 ERA (57.1 IP, 26 ER) before being promoted to Cedar Rapids Aug. 18 where he went 0-3 with a 8.20 ERA (18.2 IP, 17 ER).

2010: Converted to a pitcher after spending the previous two seasons as a catcher.

Spent the entire season with the Dominican Summer League Angels, going 3-1 with a 3.67 ERA (27.0 IP, 11 ER) in 16 relief appearances.

2009: Appeared in 22 games at catcher for the Dominican Summer League Angels.

• Hit .118 (8-for-68) with two doubles, five RBI and five runs ... caught 11 of 36 attempted base stealers.

2008: Hit .184 (18-for-98) with three doubles, one home run and seven RBI in 31 games for the DSL Angels.

· Made seven starts at catcher, throwing out three runners while allowing 12 stolen bases and eight passed balls.

PERSONAL: Jairo Jose Díaz ... resides in Puerto La Cruz, Anzoategui, Ven. ... married to Duby Leal De Díaz and together they have daughter, Hannha Charlotte ... resides in Puerto La Cruz, Anzoategui, Ven.

- At the age of 14, Díaz left school to attend a baseball academy in his hometown of Puerto La Cruz.
- Signed to play professional baseball at the age of 16 ... began playing baseball as a catcher, before converting to a pitcher at the age of 19.

2017	HIGHS AND LOWS	CAREER
	Most IP	
	Runs	
2, 2x, last: July 24 at STL	ER	3, Sept. 24, 2015 vs. PIT
	Hits	
Did not allow a home run	HRs	
3, July 24 at STL		3, July 24, 2017 at STL
2, June 26 at SF	Strikeouts	3, 2x, last: Oct. 3, 2015 at SF
	10+ Strikeout Games	
No wins	Win Streak	No wins
No losses	Losing Streak	

							DÍA	7'5	СА	REE	R RE	COF	SD.								
Year	Team	W	L	ERA	G	GS		SHO		SV	IF		R	ER	HR	HB	BB	IBB	SO	WP	BK
2010	DSL Angels	3	- 1	3.67	16	0	0	0	9	3	27.0	22	12	- 11	0	3	3 10	0	28	4	T
2011	AZ League Angels	4	1	4.08	- 11	10	0	0	0	0	57.	59	33	26	3	3	18	0	44	7	0
	Cedar Rapids	0	3	8.20	4	4	0	0	0	0	18.2	24	18	17	- 1	3	3 12	- 1	10	- 1	0
2012	Cedar Rapids	2	7	7.70	13	13	0	0	0	0	69.0	99	63	59	8	6	29	0	45	7	0
	Orem	5	6	5.30	14	14	0	0	0	0	74.2	93	57	44	5	4	23	- 1	61	17	- 1
2013	Burlington	0	3	3.97	32	0	0	0	22	8	34.0	27	16	15	3	4	11	- 1	28	2	0
	Inland Empire	0	2	8.87	13	0	0	0	4	0	22.	38	27	22	3	() 14	- 1	21	6	- 1
2014	Inland Empire	2	3	4.78	29	0	0	0	16	4	32.0	31	18	17	2	- 1	10	- 1	37	8	0
	Arkansas	2	- 1	2.20	27	0	0	0	18	- 11	32.2	30	8	8	2	- 1	10	- 1	48	4	0
	LOS ANGELES-AI	L 0	0	3.18	5	0	0	0	2	0	5.2	4	2	2	0	() 3	0	8	0	0
2015	Albuquerque	3	5	4.58	47	0	0	0	32	8	55.0	51	31	28	6	4	37	0	50	2	0
	COLORADO	0	-1	2.37	21	0	0	0	5	0	19.0	16	6	5	2	() 6	0	18	0	0
2016	DID NOT PITCH																				
2017	Lancaster	0	0	9.00	2	0	0	0	0	0	2.0) 3	2	2	- 1	(0 0	0	3	0	0
	Albuquerque	0	- 1	5.00	20	0	0	0	8	3	18.0	16	10	10	- 1	() 7	0	17	0	0
	COLORADO	0	0	9.00	4	0	0	0	3	0	5.0	12	6	5	0	- 1	5	0	2	0	0
Minor	r League Totals	21	33	5.27	228	41	0	0	109	37	442.7	493	295	259	35	29	181	6	392	58	3
Major	League Totals	0		3.64	30	0	0	0	10	0	29.2	32	14	12	2		14	0	28	0	0
Year	Team	Α١	,,	G	АВ	R	н	2B	3B	HR	RBI SA	AC SF	НВР	вв	IBB	so	SB (cs o	SIDP	ОВР	81.0
2008		_	84	31	98	12	18	3	0	ПK.		2 I	прг	DD 	0	33	30 '		2	.270	.245
2008	DSL Angels		18	24	98 68	5	18	2	0	0	5	1 0	4	15	0	26	0	2		.310	.147
	DSL Angels r League Totals		57	55	166	17	26	5	0	ı		1 U	5	26	0	59	ı	3	3		.205
rimor	League Totals	.1	<i>31</i>	23	100	1/	40	3	U		14	, ,		40	U	37		,	,	.400	.203



DÍAZ'S CAREER FIELDING

 Pos.
 G
 GS
 INN
 TC
 PO
 A
 E
 DP
 PCT

 P
 30
 0
 29.2
 4
 2
 2
 0
 2
 1.000

DÍAZ'S CAREER TRANSACTIONS

- 2007: Signed by Los Angeles-AL as a non-drafted international free agent, Aug. 1.
- 2014: Acquired by Colorado from Los Angeles-AL in exchange for INF Josh Rutledge, Dec. 10.
- 2016: Placed on the 60-day disabled list (right elbow surgery), April 3; reinstated from the 60-day disabled list, Nov. 7.
- 2017: Placed on 10-day disabled list (recovery from right elbow surgery), April 2; sent to Minors for rehabilitation (Lancaster), April 10; removed from disabled list and optioned to Minors (Albuquerque), April 29 ... placed on 60-day disabled list (right elbow inflammation), Sept.10; reinstated from the 60-day disabled list (right elbow inflammation), Nov. 6.



MIKE **DUNN**

Left-Handed Pitcher

Ht: 6-0 Opening Day Age: 32

Wt: 208 B/T: L/L

Born: May 23, 1985 in Farmington, N.M.

Major League Service: 7.079 Contract: Through 2019

Obtained: Signed as a Major League

free agent, Dec. 19, 2016

CAREER HIGHLIGHTS

- Has made at least 50 relief appearances in seven consecutive seasons ... his 502 career appearances are sixth-most among active left-handed pitchers
- Nine-year Major League veteran left-handed pitcher has a career 3.66 ERA, playing for four teams: New York Yankees (2009), Atlanta Braves (2010), Miami Marlins (2011-16) and Colorado Rockies (2017)
- Is the Marlins all-time leader in relief appearances (405), wins (26) and holds (104) ... third in opponents batting average against (.236) ... fifth in inherited runners scored percentage (29.2)
- Posted a career-best 10-win campaign in 2014, tying Tony Watson for most wins in Majors by a reliever

MAJOR LEAGUE DEBUT

9/4/09 with NYY at TOR

FIRST ML WIN

8/4/10 with ATL vs. NYM

FIRST ML SAVE

7/16/12 with MIA vs.WAS

2017: Made a club-high 68 relief appearances in his first season with the Rockies, going 5-1 with a 4.47 ERA (50.1 IP, 25 ER).

- · Ranked tied for 19th in games with 68 ... tied for 16th in NL with 19 holds.
- Scored upon once in his first 10 appearances of the season prior to being placed on the 10-day disabled list on April 26 with back spasms.
- Allowed 24 runs over 42.2 innings (5.06 ERA) in 58 games after his return from the disabled list on May 3.
- · Did not allow a run in 29 of his last 34 relief appearances of the season, going 3-0 with a 3.00 ERA (24.0 IP, 8 ER) from July I through the end of the season ... ended the season with a 4.1-inning scoreless streak across nine games.
- · Made his 500th career appearance on Sept. 25 vs. Miami.

2016: Appeared in 51 games with Miami, his fewest appearances since 2010 with Atlanta (25).

- Among National League relievers, tied for fourth with six wins, second most of his career (10, 2014).
- Began season on 15-day disabled list with left forearm strain; marked first career stint on DL.
- · Recalled from rehab and reinstated from 15-day DL on May 31; made three rehab appearances with High-A Jupiter, pitching three scoreless innings with two hits and five strikeouts..
- Posted a 0-1 mark with 5.40 ERA (8.1 IP, ER) in first 12 games back from DL, before finishing the year with 6-0 mark and 2.91 ERA (34.0 IP, 11 ER) over his final 39 appearances.

2015: Made 72 appearances for Miami, going 2-5 with 4.50 ERA (54.0 IP, 27 ER).

- His 72 appearances tied for 13th among NL relievers and tied for third-most of career (also 2011).
- · Struck out the side in first appearance of season, April 6 vs. Atlanta, to mark season high ... also had threestrikeout games on Aug. 31 at Atlanta and Sept. 15 at Mets.
- · First Major League hit July 11 vs. Cincinnati in fifth career plate appearance ... singled to center off Pedro
- Stranded 18 of 19 inherited runners prior to All-Star break and finished with just eight of 49 scoring (16.3%), ranked sixth among NL relievers.

2014: Posted career-best 10-win campaign, tying Tony Watson for most wins by a reliever ... also equaled career high in appearances with 75.

- His 10 wins marked most by a reliever in Marlins history, eclipsing nine-win seasons by Robb Nen in 1997 and Edward Mujica in 2011.
- Recorded four consecutive wins from April 26-June 8, marking a career-best win streak.



(DUNN, continued)

- Set club mark with seven relief wins prior to All-Star break.
- Went 2-0, 0.90 (10.0 IP, 1 ER) in 13 August appearances ... allowed just three earned runs (1.37 ERA) and surrendered no home runs over final 27 (19.1 IP) games of season.

2013: Established career bests in ERA (2.66), games (75), saves (2), innings pitched (67.2) and strikeouts (72) in 2013.

- For second time in three years, led Marlins' bullpen in relief appearances ... 75 appearances tied for fourthmost in National League.
- Allowed four runs over first 25 appearances for a 1.71 ERA (21.0 IP) ... in a span of 39 games, posted a 3.96 ERA (36 IP, 16 ER) and finished the season by pitching a season-best 10.1 scoreless innings in 11 appearances.

2012: Split season between Miami and Triple-A New Orleans, posting a combined 1-4 record and 4.82 ERA (61.2 IP, 33 ER) in 72 appearances.

- Recorded his first career Major League save on July 16 vs. Washington, allowing one hit and one walk in one
 inning ... had gone 0-for-5 in save opportunities prior to earning first save.
- Had three stints with the Marlins ... recalled for final time on June 21 and posted a 1.76 ERA (30.2, IP, 6 ER) over his next 41 appearances through Sept. 16 ... gave up seven runs over final seven outings, giving him a 3.48 ERA (33.2, 13 ER) in 48 games during final stint with Marlins.
- On Sept. 4 vs. Milwaukee, became just second Marlin in team history to record a loss when throwing two-orless pitches ... other was Chris Resop on September 12, 2006 vs. Mets (STATS).

2011: Led Marlins relievers in appearances and tied Braden Looper (1999) for club's single-season rookie record.

- Ranked fourth among National League rookie relievers in strikeouts, behind Craig Kimbrel (127), Kenley
 Jansen (96) and Aroldis Chapman (71) ... strikeout total was second-highest ever among Marlins' rookie
 relievers, behind Vic Darensbourg in 1998 (74).
- Allowed just one run (unearned) over first 12 appearances, allowing just three hits and holding opponents to a .083 average (3-for-36); surrendered first earned run on May 5 at St. Louis.
- · Retired five of six batters by strikeout, a career high, on May 16 at New York-NL.

2010: Made 25 relief appearances for the Atlanta Braves in his lone season with the organization.

- Had three stints with the Atlanta Braves, making 25 appearances while posting a 2-0 mark and 1.89 ERA.
- Recorded his first Major League win Aug. 4 vs. New York-NL.
- Made three relief appearances in the NLDS vs. San Francisco, pitching 1.1 scoreless innings with two hits and two strikeouts.
- Went 2-0 with seven saves and a 1.52 ERA in 38 relief appearances with Triple-A Gwinnett.
- · Traded by the Braves with INF Omar Infante to the Florida Marlins for INF Dan Uggla.

2009: Split time between Double-A Trenton and Triple-A Scranton/Wilkes-Barre before making his Major League debut on Sept. 4 at Toronto (0.2 IP, 2 ER, 3 BB)

- Played in 10 games for Surprise of the Arizona Fall League (1-2, 4.35 ERA, one save, 10.1 IP, 5 ER, 10 BB, 20 K), pitching more than one inning only once.
- Traded by the Yankees, along with OF Melky Cabrera and RHP Arodys Vizcaino to the Atlanta Braves for LHP Boone Logan and RHP Javier Vazquez.

2008: Led Tampa and ranked third in Florida State League in strikeouts in 2008; also, made four postseason relief appearances with Eastern League champion Trenton.

- Spent most of the season with High-A Tampa before being transferred to Double-A Trenton for the final regular season game on Sept. I.
- Led the Class-A squad and ranked third in the Florida State League in strikeouts (118) ... made four postseason relief appearances with Eastern League-Champion Trenton.

2007: Ranked sixth in the South Atlantic League with a team-high 138 strikeouts in 2007

2017	HIGHS AND LOWS	CAREE
1.2, May 18 at MIN	Most IP	2.0, 17x, last: July 28, 2016 vs. ST
None	Low-hit CG	Non
3, 3x, last: Aug. 17 vs. ATL	Runs	6, Aug. 4, 2012 at WA
3, 3x, last: Aug. 17 vs. ATL	ER	4, 3x, last: Aug. 4, 2015 vs. NYI
3, 2x, last: June 21 vs. ARI	Hits	5, 3x, last: Aug. 4, 2015 vs. NYI
I, 8x, last: Sept. I vs. ARI	HRs	
	Walks	
	Strikeouts	
	10+ Strikeout Games	
3, Aug. I-14		
	Losing Streak	



(DUNN, continued)

- Placed fifth among Yankees farmhands with a 3.42 ERA...led the staff with 144.2 IP.
 2006: Converted to pitcher in middle of the season.
- Began campaign with Charleston and batted .086 (3-for-35) in 14 games (nine games in outfield, four at first base) before being transferred to Gulf Coast League Yankees on June 20.
- Made first appearance as a pitcher on June 22 vs. Gulf Coast League Tigers (1.0 IP, I K, I BB); earned first career win a month later on July 22 vs. Gulf Coast League Tigers (2.0 IP, 0 R, I K, 3 BB).

PERSONAL: Michael Glen Dunn ... he and wife Kimberly have two sons, Mitchell and Matthew, and reside in Las Vegas in the offseason.

- · Graduated from the Community College of Southern Nevada before joining the Yankees in 2005.
- Originally signed as position player, converted to pitcher during the 2006 season.
- In Miami, created "All for One and Dunn for All" in partnership with the Special Operations Warrior Foundation, supporting the military's Special Operations Forces and their families through college scholarships for surviving children, educational and family counseling, and grants.
- · Enjoys hunting in his free time.
- Twitter handle is @DunnForAll40.

						I	1UC	NY'S	C	4RE	ER R	ECO	RD								
Year	Team	W	L	ERA	G	GS	CG	SHO	GF	sv	- 11	, н	R	ER	HR	НВ	ВВ	IBB	so	WP	ВК
2006	GCL Yankees	3	0	0.73	- 11	0	0	0	7	4	24.	2 13	2	2	0	- 1	9	0	26	- 1	0
	Staten Island	0	0	5.68	3	0	0	0	0	0	6.	1 3	6	4	0	0	7	0	7	2	0
2007	Charleston	12	5	3.42	27	27	0	0	0	0	144.	2 136	69	55	14	3	45	0	138	10	0
2008	Tampa	4	7	4.55	30	22	0	0	4	- 1	124.	2 124	70	63	10	5	58	2	118	7	0
	Trenton	- 1	0	0.00	- 1	0	0	0	0	-	1.		0	0	0	-		0	2	0	0
2009	Trenton	3	3	3.71	26	0	0	0	6	2	53.	I 41	23	22	3	2	32	. 2	76	0	0
	Scranton/WB	- 1	0	2.25	12	0	0	0	2	0	20.		5	5	- 1	- 1	14	0	23	- 1	0
	NEW YORK-AI	∟ 0	0	6.75	4	0	0	0	3	0		-	3	3	- 1	0		_	5	- 1	0
2010	Gwinnett	2	0	1.52	38	0	0	0	18	7			12	8	- 1	2		-	64	4	I
	ATLANTA	2	0	1.89	25	0	0	0	5	0	19.		4	4	- 1	0		_	27	2	0
2011	FLORIDA	5	6	3.43	72	0	0	0	- 11	0	63.		28	24	9	2	31	2	68	3	0
2012	New Orleans	- 1	- 1	4.58	12	0	0	0	- 1	0	17.		- 11	9	0	0	,	•	24	0	0
	MIAMI	0	3	4.91	60	0	0	0	8	- 1	44.		31	24	3	-		_	47	2	0
2013	MIAMI	3	4	2.66	75	0	0	0	15	2				20	5	0		-	72	2	0
2014	MIAMI	10	6	3.16	75	0	0	0	15	- 1	57.		25	20	4				67	2	0
2015	MIAMI	2	5	4.50	72	0	0	0	9	0	54.) 46	27	27	6	2	29	1	65	2	0
2016	Jupiter	0	0	0.00	3	2	0	0	0	0			-	0	0	•			5	0	0
	MIAMI	6	-1	3.40	51	0	0	0	5	0	42.	43		16	5	3	- 11	0	38	2	0
2017	COLORADO	5	_1_	4.47	68	0	0	0	10	0				25	8				57	4	0
	r League Totals		16	3.41	163	51	0	0	38	14			198	168	29				483	25	
Major	r League Totals	33	26	3.66	502	0	0	0	81	4	401.	350	180	163	42		200	18	446	4	0
	Team	AV		G	AB	R	H				RBI S		F HBP		IBB	SO			SIDP		
2010	ATLANTA		00	25	2	- !	0	0	0	0	-	0 0	-	0	0	- !	0	0	0	.000	.000
2011	FLORIDA		00	72	- 1	0	0	0	0	0	•	0 0	-	0	0	0	0	0	0	.000	.00
2012	MIAMI		00	60	- 1	0	0	0	0	0	-	0 0	-	0	0	0	0	0	0		
2015	MIAMI	1.0		72		0		0	0	0		0 0		0	0	0	0	0		.000	
Major	r League Totals	.2	00	434	5		L_	0	0	0	0	0 0	0	0	0		0	0	0	.200	.200

				D	INU	٧'S	CAF	REEF	R PO	STS	EAS	ON	RE	CO	RD							
Year Series	Team	Орр	W	L	ERA	G	GS	CG	SHO	GF	sv	IP	н	R	ER	HR	НВ	ВВ	IBB	so	WP	вк
2010 NLDS	ATL	SF	0	0	0.00	3	0	0	0	0	0	1.1	2	0	0	0	0	0	0	2	0	0
Postseason To	otals		0	0	0.00	3	0	0	0	0	0	1.1	2	0	0	0	0	0	0	2	0	0

	DL	JNN	'S CA	REE	R FIE	LDIN	IG		
Pos.	G	GS	INN	TC	PO	Α	Е	DP	PCT
P	498	0	397.1	54	14	35	5	2	.907

DUNN'S CAREER TRANSACTIONS

- 2004: Selected by New York-AL in the 33rd round of the First-Year Player Draft.
- 2009: Acquired by Atlanta from New York-AL along with OF Melky Cabrera, RHP Arodys Vizcaino and cash in exchange for LHP Boone Logan and RHP Javier Vazquez, Dec. 22.
- 2010: Acquired by the Florida Marlins along with INF Omar Infante in exchange for INF Dan Uggla, Nov. 16.
- 2016: Placed on the 15-day disabled list (left forearm strain), April 3; sent to Minors for rehabilitation (Jupiter), May 24; reinstated from the disabled list, May 31 ... signed by Colorado to a three-year contract as a Major League free agent, Dec.15.
- 2017: Placed on the 10-day disabled list (back spasms), April 26; reinstated from the 10-day disabled list, May
 3.



CARLOS ESTÉVEZ

Right-Handed Pitcher



Wt: 264 **B/T**: R/R

Opening Day Age: 25

Born: Dec. 28, 1992 in Santo Domingo, DR

Major League Service: 1.085

Contract: Through 2018

Obtained: Signed as a non-drafted international free agent on

May 31, 2011

Pronunciation: ess-TEH-vez

CAREER HIGHLIGHTS

- Made his first Major League Opening Day roster in 2017
- Made his Major League debut April 23, 2016 vs. Los Angeles-NL and pitched two scoreless innings with no hits, one walk and two strikeouts ... struck out Yasiel Puig for his first Major League strikeout
- In 2016, ranked third among rookies in the Major Leagues with 11 saves
- Added to the Rockies 40-man roster on Nov. 20, 2015
- Was named an Arizona Fall League Rising Star after the 2015 season

MAIOR LEAGUE DEBUT

4/23/16 vs. LAD

FIRST ML WIN

5/21/16 at PIT

FIRST ML SAVE

6/11/16 vs. SD

2017: After making his first career Opening Day roster, appeared in 35 games with the Rockies across eight stints, including two stints as the 26th man in a doubleheader.

- Went 5-0 with a 5.57 ERA (32.1 IP, 20 ER), 14 walks and 31 strikeouts.
- Made his first career postseason appearance in the National League Wild Card Game at Arizona on Oct. 4 ... allowed one run on one hit in 0.1 innings pitched.
- His five wins as a reliever were tied for the most among Rockie relief pitchers and tied for 11th-most in the National League.
- · Finished the regular season on a six inning scoreless streak ... was scoreless in 11 of 14 outings after his last recall on Sept. I, going 0-0 with a 3.86 ERA (II.2 IP, 5 ER) with six walks and I2 strikeouts over that span.

2016: Made his Major League debut and ranked third among Major League rookies with 11 saves.

- Recorded 11 saves in 18 opportunities, the most saves by a rookie in franchise history.
- · Led the team with 55.0 relief innings pitched ... his 63 appearances were second-most on the club and the most among right-handed pitchers.
- · Earned his first career save on June 11 vs. San Diego and his first Major League win on May 21 at Pittsburgh.
- Became the first Major League rookie since Trevor Rosenthal (2013) to record three consecutive saves.
- Recorded seven saves in as many opportunities in July, posting a 1.80 ERA (10.0 IP, 2 ER).
- Led the Rockies in strikeouts as a reliever with 59.
- Only allowed 23.4% (4/17) of inherited runners to score.

2015: Split time between High-A Modesto and Double-A New Britain, going a combined 5-3 with 18 saves and a 3.40 ERA (55.2 IP, 21 ER) in 23 opportunities with 68 strikeouts and 14 walks.

- Set career highs in innings pitched, saves, strikeouts and WHIP (1.17) with a career-low 3.40 ERA.
- · Began the season with High-A Modesto, where he went 5-0 with a 1.37 ERA (19.2 IP, 3 ER) and five saves before being promoted to Double-A New Britain.
- Recorded 13 saves in 17 opportunities with New Britain, the second-most saves on the club, as the primary closer in the second half of the season ... registered 43 strikeouts to only nine walks.
- · Was named a Rising Star in the Arizona Fall League after going I-2 with a 3.97 ERA (II.I IP, 5 ER) and six saves in 11 outings for the Salt River Rafters.
- · Was added to the Rockies 40-man roster Nov. 20.

2014: Appeared in 33 games out of the bullpen for Low-A Asheville, holding opposing batters to a career-low .238 batting average.

Struck out 50 batters while walking only 11 for a 4.54 strikeout-to-walk ratio.



(ESTÉVEZ, continued)

Began the season by posting a 1.20 ERA (15.0 IP, 2 ER) in eight outings in April ... struck out 17 batters while walking only three.

2013: Spent a majority of the season with Rookie Level Grand Junction after appearing in two games for Short-Season Tri-City to begin the season.

- Appeared in 22 games for Grand Junction, going 5-1 with a 3.79 ERA (35.2 IP, 15 ER).
- His 35.2 innings pitched for Grand Junction were the most on the club by a reliever.

2012: Spent his second consecutive season with the Dominican Summer League Rockies.

- Went 3-3 with a 3.35 ERA (45.2 IP, 17 ER) in nine starts, 0-0 with an 8.31 ERA (8.2 IP, 8 ER) in three relief appearances.
- Pitched a seven-inning complete game Aug. 9 at the DSL Cubs ... allowed only one unearned run on three hits and one walk while striking out two.

2011: Made six starts and two relief appearances for the DSL Rockies in his first professional season.

- Pitched a five inning complete game in his last start of the season, Aug. 16 vs. the DSL Diamondbacks.
- Struck out five batters in two innings in his first professional outing, June 18 at the DSL Diamondbacks.

PERSONAL: Carlos Samuel Estévez ... resides in his hometown of Santo Domingo, D.R. in the offseason with his parents, older brother, Cesar Saul, and sister, Susane.

- Attended Mountain State Academy in West Virginia his junior year, playing baseball ... learned English from watching American TV shows.
- Twitter handle is @carlosestevez28.

2017 2.0. 2x Jast: Aug. 9 at CLE	HIGHS AND LOWS	CAREER
	Low-hit CG	
7, April 27 vs. WAS	Runs	7, April 27, 2017 vs. WAS
	ER	
5, May 30 vs. SEA	Hits	5, May 30, 2017 vs. SEA
I, 3x, last: Sept. 13 at ARI	HRs	
2, 2x, last: Sept. 25 vs. MIA	Walks	2, 8x, last: Sept. 25, 2017 vs. MIA
3, May 18 at MIN	Strikeouts	
None	10+ Strikeout Games	None
5, April 3-Aug. 9	Win Streak	6, Sept. 2, 2016-Aug. 9, 2017
	Losing Streak	

						ΞS	ΠÂ	VEZ'	'S C	ARI	ER R	EC	ORD								
Year	Team	W	L	ERA	G	GS	CG	SHO	GF	SV	IP	Н	R	ER	HR	НВ	BB	IBB	SO	WP	BK
2011	DSL Rockies	3	2	3.44	8	6	- 1	0	- 1	0	34.0	33	14	13	2	0	14	0	27	6	I
2012	DSL Rockies	3	3	4.14	12	9	- 1	0	- 1	0	54.1	53	31	25	3	3	13	0	38	14	0
2013	Tri-City	- 1	0	2.45	2	0	0	0	0	0	3.2	3	- 1	- 1	- 1	0	- 1	0	5	0	0
	Grand Junction	5	- 1	3.79	22	0	0	0	4	0	35.2	31	18	15	3	- 1	14	0	31	5	0
2014	Asheville	- 1	3	4.73	33	0	0	0	5	0	53.1	62	34	28	4	- 1	- 11	0	50	7	0
2015	Modesto	5	0	1.37	14	0	0	0	10	5	19.2	12	3	3	0	0	5	0	25	0	0
	New Britain	0	3	4.50	34	0	0	0	26	13	36.0	39	19	18	2	- 1	9	0	43	2	0
2016	Albuquerque	- 1	0	3.18	5	0	0	0	2	0	5.2	6	2	2	0	0	3	0	4	0	0
	COLORADO	3	7	5.24	63	0	0	0	26	-11	55.0	50	32	32	6	5	28	4	59	3	0
2017	Albuquerque	- 1	4	1.34	33	0	0	0	19	4	33.2	23	6	5	2	- 1	10	0	34	- 1	0
	COLORADO	5	0	5.57	35	0	0	0	9	0	32.1	39	21	20	3	- 1	14	2	31	- 1	- 1
Minor	League Totals	20	16	3.59	163	15	2	0	68	22	276.0	262	128	110	17	7	80	0	257	35	2
Major	League Totals	8	7	5.36	98	0	0	0	35	-11	87.1	89	53	52	9	6	42	6	90	4	

					ΕŞ	TEV	Z	S CA	RE	ER PO	OST	SEA	102/	N R	EC	OR	D						
Year Se	eries	Team	Орр	W	L	ERA	G	GS	CG	SHO	GF	sv	IP	н	R	ER	HR	НВ	ВВ	IBB	so	WP	вк
2017 NI	LWC	COL	ARI	0	0	27.00	- 1	0	0	0	0	0	0.1	- 1	-1	- 1	0	0	0	0	- 1	0	0
Postseas	son To	tals		0	0	27.00	- 1	0	0	0	0	0	0.1	- 1	Т	- 1	0	0	0	0	Т	0	0

	EST	ÉVE	Z'S C	ARE	ER F	IELD	ING		
Pos.	G	GS	INN	TC	PO	Α	E	DP	PCT
P	98	0	87. I	12	3	7	2	0	.833

ESTÉVEZ'S CAREER TRANSACTIONS

2011: Signed by Colorado as a non-drafted international free agent, May 31.



JAMES FARRIS

Right-Handed Pitcher / Non-Roster Invitee



Ht: 6-2 Wt: 247 B/T: R/R Opening Day Age: 25

Born: April 4, 1992 in Columbus, Ohio

Major League Service: 0.000 Contract: Through 2018

Obtained: Acquired via trade from

Chicago-NL, Feb. 1, 2017



- Second Major League Spring Training in 2018 ... pitched in the Arizona Fall League in 2016 and 2017, both times named to the AFL Fall Stars Game.
- Acquired by Colorado from Chicago-NL in exchange for right-handed pitcher Eddie Butler, Feb. 1, 2017 ... the transaction also included an exchange of international bonus money slots
- Made his Double-A debut in 2016 and recorded a 2.75 ERA (36.0 IP, 11 ER) in 26 games
- Named a Mid-Season All-Star with Low-A South Bend in 2015
- Drafted by the Cubs in the ninth round of the 2014 First-Year Player Draft ... was also selected by Houston in the 15th round of the 2013 First-Year Player Draft, but did not sign

2017: Made a career-high 48 relief appearances between Double-A Hartford and Triple-A Albuquerque in his first season in the Rockies organization.

- Combined to go I-3 with II saves and a 3.59 ERA (57.2 IP, 23 ER) across both levels.
- In 17 relief appearances with Hartford to begin the season, logged nine saves in 10 opportunities with a 1.45 ERA (18.2 IP, 3 ER), two walks and 28 strikeouts.
- Was promoted to Albuquerque on May 31 where he went 1-3 with a 4.62 ERA (39.0 IP, 20 ER).
- In 18 appearances after the Triple-A All-Star break, posted a 2.82 ERA (22.1 IP, 7 ER) with two saves in three
 opportunities.
- Made nine appearances in the Arizona Fall League for Salt River ... named to the AFL Fall-Stars Game.

2016: Made 43 relief appearances between High-A Myrtle Beach and Double-A Tennessee, combining for a 2.59 ERA (66.0 IP, 19 ER).

- Combined for new career highs in strikeouts (74), WHIP (0.98) and opponent batting average (.204).
- Began the season with High-A Myrtle Beach, going I-2 with eight saves and a 2.40 ERA (30.0 IP, 8 ER) in 17 relief appearances before being promoted to Double-A Tennessee for the first time in his career, June 6.
- With Tennessee, went I-3 with five saves and a 2.75 ERA (36.0 IP, II ER) in 26 games ... allowed the first two
 home runs of his professional career.
- Named a Rising Star in the Arizona Fall League ... did not allow a run in eight appearances across 10 innings.

2015: Named a Midwest League Mid-Season All-Star with Low-A South Bend in his first full professional season.

- Combined to go 2-8 with a 3.47 ERA (46.2 IP, 18 ER) in 38 relief outings between South Bend and High-A Myrtle Beach.
- Did not allow a home run in 46.2 innings of work, while striking out 56 batters and walking 18.
- Began the season with South Bend and was promoted to Myrtle Beach June 25, where he went 0-4 with a 4.58 ERA (17.2 IP, 9 ER) in 17 outings.

2014: Initially assigned to Short-Season Boise to begin his professional career.

- Made seven appearances and posted no record with a 2.57 ERA (14.0 IP, 4 ER) in seven appearances ...
 recorded 21 strikeouts while issuing three walks.
- · Pitched two or more innings in five of his seven outings ... pitched three innings Aug. 26 vs. Everett.

PERSONAL: James Robert Farris ... son of Jim and Linda, has a sister, Jamie ... resides in Gilbert, Ariz., in the offseason.

- Attended the University of Arizona, where he helped lead the Wildcats to the NCAA College World Series title in 2012.
- · Majored in regional development with a minor in environmental studies.
- · Graduated from Highland High School in Gilbert, Ariz.
- · Enjoys hunting, fishing, hiking and golf.



(FARRIS, continued)

							FAR	RIS	CA	REE	R RE	COF	RD								
Year																					
2014	Boise	0	0	2.57	7	0	0	0	2	0	14.0	12	4	4	0	- 1	3	0	21	- 1	0
2015	South Bend	2	4	2.79	21	0	0	0	19	9	29.0	27	12	9	0	- 1	9	0	39	- 1	0
	Myrtle Beach	0	4	4.58	17	0	0	0	9	0	17.2	20	12	9	0	- 1	9	0	17	3	0
2016	Myrtle Beach	- 1	2	2.40	17	0	0	0	13	8	30.0	21	8	8	0	0	7	- 1	36	3	0
	Tennessee	- 1	3	2.75	26	0	0	0	15	5	36.0	27	- 11	- 11	2	0	10	- 1	38	- 1	0
2017	Hartford	0	0	1.45	17	0	0	0	15	9	18.2	14	4	3	- 1	- 1	2	- 1	28	0	0
	Albuquerque	- 1	3	4.62	31	0	0	0	9	2	39.0	37	22	20	8	0	15	- 1	41	2	0
Mino	r League Totals	5	16	3.12	136	0	0	0	82	33	184.1	158	73	64	П	4	55	4	220	- 11	0

FARRIS' CAREER TRANSACTIONS

- 2013: Selected by Houston in the 15th round of the First-Year Player Draft, but did not sign.
- 2014: Selected by Chicago-NL in the ninth round of the 2014 First-Year Player Draft.
- 2017: Acquired by Colorado from Chicago-NL in exchange for RHP Eddie Butler, Feb 1.

KYLE FREELAND

Left-Handed Pitcher

Ht: 6-4 Wt: 203 B/T: L/L

Opening Day Age: 24

Born: May I4, 1993 in Denver, Colo.

Major League Service: 1.000

Contract: Through 2018

Obtained: Selected in the first

(eighth overall) of the

2014 First-Year Player Draft



CAREER HIGHLIGHTS

- Graduated from Thomas Jefferson High School in Denver and attended the University of Evansville in Evansville, Ind.
- Made his Major League debut in the Rockies' home opener on April 7, 2017
- · His II wins tied for the most among Major League rookies
- Pitched 8.1 no-hit innings on July 9 vs. Chicago-AL, the longest no-hit bid for a Rockies pitcher at Coors Field in franchise history
- Was named an MiLB.com Organization All-Star following the 2016 season and a Rising Star following the 2015 Arizona Fall League season

MAIOR LEAGUE DEBUT

4/7/17 vs. LAD

FIRST ML WIN

4/7/17 vs. LAD

2017: Made his Major League debut on April 7 vs. Los Angeles-NL and was on the roster for the entire season, tied for first among Major League rookies with II wins.

- Also ranked third in innings pitched (156.0), fifth in ERA (4.10, min. 15 starts) and seventh in strikeouts (107) among all Major League rookies.
- His 11 wins tied for the fourth-most among rookies in franchise history ... his 4.10 ERA was the fourth-lowest by a rookie in franchise history, the lowest since Jhoulys Chacin set the franchise record for rookies in 2010 (3.28).
- Was 9-7 with a 3.77 ERA (107.1 IP, 45 ER) in 18 starts prior to the All-Star break ... went 2-4 with a 4.81 ERA (48.2 IP, 26 ER) in 15 appearances, 10 starts, in the second half.
- Scored upon in two of five relief appearances with a 2.84 ERA (6.1 IP, 2 ER) ... first career relief appearance on July 15 at New York-NL, and four relief appearances in July.
- Went 6-8 with a 3.72 ERA (87.0 IP, 36 ER) in 19 appearances, 16 starts, at Coors Field ... the 10th-lowest home ERA in franchise history among all pitchers, the second-lowest by a Rockies rookie (Denny Stark, 3.21 in 2002)
- In the last game prior to the All-Star break on July 9, took a no-hit bid through 8.1 innings before allowing a hit
 to Melky Cabrera with one out in the ninth inning ... it was the longest no-hit bid in Denver in franchise history
 and the second-longest in any ballpark in Rockies history behind Ubaldo Jiménez' no-hitter in Atlanta in 2010.
- Hit his first professional home run May 21 at Cincinnati, a solo home run off Bronson Arroyo ... also recorded a double in the game.

2016: Made his Double-A and Triple-A debuts and was named an MiLB.com Organization All-Star.

- Assigned to Double-A Hartford on April 6 and made his Double-A debut April 7 against Richmond, pitching five innings and allowing one run on four hits with one walk and three strikeouts.
- Promoted to Triple-A Albuquerque June 25 and made his Triple-A debut the same day vs. Salt Lake City and allowed five runs (four earned) on 11 hits with two walks and five strikeouts.
- Invited to his first Major League Spring Training and went I-0 with a 3.52 ERA (7.2 IP, 3 ER), one walk and four strikeouts across two Cactus League games with one start.

2015: Began the season with Rookie-Level Grand Junction and made two starts before being promoted to High-A Modesto for the remainder of the season.

- Allowed no runs on two hits with two walks and nine strikeouts across seven innings pitched over two starts with Grand Junction ... was promoted to Modesto Aug. I.
- Played for Salt River Rafters of the Arizona Fall League and was named as a Rising Star after going 4-1 with a 2.84 ERA (25.1 IP, 8 ER), 26 hits, three home runs, seven walks and 13 strikeouts across six starts.



(FREELAND, continued)

2014: Initially assigned to Grand Junction after being drafted.

 Held left-handed hitters to a .059 average across both levels ... following the season, Baseball America ranked him as the third-best Rockies prospect and Baseball Prospectus rated him the 76th-best prospect in all of baseball.

PERSONAL: Kyle Richard Freeland ... resides in Scottsdale, Ariz., in the offseason.

- A Denver native who attended Thomas Jefferson High School ... his mother works at the elementary school
 he attended in Denver, Holm Elementary.
- · Went to college at the University of Evansville in Indiana.
- · Rated the seventh overall player in the 2014 Draft by MLB.com and the fifth overall player by Baseball America
- Was originally drafted by Philadelphia out of high school in the 35th round of the 2011 First-Year Player Draft, but did not sign.
- Twitter handle is @KFREE 21.

HIGHS AND LOWS	}
Most IP	8.1, July 9, 2017 vs. CWS
Runs	6, April 12, 2017 vs. SD
ER	6, April 12, 2017 vs. SD
Hits	10, 2x, last: Aug. 26, 2017 at ATL
HRs	
Walks	5, Aug. 20, 2017 vs. MIL
Strikeouts	9, July 9, 2017 vs. CWS
10+ Strikeout Games	None
Win Streak	3, July 9-30, 2017
Losing Streak	

						FRI	4 4	ANI	o's	CA	REE	R	REC	ORI	0							
Year	Team	W	L	ERA	G	GS	CG	SHO	GF	sv	,	ΙP	Н	R	ER	HR	НЕ	в в	3 IB	B SC) WP	вк
2014	Grand Junction	- 1	0	1.56	5	5	0	0	0	0) [7.1	16	4	3	0		1 :	2	0 I.	5 I	0
	Asheville	2	0	0.83	5	5	0	0	0	0	2	1.2	14	4	2	- 1	() .	4	0 1	8 0	0
2015	Grand Junction	0	0	0.00	2	2	0	0	0	0)	7.0	2	0	0	0		2 :	2	0	9 0	0
	Modesto	3	2	4.76	7	7	0	0	0	0	3	9.2	48	22	21	5	() (В	0 1	9 2	0
2016	Hartford	5	7	3.87	14	14	0	0	0	0	8	88. I	84	43	38	9		1 2.	5	0 5	1 3	0
	Albuquerque	6	3	3.91	12	12	0	0	0	0	7	3.2	81	36	32	7		l l'	9	0 5	7 I	0
2017	COLORADO	11	11	4.10	33	28	0	0	0	0	15	6.0	169	78	71	17		3 63	3	4 10	7 I	2
Minor	r League Totals	17	12	3.49	45	45	0	0	0	0	24	7.2	245	109	96	22		5 60	0	0 16	97	0
Major	r League Totals	-11	-11	4.10	33	28	0	0	0	0	15	6.0	169	78	71	17		3 63	3	4 10	7 I	2
Year	Team	Α	VG	G	AB	R	Н	2B	3B	HR	RBI	SAC	SF	HBP	BB	IBB	so	SB	CS	GIDP	OBP	SLG
2017	COLORADO		154	35	52	3	8	- 1	0	- 1	2	3	0	0	- 1	0	30	0	0	0	.170	.231
Major	r League Totals		154	35	52	3	8		0	T	2	3	0	0	T	0	30	0	0	0	.170	.231

	FRI	EELA	ND'S (CARE	ER F	IELD	ING	•		
POS.	G	GS	INN	TC	РО	Α	Е	DP	PCT	_
Р	33	28	156.0	38	3	32	3	2	.921	

FREELAND'S CAREER TRANSACTIONS

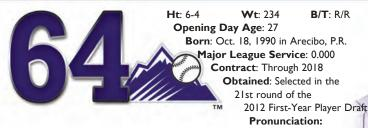
- 2014: Selected in the first round (eighth overall) of the First-Year Player Draft.
- 2017: Placed on the 10-day disabled list (left groin strain), Aug. 5; reinstated from the disabled list, Aug. 15.

	HOME RUNS	5 (1)
Date	Орр.	Pitcher
5/21/17	at CIN	Bronson Arroyo



RAYAN GONZÁLEZ

Right-Handed Pitcher



RYE-in gon-ZAH-luhz

CAREER HIGHLIGHTS

- Second Major League Spring Training in 2018 after missing all of '17 due to Tommy John surgery
- Named an Arizona Fall League Rising Star as a member of the Salt River Rafters in 2016
- Recorded his first career win April 12, 2013 as a member of the Low-A Asheville Tourists

2017: Missed the entire 2017 season due to Tommy John surgery.

2016: Spent the season with Double-A Hartford and made a club-high 46 appearances.

- Went 2-2 with a 3.12 ERA (52.0 IP, 18 ER), 23 walks and 49 strikeouts.
- Posted a 2.31 ERA (11.2 IP, 3 ER) in 11 relief appearances for the Arizona Fall League's Salt River Rafters ... scored upon three times ... struck out 11, walked two and allowed one home run.
- Arizona Fall League Rising Star ... made 11 appearances in the AFL, allowing three earned runs in 11.2 innings.

2015: Made 22 relief appearances and registered one save for High-A Modesto.

- · Had three stints on the seven-day disabled list
- Went 1-3 with a 6.45 ERA (22.1 IP, 16 ER), 13 walks and 25 strikeouts.

2014: His 50 relief appearances were the most on High-A Modesto and fifth-most in the California League.

- Finished with the most saves on High-A Modesto (11) and the seventh-most in the California League.
- Went 4-2 with a 2.41 ERA (33.2 IP, 9 ER) in the first half of the season.

2013: Made 49 appearances with Low-A Asheville, the most on the club.

- Recorded his first career win on April 12 vs. West Virginia ... his 12 saves were second-most on the club.
- Finished the season with a 2.68 ERA (53.2 IP, 16 ER), allowing 20 walks and a career-high 70 strikeouts.

2012: Pitched in 22 games for Rookie Level Grand Junction in his first professional season.

Recorded a 6.75 ERA (24.0 IP, 18 ER), allowing 15 walks and 27 strikeouts over the season.

PERSONAL: Rayan González ... resides in Port Orange, Fla. during the offseason with his wife Alexa Jimenez.

- · Attended Antonio Luchetti High School in his hometown of Arecibo, P.R. and went on to attend Bethune-Cookman College in Daytona, Fla.
- In his free time, he enjoys watching his favorite TV shows, which include "Prison Break," "Sons of Anarchy" and "Breaking Bad" ... he and his wife enjoy salsa dancing.
- Started playing baseball at three years old ... his grandfather, Wilfredo Gonzalez, was his biggest motivator.
- Instagram @rayang34 ... Twitter @Gonzo_Rayan.

						GO	NΖ	ÁLE	Z'S	CAF	REER	REC	OR	D							
Year	Team	w	L	ERA	G	GS	CG	SHO	GF	sv	IP	Н	R	ER	HR	НВ	ВВ	IBB	so	WP	вк
2012	Grand Junction	0	3	6.75	22	0	0	0	4	0	24.0	33	25	18	3	- 1	15	0	27	6	0
2013	Asheville	2	3	2.68	49	0	0	0	30	12	53.2	51	22	16	0	2	21	0	70	15	- 1
2014	Modesto	4	5	3.99	50	0	0	0	32	- 11	56.1	65	28	25	0	- 1	22	0	64	10	0
2015	Modesto	- 1	3	6.45	22	0	0	0	9	- 1	22.1	27	19	16	- 1	0	13	- 1	25	8	0
2016	Hartford	2	2	3.12	46	0	0	0	15	- 1	52.0	44	18	18	2	3	23	2	49	5	0
2017	DID NOT PITC	н -	-	-	-	-	-	-	-	-	-	-	-	-	-	-	-	-	-	-	-
Minor	r League Totals	9	6	4.02	189	0	0	0	90	25	208.1	220	112	93	6	7	94	3	235	44	

GONZÁLEZ'S CAREER TRANSACTIONS

- 2012: Selected in the 21st round of the First-Year Player Draft.



JON GRAY

Right-Handed Pitcher



Ht: 6-4 Wt: 232 B/T: R/R Opening Day Age: 26

Born: Nov. 5, 1991 in Shawnee, Okla.

Major League Service: 2.062 Contract: Through 2018

Obtained: Selected in the first round (third) of the 2013 First-Year Player Draft

st

CAREER HIGHLIGHTS

- · Was the Rockies' Opening Day starter in 2017, his first career Opening Day start
- · Per Fangraphs, ranked fifth in the National League with a 3.18 FIP (Fielding Independent Pitching)
- In 2016, set the Rockies' rookie single-season record for strikeouts with 185
- Set a new Rockies and Coors Field record with 16 strikeouts in his first career complete-game shutout, Sept. 17, 2016 vs. San Diego
- Earned his first career win in his 14th Major League start, May 13, 2016 vs. New York-NL
- Selected by the Kansas City Royals in the 13th round of the 2010 First-Year Player Draft and in the 10th round in 2011 by the New York Yankees but did not sign

MAJOR LEAGUE DEBUT

8/4/15 vs. SEA

FIRST ML WIN

5/13/16 vs. NYM

2017: Made his first career Opening Day start, and his first career postseason start in the National League Wild Card Game at Arizona.

- Was on the Opening Day roster for the first time after beginning 2016 on the disabled list (abdominal strain).
- Went 10-4 with a 3.67 ERA (110.1 IP, 45 ER), 30 walks and 112 strikeouts over his 20 starts in the regular
- Made three starts to begin the season, allowing six runs across 12.1 innings (4.38 ERA), before being placed on the disabled list on April 14 (broken bone, left foot).
- Went 5-1 with a 3.13 ERA (46.0 IP, 16 ER), 13 walks and 41 strikeouts at home, 5-3 with a 4.06 ERA (64.1 IP, 29 ER), 17 walks and 71 strikeouts on the road.
- Allowed three or fewer earned runs in 13 consecutive starts to end the season, the second-longest single-season streak by a Rockies starter in franchise history (longest: Ubaldo Jiménez, 14 games, 2010) ... Gray went 7-3 with a 2.64 ERA (78.1 IP, 23 ER), 16 walks and 80 strikeouts over that span.
- From July 25 through the end of the season, ranked tied for first in the National League in wins (seven), second
 in ERA (2.64), third in innings pitched (78.1 IP), sixth in strikeouts (80) and second in strikeouts-to-walk ratio
 (5.00).
- Started the National League Wild Card game at Arizona ... allowed four runs on seven hits in 1.1 innings pitched ... it was the shortest start of his career.

2016: Spent his first full season in the Major Leagues and went 10-10 with a 4.61 ERA (168.0 IP, 86 ER) while setting a Rockies rookie single-season record with 185 strikeouts.

- Earned his first career win on May 13 vs. New York-NL after allowing two runs on five hits with eight strikeouts in seven innings pitched.
- Recorded 16 quality starts, the second-most on the Rockies in 2016 (Chad Bettis with 17), and the most ever in a single season for a Rockies rookie.
- Pitched his first career complete-game shutout Sept. 17 vs. San Diego, allowing four hits and no walks with a
 Rockies and Coors Field record 16 strikeouts ... he struck out six batters in succession between the second
 and third innings to set a record for the most consecutive strikeouts for a Rockies pitcher ... he struck out four
 batters in the second inning, the fourth time in Rockies history that four opponents struck out in one inning.
- His strikeouts per nine innings rate of 9.91 led all Major League rookies, ranked sixth in the Majors overall, and was the highest single-season rate in Rockies history.



(GRAY, continued)

- Struck out 10 or more batters in six starts, the second-most 10-plus strikeout games in a single season in Rockies history ... only Pedro Astacio had more games in a season (seven in 2000) ... became the first Rockies rookie with multiple games of 10 or more strikeouts in franchise history.
- Combined for 26 strikeouts between Sept. 17 vs. San Diego and Sept. 23 at Los Angeles-NL to set a new franchise record for strikeouts over two consecutive games.
- Began the season on the 15-day disabled list with an abdominal strain and was reinstated on April 22, making
 his first start of the season that night vs. Los Angeles-NL.

2015: Made his Major League debut on Aug. 4 against Seattle, and received no decision after allowing three runs (two earned) through four innings pitched.

- Earned no decisions in his first seven Major League starts, which according to the Elias Sports Bureau, tied a
 Major League record (Al Levine) for the most starts without a decision to begin a career.
- Took the loss Sept. 14 at Los Ángeles-NL for his first career decision after allowing two earned runs on six hits with a then-career-high eight strikeouts over 4.2 innings pitched.
- Allowed two or fewer earned runs in each of his first three starts and posted a 2.40 ERA (15.0 IP, 4 ER) ...
 allowed I4 total runs across his next three outings, Aug. 21-Sept. 2, before allowing no runs at San Diego and
 two runs at Los Angeles-NL in two subsequent starts.
- Went 6-6 with a 4.33 ERA (114.1 IP, 55 ER) in 21 games, 20 starts, for Triple-A Albuquerque.

2014: Spent his first full professional season at Double-A Tulsa, making 24 starts for the Drillers.

- Went 6-3 with a 3.39 ERA (69.0 IP, 26 ER), 18 walks and 61 strikeouts in 13 starts prior to the All-Star break, en route to being named a Mid-Season Texas League All-Star.
- Struck out at least five batters in 13 of his 24 starts and recorded a 8.18 strikeouts-per-nine innings ratio on the season.
- Following the season, was named the Rockies' top prospect by MLB.com and the club's second-best prospect by Baseball America ... named baseball's 11th-best prospect by MLB.com.

2013: Pitched for Rookie Level Grand Junction and High-A Modesto after being selected third overall by the Rockies in the 2013 First-Year Player Draft.

- Combined to go 4-0 with a 1.93 ERA (37.1 IP,8 ER) over nine starts ... recorded 51 strikeouts with eight walks.
- In his first week in High-A, was named Cal League Pitcher of the Week ... he was again named Cal League Pitcher of the Week for the week of Aug. 26.
- Following the season, Baseball America ranked him as the top prospect in the Rockies farm system and the
 pitcher with the best fastball ... MLB.com named him the 14th best prospect in baseball.

PERSONAL: Jonathan Charles Gray ... married to Jacklyn Kay Gray, they reside in Denver, Colo. in the offseason.

- Member of Life City Church.
- · Attended the University of Oklahoma after spending one year at Eastern Oklahoma State College.
- They have rescued three Yorkies ... they volunteer at Plant Pet and periodically foster animals.
- Is a heavy metal music enthusiast and enjoys golfing in his free time.
- · Received the nickname "Gray Wolf" after getting a tattoo of a wolf paw print on his left arm in college.
- Twitter handle is @MrGrayWolf22.

2017	HIGHS AND LOWS	CAREER 9.0, Sept. 17, 2016 vs. SD
		4, Sept. 17, 2016 vs. SD
8, July 14 at NYM	Runs	9, May 19, 2016 at STL
8, July 14 at NYM	ER	9, May 19, 2016 at STL
9, July 14 at NYM	Hits	
		5, June 22, 2016 at NYY
		16, Sept. 17, 2016 vs. SD
		8, last: Sept. 12, 2017 at ARI (10 SO)
		4, Sept. 7-27, 2017
I, 4x, last: Sept. 2 vs. ARI	Losing Streak	2, 4x, last: Sept. 23-29, 2016



(GRAY, continued)

							GR/	Y'S	CA	RE	ER RE	COF	RD								
Year	Team	W	L	ERA	G	GS	CG	SHO	GF	S۷	IP	Н	R	ER	HR	НВ	ВВ	IBB	so	WP	ВК
2013	Grand Junction	0	0	4.05	4	4	0	0	0	0	13.1	15	8	6	0	- 1	2	0	15	0	- 1
	Modesto	4	0	0.75	5	5	0	0	0	0	24.0	10	3	2	0	0	6	0	36	- 1	0
2014	Tulsa	10	5	3.91	24	24	0	0	0	0	124.1	107	58	54	10	4	41	0	113	5	0
2015	Albuquerque	6	6	4.33	21	20	- 1	0	0	0	114.1	129	61	55	9	4	41	2	110	9	- 1
	COLORADO	0	2	5.53	9	9	0	0	0	0	40.2	52	26	25	4	2	14	2	40	3	0
2016	Modesto	0	- 1	2.08	2	2	0	0	0	0	8.2	8	5	2	0	0	3	0	- 11	- 1	- 1
	COLORADO	10	10	4.61	29	29	- 1	- 1	0	0	168.0	153	92	86	18	12	59	2	185	7	0
2017	COLORADO	10	4	3.67	20	20	0	0	0	0	110.1	113	47	45	10	2	30	0	112	3	- 1
	Lancaster	0	0	0.00	- 1	- 1	0	0	0	0	4.0	4	0	0	0	0	- 1	0	5	- 1	0
	Albuquerque	0	0	1.93	2	2	0	0	0	0	9.1	10	6	2	2	0	5	0	13	0	0
Minor	League Totals	20	12	3.65	59	58	- 1	0	0	0	298.0	283	141	121	21	9	99	2	303	17	3
Major	League Totals	20	16	4.40	58	58	- 1	- 1	0	0	319.0	318	165	156	32	16	103	4	337	13	
Year	Team	Α	VG	G	АВ	R	н	2B	3B	HR	RBI SA	C SF	НВР	вв	IBB	so	SB (cs (GIDP	ОВР	SLG
				_			_	-	-	-		_	_	_	-		-	-	-		

Year	Team	AVG	G	AB	R	<u>H</u>	2B	3B	HR	RBI	SAC	SF	HBP	BB	IBB	SO	SB	CS	GIDP	OBP SLG
2015	COLORADO	.000	9	- 11	- 1	0	0	0	0	0	0	0	0	2	0	6	0	0	0	.154 .000
2016	COLORADO	.149	29	47	2	7	2	0	0	4	6	0	0	2	0	30	0	0	0	.184 .191
2017	COLORADO	.079	19	38	3	3	0	0	- 1	3	4	0	0	- 1	0	27	0	0	0	.103 .158
Major	League Totals	.104	54	96	6	10	2	0	- 1	7	10	0	0	5	0	63	0	0	0	.149 .156

						GRAY	"S	CAR	ŒΕ	POS	STS	EAS	ON	RE	CO	RD							
Year	Series	Team	Орр	W	L	ERA	G	GS	CG	SHO	GF	sv	IP	н	R	ER	HR	НВ	ВВ	IBB	so	WP	вк
2017	NLWC	COL	ARI	0	- 1	27.00	-1	- 1	0	0	0	0	1.1	7	4	4	- 1	0	0	0	2	0	0
Posts	eason To	otals		0	ı	27.00	ı	- 1	0	0	0	0	1.1	7	4	4	- 1	0	0	0	2	0	0

		GRAY	r's ca	REEF	R FIE	LDIN	IG			
POS.	G	GS	INN	тс	РО	Α	Е	DP	PCT	
P	58	58	319.0	42	17	23	2	0	.952	

GRAY'S CAREER TRANSACTIONS

- 2010: Selected by Kansas City in the 13th round of the First-Year Player Draft, but did not sign.
- 2011: Selected by New York-AL in the 10th round of the First-Year Player Draft, but did not sign.
- 2013: Selected by Colorado in the first round (third overall) of the First-Year Player Draft.
- 2016: Placed on the 15-day disabled list (abdominal strain), April 3; sent to Minors for rehabilitation (Modesto),
 April 10; recalled from Minors rehab, April 22.
- 2017: Placed on 10-day disabled list (broken bone in left foot), April 14; sent to Minors for rehabilitation (Lancaster, Albuquerque), June 14; recalled from Minors rehab, June 30.

COME	PLETE GA	MES (I)
Date	Орр.	Runs Allowed
9/17/16	SD	0

H	IOME RU	NS (I)
Date 7/5/17	Opp. CIN	Pitcher Scott Feldman

10+ S7	TRIKEOUT G	SAMES (8)
Date	Орр.	Strikeouts
4/22/16	LAD	10
5/2/16	at SD	П
6/5/16	at SD	12
8/23/16	at MIL	10
9/17/16	SD	16
9/23/16	at LAD	10
6/30/17	at ARI	10
9/12/17	at ARI	10

GARRETT HAMPSON

Infielder / Non-Roster Invitee



Opening Day Age: 23 Born: Oct. 10, 1994 in Reno, Nev.

Major League Service: 0.000

Contract: Selected in the third round of the 2016 First-Year Player Draft

B/T: R/R

CAREER HIGHLIGHTS

- In 2017, was named a MiLB.com Organization All-Star, a High-A California League Post-Season All-Star and a California League Mid-Season All-Star
- In 2016, was named a Mid-Season and Post-Season All-Star in the Short-Season Northwest League and was named a Baseball America Short-Season All-Star
- Ranked the #8 prospect in the Rockies organization by Baseball America and by MLB.com ... also graded as having the Best Strike-Zone Discipline and as being the Best Defensive Infielder in the Rockies system

2017: Spent the entire season with High-A Lancaster where he was named a California League Mid-Season and Post-Season All-Star.

- · Finished first in the California League in runs (113) and triples (12), tied for first in multi-hit games (55), second in batting average (.326) and stolen bases (51), and third in on-base percentage (.387).
- Hit .400 (52-for-104) with runners in scoring position ... started 71 games at second base and 55 games at shortstop.
- Batted .321 (9-for-28) in seven postseason games with five walks and two strikeouts.
- Named California League Player of the Week on Aug. 13 after going 11-for-25 (.440) with one homer, one triple, two doubles and five steals over six games.

2016: In his first professional season, was named a Northwest League Mid-Season and Post-Season All-Star.

- Led the Northwest League in walks, triples and stolen bases, placed third in on-base percentage and fifth in total bases ... his 36 stolen bases tied the Hawks franchise record.
- Was named a Baseball America Short-Season All-Star after the season.
- Went 3-for-4 with a triple in his first professional game, June 20 vs. Salem-Keizer.
- · Recorded his first career multi-home run game Sept. 2 vs. Everett.

PERSONAL: Garrett Reese Hampson ... son of Chris and Marjie ... has an older brother, Colton ... resides in Reno, Nev., in the offseason.

- · Attended Long Beach State, where he majored in consumer affairs.
- Played for the USA Collegiate National Team in 2015.
- · Was originally selected by Washington in the 26th round of the 2013 First-Year Player Draft out of Reno High School, but did not sign.
- · His hobbies include playing golf and the outdoors.

					H	٩MP	SO	N'S	CA	REE	RR	EC	ORE								
Year	ear Team AVG G AB R H 2B 3B HR RBI SAC SF HBP BB IBB SO SB CS GIDP OBP															SLG					
2016	Boise	.301	68	256	43	77	14	8	2	44	0	7	- 1	48	- 1	56	36	4	- 1	.404	.441
2017	Lancaster	.326	127	533	113	174	24	12	8	70	4	8	2	56	- 1	77	51	14	2	.387	.462
Minor	League Totals	.318	195	789	156	25 I	38	20	10	114	4	15	3	104	2	133	87	18	3	.393	.455

HAMPSON'S CAREER TRANSACTIONS

- 2016: Selected by Colorado in the third round of the First-Year Player Draft.



SAM HILLIARD

Outfielder / Non-Roster Invitee



Ht: 6-5 Wt: 241 B/T: L/L
Opening Day Age: 24
Born: Feb. 21, 1994 in Mansfield, Texas
Major League Service: 0.000

Contract: Through 2018
Obtained: Selected in the 15th

round of the 2015 First-Year Player Draft



- In 2017, named a High-A California League Mid-Season All-Star
- Career highs with 133 games, 95 runs, 161 hits, 23 doubles, 21 home runs, 92 RBI and 37 stolen bases in 2017 ... one of five players in the Minor Leagues with at least 20 homers and 30 steals
- In 2016, named a Low-A South Atlantic League Mid-Season All-Star
- Has garnered two Player of the Week Awards: May 1-7, 2017 with High-A Lancaster and May 23-29, 2016 with Low-A Asheville

2017: Spent the entire season with High-A Lancaster where he was named a California League Mid-Season All-Star.

- Ranked second in the California League in home runs (21) and games played (133), second in RBI (92) and third in stolen bases (37).
- Was one of five players in the Minor Leagues with at least 20 home runs and 30 stolen bases.
- Led Lancaster with two multi-home run games ... recorded his second multi-home run game in the final game
 of the season, Sept. 4 vs. Inland Empire.
- Named the California League Player of the Week for May 1-7 after batting .417 (10-for-24) with two home runs and 10 RBI.
- · Batted .336 (95-for-283) with 16 home runs at home, .261 (66-for-253) with five home runs on the road.
- Started 85 games in right field, 29 games in left field and four games in center field ... also started four games at first base, his first professional experience at the position.
- Batted .400 (12-for-30) with one home run, five RBI and four stolen bases in seven postseason games.

2016: Named a Low-A South Atlantic League Mid-Season All-Star.

- Tied for the league-lead in RBI and finished in the top 10 in the league in games played, runs, home runs, stolen bases, total bases (207) and slugging percentage.
- · Started 60 games in left field, 54 games in right field and six games in center field.

2015: Spent his first professional season with Rookie Level Grand Junction as the club's starting right fielder.

 Led the club in triples, RBI, slugging percentage and walks ... ranked third in the Pioneer League in triples and sixth in the league in slugging percentage.

PERSONAL: Samuel Beauman Hilliard ... has two older brothers, Blake and Max ... resides in Westworth Village, Texas in the offseason.

- Attended Mansfield High School in Mansfield, Texas.
- Finished his collegiate career at Wichita State after playing at Navarro College (Texas) in 2013 and Crowder College (Mo.) in 2014 ... studied business management.
- His father played football at the University of Texas and his mother was Miss Texas 1984 and runner-up to Miss America.
- · His hobbies include golfing, traveling, hunting and fishing.

					Н	ILLI	ARI	o's	CA	REE	R RE	C	ORD								
Year	Year Team AVG G AB R H 2B 3B HR RBI SAC SF HBP BB IBB SO SB CS GIDP O															OBP	SLG				
2015	Grand Junction	.306	60	222	45	68	13	8	7	42	0	4	0	36	0	55	12	4	4	.397	.532
2016	Asheville	.267	127	461	71	123	23	5	17	83	4	3	3	56	3	150	30	12	6	.348	.449
2017	Lancaster	.300	133	536	95	161	23	7	21	92	5	4	2	50	2	154	37	17	2	.360	.487
Minor	League Totals	.289	320	1219	211	352	59	20	45	217	9	Ш	5	142	5	359	79	33	12	.362	.481

HILLIARD'S CAREER TRANSACTIONS

2015: Selected by Colorado in the 15th round of the First-Year Player Draft.



JEFF HOFFMAN

Right-Handed Pitcher



It: 6-5 Wt: 209 B/T: R/R Opening Day Age: 25

Born: Jan. 8, 1993 in Latham, N.Y.

Major League Service: 0.155 Contract: Through 2018 Obtained: Acquired via trade

from the Toronto Blue Jays, July 28, 2015

CAREER HIGHLIGHTS

- Pitched a scoreless inning for the U.S. squad in the 2016 Futures Game in San Diego
- · Acquired from the Blue Jays in a six-player deal, July 28, 2015, that included Troy Tulowitzki
- Drafted by the Toronto Blue Jays in the first round (ninth overall) of the 2014 First-Year Player Draft out of East Carolina University
- Underwent Tommy John surgery prior to Major League Baseball's First-Year Player Draft in 2014
 ... was shut down after experiencing arm soreness in April of his final collegiate season

MAJOR LEAGUE DEBUT

8/20/16 vs. CHC

FIRST ML WIN

5/11/17 vs. LAD

2017: In five stints with the Rockies, went 6-5 with a 5.89 ERA (99.1 IP, 65 ER) across 23 appearances, 16 starts.

- In his 16 starts, went 6-5 with a 5.28 ERA (90.1 IP, 53 ER) ... was 0-0 with a 12.00 ERA (9.0 IP, 12 ER) across seven relief appearances.
- Made his first appearance with the Rockies as the 26th man of a doubleheader against the Chicago Cubs on May 9 ... pitched 1.1 innings of relief ... did not make another relief appearance until September, when he would make six relief appearances with no starts.
- · Recorded his first Major League win May 11 vs. Los Angeles-NL, starting a streak of four consecutive wins.
- · Allowed one run in four consecutive starts May 22-June 15, going 3-0 with a 1.42 ERA (25.1 IP, 4 ER).
- Pitched a career-high seven innings five times, including recording consecutive seven-inning starts two separate times ... pitched seven innings in consecutive starts at Coors Field on July 3 vs. Cincinnati and July 8 vs. Chicago-AL, after never working more than 5.1 innings at home.
- Was 3-1 with a 3.23 ERA (30.2 IP, 11 ER) in five day game starts ... was 3-4 with a 6.34 ERA (59.2 IP, 42 ER) in his 11 starts at night.
- In eight starts with Triple-A Albuquerque, went 3-3 with a 4.71 ERA (49.2 IP, 26 ER), 19 walks and 47 strikeours

2016: Made his Major League debut, pitching for Colorado in eight games with six starts after spending most of the campaign with Triple-A Albuquerque.

- Made his Major League debut on Aug. 20 vs. Chicago-NL at Coors Field ... allowed seven hits and seven runs (six earned) with one walk and two strikeouts ... fanned Jorge Soler to end the second inning for his strikeout.
- Pitched three scoreless innings in his debut before a four-run fourth ...allowed a three-run home run to Kris Bryant in the fifth inning.
- Was 0-1 with a 5.79 ERA (14.0 IP, 9 ER) in three starts at home ... 0-3 with a 4.15 ERA (17.1 IP, 8 ER) in five
 games, three starts, on the road.
- 0-4 with a 5.27 ERA (27.1 IP, 16 ER) in six starts ... no decisions and a 2.25 ERA (4.0 IP, 1 ER) in two relief appearances.
- Spent most of 2016 at Albuquerque, going 6-9 with a 4.02 ERA (118.2 IP, 53 ER) in 22 starts ... was 4-4 with a 3.02 ERA (62.2 IP, 21 ER) in 11 road starts, 2-5 with a 5.14 ERA (56.0 IP, 32) in 11 home outings.
- His 124 strikeouts and 9.4 strikeouts per nine innings both ranked second in the Pacific Coast League at the time he joined the Rockies' roster.

(HOFFMAN, continued)

2015: Made 13 starts for the Blue Jays organization before being traded to the Rockies in a six-player deal on July 27.

- Went 3-3 with a 3.21 ERA (56.0 IP, 20 ER) in 11 starts with High-A Dunedin before being promoted to Double-A New Hampshire.
- Made two starts with New Hampshire before being traded to the Rockies.
- In seven starts with Double-A New Britain, went 2-2 with a 3.22 ERA (36.1 IP, 13 ER) ... held opponents to a .209 batting average.
- In 20 total starts combined among all three clubs, went 5-5 with a 3.03 ERA (104.0 IP, 35 ER) in his first season
 pitching professionally.

2014: Did not pitch his first professional season, recovering from Tommy John surgery.

PERSONAL: Jeffrey Robert Hoffman, son of Jeff Hoffman and Michelle Hoffman-Krege ... has two siblings, brother, Tyler, and sister, Arianna

- · Married to Marissa, they reside in Scottsdale, Ariz., in the offseason.
- Attended Shaker High School in Latham, N.Y., where he lettered in baseball and basketball ... had his number retired by the school in 2017.
- Majored in sports management at East Carolina University and was named to the ECU Director of Athletics Honor Roll in 2012.
- Originally selected by the Toronto Blue Jays in the first round (ninth overall), of the 2014 First-Year Player
 Draft out of East Carolina University ... is East Carolina's highest draft pick ever in the four major sports.
- Enjoys playing golf and Xbox in his free time.
- · Twitter handle is @hoff 23.

2017	HIGHS AND LOWS	CAREER
7.0, 5x, last: Aug. 6 vs. PHI	Most IP	7.0, 5x, last: Aug. 6, 2017 vs. PHI
None	Low-hit CG	None
9, June 21 vs. ARI	Runs	9, June 21, 2017 vs. ARI
9, June 21 vs. ARI	ER	9, June 21, 2017 vs. ARI
9, July 21 vs. PIT	Hits	
4, Aug. 17 vs. ATL	HRs	4, Aug. 17, 2017 vs. ATL
	Walks	
9, June 4 at SD	Strikeouts	
	10+ Strikeout Games	
4, May 11-June 10		4, May 11-June 10, 2017
	Losing Streak	

	HOFFMAN'S CAREER RECORD																						
Year	Team	w	L	ERA	G	GS	CG	SHO	GF	= s	٧	IP	Н	R	ER	HR	НЕ	в в	B II	зв	so	WP	вк
2015	Dunedin	3	3	3.21	- 11	- 11	0	0	()	0	56.0	59	20	20	4		3 1	5	0	38	6	0
	New Hampshire	0	0	1.54	2	2	0	0	()	0	11.2	9	2	2	0	()	2	0	8	0	0
	New Britain	2	2	3.22	7	7	0	0	()	0	36.1	27	14	13	3	:	2 I	0	1	29	- 1	0
2016	Albuquerque	6	9	4.02	22	22	0	0	()	0	118.2	117	60	53	- 11		7 4	4	0	124	5	0
	COLORADO	0	4	4.88	8	6	0	0	()	0	31.1	37	29	17	7	() [7	1	22	4	0
2017	Albuquerque	3	3	4.71	10	10	0	0	()	0	49.2	44	31	26	3		5 1	9	0	47	8	0
	COLORADO	6	5	5.89	23	16	0	0	3	3	0	99.1	106	66	65	15		1 4	0	1	82	2	0
Minor	League Totals	14	17	3.77	52	52	0	0	()	0 2	72.1	256	127	114	21	- 13	7 9	0	1	246	20	0
Major	League Totals	6	9	5.65	31	22	0	0	3	3	0 I	30.2	143	95	82	22	- 4	1 5	7	2	104	6	0
Year	Team	A۱	/G	G	AB	R	н	2B	3B	HR	RBI	SAC	SF	НВР	вв	IBB	so	SB	cs	GI	DP	ОВР	SLG
2016	COLORADO	.0	00	8	8	0	0	0	0	0	0	- 1	0	0	0	0	2	0	0		0	.000	.000
2017	COLORADO	.0	91	23	33	- 1	3	- 1	0	0	- 1	3	0	0	0	0	17	0	0		I	.091	.121
Major	League Totals	.0	73	31	41	- 1	3	- 1	0	0	- 1	4	0	0	0	0	19	0	0		I	.073	.098

HOFFMAN'S CAREER FIELDING														
POS.	G	GS	INN	тс	РО	Α	Е	DP	PCT					
P	31	22	130.2	22	8	13			.955					

HOFFMAN'S CAREER TRANSACTIONS

- 2014: Selected by Toronto in the first round (ninth overall) of the First Year Player Draft.
- 2015: Acquired by Colorado from Toronto along with RHP Miguel Castro, RHP Jesus Tinoco and SS José Reyes in exchange for RHP LaTroy Hawkins and SS Troy Tulowitzki, July 28.



AUSTIN HOUSE

Right-Handed Pitcher / Non-Roster Invitee





CAREER HIGHLIGHTS

- First Major League Spring Training in 2018
- · Named Mid-Season All-Star in 2015 as a member of Double-A New Britain
- Was named a MiLB.com Organization All-Star as in 2014 as a member of the Athletics

2017: Made 49 appearance for Triple-A Albuquerque, the most on the club and tied for the sixth-most in the Pacific Coast League.

- · Set a career high with eight wins, tied for the second-most on the club.
- Went 8-2 with a 1.85 ERA (68.0 IP, 14 ER), 23 walks and 53 strikeouts.
- · Led the team with 11 holds, which were tied for third-most in the Pacific Coast League.

2016: In 45 combined games between Double-A Hartford and Albuquerque, went 7-4 with 4.90 ERA (60.2 IP, 33 ER), 21 walks and 59 strikeouts.

• In a 13-game, mid-season stint with Albuquerque, went 2-1 with a 7.56 ERA (16.2 IP, 14 ER).

2015: In his first season in the Rockies organization, recorded 20 saves for Double-A New Britain, the most on the club and fourth-most in the Eastern League.

- Led the team with a career-high 52 appearances, going 3-4 with a 4.13 ERA (52.1 IP, 24 ER) ... his 42 games finished were first on the team and third in the Eastern League.
- Was named an Eastern League Mid-Season All-Star after registering 19 saves in the first half of the season

2014: Made a team-high 46 appearances with Double-A Stockton in the Oakland organization.

- His 19 saves were tied for the most on the club and the second-most in the California League.
- Struck out 79 batters in 52.2 innings pitched (13.1 K/9) with Stockton.
- · Appeared in four games for Triple-A Sacramento, where he pitched seven scoreless innings.
- Was traded to Colorado in exchange for Rule 5 draft pick Mark Canha, Dec. 11.

2013: Made 36 appearances for Low-A Beloit, going 3-4 with a 3.97 ERA (99.2 IP, 44 ER), 43 walks and 72 strikeouts.

· His nine saves were second-most on the team and fourth among all A's Minor Leaguers.

2012: Spent a majority of his first professional season with Short-Season Vermont ... played in two games with Low-A Burlington.

Played in 18 games with Short-Season Vermont and went 1-0 with a 1.85 ERA (25.2 IP, 3 ER) with 33 strikeouts ... limited opposing hitters to a .149 average.

PERSONAL: Austin Paul House ... son of Brad and Loretta ... has one older brother, Cameron ... resides in Albuquerque, N.M. in the offseason.

- Attended La Cueva High School in Albuquerque and the University of New Mexico, where he studied advertising and marketing.
- · His hobbies include golfing, hiking, fishing, bowling and playing basketball with his nephew.
- · Started playing baseball at a young age and was taught by his brother, father and grandfather.
- · Enjoys collecting vinyl records.
- Favorite food is his mother's posole and green chile chicken stew ... favorite music is mostly oldies, but anything from classic rock to R&B.
- · Favorite movies are anything by Quentin Tarantino.



(HOUSE, continued)

	HOUSE'S CAREER RECORD																				
Year	Team	W	L	ERA	G	GS	CG	SHO	GF	SV	IP	Н	R	ER	HR	НВ	BB	IBB	so	WP	ВК
2012	Vermont	- 1	0	1.05	18	0	0	0	14	5	25.2	13	5	3	0	0	10	0	33	- 1	0
	Burlington	0	0	3.38	2	0	0	0	- 1	0	2.2	2	- 1	- 1	0	0	- 1	0	3	0	0
2013	Beloit	3	4	3.97	36	9	- 1	0	18	9	99.2	93	48	44	9	2	43	- 1	72	13	0
2014	Sacramento	0	0	0.00	4	0	0	0	2	0	7.0	3	0	0	0	2	4	0	3	- 1	0
	Stockton	3	4	3.46	46	0	0	0	41	19	54.2	47	22	21	4	3	19	- 1	79	5	0
2015	New Britain	3	4	4.13	52	0	0	0	42	20	52.1	73	28	24	- 1	2	18	2	39	2	0
2016	Albuquerque	2	- 1	7.56	13	0	0	0	4	0	16.2	25	19	14	3	0	7	0	15	2	0
	Hartford	5	3	3.89	32	0	0	0	12	2	44.0	46	21	19	- 1	0	14	- 1	44	0	0
2017	Albuquerque	8	2	1.85	49	0	0	0	20	3	68.0	56	16	14	2	0	23	- 1	53	4	0
Minor	League Totals	25	18	3.40	252	9	- 1	0	154	58	370.2	358	160	140	20	9	139	6	341	28	0

HOUSE'S CAREER TRANSACTIONS

- 2012: Selected in the 14th round of the First-Year Player Draft by Oakland.
- 2012: Selected in the Fact Found of the Fact Found of

SAM HOWARD

Left-Handed Pitcher





CAREER HIGHLIGHTS

- · Second Major League Spring Training in 2018
- MiLB.com Organization All-Star in 2017 and 2015
- Was added to the Rockies' 40-man roster on Nov. 20, 2017
- · Named a Mid-Season All-Star in the California League in 2016
- Pitched a complete-game shutout in 81 pitches as a member of Low-A Asheville, July 27, 2015

2017: Attended his first Major League Spring Training before splitting the season between Double-A Hartford and Triple-A Albuquerque

- Was named a MiLB.com Organization All-Star ... began the season in Hartford prior to making his Triple-A
 debut on June 16 ... made his strongest Triple-A start on July 4, holding Sacramento scoreless on three hits
 over eight innings pitched with no walks and a career-high-tying 10 strikeouts.
- Was added to the 40-man roster on Nov. 20.

2016: Split the season between High-A Modesto and Double-A Hartford, going a combined 9-9 with a 3.35 ERA (156.0 IP, 58 ER) and a career high 140 strikeouts.

- Named a Mid-Season All-Star in the High-A California League after going 4-3 with a 2.47 ERA (65.2 IP, 18 ER) in 11 starts with Modesto ... held opponents to a .184 batting average.
- In his last 10 starts with Double-A Hartford, went 5-1 with a 2.72 ERA (59.2 IP, 18 ER) ... pitched seven innings in each of his last three starts of the season.

2015: Made 25 starts with Low-A Asheville, going 11-9 with a 3.43 ERA (134.0 IP, 51 ER) and 122 strikeouts, the most in the South Atlantic League.

- Recorded a team-high I I wins, tied for fifth-most in the South Atlantic League, en route to being named MiLB.com Organization All-Star.
- Pitched a complete-game shutout in only 81 pitches July 27 vs. Rome ... allowed four hits and no walks with five strikeouts across nine innings.

2014: Went 1-3 with a 5.40 ERA (53.1 IP, 32 ER) across 14 appearances, 13 starts, with Rookie Level Grand Junction in his first professional season.

Pitched into the sixth inning in each of his last two starts of the season, allowing a combined three runs in 11.1 innings pitched.

PERSONAL: Sam James Howard ... son of Tom and Beverly, resides in Cartersville, Ga., in the offseason.

- · Hobbies include hunting, fishing and playing golf.
- Played baseball at Cartersville High School ... attended Georgia Southern University for three years prior to being drafted by the Rockies.
- His brother, Jack, played golf at the Air Force Academy and now flies the F-16 Fighting Falcon.
- Twitter handle is @Sam Howard32.

						HC)W	ARD	'S C	CAR	EER F	REC	ORD								
Year	Team	W	L	ERA	G	GS	CG	SHO	GF	SV	IP	Н	R	ER	HR	HB	BB	IBB	SO	WP	BK
2014	Grand Junction	- 1	3	5.40	14	13	0	0	0	0	53.1	73	34	32	6	- 1	10	0	42	6	0
2015	Asheville	-11	9	3.43	25	25	- 1	- 1	0	0	134.0	131	62	51	8	3	32	0	122	4	- 1
2016	Modesto	4	3	2.47	- 11	- 11	0	0	0	0	65.2	43	24	18	3	6	24	0	73	- 1	0
	Hartford	5	6	3.99	16	16	0	0	0	0	90.1	113	51	40	- 11	3	28	0	67	- 1	0
2017	Hartford	- 1	4	2.33	9	9	- 1	- 1	0	0	46.1	31	13	12	5	2	10	0	40	- 1	0
	Albuquerque	4	4	3.89	15	14	0	0	- 1	0	81.0	82	35	35	6	3	33	9	64	0	0
Minor	League Totals	26	29	3.59	90	88	2	2		0	470.2	473	219	188	39	18	137	0	408	13	\equiv

HOWARD'S CAREER TRANSACTIONS

- 2014: Selected in the third round of the First-Year Player Draft.



CHRIS IANNETTA

Catcher



Wt: 232 **B/T**: R/R Opening Day Age: 34

Born: April 8, 1983 in Providence, R.I.

Major League Service: 11.013 Contract: Through 2019

Obtained: Signed as a Major League

free agent, Dec. 8, 2017



- Returns to the Rockies for a second career stint after signing a two-year contract on Dec. 8, 2017
- Is the Rockies' all-time leader among catchers in games played (458) and walks (241), and ranks second in runs (196), hits (336), home runs (63) and RBI (236)
- Was originally selected by Colorado in the fourth round of the 2004 First-Year Player Draft out of the University of North Carolina
- Has appeared in the postseason twice: in the 2014 ALDS with Los Angeles-AL and in the 2017 NLDS with Arizona ... was also a part of the 2007 and 2009 Rockies postseason clubs

MAJOR LEAGUE DEBUT

8/27/06 vs. SD

FIRST ML HIT

8/27/06 vs. SD (single, Jake Peavy)

FIRST ML HOME RUN

9/12/06 at SF (Jonathan Sanchez)

2017: Returned to the National League on a one-year contract with Arizona, where he made his 10th Opening Day roster.

- Batted .254 (69-for-272) with 19 doubles, 17 home runs, 43 RBI and 37 walks in 89 games for Arizona.
- · Recorded a career-high seven RBI on June 8 vs. San Diego, and then set a new career high on Sept. 22 vs. Miami with eight RBI ... he became the 21st player (24th time) since 1913 to have multiple games with seven or more RBI in the same season.
- · Of his 17 home runs, nine either tied the game or gave Arizona the lead ... 17 home runs was the second-most of his career, most since hitting 18 home runs in 2008 as a member of the Rockies.
- · His 4.03 catcher's ERA ranked sixth among all NL catchers with at least 500.0 innings caught.
- · Suffered a concussion on May 12 vs. Pittsburgh following a hit by pitch, and went on a seven-day concussion disabled list.

2016: Signed a one-year contract with Seattle and played in 94 games for the Mariners.

- · Batted .210 (62-for-295) with 23 runs, 14 doubles, seven home runs, 24 RBI, 38 walks and 83 strikeouts.
- Appeared in 70 games in the first half, and 24 games following the All-Star break ... batted .242 (44-for-182) with 16 runs, 10 doubles, six home runs, 18 RBI, 25 walks and 47 strikeouts through June 20, and batted .159 (18-for-113) with seven runs, four doubles, one home run, six RBI, 13 walks and 36 strikeouts over his final 38 games.
- · Reached base in each of his first five plate appearances of the season, a record to begin a season for a Mariners catcher.

2015: Appeared in 92 games in his final season with the Angels.

- Hit his 100th career home run on Sept. 19 at Minnesota off Mike Pelfrey.
- Batted a career-low .188 (51-for-272) with 28 runs, 10 doubles, 10 home runs, 34 RBI and 41 walks.

2014: Appeared in the postseason for the second time in his career, and hit a solo home run in Game I of the ALDS vs. Kansas City.

- · Led all American League catchers (min. 350 plate appearances) with a .373 on-base percentage.
- Posted a .997 fielding percentage, which ranked second among AL catchers and was the second-highest in Angels history for a catcher.



(IANNETTA, continued)

2013: Led all Major League catchers with 68 walks.

- Was named the AL Player of the Week for the week of Sept. 9-15, becoming the first Angels catcher to win
 the recognition since Ellie Rodriguez in 1974 ... went 9-for-21 with seven runs, two doubles, three home runs,
 five RBI and two walks over the span.
- · Was the Angels' nominee for the Branch Rickey Award for community service.

2012: Played in 79 games in his first season with the Los Angeles Angels and batted .240 (53-for-221) with nine home runs and 26 RBI.

- Was the catcher for Jered Weaver's no-hitter, May 2 vs. Minnesota.
- Was on the 15-day disabled list May 10-July 27 while recovering from surgery on his right wrist to repair a
 fracture sustained after being hit by a pitch on May 2 during the Weaver no-hitter ... played in four games
 following the game he was injured in before going on the disabled list.

2011: Appeared in a career-high 112 games for Colorado before being traded to Los Angeles-AL at the end of the season in exchange for right-handed pitcher Tyler Chatwood.

- Set career highs in at-bats (345), runs (51), stolen bases (six) and walks (70).
- · Led all National League catchers in walks, also the most walks for a catcher in Rockies history.
- · Led NL catchers with 82 assists.

2010: Had two stints with the Rockies and batted .197 (37-for-188) across 61 games.

- Made the Opening Day roster for the fourth consecutive season before being optioned to Triple-A Colorado Springs on April 27.
- Was recalled May 25 and remained with the Rockies for the rest of the season.

2009: Caught 93 games, beginning the season as the starter before acting as a backup to Yorvit Torrealba.

- Made one stint on the disabled list with a strained right hamstring, May 24-June 9.
- · Hit a pinch-hit walk-off home run in the 11th inning, Sept. 29 vs. Milwaukee.

2008: Set career highs in hits (88), doubles (22), home runs (18), RBI (65), batting average (.264) and on-base percentage (.390).

- Surpassed the 100-game plateau for the first time, appearing in 104 games for the Rockies.
- The 65 RBI were at the time a single-season franchise record for a catcher (current record is 79 for Wilin Rosario in 2013) ... the 18 home runs were also a franchise record for a catcher (current record is 28 for Wilin Rosario in 2012).
- Made his first career appearance at a position other than catcher, when he entered as a third baseman in the bottom of the first, April 29 at San Francisco.

2007: Made the Opening Day roster for the first time and caught 67 games for the Rockies.

- Batted .255 (26-for-102) on the road as compared to .179 (17-for-95) at Coors Field.
- · Hit his first career triple May 5 at Cincinnati, and finished with a career-high three triples on the season.

2006: Made his Major League debut Aug. 27 vs. San Diego and recorded his first hit and RBI in the game.

- Appeared in 21 games for the Rockies and batted .260 (20-for-77).
- Hit his first career home run on Sept. 12 at San Francisco off Jonathan Sanchez.
- Prior to his Major League debut, split the season between Double-A Tulsa and Triple-A Colorado Springs, where he combined to hit .336 (103-for-307) with 14 home runs across 91 Minor League games.

2005: Began the season with High-A Modesto before making his Double-A debut on July 24.

- Was selected by Baseball America as the best defensive catcher in the California League and the seventh-best
 prospect in the Rockies system following the season.
- Played in the All-Star Futures Game in Detroit.

2004: Was selected by Colorado in the fourth round of the First-Year Player Draft.

 Made his professional with Single-A Asheville and batted .314 (38-for-121) with five home runs and 17 RBI in 36 games played.

PERSONAL: Christopher Domenic lannetta ... son of Domenic and Maria ... resides in Wrentham, Mass. in the offseason.

- Has two daughters, Ashlyn (7) and Kylie (4).
- Co-owns JACK Winery in Napa, Calif. with former teammate Vernon Wells, which was established in 2012.
- · Is an alumnus of Reviving Baseball in Inner Cities (R.B.I.).
- · Majored in mathematics at the University of North Carolina.
- · In his free time enjoys reading mystery and science fiction novels, as well as political works.
- · Is learning to play the guitar and enjoys hunting.



(IANNETTA, continued)

2017	HIGHS AND LOWS	CAREER
8, Sept. 22 vs. MIA	RBI	8, Sept. 22, 2017 vs. MIA
		3, 2x, last: June 8, 2017 vs. SD
		4, 2x, last: May 18, 2013 vs. CWS
None	Stolen Bases	

5/29/17

CAREER AWARDS

American League Player of the Week 9/16/13

PINCH-HIT HOME RUNS (4) Pitcher Date Opp. Inning 6/3/08 at LAD 9 Cory Wade 9/29/09 MIL П David Weathers 9/4/13 TB 7 Jake McGee

at PIT

MULTI-HOME RUN GAMES (3)

No.	Date	Opp.	Pitcher(s)
2	5/28/11	STL	J. García / B. Tallet
2	6/8/16	CLE	Carlos Carrasco
2	9/22/17	MIA	A. Conley / D. McGowan

WALK-OFF RBI (7)

Date	Орр.	Pitcher	Play
7/4/08	FLA	Kevin Gregg	RBI single
9/29/09	MIL	David Weathers	Two-run HR
4/14/10	NYM	Jenrry Mejia	Solo HR
7/7/10	STL	Evan MacLane	Solo HR
9/20/13	SEA	Bobby LaFramboise	RBI single
4/16/14	OAK	Drew Pomeranz	Solo HR
5/11/16	TB	Steve Geltz	Solo HR

	GRAN	ID SLAM	S (5)
Date	Орр.	Inning	Pitcher
9/16/08	SD	6	Charlie Haeger
5/4/09	at SD	7	Cla Meredith
5/13/09	HOU	9	Geoff Geary
5/28/15	DET	7	Tom Gorzelanny
9/22/17	MIA	6	Dustin McGowan

9

Tony Watson

																					_
					IΑ	NN	11/	Α'S	CA	REE	RR	EC	ORI	•							
Year	Team	AVG	G	AB	R	Н	2B	3B	HR	RBI	SAC	SF	HBP	BB	IBB	SO	SB	CS	GIDP	OBP	SLG
2004	Asheville	.314	36	121	23	38	5	- 1	5	17	0	0	4	27	0	29	0	- 1	3	.454	.496
2005	Tulsa	.233	19	60	7	14	3	- 1	2	- 11	0	- 1	- 1	8	0	15	0	0	5	.329	.417
	Modesto	.276	74	261	51	72	17	3	- 11	58	0	4	2	45	- 1	61	- 1	2	9	.381	.490
2006	Colorado Springs	.351	47	151	23	53	12	- 1	3	22	- 1	- 1	3	24	0	29	0	0	9	.447	.503
	COLORADO	.260	21	77	12	20	4	0	2	10	- 1	- 1	- 1	13	2	17	0	- 1	- 1	.370	.290
2007	Colorado Springs	.296	16	54	8	16	3	0	- 1	7	0	0	2	7	0	6	0	0	4	.397	.407
	COLORADO	.218	67	197	22	43	8	3	4	27	- 1	2	5	29	3	58	0	0	3	.330	.350
2008	COLORADO	.264	104	333	50	88	22	2	18	65	2	2	14	56	0	92	0	0	6	.390	.505
2009	COLORADO	.228	93	289	41	66	15	2	16	52	- 1	6	-11	43	3	75	0	- 1	4	.344	.460
2010	Colorado Springs	.349	17	63	17	22	7	0	5	21	0	- 1	2	10	0	10	0	0	3	.447	.698
	COLORADO	.197	61	188	20	37	6	- 1	9	27	0	- 1	4	30	2	48	- 1	0	4	.318	.383
2011	COLORADO	.238	112	345	51	82	17	- 1	14	55	2	4	5	70	5	89	6	3	10	.370	.414
2012	Salt Lake	.273	6	22	3	6	2	0	0	2	0	0	0	3	0	7	0	0	- 1	.360	.364
	LOS ANGELES-AL	.240	79	221	27	53	6	- 1	9	26	0	- 1	2	29	0	60	- 1	3	4	.332	.398
2013	LOS ANGELES-AL	.225	115	325	40	73	15	0	- 11	39	0	4	2	68	2	100	0	- 1	8	.358	.372
2014	LOS ANGELES-AL	.252	108	306	41	77	22	0	7	43	0	5	8	54	3	91	3	0	3	.373	.392
2015	LOS ANGELES-AL	.188	92	272	28	51	10	0	10	34	0	3	- 1	41	- 1	83	0	- 1	- 11	.293	.335
2016	SEATTLE	.210	94	295	23	62	14	0	7	24	- 1	2	2	38	0	83	0	0	4	.303	.329
2017	ARIZONA	.254	89	272	38	69	19	0	17	43	0	- 1	6	37	0	87	0	0	3	.354	
Minor	League Totals	.306	263	903	173	276	61	8	39	167	2	8	17	150	- 1	189	2	3	37	.411	.520
Major	League Totals	.231	1035	3120	393	721	158	10	124	445	8	32	61	508	21	883	- 11	10	61	.347	.407

	IANNETTA'S CAREER POSTSEASON RECORD (ear Series Team Opp. AVG G AB R H 2B 3B HR RBI SAC SF HBP BB IBB SO SB CS GIDP OBP SLG																						
Year	Series	Team	Opp.	AVG	G	AB	R	Н	2B	3B	HR	RBI	SAC	SF	HBP	BB	IBB	so	SB	CS	GIDP	OBP	SLG
2014	ALDS	LAA	КĊ	.100	3	10	-1	- 1	0	0	- 1	- 1	0	0	0	- 1	0	2	0	0	0	.182	.400
2017	NLDS	ARI	LAD	.000	2	5	0	0	0	0	0	0	0	0	0	0	0	3	0	0	0	.000	.000
Posts	eason T	otals		.067	5	15	Т	Т	0	0			0	0	0		0	5	0	0	0	.125	.267

(IANNETTA, continued)

		IANN	4 1	ΓA'S	WC	DRL	D B	ASE	ВА	LL (CLAS	SSI	C C	ARI	EER	RE	CO	RD			
Year	Team	AVG	G	AB	R	н	2B	3B	HR	RBI	SAC	SF	НВР	вв	IBB	so	SB	cs	GIDP	ОВР	SLG
2009	USA	.462	4	13	4	6	- 1	0	- 1	6	0	0	0	4	0	2	0	0	0	.588	.769
WBC	Totals	.462	4	13	4	6	- 1	0		6	0	0	0	4	0	2	0	0	0	.588	.769

		1AI	NNET	TA'S	S CA	REEF	R FIE	LDII	NG			
POS.	G	GS	INN	TC	PO	Α	Е	DP	PCT	SB	CS	CS%
С	978	912	8183.1	7161	6621	503	37	47	.995	540	183	25%
IB	7	- 1	19.0	20	19	- 1	0	2	1.000			
3B	4	0	12.1	2	- 1	- 1	0	0	1.000			

IANNETTA'S CAREER TRANSACTIONS

- 2004: Drafted by Colorado in the fourth round of the First-Year Player Draft.
- 2009: Placed on the 15-day disabled list, May 24 (strained right hamstring); sent to Minors for rehabilitation (Colorado Springs), June 2; reinstated from the disabled list, June 9 ... signed to a three-year extension through 2012, Oct. 5.
- 2011: Acquired by Los Angeles-AL from Colorado in exchange for RHP Tyler Chatwood, Nov. 30.
- 2012: Placed on the 15-day disabled list, May 11 (right wrist fracture); sent to Minors for rehabilitation (Salt Lake), July 21; reinstated from the disabled list, July 28 ... signed to a three-year extension through 2015, Oct. 5.
- 2015: Signed by Seattle to a one-year contract as a Major League free agent, Nov. 23.
- 2017: Signed by Arizona to a one-year contract as a Major League free agent, Jan. 13 ... placed on the seven-day disabled list, May 14; reinstated from the disabled list, May 20 ... signed by Colorado to a two-year contract as a Major League free agent, Dec. 8.

ZACH **JEMIOLA**

Right-Handed Pitcher



t: 6-4 **W**t: 225 **B/T**: L/R

Opening Day Age: 23

Born: April 6, 1994 in Temecula, Calif.

Major League Service: 0.000 Contract: Through 2018

Obtained: Selected in the ninth round of the 2012 First-Year

Player Draft



CAREER HIGHLIGHTS

- Reached Triple-A for the first time in 2017 before pitching in the Arizona Fall League
- Second Major League Spring Training in 2018, first in '17
- Added to the Rockies 40-man roster Nov. 18, 2016
- Won a career-high 11 games with a career-best 3.71 ERA (153.0 IP, 63 ER) in 2015
- Selected in the ninth round of the 2012 First-Year Player Draft

2017: Sidelined for two months due to injury, but still pitched in 16 games, 15 starts, at Triple-A Albuquerque prior playing in the Arizona Fall League.

- Was 4-2 with a 6.57 ERA (49.1 IP, 36 ER) in nine games, eight starts at home in Albuquerque ... went 1-3 with a 7.24 ERA (32.1 IP, 26 ER) in seven road starts.
- Beat Tacoma on April 23, allowing eight hits and two runs over seven innings ... pitched six or more innings five times.
- On the disabled list due to an oblique muscle strain May 12-July 15.
- Made three rehab starts for Short-Season Boise, going 1-0 with a 3.97 ERA (11.1 IP, 5 ER) from June 29-July 9.
- Went 2-1 with a 2.74 ERA (23.0 IP, 7 ER) in six Arizona Fall League starts ... pitched four-or-more innings in four of his six general.
- Won his first two AFL starts, Oct. 13 and Oct. 19, allowing no runs over a combined eight innings... also pitched four scoreless frames on four hits, Nov. 11... opponents hit .265 (22-for-83).

2016: Made 27 starts for Double-A Hartford and pitched a career-high 162 innings, going 8-10 with a 4.39 ERA (162.0 IP, 79 ER).

- His 162.0 innings pitched led Hartford and were the second-most in the Eastern League.
- Recorded two complete games, including one complete-game shutout, in the first two months of the season ...
 was one of eight pitchers in the Eastern League to record multiple complete games.

2015: Split the season between Low-A Asheville and High-A Modesto, going a combined 11-7 with a 3.71 ERA (153.0 IP, 63 ER) and a career-high 121 strikeouts.

- Won a career-high 11 games with a career-best 3.71 ERA ... over 10 starts with Asheville, went 6-3 with a 3.16 ERA (62.2 IP, 22 ER).
- Named Pitcher of the Week two times, once with each club ... earned the award as a member of Asheville
 after pitching a complete-game shutout and striking out a career-high-tying nine batters on May 9 ... earned the
 award as a member of Modesto after tossing seven shutout innings on Aug. 5.

2014: Went 9-10 with a 5.06 ERA (142.1 IP, 80 ER) in 27 starts for Low-A Asheville.

- His 27 starts were tied for the most on the club and the most in the South Atlantic League.
- Was 5-7 with a 6.47 ERA (64.0 IP, 46 ER) in 13 first-half starts, 4-3 with a 3.91 ERA (78.1 IP, 34 ER) in 14 starts in the second-half of the season.

2013: In his second season with Rookie Level Grand Junction, went 2-3 with a 5.21 ERA (76.0 IP, 44 ER).

- His 76 innings pitched were the sixth-most in the Pioneer League.
- Recorded his first career complete game, allowing one run on three hits across eight innings on Aug. 29 at Idaho Falls.

2012: Appeared in five games out of the bullpen for Rookie Level Grand Junction in his first professional season.

JEMIOLA, continued)

PERSONAL: Zachary Michele Jemiola ... resides in Scottsdale, Ariz. during the offseason.

- · Son of Randy and Richelle ... has two older brothers, Jordan and Justin.
- · Enjoys golfing and was an avid surfer before signing to play baseball.
- · Attended Great Oak High School in Temecula, Calif. ... was committed to the University of California, Riverside prior to signing with the Rockies. Twitter handle is @JemiolaZach.

						JΕ	MIC	DLA'	s c	ARE	ER R	ECC	ORD								
Year	Team	w	L	ERA	G	GS	CG	SHO	GF	sv	IP	н	R	ER	HR	НВ	ВВ	IBB	so	WP	вк
2012	Grand Junction	0	0	12.91	5	0	0	0	0	0	7.2	14	12	- 11	3	- 1	6	0	5	5	0
2013	Grand Junction	2	3	5.21	15	15	- 1	0	0	0	76.0	78	51	44	6	5	29	0	61	- 11	0
2014	Asheville	9	10	5.06	27	27	0	0	0	0	142.1	165	96	80	18	9	46	0	92	4	0
2015	Asheville	6	3	3.16	10	10	- 1	- 1	0	0	62.2	58	23	22	6	4	13	0	52	4	- 1
	Modesto	5	4	4.08	16	14	0	0	0	0	90.1	90	49	41	13	4	27	0	69	4	0
2016	Hartford	8	10	4.39	27	27	2	- 1	0	0	162.0	186	91	79	15	9	46	- 1	92	2	- 1
2017	Boise	- 1	0	3.97	3	3	0	0	0	0	11.1	13	5	5	0	0	5	0	8	- 1	0
	Albuquerque	5	5	6.83	16	15	0	0	0	0	81.2	104	65	62	13	2	38	0	40	7	0
Mino	r League Totals	36	35	4.88	119	111	4	2	0	0	634.0	708	392	344	74	34	210	- 1	419	38	2

JEMIOLA'S CAREER TRANSACTIONS

- 2012: Selected in the ninth round of the First-Year Player Draft.

PETER LAMBERT

Right-Handed Pitcher / Non-Roster Invitee



Wt: 200

Opening Day Age: 20

Born: April 18, 1997 in San Dimas, Calif.

Major League Service: 0.000 Contract: Through 2018

> Obtained: Selected in the second round of the 2015 First-Year

> > Player Draft

CAREER HIGHLIGHTS

- First Major League Spring Training in 2018
- Named a Mid-Season All-Star in 2017
- Ranked by Baseball America as the fifth overall prospect in the Rockies organization
- A 2015 Baseball America Rookie All-Star in 2015
- Committed to UCLA before signing with the Rockies after the 2015 draft

2017: A Mid-Season All-Star for High-A Lancaster in 2017, making 26 starts for the second consecutive season.

- Won a career-high nine games and also set professional career bests in innings (142.1) and strikeouts (131).
- · After going 0-3 with a 4.67 ERA (27.0 IP, 14 ER) in April, combined to go 9-5 the remainder of the season's four months ... was 3-1 with a 2.33 ERA (27.0 IP, 7 ER) in five July outings.
- 5-6 with a 4.23 ERA (83.0 IP, 39 ER) in 14 first-half starts, 4-2 with a 4.10 ERA (59.1 IP, 27 ER) in 12 second-half games.
- Was 7-3 with a 3.31 ERA (73.1 IP, 27 ER) in 13 road games.

2016: Started 26 games for Low-A Asheville, tied for the most on the club.
Was 3-4 with a 2.25 ERA (60.0 IP, 15 ER) in the first half, 2-4 with a 5.45 ERA (66.0 IP, 40 ER) in the second half ... pitched a season-high six innings five times.

2015: Made eight starts for Rookie Level Grand Junction in his first professional season.

- His 3.45 ERA (31.1 IP, 12 ER) was the lowest among regulars on the club ... allowed three or more earned runs in only two of his eight starts.
- Named a Baseball America Rookie All-Star following the season.

PERSONAL: Peter Joseph Lambert ... son of Jim and Anne Lambert ... resides in San Dimas, Calif. during the offseason.

- Has four siblings ... two brothers, Sam (27) and Jimmy (23), and two sisters, Brooke (25) and Bryn (14).
 Attended San Dimas High School ... committed to UCLA before signing with the Rockies.
- Enjoys playing golf in his free time.
- His favorite kind of music is country, but enjoys many genres.
- · His favorite foods are steak and chicken.

						LA	MB	ERT	'S (CAR	EER I	REC	ORE								
Year	Team	W	L	ERA	G	GS	CG	SHO	GF	SV	IP	Н	R	ER	HR	НВ	BB	IBB	so	WP	ВК
2015	Grand Junction	0	4	3.45	8	8	0	0	0	0	31.1	29	18	12	3	4	- 11	0	26	- 1	- 1
2016	Asheville	5	8	3.93	26	26	0	0	0	0	126.0	125	58	55	7	5	33	0	108	7	3
2017	Lancaster	9	8	4.17	26	26	0	0	0	0	142.1	147	75	66	18	3	30	0	131	6	0
Mino	r League Totals	14	20	3.99	60	60	0	0	0	0	299.2	301	151	133	28	12	74	0	265	14	4

LAMBERT'S CAREER TRANSACTIONS

2015: Selected by Colorado in the second round of the First-Year Player Draft.

DJ LEMAHIEU

Infielder



Ht: 6-4 Wt: 220 **B/T**: R/R Opening Day Age: 29

Born: July 13, 1988 in Visalia, Calif.

Major League Service: 5.128 Contract: Through 2018

Obtained: Four-player trade with Chicago-NL, Dec. 8, 2011 Pronunciation: leh-MAY-hue

CAREER HIGHLIGHTS

- Won the National League batting title in 2016 after batting a career-high .348 (192-for-552)
- · Two-time All-Star (2015, 2017) ... was the starting second baseman in the 2015 All-Star Game
- · Two-time Rawlings Gold Glove winner at second base in 2014 and 2017 ... is the only second baseman in franchise history to win a Gold Glove and the second middle infielder to win multiple Gold Glove Awards (also: Troy Tulowitzki)
- His career .9907 fielding percentage is the sixth-highest among all second basemen in Major League history, second-highest among active second basemen (min. 500 games)
- One of four second baseman in NL history to have a career batting average above .300 (also: Frankie Frisch, Billy Herman and Jose Vidro)
- · Acquired by Colorado from Chicago-NL along with outfielder Tyler Colvin in exchange for infielder lan Stewart and right-hander Casey Weathers, Dec. 8, 2011
- Selected by the Cubs in the second round of 2009 First-Year Player Draft

MAJOR LEAGUE DEBUT

5/30/11 with CHC vs. HOU

FIRST ML HIT

6/3/11 with CHC at STL (single, Jaime Garcia)

FIRST ML HOME RUN

8/1/12 with COL at SF (Matt Cain)

2017: Was named to his second career All-Star team and won his second career Gold Glove Award while playing in a career-high 155 games.

- Finished fifth in the National League in hits (189), seventh in batting average (.310) and tied for 10th in runs scored (95) ... third consecutive season batting over .300.
- Named to his second career All-Star Game ... did not play due to a right groin injury.
- · Recorded a career-high-tying four hits five different times, the most games of four-plus hits in the National League ... his 52 multi-hit games tied for fifth in the NL with Nolan Arenado ... 19 games of three-plus hits tied for second in the NL.
- From June 15 through the end of the season, his .335 batting average (114-for-340) ranked first in the NL.
- · Recorded a season-long 16-game hitting streak from Aug. 23-Sept. 8, the second-longest streak of his career ... tied for the fifth-longest streak in the NL in 2017.
- · Recorded his first career multi-home run game on Aug. 26 at Atlanta ... hit three of his eight home runs over a three-game span from Aug. 26-29.
- · Consecutive four-hit games June 15-16 vs. San Francisco, the 11th player (12th time) in club history to collect four or more hits in consecutive games.
- Won his second career Gold Glove Award (also: 2014) ... led all NL second baseman in total chances (720), assists (470), double plays (107) and fielding percentage (.989) ... also the Wilson Defensive Player of the Year at second base.
- Went 0-for-5 in the National League Wild Card Game at Arizona, his first career postseason appearance.

2016: Won the National League batting title with a .348 average (192-for-552), the highest average in the Major Leagues and the highest average in the National League since Chipper Jones in 2008 (.364) ... became the eighth player in Rockies history (10th time) to win the NL batting title.

- His .348 batting average was the eighth-highest in franchise history, the highest since Todd Helton hit .358 in 2003 ... only Helton (two times), Larry Walker (four times) and Andres Galarraga have finished a season with a higher average than LeMahieu's .348 average.
- His average was the highest for a player whose primary position was second base since Rod Carew batted .359 in 1975.



(LEMAHIEU, continued)

- Finished second in the NL in on-base percentage (.416), third in hits (192) and sixth in runs (104) ... also finished first in the NL in multi-hit games (59), tied for second in three-hit games (20) and tied for fifth in triples (eight).
- Set career highs in runs, hits, doubles (32), triples, home runs (11), RBI (66) and walks (66).
- Career-high 38-game on-base streak, Aug. 9-Sept. 22, tied for the fifth-longest streak in franchise history and tied for the third-longest in a single season.
- Batted .439 (43-for-98) in August, the highest average in MLB ... his 43 hits in August were the most in any
 month for a Rockies batter since Todd Helton recorded 50 hits and Neifi Perez had 44 hits in August 2000.
- · Recorded at least two hits in each of the first five games of the season, a franchise record.

2015: Selected to his first All-Star roster and was the starting second baseman for the National League.

- Set then-career highs in games (150), at-bats (564), hits (170), home runs (six), RBI (61), walks (50) and stolen bases (23).
- Caught stealing three times in 26 attempts for a 88.5 stolen base percentage, tied for the best stolen-base percentage in the NL.
- One of five players in the NL with at least 20 doubles, 20 stolen bases and a batting average greater than .300.
- Hit .406 (28-for-69) in April, which ranked third in the NL, and .400 (36-for-90) in July ... became the first Rockies player to hit .400 or greater in two months of the same season since Larry Walker in 2002 (Elias).
- Had a career-high 18-game hitting streak July 4-28 ... batted .444 (32-for-72) over the streak.

2014: Was on the Opening Day roster for the Rockies for the first time in his career and spent the entire season on the club's active roster.

- Following the season, won his first Gold Glove ... became the first Rockies second baseman in franchise history
 to be awarded a Gold Glove and the seventh different player overall to be honored.
- Recorded a .991 fielding percentage in 144 games at second base in 2014 ... led all NL second basemen in total chances per 9.0 innings (5.16), assists per 9.0 innings (3.15) and double plays (99).

2013: Began the season at Triple-A Colorado Springs before being recalled May 16 ... following his recall, would spend the remainder of the season on the Major League roster.

- Saw the majority of his playing time at second base (90 games) but also saw playing time at third base (14 games) and shortstop (one game).
- Was named the Rockies Defensive Player of the Year by Wilson for his work at second base.

2012: In what was his official rookie season in 2012, LeMahieu played the majority of the season's last two months as Colorado's regular second baseman.

- Was recalled July 17 for his second stint and remained with the club for the duration of the season and batted .316 (60-for-190) with 23 runs, 11 doubles, four triples, two home runs and 20 RBI in 62 games.
- Recorded his first career Major League home run Aug. II at San Francisco off of Matt Cain.

2011: Made his Major League debut with the Chicago Cubs on May 30 vs. Houston as a pinch-hitter in the eighth inning.

- Split the majority of the season between Double-A Tennessee and Triple-A lowa, and made two stints with Chicago-NL, May 30-June 28 and Sept. 6 through the end of the season.
- · Recorded his first Major League hit June 3 at St. Louis, an infield single to second base off Jaime Garcia.
- Was traded to Colorado along with OF Tyler Colvin Dec. 8. in exchange for 3B Ian Stewart and RHP Casey Weathers.

2010: Named a Florida State League All-Star after hitting .314 (174-for-554) with 24 doubles, five triples, two home runs and 73 RBI in 135 games for High-A Daytona in what was his first full professional season.

• Was named the Cubs' 10th-best prospect by Baseball America following the season.

2009: Made his professional debut at Rookie Level Arizona after the Cubs selected him in the second round of the 2009 First-Year Player Draft.

 Batted .417 (5-for-12) with one triple and four RBI in three games for the AZL Cubs before being sent to Single-A Peoria ... hit .316 (48-for-152) for Peoria over the remainder of the season.

PERSONAL: David John LeMahieu ... married to Jordan ... resides in Birmingham, Mich., in the offseason.

- Named to the 2009 College World Series All-Tournament Team as the LSU Tigers' leadoff hitter.
- Attended Brother Rice High School in Bloomfield Hills, Mich., where he received All-America honors from Rawlings and Louisville Slugger.
- · Was a two-time winner of the Gatorade Player of the Year award in Michigan.
- Lived in California until he was seven years old, then lived in Las Vegas for one year, Madison, Wis., for five years and Bloomfield Hills, Mich., for five years.
- · Enjoys swimming with his shirt on.
- Twitter handle is @DJLeMahieu.



(LEMAHIEU, continued)

2017	HIGHS AND LOWS	CAREER
4, 5x, last: Aug. 16 vs. ATL	Hits	4, 9x, last: Aug. 16, 2017 vs. ATL
2, Aug. 26 at ATL	Home Runs	2, Aug. 26, 2017 at ATL
3, 2x, last: June 8 at CHC	RBI	3, IIx, last: June 8, 2017 at CHC
16, Aug. 23-Sept. 8	Hit Streak	18, July 4-28, 2015
4, Aug. 16 vs. ATL	Runs	4, 2x, last: Aug. 16, 2017 vs. ATL
2, 2x, last: July 30 at WAS	Doubles	
I, 4x, last: Sept. 15 vs. SD	Triples	
9, Aug. 26 at ATL	Total Bases	9, 2x, last: Aug. 26, 2017 at ATL
3, Aug. 20 vs. MIL	Walks	3, 4x, last: Aug. 20, 2017 vs. MIL
3, 2x, last: June 9 at CHC	Strikeouts	5, Aug. 3, 2015 vs. SEA
I, 6x, last: Aug. 20 vs. MIL	Stolen Bases	2, Sept. 6, 2014 vs. SD

					LE	MA	IIII	U'S	CA	REE	R R	ECC	ORE)							
Year	Team	AVG	G	АВ	R	н	2B	3B	HR	RBI	SAC	SF	НВР	ВВ	IBB	so	SB	cs	GIDP	ОВР	SLG
2009	AZL Cubs	.417	3	12	2	5	0	- 1	0	4	0	- 1	0	- 1	0	3	- 1	0	0	.429	.583
	Peoria	.316	38	152	19	48	4	2	0	30	- 1	- 1	2	12	- 1	22	2	2	- 11	.371	.368
2010	Daytona	.314	135	554	63	174	24	5	2	73	10	6	- 1	29	0	61	15	7	18	.346	.386
2011	Tennessee	.358	50	187	32	67	15	2	2	27	0	4	0	- 11	0	22	4	3	4	.386	.492
	Iowa	.286	58	227	23	65	7	- 1	3	23	0	4	2	14	0	27	5	5	10	.328	.366
	CHICAGO-NL	.250	37	60	3	15	2	0	0	4	- 1	0	0	- 1	0	12	0	0	2	.262	.283
2012	Colo. Springs	.314	61	255	33	80	14	2	- 1	31	0	2	0	23	0	29	13	6	4	.368	.396
	COLORADO	.297	81	229	26	68	12	4	2	22	3	2	0	13	4	42	- 1	2	8	.332	.410
2013	Colo. Springs	.364	33	143	34	52	8	5	- 1	22	0	3	2	10	0	19	8	2	6	.405	.510
	COLORADO	.280	109	404	39	113	21	3	2	28	7	3	- 1	19	2	67	18	7	13	.311	.361
2014	COLORADO	.267	149	494	59	132	15	5	5	42	7	2	2	33	7	97	10	10	13	.315	.348
2015	COLORADO	.301	149	564	85	170	21	5	6	61	3	2	- 1	50	4	107	23	3	20	.358	.388
2016	COLORADO	.348	146	552	104	192	32	8	- 11	66	8	6	3	66	2	80	- 11	7	19	.416	.495
2017	COLORADO	.310	155	609	95	189	28	4	8	64	3	5	6	59		90	6	5	24	.374	.409
Minor	League Totals	.321	378	1530	206	491	72	18	9	210	-11	21	7	100		183	48	25	53	.361	.409
Major	League Totals	.302	827	2912	411	879	131	29	34	287	32	20	13	241	20	495	69	34	99	.356	.402

				ΕM	AΗ	II=	U'	s c	AR	3	R PC	STS	EΑ	SON	RE	CO	RD					
Year Series	Team	Opp.	AVG	G	AB	R	Н	2B	3B	HR	RBI	SAC	SF	HBP	ВВ	IBB	so	SB	cs	GIDP	OBP	SLG
2017 NLWC	COL	ARI	.000	-1	5	0	0	0	0	0	0	0	0	0	0	0	2	0	0	0	.000	.000
Postseason T	otals		.000		5	0	0	0	0	0	0	0	0	0	0	0	2	0	0	0	.000	.000

			LEM	1AHI	ΕU	'S C	AR	EER	AL	L-S	ΓAR	G/	AME	RE	CO	RD					
Year	Team	AVG	GS	AB	R	Н	2B	3B	HR	RBI	SAC	SF	HBP	ВВ	IBB	so	SB	CS	GIDP	OBP	SLG
2015	NL	.000	-1	2	0	0	0	0	0	0	0	0	0	0	0	0	0	0	0	.000	.000
2017	NL	DID	NOT	PLAY	-	-	-	-	-	-	-	-	-	-	-	-	-	-	-	-	-
ASG T	otals	.000	- 1	2	0	0	0	0	0	0	0	0	0	0	0	0	0	0	0	.000	.000

	LE	MAH	IEU'S	CAR	EER	FIELD	DIN	3		
POS.	G	GS	INN	TC	PO	Α	Е	DP	PCT	
2B	764	730	6345.0	3661	373	2254	34	512	.991	
3B	41	24	245.0	69	16	49	4	7	.942	
SS	4	0	4.0	0	0	0	0	0		
IB	4	1	13.0	- 11	11	0	0	- 1	1.000	

LEMAHIEU'S CAREER TRANSACTIONS

- 2009: Selected by Chicago-NL in the second round of the First-Year Player Draft.
- 2011: Acquired by Colorado from Chicago-NL along with OF Tyler Colvin in exchange for 3B Ian Stewart and RHP Casey Weathers, Dec. 8.
- 2016: Signed a two-year contract to avoid arbitration, Feb. 17.

CAREER AWARDS	
All-Star	2015 (NL) 2017 (NL)
National League Batting Title	2016
Gold Glove Award	2014 2017
Wilson Defensive Player of the Year	2013 2017

MUL	TI-HON	1E RUN	GAMES (I)
No.	Date	Орр.	Pitcher(s)
2	8/26/17	at ATL	Newcomb/Vizcaino



GERMAN MÁRQUEZ

Right-Handed Pitcher



Wt: 220 **B/T**: R/R Opening Day Age: 23

Born: Feb. 22, 1995 in San Felix, Ven.

Major League Service: 1.027 Contract: Through 2018

Obtained: Acquired from Tampa Bay

in a four-player deal, Jan. 28, 2016 Pronunciation: HAIR-mahn MAR-kehz





- Made his first Opening Day Roster in 2017 and led all Major League rookies with 147 strikeouts and 14 quality starts
- Named to the Topps All-Star Rookie Team, the second pitcher in franchise history to be named to the team (also: Jason Jennings, 2002).
- Recorded his first career win on Sept. 21, 2016 at 21 years, 212 days of age, becoming the secondyoungest Rockies player to earn his first career win (youngest: Jamey Wright, 21 years and 206 days
- Named the 2016 Double-A Eastern League Pitcher of the Year for the Hartford Yard Goats
- Named a Rays Organization All-Star by MiLB.com in 2014, after going 5-7 with a 3.21 ERA (98.0 IP, 35 ER) in 22 games, 18 starts, for Low-A Bowling Green
- Originally signed by Tampa Bay as a non-drafted international free agent, July 2, 2011

MAJOR LEAGUE DEBUT

9/8/16 at SD

FIRST ML WIN

9/21/16 vs. STL

2017: Made his first Opening Day Roster and led all Major League rookies with 14 quality starts and 147 strikeouts.

- Went 11-7 with a 4.39 ERA (162.0 IP, 79 ER), 49 walks and 147 strikeouts in 29 starts ... his 11 wins were tied for first among all Major League rookie pitchers (also: Kyle Freeland).
- Recorded six consecutive quality starts from July 7 to Aug. 8 ... per Elias, it is the longest such streak by a Rockies rookie (previous: five quality starts, four times; last: Kyle Freeland from April 23 to May 16, 2017).
- · Courtesy of Elias, became the first rookie in Rockies history to record at least nine strikeouts in each of three consecutive games in a single season, July 17-29 (9,9,10).
- · Pitched a career-high eight shutout innings, with six no-hit innings, on May 10 vs. Chicago-NL ... allowed a double to Kris Bryant in the top of the seventh to break up the no-hitter.
- Named to the Topps All-Star Rookie Team, the second pitcher in franchise history to be named to the team (also: Jason Jennings, 2002).

2016: Made his Major League debut on Sept. 8 at San Diego, where he allowed two hits and three runs in 2.1 innings pitched.

- · Made his first big league start on Sept. 21 vs. St. Louis, where he also recorded his first Major League win to become the second-youngest Rockies pitcher to earn his first career win at 21 years, 212 days of age (youngest: Jamey Wright, July 17, 1996 vs. San Francisco at 21 years and 206 days of age).
- Made 21 starts with Double-A Hartford, where he went 9-6 with a 2.85 ERA (135.2 IP, 43 ER) en route to being named the Eastern League Pitcher of the Year ... his 126 strikeouts were second-most in the league.
- Traded to the Rockies from the Rays, along with LHP Jake McGee, in exchange for OF Corey Dickerson and INF Kevin Padlo, Jan. 28.

2015: Made 26 appearances with 23 starts for High-A Charlotte in the Tampa Bay organization, going 7-13 with a 3.56 ERA (139.0 IP, 55 ER).

- Walked 29 batters with 104 strikeouts, tied for the sixth-most strikeouts in the Florida State League.
- Went 2-2 with a 0.72 ERA (25.0 IP, 2 ER) in five appearances (four starts) in May.
- Made consecutive relief appearances April 30, May 5 and Aug. 5, going 0-1 with a 3.00 ERA (9.0 IP, 3 ER) ... surrendered all three earned runs over four innings in his first relief appearance, April 30 at Fort Myers.
- Pitched six or more innings 12 times, recording a quality start in all 12 outings ... pitched seven or more innings five times, eight innings once.



(MÁRQUEZ, continued)

2014: Named a Rays Organization All-Star by MiLB.com, after going 5-7 with a 3.21 ERA (98.0 IP, 35 ER) in 22 games, 18 starts, for Low-A Bowling Green.

- Went 3-3 with a 2.58 ERA (52.1 IP, 15 ER) in 11 second-half appearances, nine starts, after going 2-4 with a 3.94 ERA (45.2 IP, 20 ER) in the first half.
- Finished the season 2-2 with a 1.67 ERA (27.0 IP, 5 ER), four walks and 30 strikeouts in five starts in August.

2013: As the youngest pitcher in the Appalachian League, went 2-5 with a 4.05 ERA (53.1 IP, 24 ER) in 12 starts for Rookie Level Princeton.

2012: Went 0-2 with a 6.82 ERA (34.1 IP, 26 ER) in 15 appearances, six starts, with the Venezuelan Summer League Rays.

 Went 0-1 with a 3.48 ERA (20.2 IP, 8 ER) in his six starts, and 0-1 with an 11.85 ERA (13.2 IP, 18 ER) in his nine relief appearances.

PERSONAL: German Andres Márquez ... resides in San Felix, Bolivar, Ven., one of the largest states in the country.

- Son of German Márquez and Oniela Rojas ... has an older sister, Hendymar Márquez, and a younger brother, Geremia Márquez.
- Enjoys spending time with his family and going to the beach.
- · Has been playing baseball since the age of five.
- · Twitter handle is @germanmarquez5.

2017	HIGHS AND LOWS	CAREER
		8.0, May 17, 2017 vs. CHC
		None
		8, April 25, 2017 vs. WAS
		12, Sept. 27, 2016 at SI
		3, Aug. 18, 2017 vs. MIL
		10, 2x, last: Aug. 29, 2017 vs. DET
2, last: Aug. 29 vs. DET (10 SO)	10+ Strikeout Games	2, last: Aug. 29, 2017 vs. DET (10 SO
4, 2x, last: July 7-29	Win Streak	4, 2x, last: July 7-29, 2017
2, 2x, last: Sept. 3-13	Losing Streak	3, Sept. 27, 2016-May 5, 2017

						ΜÁ	DO.	TIT-E	<i>0</i> 3	CAI	REER		- C	OBE									
						ΜZ	иQ	UEZ	- 3	CAI	71-17	111		UKL	,								
Year	Team	W	L	ERA	G	GS	CG	SHO	GF	SV	1	Р	н	R	ER	HR	HB	ВВ	IB	B S	o w	Р В	K
2012	VSL Rays	0	2	6.82	15	6	0	0	0	0	34	.I	43	32	26	4	5	20)	0	29	7	0
2013	Princeton	2	5	4.05	12	12	0	0	0	0	53	.1	46	27	24	2	2	20)	0	38	2	0
2014	Bowling Green	5	7	3.21	22	18	0	0	0	0	98	.0	83	43	35	5	4	29)	0	95	5	0
2015	Charlotte	7	13	3.56	26	23	0	0	- 1	0	139	.0	147	68	55	6	13	29)	0 1	94	7	2
2016	Hartford	9	6	2.85	21	21	0	0	0	0	135	.2	124	53	43	9	7	33		1 - 1	26	5	1
	Albuquerque	2	0	4.35	5	5	0	0	0	0	31	.0	30	15	15	5	0	6	,	0	29	0	0
	COLORADO	- 1	- 1	5.23	6	3	0	0	0	0	20	.2	28	12	12	2	3	6	,	0	15	0	0
2017	Albuquerque	0	0	2.70	3	2	0	0	0	0	10	.0	8	3	3	2	0	0)	0	18	0	0
	COLORADO	11	7	4.39	29	29	0	0	0	0	162	.0	174	82	79	25	8	49)	3 1	17	6	0
Minor	· League Totals	25	33	3.61	104	87	0	0	- 1	2	501	.1 4	48 I	241	20 I	33	31	137		1 4	39 2	6	3
Major	League Totals	12	8	4.48	35	32	0	0	0	0	182	.2 2	202	94	91	27	- 11	55		3 I	52	6	0
V	Team		٧G	G	АВ	R	н	2B	3B	HR	RBI S		c E	НВР	D.D.	IBB	so	SB	cs	GID	- OB	SL.	_
2016	COLORADO		000	6	AB 6	_r\		<u> </u>	<u> </u>	0	NDI 3	2	0	0	0	0	30	0	0	0	.00		
2017	COLORADO		78	26	45	4	8	2	0	0	5	8	0	0	0	0	18	0	0	0	.17		
Major	League Totals	.1	57	35	51	5	8	2	0	0	5	10	0	0	0	0	21	0	0	0	.15	7 .19	6

	MÁRO	QUE	z's c	ARE	ER F	IELD	ING			
POS.	G	GS	INN	TC	РО	Α	Е	DP	PCT	
P	35	32	182.2	29	7	20	2	2	.931	_

MÁRQUEZ'S CAREER TRANSACTIONS

- 2011: Signed by Tampa Bay as a non-drafted international free agent, July 2.
- 2016: Acquired by Colorado from Tampa Bay, along with LHP Jake McGee, in exchange for OF Corey Dickerson and INF Kevin Padlo, Jan, 28.



JAKE McGEE

Left-Handed Pitcher



B/T: L/L Wt: 237 Opening Day Age: 31

Born: Aug. 6, 1986 in San Jose, Calif. Major League Service: 6.127

Contract: Through 2020

Obtained: Signed as a Major League

free agent, Dec. 15, 2017

CAREER HIGHLIGHTS

- Re-signed with the Rockies on a three-year deal, Dec. 15, 2017
- Since his first full season in 2011, ranks fifth among left-handed relievers with 409 strikeouts and seventh with 408 appearances
- Pitched for Colorado after being acquired from Tampa Bay in a four-player trade in January 2016
- Left Tampa Bay leading the franchise with a club-record 297 appearances
- His 286 strikeouts from 2012-15 ranked fifth among American League relief pitchers

MAIOR LEAGUE DEBUT

9/14/10 with TB vs. NYY

FIRST ML WIN

8/10/11 with TB vs. KC

FIRST ML SAVE

7/11/13 with TB vs. MIN

2017: Appeared in 62 games, his most since 2014.

- Was scored upon 13 times ... limited opponents to a .224 batting average (47-for-210).
- Pitched 0.1 inning in the NL Wild Card Game, his sixth career postseason appearance and his first since 2013 with Tampa Bay.
- Was on the 10-day disabled list from July 30-Aug. 6 with a mid-back strain.
- Posted a 2.70 ERA (36.2 IP, 11 ER) with nine walks and 44 strikeouts in 38 appearances prior to the All-Star break ... allowed one run in 12 innings with one walk and 18 strikeouts across 11 appearances in May.
- His 14-inning scoreless streak from May 14-June 14 was the longest by a Rockies reliever in 2017.
- Went 0-2 with a 5.23 ERA (20.2 IP, 12 ER) in 24 appearances after the break ... allowed three runs over 8.1 innings (3.24 ERA) in eight appearances in August ... had a 8.2 inning scoreless streak over eight games from Aug. 15-Sept. 4.
- Allowed five runs over 7.2 innings (5.87 ERA) in 11 appearances in September.
- · Career-high tying four strikeouts June 25 vs. the Dodgers, his most since Sept. 2, 2012 at Baltimore.
- · Ranked tied for 14th in the NL with 20 holds.

2016: Made 57 relief appearances in his first season with the Rockies.

- Became the first pitcher in franchise history to record a save in five consecutive games, May 11-17.
- · Converted the save in all three games vs. the Mets, May 13-15, becoming the seventh Rockies pitcher with a save in all three games of a series.
- Was 2-0 with eight saves in nine opportunities and a 2.91 ERA (21.2 IP, 7 ER) in 29 road relief appearances.
- · Placed on the 15-day disabled list June 11 with left knee inflammation ... reinstated July 2 after making two rehab appearances with High-A Modesto June 28 and June 30, where combined to work two innings with a win and two strikeouts.
- Was 2-0 with a 3.05 ERA (20.2 IP, 7 ER) in 28 appearances after the All-Star break.

2015: Was limited to 39 games with the Tampa Bay Rays due to a pair of injuries, his fewest appearances since 2011.

- Spent a total of 71 games on the disabled list over two stints ... placed on the disabled list April 5 to recover from left elbow surgery in the offseason ... placed on the disabled list a second time Aug. 20 with a torn meniscus in his left knee.
- In his final appearance, Oct. 3 vs. Toronto, passed loel Peralta for the Rays record with his 297th appearance.
- From May 29-July 24 made 21 consecutive scoreless appearances, tied with Fernando Rodney (2012) for the second-longest streak in Rays history behind J.P. Howell's 24 straight scoreless appearances in 2012 ... it was the third-longest streak in the American League in 2015.

(McGEE, continued)

2014: Appeared in a career-high 73 games for the Rays, serving as the primary closer for the final three and a half months of the season.

- Led the Rays bullpen and set career highs in saves (19), ERA (1.89), strikeouts (90) and innings pitched (71.1).
- Ranked among the American League's top 10 relievers in games pitched (tied for fifth), strikeouts (seventh) and ERA (ninth).
- Among American League left-handed relievers, tied for first in games pitched, fourth in saves, second in innings
 pitched, second in strikeouts, third in ERA and second in opponents slugging percentage ... his ERA set a Rays
 record for a left-handed reliever, breaking his own mark of 1.95 in 2012.
- Led the American League and set a Rays record by allowing only 10 percent of his inherited runners to score (three of 30).
- Recorded a strikeout in 19 straight appearances from July 6-Aug. 19, a Rays club record for a reliever.

2013: Made 71 appearances for the Rays, the 10th-most appearances in the American League.

- Tied for second among American League left-handed relievers in appearances and ranked fourth with 75 strikeouts
- Pitched to a 2.31 ERA (50.2 IP, 13 ER) over his final 56 appearances.
- Earned his first career save on July 11 vs. Minnesota.
- Appeared in a club-high four postseason games, three of them scoreless, but took the loss in Game 4 of the ALDS vs. Boston as the Rays were eliminated.

2012: Pitched his first full season in the Major Leagues, going 5-2 with a 1.95 ERA (55.1 IP, 12 ER) in 69 games.

- Of his 69 appearances, 60 of them were scoreless outings.
- His 1.95 ERA ranked third among American League relievers and seventh in the Majors ... among left-handed relievers, he ranked first in the AL and third in the Majors.
- Held opposing right-handed hitters to a .098 batting average (11-for-112) with one home run ... the .098 mark remains the lowest by any left-handed pitcher (min. 100 AB) since 1974.
- His 6.64 strikeout-to-walk ratio (73 strikeouts, 11 walks) ranked second among AL relievers, fourth in the Majors and first among all lefty relievers.

2011: Made his first Opening Day roster and served two stints with the Rays in his first full season as a reliever.

- Was on the active roster from Opening Day through April 30 and July 15 through season's end ... spent the remainder of the season with Triple-A Durham.
- Earned five wins out of the bullpen, four in September, tops among Major League rookies ... the mark tied David Price (2010 and 2012) for the club record for wins in September.
- · Recorded his first Major League win on Aug. 10 vs. Kansas City.
- Made his postseason debut in Game 2 of the ALDS at Texas ... retired his first batter, Craig Gentry, on a bunt attempt and hit Mitch Moreland with a pitch before being removed.

2010: Made his Major League debut in September after transitioning to the bullpen with Triple-A Durham.

- Made his Major League debut on Sept. 14 vs. New York-AL, allowing one run on three walks in 0.1 innings
 pitched ... did not allow a run in his next seven appearances through the end of the season.
- · Became one of only nine pitchers in history to not allow a hit over his first six Major League appearances.
- Began the season with Double-A Montgomery, where he made 19 starts before his Aug. 7 promotion.

2009: Made 16 starts between Single-A Charlotte and the Rookie-Level Gulf Coast League Rays after spending the first three months of the season recovering from Tommy John surgery.

· None of his starts were longer than three innings ... worked a total of 30 innings and struck out 40 batters.

2008: Made 15 starts for Double-A Montgomery before tearing the ulnar collateral ligament in his left elbow June 22.

• Held opponents to a .230 batting average in his 15 starts.

2007: Led the Rays organization with 175 strikeouts, fourth-most among all Minor Leaguers, while pitching for High-A Vero Beach and Double-A Montgomery.

- Averaged 11.25 strikeouts per nine innings pitched, sixth-best in the Minors.
- Despite an early-August promotion to Montgomery, led the Florida State League with 145 strikeouts, including 74 in his last 50.2 innings at Vero Beach ... was named a Baseball America High Class A All-Star and a Mid-Season and Post-Season All-Star in the Florida State League.

2006: Led the Midwest League and the Rays organization with 171 strikeouts for Single-A Southwest Michigan.

· Named a Mid-Season and Post-season All-Star in the Midwest League.



(McGEE, continued)

2005: Finished second in the New York-Penn League with 89 strikeouts for Short-Season Hudson Valley.

· Trailed only teammate Wade Davis in strikeouts.

2004: Named Pitcher of the Year for Rookie-Level Princeton in his professional debut.

· Led the staff with five wins and tied for the team lead with 53 strikeouts ... did not turn 18 until Aug. 6 of that year.

PERSONAL: Jacob Daniel McGee ... resides in Tampa, Fla. during the offseason with his wife Morgan and daughter,

- Played high school baseball at Edward C. Reed High School in Sparks, Nev.
- Was offered a baseball scholarship to UNLV but chose to play professionally after being drafted by the Rays in 2004.
- lake and Morgan spend their wedding anniversary on Christmas Eve giving local foster families gifts for Christmas.
- Was actively involved with the Tampa-based Pediatric Cancer Foundation, participating in their annual fashion show and shaving his head for their "Fortune Favors the Bald" campaign every Spring Training, later visiting the young patients who walk the runway with him, accompanied by his wife Morgan ... while with the Rays, was involved with the Children's Dream Fund (Rays on the Runway).
- His cousin, Josh Walker, pitched at Southern Mississippi (1998-99) and pitched one season in the Brewers system.

2017	HIGHS AND LOWS	CAREER
1.2, 5x, last: July 25 at STL	Most IP	2.2, Sept. 18, 2011 at BOS
None	Low-hit CG	None
3, 4x, last: Sept. 5 vs. SF	Runs	
3, 4x, last: Sept. 5 vs. SF	ER	
3, 3x, last: Sept. 5 vs. SF	Hits	5, 2x, last: April 24 vs. LAD
I, 4x, last: July 17 vs. SD	HRs	
2, July 22 vs. PIT	Walks	
4, June 25 at LAD	Strikeouts	4, Sept. 12, 2012 at BAL
None	10+ Strikeout Games	None
No wins	Win Streak	
	Losing Streak	

						M	lcG	EE'S	CA	RE	R RE	CO	RD								
Year	Team	w	L	ERA	G	GS	CG	SHO	GF	sv	IP	н	R	ER	HR	НВ	ВВ	IBB	so	WP	вк
2004	Princeton	4	- 1	3.97	12	12	0	0	0	0	56.2	49	30	25	5	0	25	- 1	53	5	0
2005	Hudson Valley	5	4	3.64	15	14	0	0	0	0	76.2	64	32	31	4	- 1	23	0	89	5	0
2006	SW Michigan	7	9	2.96	26	26	0	0	0	0	134.0	103	54	44	7	3	65	0	171	13	0
2007	Vero Beach	5	4	2.93	21	21	0	0	0	0	116.2	86	45	38	8	3	39	0	145	5	0
	Montgomery	3	2	4.24	5	5	0	0	0	0	23.1	19	- 11	- 11	2	0	13	0	30	- 1	0
2008	Montgomery	6	4	3.94	15	15	0	0	0	0	77.2	65	38	34	6	- 1	37	0	65	3	0
2009	GCL Rays	0	2	3.52	5	5	0	0	0	0	7.2	5	4	3	0	0	3	0	14	2	0
	Charlotte	0	2	6.45	- 11	- 11	0	0	0	0	22.1	26	16	16	2	0	9	0	26	4	0
2010	Montgomery	3	7	3.57	19	19	0	0	0	0	88.1	81	42	35	3	- 1	33	0	100	7	0
	Durham	- 1	- 1	0.52	- 11	- 1	0	0	- 1	- 1	17.1	9	- 1	- 1	0	0	3	0	27	2	0
	TAMPA BAY	0	0	1.80	8	0	0	0	3	0	5.0	2	- 1	- 1	0	0	3	0	6	0	0
2011	Durham	4	2	2.70	24	0	0	0	13	9	33.1	30	10	10	4	- 1	8	0	38	2	0
	TAMPA BAY	5	2	4.50	37	0	0	0	9	0	28.0	30	14	14	5	0	12	1.	27	0	0
2012	TAMPA BAY	5	2	1.95	69	0	0	0	13	0	55.1	33	13	12	3	1.	- 11	4	73	3	0
2013	TAMPA BAY	5	3	4.02	71	0	0	0	6	- 1	62.2	52	28	28	8	- 1	22	5	75	4	0
2014	TAMPA BAY	5	2	1.89	73	0	0	0	31	19	71.1	48	15	15	2	2	16	1.	90	- 1	0
2015	Charlotte	0	0	0.00	2	2	0	0	0	0	2.0	0	0	0	0	0	2	0	- 1	0	0
	Durham	0	0	0.00	4	0	0	0	0	0	4.0	2	0	0	0	0	2	0	5	0	0
	TAMPA BAY	- 1	2	2.41	39	0	0	0	6	6	37.1	27	- 11	10	3	1.0	8	1.0	48	- 1	0
2016	COLORADO	2	3	4.73	57	0	0	0	25	15	45.2	56	25	24	9	3	16	- 1	38	4	0
	Modesto	- 1	0	0.00	2	0	0	0	0	0	2.0	0	0	0	0	- 1	0	0	2	0	0
2017	COLORADO	0	2	3.61	62	0	0	0	13	3	57.1	47	23	23	4	1.0	16	0	58	5	0
Minor	League Totals	39	38	3.37	172	131	0	0	14	10	662.0	539	283	248	41	- 11	262	- 1	766	49	0
	League Totals	23	16	3.15	416	0	0	0	106	44	362.2	295	130	127	34	9	104	13	415	18	0

					ľ	1cGE	E'S	CAI	REE	R PO	STS	EAS	SON	RE	C	ORD							
Year	Series	Team	Орр	W	L	ERA	G	GS	CG	SHO	GF	SV	IP	Н	R	ER	HR	НВ	ВВ	IBB	so	WP	ВК
2011	NLDS	TB	TEX	0	0	0.00	- 1	0	0	0	0	0	0.1	0	0	0	0	- 1	0	0	0	0	0
2013	ALWC	TB	CLE	0	0	0.00	- 1	0	0	0	0	0	0.1	0	0	0	0	0	0	0	- 1	0	0
	ALDS	TB	BOS	0	- 1	6.75	3	0	0	0	- 1	0	2.2	3	2	2	0	0	3	- 1	2	0	0
2017	NLWC	COL	ARI	0	0	0.00	- 1	0	0	0	0	0	0.1	0	0	0	0	0	0	0	0	0	0
Posts	season To	otals		0	- 1	4.91	6	0	0	0	1	0	3.2	3	2	2	0	- 1	3	- 1	2	0	0

			M	1c(GEE'S	CA	REE	R۷	NOR	LD	BAS	EBAL	L C	LAS	SIC	RE	COF	RD				
Year	Team	,	W	L	ERA	G	GS	CG	SHO	GF	SV	IP	Н	R	ER	HR	НВ	BB	IBB	SO	WP	ВК
2017	USA		0	0	0.00	2	0	0	0	0	0	1.0	- 1	0	0	0	0	- 1	0	2	0	0
WBC	Totals		0	0	0.00	2	0	0	0	0	0	1.0		0	0	0	0		0	2	0	0

	McC	βEE	'S CA	RE	ER F	IELD	NIC	G	
Pos.	G	GS	INN	TC	PO	Α	Е	DP	PCT
P	416	0	362.2	38	9	28	- 1	T	.974

McGEE'S CAREER TRANSACTIONS

- 2004: Selected by Tampa Bay in the fifth round of the First-Year Player Draft.
- 2015: Placed on 15-day disabled list (recovery from left elbow surgery), April 5; sent to Minors for rehabilitation (Charlotte), April 28; reinstated from the disabled list, May 15 ... placed on the 15-day disabled list (torn meniscus, left knee), Aug. 20; reinstated, Sept. 26.
- 2016: Acquired by Colorado from Tampa Bay, along with RHP German Márquez, for OF Corey Dickerson and INF Kevin Padlo, Jan. 28 ... placed on 15-day disabled list (inflammation, left knee), June 11; sent to Minors for rehabilitation (Modesto), June 29; reinstated from the disabled list, July 2 ... signed a one-year contract to avoid arbitration, Dec. 2.
- 2017: Placed on the 10-day disabled list (mid-back strain), July 30; reinstated from the disabled list, Aug. 6 ... signed a three-year contract as a free agent, Dec. 15.

SAVE RULE

Credit a pitcher with a save when he meets all three of the following conditions:

- (1) He is the finishing pitcher in a game won by his club; and
- (2) He is not the winning pitcher; and
- (3) He qualifies under one of the following conditions:
 - (a) He enters the game with a lead of no more than three runs and pitches for at least one inning; OR
 - (b) He enters the game, regardless of the count, with the potential tying run either on base, or at bat or on deck (that is, the potential tying run is either on base or is one of the first two batsmen he faces); OR
 - (c) He pitches effectively for at least three innings.

RYAN McMAHON

Infielder



Ht: 6-2 **Wt**: 216 **B/T**: L/R

Opening Day Age: 23

Born: Dec. 14, 1994 in Yorba Linda, Calif.

Major League Service: 0.000 Contract: Through 2018

Obtained: Selected in the second round of the 2013 First-Year

Player Draft



- Made his Major League debut in a pinch-hit at-bat on Aug. 12, 2017 at Miami
- Recorded his first Major League hit Aug. 13, 2017 at Miami, a single off Junichi Tazawa
- Named MiLB.com Fan's Choice for Best Offensive Player in the Minor Leagues in 2017
- Appeared in the 2017 Futures Game in Miami
- In 2017, was named the Double-A Eastern League Player of the Month of April and the Triple-A Pacific Coast League Player of the Month in June
- Named an Arizona Fall League Rising Star as a member of the Salt River Rafters in 2016
- Was a Mid-Season and Post-Season All-Star for the South Atlantic League in 2014 and the California League in 2015
- Was originally selected in the second round (42nd overall) of the 2013 First-Year Player Draft

MAIOR LEAGUE DEBUT

8/12/17 at MIA

FIRST ML HIT

8/13/17 at MIA (single, Junichi Tazawa)

2017: Made his Major League debut for the Rockies on Aug. 12 at Miami.

- Appeared in 17 games across two stints with the Rockies after making his Major League debut as a pinch-hitter on Aug. 12 at Miami.
- Recorded his first Major League hit on Aug. 13 at Miami, a single in the eighth inning off Junichi Tazawa.
- Optioned to Triple-A on Aug. 18 before being recalled for the remainder of the season on Sept. 1.
- · Made three starts, all at first base ... also appeared in four games at second base and three games at third.
- Appeared in the 2017 Futures Game in Miami and went 0-for-1 with a walk.
- Was named MiLB.com Fan's Choice for Best Offensive Player in the Minor Leagues ... across 119 games between Double-A Hartford and Triple-A Albuquerque, combined to bat .355 (167-for-470) with 39 doubles, four triples, 20 home runs and 88 RBI.
- Was named the Double-A Eastern League Player of the Month for April ... overall, batted .326 (59-for-181) with 16 doubles, two triples and six home runs in 49 games with Hartford.
- Was promoted to Albuquerque on June I and won the Pacific Coast League Player of the Month for June in his
 first month in the league ... hit .429 during the month and led the PCL in hits (50), extra-base hits (21), total
 bases (85) and doubles (14).

2016: Spent the season with Double-A Hartford, where he recorded a club-leading 75 RBI and a career-high 55 walks.

- Batted .242 (113-for-466) with 49 runs, 27 doubles, five triples, 12 home runs, 75 RBI and a .399 slugging percentage ... played first base for the first time in his career.
- Played in a career-high 133 games, tied for fourth in the Eastern League.

2015: Spent the year with High-A Modesto, where he batted .300 (149-for-496) with 85 runs, 43 doubles, six triples, 18 home runs, 75 RBI, 49 walks and 153 strikeouts.

- His 43 doubles led the California League ... the only player in the league to hit over 40 doubles on the season.
- · His 149 hits and 85 runs ranked fifth in the California League, and the .300 batting average ranked seventh.
- Mid-Season and Post-Season All-Star ... was also named a High-A All-Star and a Minor League All-Star by Baseball America.

2014: Spent the entire season as the starting third baseman for Low-A Asheville.

· His 102 RBI were also tied for most in the South Atlantic League, and the 93 runs were tied for second-most.

(McMAHON, continued)

- · Recorded 46 doubles, which were the second-most on the Tourists and the second-most in the league.
- Named South Atlantic League Player of the Week for the week ending on April 20.
- Rated the fifth-best Rockies prospect and 95th overall prospect by Baseball America.

2013: Spent his first professional season with Rookie Level Grand Junction and batted .321 (70-for-218) in 59 games.

- Made 54 starts at third base for Grand Junction.
- · Named the Pioneer League Player of the Week for the week ending Sept. 2.
- Named a Topps Short-Season/Rookie All-Star and MiLB.com Organization All-Star.

PERSONAL: Ryan Patrick McMahon ... resides in Scottsdale, Ariz. during the offseason.

- He is the oldest sibling ... has a younger sister, Meghan (21), and brother, TJ (18).
- Attended Mater Dei High School in Santa Ana, Calif. ... was the Trinity League Most Valuable Player as a senior in 2013
- Twitter handle is @Ry_McMahon ... Instagram is @rymcmahon.

	S AND LOWS
Hits	
Home Runs	None
RBI	I, Aug. 17 vs. ATI
Hit Streak	
	I, Aug. 17 vs. ATI
Triples	None
Total Bases	
Walks	
Strikeouts	2, Oct. 1 vs. LAD
Stolen Bases	None

					Mc	:MA	HO	N'S	CA	REE	R R	EC	ORI)							
Year	Team	AVG	G	AB	R	Н	2B	3B	HR	RBI	SAC	SF	HBP	BB	IBB	SO	SB	CS	GIDP	OBP SL	G
2013	Grand Junction	.321	59	218	42	70	18	3	- 11	52	2	- 1	2	28	0	59	4	6	- 1	.402 .58	83
2014	Asheville	.282	126	482	93	136	46	3	18	102	2	7	7	54	- 1	143	8	5	- 11	.358 .50	02
2015	Modesto	.300	132	496	85	149	43	6	18	75	0	2	9	49	- 1	153	6	13	5	.372 .52	20
2016	Hartford	.242	133	466	49	113	27	5	12	75	2	6	5	55	- 1	161	- 11	6	- 11	.325 .39	99
2017	Hartford	.326	49	181	28	59	16	2	6	32	0	3	- 1	20	2	39	7	0	3	.390 .53	36
	Albuquerque	.374	70	289	46	108	23	2	14	56	0	4	0	21	3	53	4	3	8	.411 .6	12
	COLORADO	.158	17	19	2	3	- 1	0	0	- 1	0	0	0	5	0	5	0	0	- 1	.333 .21	П
Minor	League Totals	.298	569	2132	343	635	173	21	79	392	6	23	24	227	8	608	40	33	39	.368 .51	10
Major	League Totals	.158	17	19	2	3		0	0	- 1	0	0	0	5	0	5	0	0	- 1	.333 .21	Œ

McMAHON'S CAREER TRANSACTIONS

- 2013: Selected in the second round of the 2013 First-Year Player Draft.

BRIAN MUNDELL

Infielder / Non-Roster Invitee



Wt: 245 **B/T**: R/R

Opening Day Age: 24

Born: Feb. 28, 1994 in Santa Clarita, Calif.

Major League Service: 0.000 Contract: Through 2018

Obtained: Selected in the seventh round of the 2015 First-Year

Player Draft

CAREER HIGHLIGHTS

- Invited to his first Major League Spring Training in 2018
- · Has been a Mid-Season All-Star in all three of his professional seasons (2015, 2016, 2017)
- Set a Minor League record with 59 doubles for Low-A Asheville in 2016
- The Most Valuable Player for the South Atlantic League in 2016
- Named the Rockies' Doug Million Minor League Player of the Year in 2016

2017: Began the season with High-A Lancaster before making his Double-A debut on June 22.

- · Combined to bat .300 (131-for-436) with 28 doubles, one triple and 15 home runs across 119 games played.
- · Was named a California League Mid-Season All-Star with Lancaster.
- Played for the Salt River Rafters in the Arizona Fall League and batted .262 (22-for-84) with four doubles, 16 walks and 11 strikeouts.
- Placed on the seven-day disabled list on Aug. 19 with a sprained right ankle and missed the remainder of the season.

2016: Set a Minor League record with 59 doubles en route to being named MVP for the South Atlantic League and the Rockies Minor League Player of the Year.

- Recorded two doubles in 11 of his 136 games ... batted .313 (168-for-537) with 94 runs, 59 doubles, one triple, 14 home runs, 83 RBI, 56 walks and seven stolen bases during his MVP campaign.
- Was named an Mil.B.com Organization All-Star, a Baseball America Low Class A All-Star, a South Atlantic League Mid-Season All-Star and a SAL Post-Season All-Star.
- Was the South Atlantic League Player of the Month for the month of May, and was the Player of the Week for the week of May I.

2015: Was selected by the Rockies in the seventh round of the First-Year Player Draft and made his professional debut for Short-Season Boise on June 19.

- · Was the regular first baseman for Boise.
- · Ranked second on the Hawks in runs (35), hits (67), home runs (four), RBI (36) and total bases (100).
- Was named a Northwest League Mid-Season All-Star and Post-Season All-Star.

PERSONAL: Brian Andrew Mundell ... he and his fiancée, Danica Morgan, a pediatric nurse, reside in Scottsdale, Ariz. in the offseason.

- · Son of Ralph, a retired firefighter, and Donna ... has a brother, RI, who is a firefighter in Burbank, Calif.
- · Attended Valencia High School and majored in communication studies at Cal Poly.
- · Enjoys hiking and golfing in his free time.

					Μl	JNE	DEL	ĽS	CA	REE	R RE	EC	ORE								
Year	Team	AVG	G	AB	R	Н	2B	3B	HR	RBI	SAC	SF	HBP	BB	IBB	SO	SB	CS	GIDP	OBP	SLG
2015	Boise	.275	69	244	35	67	19	- 1	4	36	0	10	4	32	0	45	7	- 1	5	.355	.410
2016	Asheville	.313	136	537	94	168	59	- 1	14	83	0	8	10	56	5	83	7	8	12	.383	.505
2017	Lancaster	.299	67	264	44	79	16	- 1	12	59	0	2	0	35	4	44	0	- 1	8	.379	.504
	Hartford	.302	52	172	30	52	12	0	3	19	0	3	3	25	0	26	- 1	- 1	3	.394	.424
Minor	League Totals	.301	324	1217	203	366	106	3	33	197	0	23	17	148	9	198	15	Ш	28	.378	.474

MUNDELL'S CAREER TRANSACTIONS

2015: Selected by Colorado in the seventh round of the First-Year Player Draft.

TOM MURPHY

Catcher



Ht: 6-1 Wt: 216 B/T: R/R

Opening Day Age: 26

Born: April 3, 1991 in West Monroe, N.Y.

Major League Service: 1.004 Contract: Through 2018

Obtained: Selected in the third round of the 2012 First-Year

Player Draft

CAREER HIGHLIGHTS

- In 2017, suffered a right forearm fracture March 11, was reinstated on June 15, and appeared in 12 games across two stints in the Major Leagues
- In 21 Major League games in 2016, posted the second-highest slugging percentage in the National League for Sept./Oct. (min. 40 at-bats)
- Hit home runs in three consecutive games as a September call-up in 2015, a streak that began on his fourth career game, Sept. 19 vs. SD
- · Has appeared in 44 Major League games across parts of three seasons with Colorado (2015-17)

MAJOR LEAGUE DEBUT

9/12/15 at SEA

FIRST ML HIT

9/19/15 vs. SD (single, Robbie Erlin)

FIRST ML HOME RUN

9/19/15 vs. SD (Marcos Mateo)

2017: Missed three months due to a fractured right forearm suffered in a Spring Training game while throwing down to second base and striking the hitter's bat.

- Appeared in 12 games across two stints with the Rockies, his third season with the Major League club.
- Batted .414 (12-for-29) with four doubles, one triple, one home run and seven RBI in seven rehab games with Albuquerque before being reinstated from the disabled list on June 15.
- Was I-for-20 in eight games with the Rockies after being reinstated from the DL ... optioned to Triple-A on lune 30
- Recalled from Triple-A on Sept. I ... made four pinch-hit appearances through the end of the season, going 0-for-4.
- In 38 games with Albuquerque, batted .255 (36-for-141) with 10 doubles, one triple, four home runs, 19 RBI, nine walks and 56 strikeouts.

2016: Was a September call-up for the Rockies for the second consecutive year after spending the entire season with Triple-A Albuquerque.

- · Was recalled from Triple-A Sept. 2 and recorded a single in a pinch-hit at-bat that night.
- In 21 games, posted a .659 slugging percentage, the second-highest in the National League in Sept./Oct. (min. 40 at-bats).
- Hit two home runs and had a career-high five RBI Sept. 17 vs. San Diego, his first career multi-home run game
 ... was behind the plate for Jon Gray's 16-strikeout complete-game shutout.
- · Had a hit in each of his first four games with an at-bat and reached base in each of his first five games.
- His 482-foot home run on Sept. 4 was the fifth-longest in MLB in 2016 according to Statcast, the second-longest
 of the season for the Rockies (Mark Reynolds, 484').
- In 80 games for Triple-A Albuquerque, batted .327 (99-for-303) with 53 runs, 26 doubles, seven triples, 19 home runs, 59 RBI, 16 walks and 78 strikeouts ... in 33 games after the Triple-A All-Star break, batted .400 (54-for-135) with 14 doubles, three triples, eight home runs and 27 RBI.
- Was named MiLB.com Organization All-Star and a Baseball America Triple-A All-Star.

2015: Made his Major League debut Sept. 12 at Seattle, and went 0-for-3 with one run.

- Went 9-for-35 (.257), scoring nine runs with one double, three home runs and nine RBI for the Rockies.
- Recorded his first Major League hit, RBI and home run in his fourth game, going 3-for-5 vs. San Diego on Sept.
 19 in a 10-2 Rockies win ... singled to left field in the first inning, driving in Carlos González, off left-hander Robbie Erlin ... hit his first Major League home run in the fifth inning off Marcus Mateo.
- · Hit a home run in three consecutive games (Sept. 19-23), driving in a combined eight runs.



(MURPHY, continued)

- Suffered a shoulder injury Oct. 3, forcing him to miss the Arizona Fall League season.
- Named a Eastern League Mid-season All-Star at Double-A New Britain, where he hit .249 (66-for-265) with 17 doubles, one triple, 13 home runs and 44 RBI in 72 games.

2014: Spent the season at Double-A Tulsa but played in just 27 games due to injuries.

- · Hit .213 (20-for-94) with four doubles, five home runs, 15 RBI and 16 runs ... played catcher in 23 games and was the club's designated hitter in four games.
- Played his last game of the season on May 15 ... missed the final three and a half months due to a shoulder injury.

2013: Named an Eastern League Mid-season and Post-season All-Star, TOPPS Class-A All-Star and MiLB.com Organization All-Star after hitting .288 (83-for-288) with 26 doubles, two triples, 10 home runs and 74 RBI for Low-A Asheville.

- Began the season with Asheville before being promoted to Tulsa on Aug. 6 to finish the season ... hit .290 (20for-69) with five doubles, three home runs and nine RBI in 20 games for Tulsa. Earned South Atlantic League Player of the Week honors on three separate occasions.
- Baseball America rated him as the seventh-best prospect in the organization, as well as the top catching prospect.

2012: In his first professional season, played the third-most games for Short-Season Tri-City.

- Led the Dust Devils with his 22 extra-base hits (13 2B, 3 3B, 6 HR) and 38 RBI ... rated the 14th-best prospect for the Rockies by Baseball America.
- Recorded a 20-game hitting streak from July 20-Aug. 10, going 27-for-82 (.329).

PERSONAL: Thomas James Murphy ... son of Tom and Kelly ... married to Lindsay, together they reside in Constantia, N.Y., in the offseason with their daughter, Tessa.

- Attended Paul V. Moore High School and majored in business administration at the University of Buffalo.
- Enjoys hunting, fishing and any other version of exploring with family and friends in the Adirondacks.
- Enjoys reading anything from fantasy novels to philosophy.
- · His biggest fear is whales.

2017	HIGHS AND LOWS	CAREE
I, June 23 at LAD	Hits	3, Sept. 19, 2015 vs. SE
None	Home Runs	
I, June 23 at LAD	RBI	5, Sept. 17, 2016 vs. SE
I, June 23 at LAD	Hit Streak	5, Sept. 19-27, 2015
I, June 21 vs. ARI	Runs	
I, June 23 at LAD	Doubles	
None	Triples	Non
I, June 23 at LAD	Total Bases	8, Sept. 17, 2016 vs. SE
I, 2x, last: June 28 at SF	Walks	
2, June 18 vs. SF	Strikeouts	4, Sept. 29, 2016 at S
None	Stolen Bases	

					M	IUR	PH	ſ'S	CAF	REE	R RE	CC	DRD								
Year	Team	AVG	G	AB	R	Н	2B	3B	HR	RBI	SAC	SF	НВР	ВВ	IBB	so	SB	cs	GIDP	ОВР	SLG
2012	Tri-City	.288	55	212	26	61	13	3	6	38	- 1	2	7	14	- 1	52	- 1	- 1	3	.349	.462
2013	Asheville	.288	80	288	55	83	26	2	19	74	3	3	10	37	0	87	4	5	2	.385	.590
	Tulsa	.290	20	69	9	20	5	0	3	9	0	0	- 1	4	0	16	0	0	- 1	.338	.493
2014	Tulsa	.213	27	94	16	20	4	0	5	15	0	0	- 1	14	0	27	0	0	4	.321	.415
2015	New Britain	.249	72	265	36	66	17	- 1	13	44	0	- 1	5	23	- 1	80	5	2	3	.320	.468
	Albuquerque	.271	33	129	19	35	9	2	7	19	0	- 1	- 1	5	- 1	43	0	- 1	3	.301	.535
	COLORADO	.257	- 11	35	5	9	- 1	0	3	9	0	0	0	4	- 1	10	0	0	0	.333	.543
2016	Albuquerque	.327	80	303	53	99	26	7	19	59	0	- 1	- 1	16	0	78	- 1	- 1	5	.361	.647
	COLORADO	.273	21	44	8	12	2	0	5	13	0	0	- 1	4	0	19	- 1	0	2	.347	.659
2017	Albuquerque	.255	38	141	22	36	10	- 1	4	19	0	- 1	3	9	0	56	0	0	- 1	.312	.426
	COLORADO	.042	12	24	- 1	- 1	- 1	0	0	- 1	0	0	0	2	- 1	9	0	0	0	.115	.083
Minor	League Totals	.280	405	1501	236	420	110	16	76	277	4	9	29	122	3	439	- 11	10	22	.344	.526
Major	League Totals	.214	44	103	14	22	4	0	8	23	0	0		10	2	38	- 1	0	2	.289	.485

MURPHY'S CAREER FIELDING

POS.	G	GS	INN	TC	PO	Α	Е	DP	PCT	SB	CS	CS%
С	31	25	226.0	236	217	16	3	2	.987	18	6	25%

MURPHY'S CAREER TRANSACTIONS

- 2012: Drafted by Colorado in the third round of the First-Year Player Draft.
- 2017: Placed on the 10-day disabled list, April 2 (right forearm fracture); sent to Minors for rehabilitation (Albuquerque), June 3; reinstated from the disabled list, June 15.



HARRISON MUSGRAVE

Left-Handed Pitcher / Non-Roster Invitee





CAREER HIGHLIGHTS

- Spent all of 2017 in Triple-A, but was limited by injury to a career-low 12 starts
- · Career-high 153.1 innings in 2016, pitching at both Triple-A and Double-A
- In 2015, was named the California League Pitcher of the Week for the week ending July 5
- · Underwent Tommy John surgery in 2011

2017: Made a career-low 12 starts with two stints on the disabled list.

- · Attended his first Major League Spring Training.
- Began the season with Triple-A Albuquerque before being placed on the seven-day disabled list May 2 with right hip inflammation.
- Was reinstated on May 26 and made seven more starts before fracturing a finger on his left hand that ended his season.

2016: Split the season with Double-A Hartford and Triple-A Albuquerque, going 13-8 with a 3.64 ERA (153.1 IP, 62 ER) between the two teams.

- Went 5-1 with a 1.79 ERA (40.1 IP, 8 ER) in six starts with Hartford, before being promoted to Triple-A.
- As a member of the Isotopes, went 8-7 with a 4.30 ERA (113.0 IP, 54 ER) over 19 starts ... his 113.0 innings pitched were second on the team.
- His 153.1 innings pitched were a career high.

2015: Began the season with High-A Modesto, where he went 10-1 with a 2.88 ERA (90.2 IP, 29 ER) before being promoted to Double-A New Britain.

- While with New Britain, allowed more than three earned runs only once and pitched three consecutive scoreless starts from Aug. 16-27.
- Named the California League Pitcher of the Week for the week ending July 5, after pitching seven scoreless innings with one hit, no walks and eight strikeouts.

2014: Appeared in 13 games, including 11 starts, for Rookie Level Grand Junction in his first professional season.

- Pitched three innings of scoreless, hitless relief in his professional debut, June 25 vs. Ogden.
- Made his first professional start in his next appearance, June 30 at Orem, allowing eight runs, six earned, on seven hits with one home run, three walks and two strikeouts in 1.1 innings pitched.

PERSONAL: Harrison Scott Musgrave ... resides in West Virginia during the offseason.

- · Son of Gary and Joyce ... has two older brothers, Tyler and Preston, and a nine-year-old son named Alexander.
- Attended West Virginia University, where he was named the Big 12 Pitcher of the Year in 2013 and was selected by the Phillies in the 33rd round of the 2013 draft, but chose to return to school.

						MU:	SGF	RAVI	E'S	CAR	REER	REC	ORI)							
Year	Team	W	L	ERA	G	GS	CG	SHO	GF	sv	IP	Н	R	ER	HR	НВ	ВВ	IBB	so	WP	вк
2014	Grand Junction	2	4	5.44	13	- 11	0	0	0	0	48.0	60	40	29	10	0	14	0	50	6	T
2015	Modesto	10	- 1	2.88	16	16	0	0	0	0	90.2	81	34	29	7	4	19	0	83	3	- 1
	New Britain	3	4	3.18	- 11	- 11	0	0	0	0	56.2	55	27	20	7	- 1	13	0	53	2	0
2016	Hartford	5	- 1	1.79	6	6	0	0	0	0	40.1	20	9	8	- 1	- 1	8	0	30	0	0
	Albuquerque	8	7	4.30	19	19	0	0	0	0	113.0	118	57	54	17	2	40	0	79	2	- 1
2017	Albuquerque	3	- 1	6.79	12	12	0	0	0	0	54.1	64	41	41	10	4	26	0	39	2	0
Minor	League Totals	31	18	4.04	77	75	0	0	0	0	403.0	398	208	181	52	12	120	0	334	15	3

MUSGRAVE'S CAREER TRANSACTIONS

- 2014: Selected by Colorado in the eighth round of the First-Year Player Draft.

DOM NUÑEZ

Catcher / Non-Roster Invitee



Wt: 200 B/T: L/R Opening Day Age: 23

Born: Jan. 17, 1995 in Elk Grove, Calif.

Major League Service: 0.000 Contract: Through 2018

> Obtained: Selected in the sixth round of the 2013 First-Year Player Draft



- Third Major League Spring Training in 2018
- Had a career-high caught-stealing percentage of 43% (59 SB, 44 CS) in 2016
- Transitioned from the infield to catcher prior to the 2014 season

2017: Spent the entire season with Double-A Hartford, his first stint at that level.

- Attended his second Major League Spring Training.
- Drew a career-high-tying 53 walks.
- Played for Salt River in the Arizona Fall League and batted .091 (4-for-44) with two doubles, one RBI, one walk and 12 strikeouts.

2016: Attended his first Major League Spring Training prior to spending the entire season with High-A Modesto.

- Played a career-high 105 games for the Nuts.
- Hit .263 with (25-for-95) in 25 August games ... had two doubles, a triple, six home runs and 22 RBI ... had nine of his 10 home runs and 33 RBI in the second half of the season.

2015: Hit .282 (105-for-373) and set career highs in runs (61), doubles (23), home runs (13) and RBI (53) as Low-A Asheville's primary catcher.

- Led the club with 13 home runs, tied for the lead with 53 walks and was third with 53 RBI.
- Hit .216 (36-for-167) with no home runs and 13 RBI in the first half, .335 (69-for-206) with 13 home runs and 40 RBI in the second half.

2014: Used solely as a catcher in his second season with Rookie Level Grand Junction.

- Started 37 games behind the plate, his first experience as a catcher ... threw out 20 of 55 (36.4%) attempted
- Drew 21 walks compared to 28 strikeouts in 198 plate appearances.

2013: Saw time at second base, shortstop and third base for Grand Junction in his first season.

- · Tied for the team lead with II stolen bases.
- · Finished the season by going a combined 6-for-9 with three doubles and three RBI in his last two games.

PERSONAL: Dominic Manuel Nuñez ... resides in Scottsdale, Ariz. in the offseason.

- Son of Manuel and Keri ... has two older siblings, sister, Katie, and brother, Nick.
- Was rated the 63rd-best overall player in the 2013 First-Year Player Draft by Baseball America.
- · Played high school baseball for Elk Grove High School in Elk Grove, Calif.... committed to play at UCLA before being drafted as an infielder by the Rockies.

						ΝUĥ	ΊΕΖ	'S C	CAR	EER	RE	CO	RD								
Year	Team	AVG	G	AB	R	Н	2B	3B	HR	RBI	SAC	SF	HBP	ВВ	IBB	SO	SB	CS	GIDP	OBP	SLG
2013	Grand Junction	.200	55	195	24	39	13	- 1	3	23	- 1	2	- 1	18	0	34	- 11	8	3	.269	.323
2014	Grand Junction	.313	46	176	30	55	12	0	8	40	0	- 1	0	21	- 1	28	5	7	3	.384	.517
2015	Asheville	.282	104	373	61	105	23	0	13	53	7	4	4	53	- 1	55	7	7	8	.373	.448
2016	Modesto	.241	105	390	44	94	13	2	10	51	4	7	0	49	3	91	8	- 1	8	.321	.362
2017	Hartford	.202	95	297	37	60	10	- 1	- 11	28	3	3	8	53	2	83	7	- 1	0	.335	.354
Minor	r League Totals	.247	405	1431	196	353	71	4	45	195	15	17	13	194	7	291	38	24	22	.338	.396

NUÑEZ'S CAREER TRANSACTIONS

2013: Selected by Colorado in the sixth round of the First-Year Player Draft.



SHAWN O'MALLEY

Infielder / Non-Roster Invitee



B/T: S/R Opening Day Age: 30

Born: Dec. 28, 1987 in Richland, Wash.

Major League Service: 1.157 Contract: Through 2018

> Obtained: Signed as a Minor League free agent, Dec. 16, 2017

CAREER HIGHLIGHTS

- Has played parts of three Major League seasons with Los Angeles-AL and Seattle
- Underwent an emergency appendectomy prior to Spring Training in 2017 and then suffered right shoulder tendinitis while in camp ... was placed on the 10-day disabled list March 31, and was transferred to the 60-day disabled list May 2
- Played a career-high 89 games for the Mariners in 2016, primarily as a corner outfielder and shortstop

MAJOR LEAGUE DEBUT

9/7/14 with LAA vs. MIN

FIRST ML HIT

9/7/14 vs. MIN (RBI single, Ryan Pressly)

FIRST ML HOME RUN

9/5/15 with SEA at OAK (Arnold Leon)

2017: Began the season on the 60-day disabled list (right shoulder tendinitis) for Seattle and did not appear in a Major League game ... signed with Colorado as a Minor League free agent on Dec. 16.

- Underwent an emergency appendectomy in Spring Training and then was on the disabled list with right shoulder tendinitis until beginning his rehab assignment with the AZL Mariners on July 7.
- Was removed from the 60-day disabled list on Aug. 4 and assigned to Triple-A Tacoma, where he batted .205 (16-for-78) with three doubles and one home run across 20 games.

2016: Played a career-high 89 games at the Major League level, including 49 starts.

- · Saw time at shortstop (36 games), right field (19 games), left field (15 games), second base (12 games), third base (seven games), center field (five games) and designated hitter (one game).
- · Hit his third career home run, a game-winning, three run home run on Aug. 6 vs. Los Angeles-AL.
- Began the season with Tacoma before being recalled on May 15.

2015: Signed with Seattle as a Minor League free agent on Jan. 22 and made his Mariners debut on Sept. 2 at Houston, going 3-for-4 with two RBI in the game.

- · Per Elias, became the fourth player in Mariners history with three hits and two RBI in his debut for the team ... former Rockies outfielder Seth Smith also accomplished this in his Seattle debut.
- Batted .400 (8-for-20) with one double, one home run and four RBI over his first 10 games with Seattle.
- · Went on the Minor League disabled list with a left hand injury and missed all of July while on Tacoma's roster.

2014: Made his Major League debut with Los Angeles-AL, Sept. 7 at Minnesota and hit a pinch-hit RBI single in his first career plate appearance.

- Played 11 games as a September call-up and batted .188 (3-for-16) for the Angels.
- · Was named an MiLB.com Organization All-Star.
- In 89 games for Triple-A Salt Lake, batted .330 (105-for-318) with 19 doubles, nine triples, three home runs and 38 RBI ... was named a PCL Mid-Season All-Star.

2013: Spent the entire season with Double-A Montgomery in the Tampa Bay organization.

- Batted .262 (84-for-321) with 12 doubles, six triples, three home runs, 32 RBI, 32 walks and 24 stolen bases over 91 games.
- · Was granted free agency by Tampa Bay on Nov. 5 and signed as a Minor League free agent with Los Angeles-AL on Dec. 18.



(O'Malley, continued)

2012: Split the season between Double-A Montgomery and Triple-A Durham.

 Began the season with Durham, making his Triple-A debut ... stole five bases on May II at Scranton Wilkes/ Barre, including a steal of home, which tied a club record.

2011: Appeared in 79 games with Montgomery and hit .276 (85-for-308) with eight doubles, five triples, one home run and 23 RBI.

· Recorded 24 stolen bases, fifth-most in the Southern League.

2010: Began the season with Montgomery before going on the disabled list with a right shoulder injury.

 Batted .181 (26-for-144) with 18 runs, one double, three triples, seven RBI, 16 walks and nine stolen bases prior to the injury.

2009: Spent the season with High-A Charlotte, where he ranked second in the Florida State League with 40 stolen bases.

 Was named a Post-Season All-Star after batting .268 (98-for-366) with 73 runs, nine doubles, two triples, one home run, 27 RBI, 58 walks and 40 stolen bases.

2008: Played 91 games for Low-A Columbus in the South Atlantic League.

· Was ranked by Baseball America as the No. 30 prospect in the Rays organization following the season

2007: Spent the season with Short-Season Hudson Valley of the New York.

• Began his season by going 4-for-40 (.100), before batting .289 (35-for-121) over his final 37 games.

2006: Made his professional debut with Rookie Level Princeton.

- · Was selected by Tampa Bay in the fifth round of the 2006 First-Year Player Draft.
- · Hit his first professional home run on Aug. 23 vs. Elizabethton.

PERSONAL: Shawn Michael O'Malley ... married to Samantha, together they have a daughter, Millie ... they reside in Kennewick, Wash. in the offseason.

- Son of Rich and Karla ... the youngest of three siblings ... has a sister, Rachel, and brother, Aaron.
- · Attended Southridge High School in Kennewick, Wash.
- · Had committed to play baseball for Washington State prior to signing with Tampa Bay.
- Was selected as a USA Today High School Baseball All-American in 2006.
- · Enjoys hunting and fishing at Cracker-Jacks Camouflage Lodge in Georgia.

2016 3. 2x. last: Aug. 4 vs. BOS	HIGHS AND LOWS	CAREER 3, 3x, last: Aug. 4, 2016 vs. BOS
I, 2x, last: Aug. 6 vs. LAA	Home Runs	
		6, 2x, last: Aug. 4, 2016 at BOS
3, Aug. 24 vs. NYY	Strikeouts	3, Aug. 24, 2016 vs. NYY
I, 6x, last: Sept. 20 vs. TOR	Stolen Bases	

(O'Malley, continued)

					O'	МΑ	113	Y'S	CA	REE	R RI	ECO	ORE								
Year	Team	AVG	G	AB	R	н	2B	3B	HR		SAC		НВР		IBB	so	SB	cs	GIDP	ОВР	SLG
2006	Princeton	.213	50	160	28	34	4	Т	- 1	10	5	Т	7	16	0	38	10	3	3	.310	.269
2007	Hudson Valley	.242	48	161	21	39	6	4	0	10	7	0	5	20	0	40	12	3	- 1	.344	.329
2008	Columbus	.237	91	334	48	79	14	3	0	23	8	2	11	34	0	77	28	14	4	.325	.296
2009	Charlotte	.268	103	366	73	98	9	2	- 1	27	6	2	15	58	- 1	80	40	14	4	.388	.311
2010	GCL Rays	.375	2	8	- 1	3	0	0	0	- 1	0	- 1	- 1	0	0	0	2	0	0	.400	.375
	Montgomery	.181	44	144	18	26	Ĺ	3	0	7	3	0	6	16	0	32	9	i	0	.289	.229
	Charlotte	.320	8	25	8	8	2	2	0	3	2	0	3	4	0	2	4	0	0	.469	.560
2011	Montgomery	.276	79	308	55	85	8	5	- 1	23	7	1	4	42	2	58	24	13	2	.369	.344
2012	Montgomery	.231	35	121	22	28	3	3	0	5	3	1	2	17	0	24	7	3	- 1	.333	.306
	Durham	.245	67	216	32	53	4	2	2	18	7	4	3	17	0	49	- 11	- 1	- 1	.304	.310
2013	Montgomery	.262	91	321	53	84	12	6	3	32	11	3	6	32	0	60	24	3	3	.337	.364
2014	AZL Angels	.300	3	10	3	3	0	- 1	- 1	4	- 1	0	0	- 1	0	4	- 1	0	0	.364	.800
	Arkansas	.188	- 11	32	3	6	0	- 1	0	5	- 1	1	0	6	0	8	- 1	0	0	.308	.250
	Salt Lake	.330	89	318	60	105	19	9	3	38	9	3	7	39	0	44	13	4	4	.411	.475
	LOS ANGELES-AL	.188	- 11	16	3	3	0	0	0	- 1	0	0	0	0	0	8	2	0	0	.188	.188
2015	Tacoma	.297	89	310	50	92	- 11	5	5	39	8	2	5	19	- 1	47	20	7	2	.345	.413
	SEATTLE	.262	24	42	10	- 11	- 1	0	i	7	2	1	0	12	0	14	3	0	0	.418	.357
	Everett	.182	3	- 11	- 1	2	- 1	0	0	2	- 1	0	0	0	0	4	0	0	0	.182	.273
2016	Tacoma	.317	25	82	15	26	5	Ĺ	i	13	3	Ĺ	i	13	0	18	5	i	i	.412	.439
	SEATTLE	.229	89	210	24	48	9	2	2	17	- 1	0	3	18	0	59	6	2	4	.299	.319
2017	AZL Mariners	.385	5	13	6	5	0	- 1	- 1	2	0	0	- 1	4	0	2	- 1	0	0	.556	.769
	Arkansas	.250	8	28	5	7	Ĺ	0	- 1	3	0	0	0	8	0	7	0	0	0	.417	.393
	Tacoma	.205	20	78	8	16	3	0	- 1	5	0	Ĺ	i	4	0	17	0	i	i	.250	.282
Minor	League Totals	.262	871	3046	510	799	103	49	21	270	82	23	78	350	4	611	212	68	27	.351	.349
Major	League Totals	.231	124	268	37	62	10	2	3	25	3	-1	3	30	0	81	- 11	2	4	.315	.317

	0	'ΜΑ	LLEY	"S C	AREE	R FIE	LD	NG		
Pos.	G	GS	INN	тс	РО	Α	Е	DP	PCT	
SS	36	29	274.I	132	45	85	2	19	.985	_
CF	19	13	124.0	31	31	0	0	0	1.000	
LF	24	12	118.2	20	20	0	0	0	1.000	
RF	23	3	58.0	12	11	- 1	0	0	1.000	
2B	13	3	51.2	23	8	14	- 1	2	.957	
3B	10	3	37.1	13	6	7	0	0	1.000	

O'MALLEY'S CAREER TRANSACTIONS

- 2006: Selected by Tampa Bay in the fifth round of the First-Year Player Draft.
- 2013: Signed by Los Angeles-AL as a Minor League free agent, Dec. 18.
- 2015: Signed by Seattle as a Minor League free agent, Jan. 22.
- 2017: Placed on the 10-day disabled list (right shoulder tendinitis), March 31; transferred to the 60-day disabled list, May 2; sent to Minors for rehabilitation (Peoria), July 7; recalled from Minors rehab, Aug. 4 ... signed by Colorado as a Minor League free agent, Dec. 16.

SCOTT OBERG

Right-Handed Pitcher





CAREER HIGHLIGHTS

- · Made a Major League career-high 66 appearances in 2017 ... also made his first Major League postseason appearance
- · 2016 season cut short due to axillary artery thrombosis, resulting in surgery after tests revealed blood clots in his right arm
- Made his Major League debut in 2015, pitching in 64 games for Colorado
- In 2015, was the first Rockies relief pitcher to win his big league debut since 2007

MAJOR LEAGUE DEBUT	
4/14/15 at SF	

FIRST ML WIN	
4/14/15 at SF	

FIRST ML SAVE 5/31/15 at PHI

2017: Spent the majority of the season with the Rockies, pitching in a career-high 66 games for Colorado.

- · Pitched two or more innings four times ... only decision a loss at Philadelphia on May 27.
- Scored upon in 20 of 66 appearances.
- · Allowed four hits and two runs over his first nine innings in nine appearances ... did not allow a run on the road over his first seven games (6.2 IP, 3 H).
- Scored upon five times from May 22-July 5, allowing seven runs over 17.0 innings over 19 games.
- · Made three appearances at Triple-A Albuquerque after Aug. 5 option ... allowed one earned run over 4.1 innings ... returned to Colorado for the rest of the season, Aug. 18.
- · Recorded a 2.25 ERA (12.0 IP, 3 ER) in 13 appearances in September ... allowed four hits and two runs over his first nine games (April 3-23) for a 2.00 ERA.
- In nine games vs. Arizona, recorded an 0.82 ERA (11.0 IP, 1 ER) ... logged a 2.38 ERA (11.1 IP, 3 ER) in 13 games against the Los Angeles-NL.
- Got the final two outs in the second inning in relief of starter Jon Gray on Oct. 4 in the Wild Card game at Arizona, his first postseason experience.

2016: Appeared in 24 Major League games before being diagnosed with axillary artery thrombosis in August.

- Scored upon in eight of 24 outings across three stints with the Rockies in his second Major League season.
- · Pitched a career-high-tying two innings five times.
- · Originally recalled from Triple-A April 25 and optioned May 20 ... scored upon in three of eight outings in that span with a 4.76 ERA (11.1 IP, 6 ER).
- · Recalled for the second time June 19 and pitched two scoreless innings at Miami before being optioned back to Albuquerque after the game.
- Recalled July 23 and made 15 appearances before being placed on the 15-day disabled list on Aug. 22 with axillary artery thrombosis ... was transferred to the 60-day disabled list Aug. 26 ... subsequently underwent surgery after tests revealed blood clots in his right arm.
- Went I-I with one save and a 6.39 ERA (12.2 IP, 9 ER) over those 15 appearances.
- · Recorded his only win of the season, the fourth of his career, Aug. 11 at Texas.
- Converted his second big league save Aug. 17 vs. Washington.
- Was I-0 with nine saves in I0 opportunities in 27 appearances at Triple-A ... notched a 2.43 ERA (29.2 IP, 8 ER) ...had a 1.80 ERA (14.0 IP, 2 ER) in 13 home games with Albuquerque.
- · Scored upon five times at Triple-A ... had a 1.80 ERA (10.0 IP, 2 ER) in June, 1.00 (9.0 IP, 1 ER) in July with four saves.

(OBERG, continued)

2015: Appeared in 64 Major League games over three different stints with the Rockies.

- Made his Major League debut April 14 at San Francisco, pitching a scoreless inning and allowing a hit in a 4-1 victory.
- First Rockie to win Major League debut since Tyler Matzek vs. Atlanta, June 11, 2014 ... first Colorado reliever
 to win debut since Alberto Arias May 1, 2007 at San Francisco.
- Converted his first Major League save at Philadelphia in a 4-1 victory, allowing one hit in one inning vs. the Phillies May 31.
- Also won games May 19 vs. Philadelphia and Aug. 7 at Washington ... lost four times: May 10 vs. the Dodgers, Aug. 2 at St. Louis, Aug. 28 at Pittsburgh and Sept. 1 in game two of a doubleheader vs. Arizona.
- Rookie allowed no runs in 48 of 64 appearances ... stranded 31 of 39 inherited runners (20.5% scored), ranking 10th in the National League.
- Was I-2 with a 3.94 ERA (29.2 IP, I3 ER) in 32 games at home ... posted a 2.19 ERA (I2.1 IP, 3 ER) in I3 May appearances.
- Streak of 12 scoreless appearances (10.1 IP) snapped Sept. 30 at Arizona ... had allowed three runs on Sept. I
 vs. Arizona in a 5-3 loss at home, then was not scored upon until that Sept. 30 contest vs. the Diamondbacks
- Scored upon in five of his final 28 games (24.1 IP, 10 ER; 3.70 ERA).
- · A 7.2 scoreless-inning streak ended in eighth inning June 3; first run allowed since May 16 at Dodger Stadium.
- Allowed 10 runs to Arizona and nine runs, including five of his 10 homers allowed, to the Dodgers ... had a 3.38 ERA (43.0 IP, 16 ER) against the remaining opponents ... allowed a season-high four runs July 2 at Arizona.
- Was I-0 with two saves and a I.13 ERA (8.0 IP, I ER) in seven games at Triple-A... was I-0 with two saves and a I.29 ERA (7.0 IP, I ER) over six July appearances from July 12-29, his longest stint in the Minors in 2015 ... did not allow a home run at Triple-A.

2014: Spent his third professional season at Double-A Tulsa, going 15-for-15 in save opportunities, but appeared in just 27 games due to a strained shoulder.

- Was 0-1 with five saves and a 2.61 ERA (10.1 IP, 3 ER) in April ... had six saves and a 4.09 ERA in May (11.0 IP, 5 ER) ... did not allow a run in June (4.0 IP, 0 ER), posting four saves in four games.
- Placed on the seven-day disabled list June 13 and pitched only twice more, July 31 and Aug. 3, for a combined two innings.
- Made just six appearances after May due to injury...despite the injury, was named to the Texas League Mid-Season All-Star team.
- Went 0-1 with 15 saves (in 15 opportunities) and a 2.63 ERA (27.1 IP, 8 ER) in his 27 games for the Drillers...
 held opponents to a .218 batting average against and walked just six batters.
- Earned a save in four-straight outings June 1-8, his longest such streak of the season.

2013: A California League All-Star, led the High-A Modesto Nuts in appearances with 56 and ranked second in the league.

- His 1.86 ERA (53.1 IP, 11 ER) ranked third among all California League pitchers who made at least 40 appearances.
- Also led the league with 33 saves, which were the most among Rockies organizational pitchers.
- Limited right-handed hitters to a .170 clip (19-for-112) and right-handed hitters to .190 (15-for-79) ... pitched
 one inning in the 2013 California-Carolina League All-Star game.

2012: Relieved in 25 games for Rookie Level Grand Junction in his first professional campaign ... his 13 saves led the Pioneer League en route to being named a Post-Season All-Star.

2017	HIGHS AND LOWS	CAREER
		2.0, IIx, last: Sept. I, 2017 vs. ARI
		4, 2x, last, Aug. 9 2016 vs. TEX
		3, July 14, 2017 at NYM
		None
No wins	Win Streak	
I, May 25 at PHI	Losing Streak	2, Aug-28Sept. I, 2015

(OBERG, continued)

PERSONAL: Scott Michael Oberg ... married to Diana, a nurse practitioner ... they reside in Sewell, N.J., in the offseason.

- · Son of Royd and Teresa, whom reside in his hometown of Tewksbury, Mass ... has one brother, Jeffery.
- · Pitched at Tewksbury Memorial High School in Tewksbury, Mass.
- Attended the University of Connecticut, where he played with Houston Astros outfielder George Springer and Arizona Diamondbacks infielder Nick Ahmed ... was signed by Rockies scout Mike Garlatti.
- Is an avid soccer fan and supports Tottenham Hotspur F.C. (England) ... enjoys watching Netflix and reading in his free time.
- · Instagram is @scottoberg45.

						C	BE	RG'S	CA	REI	ER RE	CO	RD								
Year	Team	W	L	ERA	G	GS	CG	SHO	GF	sv	IP	Н	R	ER	HR	НВ	ВВ	IBB	so	WP	ВК
2012	Grand Junction	0	2	2.33	25	0	0	0	22	13	27.0	20	9	7	2	0	6	0	29	0	0
2013	Modesto	- 1	6	1.86	56	0	0	0	49	33	53.1	34	14	- 11	4	0	27	- 1	61	3	0
2014	Tulsa	0	- 1	2.63	27	0	0	0	24	15	27.1	22	8	8	- 1	- 1	6	0	21	- 1	0
2015	Albuquerque	- 1	0	1.13	7	0	0	0	4	2	8.0	14	- 1	- 1	0	0	2	0	- 11	0	0
	COLORADO	3	4	5.09	64	0	0	0	-11	- 1	58.1	58	35	33	10	6	31	2	44	6	- 1
2016	Albuquerque	- 1	0	2.43	27	0	0	0	22	9	29.2	16	8	8	- 1	- 1	- 11	0	36	3	0
	COLORADO	- 1	-1	5.19	24	0	0	0	9	- 1	26.0	26	15	15	3	1	- 11	2	20	3	0
2017	Albuquerque	- 1	0	2.08	3	0	0	0	2	0	4.1	2	- 1	- 1	0	0	- 1	0	5	0	0
	COLORADO	0	-1	4.94	66	0	0	0	12	0	58.1	70	35	32	4	2	24	2	55	3	0
Minor	r League Totals	4	9	2.16	145	0	0	0	123	72	149.2	108	41	36	8	2	53	- 1	163	7	0
Major	League Totals	4	6	5.05	154	0	0	0	20	2	142.2	154	85	80	17	9	66	6	119	12	\perp

	OBERG'S CAREER POSTSEASON RECORD																				
Year Series Team	Орр	W	L	ERA	G	GS	CG	SHO	GF	sv	IP	Н	R	ER	HR	НВ	ВВ	IBB	so	WP	вк
2017 NLWC COL	ARI	0	0	0.00	- 1	0	0	0	0	0	0.2	0	0	0	0	0	0	0	2	0	0
Postseason Totals		0	0	0.00	1	0	0	0	0	0	0.2	0	0	0	0	0	0	0	2	0	0

OBERG'S CAREER FIELDING												
POS.	G	GS	INN	TC	РО	Α	Е	DP	PCT			
P	154	0	142.2	25	9	16	0	1	1.000			

OBERG'S CAREER TRANSACTIONS

- 2012: Selected by Colorado in the 15th round of the First-Year Player Draft.
- 2016: Played on the 15-day disabled list (axillary artery thrombosis, right arm); transferred to 60-day disabled list, Aug 22; transferred to the 60-day disabled list, Aug. 26.

ADAM OTTAVINO

Right-Handed Pitcher



CAREER HIGHLIGHTS

- Enters the 2018 season with 286 career appearances with the Rockies, tied for the eighth-most in franchise history
- Has recorded 340 strikeouts as a member of the Rockies, the fifth-most among relievers in franchise history
- Underwent Tommy John surgery on May 4, 2015, and made his return on July 5, 2016
- Set a Rockies franchise record for consecutive scoreless appearances with 37 from Sept. 7, 2014 to Aug. 24, 2016
- · Selected by St. Louis in the first round (30th pick) of the 2006 First-Year Player Draft

MAIOR LEAGUE DEBUT

5/29/10 with STL at CHC

FIRST ML WIN

6/1/12 with COL vs. LAD

FIRST ML SAVE

7/30/14 with COL at CHC

2017: Made 63 relief appearances, the second-most on the club, in his first full season since undergoing Tommy John surgery in 2015.

- Scored upon 17 times in 63 appearances, six times in 27 appearances after the All-Star break.
- Was I-3 with a 5.74 ERA (31.1 IP, 20 ER) in 37 first-half appearances, I-0 with a 4.09 ERA (22.0 IP, 10 ER) in 27 appearances in the second half of the season.
- Walked a career-high 39 batters, a 6.58 walks per nine innings that ranked second among National League relievers.
- Was third on the club with a 10.63 strikeouts per nine innings rate ... ranked first on the team and tied for the ninth in the National League with 21 holds.
- Allowed six earned runs June 25 at Los Angeles-NL, his most since allowing a career-high seven earned runs on Sept. 16, 2012 at San Diego ... his four wild pitches in the game tied the Rockies franchise record.
- Was placed on the 10-day disabled list on May 30 with right shoulder inflammation ... reinstated on June 9.

2016: Returned from Tommy John surgery on July 5 and went 1-3 with a career-high seven saves in 34 relief appearances.

- Made his first appearance of the season on July 5 at San Francisco after being reinstated from the 60-day disabled list prior to the game ... underwent Tommy John surgery May 7, 2015.
- Did not allow a run in his first 21 games of the season ... did not allow a run in 37 consecutive games from Sept. 7, 2014 to Aug. 24, 2016, the longest streak in Rockies history and the second-longest streak by games in MLB history (Craig Kimbrel, 38 games, June 14-Sept. 8, 2011).
- Allowed a run in five of 34 appearances overall.
- Allowed five runs Aug. 31 in the second game of the doubleheader vs. the Dodgers ... was his first loss since Aug. 15, 2014 and his most runs allowed since a career-high seven on Sept. 16, 2012 at San Diego ... grand slam to Andrew Toles in the ninth inning was his first home run allowed since Aug. 29, 2014 at Arizona, a stretch of 35 innings without allowing a home run.

2015: Began the season with a 10.1 inning scoreless streak across 10 appearances, prior to undergoing Tommy John surgery May 6.

- Moved into the closer's role April 14 and struck out all three batters in the ninth inning at San Francisco to
 earn his second Major League save, his first since July 30, 2014 at Chicago-NL ... also recorded a save April
 15 to earn saves in consecutive appearances for the first time in his career.
- Was placed on the 15-day disabled list April 27 with right triceps inflammation.



(OTTAVINO, continued)

2014: Spent the entire season on the Major League roster, appearing in a career-high 75 games ... the 75 games were tied for the fourth-most among National League relievers.

- Went I-4 with one save and a 3.60 ERA (65.0 IP, 26 ER) ... walked 16 and recorded 70 strikeouts.
- Began the season with a 13-game scoreless streak that spanned 11.1 innings ... allowed just six hits and one walk
 while striking out 15 in that span ... it was the fourth-longest scoreless game streak by a Rockies reliever to open
 the season, and the longest since Randy Flores went 16 scoreless games to begin 2010.
- Recorded his first career save July 30 at Chicago-NL in the Rockies 6-4, 10-inning victory.
- Allowed 16 walks ... it was the sixth time in Rockies history that a pitcher pitched in 75 or more games while issuing 20 or fewer walks in a single season ... was one of three pitchers to accomplish the feat in 2014.

2013: Made his first Opening Day roster and spent the entire season with the Rockies, going I-3 with a 2.64 ERA (78.1 IP, 23 ER) in 51 games.

- Pitched one or more innings in 42 of his 51 appearances and had 24 appearances of two innings or more ... his
 24 appearances of two or more innings in relief are a Rockies single-season record, surpassing Curtis Leskanic
 (1995) and Jerry Dipoto (1999), who held the record with 22 games.
- Went I-I with a 2.31 ERA (74.0 IP, 19 ER) in appearances of one inning or more (42 G) ... his 2.00 ERA (45.0 IP, 10 ER) at Coors Field led all Rockies relievers.

2012: Was acquired off waivers from St. Louis April 3 and was assigned to Triple-A Colorado Springs before making his Rockies debut May 6.

- Made two appearances (2.2 IP, 0 H, 0 BB, 4 SO) before being optioned May 9 ... recalled May 20 and remained with the Rockies for the duration of the season.
- His 79.0 innings pitched were the fourth-most relief innings in the National League, third-most for the Rockies behind Josh Roenicke (88.2 IP) and Matt Belisle (80.0 IP).

2011: Spent the entire season at Triple-A Memphis, making 25 starts and one relief appearance.

 Ranked sixth among Cardinals Minor Leaguers in innings pitched (141.0), eighth in strikeouts (120) and tied for third in starts (25).

2010: Began the season at Memphis and made his Major League debut May 29 against Chicago-NL.

- Pitched in five games for St. Louis, making three starts and two relief appearances across two stints with the Cardinals while going 0-2 with a 8.46 ERA (22.1 IP, 21 ER).
- Was optioned to Memphis June 13 and recalled again June 25 ... in his second roster stint, made two relief
 appearances, before being placed on the 15-day disabled list July 4 with a right shoulder strain.
- Was transferred to the 60-day disabled list on Aug. 16 and did not pitch again for the remainder of the season.

2009: Made one start for Italy in the World Baseball Classic vs. Venezuela (March 30) and pitched three scoreless innings.

Led Cardinals Minor Leaguers with 27 starts, ranked fifth in innings pitched with a then-career-best 144.0 innings, tied for second with 119 strikeouts and tied for eighth with seven wins.

2008: Made 24 starts for Springfield, his first experience at Double-A.

- Went 0-3 in four April starts before being placed on the disabled list April 29 with right shoulder inflammation
 ... was reinstated from the disabled list May 10 ... in five June starts, was 1-0 with a 3.27 ERA.
- Pitched for Peoria in the Arizona Fall League, making eight starts while going 3-1 with a 6.17 ERA.

2007: Spent the entire season at High-A Palm Beach, earning Mid-Season and Post-Season Florida State League All-Star honors.

 Named Florida State League Pitcher of the Week for June 25-July 1, after pitching 14 shutout innings over two starts.

2006: Made his professional debut and did not allow an earned run in his first 19.2 professional innings pitched.

Named New York-Penn League Pitcher of the Week for July 3-9 when he won two starts without allowing an
earned run in 12.1 innings pitched with 11 strikeouts.

PERSONAL: Adam Robert Ottavino ... the Brooklyn native lives in New York with his wife, Brette, and daughter, Bradley, during the offseason.

- Attended Northeastern University in Boston ... was the second-highest Major League draft pick in Northeastern history behind Carlos Peña (10th overall by Texas in 1998).
- Was selected by Tampa Bay in the 30th round of the 2003 First-Year Player Draft, but did not sign.
- Graduated from Berkeley Carroll (Brooklyn, N.Y.) High School in 2003.
- An avid photographer, he documented his rehab from Tommy John surgery via photography and video for the PlayersTribune.com ... Instagram is @adamottavino.



(OTTAVINO, continued)

2017 2.0, April 30 at ARI	HIGHS AND LOWS	CAREER 5.2, May 29, 2010 at CHC
	Low-hit CG	
6, June 25 at LAD	Runs	7, Sept. 16, 2012 at SD
6, June 25 at LAD	ER	7, Sept. 16, 2012 at SD
4, Aug. 17 vs. ATL	Hits	
2, July 4 vs. CIN	HRs	3, June 12, 2010 at ARI
3, 3x, last: Sept. I vs. ARI	Walks	6, May 29, 2010 at CHC
3, 5x, last: Sept. 30 vs. LAD	Strikeouts	
None	10+ Strikeout Games	None
I, 2x, last: Aug. 24 at KC	Win Streak	3, Aug. 6-19, 2012
2, June 25-July 2	Losing Streak	4, May 25-Aug. 15, 2014

						ОТ		VINI	216	CA	DEED	DE	· O D	_							
						Οī	IΑ	VIIN	JS	CA	REER	KEC	.UK								
Year	Team	W	L	ERA	G	GS	CG	SHO	GF	SV	IP	Н	R	ER	HR	НВ	ВВ	IBB	so	WP	вк
2006	State College	2	2	3.14	6	6	0	0	0	0	28.2	23	12	10	- 1	- 1	13	0	26	0	0
	Quad Cities	2	3	3.44	8	8	0	0	0	0	36.2	28	21	14	3	4	19	0	38	3	0
2007	Palm Beach	12	8	3.08	27	27	- 1	0	0	0	143.1	130	63	49	10	8	63	0	128	6	0
2008	Springfield	3	7	5.23	24	24	- 1	0	0	0	115.1	133	75	67	16	10	52	0	96	6	0
2009	Memphis	7	12	4.75	27	27	0	0	0	0	144.0	141	80	76	12	10	82	- 1	119	13	- 1
2010	Memphis	5	3	3.97	9	9	0	0	0	0	47.2	43	23	21	5	3	12	0	43	3	0
	ST. LOUIS	0	2	8.46	5	3	0	0	0	0	22.1	37	21	21	5	0	9	- 1	12	- 1	0
2011	Memphis	7	8	4.85	26	25	0	0	0	0	141.0	154	85	76	14	9	71	0	120	8	- 1
2012	Colo. Springs	0	0	3.20	13	0	0	0	3	0	19.2	22	8	7	2	0	7	0	25	- 1	0
	COLORADO	5	- 1	4.56	53	0	0	0	6	0	79.0	76	42	40	9	- 1	34	7	81	8	0
2013	COLORADO	- 1	3	2.64	51	0	0	0	5	0	78.1	73	27	23	5	2	31	5	78	9	- 1
2014	COLORADO	- 1	4	3.60	75	0	0	0	16	- 1	65.0	67	26	26	6	4	16	- 1	70	4	0
2015	COLORADO	- 1	0	0.00	10	0	0	0	5	3	10.1	3	0	0	0	- 1	2	0	13	0	0
2016	Albuquerque	0	- 1	4.76	6	0	0	0	0	0	5.2	2	3	3	- 1	0	3	0	6	0	0
	Modesto	0	0	6.75	4	0	0	0	2	- 1	2.2	. 6	2	2	0	0	2	0	6	2	0
	COLORADO	- 1	3	2.67	34	0	0	0	19	7	27.0	18	9	8	3	2	7	0	35	4	0
2017	COLORADO	2	3	5.06	63	0	0	0	- 11	0	53.1	48	30	30	8	4	39	2	63	8	0
Mino	r League Totals	38	44	4.27	150	126	2	0	5	- 1	684.2	682	372	325	64	45	324	- 1	607	42	2
Major	League Totals	-11	16	3.97	291	3	0	0	62	- 11	335.1	322	155	148	36	14	138	16	352	34	
Year	Team	A١		G	AB	R	Н				RBI SA			BB	IBB	SO			IDP (
2010	ST. LOUIS		00	5	6	0	0	0	0	0	0 (-	0	- 1	0	5	0	0	0		.000
2012	COLORADO		П	49	9	- 1	- 1	0	0	0	0 3	-	0	0	0	7	0	0			.111.
2013	COLORADO		Ш	48	9	0		0	0	0	0 (0	0	0	5	0	0	0		.111
Major	League Totals	.0	83	102	24	- 1	2	0	0	0	0 3	0	0	- 1	0	17	0	0	0	.120	.083

	ОТТ	ΆV	INO'	S C	ARE	R F	IEL	DIN	G	
Pos.	G	GS	INN	TC	PO	Α	Е	DP	PCT	
P	291	3	335.1	61	26	32	3	- 1	.951	

	ОТ	TΑ	VINC	S'S	WO	RLI	ВА	SEE	BALL	CLA	SSI	C C	ARE	ER	REC	ORI)			
Year Team	w	L	ERA	G	GS	CG	SHO	GF	SV	IP	н	R	ER	HR	НВ	ВВ	IBB	so	WP	вк
2009 Italy	0	0	0.00	- 1	- 1	0	0	0	0	3.0	- 1	0	0	0	0	- 1	0	3	0	0
WBC Totals	0	0	0.00	ı	ı	0	0	0	0	3.0	- 1	0	0	0	0	- 1	0	3	0	0

OTTAVINO'S CAREER TRANSACTIONS

- 2006: Selected by St. Louis in the first round (30th overall) of the First-Year Player Draft.
- 2010: Placed on the 15-day disabled list (right shoulder strain), July 7; transferred to the 60-day disabled list, Aug. 16; reinstated from 60-day disabled list, Sept. 29.
- 2012: Acquired off of waivers by Colorado, April 3.
- 2015: Signed a one-year contract to avoid arbitration, Jan. 26 ... placed on the 15-day disabled list (right triceps inflammation), April 27; transferred to the 60-day disabled list, May 14; reinstated, Nov. 6 ... signed a three-year extension, Dec. 19.
- 2016: Placed on the 60-day disabled list (recovery from right elbow surgery), Feb. 18; sent to Minors for rehabilitation (Modesto), June 10; reinstated from the 60-day disabled list, July 5.
- 2017: Placed on the 10-day disabled list (right shoulder inflammation), May 30; reinstated from the 10-day disabled list, June 9.



GERARDO PARRA

Outfielder



Wt: 214 B/T: L/L Opening Day Age: 30

Born: May 6, 1987 in Santa Barbara, Zulia, Ven.

Major League Service: 8.145 Contract: Through 2018

Obtained: Signed as a Major League

free agent, Jan. 20, 2016

Pronunciation: hur-AHR-doh PAR-ah



CAREER HIGHLIGHTS

- Recorded a career-high .309 batting average (121-for-392) in 115 games in 2017 ... second highest average of his Major League career.
- Played in his 1,000th career game on April 18, 2016 at Cincinnati
- Signed a three-year contract with Colorado, Jan. 20, 2016, after playing parts of seven seasons with Arizona, Milwaukee and Baltimore
- Two-time Gold Glove winner (2011, 2013) with Arizona
- · Had a Major League-leading, single-season career-high 17 outfield assists in 2013
- Originally signed as a non-drafted international free agent by Arizona, Aug. 30, 2004

MAIOR LEAGUE DEBUT

5/13/09 with ARI vs CIN

FIRST ML HIT

5/13/09 vs. CIN (home run, Johnny Cueto)

FIRST ML HOME RUN

5/13/09 vs. CIN (home run, Johnny Cueto)

2017: Recorded .309 batting average (121-for-392) over 115 games for the Rockies ... clip the second-highest mark of his Major League career behind his .328 average in 2015 with Milwaukee.

- Among players with 400 or more plate appearances, his .309 average ranked ninth in the National League.
- Reached base in 10 consecutive plate appearances across three games from July 17-19 ... became the sixth player in franchise history to reach base in at least 10 consecutive plate appearances.
- · Batted .443 (27-for-61) in July, the highest batting average for the month in the National League and the highest batting average for the month of July in Rockies history.
- Placed on the 10-day disabled list on June 7 with a strained right quad and was reinstated on July 7.
- His 10 home runs were tied for the second-most home runs in a single season in his career (also: 2010).
- Made his second career postseason appearance in the National League Wild Card game on Oct. 4 ... went 2-for-4 with one run and one RBI.

2016: Batted .253 (93-for-368) with 27 doubles and 39 RBI over his first season with the Colorado Rockies.

- · Played in a career-low 102 games.
- Had a career-high-tying three doubles on Opening Day, April 4 at Arizona ... was 3-for-5 in the opener.
- Appeared in 19 games at first base with 16 starts, his first career appearances at first base.
- Played in his 1,000th career game on April 18 vs. Cincinnati.
- Made his first career stint on the disabled list with a sprained left ankle June 17, reinstated Aug. 7.
- · Prior to his stint on the disabled list on June 17, was tied for third in the National League with 20 doubles.

2015: Traded to Baltimore July 31 after batting .328 (106-for-323) for Milwaukee prior to the trade deadline.

- Began the season with the Brewers, and ranked fourth in the National League in batting average (.328, 106-for-323) when he was traded to Baltimore in exchange for right-handed pitcher Zach Davies on July 31.
- Hit safely in 14 consecutive games across both leagues, July 17-Aug. 1, and batted .453 (24-for-53) with 14 runs, five doubles, three triples, one home run, four RBI, six walks and three stolen bases over that span.
- Became the 1,000th player in Orioles franchise history upon making his debut with Baltimore Aug. 1.

2014: Began the season with Arizona before being traded to Milwaukee, July 31.

- Between Arizona and Milwaukee, played 150 games and batted .261 (138-for-529) with 64 runs, 22 doubles, four triples, nine home runs and 40 RBI.
- Was a Gold Glove finalist for right field, and tied for fifth in the NL with nine outfield assists.
- Hit a go-ahead home run in the seventh inning Aug. 5 vs. San Francisco for his first hit as a member of the



(PARRA, continued)

Brewers.

2013: Won his second career Gold Glove after tying for the Major League lead in outfield assists with 17.

- · Made 114 starts in right field, 29 in center field and four in left field for the Diamondbacks.
- Set career highs in games played (156), hits (161), doubles (43) and walks (48).

2012: Played in 133 games for Arizona, and batted .273 (105-for-385).

- · Hit his first career pinch-hit home run April 16 vs. Pittsburgh.
- · Hit his first career grand slam April 22 vs. Atlanta.
- · Played for Zulia in the Venezuelan Winter League following the season, and hit .302 (42-for-139) in 37 games.

2011: Won his first career Gold Glove in left field, after tying Carlos Gonzàlez for the NL lead in outfield assists with 12.

- Recorded his first multi-home run game, hitting two home runs July 31 at Los Angeles-NL.
- Made his postseason debut, batting .056 (1-for-18) in five NLDS games with the Diamondbacks.

2010: Made his first Opening Day roster with the Diamondbacks, playing 133 games across two stints with Arizona.

Made 93 starts, seeing time at all three outfield positions ... tied for sixth in the NL with nine outfield assists.

2009: Made his Major League debut May 13 vs. Cincinnati in a start in center field.

- Went I-for-4 with a solo home run off Johnny Cueto in his first career plate appearance.
- Played 120 games with the Diamondbacks and batted .290 (132-for-455) with five home runs and 60 RBI.

2008: Combined for 123 games between High-A Visalia and Double-A Mobile.

• Batted a combined .286 (132-for-461) with six home runs, 52 RBI and 28 stolen bases.

2007: Played 134 games between Low-A South Bend and High-A Visalia, winning the Midwest League batting title after batting .329 (142-for-444).

· Was named to the Midwest League Post-season All-Star Team.

2006: Batted .328 (89-for-271) with four home runs, 43 RBI and 23 stolen bases in 69 games for Rookie Level Missoula.

• Tied for the lead in hits (89) in the Pioneer League.

2005: Made his professional debut with the DSL Diamondbacks.

Won the DSL batting title with his .384 batting average.

PERSONAL: Gerardo Enrique Parra ... resides in Miami, Fla. in the offseason.

- Married to Tania ... he has a son, Gerardo Jr., and daughter, Aaliyah Victoria.
- An active supporter of community initiatives, has donated baseball equipment to support local youth in Venezuela
 and has also made visits to the Boys & Girls Clubs to promote the importance of community participation and
 goal achievement.
- Twitter handle is @88_gparra ... Instagram is @elyologp8.

2017	HIGHS AND LOWS	CAREER
4, 2x, last: July 19 vs. SD	Hits	5, 3x, last: Aug. 16, 2015 vs. OAK
I, 10x, last: Aug. 18 vs. MIL	Home Runs	2, July 31, 2011 at LAD
4, Aug. 16 vs. ATL	RBI	5, Aug. 27, 2013 vs. SD
9, July 16-29	Hit Streak	15, July 11-Aug. 1, 2015
3, 3x, last: July 18 vs. SD	Runs	4, June 4, 2014 at COL
	Doubles	
I, Sept. 12 at ARI	Triples	
	Total Bases	
	Walks	
	Strikeouts	
	Stolen Bases	

CAREER AWARDS	}
Gold Glove	2011 (NL) 2013 (NL)
Wilson Defensive Player of the Year	2013
National League Rookie of the Month	May, 2009

(PARRA, continued)

WALK-OFF RBI (2)

 Date
 Opp.
 Pitcher
 Play

 8/15/09
 LAD
 Ramon Troncoso
 RBI single

 6/7/14
 ATL
 David Carpenter
 RBI single

INSIDE-THE-PARK HOME RUNS (I)

DateOpp.InningPitcher6/9/10ATL8Peter Moylan

PINCH-HIT HOME RUNS (I)

Date Opp. Inning Pitcher
4/16/12 PIT 7 Chris Resop

MULTI-HOME RUN GAMES (I)

No. Date Opp. Pitcher(s)
2 7/31/11 at LAD R. De La Rosa / H. Kuo

GRAND SLAMS (I) Date Opp. Inning Pin

DateOpp.InningPitcher4/22/12ATL2Randall Delgado

	PARRA'S CAREER RECORD																				
Year	Team	AVG	G	AB	R	Н	2B	3B	HR	RBI	SAC	SF	HBP	ВВ	IBB	SO	SB	CS	GIDP	OBP	SLG
2006	Missoula	.328	69	271	46	89	18	4	4	43	0	4	3	25	3	30	23	7	4	.386	.469
2007	South Bend	.320	110	444	64	142	25	4	6	57	- 1	5	8	30	2	51	24	8	12	.370	.435
2007	Visalia	.284	24	102	- 11	29	2	- 1	2	14	0	3	0	4	- 1	17	2	3	- 1	.303	.382
2008	Visalia	.301	50	196	26	59	8	4	2	19	- 1	- 1	3	23	- 1	31	12	4	7	.381	.413
2008	Mobile	.275	73	265	35	73	14	6	4	33	3	5	5	24	2	34	16	9	11	.341	.419
2009	Mobile	.361	29	108	23	39	3	- 1	3	12	0	0	0	22	4	13	7	4	3	.469	.491
2009	ARIZONA	.290	120	455	59	132	21	8	5	60	4	6	- 1	25	- 1	89	5	7	18	.324	.404
2010	Reno	.417	9	36	8	15	4	0	- 1	7	- 1	0	- 1	2	0	5	3	- 1	- 1	.462	.611
	ARIZONA	.261	133	364	31	95	19	6	3	30	3	- 1	2	23	10	76	- 1	0	8	.308	.371
2011	ARIZONA	.292	141	445	55	130	20	8	8	46	0	2	3	43	16	82	15	- 1	8	.357	.427
2012	ARIZONA	.273	133	385	58	105	21	2	7	36	6	2	4	33	4	77	15	9	4	.335	.392
2013	ARIZONA	.268	156	601	79	161	43	4	10	48	7	4	3	48	3	100	10	10	12	.323	.403
2014	ARIZONA	.259	104	406	51	105	18	3	6	30	4	2	4	24	3	72	5	5	6	.305	.362
	MILWAUKEE	.268	46	123	13	33	4	- 1	3	10	2	0	- 1	8	2	28	4	2	4	.318	.390
2015	MILWAUKEE	.328	100	323	53	106	24	5	9	31	- 1	4	3	20	2	57	9	3	7	.369	
	BALTIMORE	.237	55	224	30	53	12	0	5	20	3	- 1	2	8	- 1	35	5	- 1	- 1	.268	
2016	COLORADO	.253	102	368	45	93	27	3	7	39	- 1	2	- 1	9	- 1	73	6	4	16	.271	.399
	Hartford	.333	2	6	- 1	2	0	0	0	0	0	0	0	- 1	0	2	0	0	0	.429	.333
	Albuquerque	.150	5	20	2	3	0	0	0	3	0	0	0	3	0	0	5	0	2	.150	.150
2017	COLORADO	.309	115	392	56	121	24	- 1	10	71	0	9	4	20	0	67	2	5	13	.341	.452
	Albuquerque	.200	3	10	0	2	0	0	0	0	0	0	0		0	3	0	0	0	.273	.200
Minor	r League Totals	.311	374	1458	216	453	74	20	22	188	6	18	20	132	13	191	87	36	41	.372	.434
Major	League Totals	.278	1205	4086	530	1134	233	41	73	421	31	33	28	26 I	43	756	77	47	97	.323	.408

	P/	ARRA	'S CAREE	R FII	LDI	NG		
POS.	G	GS	INN TC	PO	Α	Е	DP	PCT
LF	551	464	4182.0 988	932	40	16	7	.984
RF	409	352	3249.1 771	725	36	10	6	.987
CF	198	161	1479.1 415	389	14	12	1	.971
IB	25	20	164.0 161	154	7	0	15	1.000

					P	ARF	RΑ	'S	CA	RE	ER F	os	TSE/	AS	ON F	REC	OR	D					
Year	Series	Team	Opp.	AVG	G	AB	R	Н	2B	3B	HR	RBI	SAC	SF	HBP	BB	IBB	SO	SB	CS	GIDP	OBP	SLG
2011	NLDS	ARI	MIL	.056	5	18	-1	- 1	- 1	0	0	0	0	0	0	- 1	0	7	0	0	0	.105	.111
2017	NLWC	COL	ARI	.500	-1	4	-1	2	0	0	0	- 1	0	0	0	0	0	0	0	0	0	.500	.500
Posts	eason T	otals		.136	6	22	2	3	- 1	0	0	- 1	0	0	0	- 1	0	7	0	0	0	.174	.182

	PAR	RA'	'S CA	ARE	ER	wo	RLL) BA	ASE	BAL	L (CLAS	SSIC	CRE	ECO	RD				
Year Team	AVG	G	AB	R	Н	2B	3B	HR	RBI	SAC	SF	HBP	BB	IBB	SO	SB	CS	GIDP	OBP	SLG
2009 Venezuela	.111	6	9	2	- 1	0	0	0	0	0	0	0	- 1	0	5	- 1	0	0	.200	.111
2013 Venezuela	.000	3	8	0	0	0	0	0	0	0	0	0	2	0	2	0	0	0	.200	.000
WBC Totals	.058	9	17	2	- 1	0	0	0	0	0	0	0	3	0	7	- 1	0	0	.200	.059

PARRA'S CAREER TRANSACTIONS

- 2004: Signed by Arizona as a non-drafted international free agent, Aug. 30.
- 2014: Acquired by Milwaukee from Arizona in exchange for OF Mitch Haniger and LHP Anthony Banda, July 31.
- 2015: Acquired by Baltimore from Milwaukee in exchange for RHP Zach Davies, July 31.
- 2016: Signed a three-year contract with the Colorado Rockies, Jan 20 ... placed on the 15-day disabled list (sprained left ankle), June 17; sent to the Minors for rehabilitation (Hartford), July 29; reinstated from the disabled list, Aug. 7.
- 2017: Placed on paternity list, April 14; reinstated from paternity list, April 17 ... placed on 10-day disabled list (strained right quad), June 7; sent to Minors for rehabilitation (Albuquerque), July 4; reinstated from disabled list, July 7.



JORDAN PATTERSON

Outfielder



t: 6-4 Wt: 227 B/T: L/L

Opening Day Age: 26

Born: Feb. 12, 1992 in Mobile, Ala.

Major League Service: 0.028 Contract: Through 2018

Obtained: Selected in the fourth round of the 2013 First-Year

Player Draft

CAREER HIGHLIGHTS

- Earned two Player of the Week awards in 2017, becoming the fourth Isotope to receive multiple player of the week honors in a single season
- Named a MiLB.com Organization All-Star in 2017 after setting career highs in home runs (26) and RBI (92) with Albuquerque
- · Made his Major League debut in 2016 after his contract was purchased on Sept. 6
- · Named a Mid-Season All-Star for Albuquerque in 2016
- In 2015, was named a MiLB.com Organization All-Star, a Cal League All-Star and was honored by Baseball America as a Minor League All-Star and as a High Class-A All-Star

MAJOR LEAGUE DEBUT

9/8/16 at SD

FIRST ML HIT

9/21/16 vs. STL (single, Luke Weaver)

FIRST ML HOME RUN

No Major League Home Runs

2017: Played in a career-high 131 games with Triple-A Albuquerque and was named a MiLB.com Organization All-Star.

- Recalled by the Rockies for one day on June 7, but did not make an appearance.
- Became the fourth Isotope to receive multiple Player of the Week Awards (June 25 and July 16) in the same season ... Ryan McMahon became the fifth player later in the season.
- Recorded career highs in home runs (26) and RBI (92), which also led the team ... his 262 total bases led the team and were ranked third in the Pacific Coast League.
- Hit .283 (137-for-484) on the season with a .348 on-base percentage and a .539 slugging percentage ... in the month of July batted .381 (43-for-113) with nine home runs and 24 RBI in 29 games.
- Recorded four multi-home run games, which are tied for the most in a single season in Isotopes history (four times, last: Dallas McPherson, 2008).

2016: Made his Major League debut on Sept. 8 at San Diego and appeared in 10 games with the Rockies in September.

- Made his Major League debut Sept. 8 at San Diego after entering the game in right field in the seventh inning
 ... walked in his first Major League plate appearance in the eighth inning.
- Played in 10 games for Colorado, going 8-for-18 with one double and two RBI.
- Collected his first Major League hit on Sept. 21 vs. St. Louis off Luke Weaver.
- · Went 3-for-5 in consecutive starts at first base vs. the Brewers Oct. I and Oct. 2 at Coors Field.
- Hit .293 (125-for-427) with 24 doubles, seven triples, 14 homers and 61 RBI in 119 games with Albuquerque
 ... played first base, right field and started as the DH.
- · Was named a Pacific Coast League Mid-Season All-Star.

2015: Set career highs in nearly every offensive category, splitting time between High-A Modesto and Double-A New Britain.

- Led the California League in triples, despite being promoted to New Britain midway through the season.
- Named a California League Mid-Season All-Star with Modesto, a Baseball America Minor League All-Star and a Baseball America High Class-A All-Star.
- · Began July by collecting six multi-hits games in 10 contests before promotion July 15 to New Britain.
- Started his Double-A career by hitting .375 (18-for-48) in 14 July games ... had seven multi-hit games in nine contests during the month (.471; 16-for-34), including five straight July 21-26 (.579; 11-for-19).
- Played in 17 games for the Salt River Rafters in the Arizona Fall League (.157; 8-for-51), collecting two doubles, three runs, two RBI and nine walks.



(PATTERSON, continued)

2014: Spent the entire season with Low-A Asheville as the team's starting right fielder for the eventual South Atlantic League champions.

- · Hit .407 (37-for-91) in 25 games in June, including a 5-for-6 effort on June 7 ... finished the month by going 15-for-24 (.625) the last six games.
- · In addition to playing right, spent time at first base and as the designated hitter.
- Batted .333 (9-for-27) in seven playoffs games ... had two doubles, one triple, two homers and four RBI.

2013: Spent his first professional season with the Rookie-Level Grand Junction Rockies and started 58 of his 60 games played.

- · Hit safely in his first five, 13 of his first 14, 16 of his first 18 and 17 of his first 20 professional games ... batted a combined .303 (33-for-109) in June and July ... was third on the team with 102 total bases.
- Batted .375 (3-for-8) in the Pioneer League playoffs.

PERSONAL: Jordan Andrew Patterson ... married to Emily, they reside in Mobile, Ala. in the offseason.

- Son of John and Joann ... has two brothers, Justin and Jarred, and one sister, Julianne.
- Was a three-sport letter winner at Baker High School in Mobile.
- Attended the University of South Alabama ... was the Sun Belt Conference Player of the Year as a junior.
- Enjoys spending time with family and friends ... in his free time likes to watch football and basketball.
- His favorite foods are seafood and BBQ ... favorite music is country music.
- Favorite movies are Remember the Titans and Star Wars.
- Twitter handle is @JPatterson1521.

	GHS AND LOWS
Home Runs	None
RBI	
Hit Streak	
Runs	
Doubles	
Triples	None
Total Bases	4, Oct. 2, 2016 vs. MIL
Walks	
Strikeouts	
Stolen Bases	

	PATTERSON'S CAREER RECORD																				
Year	Team	AVG	G	АВ	R	н	2B	3B	HR	RBI	SAC	SF	НВР	ВВ	IBB	so	SB	cs	GIDP	ОВР	SLG
2013	Grand Junction	.291	60	206	44	60	12	0	10	37	5	3	16	19	0	37	10	6	3	.389	.495
2014	Asheville	.278	125	453	69	126	27	0	14	66	6	10	17	46	2	118	25	8	3	.359	.430
2015	Modesto	.304	77	303	62	92	26	12	10	43	0	0	17	19	0	88	9	6	4	.378	.568
	New Britain	.286	48	185	26	53	19	0	7	32	0	- 1	5	-11	0	42	9	4	4	.342	.503
2016	Albuquerque	.293	119	427	75	125	24	7	14	61	3	5	13	47	- 1	118	10	0	9	.376	.480
	COLORADO	.444	10	18	1.	8	- 1	0	0	2	0	0	0	- 1	0	- 1	0	- 1	0	.474	.500
2017	Albuquerque	.283	131	484	78	137	32	7	26	92	- 1	6	15	36	2	128	3	5	- 11	.348	.539
Minor	League Totals	.288	560	2058	354	593	140	26	81	33 I	15	25	83	178	5	531	66	29	34	.364	.500
Major	League Totals	.444	10	18	- 1	8	- 1	0	0	2	0	0	0	- 1	0	- 1	0	- 1	0	.474	.500

	PATT	ERSC) S'M(CARL	ER I		DIN	c	
POS.	G	GS	INN	тс	РО	Α	Е	DP	PCT
IB	2	2	20.2	23	22	- 1	0	0	1.000
LF	2	1	7.0	3	3	0	0	0	1.000
RF	5	0	9.0	1	1	0	0	0	1.000

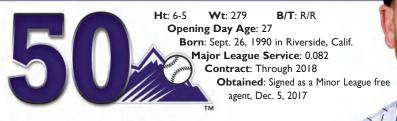
PATTERSON'S CAREER TRANSACTIONS

2013: Selected in the fourth round of the First-Year Player Draft.



BROOKS POUNDERS

Right-Handed Pitcher / Non-Roster Invitee



CAREER HIGHLIGHTS

- · California native signed by Colorado as a Minor League free agent in December, 2017
- Made 24 career Major League appearances, 13 in 2016 with Kansas City and 11 in 2017 with Los Angeles-AL
- Did not allow an earned run in the second half at the Triple-A level in 2017
- The 2016 Triple-A Pitcher of the Year with Kansas City and a Pacific Coast League Mid-Season All-Star
- First professional season in 2009 and made his Major League debut in 2016

MAJOR LEAGUE DEBUT

7/5/16 with KC at TOR

FIRST ML WIN

7/7/16 with KC vs. SEA

2017: Spent the majority of the season at Triple-A, but made II appearances with Los Angeles-AL.

- Allowed 17 hits and 12 runs over 10.1 innings (10.45 ERA) with the Angels in five separate Major League stints.
- · Began season at Triple-A ... recalled on April 23 ... won April 25 vs. Oakland, allowing one hit over an inning.
- Did not allow a run from April 29-June 12, a span of six innings.
- Made 38 appearances, including two starts for Salt Lake ... had a 3.16 ERA (25.2 IP, 9 ER) in 18 home games, a 2.10 ERA (25.2 IP, 6 ER) in 20 appearances on the road ... limited right-handed batters to a .178 batting average (19-for-107).
- · No earned runs in the second half for Salt Lake, allowing 10 hits and an unearned run from July 8-Sept. 3.
- Allowed a 1.64 ERA (11.0 IP, 2 ER) in five April games ... allowed six hits and no runs with two saves in August
 over 11.0 innings.
- Designated for assignment Sept. 8 ... outrighted to Salt Lake on Sept. 15.

2016: After opening the year with Triple-A Omaha, made his Major League debut with Kansas City on July 5 at Toronto and allowed one earned run in two innings pitched.

- Contract selected July 5 ... had three separate stints with the Major League team, pitching in 13 games.
- Named Triple-A Pitcher of the Year and earned Pacific Coast League Mid-Season All-Star honors ... posted a 3.14 ERA in 31 outings (seven starts) for the Storm Chasers and averaged 10.1 strikeouts per nine innings.
- · Made permanent move to bullpen on May 21 after starting seven of first eight outings with Omaha.
- · Earned first Major League win in second career outing July 7 vs. Seattle after working scoreless ninth inning.

2015: Missed the first two months of the season due to a shoulder strain, but returned to make eight starts at Double-A Northwest Arkansas.

- Seven rehab appearances combined with Rookie Level Surprise, Short-Season Idaho Falls and High-A Wilmington.
- Made seven quality starts in eight appearances at Northwest Arkansas ... his 2.01 ERA (44.2 IP, 10 ER from Aug. I to the end of the season ranked seventh among Double-A pitchers that tossed at least 40.0 that span.
- Earned a 6-3 win in Game 3 of the Texas League semifinals, helping the Naturals finish a three-game sweep of Arkansas ... allowed three runs on four hits over 5.1 innings for his first postseason victory.
- Made three starts for Surprise in the Arizona Fall League, tossing 12.0 scoreless innings ... allowed no walks and five hits, while recording 14 strikeouts.

2014: Made nine appearances in 2014, coming off Tommy John surgery in the 2013 offseason.

In nine appearances (eight starts) between Idaho Falls and Wilmington, went 0-2 with a 4.40 ERA (30.2 IP, 15 ER).



(POUNDERS, continued)

2013: Pitchedthe first no-hitter in Northwest Arkansas history on June 27.

Allowed two base runners in his no-hitter, a fielding error in the third inning and a hit batsman in the fifth ...
retired the final 13 hitters in a row.

2012: Was acquired by the Royals along with infielder Diego Goris on Dec. 8, 2011 from the Pirates in exchange for infielder Yamaico Navarro.

 Split the season between Low-A Kane County and High-A Wilmington, setting career highs in wins (nine), starts (23), innings (134.0) and strikeouts (132).

2011: Made a career-high 36 appearances, including one start, for West Virginia, posting a 3.68 ERA (66.0 IP, 27 ER).

2010: Spent the entire season at Short-Season State College, making 16 appearances.

2009: Selected by the Pittsburgh Pirates in the second round of the First-Year Player Draft, signed by Sean Campbell.

• Made nine appearances, four starts, with the GCL Pirates, working 23.2 innings.

PERSONAL: Brooks Casey Pounders ... resides in Temecula, Calif. in the offseason.

- Attended Temecula Valley High School in California.
- His father, Brad, played at University of California-Riverside and was a third-round selection in the 1984 draft by San Diego ... his dad was inducted in UC Riverside Athletics Hall of Fame in '94 ... played five seasons (1984-88) in the Padres' Minor League system.

2017	HIGHS AND LOWS	CAREER
2.1, June 30 vs. SEA	Most IP	2.1, June 30, 2017 vs. SEA
None	Low-hit CG	None
4, April 23 vs. TOR	Runs	5, July 10, 2016 vs. SEA
4, April 23 vs. TOR	ER	5, July 10, 2016 vs. SEA
5, April 23 vs. TOR	Hits	
2, April 23 vs. TOR	HRs	
2, May 24 at TB	Walks	2, May 24, 2017 at TB
3, 2x, last: June 30 vs. SEA	Strikeouts	3, 4x, last: June 30, 2017 vs. SEA
None	10+ Strikeout Games	None
I, April 25	Win Streak	
No losses	Losing Streak	

	POUNDERS' CAREER RECORD																				
Year	Team	w	L	ERA	G	GS	CG S	SHO	GF	sv	IP	Н	R	ER	HR	НВ	ВВ	IBB	so	WP	вк
2009	GCL Pirates	2	2	3.04	9	4	0	0	2	0	23.2	19	- 11	8	- 1	- 1	- 11	0	20	2	0
2010	State College	3	3	4.46	16	4	0	0	3	- 1	42.1	40	26	21	5	5	15	0	29	4	0
2011	West Virginia	5	5	3.68	36	- 1	0	0	13	3	66.0	61	29	27	9	13	14	0	72	4	0
2012	Kane County	3	2	3.38	12	8	0	0	2	0	50.2	52	32	19	2	3	19	0	57	5	0
	Wilmington	6	4	4.32	16	15	0	0	0	0	83.1	87	41	40	5	7	25	- 1	75	7	- 1
2013	NW Arkansas	5	7	4.50	27	19	- 1	- 1	- 1	- 1	116.0	107	63	58	12	- 11	42	0	100	3	0
2014	Idaho Falls	0	- 1	4.80	6	5	0	0	0	0	15.0	13	9	8	0	0	5	0	19	- 1	0
	Wilmington	0	- 1	4.02	3	3	0	0	0	0	15.2	16	9	7	0	- 1	7	0	18	- 1	0
2015	AZL Royals	0	0	1.50	4	4	0	0	0	0	6.0	5	4	- 1	0	- 1	0	0	5	0	0
	Idaho Falls	0	0	0.00	- 1	- 1	0	0	0	0	3.0	- 1	0	0	0	- 1	3	0	4	0	0
	Wilmington	0	- 1	5.40	2	2	0	0	0	0	10.0	12	6	6	- 1	- 1	- 1	0	10	0	0
	NW Arkansas	3	4	2.19	8	8	0	0	0	0	49.1	39	16	12	3	3	19	0	32	- 1	- 1
2016	Omaha Storm	5	3	3.14	31	7	0	0	7	0	80.1	67	29	28	5	5	37	3	90	4	- 1
	KANSAS CITY	2	-1	9.24	13	0	0	0	6	0	12.2	19	13	13	6	0	3	0	13	0	- 1
2017	Salt Lake	2	2	2.63	38	2	0	0	20	6	51.1	42	18	15	6	- 1	15	0	49	3	0
	LOS ANGELES_A	LΙ	0	10.45	- 11	0	0	0	10	0	10.1	17	12	12	4	- 1	5	1	12	0	- 1
Minor	League Totals	34	35	3.67	209	83	- 1	- 1	48	-11	612.2	561	293	250	49	53	213	4	580	35	3
Major	League Totals	3	- 1	9.78	24	0	0	0	16	0	23.0	36	25	25	10		8		25	0	2

	OUI	NDEF	RS' C	AREE	R FI	ELDI	NG		
POS.	G	GS	INN	TC	РО	Α	Е	DP	PCT
P	24	0	23.0	1	0	1	0	0	1.000

POUNDERS' CAREER TRANSACTIONS

- 2009: Selected by Pittsburgh in the second round of the First-Year Player Draft.
- 2011: Acquired by Kansas City from Pittsburgh along with IF Diego Goris in exchange for INF Yamaico Navarro, Dec.
- 2016: Acquired by Los Angeles-AL from Kansas City in exchange for RHP Jared Ruxer, Dec. 1.
- 2017: Signed by Colorado as a Minor League free agent, Dec. 5.



CHRIS RABAGO

Catcher



Ht: 5-11 **Wt**: 205 **B/T**: R/R

Opening Day Age: 24

Born: April 22, 1993 in Riverside, Calif.

Major League Service: 0.000 Contract: Through 2018

Obtained: Selected in the 13th round of the 2014 First-Year

Player Draft

Pronunciation: rah-BAH-go

CAREER HIGHLIGHTS

- Added to the 40-man roster on Nov. 20, 2017 after being named a MiLB.com Organization All-Star
- Second Major League Spring Training in 2018
- Transitioned from an infielder to a full-time catcher in 2015
- Was originally selected in the 13th round of the 2014 First-Year Player Draft out of UC Irvine

2017: Appeared in a career-high 89 games with High-A Lancaster and set career highs in nearly every offensive category en route to being named an MiLB Organization All-Star.

- Set career highs in runs (52), hits (83), doubles (18), triples (eight), RBI (43), walks (35) and stolen bases (25).
- Batted .331 (54-for-163) at home and .204 (29-for-142) on the road.
- Ranked eighth in the California League with 25 stolen bases, seventh on the Lancaster club.
- Went 6-for-19 (.316) with three doubles, four RBI and one stolen base in five playoff games.

2016: Appeared in a career-high 77 games for Low-A Asheville with a career-high 76 hits and 32 RBI.

- Batted .272 (76-for-279) and set career highs in runs (35), total bases (93), doubles (13), walks (27) and stolen bases (12).
- Had three seven-game hitting streaks: April 12-21 (.379; 11-for-29), June 12-26 (.360; 9-for-25) and Aug. 11-24 (.440; 11-for-25).
- Started all 77 games at catcher and threw out 41% of base runners (43 caught stealing out of 104 attempts).

2015: Batted a career-best .306 (52-for-170) with a career-high three home runs in 45 games with Rookie Level Grand Junction.

- Started 42 games at catcher, his first professional experience at the position ... threw out 32% of base runners (20 caught stealing out of 62 attempts).
- · Appeared in eight games for the Salt River Rafters in the Arizona Fall League, batting .207 (6-for-29).

2014: Appeared in 47 games, including 46 games at shortstop, in his first professional season.

• Batted .225 (38-for-169) with 13 runs, six doubles, 12 RBI, 14 walks and six stolen bases.

PERSONAL: Christopher Daniel Rabago ... resides in Riverside, Calif., during the offseason.

- Son of Hector and Silvia ... has a brother, Hector, and sister, Brianna ... his brother is a coach in the New York-AL organization.
- Was drafted by the Rockies out of the University of California, Irvine where he played shortstop.
- Attended Riverside Poly High School in Riverside, Calif., where he was named the 2011 Athlete of the Year.
- · His hobbies include going to the beach, movies and concerts ... his favorite food is sushi.

	RABAGO'S CAREER RECORD																				
Year	Team	AVG	G	AB	R	Н	2B	3B	HR	RBI	SAC	SF	НВР	вв	IBB	so	SB	cs	GIDP	ОВР	SLG
2014	Tri-City	.225	47	169	13	38	6	0	0	12	2	4	6	14	0	42	6	6	5	.301	.260
2015	Grand Junction	.306	45	170	28	52	10	2	3	28	- 1	3	4	10	0	35	6	3	4	.353	.441
2016	Asheville	.272	77	279	35	76	13	2	0	32	5	2	5	27	0	50	12	6	10	.345	.333
2017	Lancaster	.272	89	305	52	83	18	8	- 1	43	7	6	5	35	- 1	53	25	8	8	.350	.393
Minor	r League Totals	.270	258	923	128	249	47	12	4	115	15	15	20	86		180	49	23	27	.340	.360

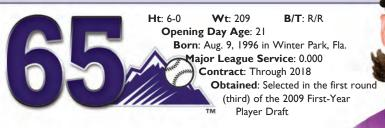
RABAGO'S CAREER TRANSACTIONS


- 2014: Selected in the 13th round of the First-Year Player Draft.



BRENDAN RODGERS

Infielder / Non-Roster Invitee





CAREER HIGHLIGHTS

- Colorado's 2015 first-round draft pick invited to his first Major League Spring Training in 2018
- Rated the Rockies #I prospect by Baseball America and MLB.com ... rated the #22 overall prospect in baseball by Baseball America
- Two-time MiLB.com Organization All-Star (2016, 2017)
- Played in the 2017 Futures Game
- Named by Baseball America as an All-Star in 2016 and 2017
- The South Atlantic League's Most Outstanding Prospect in 2016

2017: Combined to hit .336 (125-for-372) in 89 games between High-A Lancaster and Double-A Hartford.

- Three times named the California League Player of the Week for Lancaster, May 14, May 28 and June 11 ...
 also the MiLB.com California League Player of the Month for May.
- · Named a Cal League Mid-Season All-Star as well as a Baseball America High Class-A All-Star.
- Hit .461 (53-for-115) in 26 home games at Lancaster ... hit eight home runs and collected 30 RBI.
- Batted .409 (47-for-115) in May and .414 (29-for-70) in June ... was the first Lancaster player to hit .400 in the
 first half of a season since Jose Altuve hit .408 in 2011.
- Logged a 23-game hitting streak from May 21-June 15, including a five hit game June 9.
- Had 204 at-bats at shortstop, 18 at second with Lancaster ... was on the seven-day disabled list April 7-24.
- Transferred to Hartford on June 22 ... hit .304 (21-for-69) in 18 road games against Eastern League foes ...
 hit five home runs in July ... had four hits, including two home runs, on July 15 ... returned to Lancaster on
 Sept. 1.
- · Played for the United States squad in the Futures Game in Miami, going I-for-I with a run, RBI and walk.

2016: Was named the Most Outstanding Major League Prospect in the South Atlantic League.

- Was also named a Mid-Season and Post-Season All-Star in the SAL, a MiLB.com Organization All-Star and a Baseball America Low Class A All-Star.
- Finished fifth in the SAL in runs, 10th in hits, seventh in doubles, fourth in home runs and fourth in slugging percentage.

2015: Appeared in 37 games for Rookie Level Grand Junction in his first professional season.

- Batted .314 (22-for-70) in the second half after hitting .233 (17-for-73) in the first half of the season.
- Went 4-for-6 with a double, home run and two RBI in his first professional game June 25.

PERSONAL: Brendan Austin Rodgers ... son of Greg and Julie ... resides in Longwood, Fla., in the offseason.

- · Has two older brothers, Nate and Jared.
- · Attended Lake Mary High School ... had committed to Florida State prior to the draft.
- Childhood friend of Rockies prospect Forrest Wall.
- · Enjoys fishing, playing ping pong and video games.

	RODGERS' CAREER RECORD																				
Year	Team	AVG	G	AB	R	Н	2B	3B	HR	RBI	SAC	SF	HBP	вв	IBB	so	SB	CS	GIDP	OBP	SLG
2015	Grand Junction	.273	37	143	22	39	8	2	3	20	0	- 1	0	15	0	37	4	3	1	.340	.420
2016	Asheville	.281	110	442	73	124	31	0	19	73	2	4	8	35	0	98	6	3	3	.342	.480
2017	Lancaster	.387	51	222	44	86	21	3	12	47	0	4	4	6	0	35	2	- 1	3	.407	.671
	Hartford	.260	38	150	20	39	5	0	6	17	0	0	6	8	0	36	0	2	6	.323	.413
Minor	r League Totals	.301	236	957	159	288	65	5	40	157	2	9	18	64	0	206	12	9	13	.353	.505

RODGERS' CAREER TRANSACTIONS

2015: Selected by Colorado in the first round (third overall) of the First-Year Player Draft.



ZAC ROSSCUP

Left-Handed Pitcher





CAREER HIGHLIGHTS

- In his career, has limited left-handed batters to a .136 batting average (12-for-88), the third-lowest batting average vs. left-handers among active pitchers (min. 100 batters faced)
- Acquired by Colorado from Chicago-NL in exchange for right-handed pitcher Matt Carasiti, June 26, 2017 ... made nine appearances for the Rockies over three stints on the Major League roster
- Missed the entire 2016 season after undergoing surgery on his left shoulder May 13
- Originally selected by Tampa Bay in the 28th round of the 2009 First-Year Player Draft out of Chemeketa Community College in Salem, Ore.
- · Acquired by the Cubs in January 2011 as part of an eight-player deal with the Tampa Bay Rays

MAJOR LEAGUE DEBUT

9/3/13 with CHC vs. MIA

FIRST ML WIN

9/23/14 with CHC vs. STL

2017: Was acquired via trade from the Chicago Cubs on June 26 in exchange for right-handed pitcher Matt Carasiti and made nine appearances over three stints with the Rockies.

- Scoreless in eight of 10 appearances with the Rockies.
- Scoreless in six appearances after his last recall on Sept. I ... two hits and no walks with five strikeouts over that span.
- Did not allow a hit to a left-handed batter (0-for-15) ... was the only player in MLB to face at least 15 left-handed hitters and not allow a hit.
- Allowed a season-high three earned runs on Aug. 5 vs. Philadelphia, his most since allowing a career-high six runs Aug. 30, 2014 at St. Louis.
- Made one appearance with the Cubs on May 22, pitching 0.2 scoreless innings.
- Was 2-2 with a 2.45 ERA (40.1 IP, 11 ER) in 29 appearances between Albuquerque and Triple-A lowa in the Cubs organization ... allowed three runs in 12 appearances with Albuquerque with four walks and 15 strikeouts.

2016: Missed the entire season with an injured left shoulder that required debridement surgery on May 13.

- Originally placed on the 60-day disabled list on Feb. 16 ... activated from the disabled list Nov. 7 and declared
 a free agent, Dec. 2.
- · Signed a Minor League contract with Chicago-NL with an invite to Major League Spring Training on Dec. 9.

2015: Went 2-1 with a 4.39 ERA (26.2 IP, 13 ER) in a career-high 33 games across three stints with the Cubs.

- Recorded six holds with 13 walks and 29 strikeouts ... held left-handed hitters to a .158 average (6-for-38).
- Allowed one or zero runs in 30 of his 33 outings.
- · Was placed on the 15-day disabled list June 17 with left shoulder inflammation.
- Made II relief appearances with Triple-A lowa, posting a 4.76 ERA (II.I IP, 6 ER) ... recorded 20 strikeouts with four walks.

2014: Made 18 relief appearances in seven stints with the Cubs and went 1-0 with a 9.45 ERA (13.1 IP, 14 ER).

- Was placed on the I5-day disabled list, May I4 (retroactive to May I0) with left shoulder soreness ...
 reinstated June I4 and optioned to Iowa.
- · Recorded his first Major League win, Sept. 23 vs. St. Louis ... pitched a scoreless inning.



(ROSSCUP, continued)

 Spent a majority of the season with Triple-A lowa, going 2-0 with four saves and a 2.10 ERA (30.0 IP, 7 ER) in 29 games ... held opponents to a .173 (18-for-104) batting average.

2013: Made his Major League debut on Sept. 3 vs. Miami, going on to post a 1.35 ERA (6.2 IP, 1 ER) in 10 appearances with the Cubs.

- Was recalled on Sept. 3 and made his Major League debut vs. Miami that day ... worked 0.2 scoreless innings with one strikeout.
- · Did not allow a run in nine of his 10 relief appearances with the Cubs ... walked seven and struck out seven.
- Between Double-A and Triple-A, struck out 83 batters in 51 innings, a 14.6 strikeouts per nine innings rate.

2012: Went 2-1 with a 3.45 ERA (31.1 IP, 12 ER) and 45 strikeouts in 15 games between Double-A Tennessee, Single-A Peoria and Rookie Level Mesa.

- Spent the first two months of the season on the disabled list with left elbow tendinitis before returning in June.
- Did not allow a run in four combined appearances with Peoria and Mesa ... was 0-1 with a 4.84 ERA (22.1 IP, 12 ER) in 11 games, one start, with Tennessee.

2011: Went 4-2 with a 2.54 ERA (49.2 IP, 14 ER) in 11 games, nine starts, with High-A Daytona.

- Acquired by the Cubs in January along with right-handed pitcher Matt Garza and outfielder Fernando Perez from the Tampa Bay Rays in exchange for right-handed pitcher Chris Archer, catcher Robinson Chirinos, infielder Hak-Ju Lee, outfielder Sam Fuld and outfielder Brandon Guyer.
- · Placed on the disabled list from June 23-Sept. 12 with a left shoulder sprain, ending his season.

2010: Appeared in 12 games with eight starts between Short-Season Hudson Valley and the Gulf Coast Rays in the Tampa Bay Rays organization.

- Went 3-1 with one save, a 2.64 ERA (44.1 IP, 13 ER), nine walks and 41 strikeouts between the two stops.
- Promoted to Hudson Valley, July 17 and went 3-1 with a save and a 3.03 ERA (35.2 IP, 12 ER) in nine games, seven starts ... struck out 35 batters while not allowing a home run in 35.2 innings.
- Struck out a career-high 10 hitters in 5.2 innings, Aug. 23 vs. Brooklyn.

2009: Went 3-4 with a 2.68 ERA (40.1 IP, 12 ER) and 27 strikeouts in 10 games, nine starts, in his first professional season with Rookie Level Princeton.

- · Earned his first professional win, July 28 at Bluefield, allowing two unearned runs in five innings.
- · Did not allow a home run in 40.1 innings.

PERSONAL: Zachary M. Rosscup ... married to Mindyann and together they have a son, Zaden ... they reside in Arizona during the offseason.

- Son of Lisa and Martin ... has two sisters, Chelsea and Shelby.
- · Native of Portland, Ore.
- · Attended Chemeketa Community College in Salem, Ore. for two years, prior to being drafted.
- Twitter handle is @ZRosscup

2017	HIGHS AND LOWS	CAREER
2.0, July 14 at NYM	Most IP	2.0, 2x, last: July 14, 2017 at NYM
None	Low-hit CG	None
3, Aug. 5 vs. PHI	Runs	6, Aug. 30, 2014 at STL
3, Aug. 5 vs. PHI	ER	6, Aug. 30, 2014 at STL
3, 2x, last: Aug. 5 vs. PHI	Hits	3, 5x, last: Aug. 5, 2017 vs. PHI
I, 2x, last: Aug. 5 vs. PHI	HRs	
None	Walks	
3, July 14 at NYM	Strikeouts	
None	10+ Strikeout Games	None
	Win Streak	
No losses	Losing Streak	

(ROSSCUP, continued)

	ROSSCUP'S CAREER RECORD																				
Year	Team	w	L	ERA	G	GS	CG S	НО	GF	sv	IP	н	R	ER	HR	НВ	ВВ	IBB	so	WP	ВК
2009	Princeton	3	4	2.68	10	9	0	0	- 1	0	40.1	41	20	12	0	- 1	6	0	27	4	0
2010	Hudson Valley	3	- 1	3.03	9	7	0	0	- 1	- 1	35.2	27	16	12	0	0	7	0	35	2	0
	GCL Rays	0	0	1.04	3	- 1	0	0	0	0	8.2	5	3	- 1	0	- 1	2	- 1	6	0	0
2011	Daytona	4	2	2.54	- 11	9	0	0	0	0	49.2	43	17	14	4	2	19	0	50	0	0
2012	AZL Cubs	0	0	0.00	- 1	0	0	0	0	0	1.2	0	0	0	0	0	0	0	4	0	0
	Peoria	2	0	0.00	3	0	0	0	0	0	7.1	3	0	0	0	0	0	0	12	0	0
	Tennessee	0	- 1	4.84	- 11	- 1	0	0	0	0	22.1	14	12	12	- 1	- 1	19	0	29	3	0
2013	Tennessee	2	- 1	2.49	37	0	0	0	- 11	3	43.1	31	12	12	2	0	19	0	66	3	0
	Iowa	0	- 1	0.00	9	0	0	0	2	0	7.2	5	5	0	0	0	6	0	17	0	0
	CHICAGO-NL	. 0	0	1.35	10	0	0	0	3	0	6.2	3	- 1	- 1	- 1	0	7	- 1	7	0	0
2014	Iowa	2	0	2.10	29	0	0	0	9	4	30.0	18	7	7	0	0	15	2	38	2	0
	CHICAGO-NL	. 1	0	9.45	18	0	0	0	5	0	13.1	14	14	14	2	0	12	- 1	21	0	0
2015	AZL Cubs	0	0	0.00	2	- 1	0	0	0	0	2.0	0	0	0	0	0	0	0	5	0	0
	Tennessee	0	0	3.86	3	0	0	0	- 1	- 1	2.1	2	- 1	- 1	0	0	2	0	7	- 1	0
	Iowa	0	0	4.76	- 11	0	0	0	0	0	11.1	8	7	6	- 1	- 1	4	0	20	2	0
	CHICAGO-NL	. 2	- 1	4.39	33	0	0	0	6	0	26.2	26	13	13	5	0	13	0	29	- 1	0
2016	DID NOT PITCH	H																			
2017	Iowa	2	2	2.60	17	- 1	0	0	3	- 1	27.2	21	9	8	3	2	8	0	39	0	0
	CHICAGO-NL	. 0	0	0.00	1	0	0	0	0	0	0.2	0	0	0	0	0	0	0	0	0	0
	Albuquerque	0	0	2.13	12	0	0	0	2	- 1	12.2	8	3	3	- 1	0	4	0	15	3	0
	COLORADO	0	0	5.14	9	0	0	0	2	0	7.0	9	4	4	2	0	0	0	10	0	0
Minor	League Totals	18	12	2.62	168	29	0	0	30	- 11	302.2	226	112	88	12	8	Ш	3	370	20	0
Major	League Totals	3	- 1	5.30	71	0	0	0	16	0	54.1	52	32	32	10	0	32	2	67	- 1	0

ROSSCUP'S CAREER FIELDING

Pos.	G	GS	INN	TC	PO	Α	Е	DP	PCT
P	71	0	54 I	8	3	5	0	0	1.000

ROSSCUP'S CAREER TRANSACTIONS

- 2009: Selected by Tampa Bay in the 28th round of the First-Year Player Draft.
- 2011: Acquired by Chicago-NL along with RHP Matt Garza and OF Fernando Perez from Tampa Bay in exchange for RHP Chris Archer, C Robinson Chirinos, INF Hak-Ju Lee, OF Sam Fuld and OF Brandon Guyer, Ian. 8.
- 2014: Placed on the 15-day disabled list (left shoulder soreness), May 14; sent to Minors for rehabilitation (lowa), June 7; reinstated from 15-day disabled list and optioned to lowa, June 14.
- 2015: Placed on the 15-day disabled list (left shoulder inflammation), June 17; sent to Minors for rehabilitation, July 15; reinstated from 15-day disabled list and optioned to Iowa, Aug. 13.
- 2016: Placed on the 60-day disabled list (left shoulder inflammation), Feb. 26; reinstated from the 60-day disabled list, Nov. 7 ... signed by Chicago-NL to a Minor League contract, Dec. 9.
- 2017: Designated for assignment, June 22; acquired by Colorado from Chicago-NL in exchange for RHP Matt Carasiti, June 26.

CHRIS RUSIN

Left-Handed Pitcher



Wt: 191 B/T: L/L

Opening Day Age: 31

Born: Oct. 22, 1986 in Detroit, Mich.

Major League Service: 3.092 Contract: Through 2018 Obtained: Claimed off waivers

from Chicago-NL, Sept. 27, 2014

Pronunciation: RUH-sin



CAREER HIGHLIGHTS

- In 84 relief appearances with Colorado since 2015, is 8-2 with a 2.50 ERA (137.0 IP, 38 ER), the lowest by a Rockies reliever in franchise history (min. 135 innings) ... 8-2 with a 2.89 ERA (149.2 IP, 48 ER) in 88 Major League relief appearances.
- Pitched two complete games at Coors Field in 2015, becoming the first pitcher to record two complete games in one season in Denver since Aaron Cook in 2008
- Is 10-23 with a 5.19 ERA (260.0 IP, 150 ER) in 49 big league starts ... 6-14 with a 5.49 ERA (164.0 IP, 100 ER) in 29 starts for the Rockies
- Made his Major League debut with the Cubs in a start Aug. 21, 2012 at Milwaukee, pitching five innings and allowing one run on one hit in the 5-2 Cubs loss
- Originally selected by Chicago-NL in the fourth round of the 2009 First-Year Player Draft

MAJOR LEAGUE DEBUT

8/21/12 with CHC at MIL

FIRST ML WIN

9/14/12 with CHC vs. PIT

FIRST ML SAVE

9/12/17 with COL at ARI

2017: Made a career-high 60 appearances, all in relief, going 5-1 with a career-best 2.65 ERA (85.0 IP, 25 ER).

- Five victories his most since a career-best six in 2015.
- · Second in MLB, first in the NL, with 85.0 innings pitched as a reliever ... tied for the seventh-most relief innings in Rockies history, the most since Josh Roenicke tossed 88.2 innings in 2012.
- · Worked two-plus innings 17 times, including three or more five times ... entered a game in the first inning three times ... recorded a 1.26 ERA (43.0 IP, 10 ER) and a .223 batting average against when working two or more innings.
- · Scoreless in 40 of 60 appearances, his first season as a full-time reliever ... allowed multiple runs five times, including season-high four runs on April 26 vs. Washington.
- Did not make a start for the first time since 2014.
- · Placed on the disabled list April 2 (retroactive to March 30) ... made one rehab appearance for Triple-A Albuquerque, working 2.2 scoreless innings on April 6 vs. Salt Lake, allowing two hits ... reinstated April 9 and made his 2017 debut vs. Los Angeles-NL, pitching two innings.
- Scored upon eight times in 32 road outings, going 4-1 with a 1.88 ERA (48.0 IP, 10 ER), 11 walks and 34 strikeouts ... since 2015, is 5-1 with a 1.82 ERA (69.1 IP, 14 ER) in 41 road games.
- In 22 appearances from Aug. 4 to the end of the season, went 2-1 with a 2.10 ERA (30.0 IP, 7 ER), four walks and 28 strikeouts ... in 11 appearances in August, allowed two runs in 17 innings (1.06 ERA) with 15 hits, two walks and 15 strikeouts.
- Recorded two saves, the first of his career, both against Arizona ... first save of his career on May 6 after pitching three scoreless innings to close the Rockies 9-1 win vs. Arizona, the 18th three-inning save in franchise history.
- Made his first career postseason appearance in the NLWild Card Game at Arizona ... pitched 2.1 scoreless innings, allowing two hits and two walks with three strikeouts.

2016: Made seven starts, but was primarily utilized as a reliever and made 22 appearances out of the bullpen in his second season with the Rockies.

- · As a starter, went I-4 with a 5.08 ERA (39.0 IP, 22 ER), I5 walks and 28 strikeouts ... recorded three quality starts but pitched more than six innings in just one of his starts.
- Earned his only win as a starter in his last start of the season, June 8 at Los Angeles-NL ... pitched six shutout innings, allowing three hits and one walk with three strikeouts.



(RUSIN, continued)

- In 22 relief appearances, went 2-1 with a 2.58 ERA (45.1 IP, 13 ER), eight walks and 41 strikeouts ... pitched two or more innings 12 times.
- Allowed two runs in two innings in his relief appearance Oct. 2, snapping a streak of nine consecutive scoreless
 outings ... allowed two hits and no walks with 16 strikeouts in 10.1 innings pitched over that span.
- Was placed on the 15-day disabled list June 14 with a strained left shoulder ... was reinstated July 27 and went
 1-1 with a 3.03 ERA (29.2 IP, 10 ER) in his final 17 relief appearances of the season.
- Streak of 16.1 scoreless innings from April 8-May 23 ... allowed five hits with two walks and 12 strikeouts over that span.
- Allowed Ichiro Suzuki's 3,000th hit in the seventh inning at Coors Field on Aug. 7, a game Colorado lost 10-7 to Miami.

2015: Made a career-high 22 starts with two relief appearances in his first season with the Rockies ... began the season with Triple-A Albuquerque before making his Rockies debut May 26 at Cincinnati.

- Began the season at Triple-A Albuquerque before being called up as the 26th Man May 6 prior to the Rockies doubleheader vs. Arizona, but did not appear in the game.
- Recalled and made his first start of the year May 26 at Cincinnati for the injured Jorge De La Rosa, receiving no decision in the 2-1 Rockies loss.
- Pitched two complete games at Coors Field, the first on Aug. 16 vs. San Diego (shutout) and the second on Sept. 3 vs. San Francisco ... became the first Rockies pitcher to record multiple complete games in one season since Ubaldo Jiménez and Jhoulys Chacin both had two in 2011.
- Became the first Rockies pitcher to pitch two complete games at Coors Field since Aaron Cook in 2008 ...
 also became the 19th Rockies pitcher to throw a complete-game shutout, and the 13th to accomplish the feat
 in Denver (12th at Coors Field, last: Tyler Matzek Sept. 5, 2014 vs. San Diego).
- The first Rockies pitcher to log five consecutive quality starts (June 21-July 20) since Jhoulys Chacin had seven straight in 2013.
- Recorded his first career home run in the fourth inning on July 30 at St. Louis ... collected a career-high two
 hits and a career-high-tying two RBI.

2014: Began the year at Triple-A lowa before being recalled April 12 for the first of three stints with Chicago-NL ... was claimed off waivers by the Rockies Sept. 27.

- Made four relief appearances (the first of his Major League career) with the Cubs, all of at least two innings, receiving no decisions in those four games ... allowed 10 runs over 12.2 innings.
- · His longest appearance was April 12 at St. Louis ... pitched five innings and allowed one run on three hits.
- Went 8-13 with a 4.31 ERA (146.1 IP, 70 ER), 38 walks and 97 strikeouts in 23 starts for Triple-A lowa.
- Was 2-4 with a 2.63 ERA (41.0 IP, 12 ER) in six May starts, including a no-hitter May 7 at New Orleans ... the
 no-hitter was the first of his career and the first no-hitter in the Pacific Coast League in five years ... made
 118 pitches over the nine innings and struck out three with two walks.

2013: Split the season between Triple-A lowa and Chicago-NL, pitching a combined career-high 187.1 innings.

- Recorded a 2.64 ERA (44.1 IP, 13 ER) in his first eight starts with the Cubs on the season, July 2-Aug. 25 ... had
 a 6.55 ERA (22.0 IP, 16 ER) over his final five outings.
- His 3.03 ERÀ (38.2 IP, 13 ÉR) in seven road starts was more than two runs lower than his 5.20 ERA (27.2 IP, 16 ER) in six home starts.
- Was named a Mid-Season All-Star with Iowa ... went 8-7 with a 3.35 ERA (121.0 IP, 45 ER) in 19 appearances, 18 starts, with the Triple-A club.

2012: Made his Major League debut Aug. 21 in Milwaukee and allowed one run on one hit, while walking two and striking out four over five innings, but took the loss.

- Pitched a season-high five innings in five of seven outings, and held the opponent to two or fewer runs in four starts.
- Recorded his first Major League hit with a triple off Marco Estrada in his first at-bat (1-for-2).
- Made 25 starts for Triple-A lowa, going 8-9 with a 4.55 ERA (140.1 IP, 71 ER).

2011: Split his season between Double-A Tennessee and Triple-A Iowa.

- Went 3-2 with a 3.91 ERA (76.0 IP, 33 ER) at Tennessee, and went 5-2 with a 4.02 ERA (62.2 IP, 28 ER) in his first career stint with Triple-A lowa.
- Pitched for Leones del Escogido in the Dominican Winter League following the 2011 season, and went 1-2 with a 2.84 ERA (25.1 IP, 8 ER).

2010: Pitched in 24 games (21 starts) between High-A Daytona and Double-A Tennessee, combining to go 6-4 with a 3.11 ERA (110.0 IP, 38 ER).

- Began the season with Daytona, and was 4-3 with a 3.36 ERA (91.0 IP, 34 ER) in 20 games (17 starts).
- Promoted to Tennessee in August and was 2-1 with a 1.89 ERA (19.0 IP, 4 ER) in four starts.



(RUSIN, continued)

2009: Began his career by appearing in 10 games (nine starts) between Rookie Level Mesa and Short-Season Boise.

· Allowed just one home run in 36 innings, walking 12 and striking out 29.

PERSONAL: Christopher Patrick Rusin ... resides in Scottsdale, Ariz. in the offseason.

- · Graduated from the University of Kentucky in May of 2009 ... became Kentucky's first, first-team All-SEC pitcher since Scott Downs earned the honor in 1997.
- Played three years at Divine Child High School in Dearborn, Mich., and led the team to back-to-back state championships in his final two years there, while being named to the All-Star Dream Team in both seasons.
- Pitched shutouts in three consecutive Catholic League championship games at Comerica Park from 2003-05.
- Twitter handle is @C Rusin.

2017	HIGHS AND LOWS	CAREER
3.1, 2x, last: Aug. 4 vs. PHI	Most IP	9.0, 2x, last: Sept. 3, 2015 vs. SF
None	Low-hit CG	5, Aug. 16, 2015 vs. SD
4, 2x, last: July 15 at NYM	Runs	II, Aug. 22, 2015 vs. NYM
4, April 26 vs. WAS	ER	II, Aug. 22, 2015 vs. NYM
6, July 15 at NYM	Hits	
2, July 24 at STL	HRs	3, Oct. 3, 2015 at SF
2, 5x, last: Aug. 17 vs. ATL	Walks	
5, Aug. 4 vs. PHI	Strikeouts	8, June 6, 2015 vs. MIA
None	10+ Strikeout Games	None
5, April 13-Sept. 8	Win Streak	5, April 13-Sept. 8, 2017
I, Sept. 19 at SF	Losing Streak	5, Aug. 14-Sept. 24, 2013

								KC/	ARI:	ER	1313	⋖ ●】	KD.								
	W	L	ERA	G	GS		SHO		sv		ΙP	Н	R	ER	HR	НВ	ВВ	IBB	so	WP	ВК
	0	0	0	2	- 1	0	0	0	0		5	- 1	0	0	0	0	3	(_	0	0
	0	4	3.48	8		0	0	0	0) 3	31.0	33	14	12	- 1	4	9	(27	3	0
	4	3	3.36	20	17	0	0	- 1	-			79	43	34	6	7	15	(- 1	0
	2	- 1	1.89	4	4	0	0	0	0			21	-		-	- 1	4	(15	0	0
	3	2	3.91	15	15	0	0	0	0	7	76.0	80	39	33	5	5	16	(49	2	0
	5	2	4.02	- 11	9	0	0	- 1	-			70	29	28	8	- 1	14			0	- 1
	8	9	4.55	25	25	0	0	0	0	4	40. I	146	81	71	17	8	53	2	94	7	I
	0	0	0	- 1	- 1	0	0	0	-		3.0	0	0	0	0	0	0	(0	0
-NL	2	3	6.37	7	7	0	0	0	0	_		38	22	21	4	3	- 11	0		0	0
	8	7				- 1	- 1	- 1	0	12	21.0	113			-			•		9	0
-NL	2	6	3.93	13	13	0	0	0	0			66	30	29	8	3	24	_		- 1	0
	8	13	4.31	23	23	- 1	- 1	0	0			163	75	70	15	7	38	5	97	3	0
-NL	0	0	7.11	4	0	0	0	2	0	- 1	2.2	16	10	10	- 1	0	5	- 1	8	- 1	0
е	3	2	6.29	7	6	0	0	0	0) 3	34. I	47	28	24	6	0	- 11	1	18	2	- 1
00	6	10	5.33	24		2	- 1	0	0	13		170	88	78	19	3	41	5	86	2	2
е	0	- 1	5.79	3	3	0	0	0	0)	9.1	13	6	6	- 1	- 1	3	(- 11	0	0
00	3	5	3.74	29	7	0	0	- 1	0	8	34.1	82	36	35	5	3	23	2	69	4	0
00	5	1	2.65	60	0	0	0	7	2	. 8		75	31	25	9	3	19	- 1	71	4	0
е	- 1	0	0.00	- 1	0	0	0	0	0)	2.2	2	0	0	0	0	0	(0	0
			3.97			2	2	3													3
als	18	25	4.35	137	49	2		10	2	40	9.2	447	217	198	46	15	123	12	291	12	2
	Δ٧	'G	G	ΔB	R	н	2B	3B	HR	RBI	SAC	SF	HRP	BB	IRR	so	SB	CS .	GIDP	OBP	SLG
)								1													.333
)					-	_	-	'n	-	-	-	-	-	-	-	-	-	-	-		.105
)			4			_	-	-	Ô		_	-	-	-	-	-	-	-	-		.000
				-	-	-	-	-	•	-	-	-	-	-	-	-	-	-	-		.283
_					-		-	-		-	- 7	-	•	•	•		-	-	-		.241
					- î	-	-	-	-	_	- i	-	-	-	-	-	-	-	-		.333
					9		0	2	Ť	9	- 8	0	0	0	0	25	0	0	0		.246
	D-NL DO DO DO Eals cals	A 2 2 3 5 8 0 0 0 1 2 8 0 0 0 6 6 0 0 0 0 5 6 0 1 1 1 1 1 1 1 1 1 1 1 1 1 1 1 1 1 1	A 3 2 1 1 3 3 2 2 1 1 3 3 2 2 1 1 3 1 3 1	4 3 3.36 2 1 1.89 3 2 3.91 5 2 4.02 8 9 4.55 0 0 0 0-NL 2 3 6.37 8 13 4.31 0-NL 0 0 7.11 0 0 7.11 0 0 1 5.33 0 0 1 5.33 0 0 1 5.33 0 1 0 1.55 0 1 0 0.00 0 1 5.33 0 1 0 1 5.33 0 1 1 0 0.00 0 1 5.33 0 1 1 0 0.00 0 1 5 1 2.65 0 1 0 1.05 0 1 1.05 0 1 1.05 0 1 1.05 0 1 1.05 0 1.05 0 1.05 0 1.05 0 1.05 0 1.05 0 1.05 0 1.05 0 1.05 0 1.05 0 1.05 0 1.05 0 0 1.05 0 0 0 4 0 0 0 1.72 0 0 0 0 4 0 0 0 1.72 0 0 0 0 1.72 0 0 0 0 1.72 0 0 0 0 1.72 0 0 0 0 0 0 0 0 0 0 0 0 0 0 0 0 0 0 0	4 3 3.36 20 2 1 1.89 4 3 2 3.91 15 5 2 4.02 11 8 9 4.55 25 0 0 0 0 1 0-NL 2 3 6.37 7 8 7 3.35 19 0-NL 2 6 3.93 13 8 13 4.31 23 0-NL 0 0 7.11 4 2 3 2 6.29 7 0 6 10 5.33 24 2 6.29 7 0 6 10 5.33 24 2 6.29 7 0 6 10 5.33 24 2 6.29 7 0 6 10 5.33 24 2 6.29 7 0 6 10 5.33 24 2 6.29 7 0 7 10 5 12 19 1 10 105 12 19 0 .000 4 3 0 .105 12 19 0 .000 4 3 0 .000 4 3 0 .000 4 3 0 .000 4 3 0 .000 4 3 0 .000 4 3 0 .000 4 3 0 .000 4 3 0 .000 4 3 0 .000 4 3 0 .000 177 2 6 46 0 .177 2 6 46 0 .177 2 6 46 0 .177 2 6 46 0 .177 2 6 46 0 .177 2 6 46 0 .177 2 6 46 0 .177 2 6 46 0 .177 2 6 46 0 .177 2 6 46 0 .177 2 6 46 0 .177 2 6 46	4 3 3.36 20 17 2 1 1.89 4 3 2 3.91 15 15 5 2 4.02 11 9 8 9 4.55 25 25 0 0 0 1 1 0-NL 2 3 6.37 7 7 7 8 7 3.35 19 18 0-NL 0 0 7.11 4 0 0 7.11 4 0 0 6 10 5.33 24 22 0 0 1 5.79 3 0 0 5 1 2.65 60 0 0 1 2 0 0 0 0 0 0 1 2 0 0 0 0 0 0 0 0 0 0 0 0 0 0 0 0 0 0 0	4 3 3.36 20 17 0 2 1 1.89 4 4 0 3 2 3.91 15 15 5 2 4.02 11 9 0 5 2 4.02 11 9 0 0 0 0 1 1 9 0 0 1 1 7 7 0 0 0 0 0 1 1 0 0 0 0 1 1 0 0 0 0 1 1 0 0 0 0 1 1 0 0 0 0 1 1 0 0 0 0 1 1 0 0 0 0 1 1 0 0 0 0 1 1 0 0 0 0 1 1 0 0 0 0 1 1 0 0 0 0 1 1 0 0 0 0 1 1 0 0 0 0 1 1 0 0 0 0 1 0 1	4 3 3.36 20 17 0 0 0 2 1 1.89 4 4 0 0 0 3 2 3.91 15 15 0 0 5 2 4.02 11 9 0 0 5 2 4.02 11 9 0 0 0 0 1 1 0 0 0 0 1 1 0 0 0 0 1 1 0 0 0 0 1 1 0 0 0 0 1 1 0 0 0 0 1 1 0 0 0 0 1 1 0 0 0 0 1 1 0 0 0 0 0 1 1 0 0 0 0 0 1 1 0 0 0 0 0 1 1 0 0 0 0 0 1 1 0 0 0 0 0 0	4 3 3.36 20 17 0 0 1 2 1 1.89 4 4 0 0 0 0 0 0 0 0 0 0 0 0 0 0 0 0 0	4 3 3.36 20 17 0 0 1 0 1 0 0 1 0 0 1 0 0 1 0 0 0 1 0	4 3 3.36 20 17 0 0 1 0 1 0 1 0 1 1 0 1 1 1 1 1 1 1	4 3 3.36 20 17 0 0 1 0 91.0 2 1 1.89 4 4 0 0 0 0 0 76.0 3 2 3.91 15 15 0 0 0 0 0 76.0 5 2 4.02 11 9 0 0 1 0 0 62.2 8 9 4.55 25 25 0 0 0 0 0 140.1 0 0 0 1 1 0 0 0 0 0 3.0 0-NL 2 3 6.37 7 7 7 0 0 0 0 0 0 29.2 8 7 3.35 19 18 1 1 1 0 02.0 0-NL 2 6 3.93 13 13 0 0 0 0 0 66.1 8 13 4.31 23 23 1 1 0 0 0 0 66.1 0 NL 0 0 7.11 4 0 0 0 0 2 0 146.1 0 NL 0 0 7.11 4 0 0 0 0 2 0 146.1 0 0 1 5.79 3 3 0 0 0 0 0 34.1 0 0 1 5.79 3 3 0 0 0 0 0 131.2 0 0 3 5 3.74 29 7 0 0 0 1 0 84.1 0 0 5 1 2.65 60 0 0 0 0 7 2 85.0 0 1 5.79 3 3 0 0 0 0 0 2.2 0 1 2.2 0 1 2 2 3 0 741.2 0 1 3 1 2 1 1 1 0 2 409.2 0 1 6 7 12 0 2 0 1 0 0 0 0 0 0 0 0 0 0 0 0 0 0	4 3 3.36 20 17 0 0 1 0 91.0 79 2 1 1.89 4 4 0 0 0 0 0 19.0 170 3 2 1 189 4 4 0 0 0 0 0 19.0 170 3 2 3.91 15 15 15 0 0 0 0 0 0 76.0 80 5 2 4.02 11 9 0 0 1 0 62.2 70 8 9 4.55 25 25 0 0 0 0 140.1 146 0 0 0 1 1 0 0 0 0 0 2.2 38 0-NL 2 3 6.37 7 7 7 0 0 0 0 0 2.2 38 0-NL 2 3 6.37 17 18 1 1 1 0 121.0 113 0-NL 0 3 3.35 19 18 1 1 1 0 121.0 113 0-NL 0 6 1.3 3 13 0 0 0 0 0 6.1 6.1 66 8 13 4.31 23 23 1 1 1 0 0 0 0 0 146.1 163 0-NL 0 0 7.11 4 0 0 0 2 0 146.1 163 0-NL 0 0 7.11 4 0 0 0 0 0 0 146.1 163 0-NL 0 0 7.11 4 0 0 0 0 0 0 146.1 163 0-NL 0 0 7.11 4 0 0 0 0 0 0 0 34.1 47 0-0 6 10 5.33 24 22 2 1 1 0 0 131.2 170 0-0 3 5 3.74 29 7 0 0 0 1 0 84.1 82 0-0 3 5 3.74 29 7 0 0 1 0 0 84.1 82 0-0 5 1 2.65 60 0 0 0 0 0 7 2 85.0 75 0-1 1 2 5 5 60 0 0 0 0 0 7 2 85.0 75 0-1 167 7 12 0 2 2 1 10 2 409.2 447	4 3 3.36 20 17 0 0 1 0 91.0 79 43 2 1 1.89 4 4 0 0 0 0 0 19.0 79 43 3 2 3.91 15 15 0 0 0 0 0 76.0 80 39 5 2 4.02 11 9 0 0 1 0 0 62.2 70 29 8 9 4.55 25 25 0 0 0 0 0 140.1 146 81 0 0 0 1 1 0 0 0 0 0 3.0 0 0 0 1 1 0 0 0 0 0 0 3.0 0 0 0 1 1 1 0 0 0 0 0 0 29.2 38 22 0 0 1 1 1 0 0 0 0 0 0 29.2 38 22 0 0 1 3 3 5 19 18 1 1 1 1 0 121.0 113 49 0 0 1 1 1 0 0 0 0 0 0 46.1 66 30 0 0 1 1 0 0 0 0 0 146.1 163 75 0 0 0 1 1 0 0 0 0 0 146.1 163 75 0 0 0 0 1 0 0 0 146.1 163 75 0 0 0 0 0 0 0 0 0 0 14.0 170 88 0 0 0 0 0 0 0 0 0 0 131.2 170 88 0 0 0 0 0 0 0 0 0 131.2 170 88 0 0 0 0 0 0 0 0 0 0 131.2 170 88 0 0 0 0 0 0 0 0 0 0 131.2 170 88 0 0 0 0 0 0 0 0 0 0 0 0 131.2 170 88 0 0 0 0 0 0 0 0 0 0 0 0 0 0 0 0 0 0	4 3 3.36 20 17 0 0 1 0 1 0 91.0 79 43 34 22 1 1.89 4 4 0 0 0 0 0 19.0 21 8 4 3 34 34 35 2 1.89 4 4 0 0 0 0 0 0 19.0 21 8 4 3 34 35 2 1.89 4 1 1 1 1 0 1 1 1 1 0 1 1 1 1 1 1 1 1 1	4 3 3.36 20 17 0 0 0 1 0 91.0 79 43 34 6 2 1 1.89 4 4 0 0 0 0 0 19.0 21 8 4 0 0 3 3 2 3.91 15 15 15 0 0 0 0 0 19.0 21 8 3 3 3 3 3 5 5 2 4.02 11 9 0 0 0 1 0 0 62.2 70 29 28 8 8 9 4.55 25 25 0 0 0 0 0 0 140.1 146 81 71 17 0 0 0 0 0 0 140.1 146 81 71 17 0 0 0 0 0 0 0 140.1 146 81 71 17 0 0 0 0 0 0 0 0 0 0 0 0 0 0 0 0	4 3 3 3.36 20 17 0 0 1 0 1 0 91.0 79 43 34 6 7 2 1 1.89 4 4 0 0 0 0 0 19.0 21 8 4 0 1 1 3 2 3.91 15 15 0 0 0 0 0 10.0 21 8 3 3 3 5 5 5 2 4.02 11 9 0 0 1 0 1 0 62.2 70 29 28 8 1 8 8 9 4.55 25 25 25 0 0 0 0 140.1 146 81 71 17 8 8 0 0 1 1 1 0 0 0 0 0 1 3.0 0 0 0 0 0 0 0 0 0 0 0 0 0 0 0 0 0 0	4 3 3 3.36 20 17 0 0 1 0 91.0 79 43 34 6 7 15 2 1 1.89 4 4 4 0 0 0 0 19.0 19.0 21 8 4 0 1 4 3 2 3 1.89 4 4 4 0 0 0 0 19.0 19.0 21 8 4 0 1 4 3 2 2 3.91 15 15 0 0 0 0 76.0 80 39 33 5 5 16 5 2 4.02 11 9 0 0 1 0 62.2 70 29 28 8 1 14 8 9 4.55 25 25 25 0 0 0 140.1 146 81 71 17 8 53 0 0 0 1 1 0 0 0 0 0 140.1 146 81 71 17 8 53 0 0 0 0 1 1 0 0 0 0 0 29.2 38 22 21 4 3 11 8 7 3.35 19 18 1 1 1 0 121.0 113 49 45 8 3 27 0 0 1 3.93 13 13 0 0 0 0 66.1 66 30 29 8 3 3 24 2 8 13 4.31 23 23 1 1 1 0 0 146.1 163 75 70 15 7 38 0 0 1 1.1 4 0 0 0 0 2 0 146.1 163 75 70 15 7 38 0 0 1 1 1 4 0 0 0 0 2 0 12.2 16 10 10 1 0 1 0 5 0 3 2 6.29 7 6 0 0 0 0 34.1 47 28 24 6 0 11 0 0 0 1 5.33 24 22 2 2 1 0 0 131.2 170 88 78 19 3 41 0 0 0 1 5.79 3 3 0 0 0 0 9.1 13 6 6 1 1 1 3 0 0 3 5 3.74 29 7 0 0 1 0 0 84.1 82 36 35 5 3 23 0 0 3 5 3.74 29 7 0 0 1 0 0 84.1 82 36 35 5 3 23 0 0 3 5 3.74 29 7 0 0 1 0 0 84.1 82 36 35 5 3 23 0 0 3 5 3.74 29 7 0 0 1 0 0 84.1 82 36 35 5 3 23 0 0 3 5 3.74 29 7 0 0 1 0 0 84.1 82 36 35 5 3 23 0 0 5 1 2.65 60 0 0 0 0 0 7 2 2 85.0 75 31 25 9 3 193 0 1 3 5 3.74 29 7 0 0 1 0 0 84.1 82 36 35 5 3 23 0 0 5 1 2.65 60 0 0 0 0 0 2 2 2 2 0 0 0 0 0 0 0 0 0 0	4 3 3 3.36 20 17 0 0 1 0 91.0 79 43 34 6 7 15 0 0 2 1 1 189 4 4 0 0 0 0 0 19.0 21 8 4 0 1 4 0 1 4 0 0 5 3 2 3.91 15 15 0 0 0 0 0 76.0 80 39 33 5 5 16 6 0 5 2 4.02 11 9 0 0 0 1 0 62.2 70 29 28 8 1 144 0 0 0 0 0 0 140.1 146 81 71 17 8 53 2 0 0 0 0 1 1 0 0 0 0 0 140.1 146 81 71 17 8 53 2 0 0 0 0 1 1 0 0 0 0 0 0 0 0 0 0 0 0 0	4 3 3 3.36 20 17 0 0 0 1 0 91.0 79 43 34 6 7 15 0 84 2 1 1.89 4 4 4 0 0 0 0 19.0 19.0 21 8 4 0 1 4 0 15 3 2 3.91 15 15 0 0 0 0 76.0 80 39 33 5 5 16 0 49 5 2 4.02 11 9 0 0 0 1 0 62.2 70 29 28 8 1 14 0 46 8 9 4.55 25 25 0 0 0 0 140.1 146 81 71 17 8 53 2 94 0 0 0 1 1 0 0 0 0 0 140.1 146 81 71 17 8 53 2 94 0 0 0 0 1 1 0 0 0 0 0 2 0 140.1 146 81 71 17 8 53 2 94 0 0 0 0 1 1 1 0 0 0 0 0 29.2 38 22 21 4 3 11 0 21 0 0 0 0 1 1 0 0 0 0 0 29.2 38 22 21 4 3 11 0 21 8 7 3.35 19 18 1 1 1 0 121.0 113 49 45 8 3 27 0 69 0 0 1 1 1 0 0 0 0 0 66.1 66 30 29 8 3 3 27 0 69 0 0 1 1 1 0 0 0 146.1 163 75 70 15 7 38 5 97 0 0 0 7.11 4 0 0 0 0 2 0 146.1 163 75 70 15 7 38 5 97 0 0 0 7.11 4 0 0 0 0 2 0 12.2 16 10 10 1 0 1 0 5 1 8 0 0 0 0 1 1 1 0 0 0 134.1 47 28 24 6 0 11 1 18 0 0 0 3 5 3.74 29 7 0 0 0 1 0 0 131.2 170 88 78 19 3 41 5 86 0 0 1 5.79 3 3 0 0 0 0 0 0 13 1.2 170 88 78 19 3 41 5 86 0 0 1 5.79 3 3 0 0 0 0 0 9.1 1 3 6 6 1 1 1 3 0 1 1 1 0 0 3 5 3.74 29 7 0 0 0 1 0 84.1 82 36 35 5 3 23 2 69 0 0 5 1 2.65 60 0 0 0 0 0 7 2 85.0 75 31 25 9 3 19 1 7 1 1 1 1 1 1 1 1 1 1 1 1 1 1 1 1	4 3 3 3.36 20 17 0 0 1 0 1 0 91.0 79 43 34 6 7 15 0 84 1 2 1 1.89 4 4 0 0 0 0 1 0 91.0 79 43 34 6 7 15 0 84 1 3 2 1 1.89 4 4 0 0 0 0 0 19.0 21 8 4 0 1 4 0 15 0 15 0 3 3 2 3.91 15 15 0 0 0 0 0 76.0 80 39 33 5 5 16 0 49 2 5 2 4.02 11 9 0 0 0 1 0 0 62.2 70 29 28 8 1 1 14 0 46 0 46 0 8 9 4.55 25 25 25 0 0 0 0 0 140.1 146 81 71 17 8 53 2 94 7 0 0 0 0 1 1 0 0 0 0 0 0 0 0 0 0 0 0 0

(RUSIN, continued)

	RUSIN' CAREER POSTSEASON RECORD																					
Year Series	Team	Орр	W	L	ERA	G	GS	CG	SHO	GF	SV	IP	Н	R	ER	HR	НВ	ВВ	IBB	so	WP	ВК
2017 NLWC	COL	ARI	0	0	0.00	- 1	0	0	0	0	0	2.1	2	0	0	0	0	2	- 1	3	0	0
Postseason T	otals		0	0	0.00	- 1	0	0	0	0	0	2.1	2	0	0	0	0	2		3	0	0

	RU	SIN	'S CA	RE	ER F	IELD	NIC	G		
Pos.	G	GS	INN	TC	РО	Α	Е	DP	PCT	_
P	137	49	409.2	101	22	77	2	9	.980	

RUSIN'S CAREER TRANSACTIONS

- 2009: Selected by Chicago-NL in the fourth round of the First-Year Player Draft.
- 2014: Acquired off waivers by Colorado, Sept. 27.
- 2016: Placed on the 15-day disabled list (strained left shoulder), June 14; sent to Minors for rehabilitation (Albuquerque), July 14; reinstated, July 27.
- 2017: Placed on the 10-day disabled list (strained right oblique), April 2, retroactive to March 30; sent to Minors for rehabilitation (Albuquerque), April 6; reinstated, April 9.

HOME	RUNS (I)
Date Op	p. Pitcher
7/30/15 at S	TL Carlos Martinez

COMPLETE GAMES (2)											
Date	Орр.	Runs Allowed									
8/16/15	SD	0									
9/3/15	SF	3									

ANTONIO SENZATELA

Right-Handed Pitcher



: 6-1 **Wt**: 230 **B/T**: R/R

Opening Day Age: 23

Born: Jan. 21, 1995 in Valencia, Ven.

Major League Service: 1.000 Contract: Through 2018

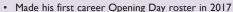
Obtained: Signed as a non-drafted

International free agent,

July 8, 2011

Pronunciation: sehn-zuh-TEH-la

CAREER HIGHLIGHTS



- Named National League Rookie of the Month for April 2017, went 3-1, 2.81 ERA (32.0 IP, 10 ER)
- In 2015, was named the High-A California League Pitcher of the Year, received Mid-Season All-Star and Post-Season All-Star recognition at High-A Modesto, and was named a High Class A All-Star by Baseball America
- Named a MiLB.com Organization All-Star in 2014 and 2015

MAJOR LEAGUE DEBUT

4/6/17 at MII

FIRST ML WIN

4/11/17 vs SD

2017: Made his first career Opening Day roster and made his Major League debut on April 6 vs. Milwaukee Brewers at Miller Park.

- Went 10-5 with a 4.68 (134.2 IP, 70 ER) across 20 starts and 16 relief appearances ... his 102 strikeouts the 11th-most by a Rockies rookie in a single season.
- As a starter, went 10-5 with a 5.03 ERA (111.0 IP, 62 ER) with 39 walks and 79 strikeouts.
- National League Rookie of the Month for April, after going 3-1 with a 2.81 ERA (32.0 IP, 10 ER) in five starts
 ... finished the month first among Major League rookie starting pitchers in ERA and innings pitched, tied for
 first in wins and tied for fourth in strikeouts.
- Pitched seven innings in three consecutive starts from April 11-22, becoming the first Rockies pitcher since Jhoulys Chacin in 2013 (four starts) to accomplish the feat.
- · Pitched eight shutout innings May 26 vs. St. Louis, allowing five hits with no walks and three strikeouts.
- Moved to the bullpen for the month of September ... as a reliever, received no decisions and recorded a 3.04 ERA (23.2 IP, 8 ER) with eight walks and 23 strikeouts in 16 appearances.
- His 10 wins were tied for third-most among Major League rookie pitchers (also: Parker Bridwell, Los Angeles-AL) ... ranked first among rookies with a .667 winning percentage.

2016: Went 4-1 with a 1.82 ERA (34.2 IP, 7 ER) for Double-A Hartford across seven starts, spending much of the year on the disabled list.

- On seven-day disabled list from April 17 to May 23 and again from June 22 through the rest of the season with a right shoulder strain ... pitched two times in the month of April, two times in May and three times in June.
- Was 2-0 with an 0.60 ERA (15.0 IP, 1 ER) in three June starts ... made his final start on June 15, allowing one
 hit with two walks and four strikeouts over four innings.

2015: Went 9-9 with a 2.51 ERA (154.0 IP, 43 ER) across 26 starts for High-A Modesto and was named the California League's Pitcher of the Year.

- Named a Mid-Season All-Star after going 4-3 with a 2.36 ERA (72.1 IP, 19 ER) over 13 first-half starts ... named
 a Post-Season All-Star after going 5-6 with a 2.64 ERA (81.2 IP, 24 ER) in the second half.
- Pitched a season-high eight innings in two consecutive starts, July 18 vs. Lake Elsinore and July 24 at Visalia.

2014: Started 26 games for Low-A Asheville in his third professional season, going 15-2 with a 3.11 ERA (144.2 IP, 50 ER).

- Led the South Atlantic League with 15 wins.
- Went 8-1 with a 1.84 ERA (73.1 IP, 15 ER) in 13 second-half starts.
- · Named MiLB.com Organization All-Star and was ranked the eighth-best prospect in the Rockies organization



(SENZATELA, continued)

by Baseball America.

2013: Began the season with the Dominican Summer League Rockies before joining Short-Season Tri-City July 21.

- Went 6-1 with a 1.76 ERA (51.0 IP, 10 ER), 32 hits, one home run, three walks and 46 strikeouts for the DSL Rockies, including a 4-0 record at home with a 1.07 ERA (33.2 IP, 4 ER), 18 hits, one walk and 32 strikeouts.
- Went 2-4 with a 3.83 ERA (42.1 IP, 18 ER) with 48 hits, one home run, 13 walks and 20 strikeouts in eight starts for Tri-City.

2012: Made his professional debut with the DSL Rockies and made 12 starts and one relief appearance.

• Went 5-2 with a team-leading 0.72 ERA (62.2 IP, 5 ER) with 40 hits, 14 walks and 35 strikeouts.

PERSONAL: Antonio Rondon Senzatela ... resides in Valencia, Venezuela in the offseason.

- Son of Antonio Senzatela and Nidya Yusbelis Rondon ... his mother, Nidya, passed away due to cancer in July 2016 ... has two older sisters, María and Yesica, and one younger sister, Antonella
- · Married to Vanessa Carolina Garcia Iraci and together they have a son, Thiago Antonio Senzatela Garcia.
- · Attended school at Alonso Díaz Moreno and Virgen de las Nieves, both located in Valenica, Ven.
- · Began playing baseball at the age of four as a third baseman and was moved to the mound at the age of 15
- Twitter handle is @asenzatela32

HIGHS A	AND LOWS
Most IP	8.0, May 26 vs. STL
Low-hit CG	None
Runs	9, June 22 vs. ARI
ER	9, June 22 vs. ARI
Hits	9, Aug. 23 at KC
HRs	3, June 16 vs. SF
Walks	4, May 20 at CIN
Strikeouts	
10+ Strikeout Games	None
Win Streak	4, May 3-26
	2, July 24-End of seasor

	SENZATELA'S CAREER RECORD																				
Year	Team	W	L	ERA	G	GS	CG	SHO	GF	SV	IP	Н	R	ER	HR	HB	BB	IBB	SO	WP	BK
2012	DSL Rockies	5	2	0.72	13	12	0	0	0	0	62.2	40	10	5	0	- 1	14	0	35	3	0
2013	DSL Rockies	6	- 1	1.76	8	8	- 1	0	0	0	51.0	32	14	10	- 1	7	3	0	46	5	0
2013	Tri-City	2	4	3.83	8	8	0	0	0	0	42.1	48	23	18	- 1	3	13	0	20	3	0
2014	Asheville	15	2	3.11	26	26	0	0	0	0	144.2	134	61	50	- 11	5	36	0	89	6	2
2015	Modesto	9	9	2.51	26	26	- 1	0	0	0	154.0	131	53	43	10	8	33	0	143	8	0
2016	Hartford	4	1	1.82	7	7	0	0	0	0	34.2	27	8	7	- 1	2	9	0	27	- 1	0
2017	Albuquerque	0	0	2.70	- 1	- 1	0	0	0	0	3.1	4	- 1	- 1	0	0	- 1	0	2	0	0
	COLORADO	10	5	4.68	36	20	0	0	3	0	134.2	128	72	70	18	4	47	- 1	102	- 1	2
Minor	r League Totals	41	19	2.45	89	88	2	0	0	0	492.2	416	170	134	24	26	109	0	362	26	2
Major	League Totals	10	5	4.68	36	20	0	0	3	0	134.2	128	72	70	18	4	47	ı	102	- 1	2

Year Team	AVG	G	AB	R	Н	2B	3B	HR	RBI	SAC	SF	HBP	BB	IBB	SO	SB	CS	GIDP	OBP SLG
2017 COLORADO	.125	36	32	- 1	4	- 1	0	0	5	7	0	0	0	0	20	0	0	0	.125 .156
Major League Totals	.125	36	32	- 1	4	1_	0	0	5	7	0	0	0	0	20	0	0	0	.125 .156

5	ENZ	ÆΠ	ELA	'S C	AREE	R FIE	LDIN	١G

POS.	G	GS	INN	TC	PO	Α	Е	DP	PCT
P	36	20	134.2	34	9	24	- 1	2	.971

SENZATELA'S CAREER TRANSACTIONS

- 2011: Signed as a non-drafted international free agent, July 8.

CAREER AWARDS

National League Rookie of the Month

April, 2017



BRYAN SHAW

Right-Handed Pitcher





CAREER HIGHLIGHTS

- · Since making his debut in 2011, his 475 relief appearances rank third in the Major Leagues
- Has made at least 70 appearances in five consecutive seasons ... since 2013, his 378 appearances
 are the most in the Majors
- Has made 19 career postseason appearances, going 2-1 with a 2.45 ERA (22.0 IP, 6 ER)
- Has recorded 98 holds since 2014, tied for the second-most in MLB

MAJOR LEAGUE DEBUT

6/10/11 with ARI vs. FLA

FIRST ML WIN

8/16/11 with ARI at PHI

FIRST ML SAVE

4/8/12 with ARI vs. SF

2017: Tied for the Major League lead with 79 relief appearances, his fifth straight season with at least 70 appearances.

- Finished the season with 378 career regular season relief appearances with the Cleveland Indians, the secondmost relief appearances in franchise history ... became the only Indians pitcher to surpass the 70-game mark
 in five seasons in franchise history.
- Among American League relievers, finished first in games, seventh in relief innings (76.2) and fourth in holds (26) ... was tied for 13th among all American League pitchers with 18 double plays induced, the most among MLB relievers.
- Set career highs in innings pitched (76.2) and saves (three) and tied his career high with 73 strikeouts.
- · Recorded his 400th appearance and the win in the Indians Home Opener, April 11 vs. Chicago-AL.
- · Allowed a run in 24 of 79 outings and did not allow an earned run in 59 of his appearances.
- Limited opposing hitters to a .270 batting average (40-for-148) with runners on base, a .290 average (20-for-69) with runners in scoring position and a .161 average (9-for-56) when leading off an inning.
- Held left-handed hitters to a .234 batting average and a .586 OPS.
- Induced opposing left-handed batters to ground into seven double plays in 29 opportunities (24.1%), the highest percentage among 39 qualified relief pitchers in MLB.
- In three postseason appearances, allowed one run in six innings pitched (1.50 ERA), with no walks and five strikeouts.

2016: Went 2-5 with one save and a 3.24 ERA (66.2 IP, 24 ER) in an American League-leading 75 appearances.

- · Became the first Indians reliever in franchise history to amass at least 70 appearances in four seasons.
- Finished tied for seventh in the American League with a club-high 25 holds.
- Recorded a career-best 9.3 strikeouts per nine innings.
- After posting a 9.64 ERA (9.1 IP, 10 ER) in his first eight appearances, recorded a 2.09 ERA from April 25 through the end of the season (60.1 IP, 14 ER).
- Allowed 13 of his 24 earned runs on the season in three outings (April 9, April 16, July 18) ... over his remaining 72 outings he recorded an ERA of 1.53 (64.2 IP, 11 ER).
- Posted a career-high 18-game scoreless streak from July 19-Aug. 31.
- Went a combined 2-1 with a 4.35 ERA (10.1 IP, 5 ER) in 11 relief appearances in the postseason ... allowed 14 hits with five walks and 12 strikeouts ... took the loss in Game 7 of the World Series against Chicago-NL.

2015: In 74 appearances, went 3-3 with two saves and a 2.95 ERA (64.0 IP, 21 ER).

- Finished seventh among American League relievers in holds (23) and tied for second in appearances, both the
 most on the club.
- Posted a 5.06 ERA (5.1 IP, 3 ER) over his first 10 regular season outings through April 28 ... recorded a 2.76 ERA (58.2 IP, 18 ER) over his final 64 games from April 30 through the end of the season.



SHAW, continued)

2014: In a career-high 80 relief appearances, went 5-5 with two saves and a 2.59 ERA (76.1 IP, 22 ER).

- Became the first Cleveland reliever to lead the American League in appearances since 1955 (Ray Narleski) and the club's first outright Major League leader in games pitched since Jim Bagby in 1920.
- His 80 appearances set the Indians club record for single-season relief games, breaking the 2005 mark of 79 set by Bobby Howry.
- Among American League relievers, finished tied for fifth in holds (24) and tied for fourth in relief innings pitched (76.1) ... also ranked sixth in first batter batting average against (.139, 10-for-72).
- In 29 appearances from Aug. I through the end of the season, recorded a 1.98 ERA (27.1 IP, 6 ER).

2013: In his first season with Cleveland, recorded a career-high seven wins with a 3.24 ERA (75.0 IP, 27 ER) across 70 appearances.

- Was 5-0 with one save, no runs allowed, two walks and 15 strikeouts in 13 September outings ... was the only
 pitcher in MLB with five wins in the month.
- in the American League, finished tied for seventh in relief innings, tied for 15th in games and tied for second in relief wins.
- From July 6 through the end of the season, recorded a 1.73 ERA (36.1 IP, 7 ER) across 35 games, 31 of them
 scoreless
- Made one appearance in the American League Wild Card Game against Tampa Bay, tossing 1.2 scoreless innings.

2012: In 64 relief appearances with Arizona, went 1-6 with two saves and a 3.49 ERA (59.1 IP, 23 ER).

- Earned his first career save on April 8 vs. San Francisco and his second career save on April 15 at Colorado.
- On Dec. 11, was traded from Arizona to Cleveland along with RHP Trevor Bauer and RHP Matt Albers in
 exchange for INF Lars Anderson, LHP Tony Sipp (from Cleveland) and Didi Gregorius (from Cincinnati) ... the
 three-team trade also sent OF Shin-Soo Choo, INF Jason Donald and cash from Cleveland to Cincinnati and
 OF Drew Stubbs from Cincinnati to Cleveland.

2011: Made his Major League debut on June 10 at Florida, pitching a scoreless inning.

- In two stints with Arizona, went I-0 with a career-best 2.54 ERA (28.1 IP, 8 ER) across 33 appearances.
- · Recorded his first Major League win on Aug. 16 at Philadelphia.
- Combined to go 4-1 with a 2.58 ERA (38.1 IP, 11 ER) and 16 saves with Double-A Mobile and Triple-A Reno.
- Appeared in all four NLDS games against Milwaukee and did not allow a hit or run in four innings pitched ...
 one of just three pitchers in Division Series history to make at least four hitless appearances (also: Jaret Wright
 with the Braves in 2003 and Franklin Morales with the Rockies in 2009).

2010: Made 33 appearances, including 13 starts, for Double-A Mobile, is last season as a starter.

- Was 2-6 with a 4.73 ERA (70.1 IP, 37 ER) in 13 starts ... transitioned to the bullpen in mid-June and went 2-3 with a 3.19 ERA (31.0 IP, 11 ER) in 20 relief appearances to end the season.
- Pitched for Scottsdale in the Arizona Fall League ... in nine relief appearances, went 0-1 with a 3.48 ERA.

2009: Spent the entire season with High-A Visalia, splitting time between starting and the bullpen.

Went 3-7 with a 4.53 ERA (87.1 IP, 44 ER) across 19 starts and posted a 5.40 ERA (20.0 IP, 12 ER) in 11 relief appearances.

2008: In his first professional season, split time between Rookie Level Missoula and Low-A South Bend.

In 21 appearances between the two stops, went 0-2 with a 5.22 ERA (39.2 IP, 23 ER), 13 walks and 33 strikeouts.

PERSONAL: Bryan Anthony Shaw ... married to Kristen, they reside in Arizona during the offseason.

- Graduated from Livermore High School in Livermore, Calif., the same high school as LHP Randy Johnson ...
 earned two varsity letters in baseball and football and one in basketball ... named All-East Bay Athletic League
 in 2005 in baseball and 2004 as a wide receiver in football.
- · Attended Long Beach State from 2006-08.
- · Enjoys video games and golf in his free time.

MAJOR LEAGUE LEADERS, GAMES PITCHED, 2013-17										
Pitcher	•									
I. Bryan Shaw	378									
2. Tony Watson	363									
3. Cody Allen	359									
4. Tyler Clippard	352									
5.Addison Reed	342									

2017 2.0, 4x, last: Sept. 20 at LAA	HIGHS AND LOWS	CAREER 2.1, 3x, last: Aug. 26, 2014 at CWS
None	Low-hit CG	None
3, 3x, last: Sept. 26 vs. MIN	Runs	5, April 9, 2016 at CWS
3, 3x, last: Sept. 26 vs. MIN	ER	5, April 9, 2016 at CWS
3, 6x, last: Sept. 26 vs. MIN	Hits	5, May 28, 2013 at CIN
		2, 2x, last: April 16, 2016 vs. NYM
2, 3x, last: July I at DET	Walks	
4, 2x, last: Aug. 17 at MIN	Strikeouts	4, 5x, last: Aug. 17, 2017 at MIN
None	10+ Strikeout Games	None
2, July 22-26	Win Streak	6, Sept. 4, 2013-April 23, 2014
2, 3x, last: July 30-Sept. 26	Losing Streak	6, May 29, 2012-July 4, 2013

	SHAW'S CAREER RECORD																				
Year	Team	w	L	ERA	G	GS	CG	SHO	GF	sv	IP	н	R	ER	HR	НВ	ВВ	IBB	so	WP	вк
2008	Missoula	0	- 1	6.75	10	0	0	0	5	2	17.1	24	19	13	2	4	7	0	17	4	0
	South Bend	0	- 1	4.03	- 11	0	0	0	4	0	22.1	18	12	10	0	- 1	6	0	16	- 1	0
2009	Visalia	3	7	4.70	30	19	0	0	2	0	107.1	96	65	56	7	- 11	40	- 1	95	- 11	0
2010	Mobile	4	9	4.26	33	13	0	0	9	2	101.1	102	57	48	4	10	43	3	75	- 11	0
2011	Mobile	3	- 1	0.87	15	0	0	0	14	7	20.2	15	5	2	- 1	0	8	0	15	0	0
	Reno	- 1	0	4.58	16	0	0	0	12	9	17.2	14	9	9	4	2	4	0	15	2	0
	ARIZONA	- 1	0	2.54	33	0	0	0	8	0	28.1	30	9	8	2	4	8	- 1	24	- 1	0
2012	Reno	0	0	2.25	8	0	0	0	4	2	8.0	6	2	2	0	0	2	0	10	- 1	0
	ARIZONA	- 1	6	3.49	64	0	0	0	19	2	59.1	60	29	23	4	2	24	3	41	4	- 1
2013	CLEVELAND	7	3	3.24	70	0	0	0	-11	- 1	75.0	60	31	27	4	4	28	2	73	5	0
2014	CLEVELAND	5	5	2.59	80	0	0	0	16	2	76.1	61	26	22	6	2	22	4	64	4	- 1
2015	CLEVELAND	3	3	2.95	74	0	0	0	19	2	64.0	59	24	21	8	- 1	19	- 1	54	3	0
2016	CLEVELAND	2	5	3.24	75	0	0	0	9	- 1	66.2	56	26	24	8	- 1	28	3	69	2	0
2017	CLEVELAND	4	6	3.52	79	0	0	0	16	3	76.2	71	36	30	5	0	22	3	73	3	0
Minor	r League Totals	Ш	19	4.28	123	32	0	0	50	22	294.2	275	169	140	18	28	110	4	243	30	0
Major	League Totals	23	28	3.13	475	0	0	0	98	-11	446.1	397	181	155	37	14	151	17	398	22	2

	SHAW'S CAREER POSTSEASON RECORD																						
Year	Series	Team	Орр	W	L	ERA	G	GS	CG	SHO	GF	SV	IP	Н	R	ER	HR	НВ	ВВ	IBB	SO	WP	ВК
2011	NLDS	ARI	MIL	0	0	0.00	4	0	0	0	- 1	0	4.0	0	0	0	0	- 1	- 1	0	3	0	0
2013	ALWC	CLE	TB	0	0	0.00	-1	0	0	0	0	0	1.2	- 1	0	0	0	0	0	0	2	0	0
2016	ALDS	CLE	BOS	0	0	7.71	3	0	0	0	- 1	0	2,1	2	2	2	- 1	0	0	0	- 1	0	0
2016	ALCS	CLE	TOR	2	0	2.70	4	0	0	0	0	0	3.1	6	2	- 1	0	0	- 1	- 1	4	0	0
2016	WS	CLE	CHC	0	-1	3.86	4	0	0	0	0	0	4.2	6	3	2	0	0	4	2	7	- 1	0
2017	ALDS	CLE	NYY	0	0	1.50	3	0	0	0	0	0	6.0	4	- 1	- 1	- 1	0	0	0	5	0	0
Posts	eason T	otals		2	- 1	2.45	19	0	0	0	2	0	22.0	19	8	6	2	- 1	6	3	5	- 1	0

	SI	HA۱	N'S C	AR	EER	티티	_DI	NG		
Pos.	G	GS	INN	TC	РО	Α	Е	DP	PCT	_
P	475	0	446 I	87	30	51	6	3	931	_

SHAW'S CAREER TRANSACTIONS

- 2008: Selected by Arizona in the second round of the First-Year Player Draft.
- 2012: Acquired by Cleveland from Arizona along with RHP Matt Albers and RHP Trevor Bauer as part of a three-team trade with Cincinnati receiving OF Shin-Soo Choo, INF Jason Donald and cash and Arizona receiving INF Didi Gregorius, INF Lars Anderson and LHP Tony Sipp, Dec. 11.
- 2017: Signed by Colorado to a three-year contract as a Major League free agent, Dec. 15.



TREVOR STORY

Infielder



Opening Day Age: 25
Born: Nov. 15, 1992 in Irving, Texas
Major League Service: 2.000
Contract: Through 2018
Obtained: Selected in the first round (45th) of the 2011 First-Year

Player Draft

B/T: R/R

CAREER HIGHLIGHTS

- His 51 career home runs are the most by a shortstop through their first two seasons in MLB history
- · Only Rockies shortstop with 20 or more home runs in each of his first two Major League seasons
- His 27 home runs in 2016 were the most for a rookie shortstop in NL history and the second-most by any Rockies rookie in franchise history, behind Wilin Rosario's 28 home runs in 2012
- Hit 21 home runs prior to the 2016 All-Star break; tied for the most all-time by a National League rookie (Dave Kingman, 1972; Albert Pujols, 2001)
- Became the only player in MLB history to record six home runs in his team's first four games and the
 first player in history to record two games with multiple home runs within his first four career games

MAIOR LEAGUE DEBUT

4/4/16 at ARI

FIRST ML HIT

4/4/16 at ARI (home run, Zack Greinke)

FIRST ML HOME RUN

4/4/16 at ARI (Zack Greinke)

2017: Led all National League shortstops with 81 RBI ... second among NL shortstops with 23 home runs.

- His 11 defensive runs saved ranked second-most in MLB among shortstops, behind Andrelton Simmons ...
 ranked sixth among NL position players with 1.8 defensive WAR ... among NL shortstops ranked third in total
 chances (610), second in assists (408), second in double plays (101) and second in fielding percentage (.982).
- Batted .224 (57-for-255) with 11 doubles, 11 home runs and 35 RBI in 75 games in the first half ... in 70 games after the All-Star break, batted .254 (63-for-271) with 21 doubles, 13 home runs and 47 RBI.
- · Led the National League with 191 strikeouts, the most in franchise history.
- Recorded at least one hit in 20 of his last 23 starts of the season starting on Sept. 5, batting .293 (27-for-92) over that span with eight doubles, two triples, six home runs and 19 RBI.
- Career-long 10-game hitting streak from Sept. 9-19.
- · Recorded a career-high six RBI on Aug. 16 vs. Atlanta, along with his only multi-home run game of the season.
- First career grand slam on April 21 vs. San Francisco ... first career pinch-hit home run on June 16 vs. San Francisco.
- Made his first career postseason appearance in the NL Wild Card Game at Arizona and went 2-for-4 with two
 runs scored and a solo home run.

2016: Led all Major League rookies with 27 home runs and tied with 72 RBI in his rookie season, despite having his season cut short by a torn ligament in his left thumb.

- His 27 home runs were the most for a rookie shortstop in NL history and the second-most by any Rockies rookie in franchise history, behind Wilin Rosario's 28 home runs in 2012.
- · His 27 home runs led the National League prior to his injury ... ranked fifth in the NL with 72 RBI.
- Prior to his injury, led all MLB rookies in home runs, RBI, extra-base hits (52) and slugging percentage (.567) and tied for first in walks (35) ... ranked second in runs (67), total bases (211) and WAR (4.7), third in doubles (21) and fourth in hits (101).
- Named the NL Rookie of the Month for April after hitting 10 home runs and recording 20 RBI ... the 10 home runs in April were tied for the most in MLB history for a rookie (Jose Abreu, 2014) and were the most in NL history by a rookie.
- Won National League Player of the Week honors for the first week of the season (April 4-10) ... joined Fernando Valenzuela of the Los Angeles Dodgers as the only National League rookies to be named the Player of the Week for the first week of the season since the award's inception in 1974.



(STORY, continued)

- Was once again named the NL Player of the Week, for the week of July 18-24, after batting .478 (11-for-23) with 10 runs, one double, six home runs, 12 RBI, four walks and two stolen bases.
- Became the first player in Major League history to hit seven home runs over his first six Major League games and the first player, rookie or not, to hit seven home runs over his team's first six games of the season ... also became the first rookie to ever hit seven home runs over a six-game span at any point of a season.
- Hit a home run in four straight games to begin the season, tied for the longest streak in Major League history (Chris Davis, 2013; Nelson Cruz, 2011; Mark McGwire, 1998; Willie Mays, 1971) ... is the only Major League player in history to hit home runs in his first four career games.
- Became the first player since 1900 to hit at least four home runs in his first three Major League games ... also became the first player since 1900 whose first four hits in the Majors were all home runs.
- Recorded two home runs off Zack Greinke in his Opening Day debut, the sixth player to hit multiple home
 runs in his Major League debut (last: J.P. Arencibia, 2010 Blue Jays), the first NL player to do so ... was the first
 player in Major League history to hit two home runs in a Major League debut on Opening Day.

2015: Split the season between Double-A New Britain and Triple-A Albuquerque, where he made his Triple-A debut and played 61 games for the Isotopes ... added to the Rockies 40-man roster Nov. 20.

- Was a Baseball America Double-A All-Star and All-Star Futures Game selection for the first time.
- Began the year with New Britain and batted .281 (72-for-256) with 46 runs, 20 doubles, six triples, 10 home runs, 40 RBI, 35 walks and 73 strikeouts in 69 games.
- Was promoted to Triple-A Albuquerque June 30 and made his Triple-A debut July 1 ... played 61 games with Albuquerque, where he hit .277 (71-for-256) in 61 games ... hit eight home runs in July.
- · Invited to his first Major League Spring Training.

2014: Played in 108 games across three levels and batted .263 (104-for-396) with 69 runs, 26 doubles, eight triples, 14 home runs and 48 RBI.

- Began the year with High-A Modesto, where he played 50 games ... hit .332 (61-for-184) with 38 runs, 17 doubles, seven triples, five home runs and 28 RBI.
- Promoted to Double-A Tulsa June 27 and finished the season there ... played in 56 games with 43 starts at shortstop ... hit .200 (41-for-205) with 29 runs, eight doubles, one triple, nine home runs and 20 RBI.

2013: Played the entire season with High-A Modesto as their primary shortstop.

- Played in 125 games at short with 123 starts ... also played four games at third base.
- Was named the ninth-best Rockies prospect by Baseball America and also received "Best Defensive Infielder" and "Best Infield Arm" recognition.

2012: Started 84 games as the primary shortstop for Low-A Asheville.

- Led the Colorado system in doubles (43) and runs scored (96), and finished fifth in the South Atlantic League with 18 home runs.
- Named a South Atlantic League Post-Season All-Star and MiLB.com Organization All-Star.
- Baseball America ranked him as the third-best Rockies prospect.

2011: Made his professional debut with Rookie Level Casper.

- Was named the Pioneer League Player of the Week for the week of Aug. 15-22, after batting .320 (8-for-25) with
 eight runs, eight hits, 12 walks, three home runs, nine RBI, four walks and seven strikeouts.
- Was named the Pioneer League's top prospect following the season by Baseball America.

PERSONAL: Trevor John Story and his fianceé, Mallie, reside in the Dallas area during the offseason.

- Son of Ken and Teddie ... has an older brother, Tyler.
- Graduated from Irving High School in Irving, Texas ... committed to Louisiana State University before being drafted in 2011.
- · Enjoys playing golf in his free time.
- Played baseball as a kid with Josh Bell (Pirates) and played against his current teammate, Pat Valaika.
- Twitter handle is @Tstory2 ... Instagram is @trevv4.

2017	HIGHS AND LOWS	CAREER
3, 4x, last: Sept. 29 vs. LAD	Hits	4, July 23, 2016 vs. ATL
2, Aug. 16 vs. ATL	Home Runs	
6, Aug. 16 vs. ATL	RBI	6, Aug. 16, 2017 vs. ATL
10, Sept. 9-19	Hit Streak	
3, July 19 vs. SD	Runs	4, June 26, 2016 vs. ARI
2, 2x, last: Aug. 27 at ATL		
I, 3x, last: Sept. 29 vs. LAD	Triples	2, April 13, 2016 vs. SF
9, Aug. 16 vs. ATL		
3, April 4 at MIL		3, April 4, 2016 at MIL
4, 2x, last: July 18 vs. SD	Strikeouts	4, 4x, last: July 18, 2017 vs. SD
I, 7x, last: Sept. 24 at SD	Stolen Bases	
•		'

(STORY, continued)

						STO	RY'	S C	AR	EER	REC	CO	RD								
Year	Team	AVG	G	АВ	R	н	2B	3B	HR	RBI	SAC	SF	НВР	вв	IBB	so	SB	cs	GIDP	ОВР	SLG
2011	Casper	.268	47	179	37	48	8	2	6	28	- 1	2	2	26	0	41	13	- 1	2	.364	.436
2012	Asheville	.277	122	477	96	132	43	6	18	63	0	2	9	60	0	121	15	3	3	.367	.505
2013	Modesto	.233	130	497	71	116	34	5	12	65	4	- 1	7	45	0	183	23	- 1	2	.305	.394
2014	Tri-City	.286	2	7	2	2	- 1	0	0	0	0	0	0	- 1	0	3	0	0	0	.375	.429
	Modesto	.332	50	184	38	61	17	7	5	28	0	0	3	31	- 1	59	20	4	3	.436	.582
	Tulsa	.200	56	205	29	41	8	- 1	9	20	2	0	2	28	0	82	3	- 1	- 1	.302	.380
2015	New Britain	.281	69	256	46	72	20	6	10	40	0	4	5	35	2	73	15	2	0	.373	.523
	Albuquerque	.277	61	256	37	71	20	4	10	40	0	- 1	2	16	- 1	68	7	- 1	- 1	.324	.504
2016	COLORADO	.272	97	372	67	101	21	4	27	72	2	- 1	5	35	2	130	8	5	5	.341	.567
2017	COLORADO	.239	145	503	68	120	32	3	24	82	0	- 1	2	49	4	191	7	2	12	.308	.457
	Albuquerque	.273	4	- 11	2	3	0	0	- 1	2	0	0	0	2	0	3	- 1	0	0	.385	.545
Minor	League Totals	.264	541	2072	358	546	151	31	71	286	7	10	30	244	4	633	97	13	12	.348	.469
Major	League Totals	.253	242	875	135	221	53	7	51	154	2	2	7	84	4	321	15	7	17	.322	.504

				Sī	ГОІ	RY	'S	CA	RΕ	ER F	os	TSE/	450	ON R	REC	OR	D					
Year Series	Team	Орр.	AVG	G	AB	R	н	2B	3B	HR	RBI	SAC	SF	HBP	ВВ	IBB	so	SB	cs	GIDP	OBP	SLG
2017 NLWC	COL	ARI	.500	-1	4	2	2	0	0	- 1	- 1	0	0	0	0	0	0	0	0	0	.500	1.250
Postseason 1	otals		.500	Т	4	2	2	0	0			0	0	0	0	0	0	0	0	0	.500	1.250

STORY'S CAREER FIELDING										
POS.	G	GS	INN	TC	РО	Α	Е	DP	PCT	
SS	238	227	2008.I	1052	330	701	Ш	101	.982	

STORY'S CAREER TRANSACTIONS

- 2011: Selected by Colorado in the first round (45th) of the First-Year Player Draft.
- 2016: Placed on 15-day disabled list (torn ligament in left thumb), Aug. 2; reinstated from the disabled list, Oct. 3.
- 2017: Placed on the 10-day disabled list (strained left shoulder), May 11; sent to the Minors (Albuquerque) for rehabilitation, May 19; reinstated from the 10-day disabled list, May 23.

CAREER AWARDS	
National League Rookie of the Month	April, 2016
National League Player of the Week	4/10/16 7/24/16

MULTI-HOME RUN GAMES (5)									
No.	Date	Орр.	Pitcher(s)						
2	4/4/16	at ARI	Greinke						
2	4/8/16	SD	Rea/Buchter						
2	7/7/16	PHI	Morgan						
2	7/23/16	ATL	Wisler/Johnson						
2	8/16/17	ATL	Jackson/Fried						

	GRANI	D SLAMS	(1)
Date	Opp.	Inning	Pitcher
4/21/17	SF	4	Cueto

PIN	СН-НІТ	HOME	RUNS (I)
Date	Орр.	Inning	Pitcher
6/16/17	SF	6	Samardzija

RAIMEL TAPIA

Outfielder



Wt: 180 B/T: | /| Opening Day Age: 24

Born: Feb. 4, 1994 in San Pedro de Macoris, DR

Major League Service: 0.136 Contract: Through 2018

Obtained: Signed as a non-drafted international free agent,

Nov. 29, 2010 Pronunciation:

RYE-mel TAW-pea-uh

CAREER HIGHLIGHTS

- Appeared in 70 games with the Rockies in 2017 and batted .288 (46-for-160)
- Played in his second consecutive All-Star Futures Game in 2016, going 1-for-5 with two runs and two RBI, starting in left field
- Named a Mid-Season All-Star with Hartford in 2016, after batting .323 (137-for-424) with 34 RBI
- Added to the Rockies 40-man roster Nov. 20, 2015
- Starting left fielder for the World Team in the 2015 All-Star Futures Game, going 2-for-3 with a run scored
- Named a MiLB.com Organization All-Star every year, 2013-16
- Was named to the Arizona Fall League All-Prospect Team in 2015

MAJOR LEAGUE DEBUT

9/2/16 vs. ARI

FIRST ML HIT

9/2/16 vs. ARI (single, Zack Godly)

FIRST ML HOME RUN

6/30/17 at ARI (Robbie Ray)

2017: Appeared in 70 games across six stints with the Rockies, batting .288 (46-for-160) with two home runs, 16 RBI, eight walks and five stolen bases.

- Started the season 0-for-15 ... batted .315 (46-for-146) in 60 games after snapping the skid.
- Hit .400 (24-for-60) at Coors Field ... recorded at least one hit in 10 of 11 starts at home (.409, 18-for-44).
- Made 16 starts in right field, 14 in left field and one in center field ... hit .293 (36-for-123) with nine doubles, one triple, two home runs and II RBI as a starter.
- Batted .417 (5-for-12) with three doubles and three RBI in six games after his last recall on Sept. 7.
- · Made his first career postseason appearance in the NL Wild Card Game at Arizona on Oct. 4 ... recorded a base hit as a pinch-hitter.
- · Recorded a career-high three runs and four hits on June 14 at Pittsburgh.
- Recorded his first Major League home run on June 30 at Arizona off of Robbie Ray.
- · First career walk-off RBI on June 15 vs. San Francisco, a single off of Hunter Strickland.
- Played in 58 games for Triple-A Albuquerque and batted .369 (97-for-263) with 20 doubles, eight triples, two home runs and 30 RBI.

2016: Made his Major League debut as a pinch-hitter on Sept. 2 vs. Arizona and batted .263 (10-for-38) in 22 games with the Rockies after his recall.

- Recorded a single off Zack Godley for his first Major League hit in his first at-bat ... hit safely in his first four Major League games (7-for-15; .467), including a season-high three hits on Sept. 4 vs. Arizona.
- In six starts with Colorado, batted .272 (7-for-27) with two RBI.
- Split the season between Double-A Hartford and Triple-A Albuquerque ... promoted to Albuquerque on Aug. 9, where he hit .333 (31-for-93) with 13 runs, five doubles, four triples, 13 RBI, two walks and six stolen bases.
- · Named a Mid-season All-Star with Hartford after batting .323 (136-for-424) with 79 runs, 20 doubles, five triples, eight home runs and 34 RBI ... led the Yard Goats in runs (79), hits (137) and triples (5).
- Played in his second consecutive All-Star Futures Game, going 1-for-5 with two runs and two RBI, starting in left field.

2015: Named a Mid-season, Post-season and MiLB.com Organization All-Star after batting .305 (166for-544) with 74 runs, 24 doubles, nine triples, 12 home runs, 71 RBI and 26 stolen bases for High-A Modesto in the California League.

Set career highs in games played (131), hits (166), doubles (34), triples (9) and home runs (12).



(TAPIA, continued)

- Named the starting left fielder for the World Team in the 2015 All-Star Futures Game, and went 2-for-3 with a run scored.
- Named to the Arizona Fall League All-Prospect Team and an Arizona Fall League Rising Star after batting .330
 (29-for-88) with 14 runs, five doubles, two triples, one home run and eight RBI.

2014: Hit .326 (157-for-481) with 93 runs, 32 doubles, one triple, nine home runs, 72 RBI and 33 stolen bases for Asheville, earning Post-season All-Star and MiLB.com Organization All-Star honors.

· Ranked second in the South Atlantic League in runs, third in batting average and sixth in stolen bases.

2013: Was named the TOPPS Pioneer League Player of the Year after he hit a league-leading .357 (92-for-258) with 53 runs, 20 doubles, six triples, seven home runs and 47 RBI for Rookie Level Grand Junction.

- Was also named a Pioneer League Post-Season All-Star, MiLB.com Organization All-Star and a TOPPS Short-Season/Rookie All-Star.
- Led all Short-Season Minor Leaguers with 92 hits and was among the top 10 in runs, doubles, triples, slugging percentage (.562) and extra-base hits (33).

2012: Hit .316 (75-for-237) with 31 runs, nine doubles, one triple, 35 RBI and 13 stolen bases in 63 games with the Dominican Summer League Rockies.

 Hit .336 (41-for-122) with six doubles and 19 RBI in the first half of the season, and .296 (34-for-115) with three doubles and 16 RBI in the second half.

2011: In his first professional season, hit .262 (65-for-248) with 29 runs, six doubles, three triples, one home run, 35 RBI and 15 stolen bases for the Dominican Summer League Rockies.

· Led the club in at-bats and RBI and was second in games played.

PERSONAL: Raimel Antonio Tapia ... resides in San Pedro de Macoris, Dominican Republic during the offseason.

- Son of Rafael Tapia Sanatana and Mercedes Linarez ... is one of seven children, has three brothers and three sisters ... his older brothers, Rafael Tapia, Antonio Linarez and Jose Linarez, all played professional baseball but none are currently active players.
- · His brother Antonio runs a little league program in the Dominican Republic.
- In little league, Raimel wore the number 15, which is his favorite number.
- Twitter handle is @RaimelTapia ... Instagram is @raimeltapia.

2017	HIGHS AND LOWS	CAREER
4, June 14 at PIT	Hits	4, June 14, 2017 vs. PIT
I, 2x, last: July 3 vs. CIN	Home Runs	
2, 4x, last: Sept. 27 vs. MIA	RBI	2, 4x, last: Sept. 27, 2017 vs. MIA
5, June 14-18	Hit Streak	5, June 14-18, 2017
3, June 14 vs. PIT	Runs	3, June 14, 2017 at PIT
I, I2x, last: Oct. I vs. LAD	Doubles	I, I2x, last: Oct. I, 2017 vs. LAD
I, 2x, last: July 3 vs. CIN	Triples	
	Total Bases	
I, 8x, last: Aug. 6 vs. PHI	Walks	
3, 2x, last: Aug. 9 at CLE	Strikeouts	
	Stolen Bases	

	TAPIA'S CAREER RECORD																				
Year	Team	AVG	G	АВ	R	н	2B	3B	HR	RBI	SAC	SF	НВР	вв	IBB	so	SB	cs	GIDP	ОВР	SLG
2011	DSL Rockies	.262	67	248	29	65	6	3	- 1	35	5	- 1	2	26	- 1	41	15	8	4	.336	.323
2012	DSL Rockies	.316	63	237	31	75	9	- 1	0	35	3	4	8	20	0	35	13	- 11	2	.383	.363
2013	Grand Junction	.357	66	258	53	92	20	6	7	47	5	3	5	15	2	31	10	9	4	.399	.562
2014	Asheville	.326	122	481	93	157	32	- 1	9	72	8	4	-11	35	2	90	33	16	5	.382	.453
2015	Modesto	.305	131	544	74	166	34	9	12	71	7	13	5	24	3	105	26	10	6	.333	.467
2016	Hartford	.323	104	424	79	137	20	5	8	34	2	3	3	25	2	49	17	14	7	.363	.450
	Albuquerque	.346	24	104	14	36	5	5	0	14	0	3	- 1	2	0	12	6	3	2	.355	.490
	COLORADO	.263	22	38	4	10	0	0	0	3	0	-1	0	2	0	-11	3	0	0	.293	.263
2017	Albuquerque	.369	58	263	45	97	20	8	2	30	0	1	0	13	- 1	42	12	2	- 1	.397	.529
	COLORADO	.288	70	160	27	46	12	2	2	16	- 1	0	2	8	- 1	36	5	2	3	.329	.425
Minor	League Totals	.322	635	2559	418	825	146	38	39	338	30	32	35	160	113	405	132	73	31	.366	.455
Major	League Totals	.283	92	198	31	56	12	2	2	19		- 1	2	10		47	8	2	3	.322	.394

	T	API	A'S C	ARE	ER F	IELD	ING			
POS.	G	GS	INN	TC	РО	Α	Е	DP	PCT	
RF	23	16	158.1	30	29	0	- 1	0	.967	
LF	20	15	143.1	28	26	0	2	0	.929	
CF	15	6	72.0	19	19	0	0	0	1.000	

	TAPIA'S CAREER POSTSEASON RECORD (ear Series Team Opp. AVG G AB R H 2B 3B HR RBI SAC SF HBP BB IBB SO SB CS GIDP OBP SLG																					
Year Series	Team	Opp.	AVG	G	AB	R	Н	2B	3B	HR	RBI	SAC	SF	HBP	BB	IBB	so	SB	CS	GIDP	OBP	SLG
2017 NLWC	COL	ARI	1.000	T	1	0	1	0	0	0	0	0	0	0	0	0	0	0	0	0	1.000	1.000
Postseason T	stseason Totals 1.000 1 0 0 0 0 0 0 0 0												1.000									

TAPIA'S CAREER TRANSACTIONS

- 2010: Signed by Colorado as a non-drafted international free agent, Nov. 29.

	WALI	C-OFF RBI (I)	
Date	Орр.	Pitcher	Play
6/15/17	SF	Hunter Strickland	RBI single

MIKE TAUCHMAN

Outfielder



Ht: 6-2 Wt: 214 B/T: L/L

Opening Day Age: 27

Born: Dec. 3, 1990 in Palatine, III. Major League Service: 0.047

Contract: Through 2018

Obtained: Selected in the 10th round of the 2013 First-Year

Player Draft

Pronunciation: TOCK-min



- Had three stints on the Rockies active roster in 2017, his first Major League experience
- Named a Pacific Coast League Post-Season All-Star in 2017 after finishing third in the league with a .331 batting average
- Named a Double-A Eastern League Post-Season All-Star in 2015
- Named a Short-Season Northwest League Mid-Season All-Star with Tri-City in 2013 ... Northwest League Player of the Week on Aug. 5, 2013.

MAJOR LEAGUE DEBUT

6/27/17 at SF

FIRST ML HIT

6/28/17 at SF (single, Ty Blach)

2017: Made his Major League debut on June 27 at San Francisco and appeared in 31 games across three stints in his first Major League season.

- Had his contract selected from Triple-A on June 27 and made his Major League debut that night at San Francisco, going 0-for-I in a pinch-hit appearance.
- Recorded his first Major League hit and first RBI in his first career start, June 28 at San Francisco, an RBI single
 off left-handed pitcher Ty Blach.
- · Recorded his first Major League stolen base Sept. 19 at San Francisco ... used as a pinch-runner six times.
- Named a Post-Season All-Star in the Pacific Coast League, where he finished third in the league in batting average (.331) ... in 110 games with Albuquerque, established career highs in batting average, runs scored (82), doubles (30), triples (eight), home runs (16) and RBI (80).

2016: Spent the entire season with Triple-A Albuquerque following his first Major League Spring Training invite.

- Was assigned to Albuquerque on April 3, and spent the entire season with the Isotopes, batting .286 (136-for-475) with 72 runs. 24 doubles, seven triples, one home run. 51 RBI, 40 walks and 23 stolen bases.
- Played 20 games for the Rockies in the Cactus League, batting .154 (4-for-26) with one triple, three RBI, four walks and one stolen base.
- Played for Aguilas del Zulia in the Venezuelan Winter League, batting .269 (32-for-119) with 21 runs, four doubles, one home run, nine RBI, 11 walks and five stolen bases in 31 games.

2015: Split time across all three outfield positions with Double-A New Britain, playing in 131 of 140 games.

- Set career highs in hits (149), stolen bases (25) and walks (47).
- Placed fourth in the Eastern League in hits, tied for fourth in triples, and placed eighth in total bases (193) and batting average (.294).
- · Was named an Eastern League Post-Season All-Star after batting .314 (59-for-188) in the second half.

2014: Played in seven games for Short-Season Tri-City before being promoted to High-A Modesto to finish the season.

- His .294 batting average (58-for-197) and .386 on-base percentage were second-best on Modesto, trailing shortstop Trevor Story.
- Hit four home runs at Modesto after not hitting any for Tri-City in 2013 or 2014.

2013: Started in 55 games in the outfield for Short-Season Tri-City in his first professional season.

Was named a Northwest League Mid-Season All-Star ... finished the season batting .297 (70-for-236) with 13 doubles, three triples, 23 RBI and 20 stolen bases ... 20 stolen bases were tied for third in the league.



(TAUCHMAN, continued)

· Northwest League Player of the Week on Aug. 5.

PERSONAL: Michael Robert Tauchman ... married to Eileen, they reside in Chicago, Ill. in the offseason.

- Son of Bob and Cindy ... has a younger sister, Julia.
- · Played collegiately at Bradley University, where he majored in business management and administration.
- Played both baseball and football at William Fremd High School in Palatine, Ill. ... named all-conference in baseball three times, including the Conference Player of the Year as a senior ... competed against San Francisco 49ers quarterback Jimmy Garoppolo in football.
- He and his wife rescued a three-and-a-half year-old Husky mix, named Koda, while in Albuquerque during the 2017 season.
- Twitter handle is @MTauchman ... Instagram is @mike_tauchman.

	HIGHS AND LOWS
Hits	2, Oct. 1 vs. LAD
Home Runs	None
Hit Streak	
Runs	
Doubles	None
Triples	
Total Bases	4, Oct. 1 vs. LAD
Walks	
Strikeouts	
Stolen Bases	

	TAUCHMAN'S CAREER RECORD																				
Year	Team	AVG	G	АВ	R	н	2B	3B	HR	RBI	SAC	SF	НВР	вв	IBB	so	SB	cs	GIDP	ОВР	SLG
2013	Tri-City	.297	64	236	38	70	13	3	0	23	- 1	- 1	3	33	- 1	55	20	7	4	.388	.377
2014	Tri-City	.280	7	25	5	7	- 1	0	0	4	0	- 1	0	4	0	2	6	0	- 1	.367	.320
	Modesto	.294	53	197	33	58	- 11	4	4	18	0	- 1	- 1	29	- 1	41	9	3	3	.386	.452
2015	New Britain	.294	131	507	62	149	23	6	3	43	5	2	2	47	2	69	25	13	8	.355	.381
2016	Albuquerque	.286	129	475	72	136	24	7	- 1	51	6	4	2	40	2	77	23	10	9	.342	.373
2017	Albuquerque	.331	110	420	82	139	30	8	16	80	- 1	10	4	40	3	73	16	7	8	.386	.555
	COLORADO	.222	31	27	2	6	0	- 1	0	2	0	0	0	5	0	10	- 1	2	1	.344	.296
Minor	r League Totals	210	420	72	20	8	139	12	9	8	153	6	244	83	33	25	.361	.386			
Major	League Totals	222	31	27	2	6	0	- 1	0	2	0	0	0	5	0	10	- 1	2	- 1	.344	.296

	TAUC	HM.	AN'S	CAR	EER	FIEL	DIN	G	
POS.	G	GS	INN	тс	РО	Α	Е	DP	PCT
LF	3	- 1	15.1	3	2	0	- 1	0	.667
CF	3	0	8.0	- 1	I	0	0	0	1.000
RF	3	- 1	10.2	0	0	0	0	0	
OF	9	2	34.0	4	3	0	- 1	0	.750

TAUCHMAN'S CAREER TRANSACTIONS

2013: Selected in the 10th round of the First-Year Player Draft.



JESUS TINOCO

Right-Handed Pitcher



t: 6-4 Wt: 240 B/T: R/R

Opening Day Age: 22

Born: April 30, 1995 in San Antonio de

Maturin, Venezuela

Major League Service: 0.000 Contract: Through 2018

Obtained: Acquired from

Toronto Blue Jays in a fourplayer trade, July 28, 2015

CAREER HIGHLIGHTS

- First Major League Spring Training in 2018
- MiLB.com South Atlantic League Player of the Month for August 2015
- Earned Player of the Week Awards for the weeks of May 14 and Aug. 20, 2017
 - Acquired from Toronto along with RHP's Miguel Castro and Jeff Hoffman in exchange for SS Troy Tulowitzki and RHP LaTroy Hawkins on July 28, 2015

2017: Made 24 starts with High-A Lancaster and set career highs with 11 wins, 140.2 innings pitched and 107 strikeouts.

- Went 11-4 with a 4.67 ERA (140.2 IP, 73 ER), 50 walks and 107 strikeouts.
- Tied for the team lead and ranked second in the California League with 11 wins ... ranked fourth on the club
 and fifth in the California League in innings pitched and 11th in the league in strikeouts.
- Earned two Player of the Week Awards for the weeks of May 14 and Aug. 20.

2016: Went a combined 3-11 with a 6.86 ERA (99.2 IP, 76 ER) between Low-A Asheville and High-A Modesto

Was 3-3 with a 4.23 ERA (38.1 IP, 18 ER) in seven starts on the road with Low-A Asheville.

2015: Went 2-6 with a 3.54 ERA (81.1 IP, 32 ER) for Low-A Lansing in the Blue Jays system before being traded to the Rockies.

Was assigned to Low-A Asheville and made his first start with the club on Aug. 2 ... went 5-0 with a 0.77 ERA (35.0 IP, 3 ER) in August, earning MiLB.com South Atlantic League Player of the Month honors.

2014: Pitched a club-high 56.1 innings while striking out the second-most batters (47) at Rookie Level Bluefield.

· His 47 strikeouts on the season were a career high.

2013: Led the Rookie Level Blue Jays in innings pitched and strikeouts.

Failed to record a win and pitched five full innings only two times ... led the team with nine starts.

2012: Spent a majority of the season in the Dominican Summer League, making seven starts and five relief appearances.

Went 0-3 with a 5.47 ERA (24.2 IP, 15 ER) as a starter, 0-1 with a 1.46 ERA (12.1 IP, 2 ER) as a reliever.

PERSONAL: Jesus Rafael Tinoco ... son of Jesus Tinoco and Migdalis Veliz ... resides in his hometown of Bocas de Rio Chiquito, Venezuela during the offseason.

- · Has one sister, Vanessa, and one brother, Jose.
- · Attended Escuela Bolivariana de Guanaguana in Venezuela.
- Started playing baseball when he was 12 years old.
- Enjoys spending time with his family and friends, going to the beach and traveling in his free time.
- His favorite food is Pabellon Venezolano ... favorite music is reggaeton, salsa and merengue.

(TINOCO, continued)

						Т	INC	CO	'S C	ARI	EER R	EC	ORD								
Year	Team	W	L	ERA	G	GS	CG	SHO	GF	SV	IP	Н	R	ER	HR	НВ	BB	IBB	SO	WP	BK
2012	DSL Blue Jays	0	4	4.14	12	7	0	0	0	0	37.0	37	24	17	0	3	12	0	26	6	0
	GCL Blue Jays	- 1	- 1	6.00	2	0	0	0	0	0	6.0	7	4	4	0	- 1	- 1	0	8	0	- 1
2013	GCL Blue Jays	0	5	5.09	12	9	0	0	- 1	- 1	46.0	49	28	26	0	- 1	21	0	45	- 1	- 1
2014	Bluefield	- 1	9	4.95	13	12	0	0	- 1	- 1	56.1	62	44	31	4	3	20	0	47	4	2
2015	Lansing	2	6	3.54	15	15	0	0	0	0	81.1	88	38	32	- 1	2	22	0	68	7	- 1
	Asheville	5	0	1.80	7	7	0	0	0	0	40.0	36	9	8	2	2	8	0	37	- 1	0
2016	Modesto	0	3	14.85	4	4	0	0	0	0	13.1	37	23	22	3	- 1	3	0	8	- 1	- 1
	Asheville	3	8	5.63	16	16	0	0	0	0	86.1	118	65	54	10	2	25	0	53	3	0
2017	Lancaster	-11	4	4.67	24	24	0	0	0	0	140.2	157	78	73	19	4	50	0	107	17	0
Mino	r League Totals	23	40	4.74	105	94	0	0	2	2	507.0	591	313	267	39	19	162	0	399	40	6

TINOCO'S CAREER TRANSACTIONS

- 2011: Signed by Toronto as an International free agent, Sept. 22
 2015: Aquired by Colorado along with RHP's Miguel Castro and Jeff Hoffman in exchange for SS Troy Tulowitzki and RHP LaTroy Hawkins, July 28.

PAT VALAIKA

Infielder



It: 5-11 **W**t: 212 **B/T**: R/R

Opening Day Age: 25

Born: Sept. 9, 1992 in Valencia, Calif.

Major League Service: 1.027 Contract: Through 2018

Obtained: Selected in the ninth round of the 2013 First-Year Player Draft

Pronunciation: vuh-LAY-kuh

CAREER HIGHLIGHTS

- · Second Major League Spring Training in 2018
- · Led MLB pinch-hitters in 2017 with 16 RBI, 12 runs, eight doubles and 12 extra-base hits
- His 16 pinch-hit RBI in 2017 were the most by a rookie since 1958, the first season with the official rookie rule
- In 2017, became the second player in Rockies history to hit home runs in consecutive pinch-hit at-bats (Todd Helton, 1997)
- Recorded his first Major League hit Sept. 8, 2016 at San Diego, an eighth-inning double
- Named MiLB.com Organization All-Star and Eastern League Mid-Season All-Star in 2016

MAJOR LEAGUE DEBUT

9/6/16 vs. SF

FIRST ML HIT

9/8/16 at SD (double, Keith Hessler)

FIRST ML HOME RUN

9/24/16 at LAD (Jesse Chávez)

2017: Appeared in 110 games for the Rockies following his April 18 recall from Triple-A Albuquerque.

- Batted .328 (19-for-58) with 12 runs, eight doubles, four home runs, 16 RBI, two walks and 24 strikeouts in 66 pinch-hit appearances.
- His 16 pinch-hit RBI were the most by a rookie since 1958, the first season with the official rookie rule.
- Led all MLB pinch-hitters in RBI (16), runs (12), doubles (eight) and extra-base hits (12) ... tied for first in home runs (four) ... second in hits (19) and sixth in batting average (.328) ... second in appearances (66).
- His 12 extra-base hits as a pinch-hitter tied for the most in Rockies history (John Vander Wal, 1995 and Greg Norton, 2003).
- Among Rockies pinch-hitters all-time, tied for first in runs, doubles and extra-base hits, fourth in hits, tied for second in home runs and fourth in RBI.
- Hit a pinch-hit grand slam on Sept. 16 vs. San Diego, his first career grand slam ... 11th pinch-hit grand slam in Rockies history, the first since Ryan Raburn in 2016.
- Hit home runs in consecutive pinch-hit appearances July 23 vs. Pittsburgh and July 24 at St. Louis, the second Rockies player to accomplish the feat (Mark Sweeney, August, 2004).
- Hit for the cycle for the second time for Albuquerque on April 8 vs. Salt Lake.

2016: Made his Major League debut Sept. 6 vs. San Francisco, after splitting his Minor League season between Double-A Hartford and Albuquerque.

- Had his contract selected from Triple-A Albuquerque on Sept. 6 ... made his Major League debut that night vs. San Francisco as a pinch-runner.
- Recorded his first Major League hit in his first career plate appearance Sept. 8, a double off San Diego pitcher Keith Hessler.
- Prior to joining the Rockies, split the season between Double-A Hartford and Triple-A Albuquerque ... was selected as a Mid-Season All-Star with Hartford, where he batted .269 (116-for-431) with 66 runs, 33 doubles, three triples, 13 home runs and 67 RBI as the club's starting shortstop.
- · Hit for the cycle on Aug. 22 vs. Fresno.

2015: Spent the entire season with Double-A New Britain, playing in a career-high 124 games.

Made his Double-A debut April 10 at New Hampshire.

2014: Split time between Low-A Asheville and High-A Modesto in his first full professional season.

- Played 34 games at Asheville and batted .370 (47-for-127) with 25 runs, 12 doubles, one triple, four home runs, 23 RBI, nine walks and 12 stolen bases.
- With Modesto, played 86 games and batted .272 (90-for-331) with 46 runs, 14 doubles, five triples, eight home runs, 47 RBI, 24 walks and seven stolen bases.

(VALAIKA, continued)

2013: Made his professional debut with Short-Season Tri-City after being selected in the ninth round of the 2013 First-Year Player Draft.

· Made 41 starts and saw time at shortstop (26 games) and second base (12 games) for the Dust Devils.

PERSONAL: Patrick Ryne Valaika ... married to Lauren Valaika, they reside in his hometown of Valencia, Calif. in the offseason.

- Son of Jeff and Ilona, he has three brothers, Chris, Matt and Nick, and one sister, Briana.
- · His mom is a teacher at the elementary school he attended.
- Attended UCLA before being drafted in the ninth round of the First-Year Player Draft ... was a member of the 2013 College World Series championship team.
- · His brothers have all played collegiate and/or professional baseball.
- · His hobbies include playing golf and going to the beach.

2017	HIGHS AND LOWS	CAREER
3, 2x, last: Aug. 13 at MIA	Hits	3, 2x, last: Aug. 13, 2017 at MIA
2, May 14 vs. LAD	Home Runs	2, May 14, 2017 vs. LAD
5, July 9 vs. CWS	RBI	5, July 9, 2017 vs. CWS
5, July 18-24	Hit Streak	5, July 18-24, 2017
2, May 14 vs. LAD	Runs	2, May 14, 2017 vs. LAD
I, IIx, last: Sept. 24 at SD	Doubles	
None	Triples	None
8, May 14 vs. LAD	Total Bases	8, May 14, 2017 vs. LAD
I, 7x, last: Sept. 14 at ARI	Walks	
3, Sept. 3 vs. ARI	Strikeouts	4, Oct. 2, 2016 vs. MIL
None	Stolen Bases	None

PINCH-HIT HOME RUNS (4) Pitcher Inning Date Opp. Ty Blach 6/18/17 SF 7 7/23/17 PIT 6 Wade LeBlanc 7/24/17 at STL 8 Zach Duke 9/16/17 SD 7 Cory Mazzoni

GR	AND SLA	AMS (I)	
Date 9/16/17	Opp. SD	Pitcher Cory Mazzoni	
			_

MU	LTI-HO	ME RUN	N GAMES (I)
No.	Date	Орр.	Pitcher(s)
2	5/14/17	LAD	C. Hatcher / J. Urias

	VALAIKA'S CAREER RECORD																				
Year	Team	AVG	G	АВ	R	н	2B	3B	HR	RBI	SAC	SF	НВР	ВВ	IBB	so	SB	cs	GIDP	ОВР	SLG
2013	Tri-City	.240	42	146	27	35	15	2	- 1	18	4	3	2	23	0	33	5	3	4	.345	.390
2014	Asheville	.370	34	127	25	47	12	- 1	4	23	4	3	- 1	9	- 1	26	12	2	4	.407	.575
	Modesto	.272	86	331	46	90	14	5	8	47	4	2	- 1	24	- 1	101	7	6	- 1	.321	.417
2015	New Britain	.235	124	468	57	110	25	5	8	57	6	6	2	30	- 1	117	19	7	5	.281	.361
2016	Hartford	.269	108	431	66	116	33	3	13	67	9	4	2	28	0	95	8	9	8	.314	.450
	Albuquerque	.209	28	110	8	23	8	- 1	- 1	13	0	2	- 1	2	0	28	2	0	0	.226	.327
	COLORADO	.263	13	19	3	5	- 1	0	- 1	2	0	0	0	0	0	8	0	0	0	.263	.474
2017	Albuquerque	.267	- 11	45	6	12	2	- 1	- 1	- 11	- 1	0	0	4	0	- 11	0	0	0	.327	.422
	COLORADO	.258	110	182	28	47	- 11	0	13	40	5	- 1	0	7	0	53	0	0	- 1	.284	.533
Minor	League Totals	.261	433	1658	235	433	109	18	36	236	28	20	9	120	3	411	53	27	22	.311	.414
Major	League Totals	.259	123	201	31	52	12	0	14	42	5	- 1	0	7	0	61	0	0		.282	.527

	VALAIKA'S CAREER FIELDING													
Pos.	G	GS	INN	TC	PO	Α	Е	DP	PCT					
SS	24	16	140.1	63	14	48	- 1	10	.984					
3B	25	5	95. I	29	11	16	2	3	.931					
2B	13	5	52.2	27	13	13	- 1	2	.963					
LF	5	2	16.0	4	4	0	0	0	1.000					
IB	5	I	11.0	12	10	2	0	4	1.000					

	VALAIKA'S CAREER POSTSEASON RECORD																					
Year Series	Team	Opp.	AVG	G	AB	R	Н	2B	3B	HR	RBI	SAC	SF	HBP	ВВ	IBB	so	SB	CS	GIDP	OBP	SLG
2017 NLWC	COL	ARI	1.000	-1	-1	0	-1	- 1	0	0	0	0	0	0	0	0	0	0	0	0	1.000	2.000
Postseason To	tals		1.000	Т	- 1	0	- 1	- 1	0	0	0	0	0	0	0	0	0	0	0	0	1.000	2.000

VALAIKA'S CAREER TRANSACTIONS

- 2013: Selected by Colorado in the ninth round of the First-Year Player Draft.



JERRY **VASTO**

Left-Handed Pitcher / Non-Roster Invitee



Wt: 210 B/T: L/L

Born: Feb. 12, 1992 in Atlantic Highlands, N.J.

Major League Service: 0.000 Contract: Through 2018

Obtained: Selected in the 24th round of the 2014 First-Year Player Draft

CAREER HIGHLIGHTS

- Second Major League Spring Training in 2018
- · Was a Mid-Season All-Star in 2015 with Low-A Asheville and in 2016 with High-A Modesto
- Made his Double-A debut with Hartford in 2016 and went 4-3 with 10 saves and a 3.03 ERA (29.2 IP, 10 ER) in 31 relief appearances

2017: Made 41 relief appearances in his first stint at Triple-A.

- Won three times and allowed two earned runs on 14 hits over his first 15 innings and 12 appearances in April and May, despite being sidelined with an arm injury.
- Placed on the disabled list (forearm inflammation) April 20-May 3 ... returned to the mound on May 5.
- Was 3-0 with a 6.00 ERA (30.0 IP, 20 ER) in 25 games before the All-Star game ... 0-3 with a 7.99 ERA (23.2 IP, 21 ER) the second half.
- Pitched a season-high 2.1 innings twice ... worked two-or-more innings 11 times.

2016: Began his season with High-A Modesto before being promoted to Double-A Hartford June 15.

- · Named a Mid-Season All-Star for Modesto after going 0-1 with 10 saves and a 1.38 ERA (26.0 IP, 4 ER) with seven walks and 36 strikeouts in 23 relief appearances.
- · Made his Double-A debut June 15 and went 4-3 with 10 saves and a 3.03 ERA (29.2 IP, 10 ER) in 31 relief
- · Played for the Salt River Rafters of the Arizona Fall League following the season, and earned no decisions while posting a 8.31 ERA (8.2 IP, 8 ER) with two walks and nine strikeouts.

2015: Appeared in 46 games for Low-A Asheville, the third most appearances for the club.

- Led the Tourists with a 1.06 WHIP while finishing with the most strikeouts by a reliever.
- · Named a Mid-Season All-Star in the South Atlantic League after posting a 1.98 ERA (27.1 IP, 6 ER) in the first half of the season.

2014: Appeared in one game (1.0 IP) for Short-Season Tri-City in his first professional season.

Became the third player in school history drafted out of Felician College (Division II, N.I.).

PERSONAL: Gerard Joseph Vasto, son of Jerry and Debbie ... resides in Atlantic Highlands, N.J., during the offseason.

- Has a twin brother, Nick, and one sister, Angela.
- · Attended Henry Hudson Regional High School ... went to Felician University (Rutherford, N.J.) where he majored in business administration.
- Twitter handle is @JerryVasto ... Instagram is @jerry vasto.

	VASTO'S CAREER RECORD																				
Year	Team	W	L	ERA	G	GS	CG	SHO	GF	SV	IP	Н	R	ER	HR	НВ	ВВ	IBB	so	WP	вк
2014	Tri-City	0	0	0.00	- 1	0	0	0	- 1	0	1.0	0	0	0	0	0	0	0	- 1	0	0
2015	Asheville	2	4	2.93	46	0	0	0	9	3	58.1	42	24	19	3	2	20	- 1	68	6	- 1
2016	Modesto	0	- 1	1.38	23	0	0	0	16	10	26.0	17	5	4	0	- 1	7	- 1	36	2	0
	Hartford	4	3	3.03	31	0	0	0	18	10	29.2	28	13	10	2	0	15	0	34	- 1	0
2017	Albuquerque	3	3	6.88	41	0	0	0	6	0	53.2	66	41	41	8	0	24	0	62	2	2
Minor	League Totals	9	Ш	3.95	142	0	0	0	50	23	168.20	153	83	74	13	3	66	2	20 I	- 11	3

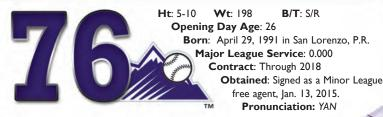
VASTO'S CAREER TRANSACTIONS

2014: Selected by Colorado in the 24th round of the First-Year Player Draft.



JAN VÁZQUEZ

Catcher / Non-Roster Invitee





CAREER HIGHLIGHTS

- Second Major League Spring Training in 2018
- Made his Triple-A debut on Sept. 2, 2016 with the Albuquerque Isotopes
- Was selected by Los Angeles-NL in the sixth round of the 2009 First-Year Player Draft
- Signed a Minor League contract with the Rockies on Jan. 13, 2015

2017: Spent the majority of the season with Double-A Hartford where he set career highs in hits (54) and RBI (34).

- Appeared in six games for Triple-A Albuquerque, batting .316 (6-for-19) with one double, one triple and one home run.
- · Recorded a .393 on-base percentage with Hartford, second-highest on the Yard Goats, while his .289 batting average ranked third on the team.

2016: Began the season with Double-A Hartford and was promoted to Triple-A Albuquerque on Sept. 2, making one start.

- Played in a career-high 71 games (57 starts) for Double-A Hartford ... batted .230 (47-for-204), recording career highs in doubles (13).
- During the season, he allowed 35 stolen bases while throwing out 19 base runners (35%).

2015: Started 56 games at catcher for Double-A New Britain in his first season in the Rockies organization.

Batted .223 (47-for-211) with eight doubles, two triples, three home runs and 20 RBI.

2014: Started the season with the independent Camden Riversharks, before being promoted to the Long Island Ducks of the independent Atlantic League.

Appeared in 52 games with the Ducks ... batted .232 (68-for-139) with five doubles, one triple, two home runs and 20 RBI ... drew a career-high 26 walks on the season.

2013: Played in 44 games for the Double-A Chattanooga Lookouts in the Dodgers organization.

Went 24-for-126 (.190) on the season with a career-high six home runs and a .342 on-base percentage.

2012: Split time across three levels, Low-A, High-A and Double-A, hitting a combined .242 (54-for-214) with seven doubles and 16 RBI.

• Made his Double-A debut Aug. 21 and batted .176 (3-for-17) over six games.

2011: Played in 27 games for Short-Season Ogden and made 24 starts at catcher.

• Batted .348 (16-for-46) with three doubles and four RBI over 15 road games.

2010: Played his second consecutive season with the Arizona League Dodgers, batting .226 (21-for-93) with a .336 on-base percentage.

2009: In his first professional season, played in 25 games, 15 as the starting catcher, for the Arizona League Dodgers.

PERSONAL: Jan Iván Vázquez ... married to Mariangely Guzman, and together they have a two-year-old son, Denzel Iván ... reside in Guarabo, Puerto Rico in the offseason.

- Son of Ivan Vázquez and Minerva Navarro ... has a younger brother, Brian.
- Enjoys working on his car, mountain biking and spending time with his son, particularly playing baseball.
- Originally selected by Los Angeles-NL in the sixth round of the 2009 First-Year Player Draft.



(VÁZQUEZ, continued)

VÁZQUEZ'S CAREER RECORD																					
Year	Team	AVG	G	AB	R	Н	2B	3B	HR	RBI	SAC	SF	HBP	BB	IBB	SO	SB	CS	GIDP	OBP	SLG
2009	AZL Dodgers	.216	25	74	8	16	3	0	0	3	0	0	2	7	0	20	0	0	- 1	.301	.257
2010	AZL Dodgers	.226	28	93	14	21	6	- 1	0	6	- 1	- 1	5	-11	0	27	- 1	- 1	0	.336	.312
2011	Ogden	.253	27	91	10	23	5	0	- 1	10	- 1	0	2	9	0	23	- 1	- 1	0	.333	.341
2012	Great Lakes	.267	40	131	- 11	35	5	0	- 1	9	0	2	4	8	- 1	35	- 1	0	- 1	.324	.328
	Rancho Cucamonga	.242	20	66	7	16	- 1	0	0	6	- 1	0	2	5	0	10	4	0	- 1	.315	.258
	Chattanooga	.176	6	17	4	3	- 1	0	0	- 1	- 1	- 1	0	4	0	4	0	0	- 1	.318	.235
2013	Chattanooga	.190	44	126	14	24	- 1	0	6	12	- 1	- 1	3	14	- 1	42	2	3	0	.285	.341
2015	New Britain	.223	65	211	25	47	8	2	3	20	5	2	7	26	2	60	2	3	4	.325	.322
	Carolina	.238	7	21	- 1	5	0	0	- 1	3	0	0	0	2	0	3	0	0	0	.304	.381
2016	Hartford	.230	71	204	31	47	13	0	- 1	24	4	0	9	23	- 1	43	7	3	- 1	.335	.309
	Albuquerque	.000	- 1	- 1	0	0	0	0	0	0	0	0	0	0	0	0	0	0	0	.000	.000
2017	Hartford	.289	62	187	28	54	7	- 1	6	34	5	0	7	25	0	48	3	3	2	.393	.433
	Albuquerque	.316	6	19	2	6	- 1	- 1	- 1	- 1	- 1	0	0	0	0	3	0	0	- 1	.316	.632
Minor	League Totals	.239	395	1220	154	292	51	5	19	126	20	7	41	132	5	316	21	14	12	.332	.336

VÁZQUEZ'S CAREER TRANSACTIONS

- 2009: Selected by Los Angeles-NL in the sixth round of the First-Year Player Draft.
 2015: Signed by Colorado as a Minor League free agent, Jan. 13.

TONY WOLTERS

Catcher





CAREER HIGHLIGHTS

- On Major League Opening Day roster in 2016 and 2017
- Made his Major League debut in 2016, spending the entire season with the Rockies
- Left-handed hitting catcher claimed on waivers by the Rockies just prior to 2016 Spring Training
- Originally drafted by the Cleveland Indians in the third round of the 2010 First-Year Player Draft
- Limited playing time 2014-15 in the Cleveland organization due to left knee injuries
- Transitioned from infielder to catcher in 2013

MAJOR LEAGUE DEBUT

4/5/16 at ARI

FIRST ML HIT

4/10/16 vs. SD (single, James Shields)

FIRST ML HOME RUN

6/25/16 vs. ARI (Shelby Miller)

2017: Rookie began season with Rockies on Opening Day and spent entire year on active roster.

- Made his second consecutive Opening Day roster in his second Major League season.
- Appeared in 83 games across two stints with the club ... started a team-high 66 games behind the plate ... catcher's ERA of 5.07 ... hit .306 in April with a .407 on-base percentage.
- · Hit .240 (55-for-229) in 83 games ... played 77 games, 66 starts at catcher ... also played second base (four games) and third (one game) in a backup role.
- Batted .289 (13-for-45) with runners in scoring position, .364 (8-for-22) with RISP and two outs.
- Placed on the seven-day disabled list (concussion) May 3, transferred to the 10-day disabled list on May 12 ... rehab assignment with Triple-A Albuquerque May 12-16.
- · Optioned to Albuquerque on July 22 ... batted .250 (14-for-54) with five doubles, one triple, two home runs and nine in RBI in 14 games ... recalled by Rockies Aug. 22.
- Had two five-game hitting streaks (April 24-29; June 4-11).

2016: Made his Major League debut after beginning campaign on Opening Day roster with Colorado.

- Debuted April 5 at Arizona, entering the game at catcher in the bottom of the eighth inning.
- First Major League hit in his first career start, April 10 vs. San Diego, a single to right off of James Shields.
- Recorded first Major League home run off Shelby Miller en route to a career-high four RBI June 25 vs. Arizona.
- Made 58 starts at catcher, with the club going 28-30 in those games ... batted .260 (51-for-196) as a starter with 13 doubles, two triples, three home runs, 20 RBI, 20 walks and 49 strikeouts.
- · Hit .333 (18-for-54) with men in scoring position, tied for 15th in the NL among hitters with 55 or more plate appearances with RISP... was 5-for-8 (.625) with three doubles, one triple and 12 RBI with the bases loaded.
- Batted .321 (27-for-94) with six doubles, one triple, two home runs and 12 RBI in 29 games after the All-Star break ... post All-Star break average was 14th-best in the NL, second-highest among the league's catchers.
- Played seven games at second base, three at shortstop.

2015: For the second straight season, left knee issues ended his season prematurely.

- Did not play after June 30 and underwent a left knee meniscectomy July 6 in Cleveland (Dr. Richard Parker) to repair a cartilage tear in the knee.
- Appeared in 56 games behind the plate and three at shortstop, did not hit above .231 in any of his three Minor League months and was 7-for-61 (.115) against LHP.
- Threw out 49% of runners attempting to steal (38 of 77) ... designated for assignment on Feb. 12 to allow room for Tommy Hunter on the 40-man roster.

2014: Appeared in 66 games at catcher (0 errors, 491 TC) and threw out 25 of 53 base runners attempting to steal off him (47%).



(WOLTERS, continued)

- · Appeared in 10 games at second base and eight games at shortstop ... left knee strain ended his season July 26.
- Played for Peoria in the Arizona Fall League after the season, batting .255 (14-55) with five runs scored and eight RBI in 15 games ... added to the 40-man roster Nov. 20.

2013: Entered the season rated the seventh-best prospect in the Indians system according to MLB.com.

- Transitioned to catcher in Spring Training.
- Spent the first month of the season at extended Spring Training, working on his defense before being sent to Carolina where he spent the remainder of the season ... after the season, played in the Arizona Fall League.

2012: Spent season at Low-A Carolina at just 20 years of age.

- Led the Carolina League in triples, tied for eighth in doubles and ninth in runs scored.
- Hit .291 (73-251) in the second half with 17 doubles, seven home runs, 31 RBI and .818 OPS.
- Entered the season as the seventh-rated prospect in the Indians organization according to Baseball America.

2011: Led the New York-Penn League in runs scored (50), tied for fifth in hits (78) and ranked 10th in stolen bases (19).

- NYPL Mid-Season All-Star.
- Named the eighth-best prospect in the Indians System by Baseball America.

2010: Drafted by Cleveland, made his professional debut with the Rookie AZL Indians in 2010, playing in five games.

PERSONAL: Anthony John Wolters, a native of San Diego, Calif., son of Debbie and Kelly ... he and his wife, Katelyn, reside in Scottsdale, Ariz. during the offseason and together they have a dog named, Levi.

- Graduated from Rancho Buena Vista High School in Vista, Calif., in 2010.
- · Committed to play at the University of San Diego prior to signing with Cleveland after the 2010 draft.
- · Enjoys biking, hiking and walking their dog ... their dog enjoys hunting rabbits and squirrels.
- Has participated in Rockies Fantasy Camp each of the past two years as the coach of Wolters' Warriors.
- Twitter handle is @TonyWolters ... Instagram is @tonywolters.

2017	HIGHS AND LOWS	CAREER
3, April 21 vs. SF	Hits	3, 6x, last: April 3, 2017 vs. SF
None	Home Runs	I, 3x, last: Aug. 17, 2016 vs. WAS
2, 3x, last: June 17 vs. SF	RBI	4, June 25, 2016 vs. ARI
5, 2x, last: June 4-11	Hit Streak	7, July 9-31, 2016
3, April 9 vs. LAD	Runs	3, April 9, 2017 vs. LAD
I, 8x, last: July 21 vs. PIT	Doubles	2, 2x, last: Aug. 21, 2016 vs. CHC
I, April 27 vs. WAS	Triples	1,3x, last: April 27 vs. WAS
4, April 21 vs. SF	Total Bases	7, 2x, last: Aug. 17, 2016 vs. WAS
2, 6x, last: Sept. 3 vs. ARI	Walks	
3, June 27 at SF	Strikeouts	3, 3x, last: June 27, 2017 at SF
None	Stolen Bases	2, April 14, 2016 vs. SF

	WOLTERS' CAREER RECORD																				
Year	Team	AVG	G	AB	R	Н	2B	3B	HR	RBI	SAC	SF	НВР	ВВ	IBB	so	SB	cs	GIDP	ОВР	SLG
2010	AZL Indians	.211	5	19	2	4	0	0	0	3	0	0	0	2	0	5	2	0	0	.286	.211
2011	Mahoning	.292	69	267	50	78	10	3	- 1	20	4	- 1	11	30	- 1	49	19	4	5	.385	.363
2012	Carolina	.260	125	485	66	126	30	8	8	58	5	3	8	36	0	104	5	9	16	.320	.404
2013	Carolina	.277	80	289	36	80	13	0	3	33	4	3	3	41	0	58	3	6	4	.369	.353
2014	Akron	.249	94	341	36	85	15	2	- 1	34	2	6	3	35	- 1	74	3	2	10	.319	.314
2015	Akron	.209	65	239	23	50	7	2	2	17	2	2	7	21	0	63	3	2	5	.290	.280
2016	COLORADO	.259	71	205	27	53	15	2	3	30	4	0	0	21	2	53	4	- 1	- 1	.327	.395
2017	COLORADO	.240	83	229	30	55	8	- 1	0	16	2	0	2	33	9	55	0	- 1	9	.240	.341
	Albuquerque	.259	14	54	6	14	5		2	9	0	0		3	0	15	0		0	.310	.500
Minor	r League Totals	.258	454	1702	220	439	80	16	17	175	17	15	33	168	2	369	35	24	40	.335	.349
Major	League Totals	.249	154	434	57	108	23	3	3	46	6	0	2	54	- 11	108	4	2	10	.335	.336

	WOLTERS' CAREER FIELDING														
POS.	G	GS	INN	TC	РО	Α	Е	DP	PCT						
С	136	124	1087.2	1059	979	72	8	5	.992						

WOLTERS' CAREER TRANSACTIONS

- 2010: Selected by Cleveland in the third round of the First-Year Player Draft.
- 2016: Claimed off waivers by Colorado, Feb. 18.
- 2017: Placed on seven-day disabled list (concussion), May 3; sent to Minors for rehabilitation, May 12; reinstated, May 16.



The #1 App for Live Rockies Baseball









2018 ©MLB Advanced Media, L.P. All Major League Baseball trademarks, service marks and copyrights used herein are the property of the applicable MLB entity. Visit MLB.com. All other marks used herein are trademarks of their respective owners. Photo by Kyle Cooper.



2017 Season in Review

FINAL STAT LINES
W-L-S87-75-47
Team Batting Avg
Runs-Per-Game 5.09
Rockies/Opp. Runs 824/757
Rockies/Opp. HR 192/190
OBP/SLG
Team ERA4.51
Starter ERA 4.59
Bullpen ERA 4.40
Opp. Batting Avg264

BATTING AVERAGE NL PLAYERS, 2017

<u>Player</u>	<u>AVG</u>
I. Charlie Blackmon	.331
2. Daniel Murphy	.322
3. Justin Turner	.322
4. Joey Votto	.320
5. Buster Posey	.320

HOME RUNS NL PLAYERS, 2017

<u>Player</u>	HR
I. Giancarlo Stanton	59
2. Cody Bellinger	39
T3. Nolan Arenado	37
T3. Charlie Blackmon	37
T3. Marcell Ozuna	37

RUNS BATTED IN NL PLAYERS, 2017

<u>Player</u>	<u>RBI</u>
I. Giancarlo Stanton	132
2. Nolan Arenado	130
3. Marcell Ozuna	124
4. Paul Goldschmidt	120
5. Anthony Rizzo	109

EXTRA-BASE HITS NL PLAYERS, 2017

<u>Player</u>	<u>XBH</u>
I. Giancarlo Stanton	91
2. Nolan Arenado	87
3. Charlie Blackmon	86
4. Paul Goldschmidt	73
5. Three players	71

FINAL OVERALL RECORD: 87-75 (.537) Third in NL West, 17.0 games behind Los Angeles Home: 46-35 Road: 41-40

THE 2017 ROCKIES snapped a seven-year postseason drought, finishing the season in the second National League Wild Card spot, one game ahead of the Milwaukee Brewers. They lost the National League Wild Card Game at Arizona by a score of 11-8 on Oct. 4.

The 87-75 record was the third-best in franchise history, and their best since going a franchise-best 92-70 in 2009. It snapped a streak of six consecutive sub-.500 seasons. The Rockies finished third in the National League West for the second consecutive season; they spent 51 days in first place, 10 days tied for first place, 21 days in second place, eight days tied for second place and 71 days in third place.

At the All-Star break, the Rockies had an overall record of 52-39 (.571), including a record of 26-18 (.591) at home and a record of 26-21 (.553) on the road. They went 35-36 (.493) in the second half, including a 20-17 (.541) record at home, and a 15-19 (.441) record on the road. Their runs-per-game average was 5.07 prior to the All-Star break and 5.11 in the second half.

Against their NL West rivals, the Rockies went 42-34, seven more wins than they logged against divisional opponents in 2016 (35-41) and the second-most in club history behind the 2007 club (43-30). The Rockies recorded a nine-game winning streak against San Francisco, April 15-June 18, their longest winning streak against a division foe in franchise history. They also recorded a seven-game winning streak against San Diego, June 3-Sept. 16, their longest ever against the Padres.

Their longest total winning streak on the season was seven games, June 3-10 (two at San Diego, two vs. Cleveland, three at Chicago-NL), their longest since winning eight games, April 12-20, 2013.

HOME/ROAD: Colorado went 46-35 (.568) in their 81 home games at Coors Field in 2017, their most home wins since going 52-29 (.642) at home in 2010. The Rockies ranked first among all Major League teams at home in runs (488), hits (816), triples (30), batting average (.298), on-base percentage (.364) and slugging percentage (.498).

On the road, the Rockies finished with a record of 41-40 (.506), which tied for the best road record in franchise history (also 2009), and marked just the second time in franchise history that the Rockies finished the season with a road winning percentage over .500. Their road record has improved each season since 2013.

DAY/NIGHT: Colorado went 35-25 (.603) in day games, their best day record since 2010 when they went 34-22 (.607). The 35 day wins ranked second in the NL and were tied for third overall. At night, the Rockies went 52-52 (.500), their fourth time in franchise history going .500 or better at night and the first time since 2009 (61-47, .565).

DAYS OF WEEK: The Rockies went 15-12 in Sunday games, 8-7 in Monday games, 14-12 in Tuesday games, 10-14 in Wednesday games, 11-8 in Thursday games, 15-10 in Friday games and 14-12 in Saturday games. The Rockies played four games that fell on holidays, and they went 3-1 in those games.

EXTRA INNINGS: The Rockies played a total of five extrainnings games, their fewest in a full season in franchise history, and went 2-3 in those games. It was the first season in franchise history in which the Rockies did not play an extra-innings game at home.

INTERLEAGUE: The Rockies went 10-10 in Interleague Play in 2017, the ninth time in franchise history that they finished at .500 or better against the Junior Circuit and the first time since 2011.



(2017 Season in Review, continued)

Charlie Blackmon ranked first among National League players in Interleague hits (31) and home runs (eight). Kyle Freeland recorded four Interleague wins, which was tied for the Major League lead and tied with Jason Jennings (2003) for the most in franchise history. Freeland's 2.03 Interleague ERA was the lowest in Rockies history for a single season among pitchers with greater than 25.0 Interleague innings pitched.

PLAYERS USED/ROOKIES: The Rockies used 41 players in 2017 (21 pitchers, 20 position players), which is tied with the 1995 team for the fewest players used in a season.

Colorado used a total of 12 rookies in 2017 (six position players, six pitchers).

A total of five players made their Major League debut in 2017, down from 12 in 2016, which tied a franchise record. Shane Carle, Kyle Freeland, Ryan McMahon, Antonio Senzatela and Mike Tauchman all made their debuts in 2017, all of whom made their debuts prior to September roster expansion.

Freeland, Jeff Hoffman, German Márquez and Senzatela started a combined 93 games, with the Rockies going 53-40 in those contests. Freeland, Márquez and Senzatela each recorded at least 10 wins, the first time in franchise history that three rookie pitchers recorded 10 or more wins. The last Major League club to accomplish this was the 2006 Florida Marlins, who had four rookie pitchers with 10 or more wins.

Denver native Freeland made his Major League debut on April 7 in the Rockies' home opener against Los Angeles-NL, allowing one run over six innings of work en route to his first Major League win. He became the first starting pitcher to make his Major League debut in his hometown in his club's home opener since Chuck Dobson did so on April 19, 1966 as a member of the Kansas City Athletics.

Senzatela made his Major League debut on April 6 in Milwaukee, in the game prior to Freeland's debut. They became the first starting pitchers to make debuts in back-to-back games since Rafael Montero and Jacob deGrom debuted for New York-NL May 14-15, 2014, and the first pair to do so in Rockies history.

BATTING: The Rockies ranked first in the National League (third in MLB) with 824 runs scored, 1,510 hits (second in MLB) and a .273 batting average (second in MLB). Their .332 batting average on balls in play was the highest in franchise history. With the bases loaded, the Rockies batted .303 (33-for-109), which ranked fifth in the NL and ninth in MLB.

Nolan Arenado set new career highs in hits (187), triples (seven), batting average (.309), on-base percentage (.373) and slugging percentage (.586). He tied his previous career high with 43 doubles. The doubles tied for first in the NL, and he ranked second in RBI (130) and extra-base hits (87), third in total bases (355), tied for third in home runs (37), sixth in hits (187) and tied for seventh in runs (100).

He became just the 11th player in Major League history to record three consecutive seasons of 130 or more RBI, joining Jimmie Foxx, Lou Gehrig, Juan Gonzalez, Ken Griffey Jr., Ryan Howard, David Ortiz, Alex Rodriguez, Babe Ruth, Sammy Sosa and Vern Stephens. He became the first third baseman to reach that mark, and the only player besides Jimmie Foxx to record three or more seasons of at least 35 home runs and 130 RBI before the age of 27.

On Father's Day, June 18 vs. San Francisco, Arenado hit a walk-off home run to complete the cycle, becoming the fifth player in Major League history to do so (last: Carlos González, July 31, 2010 vs. Chicago-NI)

Charlie Blackmon captured the National League batting title with his .331 batting average, becoming the ninth player in franchise history (11th time) to win the title. It was the second consecutive season that a Rockies player captured the batting title after DJ LeMahieu won it with his

TEAM ERA LAST FIVE SEASONS

	. JLAJOI
<u>Season</u>	<u>ERA</u>
2017	4.51
2016	4.91
2015	5.04
2014	4.84
2013	4.44

TEAM OPP. AVERAGE LAST FIVE SEASONS

<u>Season</u>	Opp. Avg.
2017	.264
2016	.274
2015	.283
2014	.276
2013	.277

TEAM BATTING AVERAGE LAST FIVE SEASONS

<u>Team</u>	<u>AVG</u>
2017	.273
2016	.275
2015	.265
2014	.276
2013	.270

TEAM RUNS SCORED LAST FIVE SEASONS

<u>Team</u>	Runs
2017	824
2016	845
2015	737
2014	755
2013	706

SAVES MLB PITCHERS, 2017

<u>Pitcher</u>	Saves
I. Alex Colome	47
T2. Greg Holland	41
T2. Kenley Jansen	41
T4. Three Pitchers	39

STRIKEOUTS ML ROOKIES, 2017

ML ROOKIES, 2017	
SO	
147	
144	
140	
139	
117	



(2017 Season in Review, continued)

WINS ML ROOKIES, 2017

<u>Pitcher</u>	Wins
T1. Kyle Freeland	- 11
T2. German Márquez	- 11
T3. Parker Bridwell	10
T3. Antonio Senzatela	a 10
T5. Three pitchers	9

2017 ROCKIES ML **DEBUTS**

<u>Date</u>
April 6
April 7
April 14
June 27
Aug. 12

2017 WALK-OFF WINS

<u>Date</u>	Player (Play)
June 15	Tapia (1B)
June 18	Arenado (HR)
Aug. I	Arenado (1B)
Aug. 3	Arenado (BB)
Sept. 4	González (BB)

2017 EXTRA-INNINGS **GAMES**

<u>Date</u>	Result (Innings)
April 30 at ARI	0-2 L (13)
May 4 at SD	3-2 W (11)
May 25 at PHI	I-2 L (II)
June 27 at SF	3-4 L (14)
Aug. 9 at CLE	3-2 W (12)

.348 batting average in 2016. He was the first center fielder to win since Willie McGee in 1990.

Blackmon set a new Major League record with 103 RBI from the leadoff position, surpassing Darin Erstad's previous mark of 100 set with the Angels in 2000. Blackmon's 383 total bases in 2017 were also the most all-time by a leadoff hitter. His career-high 37 home runs were the third-most, trailing Alfonso Soriano's 38 in 2002 with the Yankees and 39 in 2006 with the Nationals. He recorded 86 extra-base hits, the third-most by a leadoff hitter in Major League history and the most by a NL leadoff hitter.

His 68 multi-hit games were a franchise record, and the most in the National League since Mark Loretta and Juan Pierre both recorded 70 multi-hit games in 2004.

PINCH-HITTING:

The Rockies batted .206 (47-for-228) in the pinch, the fifth-lowest pinch-hitting average in the NL and their second-lowest in franchise history (the Rockies batted .197 in the pinch in 1996).

Pat Valaika batted .328 (19-for-58) with 12 runs, eight doubles, four home runs, 16 RBI, two walks and 24 strikeouts in his team-leading 66 pinch-hit appearances.

Valaika's 16 pinch-hit RBI were the most by a rookie since 1958, the first season with the official rookie rule. He led MLB pinch-hitters in RBI, runs, doubles and extra-base hits while tying for first in home runs and ranking sixth in batting average. The 12 extra-base hits as a pinchhitter were tied for the most in Rockies history (also: John Vander Wal in 1995 and Greg Norton in 2003).

STARTING PITCHING:

Rockies starters went 63-56 in 2017, which marked the secondmost wins for starters in franchise history (starters in 2009 went 69-50). Their opponent batting average of .272 was the fourth-lowest in franchise history, their 721 strikeouts were fourth-most, and their 4.59 ERA (887.0 IP, 452 ER) was the fifth-lowest.

At home, starters went 34-29 with a 4.65 ERA (458.1 IP, 237 ER), 160 walks and 357 strikeouts, as compared to a road record of 29-27 with a 4.51 ERA (428.2 IP, 215 ER), 159 walks and 364 strikeouts.

The Rockies used eight starting pitchers in 2017, with German Márquez making the most starts on the club with 29. He went 11-7 with a 4.39 ERA (162.0 IP, 79 ER), 49 walks and 147 strikeouts. Márquez was tied for the Major League rookie lead in wins (along with Kyle Freeland) and led all Major League rookies with 14 quality starts, marking the second consecutive season that a Rockies pitcher led Major League rookies in the category after Jon Gray's 16 quality starts in 2016. He recorded a streak of six consecutive quality starts from July 7 to Aug. 8, which is the longest such streak in franchise history for a rookie.

Freeland made the second-most starts with 28, and went 11-11 with a 4.10 ERA (156.0 IP, 71 ER). His 4.10 ERA was the fourth-lowest by a rookie in franchise history, and the lowest since Jhoulys Chacin set the rookie franchise record with a 3.28 ERA in 2010.

On July 9, Freeland took a no-hit bid through 8.1 innings against Chicago-AL in Denver. He surrendered a single to Melky Cabrera with one out in the ninth inning to put an end to the longest no-hit bid in Denver in franchise history and the second-longest bid in any ballpark behind Ubaldo Jimenez' 2010 no-hitter in Atlanta.

RELIEF PITCHING: Colorado relievers compiled a win percentage of .558 (24-19), their seventh-highest winning percentage in franchise history and their highest since 2007 (.574, 35-26). Their 4.40 ERA was the seventh-lowest in franchise history, the lowest since 2013.

Their 8.97 strikeouts-per-nine-innings rate was the highest in franchise history, and tied for the seventh-highest in the NL.

Closer Greg Holland tied the Rockies' single-season saves record with 41 (also Jose Jimenez in 2002), which was also tied with Kenley

(2017 Season in Review, continued)

Jansen (Los Angeles-NL) for the most in the National League.

Holland converted his first 23 save opportunities of the season, including saves in each of his first nine appearances to tie the club record set by Darren Holmes in 1993.

FIELDING: The Rockies committed 77 errors on the season, the second-fewest in the NL and in franchise history. Their .987 fielding percentage also ranked second-highest in both categories, following their .982 fielding percentage in 2016 that ranked 27th in all of MLB.

The Rockies turned 169 double plays, the second-most in the NL and the tenth-most in franchise history.

Nolan Arenado led MLB third basemen with 311 assists, ranked second with a .979 fielding percentage, and ranked third with a .832 zone rating

DJ LeMahieu led MLB second baseman with 470 assists, led the NL with a .989 fielding percentage, and ranked third in the NL with a .801 zone rating.

Trevor Story ranked second among NL shortstops with 408 assists and a .982 fielding percentage. His .793 zone rating ranked fifth in the NL.

BASERUNNING: The Rockies stole 59 bases, tied for the second-fewest in the NL and the fifth-fewest in MLB. They were caught stealing 34 times, giving them a stolen base percentage of 63.4%, the lowest in MLB. The stolen base total was the second-lowest in franchise history.

ALL-STARS: The Rockies were represented at the 2017 Major League Baseball All-Star Game in Miami by a franchise-record four players: Nolan Arenado (third time), Charlie Blackmon (second time), Greg Holland (third time) and DJ LeMahieu (second time).

Arenado and Blackmon were both elected as starters by the fan vote for the first time. Arenado went 2-for-2, becoming the first Rockies player to record multiple hits in an All-Star Game.

Holland, the first Rockies pitcher selected as an All-Star since Ubaldo Jiménez in 2010, pitched one scoreless inning with two strikeouts to become the first Rockies pitcher with multiple strikeouts in an All-Star Game.

IN-SEASON AWARDS: The Rockies began the season with two monthly awards, as Greg Holland was voted National League Reliever of the Month for April and Antonio Senzatela was voted National League Rookie of the Month. It was the second consecutive season that a Rockies player won Rookie of the Month for April (Trevor Story in 2016).

Holland's II saves in April were the most for a Rockies pitcher in April and tied the record for the most in a single month in Rockies history (also: Brian Fuentes, May of 2007; Huston Street, June of 2009).

Senzatela won three games in April, which was tied for the rookie lead for the month. His 2.81 ERA and 32.0 innings pitched both ranked first among rookies.

Charlie Blackmon won Player of the Week recognition for the week that ended May 28, after batting .400 (12-for-30) with six runs, one double, one triple, three home runs, 12 RBI and one stolen base in seven games that week.

Nolan Arenado won Player of the Week recognition for the week that ended July 23, after batting .458 with nine runs scored, one double, four home runs and 13 RBI over five games that week.

Both Arenado and Blackmon secured Player of the Month honors; Blackmon for May and Arenado for July. Blackmon batted .359 (42-for-117) with 23 runs, six doubles, five triples, six home runs and 22 RBI in May, with a .359 on-base percentage and a .650 slugging percentage. Arenado batted .389 (35-for-90) with 18 runs, six doubles, one triple, eight home runs, 30 RBI in July, with a .423 on-base percentage and a .744 slugging percentage.

END OF SEASON AWARDS: Charlie Blackmon won his first career National League batting title after batting .331 (213-for-644), the second consecutive season a Rockies player captured the title (DJ LeMahieu in 2016).

Nolan Arenado won his fifth consecutive Gold Glove in 2017, becoming the first Rockies player to ever win the award in five consecutive years. The five Gold Gloves for Arenado are tied for the most in franchise history (also: Larry Walker). Arenado is the second player in Major League history (also: Ichiro Suzuki) and the first player in National League history to win a Gold Glove in each of their first five seasons in the Major Leagues. He also became the first NL third baseman to win five consecutive Gold Gloves since Scott Rolen (2000-2004).

LeMahieu earned his second career Gold Glove, having also won in 2014.

Arenado and Blackmon were awarded Silver Sluggers at their respective positions for the second consecutive year. It was the third career and third consecutive Silver Slugger for Arenado, and the second career and second consecutive for Blackmon.

Blackmon became the eighth Rockies player to win multiple Silver Sluggers (also: Arenado, Vinny Castilla, Carlos González, Mike Hampton, Todd Helton, Matt Holliday, Troy Tulowitzki, Walker). Overall, it was the 26th and 27th time the Silver Slugger had been awarded to a Rockies player and the ninth time that multiple Rockies have won the award in the same season (1995-97, 2001, 2001 and 2010, 2015-16).

ATTENDANCE: The Rockies had a home attendance mark of 2,953,650 in 2017, their largest total attendance since 2001. The single-game average was 36,465, a 13% increase over the average attendance in 2016.

The average attendance ranked fifth in the NL, and eighth in MLB.

2017 Final Statistics

					П	EΑ	М	3AT		NG						
Player	G	AB	R	н	2B	3B	HR	RBI	BB	SO	SB	CS	AVG	OBP	SLG	OPS
Cristhian Adames	12	13	ï	0	0	0	0	0	ı	6	0	0	.000	.071	.000	.071
Alexi Amarista	96	168	22	40	10	0	3	19	7	38	i	0	.238	.269	.351	.620
Tyler Anderson	17	26	ī	ı	0	0	0	0	í	17	0	0	.038	.074	.038	.113
Nolan Arenado	159	606	100	187	43	7	37	130	62	106	3	2	.309	.373	.586	.959
Chad Bettis	9	11	ı	I	0	0	0	ı	Ī	6	0	0	.091	.167	.091	.258
Charlie Blackmon	159	644	137	213	35	14	37	104	65	135	14	10	.331	.399	.601	1.000
Stephen Cardullo	15	28	2	4	0	0	0	3	3	7	0	0	.143	.250	.143	.393
Shane Carle	3	0	0	0	0	0	0	0	0	0	0	0	.000	.000	.000	.000
Tyler Chatwood	33	39	5	6	i	0	0	2	i	9	0	0	.154	.175	.179	.354
lan Desmond	95	339	47	93	- 11	- 1	7	40	24	87	15	4	.274	.326	.375	.701
Jairo Díaz	4	0	0	0	0	0	0	0	0	0	0	0	.000	.000	.000	.000
Mike Dunn	63	0	0	0	0	0	0	0	0	0	0	0	.000	.000	.000	.000
Carlos Estévez	32	0	0	0	0	0	0	0	0	0	0	0	.000	.000	.000	.000
Kyle Freeland	33	52	3	8	- 1	0	- 1	2	- 1	30	0	0	.154	.170	.231	.401
Dustin Garneau	22	68	5	14	7	0	- 1	6	4	24	0	0	.206	.260	.353	.613
Carlos González	136	470	72	123	34	0	14	57	56	119	3	0	.262	.339	.423	.762
Jon Gray	19	38	3	3	0	0	- 1	3	- 1	27	0	0	.079	.103	.158	.260
Ryan Hanigan	33	101	9	27	2	0	2	12	8	26	0	0	.267	.324	.347	.671
Jeff Hoffman	23	33	- 1	3	- 1	0	0	I	0	17	0	0	.091	.091	.121	.212
Greg Holland	55	0	0	0	0	0	0	0	0	0	0	0	.000	.000	.000	.000
DJ LeMahieu	155	609	95	189	28	4	8	64	59	90	6	5	.310	.374	.409	.783
Jonathan Lucroy	46	142	18	44	6	3	2	13	27	19	0	0	.310	.429	.437	.865
Jordan Lyles	32	5	0	- 1	0	0	0	0	0	3	0	0	.200	.200	.200	.400
German Márquez	26	45	4	8	2	0	0	5	0	18	0	0	.178	.178	.222	.400
Jake McGee	58	0	0	0	0	0	0	0	0	0	0	0	.000	.000	.000	.000
Ryan McMahon	17	19	2	3	I	0	0	I	5	5	0	0	.158	.333	.211	.544
Tom Murphy	12	24	- 1	- 1	- 1	0	0	I	2	9	0	0	.042	.115	.083	.199
Pat Neshek	25	0	0	0	0	0	0	0	0	0	0	0	.000	.000	.000	.000
Scott Oberg	65	0	0	0	0	0	0	0	0	0	0	0	.000	.000	.000	.000
Adam Ottavino	59	0	0	0	0	0	0	0	0	0	0	0	.000	.000	.000	.000
Gerardo Parra	115	392	56	121	24	- 1	10	71	20	67	2	5	.309	.341	.452	.793
Chad Qualls	18	0	0	0	0	0	0	0	0	0	0	0	.000	.000	.000	.000
Mark Reynolds	148	520	82	139	22	I	30	97	69	175	2	I	.267	.352	.487	.839
Zac Rosscup	9	0	0	0	0	0	0	0	0	0	0	0	.000	.000	.000	.000
Chris Rusin	54	9	- 1	3	0	0	0	0	0	3	0	0	.333	.333	.333	.667
Antonio Senzatela	33	32	1	4	I	0	0	5	0	20	0	0	.125	.125	.156	.281
Trevor Story	145	503	68	120	32	3	24	82	49	191	7	2	.239	.308	.457	.765
Raimel Tapia	70	160	27	46	12	2	2	16 2	8	36 10	5	2	.288	.329	.425	.754
Mike Tauchman	31	27	2	6	0		-	_	5 7		I	2	.222	.344	.296	.640
Pat Valaika	110	182	28	47	11 8	0	13	40	33	53 55	0	0	.258	.284	.533 .284	.817
Tony Wolters Team Totals	83 1 62	229 5534	30 824	55 1510	8 293	38	0 1 92	16 793	519	55 1408	59	1 34	.240 .273	.341 .338	.284 .444	.625 . 781
icalli lutais	102	3334	044	1310	473	30	174	173	317	1700	37	34	.213	.550		.701

						TE/	AΜ	PITC	HIN	G					
Player	W	L	SV	SVO	G	GS	CG	INN	Н	R	ER	HR	ВВ	so	ERA
Tyler Anderson	6	6	0	0	17	15	0	86	88	48	46	16	26	81	4.81
Chad Bettis	2	4	0	0	9	9	0	46.1	52	27	26	8	- 11	30	5.05
Shane Carle	0	0	0	0	3	0	0	4	6	3	3	- 1	0	4	6.75
Tyler Chatwood	8	15	- 1	I	33	25	I	147.2	136	79	77	20	77	120	4.69
Jairo Díaz	0	0	0	0	4	0	0	5	12	6	5	0	5	2	9.00
Mike Dunn	5	- 1	0	I	68	0	0	50.1	43	25	25	8	28	57	4.47
Carlos Estévez	5	0	0	0	35	0	0	32.1	39	21	20	3	14	31	5.57
Kyle Freeland	11	П	0	0	33	28	0	156	169	78	71	17	63	107	4.10
Jon Gray	10	4	0	0	20	20	0	110.1	113	47	45	10	30	112	3.67
Jeff Hoffman	6	5	0	0	23	16	0	99.1	106	66	65	15	40	82	5.89
Greg Holland	3	6	41	41	61	0	0	57.1	40	24	23	7	26	70	3.61
Jordan Lyles	0	2	0	0	33	0	0	46.2	61	37	36	11	12	33	6.94
German Márquez	-11	7	0	0	29	29	0	162	174	82	79	25	49	147	4.39
Jake McGee	0	2	3	3	62	0	0	57.1	47	23	23	4	16	58	3.61
Pat Neshek	2	- 1	0	0	28	0	0	22	20	8	6	- 1	- 1	24	2.45
Scott Oberg	0	- 1	0	0	66	0	0	58.1	70	35	32	4	24	55	4.94
Adam Ottavino	2	3	0	0	63	0	0	53.1	48	30	30	8	39	63	5.06
Chad Qualls	- 1	- 1	0	0	19	0	0	16.2	17	11	10	3	5	11	5.40
Zac Rosscup	0	0	0	0	9	0	0	7	9	4	4	2	0	10	5.14
Chris Rusin	5	- 1	2	2	60	0	0	85	75	31	25	9	19	71	2.65
Team Totals	87	75	47		162	162	I	1437.2	1453	757	72 I	190	532	1270	4.51



2017 Transactions

- Jan. 13 Signed 3B Nolan Arenado to a two-year contract to avoid arbitration.
- Jan. 17 Signed INF Alexi Amarista to a one-year contract.
- Jan. 28 Signed RHP Greg Holland to a one-year contract.
- Feb. I Acquired RHP James Farris from the Chicago Cubs in exchange for RHP Eddie Butler.
- Feb. 2 Signed INF Mark Reynolds to a Minor League contract.
- March 9 Reassigned RHP Ryan Castellani, RHP Johendí Jiminian, LHP Sam Howard, C Sam Rabago, INF Ryan McMahon and OF Rosell Herrera to Minor League camp.
- March 13 Optioned RHP Miguel Castro and LHP Sam Moll to Triple-A Albuquerque; optioned RHP Yency Almonte to Double-A Hartford; reassigned RHP James Farris and C Dom Nunez to Minor League camp.

 March 17 Optioned RHP Shane Carle, RHP Rayan González and RHP
- Zach Jemiola to Triple-A Albuquerque.
- March 20 Reassigned RHP C.C. Lee, OF Noel Cuevas and OF Mike
- Tauchman to Minor League camp.

 March 23 Optioned RHP Jeff Hoffman to Triple-A Albuquerque.
- March 25 Reassigned RHP Matt Carasiti, LHP Jerry Vasto and C Jan Vázquez to Minor League camp.
- March 26 Selected the contract of INF Mark Reynolds from Triple-A Albuquerque; placed RHP Chad Bettis on the 60-day disabled list (testicular cancer).
- March 27 Optioned OF Raimel Tapia to Triple-A Albuquerque; reassigned INF Daniel Castro and INF Rafael Ynoa to Minor League camp.
- March 30 Optioned INF-OF Jordan Patterson to Triple-A Albuquerque; reassigned LHP Harrison Musgrave and C Anthony Bemboom to Minor
- League camp.

 March 31 Selected the contract of INF-OF Stephen Cardullo from Triple-A Albuquerque; designated RHP Jason Motte for assignment; optioned INF Pat Valaika to Triple-A Albuquerque; reassigned OF Chris Denorfia to Minor
- League camp.

 April 2 Selected the contract of LHP Kyle Freeland from Double-A Hartford; designated RHP Miguel Castro for assignment; placed RHP Jairo Díaz (recovery from Tommy John surgery), RHP Chad Qualls (right forearm tightness), LHP Chris Rusin (right oblique strain), CTom Murphy (fracture, right forearm), INF-OF Ian Desmond (fracture, left hand) and OF David Dahl (stress reaction, sixth rib) on the 10-day disabled list.
- April 5 Unconditionally released RHP Jason Motte.
- April 7 Traded RHP Miguel Castro to the Baltimore Orioles for a player to be named later or cash considerations.
- April 9 Reinstated LHP Chris Rusin (right oblique strain) from the 10-day disabled list; optioned RHP German Márquez to Triple-Á Albuquerque
- April 14 Placed RHP Jon Gray (stress fracture, left foot) on the 10-day disabled list; placed **OF Gerardo Parra** on the paternity list; recalled **RHP Shane Carle** and **OF** Raimel Tapia from Triple-A Albuquerque.
- April 18 Reinstated OF Gerardo Parra from the paternity list; recalled INF Pat Valaika from Triple-A Albuquerque; optioned RHP Shane Carle and OF Raimel Tapia to Triple-A Albuquerque.
- April 25 Recalled RHP German Márquez from Triple-A Albuquerque; optioned INF-OF Stephen Cardullo to Triple-A
- April 26 Reinstated RHP Chad Qualls from the 10-day disabled list (right forearm tightness); placed LHP Mike Dunn on the 10-day disabled list, retroactive to April 23 (back spasms).

 April 29 Recalled RHP Jairo Díaz from rehab assignment at Triple-A
- Albuquerque, reinstated from the 10-day disabled list and was optioned to Triple-A
- April 30 Reinstated INF-OF Ian Desmond from the 10-day disabled list (fractured left hand); designated INF Cristhian Adames for assignment.

 May 3 Reinstated LHP Mike Dunn from the 10-day disabled list (back spasms); optioned RHP Carlos Estévez to Triple-A Albuquerque; placed C Tony Wolters on the seven-day disabled list (concussion); purchased the contract of C
- Ryan Hanigan from Triple-A Albuquerque.

 May 5 Outrighted INF Cristhian Adames to Triple-A Albuquerque.
- May 9 Appointed RHP Jeff Hoffman as the 26th man for the second game of a doubleheader; returned to Triple-A Albuquerque.
- May 11 Placed INF Trevor Story (left shoulder strain) on the 10-day disabled list, retroactive to May 10; recalled RHP Jeff Hoffman from Triple-A Albuquerque.
- May 12 Optioned RHP Jeff Hoffman to Triple-A Albuquerque; recalled OF Raimel Tapia from Triple-A
- May 16 Reinstated CTony Wolters from the 10-day disabled list (concussion); optioned C Dustin Garneau to Triple-A Albuquerque.
- May 18 Appointed RHP Carlos Estévez as the 26th man for the second game of a doubleheader; returned to Triple-A Albuquerque.
- May 22 Recalled RHP Jeff Hoffman from Triple-A Albuquerque; optioned OF Raimel Tapia to Triple-A
- May 23 Reinstated INF Trevor Story (left shoulder strain) from the 10-day disabled list; optioned RHP Jeff Hoffman to Triple-A Albuquerque.
- May 30 Placed RHP Adam Ottavino (right shoulder inflammation) on the 10day disabled list; recalled RHP Carlos Estévez from Triple-A Albuquerque. June 4 Placed LHP Tyler Anderson (left knee inflammation) on the 10-day
- disabled list;, retroactive to June 1; recalled RHP Jeff Hoffman from Triple-A
- June 6 Placed INF-OF Alexi Amarista on the paternity list; recalled OF Raimel Tapia from Triple-A Albuquerque.
- June 7 Placed OF Gerardo Parra (strained right quad) on the 10-day disabled list; recalled INF-OF Jordan Patterson from Triple-A Albuquerque
- June 8 Reinstated INF-OF Alexi Amarista from the paternity list; optioned INF-OF Jordan Patterson to Triple-A Albuquerque.
 June 9 Reinstated RHP Adam Ottavino (right shoulder inflammation) from the
- 10-day disabled list; optioned RHP Carlos Estévez to Triple-A Albuquerque.
- . June 15 Reinstated C Tom Murphy (fracture, right forearm) from the 10-day

- disabled list; optioned C Ryan Hanigan to Triple-A Albuquerque.
- June 18 Placed RHP Chad Qualls on the 10-day disabled list (back spasms) retroactive to June 16; recalled RHP Carlos Estévez from Triple-A Albuquerque.
- June 22 Reinstated LHP Tyler Anderson (left knee inflammation) from the 10day disabled list; optioned RHP Carlos Estévez to Triple-A Albuquerque.
- June 26 Placed LHP Tyler Anderson (left knee inflammation) and OF Carlos González (right shoulder strain) on the 10-day disabled list; récalled RHP Jairo Díaz from Triple-A Albuquerque and reinstated RHP Chad Qualls (back spasms) from 10-day disabled list.
- June 27 Selected the contract of OF Mike Tauchman from Triple-A Albuquerque; optioned RHP Jairo Díaz to Triple-A Albuquerque; transferred OF David Dahl (stress reaction, sixth rib) to the 60-day disabled list.
- June 30 Reinstated RHP Jon Gray (broken bone in left foot) from the 10-day disabled list and recalled C Ryan Hanigan from Triple-A Albuquerque; optioned CTom Murphy to Triple-A and designated RHP Chad Qualls for assignment.
- July 3 Reinstated OF Carlos González (right shoulder strain) from the 10-day disabled list; placed INF-OF Ian Desmond on the 10-day disabled list (right calf strain).
- July 7 Reinstated OF Gerardo Parra (strained right quad) from 10-day disabled list; optioned OF Mike Tauchman to Triple-A Albuquerque
- July 8 Recalled LHP Zac Rosscup from Triple-A Albuquerque; optioned RHP Antonio Senzatela to Triple-A Albuquerque.
 July 16 Reinstated INF-OF Ian Desmond (right calf strain) from the 10-day
- disabled list; placed RHP Tyler Chatwood on the 10-day disabled list (right
- July 17 Recalled RHP Jairo Díaz from Triple-A Albuquerque; optioned LHP Zac Rosscup to Triple-
- July 18 Recalled RHP Antonio Senzatela from Triple-A Albuquerque; optioned OF Raimel Tapia to Triple-A.

 July 25 Recalled RHP Carlos Estévez from Triple-A Albuquerque; optioned
- RHP lairo Díaz to Triple-A.
- July 26 Reinstated RHP Tyler Chatwood from the 10-day disabled list (right calf strain); placed RHP Greg Holland on the paternity list.
- July 26 Acquired RHP Pat Neshek from the Philadelphia Phillies in exchange for three Minor Leaguers; placed LHP Tyler Anderson on the 60-day disabled list.
- July 28 Added RHP Pat Neshek to the 25-man roster; placed INF-OF Ian Desmond on the 10-day disabled list, retroactive to July 26 (right calf strain).
- July 29 Reinstated RHP Greg Holland from paternity list; designated RHP Jordan Lyles for assignment; optioned RHP Carlos Estévez to Triple-A; recalled OF Raimel Tapia from Triple-A Albuquerque.
- July 30 Recalled LHP Zac Rosscup from Triple-A Albuquerque; placed LHP Jake McGee (mid-back strain) on 10-day disabled list; appointed RHP Carlos Estévez as the 26th man for the second game of the doubleheader; returned to Triple-A Albuquerque; acquired C Jonathan Lucroy from Texas in exchange for cash considerations or a player to be named later.
- Aug. I Added C Jonathan Lucroy to the 25-man roster; optioned C Tony Wolters to Triple-A Albuquerque.
- Aug. 4 C Dustin Garneau was claimed off waivers by the Oakland Athletics; reinstated RHP Chad Bettis (testicular cancer treatment) from the 60-day disabled list and optioned him to Triple-A.
- Aug. 5 Placed LHP Kyle Freeland on the 10-day disabled list (left groin strain); optioned RHP Scott Oberg to Triple-A Albuquerque; recalled RHP Carlos Estévez and RHP Shane Carle from Triple-A.
- Aug. 6 Reinstated LHP Jake McGee (mid-back strain) from the 10-day disabled list; optioned RHP Shane Carle to Triple-A Albuquerque. Aug. I I Selected the contract of INF Ryan McMahon; optioned OF Raimel
- Tapia to Triple-A Albuquerque; designated LHP Sam Moll for assignment.

 Aug. 14 Recalled RHP Chad Bettis from Triple-A Albuquerque; optioned RHP
- Carlos Estévez to Triple-A. Aug. 15 Reinstated LHP Kyle Freeland from the 10-day disabled list (left groin
- strain); optioned LHP Zac Rosscup to Triple-A Albuquerque.

 Aug. 18 Recalled RHP Scott Oberg and OF Mike Tauchman from Triple-A
 Albuquerque; optioned RHP Jeff Hoffman and INF Ryan McMahon to
- Triple-A Aug. 22 Recalled OF Raimel Tapia from Triple-A Albuquerque; optioned OF
- Mike Tauchman to Triple-A; recalled C Tony Wolters from Triple-A; placed C Ryan Hanigan (left groin strain) on the 10-day disabled list.

 Aug. 23 Sent OF Pedro González to Texas as the player to be named later to
- complete the trade for C Jonathan Lucroy. Aug. 28 Reinstated INF-OF Ian Desmond from the 10-day disabled list (right
- calf strain); optioned OF Raimel Tapia to Triple-A Albuquerque.

 Sept. I Recalled RHP Carlos Estévez, RHP Jeff Hoffman, INF Ryan
- McMahon, C Tom Murphy, LHP Zac Rosscup and OF Mike Tauchman from Triple-A Albuquerqu
- Sept. 5 Recalled RHP Shane Carle from Triple-A Albuquerque.
 Sept. 7 Recalled OF Raimel Tapia from Triple-A Albuquerque; reinstated C
- Ryan Hanigan (left groin strain) from the 10-day disabled list. Sept. 10 Reinstated LHP Tyler Anderson from the 60-day disabled list (left
- knee inflammation); recalled RHP Jairo Díaz from Triple-A Albuquerque and placed him on the 60-day disabled list (right elbow inflammation).

 Oct. 2 Recalled RHP Yency Almonte, OF David Dahl, RHP Rayan
- González, RHP Zach Jemiola and OF Jordan Patterson.
- Nov. 3 Reinstated RHP Jairo Díaz from the 60-day disabled list.
- Nov. 6 Selected the contract of OF Noel Cuevas
- Nov. 20 Selected the contracts of OF Yonathan Daza, LHP Sam Howard, C Chris Rabago and RHP Jesus Tinoco.
- Dec. 8 Agreed to terms on a two-year contract with C Chris lannetta
- Dec. 15 Agreed to terms on a three-year contract with LHP Jake McGee; agreed to terms on a three-year contract with RHP Bryan Shaw.
 Dec. 29 Agreed to terms on a three-year contract with RHP Wade Davis;
- designated RHP Shane Carle for assignment.

2017 Disabled List Placed (retro) <u>Player</u> Type Injury Reinstated Missed Record March 26 April 2 (March 30) April 2 (March 30) April 2 (March 30) Aug. 4 April 26 **Chad Bettis** 60-day Recovery from cancer treatments 109 62-47 10-day **Chad Qualls** Right forearm tightness Recover from right elbow surgery 14-7 21 Jairo Díaz 15-9 10-day April 29 Ian Desmond 10-day Fractured left hand April 30 16-9 April 2 (March 30) April 2 (March 30) April 2 (March 30) Tom Murphy 10-day Hairline fracture, right forearm June 15 68 42-26 Chris Rusin Strained right oblique Stress reaction in ribcage 10-day April 9 6 5-1 David Dahl 60-day July 19* June 30 162 87-75 10-day Broken bone in left foot April 14 40-30 Jon Gray Mike Dunn 10-day Back spasms April 26 (April 23) May 3 4-5 May 3 May 11 (May 10) May 30 June 4 (June 1) Tony Wolters 7-day Concussion May 16 11 7-4 9-4 Trevor Story Adam Ottavino 10-day Strained left shoulder May 23 13 10-day Right shoulder inflammation June 9 6-3 Tyler Anderson 10-day Left knee inflammation June 22 14-5 Gerardo Parra 10-day Strained right quad June 7 July 7 28 13-15 June 18 (June 16) Chad Qualls Tyler Anderson 10-day Lower back spasms Left knee inflammation Juné 26 9 4-5 60-day 65 31-34 Sept. 10 June 26 Carlos González 10-day Strained right shoulder June 26 (June 23) July 3 9 1-8 Ian Desmond 10-day Strained right calf July 3 July 16 4-5 July 16 July 28 (July 26) July 30 (July 27) Tyler Chatwood 10-day Strained right calf July 26 6-3 10-day Jan Desmond Strained right calf Mid-back strain Aug. 28 28 13-15 Jake McGee 10-day Aug. 6 8 6-2 Kyle Freeland 10-day Left groin strain Aug. 5 Aug. 15 3-5 Ryan Hanigan 10-day Left groin strain Aug. 22 (Aug. 21) 15 6-9 10-10 lairo Díaz 60-day Right elbow inflammation Sept. 10 20

*Sent to Minors

2017 Rockies-At-A-Glance

Series Record27-17-8	All-Time Record
3eries (\ecord	All-Time Record
vs. LHS28-20	All-Time, Denver
vs. RHS59-55	All-Time, Coors Fi
Extra-Innings2-3	All-Time, Road
Most Games +.50021, June 20	ROCKIES VS. N
Most Games500N/A	vs. Arizona
at Home46-35	vs. Los Angeles
on Road41-40	vs. San Diego
Shutouts9-11	vs. San Francisco
Errorless Games65-40	ROCKIES VS. N
Rockies / Opp. Quality Start52-16 / 15-41	vs. Chicago
Day35-23	vs. Cincinnati
Night52-52	vs. Milwaukee
vs. National League77-65	vs. Pittsburgh
Interleague10-10	vs. St. Louis
April16-10	ROCKIES VS. N
May17-12	vs. Atlanta
June15-12	vs. Miami
July12-12	vs. New York
August12-15	vs. Philadelphia
September/October15-14	vs. Washington
Sunday15-12	ROCKIES VS. A
Monday 8-7	vs. Chicago
Tuesday14-12	vs. Cleveland
Wednesday 10-14	vs. Detroit
Thursday	vs. Kansas City
Friday15-10	vs. Minnesota
Saturday14-12	vs. Seattle

All-Time Record1871-2117	
All-Time, Denver1082-911	
All-Time, Coors Field1018-837	
All-Time, Road789-1206	
All-Time, Road	
vs. Arizona8-11	
vs. Los Angeles10-9	
vs. San Diego12-7	
vs. San Francisco12-7	
ROCKIES VS. NL CENTRAL 2017 18-15	
vs. Chicago	
vs. Cincinnati4-3	
vs. Milwaukee	
vs. Pittsburgh	
vs. St. Louis	
ROCKIES VS. NL EAST 2017 17-16	
vs. Atlanta4-3	
vs. Miami	
vs. New York3-3	
vs. Philadelphia 5-2	
vs. Washington	
ROCKIES VS. AL 201710-10	
vs. Chicago2-1	
vs. Cleveland3-I	
vs. DetroitI-2	
vs. Kansas CityI-2	
vs. Minnesota2-I	
vs. Seattle I-3	

2017 Home/Road Statistics

	BATTING	PITC	HING	FIEL	DING
RUNS	WALKS	QUALITY STARTS	HITS	TC / 9.0	PICKOFFS
Home: 488	Home: 278	Home: 37	Home: 770	Home: 39.6	Home: 6
Road: 336	Road: 241	Road: 31	Road: 683	Road: 37.0	Road: 4
HITS	STRIKEOUTS	SAVES	WALKS	ASSISTS / 9.0	CS
Home: 816	Home: 641	Home: 19	Home: 269	Home: 12.0	Home: 9
Road: 694	Road: 767	Road: 28	Road: 263	Road: 9.6	Road: 11
DOUBLES	GDP	SAVE OPP.	STRIKEOUTS	ERRORS	CS%
Home: 156	Home: 76	Home: 26	Home: 621	Home: 42	Home: 22.5
Road: 137	Road: 67	Road: 35	Road: 649	Road: 35	Road: 23.4
TRIPLES	AVG	SHUTOUTS	DOUBLES	FIELDING%	STOLEN BASES
Home: 30	Home: .298	Home: 7	Home: 159	Home: .987	Home: 31
Road: 8	Road: .248	Road: 2	Road: 131	Road: .988	Road: 36
HOME RUNS	OBP	RUNS	TRIPLES	DOUBLE PLAYS	SB%
Home: 110	Home: .364	Home: 415	Home: 31	Home: 101	Home: 77.5
Road: 82	Road: .312	Road: 342	Road: 19	Road: 68	Road: 76.6
RBI	SLG	EARNED RUNS	HOME RUNS	TRIPLE PLAYS	PASSED BALLS
Home: 475	Home: .498	Home: 399	Home: 98	Home: 0	Home: 8
Road: 318	Road: .390	Road: 322	Road: 92	Road: 0	Road: 10



2017 Highs and Lows

GENERAL

LONGEST WINNING STREAK

7 games, June 3-10

LONGEST LOSING STREAK 8 games, June 21-28

LONGEST GAME, TIME

4:45, June 27 at SF (13.2)

LONGEST GAME, INNINGS 13.2, June 27 at SF

SHORTEST GAME, TIME

2:14, May 10 vs. Chicago-AL

MOST RUNNERS LEFT ON BASE

12, 4x, last: Sept. 7 at LAD

DOUBLE PLAYS TURNED 4, 2x, last: May 30 vs. SEA

MOST ERRORS

3, 3x, last: Sept. I vs. ARI

LARGEST MARGIN OF VICTORY 16, Sept. 16 vs. SD (16-0)

LARGEST MARGIN OF DEFEAT 12, July 14 at NYM (14-2)

LARGEST DEFICIT OVERCOME IN WIN

5, April 29 at ARI (down 6-1 after 5 inn.)

LARGEST LEAD SURRENDERED IN LOSS

5, 3x, last: Aug. 2 vs. NYM (led 5-0 after 3 inn.)

BATTING (TEAM / INDIVIDUAL)

MOST RUNS, GAME

18, July 19 vs. SD

4, 4x, last: LeMahieu, Aug. 16 vs. ATL

FEWEST RUNS, GAME

0, IIx, last: Sept. 23 at SD

MOST RUNS, INNING

8, 2x, last: May 26 vs. STL (8th inning)

MOST HITS, GAME

21, July 19 vs. SD

5, Arenado, July 19 vs. SD

FEWEST HITS, GAME

2, Aug. 22 at KC

MOST HOME RUNS, GAME 5, 2x, last: July 23 vs. PIT

3, Arenado, July 19 vs. SD

MOST EXTRA-BASE HITS, GAME

10, July 16 vs. NYM

3, 7x, last: Blackmon, Aug. 17 vs. ATL

MOST TOTAL BASES, GAME

39, July 19 vs. SD

14, Arenado, July 19 vs. SD

MOST RBI, GAME

17, 2x, last: Aug. 16 vs. ATL 7, Arenado, July 19 vs. SD

MOST WALKS, GAME

10, Sept. 27 vs. MIA 3, IIx, last: Lucroy, Sept. 27 vs. MIA

MOST STOLEN BASES, GAME

2, 8x, last: Sept. 24 at SD

2, 2x, last: Blackmon, Aug. 12 at Miami

PITCHING (TEAM / INDIVIDUAL)

FEWEST RUNS, GAME

0, 9x, last: Sept. 26 vs. MIA 0 (CG), Chatwood, April 15 at SF

MOST RUNS, GAME

16, 2x, last: June 21 vs. ARI 9, 2x, last: Antonio Senzatela, June 22 vs. ARI

FEWEST HITS, GAME

I, July 9 vs. CWS

(in GS), I, 5x, last: Kyle Freeland, Aug. 4 vs. PHI

MOST HITS, GAME

20, June 21 vs. ARI

11, 2x, last: German Márquez, Sept. 13 at ARI

FEWEST WALKS, GAME

0, IIx, last: Sept. 27 vs. MIA 0 (in GS), 19x, last: Gray, Sept. 27 vs. MIA

MOST WALKS, GAME

10. June 24 at LAD

8, Chatwood, June 24 at LAD

MOST STRIKEOUTS, GAME

15, June 27 at SF

10, 5x, last: Sept. 12 at ARI

MOST INNINGS PITCHED, STARTER

9.0, Chatwood, April 15 at SF

MOST INNINGS PITCHED, RELIEF

3.1, 2x, last: Rusin, Aug 4 vs. PHI

Last At-Bat Wins

No. Date-Opp Score Game-Winning Play

4/6 at MIL 2-1 Arenado solo home run in 9th 4/29 at ARI

Wild pitch scores González in 9th 5/4 at SD 3 3-2 (11) Hanigan RBI infield single in the 11th

6/15 vs. SF 10-9 Tapia RBI single in 9th

6/18 vs. SF 7-5 Arenado 3-run HR for cycle in 9th

6/20 vs ARI 4-3 Arenado 2-run triple in 8th 7.

8/I vs. NYM Arenado RBI single in 9th 8/3 vs NYM 5-4 8

Arenado bases-loaded walk in 9th

8/4 vs. PHI 4-3 LeMahieu RBI single in 8th

8/9 at CLE 3-2 (12) Blackmon solo home run in 12th

8/14 vs. ATL Parra RBI, González 2 RBI in 8th 8/26 at ATL 7-6

Blackmon, LeMahieu HRs in 9th 13 9/4 vs SF 4_3 González bases-loaded walk in 9th

Go-Ahead RBI

Game-Winning

Go-Ahead

Player

Amarista	3	1
Arenado	32	22
Blackmon	22	10
Chatwood	1	I
Desmond	8	7
Garneau	1	I
González	13	6
Gray	1	I
Hanigan	1	I
LeMahieu	12	7
Parra	12	7
Reynolds	17	5
Senzatela	1	I
Story	11	7
Tapia	3	3
Valaika	5	3
Wolters	3	0

K.	B.	L

	•				
Player	2	3	4	5+	Total
Amarista	2	- 1	- 1	0	19
Arenado	34	16	7	2	130
Bettis	0	0	0	0	- 1
Blackmon	25	16	7	2	104
Cardullo	0	0	0	0	3
Chatwood	1	0	0	0	2
Desmond	7	4	3	0	40
Freeland	0	0	0	0	2
Garneau	0	0	0	0	6
González	14	4	- 1	0	57
Gray	1	0	0	0	3
Hanigan	4	- 1	0	0	12
Hoffman	0	0	0	0	- 1
LeMahieu	15	2	0	0	64
Lucroy	2	0	0	0	13
Márquez	1	0	0	0	5
McMahon	0	0	0	0	- 1
Parra	16	5	- 1	0	71
Reynolds	25	13	4	- 1	97
Senzatela	2	- 1	0	0	5
Story	20	8	3	- 1	82
Tapia	4	0	0	0	16
Tauchman	0	0	0	0	2
Valaika	10	5	3	- 1	40
Wolters	3	0	0	0	16

2017 Day-by-Day

		LI/D				M (ii	Lastra			D /		
No	Date	H/R D/N	Onn	W/L	Final	Winning Pitcher	Losing Pitcher	Save	Rec.	Pos./ GA-GB	Att.	Time
140.	4/3	R/D	Opp. at MIL	W	7-5	Estévez	Marínez	Holland	1-0	T1/0.0	43,336*	3:26
2	4/4	R/N	at MIL	W	6-5	Anderson	Davies	Holland	2-0	11/0.0 1st/1.0	21,458	3:34
3	4/5	R/N	at MIL	L	1-6	Peralta	Chatwood	Feliz	2-1	T1/0.0	21,436	3:03
4	4/6	R/D	at MIL	w	2-1	Dunn	Feliz	Holland	3-1	T1/0.0	23,828	3:07
5	4/7	H/D	LAD	w	2-1	Freeland	Ryu	McGee	4-1	T1/0.0	49,169*	3:00
6	4/8	H/N	LAD	W	4-2	Dunn	Kershaw	Holland	5-I	T1/0.0	48,012*	2:59
7	4/9	H/D	LAD	L	6-10	Maeda	Anderson	None	5-2	2nd/1.0	33,529	3:49
8	4/10	H/N	SD	L	3-5	Diaz	Chatwood	None	5-3	2nd/1.0	20,504	2:53
9	4/11	H/N	SD	w	3-2	Senzatela	Diaz	Holland	6-3	2nd/1.0	20,664	2:24
10	4/12	H/D	SD	L	0-6	Lee	Freeland	None	6-4	2nd/1.0	20,968	2:49
11	4/13	R/N	at SF	W	3-1	Rusin	Bumgarner	Holland	7-4	2nd/0.5	41,915*	2:50
12	4/14	R/N	at SF	L	2-8	Anderson	Cueto	None	7-5	2nd/0.5	42,738*	2:48
13	4/15	R/D	at SF	W	5-0	Chatwood	Moore	None	8-5	Ist/0.5	42,371*	2:26
14	4/16	R/D	at SF	W	4-3	Senzatela	Samardzija	Holland	9-5	Ist/0.5	41,455*	2:46
15	4/18	R/N	at LAD	W	4-3	Rusin	Ryu	Holland	10-5	T1/0.0	37,960	3:17
16	4/19	R/N	at LAD	L	2-4	Kershaw	Anderson	Jansen	10-6	T1/0.0	45,474	2:55
17	4/21	H/N	SF	W	6-5	Chatwood	Cueto	Holland	11-6	Ist/0.5	27,663	2:59
18	4/22	H/N	SF	W	12-3	Senzatela	Moore	None	12-6	Ist/0.5	39,239	3:01
19	4/23	H/D	SF	W	8-0	Freeland	Samardzija	None	13-6	Ist/1.5	42,011	2:46
20	4/24	H/N	WAS	W	8-4	Estévez	Romero	None	14-6	Ist/1.5	23,019	3:00
21	4/25	H/N	WAS	L	12-15	Romero	Márquez	None	14-7	Ist/0.5	21,340	3:26
22	4/26	H/N	WAS	L	4-11	Roark	Chatwood	None	14-8	1st/0.5	22,461	3:23
23	4/27	H/D	WAS	L	5-16	Gonzalez	Senzatela	None	14-9	2nd/0.5	34,929	3:25
24	4/28	R/N	at ARI	W	3-1	Freeland	Ray	Holland	15-9	Ist/0.5	19,300	2:53
25	4/29	R/N	at ARI	W	7-6	Estévez	Rodney	Holland	16-9	Ist/1.5	30,445	3:38
26	4/30	R/D	at ARI	L	2-0 (13)	Delgado	Lyles	None	16-10	Ist/0.5	23,613	4:02
					. ,), 36 HR, 4 SB /	•					
27	5/2	R/N	at SD	Ĺ	2-6	Cahill	Chatwood	None	16-11	2nd/0.5	18.910	2:56
28	5/3	R/N	at SD	W	11-3	Senzatela	Weaver	None	17-11	Ist/0.5	16,487	2:53
29	5/4	R/D	at SD	W	3-2 (11)	Qualls	Hand	Holland	18-11	Ist/1.5	16,356	4:13
30	5/5	H/N	ARI	L	3-6	Greinke	Márquez	Rodney	18-12	Ist/0.5	30,030	2:56
31	5/6	H/N	ARI	W	9-1	Anderson	Corbin	Rusin	19-12	Ist/1.5	36,165	3:04
32	5/7	H/D	ARI	W	5-2	Chatwood	Walker	Holland	20-12	Ist/2.5	39,175	2:35
	5/8	H/N	CHC	Pos	stponed due	e to inclement we	eather; reschedul	led as part of	5/9 doublehea	ader		
33	5/9	H/D	CHC	W	10-4	Senzatela	Arrieta	None	21-12	Ist/2.0	34,779	3:01
34		H/N	CHC	L	1-8	Lackey	Freeland	None	21-13	1st/1.5	36,563	3:01
35	5/10	H/D	CHC	W	3-0	Márquez	Hendricks	Holland	22-13	1st/1.5	35,213	2:14
36	5/11	H/N	LAD	W	10-7	Hoffman	Ryu	Holland	23-13	Ist/2.5	27,265	3:23
37	5/12	H/N	LAD	L	2-6	Kershaw	Chatwood	None	23-14	1st/1.5	40,146	2:53
38	5/13	H/N	LAD	L	0-4	Wood	Anderson	None	23-15	1st/0.5	43,534	3:18
39	5/14	H/D	LAD	W	9-6	Senzatela	Urías	Holland	24-15	Ist/1.5	41,051	3:38
40	5/16	R/N	at MIN	W	7-3	Freeland	Hughes	Holland	25-15	Ist/2.5	24,295	3:13
	5/17	R/N	at MIN	Pos	stponed due	e to inclement we	eather; reschedu	led as part of	5/18 doubleho	eader		
41	5/18	R/D	at MIN	W	5-1	Márquez	Santana	Holland	26-15	Ist/2.5	20,603	2:53
42		R/N	at MIN	L	0-2	Berríos	Chatwood	Kintzler	26-16	Ist/2.0	17,140	2:52
43	5/19	R/N	at CIN	W	12-6	Anderson	Bonilla	None	27-16	Ist/2.0	23,184	3:38
44	5/20	R/D	at CIN	L	8-12	Wojciechowski	Dunn	None	27-17	Ist/I.0	25,188	3:32
45	5/21	R/D	at CIN	W	6-4	Freeland	Arroyo	Holland	28-17	Ist/2.0	23,352	3:14
46	5/22	R/N	at PHI	W	8-I	Hoffman	Eickhoff	None	29-17	Ist/2.0	21,251	3:03
47	5/23	R/N	at PHI	W	8-2	Márquez	Eflin	None	30-17	Ist/2.0	17,109	2:44
48	5/24	R/N	at PHI	W	7-2	Chatwood	Hellickson	None	31-17	Ist/2.0	19,160	3:09
49	5/25	R/D	at PHI	L	1-2	Gomez	Oberg	None	31-18	Ist/I.0	18,143	3:39
50	5/26	H/N	STL	W	10-0	Senzatela	Martínez	None	32-18	Ist/I.0	40,312	2:25
51	5/27	H/N	STL	L	0-3	Wainwright	Freeland	None	32-19	Ist/I.0	48,106*	3:15
52	5/28	H/D	STL	W	8-4	Márquez	Lynn	None	33-19	Ist/I.5	48,372*	2:52
53	5/29	H/D	SEA	L	5-6	Gaviglio	Chatwood	Diaz	33-20	Ist/0.5	40,298	3:25
54	5/30	H/N	SEA	L	4-10	Miranda	Anderson	None	33-21	2nd/0.5	33,258	3:11
55	5/3	R/N	at SEA	L	0-5	Paxton	Senzatela	None	33-22	T2nd/0.5	16,750	2:46

May: 17-12 / .278 AVG, 157 R (5.4 R/G), 33 HR, 8 SB / 3.91 ERA (260.1 IP, 113 ER), 30 HR, 106 BB, 246 SO, .242 OAVG



2017 Day-by-Day, cont.

		H/F	R			Winning	Losing			Pos./		
No.	Date	D/N	Орр.	W/L	Final	Pitcher	Pitcher	Save	Rec.	GA-GB	Att.	Time
56	6/1	R/D	at SEA	W	6-3	Freeland	Gallardo	Holland	34-22	T1st/0.0	21,536	3:28
57	6/2	R/N	at SD	L	5-8	Richard	Márquez	Maurer	34-23	T2nd/0.5	20,932	3:02
58	6/3	R/D	at SD	W	10-1	Chatwood	Chacin	None	35-23	2nd/0.5	20,996	2:52
59	6/4	R/D	at SD	W	3-I	Hoffman	Cosart	Holland	36-23	Ist/0.5	24,763	3:06
60	6/6	H/N	CLE	W	11-3	Senzatela	Clevinger	None	37-23	Ist/2.0	39,508	2:54
61	6/7	H/D	CLE	W	8-I	Freeland	Bauer	None	38-23	Ist/2.0	36,909	3:27
62	6/8	R/N	at CHC	W	4-I	Chatwood	Lester	Holland	39-23	Ist/2.0	39,385	2:44
63	6/9	R/D	at CHC	W	5-3	Rusin	Frankoff	Holland	40-23	1st/2.5	41,229	3:42
64	6/10	R/D	at CHC	W	9-1	Hoffman	Butler	None	41-23	1st/2.5	41,226	3:09
65	6/11	R/D	at CHC	L	5-7	Edwards Jr.	Lyles	Davis	41-24	1st/1.5	41,116	3:20
66	6/12	R/N	at PIT	L	1-7	Taillon	Freeland	None	41-25	Ist/I.0	16,320	3:11
67	6/13	R/N	at PIT	L	2-5	Cole	Ottavino	None	41-26	T1st/0.0	16,764	2:42
68	6/14	R/N	at PIT	W	5-1	Márquez	Kuhl	None	42-26	T1st/0.0	17,308	3:19
69	6/15	H/N	SF	W	10-9	Holland	Strickland	None	43-26	Ist/I.0	40,747	3:55
70	6/16	H/N	SF	W	10-8	Senzatela	Samardzija	Holland	44-26	1st/1.0	46,632	3:09
71	6/17	H/D	SF	W	5-I	Freeland	Cain	None	45-26	1st/1.0	48,035*	3:01
72	6/18	H/D	SF	W	7-5	Estévez	Melancon	None	46-26	1st/1.0	48,341*	3:16
73	6/20	H/N	ARI	W	4-3	Ottavino	Greinke	Holland	47-26	1st/0.5	35,016	2:45
74	6/21	H/N	ARI	L	5-16	Walker	Hoffman	None	47-27	2nd/0.5	40,918	3:28
75	6/22	H/D	ARI	L	3-10	Godley	Senzatela	None	47-28	3rd/1.5	40,681	3:06
76	6/23	R/N	at LAD	L	1-6	Wood	Freeland	None	47-29	3rd/2.5	43,787	2:55
77	6/24	R/N	at LAD	L	0-4	Kershaw	Chatwood	None	47-30	3rd/3.5	50,403	3:18
78	6/25	R/D	at LAD	L	6-12	Baez	Ottavino	Jansen	47-31	3rd/4.5	41,605	4:19
79	6/26	R/N	at SF	L	2-9	Samardzija	Márquez	None	47-32	3rd/4.5	41,388*	3:22
80	6/27	R/N	at SF	L	3-4 (14)	Gearrin	Qualls	None	47-33	3rd/5.5	41,331*	4:45
81	6/28	R/D	at SF	L	3-5	Blach	Freeland	Strickland	47-34	3rd/6.0	41,286*	3:05
82	6/30	R/N	at ARI	W	6-3	Gray	Ray	Holland	48-34	3rd /6.0	23,275	3:31
83	June 7/I	: 15-12 R/N	at ARI	UK (5. L	.2 K/G), 24 2-6	Greinke	Chatwood	Rodney	48-35	3rd/7.0	46,338	2:38
84	7/2	R/D	at ARI	L	3-4	Rodney	Ottavino	None	48-36	3rd/7.0	34,556	3:04
85	7/3	H/N	CIN	w	5-3	Hoffman	Castillo	Holland	49-36	3rd/6.5	49,131*	2:48
86	7/4	H/N	CIN	L	1-8	Bailey	Freeland	None	49-37	3rd/7.5	48,338*	2:58
87	7/5	H/N	CIN	W	5-3	Gray	Feldman	Holland	50-37	3rd/7.5	32,188	3:24
88	7/6	H/D	CIN	L	3-6	Romano	Chatwood	None	50-38	3rd/8.5	27,328	3:04
89	7/7	H/N	CWS	W	12-3	Márquez	Holland	None	51-38	3rd/8.5	38,386	3:08
90	7/8	H/N	CWS	L	4-5	Kahnle	Holland	Robertson	51-39	3rd/9.5	48,118*	3:09
91	7/9	H/D	CWS	W	10-0	Freeland	Rodón	None	52-39	3rd/9.5	36,541	3:13
	7/10	All-	Star break									
	7/11	All-	Star Game	, Marlin	s Park, Mia	mi, Fla., AL 2, N	L I (10 inn.)					
	7/12	All-	Star break									
	7/13	All-	Star break									
92	7/14	R/N	at NYM	L	2-14	deGrom	Gray	None	52-40	3rd/10.5	27,582	3:21
93	7/15	R/N	at NYM	L	3-9	Lugo	Chatwood	None	52-41	3rd/11.5	34,783	3:00
94	7/16	R/D	at NYM	W	13-4	Hoffman	Matz	None	53-41	3rd/11.5	28,745	3:26
95	7/17	H/N	SD	W	9-6	Márquez	Perdomo	Holland	54-41	3rd/11.0	37,561	3:23
96	7/18	H/N	SD	W	9-7	Senzatela	Lamet	Holland	55-41	3rd/11.0	40,101	3:14
97	7/19	H/D	SD	W	18-4	Gray	Richard	None	56-41	3rd/11.0	37,128	3:30
98	7/21	H/N	PIT	L	5-13	Williams	Hoffman	None	56-42	3rd/10.5	41,192	3:36
99	7/22	H/N	PIT	W	7-3	Márquez	Kuhl	Holland	57-42	T2nd/10.5	48,235*	3:07
100	7/23	H/D	PIT	W	13-3	Freeland	Nova	None	58-42	2nd/10.5	40,118	3:19
101	7/24	R/N	at STL	L	2-8	Leake	Senzatela	None	58-43	3rd/11.5	40,486	2:50
102	7/25	R/N	at STL	L	2-3	Rosenthal	McGee	None	58-44	3rd/12.5	41,514	3:11
103	7/26	R/N	at STL	L	5-10	Martinez	Hoffman	None	58-45	3rd/13.5	38,162	3:23
	7/28	R/N	at WAS		-		veather; reschedu				22.000	2.42
104	7/29	R/N	at WAS	W	4-2	Márquez	Roark	Holland	59-45	3rd/14.0	33,989	2:49
105	7/30	R/D	at WAS	W	10-6	Freeland	Fedde	Holland	60-45		33,248	3:48
106		R/N	at WAS	L	1-3	Jackson	Gray	Doolittle	60-46	3rd/14.5	32,118	2:31

July: 12-12 / .297 AVG, 148 R (6.2 R/G), 32 HR, 10 SB / 5.38 ERA (209.0 IP, 125 ER), 34 HR, 86 BB, 178 SO, .290 OAVG



2017 Day-by-Day, cont.

		H/R				Winning	Losing			Pos./		
No.	Date	D/N	Орр.	W/L	Final	Pitcher	Pitcher	Save	Rec.	GA-GB	Att.	Time
107	8/ I	H/N	NYM	W	5-4	Dunn	Robles	None	61-46	2nd/14.5	36,698	3:24
108	8/2	H/N	NYM	L	5-10	Bradford	Chatwood	None	61-47	3rd/14.5	36,945	3:15
109	8/3	H/D	NYM	W	5-4	Holland	Robles	None	62-47	3rd/14.5	35,276	3:02
110	8/4	H/N	PHI	W	4-3	Dunn	Garcia	Holland	63-47	3rd/14.5	35,092	3:41
Ш	8/5	H/N	PHI	W	8-5	Gray	Pivetta	None	64-47	2nd/14.5	40,563	2:53
112	8/6	H/D	PHI	L	2-3	Ramos	Holland	Neris	64-48	2nd/15.5	48,069*	3:14
113	8/8	R/N	at CLE	L	1-4	Kluber	Holland	None	64-49	3rd/15.5	26,088	2:49
114	8/9	R/D	at CLE	W	3-2 (12)	Estévez	McAllister	Chatwood	65-49	2nd/16.0	25,539	3:59
115	8/11	R/N	at MIA	L	3-6	Tazawa	McGee	Ziegler	65-50	2nd/16.0	20,096	3:24
116	8/12	R/N	at MIA	L	3-4	Nicolino	Hoffman	Ziegler	65-51	T2nd/17.0	20,399	3:07
117	8/13	R/D	at MIA	L	3-5	Guerra	Márquez	Despaigne	65-52	T2nd/18.0	20,769	3:06
118	8/14	H/N	ATL	W	3-0	Dunn	Brothers	Holland	66-52	T2nd/17.5	33,641	2:44
119	8/15	H/N	ATL	L	3-4	Neshek	Freeman	Vizcaino	66-53	T2nd/18.0	28,655	2:53
120	8/16	H/N	ATL	W	17-2	Gray	Foltynewicz	None	67-53	2nd/18.0	30,965	3:16
121	8/17	H/D	ATL	L	4-10	Sims	Hoffman	None	67-54	T2nd/19.0	30,020	3:27
122	8/18	H/N	MIL	W	8-4	Márquez	Garza	None	68-54	2nd/19.0	32,385	2:55
123	8/19	H/N	MIL	L	3-6	Swarzak	Holland	Knebel	68-55	2nd/20.0	47,216	3:14
124	8/20	H/D	MIL	L	4-8	Anderson	Freeland	Knebel	68-56	2nd/20.5	32,426	4:04
125	8/22	R/N	at KC	L	2-3	Duffy	Gray	Alexander	68-57	3rd/21.5	22,868	2:51
126	8/23	R/N	at KC	L	4-6	Maurer	Holland	None	68-58	3rd/21.5	25,752	3:36
127	8/24	R/D	at KC	W	3-2	Ottavino	Minor	Holland	69-58	3rd/21.5	25,314	2.43
128	8/25	R/N	at ATL	L	2-5	Teheran	Bettis	Vizcaino	69-59	3rd/22.5	33,577	2:32
129	8/26	R/N	at ATL	W	7-6	Neshek	Vizcaino	McGee	70-59	3rd/21.5	32,448	3:24
130	8/27	R/D	at ATL	W	3-0	Gray	Foltynewicz	McGee	71-59	3rd/20.5	28,154	3:09
131	8/28	H/N	DET	L	3-4	Zimmermann	Senzatela	Greene	71-60	3rd/21.0	30,754	3:29
132	8/29	H/N	DET	W	7-3	Neshek	Fulmer	None	72-60	3rd/20.0	30,721	3:08
133	8/30	H/D	DET	L	2-6	Verlander	Bettis	None	72-61	3rd/19.5	29,281	3:03
	-				•), 35 HR, 11 SE	•					
134	9/1	H/N	ARI	L	5-9	Walker	Freeland	None	72-62	3rd/20.5	29,628	3:48
135	9/2	H/N	ARI	L	2-6	Corbin	Gray	None	72-63	3rd/20.0	39,442	3:38
136	9/3	H/D	ARI	L	1-5	Godley	Márquez	Sherfy	72-64	3rd/20.0	33,838	3:13
137	9/4	H/D	SF	W	4-3	Holland	Okert	None	73-64	3rd/19.0	28,300	3:15
138	9/5	H/N	SF	W	9-6	Rusin	Blach	Holland	74-64	3rd/18.0	24,245	3:31
139	9/6	H/N	SF	L	3-11	Cueto	Freeland	None	74-65	3rd/18.0	26,674	3:32
140	9/7	R/N	at LAD	W	9-1	Gray	Kershaw	None	75-65	3rd/17.0	51,492	3:35
141	9/8	R/N	at LAD	W	5-4	Rusin	Darvish	Holland	76-65	3rd/16.0	53,632*	3:32
142	9/9	R/N	at LAD	W	6-5	Bettis	Wood	Holland	77-65	3rd/15.0	52,884*	3:29
143	9/10	R/D	at LAD	W	8-1	Chatwood	Hill	None	78-65	3rd/14.0	50,161*	3:16
144	9/11	R/N	at ARI	W	5-4	Anderson	Barrett	Holland	79-65	3rd/13.0	24,178	3:40
145	9/12	R/N	at ARI	W	4-2	Gray	Hernandez	Rusin	80-65	3rd/13.0	27,526	2:54
146	9/13	R/N	at ARI	L	2-8	Corbin	Márquez	None	80-66	3rd/14.0	26,714	3:00
147	9/14	R/D	at ARI	L	0-7	Godley	Bettis	None	80-67	3rd/14.5	20,317	2:53
148	9/15	H/N	SD	W	6-1	Chatwood	Richard	None	81-67	3rd/14.5	39,243	2:50
149	9/16	H/N	SD	W	16-0	Anderson	Lyles	None	82-67	3rd/14.5	48,247*	3:13
150	9/17	H/D	SD	L	3-4	Yates	Holland	Hand	82-68	3rd/14.0	34,634	3:00
151	9/19	R/N	at SF	L	3-4	Dyson	Rusin	None	82-69	3rd/14.0	40,686	2:57
152	9/20	R/D	at SF	L	0-4	Moore	Chatwood	None	82-70	3rd/14.0	39.775	2:52
153	9/21	R/N	at SD	L	0-3	Richard	Anderson	Hand	82-71	3rd/15.0	30,944	2:46
154	9/22	R/N	at SD	W	4-1	Gray	Lyles	Holland	83-71	3rd/15.0	25,273	2:51
155	9/23	R/N	at SD	L	0-5	Chacin	Bettis	None	83-72	3rd/15.0	33,899	3:11
156	9/24	R/D	at SD	W	8-4	Márquez	Perdomo	None	84-72	3rd/15.0	28,339	3:02
157	9/25	H/N	MIA	L	4-5	Despaigne	Chatwood	Barraclough	84-73	3rd/16.0	24,685	3:30
158	9/26	H/N	MIA	W	6-0	Anderson	Ureña	None	85-73	3rd/16.0	30,409	2:39
159	9/27	H/D	MIA	W	15-9	Gray	Conley	None	86-73	3rd/16.0	27,497	3:27
160	9/29	H/N	LAD	W	9-1	Bettis	Ryu	None	87-73	3rd/15.0	48,395*	3:19
161	9/30	H/N	LAD	L	3-5	Morrow	Chatwood	Jansen	87/74	3rd/ 16.0	48,103*	2:59
162	10/1	H/D	LAD	L	3-6	Maeda	Freeland	Fields	87/75	3rd/ 17.0	32, 946	3:39

Sept./Oct.: 15-14 / .271 AVG, 143 R (4.9 R/G), 32 HR, 10 SB / 4.09 ERA (255.1 IP, 116 ER), 26 HR, 88 BB, 238 SO, .260 OAVG







Rockies All-Time Record

	—OVERALL— W L Pct. Pos.			at	on the	vs.	vs.	vs.	vs.			
Year	W	L	Pct.	Pos.	GB	Home	Road	West	Central	East	AL	Manager
1993	67	95	.414	6/7	37.0	39-42	28-53	31-47		36-48	_	Baylor
1994	53	64	.453	3/4	6.5	25-32	28-32	12-18	25-22	16-24	_	Baylor
1995+	77	67	.535	2/4	1.0	44-28	33-39	21-18	31-26	25-23	_	Baylor
1996	83	79	.512	3/4	8.0	55-26	28-53	19-20	36-26	28-33	_	Baylor
1997	83	79	.512	3/4	7.0	47-34	36-45	30-25	31-24	13-23	9-7	Baylor
1998	77	85	.475	4/5	21.0	42-39	35-46	24-20	25-33	24-24	4-8	Baylor
1999	72	90	.444	5/5	28.0	39-42	33-48	23-29	21-32	24-21	4-8	Leyland
2000	82	80	.506	4/5	15.0	48-33	34-47	23-29	29-24	24-21	6-6	['] Bell
2001	73	89	.451	5/5	19.0	41-40	32-49	32-44	24-18	15-17	2-10	Bell
2002	73	89	.451	4/5	25.0	47-34	26-55	31-45	17-19	18-14	7-11	Bell/Hurdle
2003	74	88	.457	4/5	26.5	49-32	25-56	35-41	19-20	11-21	9-6	Hurdle
2004	68	94	.420	4/5	25.0	38-43	30-51	39-37	10-26	11-21	8-10	Hurdle
2005	67	95	.414	5/5	15.0	40-41	27-54	32-41	15-28	14-17	6-9	Hurdle
2006	76	86	.469	t4/5	12.0	44-37	32-49	31-44	16-23	18-15	11-4	Hurdle
2007+	90	73	.552	2/5	0.5	51-31	39-42	43-30	20-20	17-15	10-8	Hurdle
2008	74	88	.457	3/5	10.0	43-38	31-50	31-41	21-18	15-21	7-8	Hurdle
2009+	92	70	.568	2/5	3.0	51-30	41-40	17-16	31-11	33-39	11-4	Hurdle/Tracy
2010	83	79	.512	3/5	9.0	52-29	31-50	37-35	21-20	16-18	9-6	Tracy
2011	73	89	.451	4/5	21.0	38-43	35-46	28-44	22-20	15-18	8-7	Tracy
2012	64	98	.395	5/5	30.0	35-46	29-52	28-44	19-19	28-44	2-13	Tracy
2013	74	88	.457	5/5	18.0	45-36	29-52	38-38	18-13	13-22	5-15	Weiss
2014	66	96	.407	4/5	28.0	45-36	21-60	36-40	10-23	13-20	7-13	Weiss
2015	68	94	.420	5/5	24.0	36-45	32-49	32-44	15-17	16-18	5-15	Weiss
2016	75	87	.463	3/5	16.0	42-39	33-48	35-41	11-21	20-14	9-11	Weiss
2017+	87	75	.537	3/5	17.0	46-35	41-40	42-34	18-15	17-16	10-10	Black
Totals	1871	2117	.469			1082-911	789-1206	749-890	505-518	468-520	149-18	9

+ NL Wild Card winners

ROCKIES BY BALLPARK

ROCKIES B	DA	LLI AMI	
Ballpark	Games	W-L	Pct.
3Com Park (SF)	45	13-32	.289
Angel Stadium (LAA)	19	6-13	.316
Astrodome (HOU)	41	17-24	.415
AT&T Park (SF)	163	61-102	.374
Atlanta-Fulton County (ATL)	23	5-18	.217
Busch Stadium II (STL)	58	29-29	.500
Busch Stadium III (STL)	43	12-31	.279
Camden Yards (BAL)	12	6-6	.500
Chase Field (ARI)	177	63-114	.356
Cinergy Field (CIN)	49	18-31	.367
Citi Field (NYM)	32	14-18	.438
Citizens Bank Park (PHI)	49	19-30	.388
Comerica Park (DET)	15	5-10	.333
Coors Field (COL)	1,855	1,018-837	.549
Dodger Stadium (LAD)	206	78-128	.379
Fenway Park (BOS)	11	4-7	.364
Globe Life Park (TEX)	15	6-9	.400
Great American Ball Park (CIN)	47	22-25	.468
Guaranteed Rate Field (CWS)	3	2-1	.667
Kauffman Stadium (KC)	11	3-8	.273
Kingdome (SEA)	5	1-4	.200
Marlins Park (MIA)	21	6-15	.286
Metrodome (MIN)	3	1-2	.333
Mile High Stadium (COL)	138	64-74	.464
Miller Park (MIL)	56	25-31	.446
Milwaukee County (MIL)	14	5-9	.357
Minute Maid (HOU)	45	13-32	.289
Monterrey Stadium (Mexico)	1	1-0	1.000
Nationals Park (WAS)	32	20-12	.625
O.co Coliseum (OAK)	14	5-9	.357
Olympic Stadium (MON)	52	26-26	.500
PETCO Park (SD)	130	64-66	.492
PNC Park (PIT)	60	23-37	.383
Progressive Field (CLE)	14	4-10	.286
Qualcomm Stadium (SD)	79	36-43	.456
RFK Stadium (WAS)	11	7-4	.636
Rogers Centre (TOR)	9	0-9	.000
SAFECO Field (SEA)	14	7-7	.500
Shea Stadium (NYM)	66	20-46	.303
Sun Life Stadium (FLA)	78	29-49	.372
SunTrust Park (ATL)	3	2-1	.667
Target Field (MIN)	6	3-3	.500
Three Rivers Stadium (PIT)	41	19-22	.463
Tropicana Field (TB)	3	0-3	.000
Turner Field (ATL)	70	24-46	.343
Veterans Stadium (PHI)	47	20-27	.426
Wrigley Field (CHC)	94	43-51	.457
Yankee Stadium (New) (NYY)	5	2-3	.400
Yankee Stadium (Old) (NYY)	3	0-3	.000

C	JUNIT	V I	
State	Games	W-L	Pct.
ARIZONA	177	63-114	.356
CALIFORNIA	646	259-387	.401
COLORADO	1,983	1,082-911	.543
FLORIDA	102	35-67	.343
GEORGIA	96	31-65	.323
ILLINOIS	97	45-52	.464
MARYLAND	12	6-6	.500
MASSACHUSETTS	11	4-7	.364
MICHIGAN	15	5-10	.333
MINNESOTA	6	2-4	.333
MISSOURI	112	44-68	.393
NEW YORK	106	36-70	.340
OHIO	107	43-65	.406
PENNSYLVANIA	199	82-117	.412
WASHINGTON	19	8-11	.421
WISCONSIN	70	30-40	.429
TEXAS	101	36-65	.356
DISTRICT OF COLUMBIA	43	27-16	.628
By Country	Games	W-L	Pct.
CANADA	61	26-35	.426
*MEXICO	I	1-0	1.000
UNITED STATES	3,926	1,844-2,082	.470

*Note: Rockies opened their 1999 season at Monterrey, Mexico, with an 8-2 victory over the Padres. Although it was a neutral site, it counted as a road game in the standings. Therefore the Rockies' career road record in the state of California, and at Qualcomm Stadium is actually one game less than their all-time road record against the Padres would add up to be.

(Rockies All-Time Record, continued)

ROCKIES MANAGERS	_	_	 				_	_	_	_
				•	•	•		_		_

Managan	C	Vasus	Descud	Det	First Win
Manager	Seasons	Years	Record	Pct.	
Don Baylor	1993-98	6	440-469	.484	April 9, 1993 vs. Montreal
Jim Leyland	1999	1	72-90	.444	April 4, 1999 at San Diego (@ Mexico)
Buddy Bell	2000-02	3	161-185	.465	April 4, 2000 at Atlanta
Clint Hurdle	2002-09	8	534-625	.461	April 26, 2002 vs. Philadelphia
Jim Tracy	2009-2012	4	294-308	.488	May 29, 2009 vs. San Diego
Walt Weiss	2013-2016	4	283-365	.437	April 2, 2013 at Milwaukee
Bud Black	2017-present	1	87-75	.537	April 3, 2017 at Milwaukee

	ALL-TIME MISCELLANEOUS Year Grass Artificial Day Night vs.LHS vs.RHS SHO One-Run X-Inn														
Year	Grass	Artificial	Day	Night	vs LHS	vs RHS	SHO	One-Run	X-Inn						
1993	53-72	14-23	26-32	41-63	14-27	53-68	0-13	26-20	8-4						
1994	42-50	11-14	23-25	30-39	11-12	42-52	5-4	19-14	3-2						
1995	63-52	14-15	32-18	45-49	28-17	49-50	1-11	19-19	5-7						
1996	72-59	11-20	36-27	47-52	20-24	63-55	4-4	23-16	7-3						
1997	72-60	11-19	42-36	41-43	20-19	63-60	5-8	19-17	4-5						
1998	61-71	16-14	25-27	52-58	18-32	59-53	5-6	23-24	6-5						
1999	63-77	9-13	29-38	43-52	23-28	49-62	2-3	24-23	4-6						
2000	70-74	12-6	27-30	55-50	24-13	58-67	2-8	23-20	6-5						
2001	70-85	3-4	28-30	45-59	15-19	58-70	8-2	18-28	5-5						
2002	71-82	2-7	28-28	45-61	16-26	57-63	8-7	18-19	5-5						
2003	72-81	2-7	27-29	47-59	20-26	54-62	4-12	17-22	2-7						
2004	67-89	1-5	24-35	44-59	26-21	42-73	2-6	16-24	3-11						
2005	67-95	-	22-30	45-65	18-25	49-70	4-10	25-24	4-4						
2006	76-86	-	22-21	54-65	17-12	59-74	8-12	19-25	8-4						
2007	90-70	0-3	26-21	64-52	20-24	70-49	7-8	19-19	11-10						
2008	74-88	-	17-30	57-58	26-21	48-67	8-6	25-20	11-15						
2009	92-70	-	31-23	61-47	27-26	65-44	7-9	23-20	4-5						
2010	83-79	-	34-22	49-57	34-27	49-52	10-12	28-30	8-10						
2011	73-89	-	20-31	53-58	25-23	48-66	7-8	21-27	4-8						
2012	64-98	-	16-37	48-61	15-35	49-63	7-10	18-23	5-2						
2013	74-85	0-3	27-26	47-62	20-33	54-55	5-12	25-26	6-9						
2014	66-96	-	24-29	42-67	23-23	43-73	4-11	20-24	7-7						
2015	68-94	-	29-26	39-68	11-32	57-62	4-8	20-24	3-5						
2016	75-87	-	29-26	46-61	19-29	56-58	9-5	12-20	3-6						
2017	87-75	-	35-23	52-52	28-20	59-55	9-11	21-14	2-3						
Total	1765-1964	106-153	679-700	1192-1417	518-594	1353-1523	135-206	521-542	129-144						

						AN	NU	AL	C	LUE	3 B	ΑT	11T	١G				
Year	AVG	G	AB	R	Н	ТВ	2B	3B	HR	RBI	SH	SF	НВР	BB-I	so	SB-CS	GDP SLG	ОВР
1993	.273	162	5517	758	1507	2329	278	*59	142	704	70	52	46	388-40	944	146-90	125 .422	.323
1994	.274	117	4006	573	1098	1757	206	*39	125	540	50	36	23	378-33	761	91-53	96 .439	.337
1995	*.282	144	4994	*785			259	*43	*200	*749	82	31	56	484-47	943	125-59	118*.471	.350
1996	*.287	162	5590	*961	*1607	*2641	297	37	*221	*909	81	52	82	527-40	1108	*201-66	118 *.472	
1997	*.288	162	5603	*923	*1611	*2677	269	40	*239	*869	73	35	63	562-35	1060	137-65	138 *.478	*.357
1998	*.291	162	5632	826		*2594	*333	36	183	791	*98	41	37	469-29	*949	67-47	148 *.461	.347
1999	*.288	162	*5717	906	*1644	*2696	305	39	*223	863	54	46	43	508-3 I	*863	70-43	125 *.472	.348
2000	*.294	162	*5660		*1664	2573	#320	*53	161	*905	75	*75	42	601-*64	*907	131-61	126 .455	
2001	*.292	162	*5690	*923		*2748	324	*61	213	*874	81	50	61	511-50	*1027	132-54	116 *.483	*.354
2002	*.274	162	5512	778		2329	283	#41	152	726	49	50	56	497-40	1043	103-53	133 .423	.337
2003	.267	162	5518	853	1472	2458	330	31	198	814	55	38	52	619-46	1134	63-37	140 .445	.344
2004	.275	162	5577	833	1531	2536	*331	34	202	795	97	37	54	568-5 I	1181	44-33	132 .455	.345
2005	.267	162	5542	740	1477	2275	280	34	150	704	88	34	64	509-36	1103	65-32	125 .411	.333
2006	.270	162	5562	813	1504	2408	325	54	157	761	*119	45	60	561-64	1108	85-50	119 .433	.341
2007		#163	*5691	860		2489	313	36	171	823	*83	44	58	622-51	1152	100-31	140 .437	.354
2008	.263	162	5557	747	1462	2308	310	28	160	714	*90	38	57	570-36	1209	*141-37	119 .415	.336
2009	.261	162	5398	804	1408	2378	300	*50	190	760	76	*60	47	*660-40	1277	106-55	111 .441	.343
2010	.263	162	5530	770	1452	2349	270	54	173	741	56	47	47	585-53	1274	99-42	103 .425	.336
2011	.258	162	5544	735	1429	2272	274	40	163	697	75	44	57	555-54	1201	118-42	118 .410	.329
2012	*.274	162	5577		#1526		306	52	166	716	74	39	36	450-34	1213	100-40	132 .436	.330
2013	*.270	162	5599	706		*2343	283	36	159	673	65	35	26	427-26	1204	112-32		*.418
2014	*.276	162	*5612	*755	*1551	*2498	*307	41	*186	*721	59	48	48	397-39	1281	85-48	121 *.445	.327
2015	.265	162	5572	*737	1479	*2409	274	*49	186	*702	44	34	33	388-#47	1283	69-38	114 *.432	.315
2016	*.275	162	5614	*845		*2568	*318	47	204	*805	54	34	40	494-35	1330	66-39	113 *.457	.336
2017	*.273	162	5534		*1510	2455	293	38	192	793	*62	41	44	519-46	1408	59-34		.338
Totals	.275	3988	137348		37795	60875	7388	1072	4516	19149	1810	1086	1232	12849-1067	27963	2543-1186	3079 .443	.340
# ti	ed for le	ad * 1	led league															

tied for lead * led league

Λ			UB	131:		117	
	121	JAL	UВ		492		V.

Year	PCT.	G	PO	Α	E	TC	DP	TP	PB	1	Year	PCT.	G	PO	Α	Е	TC	DP	TP	PB
1993	.973	162	4294	1760	167	6221	149	0	П		2006	.985	162	4342	1816	91	6249	190	0	8
1994	.981	117	3093	1259	84	4436	117	0	5		2007	.989	163	4416	1842	68	6326	180	- 1	9
1995	.981	144	3865	1665	107	5637	146	0	10		2008	.985	162	4338	1816	96	6250	176	0	10
1996	.976	162	4268	1901	149	6318	167	0	19		2009	.986	162	4315	1765	87	6167	146	0	6
1997	.983	162	4298	1946	111	6355	202	0	5		2010	.984	162	4326	1706	101	6133	182	0	15
1998	.984	162	4298	1795	102	6195	193	0	9		2011	.984	162	4343	1758	98	6199	156	0	17
1999	.981	162	4287	1737	118	6142	189	0	9		2012	.980	162	4266	1718	122	6106	139	0	22
2000	.985	162	4290	1727	94	6111	176	0	15		2013	.986	162	4308	1855	90	6253	162	0	13
2001	.984	162	4290	1693	96	6079	167	0	14		2014	.983	162	4293	1808	106	6207	166	- 1	20
2002	.982	162	4280	1701	112	6093	158	0	12		2015	.985	162	4279	1818	95	6192	171		7
2003	.981	162	4260	1785	116	6161	165	- 1	11		2016	.982	162	4288	1749	110	6147	148	0	13
2004	.986	162	4306	1823	89	6218	161	0	15		2017	.987	162	4313	1730	77	6120	169	0	18
2005	.981	162	4256	1706	118	6080	158	0	14		Totals	.983	3988	105912	43886	2604	152402	4130	0	307
2006	.985	162	4342	1816	91	6249	190	0	8											

(Rockies All-Time Record, continued)

	ANNUAL CLUB PITCHING																		
Year	w	L	ERA	G	GS	CG	SHO	sv	IP	н	R	ER	HR	НВ	ВВ	IBB	so	WP	вк
1993	67	95	5.41	162	162	9	0	35	1431.1	1664	967	860	181	41	609	66	913	82	22
1994	53	64	5.15	117	117	4	5	28	1031.0	1185	638	590	120	49	448	43	703	50	- 11
1995	77	67	4.97	144	144	- 1	- 1	43	1288.1	1443	783	711	160	41	512	31	891	62	13
1996	83	79	5.59	162	162	5	4	34	1422.2	1597	964	884	198	69	624	19	932	66	- 11
1997	83	79	5.25	162	162	9	5	38	1432.2	1697	908	836	196	67	566	23	870	50	6
1998	77	85	4.99	162	162	9	5	36	1432.2	1583	855	794	174	63	562	17	951	47	9
1999	72	90	6.01	162	162	12	2	33	1429.0	1700	1028	955	237	60	737	46	1032	70	3
2000	82	80	5.26	162	162	7	2	33	1430.0	1568	897	835	221	72	588	72	1001	40	5
2001	73	89	5.29	162	162	8	8	26	1430.0	1522	906	841	239	64	598	71	1058	38	- 1
2002	73	89	5.20	162	162	- 1	8	43	1426.2	1554	898	825	225	64	582	49	920	42	6
2003	74	88	5.20	162	162	3	4	34	1420.0	1629	892	821	200	84	552	51	866	48	8
2004	68	94	5.54	162	162	3	2	36	1435.1	1634	923	883	198	71	697	84	947	66	6
2005	67	95	5.13	162	162	4	4	37	1418.2	1600	862	808	175	84	604	54	981	65	6
2006	76	86	4.66	162	162	5	8	34	1447.1	1549	812	749	155	66	553	81	952	43	2
2007	90	73	4.32	163	163	4	7	39	1472.0	1497	758	706	164	59	504	61	967	35	8
2008	74	88	4.77	162	162	3	8	36	1446.0	1547	822	766	148	53	562	49	1041	61	7
2009	92	70	4.22	162	162	5	7	45	1438.1	1427	715	675	141	46	528	51	1154	48	5
2010	83	79	4.14	162	162	6	12	35	1442.0	1405	717	663	139	56	525	54	1234	77	12
2011	73	89	4.43	162	162	5	7	41	1447.2	1471	774	713	176	48	522	47	1118	65	7
2012	64	98	5.22	162	162	0	7	36	1422.0	1637	890	824	198	47	566	61	1144	94	6
2013	74	88	4.44	162	162	- 1	5	35	1436.0	1545	760	708	136	40	517	52	1064	62	15
2014	66	96	4.84	162	162	- 1	4	24	1431.0	1528	818	770	173	54	531	32	1074	72	8
2015	68	94	5.04	162	162	4	4	36	1426.1	1579	844	799	183	48	579	42	1112	66	6
2016	75	87	4.91	162	162	2	9	37	1429.1	1532	860	779	181	70	547	38	1223	72	5
2017	87	75	4.51	162	162	- 1	9	47	1437.2	1453	757	72 I	190	50	532	20	1270	69	10
Totals	1871	2117	4.98	3988	3988	112	137	90 I	35304.0	38546	21048	19516	4508	1466	14145	1214	25418	1489	198

ANNUAL STARTING PITCHING

Year	W	L	ERA	IP	Н	R	ER	HR	ВВ	so
1993	37	73	5.48	878.2	1072	594	536	113	348	492
1994	35	46	5.30	652.I	765	404	384	75	251	385
1995	51	48	5.19	772.I	900	487	445	104	297	465
1996	50	52	5.67	918.2	1065	634	580	130	396	478
1997	54	59	5.48	954.I	1177	635	581	143	363	526
1998	52	69	5.62	983.I	1131	657	614	137	388	640
1999	49	65	6.19	935.I	1115	691	643	159	466	636
2000	46	60	5.59	923.I	1071	612	573	155	360	614
2001	49	63	5.48	958.I	1053	625	584	158	407	706
2002	55	59	5.24	926.I	1004	586	539	149	376	528
2003	55	65	5.57	890.2	1043	596	55 I	125	356	478
2004	49	55	5.54	935.2	1091	600	576	127	453	567
2005	49	70	5.30	932.2	1101	589	549	115	381	561
2006	52	63	4.72	985.0	1073	566	517	103	353	593
2007	55	47	4.58	943.I	1003	519	480	116	312	587
2008	54	61	5.14	910.1	1014	553	520	98	353	593
2009	69	50	4.10	971.1	967	469	442	89	351	735
2010	58	52	4.21	955.0	939	484	447	83	363	779
2011	53	68	4.73	939.0	969	531	493	111	373	665
2012	29	68	5.81	765.0	939	536	494	127	310	555
2013	54	60	4.57	880.I	962	482	447	83	323	590
2014	44	65	4.89	905.I	967	520	492	111	332	629
2015	41	62	5.27	857.2	984	533	502	127	330	621
2016	53	58	4.79	905.0	969	539	482	113	340	746
2017	63	56	4.59	887.0	923	472	452	126	319	721
Totals	1256	1494	5.15	22566.1	25297	13914	12923	2977	8901	14890

ANNUAL RELIEF PITCHING

Year	G	APP	W	L	ERA	IP	Н	R	ER	HR	ВВ	so
1993	153	453	30	22	5.36	552.2	592	373	329	68	261	421
1994	113	329	18	18	4.94	378.2	420	234	208	45	197	318
1995	143	456	26	19	4.64	516.0	543	296	266	56	215	426
1996	157	447	33	27	5.45	504.0	532	330	305	68	228	454
1997	153	426	29	20	4.80	478.I	520	273	255	53	203	344
1998	153	406	25	16	3.65	449.1	452	198	182	37	174	311
1999	151	420	23	25	5.72	493.2	585	337	314	78	271	396
2000	155	478	36	20	4.74	506.2	497	285	267	66	228	387
2001	154	476	24	26	4.90	471.2	469	281	257	81	191	352
2002	161	506	18	30	5.16	500.I	550	312	287	76	206	392
2003	159	500	19	23	4.68	529.1	586	296	275	75	196	388
2004	159	473	19	39	5.53	499.2	543	323	307	71	244	380
2005	158	459	18	25	4.83	486.0	499	273	261	60	223	420
2006	157	499	24	23	4.52	462.1	476	246	232	52	200	359
2007	159	529	35	26	3.85	528.2	494	239	226	48	192	380
2008	159	485	20	27	4.13	535.2	533	269	246	50	209	448
2009	157	484	23	20	4.49	467.0	460	246	233	52	177	419
2010	156	513	25	27	3.99	487.0	466	233	216	56	162	455
2011	157	517	20	21	3.89	508.2	502	243	220	65	149	453
2012	162	575	35	30	4.52	657.0	698	354	330	71	256	589
2013	161	503	20	28	4.23	555.2	583	278	261	53	194	474
2014	161	547	22	31	4.76	525.2	561	298	278	62	199	445
2015	158	584	27	32	4.70	568.2	595	311	297	56	249	491
2016	160	533	22	29	5.10	524.1	563	321	297	68	207	477
2017	161	549	24	19	4.40	550.2	530	285	269	64	213	549
Totals	3877	12148	615	623	4 68	12737.2	13240	7134	6620	1531	5244	10528

Rockies By Month

14-13

14-13

9-18

13-15

8-20 12-17 13-14

15-12

326-355

MARCH

1-0

0-1

1-1

11-12

17-8

11-11

16-11

16-12 11-10

11-12 16-10

287-295

12-17

8-21

10-18

12-16

12-15 11-16

13-15 17-12

310-393

<u>Year</u> 1993

1994

1995 1996 1997

1998

1999

2000

2001

2002

2003

2004

2005

2006 2007 2008

2009

2010

2011

2012

2013

2014 2015

2016 2017

Totals

	ALL	-IIME B	Y MON	I		
APRIL	MAY	JUNE	JULY	AUGUST	SEPT.	ост
8-14	7-22	11-14	10-17	14-16	17-9	0-3
10-12	13-15	13-16	14-14	3-7		
4-I	13-15	15-12	17-11	11-17	16-11	1-0
11-14	14-11	15-14	14-14	16-14	13-12	
17-7	12-17	14-15	8-19	17-12	15-9	
11-16	12-16	13-15	11-14	15-14	14-10	
9-10	12-17	13-13	12-18	14-16	11-14	1-2
11-14	17-8	15-10	7-22	18-11	13-15	1-0
13-11	13-16	12-15	7-19	14-13	12-11	2-4
10-16	19-10	10-17	9-16	13-16	12-14	
15-12	12-17	15-13	14-13	9-19	9-14	
9-12	10-19	9-17	18-10	9-18	13-15	0-3
6-15	9-20	12-15	10-17	15-14	14-13	1-1
15-10	12-16	14-12	10-16	11-17	14-14	0-I
10-16	15-13	14-13	15-9	15-14	20-8	1-0
11-17	9-19	12-15	17-10	15-13	10-14	
8-12	12-17	21-7	15-11	16-12	18-9	2-2
11.12						

13-13

7-17 10-16

8-17 9-15 15-12 12-12

294-367

15-12

13-15

10-18 10-18

12-16 12-15

326-366

14-14

9-16

9-20

10-15

12-13 13-16

11-16

15-13

314-315

0-3

2-1

2-2 0-2 0-1

13-25

		MC	NTH	1-BY	-MO	NT	1 TE	MA	BAT	TIN	G			
	Avg	G	AB	R	Н	2B	3B	HR	RBI	SB	ВВ	so	OBP	SLG
April, 1993	.274	22	734	103	201	34	8	16	97	30	59	99	.328	.407
May, 1993	.251	29	993	114	249	39	8	20	105	21	72	142	.308	.367
June, 1993	.298	25	853	137	254	51	6	23	126	26	64	172	.347	.453
July, 1993	.272	27	903	114	246	55	11	26	111	21	47	160	.310	.444
August, 1993	.248	30	1029	116	255	40	9	27	107	20	62	204	.293	.383
Sept., 1993	.313	26	910	166	285	55	17	28	151	28	79	145	.372	.503
October, 1993	.179	3	95	8	17	4	0	2	7	0	5	22	.218	.284
1993 Totals	.273	162	5517	758	1507	278	59	142	704	146	388	944	.323	.422
April, 1994	.275	22	768	129	211	37	8	36	119	20	72	153	.339	.484
May, 1994	.260	28	957	113	249	36	10	29	107	23	87	215	.321	.410
June, 1994	.304	29	999	159	304	73	6	27	150	27	85	173	.362	.470
July, 1994	.260	28	953	142	248	44	ıĭ	29	136	17	112	164	.337	.421
August, 1994	.261	10	329	30	86	16	4	4	28	4	22	56	.307	.371
1994 Totals	.274	117	4006	573	1098	206	39	125	540	91	378	761	.337	.439
April, 1995	.213	5	178	24	38	10	- 1	3	24	6	16	39	.294	.331
May, 1995	.295	28	995	167	294	57	4	40	160	28	96	191	.361	.481
June, 1995	.271	27	889	108	241	53	4	30	104	13	93	153	.344	.441
July, 1995	.292	28	989	169	289	36	13	45	162	23	91	204	.353	.491
August, 1995	.270	28	984	158	266	46	10	51	146	29	99	196	.343	.493
Sept., 1995	.285	27	924	149	263	52	9	29	143	26	85	159	.352	.455
October, 1995	.429	l l	35	10	15	5	2	2	10	0	4		.476	.857
1995 Totals	.282	144	4994	785	1406	259	43	200	749	125	484	943	.350	.471
April, 1996	.278	25	869	128	242	39	7	30	122	17	84	188	.353	.443
May, 1996	.278	25	840	156	236	45	8	32	148	32	89	169	.354	.468
June, 1996	.315	29	1040	209	328	65	4	51	199	35	111	210	.385	.533
July, 1996	.280	28	976	145	273	51	4	30	139	42	81	173	.343	.432
August, 1996	.293	30	1024	187	300	51	9	53	174	42	94	215	.354	.516
Sept., 1996	.271	25	841	136	228	46	5	25	127	33	68	153	.333	.427
1996 Totals	.287	162	5590	961	1607	297	37	221	909	201	527	1108	.355	.472
April, 1997	.316	24	841	171	266	41	5	38	159	31	93	153	.391	.512
May, 1997	.266	29	987	150	263	44	6	39	143	26	112	173	.345	.442
June, 1997	.297	29	1018	174	302	48	9	44	166	22	102	183	.366	.491
July, 1997	.267	27	931	125	249	45	7	30	111	22	85	199	.334	.427
August, 1997	.299	29	993	156	297	58	7	48	149	14	90	191	.361	.517
Sept., 1997	.281	24	833	147	234	33	6	40	141	22	80	161	.347	.479
1997 Totals	.288	162	5603	923	1611	269	40	239	869	137	562	1060	.357	.478
March, 1998	.325	- 1	40	9	13	3	0	2	9	0	4	3	.386	.675
April, 1998	.323	27	950	146	286	57	7	25	139	12	88	144	.360	.455
May, 1998	.259	28	963	112	249	56	5	34	109	16	79	163	.319	.433
June, 1998	.267	28	965	128	258	47	8	27	125	9	80	193	.325	.417
July, 1998	.308	25	863	130	266	58	6	38	125	2	47	136	.346	.521
August, 1998	.307	29	1017	157	312	73	4	27	151	19	85	155	.360	.466
Sept., 1998	.307	24	834	144	256	39	6	30	133	9	86	155	.376	.476
1998 Totals	.291	162	5632	826	1640	333	36	183	791	67	469	949	.347	.461

(Month-by-Month Team Batting, continued)

	Avg	G	AB	R	<u>H</u>	2B	3B	HR	RBI	SB	BB	SO	OBP	SLG
April, 1999 May, 1999	.269 .268	19 29	65 I 1008	101 143	175 270	36 44	2 9	19 33	95 130	6 16	62 92	109 172	.337 .330	.418 .428
June, 1999	.308	26	937	175	289	45	10	48	170	10	67	124	.356	.531
July, 1999	.299	30	1062	155	318	62	3	43	151	ii	94	126	.360	.485
August, 1999	.290	30	1801	166	313	60	4	35	155	13	91	177	.346	.450
Sept., 1999	.285	25	871	146	248	52	10	42	143	14	89	143	.351	.512
October, 1999	.290	3	107	20	31	6	- 1	3	19	0	13	12	.368	.449
1999 Totals	.288	162	5717	906	1644	305	39	223	863	70	508	863	.348	.472
April, 2000	.283	25	841	144	238	47	15	23	133	18	93	129	.357	.457
May, 2000	.316	25	867	183	274	45	11	36	172	26	109	153	.388	.518
June, 2000	.304	25	866	167	263	62	13	23	156	31	109	156	.382	.485
July, 2000	.257 .310	29 29	1000 1076	134 178	257 334	42 68	5 4	21 26	131 163	15 28	90 93	143 164	.318 .366	.372 .454
August, 2000 Sept., 2000	.290	28	969	152	281	56	5	31	141	13	103	153	.359	.454
October, 2000	.415	Ĭ	41	10	17	0	Ö	i	9	0	4	9	.467	.488
2000 Totals	.294	162	5660	968	1664	320	53	161	905	131	60 I	907	.362	.455
April, 2001	.309	24	841	161	260	53	8	41	154	15	80	158	.370	.537
May, 2001	.286	29	1031	172	295	69	8	32	165	29	107	190	.360	.462
June, 2001	.302	27	948	162	286	42	5	48	154	17	80	160	.357	.508
July, 2001	.258	26	894	112	231	43	10	25	105	17	75	161	.318	.413
August, 2001	.297	27	945	151	281	57	12	30	142	26	81	179	.357	.478
Sept., 2001	.310	23	820	135	254	51 9	16	26	125	21	77	143	.374	.506
October, 2001 2001 Totals	.265 . 292	162	211 5690	923	56 1663	324	2 61	213	29 874	7 132	511	36 1027	.304 .354	.483 .483
2001 1000.5	1272		5070								• • • • • • • • • • • • • • • • • • • •			1.00
April, 2002	.261	26	853	115	223	37	8	21	106	14	84	194	.331	.397
May, 2002	.285	29	1002	164	286	53	7	38	155	26	103	180	.354	.466
June, 2002	.266 .260	27 25	924 842	116 107	246 219	48 40	4	27 19	113 103	15 10	83 74	160 152	.327 .325	.415 .382
July, 2002 August, 2002	.268	29	991	132	266	55	11	25	123	20	61	191	.317	.422
Sept., 2002	.298	26	900	144	268	50	8	22	126	18	92	166	.367	.444
2002 Totals	.274	162	5512	778	1508	283	41	152	726	103	497	1043	.337	.423
A:I 2002	200	27	927	172	242	FO	10	27	175	- 11	122	205	2/7	401
April, 2003 May, 2003	.280 .259	27 29	937 958	173 133	262 248	58 53	10 4	37 20	165 126	11 9	122 132	205 214	.367 .349	.481 .385
June, 2003	.276	28	957	148	264	54	5	37	143	4	95	168	.341	.459
July, 2003	.265	27	925	143	245	60	7	32	134	20	98	207	.340	.449
August, 2003	.252	28	947	130	239	60	3	31	124	П	86	170	.322	.420
Sept., 2003	.270 .267	23 162	794 5518	126 853	214 1472	45 330	2 31	198	122 814	63	86 619	170 1134	.346 .344	.486 .445
2003 Totals	.207	102	3310	033	14/2	330	31	170	014	63	017	1134	.344	.443
April, 2004							•							
Apr II, 2004	.279	21	720	127	201	55	2	35	119	6	84	161	.359	.507
May, 2004	.265	29	1018	138	270	56	8	35	129	5	101	209	.335	.439
May, 2004 June, 2004	.265 .265	29 26	1018 890	138 123	270 236	56 53	8 4	35 22	129 120	5 12	101 82	209 196	.335 .329	.439 .408
May, 2004 June, 2004 July, 2004	.265 .265 .292	29 26 28	1018 890 963	138 123 172	270 236 281	56 53 62	8 4 10	35 22 42	129 120 166	5 12 9	101 82 115	209 196 177	.335 .329 .370	.439 .408 .508
May, 2004 June, 2004 July, 2004 August, 2004	.265 .265	29 26	1018 890	138 123	270 236	56 53 62 43	8 4	35 22 42 36	129 120 166 111	5 12	101 82	209 196	.335 .329	.439 .408 .508 .443
May, 2004 June, 2004 July, 2004	.265 .265 .292 .265 .281 .276	29 26 28 27 28 3	1018 890 963 914 974 98	138 123 172 115 150 8	270 236 281 242 274 27	56 53 62 43 55 7	8 4 10 6 3 1	35 22 42 36 30 2	129 120 166 111 143 7	5 12 9 5 7 0	101 82 115 81 99 6	209 196 177 201 208 29	.335 .329 .370 .331 .351	.439 .408 .508
May, 2004 June, 2004 July, 2004 August, 2004 Sept., 2004	.265 .265 .292 .265 .281	29 26 28 27 28	1018 890 963 914 974	138 123 172 115 150	270 236 281 242 274	56 53 62 43 55	8 4 10 6 3	35 22 42 36 30	129 120 166 111 143	5 12 9 5 7	101 82 115 81 99	209 196 177 201 208	.335 .329 .370 .331 .351	.439 .408 .508 .443 .436
May, 2004 June, 2004 July, 2004 August, 2004 Sept., 2004 October, 2004 2004 Totals	.265 .265 .292 .265 .281 .276	29 26 28 27 28 3	1018 890 963 914 974 98	138 123 172 115 150 8 833	270 236 281 242 274 27 1531	56 53 62 43 55 7	8 4 10 6 3 1	35 22 42 36 30 2 202	129 120 166 111 143 7	5 12 9 5 7 0	101 82 115 81 99 6	209 196 177 201 208 29	.335 .329 .370 .331 .351 .318	.439 .408 .508 .443 .436 .429
May, 2004 June, 2004 July, 2004 August, 2004 Sept., 2004 October, 2004 2004 Totals	.265 .265 .292 .265 .281 .276 .275	29 26 28 27 28 3 162	1018 890 963 914 974 98 5577	138 123 172 115 150 8 833	270 236 281 242 274 27 1531	56 53 62 43 55 7 331	8 4 10 6 3 1 34	35 22 42 36 30 2 202	129 120 166 111 143 7 795	5 12 9 5 7 0 44	101 82 115 81 99 6 568	209 196 177 201 208 29 1181	.335 .329 .370 .331 .351 .318 .345	.439 .408 .508 .443 .436 .429 .455
May, 2004 June, 2004 July, 2004 August, 2004 Sept., 2004 October, 2004 2004 Totals April, 2005 May, 2005 June, 2005	.265 .265 .292 .265 .281 .276	29 26 28 27 28 3	1018 890 963 914 974 98 5577 738 985 909	138 123 172 115 150 8 833 105 118 129	270 236 281 242 274 27 1531	56 53 62 43 55 7	8 4 10 6 3 1 34	35 22 42 36 30 2 202	129 120 166 111 143 7 795	5 12 9 5 7 0	101 82 115 81 99 6 568 54 100 88	209 196 177 201 208 29	.335 .329 .370 .331 .351 .318	.439 .408 .508 .443 .436 .429 .455 .435 .400 .416
May, 2004 June, 2004 July, 2004 August, 2004 Sept., 2004 October, 2004 2004 Totals April, 2005 May, 2005 June, 2005 July, 2005	.265 .265 .292 .265 .281 .276 .275 .295 .246 .275 .257	29 26 28 27 28 3 162 21 29 27 27	1018 890 963 914 974 98 5577 738 985 909 904	138 123 172 115 150 8 833 105 118 129 103	270 236 281 242 274 27 1531 218 242 250 232	56 53 62 43 55 7 331 40 47 54 46	8 4 10 6 3 1 34 6 6 4 4	35 22 42 36 30 2 202 17 31 22 24	129 120 166 111 143 7 795	5 12 9 5 7 0 44 9 11 12	101 82 115 81 99 6 568 54 100 88 69	209 196 177 201 208 29 1181 124 211 202 176	.335 .329 .370 .331 .351 .318 .345	.439 .408 .508 .443 .436 .429 .455 .400 .416 .396
May, 2004 June, 2004 July, 2004 August, 2004 Sept., 2004 October, 2004 2004 Totals April, 2005 May, 2005 June, 2005 July, 2005 August, 2005	.265 .265 .292 .265 .281 .276 .275 .295 .246 .275 .257	29 26 28 27 28 3 162 21 29 27 27 27	1018 890 963 914 974 98 5577 738 985 909 904 993	138 123 172 115 150 8 833 105 118 129 103 121	270 236 281 242 274 27 1531 218 242 250 232 255	56 53 62 43 55 7 331 40 47 54 46 43	8 4 10 6 3 1 34 6 6 6 4 4 4 6	35 22 42 36 30 2 202 17 31 22 24 31	129 120 166 111 143 7 795 102 109 121 98 114	5 12 9 5 7 0 44 9 11 12 11 8	101 82 115 81 99 6 568 54 100 88 69 90	209 196 177 201 208 29 1181 124 211 202 176 209	.335 .329 .370 .331 .351 .318 .345 .345 .348 .319 .343 .320 .323	.439 .408 .508 .443 .436 .429 .455 .400 .416 .396 .406
May, 2004 June, 2004 July, 2004 August, 2004 Sept., 2004 October, 2004 2004 Totals April, 2005 May, 2005 July, 2005 July, 2005 August, 2005 Sept., 2005	.265 .265 .292 .265 .281 .276 .275 .295 .246 .275 .257 .257 .257	29 26 28 27 28 3 162 21 29 27 27 29 27	1018 890 963 914 974 98 5577 738 985 909 904 993 937	138 123 172 115 150 8 833 105 118 129 103 121 152	270 236 281 242 274 27 1531 218 242 250 232 255 257	56 53 62 43 55 7 331 40 47 54 46 43 46	8 4 10 6 3 1 34 6 6 4 4	35 22 42 36 30 2 202 17 31 22 24 31 23	129 120 166 111 143 7 795 102 109 121 98 114 149	5 12 9 5 7 0 44 9 11 12 11 8	101 82 115 81 99 6 568 54 100 88 69 90 102	209 196 177 201 208 29 1181 124 211 202 176 209 164	.335 .329 .370 .331 .351 .318 .345 .348 .319 .343 .320 .323 .350	.439 .408 .508 .443 .436 .429 .455 .400 .416 .396 .406 .412
May, 2004 June, 2004 July, 2004 August, 2004 Sept., 2004 October, 2004 2004 Totals April, 2005 May, 2005 June, 2005 July, 2005 August, 2005	.265 .265 .292 .265 .281 .276 .275 .295 .246 .275 .257	29 26 28 27 28 3 162 21 29 27 27 27	1018 890 963 914 974 98 5577 738 985 909 904 993	138 123 172 115 150 8 833 105 118 129 103 121	270 236 281 242 274 27 1531 218 242 250 232 255	56 53 62 43 55 7 331 40 47 54 46 43	8 4 10 6 3 1 34 6 6 4 4 4 6 7	35 22 42 36 30 2 202 17 31 22 24 31	129 120 166 111 143 7 795 102 109 121 98 114	5 12 9 5 7 0 44 9 11 12 11 8	101 82 115 81 99 6 568 54 100 88 69 90	209 196 177 201 208 29 1181 124 211 202 176 209	.335 .329 .370 .331 .351 .318 .345 .345 .348 .319 .343 .320 .323	.439 .408 .508 .443 .436 .429 .455 .400 .416 .396 .406
May, 2004 June, 2004 July, 2004 August, 2004 October, 2004 2004 Totals April, 2005 May, 2005 June, 2005 July, 2005 August, 2005 Sept., 2005 October, 2005 2005 Totals	.265 .265 .295 .281 .276 .275 .295 .246 .275 .257 .257 .257 .274 .303 .267	29 26 28 27 28 3 162 21 29 27 27 29 27 29 27	1018 890 963 914 974 98 5577 738 985 909 904 993 937 76 5542	138 123 172 115 150 8 833 105 118 129 103 121 152 12 740	270 236 281 242 274 27 1531 218 242 250 232 255 257 23	56 53 62 43 55 7 331 40 47 54 46 43 46 4 4 280	8 4 10 6 3 1 34 6 6 4 4 4 6 7 1	35 22 42 36 30 2 202 17 31 22 24 31 23 2	129 120 166 111 143 7 795 102 109 121 98 114 149 11	5 12 9 5 7 0 44 9 11 12 11 8 11 8	101 82 115 81 99 6 568 54 100 88 69 90 102 6	209 196 177 201 208 29 1181 124 211 202 176 209 164 17	.335 .329 .370 .331 .351 .318 .345 .345 .349 .343 .320 .323 .350 .357 .333	.439 .408 .508 .443 .436 .429 .455 .400 .416 .396 .406 .412 .461
May, 2004 June, 2004 June, 2004 July, 2004 August, 2004 Sept., 2004 Cotober, 2004 2004 Totals April, 2005 May, 2005 June, 2005 July, 2005 August, 2005 Sept., 2005 Cotober, 2005 2005 Totals April, 2006	.265 .265 .292 .265 .281 .276 .275 .295 .246 .275 .257 .257 .257 .257 .274 .303 .267	29 26 28 27 28 3 162 21 29 27 27 29 27 29 27 29 27 29 27 29 27 29 27 29 27 29 27 29 27 29 27 29 27 29 27 29 27 29 27 29 27 29 27 27 27 27 27 27 27 27 27 27 27 27 27	1018 890 963 914 974 98 5577 738 985 909 904 993 937 76 5542	138 123 172 115 150 8 833 105 118 129 103 121 152 12 740	270 236 281 242 274 27 1531 218 242 250 232 255 257 23 1477	56 53 62 43 55 7 331 40 47 54 46 43 46 4 280	8 4 10 6 3 1 34 6 6 4 4 4 6 7 1 3 1	35 22 42 36 30 2 202 17 31 22 24 31 23 2 150	129 120 166 111 143 7 795 102 109 121 98 114 149 11	5 12 9 5 7 0 44 9 11 12 11 8 11 8 11 3 65	101 82 115 81 99 6 568 54 100 88 69 90 102 6 509	209 196 177 201 208 29 1181 124 211 202 176 209 164 17	.335 .329 .370 .331 .351 .318 .345 .345 .348 .319 .343 .320 .323 .350 .357	.439 .408 .508 .443 .436 .429 .455 .400 .416 .396 .406 .412 .461 .479
May, 2004 July, 2004 July, 2004 August, 2004 Sept., 2004 October, 2004 2004 Totals April, 2005 July, 2005 July, 2005 August, 2005 Sept., 2005 October, 2005 2005 Totals April, 2006 May, 2006 May, 2006	.265 .265 .295 .281 .276 .275 .295 .246 .275 .257 .257 .257 .257 .257 .257 .257	29 26 28 3 162 21 29 27 27 27 27 27 29 27 27 28 3	1018 890 963 914 974 98 5577 738 985 909 904 993 937 76 5542	138 123 172 115 150 8 833 105 118 129 103 121 152 740	270 236 281 242 274 27 1531 218 242 250 232 255 257 23 1477	56 53 62 43 55 7 331 40 47 54 46 4 280	8 4 10 6 3 1 34 6 6 4 4 4 6 7 1 3 1	35 22 42 36 30 2 2 202 17 31 22 24 31 23 2 150	129 120 166 111 143 7 795 102 109 121 98 114 149 111 704	5 12 9 5 7 0 44 9 11 12 11 8 11 3 65	101 82 115 81 99 6 568 54 100 88 69 90 102 6 509	209 196 177 201 208 29 1181 124 211 202 176 209 164 17 1103	335 329 370 331 351 318 345 349 343 320 323 350 357 333	.439 .408 .508 .443 .429 .455 .400 .416 .396 .406 .412 .461 .411
May, 2004 June, 2004 June, 2004 July, 2004 August, 2004 Sept., 2004 Cotober, 2004 2004 Totals April, 2005 May, 2005 June, 2005 July, 2005 August, 2005 Sept., 2005 Cotober, 2005 2005 Totals April, 2006	.265 .265 .292 .265 .281 .276 .275 .295 .246 .275 .257 .257 .257 .257 .274 .303 .267	29 26 28 27 28 3 162 21 29 27 27 29 27 29 27 29 27 29 27 29 27 29 27 29 27 29 27 29 27 29 27 29 27 29 27 29 27 29 27 29 27 29 27 27 27 27 27 27 27 27 27 27 27 27 27	1018 890 963 914 974 98 5577 738 985 909 904 993 937 76 5542	138 123 172 115 150 8 833 105 118 129 103 121 152 12 740	270 236 281 242 274 27 1531 218 242 250 232 255 257 23 1477	56 53 62 43 55 7 331 40 47 54 46 43 46 4 280	8 4 10 6 3 1 34 6 6 4 4 4 6 7 1 3 1	35 22 42 36 30 2 202 17 31 22 24 31 23 2 150	129 120 166 111 143 7 795 102 109 121 98 114 149 11	5 12 9 5 7 0 44 9 11 12 11 8 11 8 11 3 65	101 82 115 81 99 6 568 54 100 88 69 90 102 6 509	209 196 177 201 208 29 1181 124 211 202 176 209 164 17	.335 .329 .370 .331 .351 .318 .345 .345 .348 .319 .343 .320 .323 .350 .357	.439 .408 .508 .443 .436 .429 .455 .400 .416 .396 .406 .412 .461 .479
May, 2004 June, 2004 June, 2004 June, 2004 July, 2004 August, 2004 Sept., 2004 Cotober, 2004 2004 Totals April, 2005 May, 2005 July, 2005 August, 2005 Sept., 2005 Cotober, 2005 Cotober, 2005 Cotober, 2005 April, 2006 May, 2006 June, 2006 June, 2006 June, 2006 August, 2006 August, 2006 August, 2006	.265 .265 .292 .265 .281 .276 .275 .246 .275 .257 .257 .257 .274 .267 .290 .232 .286 .265 .265	29 26 28 27 28 3 162 21 29 27 27 29 27 2 21 62 28 26 26 28	1018 890 963 914 978 5577 738 985 909 904 993 937 76 5542 896 881 878 876	138 123 172 115 150 8 833 105 118 129 103 121 152 740 137 85 146 119 122	270 236 281 242 274 1531 218 242 250 232 255 23 1477 260 208 252 253 255 257 23	56 53 62 43 55 7 331 40 47 54 46 43 46 4 280 58 50 48 55 57 54 54 55 54 55 54 55 54 55 54 55 54 55 56 56 56 56 56 56 56 56 56 56 56 56	8 4 10 6 3 1 34 6 6 4 4 4 6 7 1 1 34	35 22 42 36 30 2 2 202 17 31 22 24 31 23 2 150 29 21 24 23 22	129 120 166 111 143 7 795 102 109 121 98 114 149 11 704	5 12 9 5 7 0 44 9 11 12 11 8 8 11 3 65	101 82 115 81 99 6 568 54 100 88 69 90 102 6 509	209 196 177 201 208 218 211 202 176 209 164 17 1103	335 329 370 331 351 318 345 348 319 343 320 350 357 357 359 299 355 329 335	.439 .408 .508 .443 .436 .429 .455 .400 .416 .396 .406 .412 .461 .411
May, 2004 June, 2004 June, 2004 August, 2004 August, 2004 Cotober, 2004 2004 Totals April, 2005 May, 2005 June, 2005 July, 2005 August, 2005 Cetober, 2005 Cetober, 2005 April, 2006 May, 2006 July, 2006 July, 2006 July, 2006 July, 2006 July, 2006 Sept., 2006	.265 .265 .292 .265 .281 .276 .275 .295 .246 .275 .257 .257 .257 .274 .303 .267 .290 .232 .286 .265 .265	29 26 28 27 28 3 3 162 21 29 27 27 29 27 29 27 29 26 26 28 26 28 28	1018 890 963 914 978 5577 738 985 909 904 993 76 5542 896 896 898 881 878 964	138 123 172 115 150 8 833 105 118 129 103 121 152 12 740 137 85 146 119 122 199	270 236 281 242 274 1531 218 242 250 232 255 257 23 1477 260 208 252 233 259 285	56 53 62 43 55 7 331 40 47 54 46 43 46 4 280 58 50 48 51 63	8 4 10 6 3 1 34 6 6 6 4 4 4 6 7 1 1 2 5 9 7 1 1 1 1 1 1 1 1 1 1 1 1 1 1 1 1 1 1	35 22 42 36 30 2 2 202 17 31 22 24 31 23 2 2 150 29 21 24 23 22 24 23 22 24 23 26 26 27 28 28 28 28 28 28 28 28 28 28 28 28 28	129 120 166 111 143 7 795 102 109 121 98 114 149 11 704 127 81 139 111 112 186	5 12 9 5 7 0 44 9 11 12 11 8 11 3 65	101 82 115 81 99 6 568 54 100 102 6 509 88 876 88 85 88 8131	209 196 177 201 208 29 1181 124 211 202 176 209 164 171 1103 172 178 178 162 201 205	335 329 370 331 351 348 319 343 320 323 350 357 333 359 299 355 329 335 329 335 329 335 347	.439 .408 .508 .443 .436 .429 .455 .406 .416 .396 .406 .411 .411 .479 .369 .443 .421 .431 .470
May, 2004 July, 2004 July, 2004 August, 2004 Sept., 2004 October, 2004 2004 Totals April, 2005 July, 2005 July, 2005 Sept., 2005 October, 2005 Sept., 2005 October, 2005 April, 2006 May, 2006 July, 2006 July, 2006 July, 2006 August, 2006 Sept., 2006 October, 2006 October, 2006 October, 2006 October, 2006	265 265 292 265 281 276 275 295 246 275 257 257 257 257 257 257 257	29 26 28 27 28 3 162 21 29 27 27 27 29 27 2 162 25 28 26 26 28 28	1018 890 963 914 974 98 5577 738 985 909 904 993 937 76 5542 896 896 881 878 964 1012 35	138 123 172 115 150 8 833 105 118 129 103 121 152 740 137 85 146 119 122 199 5	270 236 281 242 274 1531 218 242 250 232 255 257 23 1477 260 208 252 233 259 287 7	56 53 62 43 55 7 331 40 47 54 46 4 4 280 58 50 58 50 48 51 63 64 64 64 64 64 64 64 64 64 64 64 64 64	8 4 10 6 3 1 34 6 6 4 4 4 6 7 1 1 2 5 9 7 11 10 0 0	35 22 42 36 30 2 2 202 17 31 22 24 31 23 2 150 29 21 24 23 22 24 23 22 24 23 22	129 120 166 111 143 7 795 102 109 121 98 114 149 11 704	5 12 9 5 7 7 0 44 9 11 12 11 8 8 11 3 65	101 82 115 81 99 6 568 54 100 88 69 102 6 509 88 76 88 78 88 85 88 81 31 5	209 196 177 201 208 29 1181 124 211 202 176 209 164 17 1103 172 178 178 178 178 178 162 201 205 12	335 329 370 331 351 318 345 348 319 343 320 323 357 357 333 359 299 355 329 335 357 335 367 37 387 387 387 387 387 387 387 387 387	.439 .408 .508 .443 .436 .429 .455 .400 .416 .396 .406 .412 .461 .411 .479 .369 .443 .421 .43 .470 .400
May, 2004 June, 2004 June, 2004 August, 2004 August, 2004 Cotober, 2004 2004 Totals April, 2005 May, 2005 June, 2005 July, 2005 August, 2005 Cetober, 2005 Cetober, 2005 April, 2006 May, 2006 July, 2006 July, 2006 July, 2006 July, 2006 July, 2006 Sept., 2006	.265 .265 .292 .265 .281 .276 .275 .295 .246 .275 .257 .257 .257 .274 .303 .267 .290 .232 .286 .265 .265	29 26 28 27 28 3 3 162 21 29 27 27 29 27 29 27 29 26 26 28 26 28 28	1018 890 963 914 978 5577 738 985 909 904 993 76 5542 896 896 898 881 878 964	138 123 172 115 150 8 833 105 118 129 103 121 152 12 740 137 85 146 119 122 199	270 236 281 242 274 1531 218 242 250 232 255 257 23 1477 260 208 252 233 259 285	56 53 62 43 55 7 331 40 47 54 46 43 46 4 280 58 50 48 51 63	8 4 10 6 3 1 34 6 6 6 4 4 4 6 7 1 1 2 5 9 7 1 1 1 1 1 1 1 1 1 1 1 1 1 1 1 1 1 1	35 22 42 36 30 2 2 202 17 31 22 24 31 23 2 2 150 29 21 24 23 22 24 23 22 24 23 26 26 27 28 28 28 28 28 28 28 28 28 28 28 28 28	129 120 166 111 143 7 795 102 109 121 98 114 149 11 704 127 81 139 111 112 186	5 12 9 5 7 0 44 9 11 12 11 8 11 3 65	101 82 115 81 99 6 568 54 100 102 6 509 88 876 88 85 88 8131	209 196 177 201 208 29 1181 124 211 202 176 209 164 171 1103 172 178 178 162 201 205	335 329 370 331 351 318 345 348 319 343 320 323 323 357 333 359 299 299 355 329 335 326	.439 .408 .508 .443 .436 .429 .455 .406 .416 .396 .406 .411 .411 .479 .369 .443 .421 .431 .470
May, 2004 July, 2004 July, 2004 July, 2004 August, 2004 Sept., 2004 October, 2004 2004 Totals April, 2005 May, 2005 July, 2005 August, 2005 Sept., 2005 October, 2005 2005 Totals April, 2006 August, 2006 July, 2006 August, 2006 Sept., 2006 October, 2006 Cotober, 2006 2006 Totals April, 2007	.265 .265 .292 .265 .281 .276 .275 .295 .246 .275 .257 .257 .257 .257 .257 .257 .257	29 26 28 27 28 3 162 21 29 27 29 27 29 27 2 162 25 28 26 28 28 1 162 26	1018 890 963 914 98 5577 738 985 909 904 993 937 76 5542 896 881 896 881 1012 35 5562	138 123 172 115 150 8 833 105 118 129 103 121 152 12 740 137 85 146 119 122 199 5 813	270 236 281 242 274 27 1531 218 242 250 232 255 237 233 1477 260 208 252 233 259 285 7	56 53 62 43 55 7 331 40 47 54 46 43 46 4 280 58 50 48 51 63 63 64 64 64 64 64 64 64 64 64 64 64 64 64	8 4 10 6 3 1 34 6 6 4 4 4 6 7 1 1 2 5 9 7 11 10 0 0 0 0 0 0 0 0 0 0 0 0 0 0 0 0	35 22 42 36 30 2 202 17 31 22 24 31 23 2 21 50 29 21 24 23 22 24 23 2 21 24 23 2 21 24 25 26 27 27 27 28 28 29 29 20 20 20 20 20 20 20 20 20 20 20 20 20	129 120 166 111 143 7 795 102 109 121 98 114 149 11 704 127 81 139 111 112 186 5 761	5 12 9 5 7 0 44 9 11 12 2 11 8 11 3 65 12 12 7 7 9 24 20 1 1 8 1 1 1 1 1 1 1 1 1 1 1 1 1 1 1 1	101 82 115 81 99 6 568 54 100 88 69 90 102 6 509 88 76 88 85 88 131 5 561	209 196 177 201 208 29 1181 124 211 202 176 209 164 177 1103 178 178 162 201 205 178 178 178 178 178 178 178 178 178 178	.335 .329 .370 .331 .351 .345 .348 .319 .343 .320 .323 .350 .357 .333 .359 .299 .355 .329 .325 .327 .327 .328 .329 .329 .329 .329 .329 .329 .329 .329	.439 .408 .508 .443 .435 .429 .455 .400 .416 .406 .411 .411 .479 .369 .443 .421 .413 .470 .400 .406 .406
May, 2004 June, 2004 June, 2004 August, 2004 August, 2004 October, 2004 2004 Totals April, 2005 May, 2005 July, 2005 July, 2005 August, 2005 October, 2005 October, 2005 2005 Totals April, 2006 May, 2006 July, 2006 July, 2006 July, 2006 August, 2006 Sept., 2006 October, 2006 August, 2006 Sept., 2006 August, 2006 May, 2007 May, 2007	.265 .265 .292 .265 .281 .276 .275 .295 .246 .275 .257 .257 .257 .257 .257 .257 .257	29 26 28 27 28 3 162 21 29 27 27 29 27 29 27 29 162 28 28 1 162 26 28	1018 890 963 914 974 98 5577 738 985 909 904 993 76 5542 896 881 878 964 1012 35 5562	138 123 172 115 150 8 833 105 118 129 103 121 152 12 740 137 85 146 119 5 813	270 236 281 242 274 27 1531 218 242 250 232 255 237 23 1477 260 208 252 233 259 285 7 1504	56 53 62 43 55 7 331 40 47 54 46 43 46 4 4 280 58 50 48 54 51 63 1 1 325	8 4 10 6 3 3 1 34 6 6 6 4 4 4 6 7 1 1 34 1 2 5 9 7 1 1 1 0 0 0 0 0 0 0 0 0 0 0 0 0 0 0 0	35 22 42 36 30 2 202 17 31 22 24 31 23 2 150 29 21 24 23 22 24 23 27 27 27 28 29 29 21 21 21 21 21 21 21 21 21 21 21 21 21	129 120 166 111 143 7 795 102 109 121 98 114 149 11 704 127 81 139 111 112 186 5 761	5 12 9 5 7 0 44 9 11 8 11 8 11 3 65 12 7 7 9 24 20 1 1 85	101 82 115 81 999 6 568 5568 54 100 88 88 65 67 66 88 85 561 109 97 97	209 196 177 201 208 29 1181 124 211 202 176 209 164 17 1103 172 178 162 201 205 121 1108	335 329 370 331 351 348 318 345 348 319 343 320 323 350 357 333 359 299 335 327 337 348 349 349 349 349 349 349 349 349	.439 .408 .508 .443 .436 .429 .455 .400 .416 .396 .406 .412 .461 .411 .411 .411 .413 .420 .433
May, 2004 July, 2004 July, 2004 August, 2004 Sept., 2004 October, 2004 October, 2004 April, 2005 July, 2005 July, 2005 July, 2005 Sept., 2005 October, 2005 October, 2005 August, 2005 August, 2005 August, 2006 May, 2006 July, 2006 August, 2006 October, 2007 May, 2007 June, 2007 June, 2007	265 265 292 265 291 276 275 295 246 275 257 274 303 267 290 232 286 265 269 282 200 270	29 26 28 27 27 29 27 27 29 162 25 28 1 162 26 28 27 26 28 27 27 26 26 28 28 28 27 26 26 28 27 27 27 27 27 29 26 26 26 27 26 27 27 27 27 27 27 27 27 27 27 27 27 27	1018 890 963 914 98 5577 738 985 909 904 993 937 76 5542 896 881 878 964 1012 35 5562	138 123 172 115 150 8 833 105 118 129 103 121 152 740 137 85 146 119 122 195 813	270 236 281 242 274 27 1531 218 248 2450 232 255 257 23 1477 260 208 252 233 259 285 7 1504	56 53 62 43 55 7 331 40 47 54 46 43 46 4 280 58 50 48 51 63 63 64 7 7 8 8 9 9 9 9 9 9 9 9 9 9 9 9 9 9 9 9	8 4 4 10 6 6 3 1 34 6 6 6 4 4 4 6 6 7 1 34 12 5 9 7 7 11 10 0 0 54 5 7 7 8	35 22 42 36 30 2 2 202 17 31 22 24 23 22 150 29 21 24 23 22 24 23 22 25 27 27 28 29 21 24 21 22 24 25 26 27 27 27 27 27 27 27 27 27 27 27 27 27	129 120 166 111 143 7 795 102 109 121 98 114 149 11 704 127 81 139 111 112 186 5 761	5 12 9 5 7 0 444 9 111 12 111 8 8 111 11 11 12 12 12 12 12 12 12 12 12 12	101 82 115 81 99 99 6 568 54 100 102 6 6 509 88 85 88 85 561 109 97 94	209 196 177 201 208 29 1181 124 202 176 209 164 17 1103 172 178 178 178 178 172 178 179 162 201 205 12 1108	335 329 370 331 318 345 348 319 343 320 350 357 333 359 299 355 367 300 341	.439 .408 .443 .436 .429 .455 .435 .400 .416 .411 .479 .369 .443 .421 .413 .421 .433 .420 .433 .436 .436 .436 .436 .436 .436 .436
May, 2004 June, 2004 June, 2004 June, 2004 July, 2004 August, 2004 Sept., 2004 October, 2004 2004 Totals April, 2005 May, 2005 July, 2005 August, 2005 Sept., 2005 October, 2005 2005 Totals April, 2006 May, 2006 June, 2006 June, 2006 June, 2006 June, 2006 August, 2006 Sept., 2006 Cctober, 2006 Cotober, 2006 2006 Totals April, 2007 May, 2007 June, 2007 June, 2007 June, 2007 June, 2007 June, 2007 June, 2007 July, 2007	.265 .265 .292 .261 .276 .275 .295 .246 .275 .257 .257 .257 .257 .257 .267 .290 .232 .286 .269 .282 .200 .270	29 26 28 27 28 3 162 21 29 27 27 27 27 29 26 26 28 8 8 1 162 29 27 27 29 20 20 20 20 20 20 20 20 20 20	1018 890 963 914 974 98 5577 738 985 909 904 993 76 5542 896 881 878 964 1012 35 5562	138 123 172 115 150 8 833 105 118 129 103 121 152 12 740 137 85 146 119 122 199 5 813	270 236 281 242 274 27 1531 218 242 250 232 255 237 23 1477 260 208 252 233 259 285 7 1504	56 53 62 43 55 7 331 40 47 54 46 43 46 4 4 280 58 50 48 54 51 63 1 1 325	8 4 4 10 6 6 3 1 34 6 6 6 4 4 4 6 7 1 34 12 5 9 9 7 7 11 10 0 0 5 4 5 7 7 8 3	35 22 42 36 30 2 202 17 31 22 24 31 23 2 2 150 29 21 24 23 22 24 23 2 21 25 21 24 25 21 26 27 27 27 28 28 29 20 20 20 20 20 20 20 20 20 20 20 20 20	129 120 166 111 143 7 795 102 109 121 98 114 149 11 704 127 81 139 111 112 186 5 761	5 12 9 5 7 0 44 9 11 8 11 8 11 3 65 12 7 7 9 24 20 1 1 85	101 82 115 81 199 6 6 568 54 100 88 69 90 102 6 509 88 85 561 109 97 94 88	209 196 177 201 208 29 1181 124 211 202 176 209 164 17 1103 178 178 162 201 205 12 1108	.335 .329 .370 .331 .351 .345 .348 .319 .343 .320 .357 .357 .333 .359 .299 .355 .329 .355 .329 .355 .329 .355 .329 .355 .329 .325 .325 .325 .325 .325 .325 .325 .325	.439 .408 .436 .436 .429 .455 .400 .396 .406 .412 .461 .411 .471 .471 .473 .470 .433 .433 .433 .434 .434 .434 .434 .43
May, 2004 July, 2004 July, 2004 August, 2004 Sept., 2004 October, 2004 October, 2004 April, 2005 July, 2005 July, 2005 July, 2005 Sept., 2005 October, 2005 October, 2005 August, 2005 August, 2005 August, 2006 May, 2006 July, 2006 August, 2006 October, 2007 May, 2007 June, 2007 June, 2007	.265 .265 .292 .265 .281 .276 .275 .295 .246 .275 .257 .257 .257 .257 .257 .257 .257	29 26 28 27 27 29 27 27 29 162 25 28 1 162 26 28 27 26 28 27 27 26 26 28 28 28 27 26 26 28 27 27 27 27 27 29 26 26 26 27 26 27 27 27 27 27 27 27 27 27 27 27 27 27	1018 890 963 914 98 5577 738 985 909 904 993 937 76 5542 896 881 878 896 81 875 5562	138 123 172 115 150 8 833 105 118 129 103 121 152 1740 137 85 146 119 122 199 5 813	270 236 281 242 274 27 1531 218 242 250 232 255 257 23 1477 260 208 255 257 233 259 285 7 1504	56 53 62 43 55 7 331 40 47 54 46 43 46 4 4 280 58 50 48 51 63 1 325	8 4 4 10 6 6 3 1 34 6 6 6 4 4 4 4 6 6 7 1 34 12 5 9 7 7 11 10 0 0 5 4 5 7 8 3 3 7 3 3	35 22 42 36 30 2 202 17 31 22 24 31 23 2 2 150 29 21 24 23 22 25 36 2 27 27 28 29 29 20 20 20 20 20 20 20 20 20 20 20 20 20	129 120 166 111 143 7 795 102 109 121 98 114 149 11 704 127 81 139 191 112 186 5 761	5 12 9 5 7 7 0 444 9 9 11 12 11 1 8 11 3 3 655 12 12 2 4 200 1 1 885 16 14 20 16	101 82 115 81 99 99 6 568 54 100 102 6 6 509 88 85 88 85 561 109 97 94	209 196 177 201 208 29 1181 124 202 176 209 164 17 1103 172 178 178 178 178 172 178 179 162 201 205 12 1108	.335 .329 .370 .331 .351 .348 .349 .343 .320 .350 .357 .333 .359 .299 .355 .367 .300 .341 .325 .325 .327 .327 .329 .329 .329 .329 .329 .329 .329 .329	.439 .408 .443 .436 .429 .455 .435 .400 .416 .411 .479 .369 .443 .421 .413 .421 .433 .420 .433 .436 .436 .436 .436 .436 .436 .436
May, 2004 June, 2004 June, 2004 June, 2004 July, 2004 August, 2004 Sept., 2004 October, 2004 2004 Totals April, 2005 May, 2005 July, 2005 August, 2005 Sept., 2005 October, 2005 2005 Totals April, 2006 May, 2006 July, 2006 August, 2006 Sept., 2006 October, 2006 2006 Totals April, 2007 May, 2007 June, 2007 June, 2007 June, 2007 June, 2007 October, 2007 October, 2007 October, 2007 October, 2007 October, 2007	.265 .265 .292 .261 .276 .275 .295 .246 .275 .257 .257 .257 .257 .257 .257 .257	29 26 28 27 27 27 2 2 162 26 28 28 28 28 28 28 28 27 24 29 28 28 28 27 24 29 28 1	1018 890 963 914 98 5577 738 985 909 904 993 76 5542 896 881 878 896 881 878 5562	138 123 172 115 150 8 833 105 118 129 103 121 152 12 740 137 85 146 119 152 199 5 813 106 119 152 138 164 172 9	270 236 281 242 274 27 1531 218 242 250 232 255 23 1477 260 208 252 233 259 285 7 1504 233 242 280 297 297 294 14	56 53 62 43 55 7 331 40 47 54 46 43 46 4 4 280 58 50 48 51 63 63 1 325 48 52 49 49 49 49 49 49 49 49 49 49 49 49 49	8 4 4 10 6 3 1 34 6 6 6 4 4 4 6 7 1 34 12 5 9 9 7 11 10 0 0 54 5 7 7 8 3 3 7 7 3 3 3 3	35 22 42 36 30 2 202 17 31 22 24 31 23 2 21 50 29 21 24 23 22 23 22 24 23 22 24 23 22 24 25 26 27 27 28 29 20 20 20 20 20 20 20 20 20 20 20 20 20	129 120 166 111 143 7 795 102 109 121 98 114 149 11 704 127 81 139 111 112 186 5 761	55 12 9 55 7 0 444 9 111 12 111 8 811 13 3 65 12 12 12 7 7 9 9 4 4 20 11 11 12 11 12 11 12 12 12 12 12 13 14 14 14 14 14 14 14 15 16 16 16 16 16 16 16 16 16 16 16 16 16	101 82 115 81 119 96 6 568 54 100 102 6 99 102 6 509 88 85 561 109 97 94 88 122 104 8	209 196 177 201 208 29 1181 124 211 202 176 209 164 17 1103 178 178 162 201 201 201 201 202 176 209 164 17 1103 178 178 168 178 178 178 178 178 178 178 17	335 329 370 331 351 348 319 343 320 323 350 357 333 359 355 329 355 329 335 341 345 329 335 347 348 319 349 351 361 361 361 361 361 361 361 36	.439 .408 .436 .436 .429 .455 .400 .396 .406 .416 .411 .479 .443 .421 .441 .421 .433 .470 .406 .443 .443 .443 .443 .444 .443 .444 .443 .444 .443 .445 .445
May, 2004 July, 2004 July, 2004 July, 2004 August, 2004 Sept., 2004 October, 2004 2004 Totals April, 2005 July, 2005 July, 2005 Sept., 2005 October, 2005 Sept., 2005 October, 2005 August, 2005 Sept., 2006 July, 2006 July, 2006 July, 2006 August, 2006 Sept., 2006 October, 2006 Cotober, 2006 2006 Totals April, 2007 May, 2007 July, 2007 Sept., 2007 Sept., 2007 Sept., 2007	.265 .265 .292 .265 .281 .276 .275 .295 .246 .275 .257 .257 .257 .257 .257 .257 .257	29 26 28 3 3 162 27 27 27 27 29 27 26 26 28 28 28 1 162 26 28 28 27 27 24 29 29 29 29 29 29 29 29 29 29 29 29 29	1018 890 963 914 98 5577 738 985 909 904 937 76 5542 896 881 878 964 1012 35 5562	138 123 172 115 150 8 833 105 118 129 103 121 152 1740 137 85 146 119 122 199 5 813	270 236 281 242 274 27 1531 218 242 250 232 255 257 23 1477 260 208 255 257 233 259 285 7 1504	56 53 62 43 55 7 331 40 47 54 46 43 46 44 280 58 50 48 51 63 1 325 48 52 49 38 59 62	8 4 4 10 6 6 3 1 34 6 6 6 4 4 4 4 6 6 7 1 34 12 5 9 7 7 11 10 0 0 5 4 5 7 8 3 3 7 3 3	35 22 42 36 30 2 202 17 31 22 24 31 23 2 2 150 29 21 24 23 22 25 36 2 27 27 28 29 29 20 20 20 20 20 20 20 20 20 20 20 20 20	129 120 166 111 143 7 795 102 109 121 98 114 149 11 704 127 81 139 191 112 186 5 761	5 12 11 3 65 12 12 7 9 24 420 16 16 14 20 16 24 10	101 822 115 811 919 6 6 568 568 54 1000 102 6 509 102 6 509 102 6 509 102 6 509 102 6 100 102 6	209 196 177 201 208 29 1181 124 211 202 176 209 164 177 1103 172 201 205 12 1108 185 183 193 193 193 209	.335 .329 .370 .331 .351 .348 .349 .343 .320 .350 .357 .333 .359 .299 .355 .367 .300 .341 .325 .325 .327 .327 .329 .329 .329 .329 .329 .329 .329 .329	.439 .408 .436 .429 .455 .435 .400 .412 .461 .411 .479 .369 .443 .470 .433 .470 .433 .366 .396 .496 .443 .443 .444 .444 .445 .446 .446 .447 .447 .448 .448 .448 .448 .448 .448
May, 2004 July, 2004 July, 2004 July, 2004 August, 2004 Sept., 2004 October, 2004 2004 Totals April, 2005 May, 2005 July, 2005 August, 2005 Sept., 2005 October, 2005 2005 Totals April, 2006 July, 2006 July, 2006 August, 2006 Sept., 2006 July, 2006 July, 2006 July, 2006 August, 2006 Sept., 2006 Sept., 2006 October, 2006 2006 Totals April, 2007 May, 2007 July, 2007 August, 2007 Sept., 2007 Cetober, 2007 October, 2007	.265 .265 .292 .265 .281 .276 .275 .295 .246 .275 .257 .257 .257 .257 .257 .257 .257	29 26 28 27 27 27 2 26 28 28 1 162 26 28 28 28 1 162 26 28 28 1 162 26 26 28 28 1 162 26 26 28 27 24 29 28 1 163	1018 890 963 914 98 5577 738 985 909 904 993 937 76 5542 896 881 896 881 896 81 35 5562	138 123 172 115 150 8 833 105 118 129 103 121 152 12 740 137 85 146 119 122 199 5 813	270 236 281 242 274 27 1531 218 242 250 232 255 257 23 1477 260 208 252 233 259 285 7 1504 233 242 280 231 297 14 14	56 53 62 43 55 7 331 40 47 54 46 43 46 4 4 280 58 50 48 51 63 1 325 48 52 49 48 51 62 53 53 54 64 64 64 64 64 64 64 64 64 64 64 64 64	8 4 4 10 6 3 1 34 6 6 6 4 4 4 6 7 1 34 12 5 9 7 7 11 10 0 0 554 5 7 8 3 3 7 7 3 3 3 3 3 3 6	35 22 42 36 30 2 202 17 31 22 24 31 23 2 21 50 29 21 24 23 22 36 2 22 36 2 21 23 22 24 23 22 24 23 22 24 23 22 24 24 25 26 27 27 27 27 27 27 27 27 27 27 27 27 27	129 120 166 111 143 7 795 102 109 121 98 114 149 11 704 127 81 139 111 112 186 5 761	5 12 9 5 7 7 0 444 9 9 11 12 11 1 8 8 11 3 65 5 12 12 7 7 9 24 20 1 1 8 8 5 16 14 20 16 6 24 4 10 0 0 100	101 82 115 81 199 6 6 568 54 100 88 699 102 6 509 88 8131 5 5 561 109 97 94 88 122 104 8 622	209 196 177 201 208 29 1181 124 211 202 176 209 164 17 1103 172 178 178 162 201 205 12 1108 185 183 193 193 135 232 209 15	.335 .329 .370 .331 .345 .348 .319 .343 .320 .323 .350 .357 .333 .359 .355 .329 .355 .329 .355 .329 .355 .329 .355 .329 .355 .329 .329 .329 .329 .329 .329 .329 .329	.439 .408 .436 .429 .455 .400 .435 .400 .416 .396 .417 .411 .411 .411 .411 .413 .479 .433 .436 .446 .446 .446 .446 .446 .447 .446 .446
May, 2004 June, 2004 June, 2004 June, 2004 July, 2004 August, 2004 Sept., 2004 October, 2004 2004 Totals April, 2005 May, 2005 July, 2005 August, 2005 Sept., 2005 October, 2005 2005 Totals April, 2006 May, 2006 July, 2006 August, 2006 Sept., 2006 October, 2006 2006 Totals April, 2007 May, 2007 June, 2007 June, 2007 June, 2007 June, 2007 October, 2007 October, 2007 October, 2007 October, 2007 October, 2007	.265 .265 .292 .261 .276 .275 .295 .246 .275 .257 .257 .257 .257 .257 .257 .257	29 26 28 27 27 27 2 2 162 26 28 28 28 28 28 28 28 27 24 29 28 28 28 27 24 29 28 1	1018 890 963 914 98 5577 738 985 909 904 993 76 5542 896 881 878 896 881 878 5562	138 123 172 115 150 8 833 105 118 129 103 121 152 12 740 137 85 146 119 152 199 5 813 106 119 152 138 164 172 9	270 236 281 242 274 27 1531 218 242 250 232 255 23 1477 260 208 252 233 259 285 7 1504 233 242 280 297 297 294 14	56 53 62 43 55 7 331 40 47 54 46 43 46 4 4 280 58 50 48 51 63 63 1 325 48 52 49 49 49 49 49 49 49 49 49 49 49 49 49	8 4 4 10 6 3 1 34 6 6 6 4 4 4 6 7 1 34 12 5 9 9 7 11 10 0 0 54 5 7 7 8 3 3 7 7 3 3 3 3	35 22 42 36 30 2 202 17 31 22 24 31 23 2 21 50 29 21 24 23 22 23 22 24 23 22 24 23 22 24 25 26 27 27 28 29 20 20 20 20 20 20 20 20 20 20 20 20 20	129 120 166 111 143 7 795 102 109 121 98 114 149 11 704 127 81 139 111 112 186 5 761	55 12 9 55 7 0 444 9 111 12 111 8 811 13 3 65 12 12 12 7 7 9 9 4 4 20 11 11 12 11 12 11 12 12 12 12 12 13 14 14 14 14 14 14 14 15 16 16 16 16 16 16 16 16 16 16 16 16 16	101 82 115 81 119 96 6 568 54 100 102 6 99 102 6 509 88 85 561 109 97 94 88 122 104 8	209 196 177 201 208 29 1181 124 211 202 176 209 164 17 1103 178 178 162 201 201 201 201 202 176 209 164 17 1103 178 178 168 178 178 178 178 178 178 178 17	335 329 370 331 351 348 319 343 320 323 350 357 333 359 355 329 355 329 335 341 345 329 335 347 348 319 349 351 361 361 361 361 361 361 361 36	.439 .408 .436 .436 .429 .455 .400 .396 .406 .416 .411 .479 .443 .421 .441 .421 .433 .470 .406 .443 .443 .443 .443 .444 .443 .444 .443 .444 .443 .445 .445
May, 2004 July, 2004 July, 2004 July, 2004 August, 2004 Sept., 2004 October, 2004 2004 Totals April, 2005 May, 2005 July, 2005 July, 2005 Sept., 2005 October, 2005 2005 Totals April, 2006 May, 2006 July, 2006 August, 2006 Sept., 2006 Cotober, 2006 August, 2006 Sept., 2006 August, 2006 Sept., 2006 October, 2007 July, 2007 July, 2007 July, 2007 August, 2007 Sept., 2007 October, 2007 Dept., 2008 May, 2008 June, 2008	.265 .265 .292 .261 .276 .275 .295 .246 .275 .257 .257 .257 .257 .257 .267 .290 .232 .286 .265 .269 .282 .200 .270 .256 .270 .270 .270 .270 .270 .270 .270 .270	29 26 28 3 162 27 27 27 2 25 28 26 28 28 1 162 29 28 28 1 163 28 27 27 24 29 28 28 28 27 24 29 28 28 28 28 28 27 24 29 28 28 28 28 28 27 24 29 28 28 28 28 28 27 24 29 28 28 28 28 28 27 24 29 28 28 28 28 28 27 24 29 28 28 28 28 28 28 27 28 28 28 28 28 28 28 28 28 28 28 28 28	1018 890 963 914 98 5577 738 985 909 904 993 937 76 5542 896 881 878 876 896 1012 35 5562	138 123 172 115 150 8 833 105 118 129 103 121 152 12 740 137 85 146 119 152 199 5 813 106 119 152 138 164 172 9 860 114	270 236 281 242 274 27 1531 218 242 250 232 255 257 23 1477 260 208 252 233 259 285 7 1504 233 242 280 231 297 14 1591	56 53 62 43 55 7 331 40 47 54 46 43 46 4 4 280 58 50 48 51 63 1 325 48 52 49 38 59 62 5 5 3 13	8 4 4 10 6 6 3 1 34 6 6 6 4 4 4 6 7 1 34 12 5 5 9 7 7 11 11 10 0 0 554 5 7 7 8 3 3 7 3 3 3 3 6 5 5 7 7 4	35 22 42 36 30 2 202 17 31 22 24 31 23 2 21 50 29 21 24 23 22 36 2 22 36 2 21 23 22 24 23 22 24 23 22 24 23 22 24 24 25 26 27 27 27 27 27 27 27 27 27 27 27 27 27	129 120 166 111 143 7 795 102 109 121 98 114 149 11 704 127 81 139 111 112 186 5 761	5 12 9 5 7 7 7 0 444 9 11 12 11 1 8 11 3 65 12 12 7 7 9 24 20 1 16 24 10 0 0 100 24 22 21	101 82 115 81 199 6	209 196 177 201 208 29 1181 124 211 202 176 209 164 17 1103 172 178 178 162 201 205 12 1108 185 183 193 135 232 115 1152	335 329 370 331 351 348 319 343 320 323 350 357 333 359 299 355 329 355 329 355 329 355 329 355 329 335 351 363 373 373 373 373 373 373 373	.439 .408 .436 .436 .436 .436 .435 .400 .416 .396 .416 .417 .417 .437 .441 .441 .479 .443 .470 .443 .470 .443 .471 .471 .471 .471 .471 .471 .471 .471
May, 2004 July, 2004 July, 2004 August, 2004 August, 2004 Sept., 2004 Cctober, 2004 August, 2005 April, 2005 July, 2005 July, 2005 July, 2005 Sept., 2005 Cctober, 2005 Cotober, 2005 April, 2006 May, 2006 July, 2006 August, 2007 August, 2007 July, 2007 July, 2007 July, 2007 July, 2007 July, 2007 July, 2007 August, 2007 Sept., 2007 Cotober, 2008 July, 2008 July, 2008 July, 2008	265 265 269 279 266 277 276 277 274 303 267 290 232 286 265 269 282 200 270 261 256 292 285 298 292 285 298 292 286 248 264 271 299	29 26 28 3 3 162 27 27 27 29 29 28 8 1 162 26 28 28 27 24 29 28 28 27 24 29 28 8 1 163 28 27 27 27 27 27 27 27 27 28 1 163 28 28 27 27 27 27 27 27 27 27 28 28 28 29 28 29 28 29 28 29 28 29 28 29 29 28 29 29 28 29 29 29 29 29 29 29 29 29 29 29 29 29	1018 890 963 914 974 98 5577 738 985 909 904 977 76 5542 896 881 878 964 1012 35 5562 893 945 959 820 1041 985 48 85 995 897 909 909 909 909 909 909 909 909 909 9	138 123 172 115 150 8 833 105 118 129 103 121 152 12 740 137 85 146 119 122 129 199 5 813 106 119 152 138 164 172 9 860	270 236 281 242 274 27 1531 218 242 250 232 235 255 257 23 1477 260 208 252 233 259 27 1504 233 242 280 231 297 294 14 1591 251 249 244 278	56 53 62 43 55 7 331 40 47 54 46 4 43 46 4 4 280 58 50 48 51 325 49 38 59 62 53 51 31 62 53 51 66	8 4 10 6 6 3 1 34 6 6 6 4 4 4 4 6 6 7 7 1 34 12 5 5 9 7 7 11 10 0 0 5 4 5 7 7 8 8 3 3 7 3 3 3 3 6 5 5 7 7 4 5 5	35 22 42 36 30 2 2 202 17 31 22 24 32 22 150 29 21 24 23 22 24 36 2 21 27 27 27 27 28 36 27 27 27 28 37 28 37 38 38 38 38 38 38 38 38 38 38 38 38 38	129 120 166 111 143 7 795 102 109 121 98 114 149 11 704 127 81 139 111 112 186 5 761 101 110 144 1358 166 9 823	5 12 12 12 7 9 24 10 0 0 100 24 22 21 7 7 7 7 7 7 7 7 7 7 7 7 7 7 7 7 7	101 822 115 811 97 96 5568 54 1000 88 86 69 97 97 102 88 85 561 109 97 74 88 88 122 104 48 86 622 106 90 87 99 99	209 196 177 201 208 29 1181 124 211 202 176 209 164 17 1103 172 178 162 201 12 1108 185 183 193 135 232 209 15 1152	335 329 370 331 318 345 348 319 343 320 350 357 333 350 357 333 359 299 355 367 300 341 343 320 350 351 361 361 361 361 361 361 361 36	439 408 438 449 455 435 435 436 449 441 479 369 443 441 479 369 443 443 441 443 444 444 445 446 446 447 447 448 448 448 448 448 448
May, 2004 July, 2004 July, 2004 July, 2004 August, 2004 Sept., 2004 October, 2004 October, 2004 April, 2005 July, 2005 July, 2005 Sept., 2005 October, 2005 Sept., 2005 October, 2005 August, 2005 Sept., 2006 July, 2006 July, 2006 July, 2006 August, 2006 Sept., 2006 October, 2006 October, 2006 October, 2006 October, 2007 May, 2007 July, 2007 August, 2007 Sept., 2007 October, 2008 July, 2008 July, 2008 July, 2008 July, 2008 July, 2008 July, 2008 August, 2008	.265 .265 .292 .265 .281 .276 .275 .295 .246 .275 .257 .257 .257 .257 .257 .257 .257	29 26 28 3 162 27 27 27 29 28 8 8 8 8 1 1662 28 28 28 1 1662 26 28 27 24 29 28 1 1663 28 28 1 27 24 29 28 28 1 28 28 28 1 27 24 29 28 28 28 28 27 27 28 28 28 28 28 28 27 27 28 28 28 28 28 28 27 27 27 28 28 28 28 28 27 27 27 28 28 28 28 28 27 27 28 28 28 28 28 27 27 28 28 28 28 27 28 28 28 27 28 28 28 28 27 28 28 28 28 28 27 28 28 28 28 27 28 28 28 28 27 28 28 28 28 27 28 28 28 28 28 27 28 28 28 28 28 27 28 28 28 28 28 27 28 28 28 28 28 28 28 28 28 28 28 28 28	1018 890 963 914 98 5577 738 985 5577 738 989 909 904 937 76 5542 896 881 878 964 1012 35 5562 893 945 949 1011 985 48 5691	138 123 172 115 150 8 833 105 118 129 103 121 152 1740 137 85 146 119 122 199 5 813 106 119 152 138 164 172 9 860 114 123 112 163 134	270 236 281 242 274 27 1531 218 242 250 232 255 257 23 1477 260 208 252 233 259 285 7 1504 233 244 278 251 294 14 1591 251 249	56 53 62 43 55 7 331 40 47 54 46 43 46 44 280 58 50 48 51 63 51 325 48 52 54 51 62 53 51 62 53	8 4 4 10 6 6 3 1 34 6 6 6 4 4 4 6 6 7 1 34 12 5 9 7 7 11 10 0 0 54 5 7 8 3 3 7 7 3 3 3 3 6 5 7 4 4 5 3 3	35 22 42 36 30 2 202 17 31 22 24 31 23 22 150 29 21 24 23 22 36 6 2 157	129 129 120 166 111 143 7 795 102 109 121 98 114 149 11 704 127 81 139 111 112 186 5 761 101 110 144 135 158 166 9 823	5 12 11 3 65 12 12 7 7 9 24 4200 16 6 14 10 0 0 100 24 4 12 22 21 27 34 34	101 822 115 811 97 96 6 568 568 54 100 97 97 94 88 8122 104 82 105 87 99 99 97 97 97 99 99 99 99 99 99 99 99	209 196 177 201 208 29 1181 124 211 202 176 209 164 177 1103 172 178 178 178 178 178 178 178 178 178 171 1103 172 1108 185 183 193 135 232 209 15 1152	335 329 370 331 318 345 348 319 343 320 323 350 357 333 359 299 355 367 300 341 345 329 335 367 373 373 373 373 374 324 329 335 336 347 348 349 350 350 350 350 350 350 350 350	.439 .408 .436 .429 .455 .400 .412 .461 .412 .461 .413 .479 .369 .443 .470 .433 .470 .433 .470 .433 .446 .446 .446 .446 .446 .447 .448 .448 .448 .448 .448 .448 .448
May, 2004 July, 2004 July, 2004 August, 2004 August, 2004 Sept., 2004 Cctober, 2004 August, 2005 April, 2005 July, 2005 July, 2005 July, 2005 Sept., 2005 Cctober, 2005 Cotober, 2005 April, 2006 May, 2006 July, 2006 August, 2007 August, 2007 July, 2007 July, 2007 July, 2007 July, 2007 July, 2007 July, 2007 August, 2007 Sept., 2007 Cotober, 2008 July, 2008 July, 2008 July, 2008	265 265 269 279 266 277 276 277 274 303 267 290 232 286 265 269 282 200 270 261 256 292 285 298 292 285 298 292 286 248 264 271 299	29 26 28 3 3 162 27 27 27 29 29 28 8 1 162 26 28 28 27 24 29 28 28 27 24 29 28 8 1 163 28 27 27 27 27 27 27 27 27 28 1 163 28 28 27 27 27 27 27 27 27 27 28 28 28 29 28 29 28 29 28 29 28 29 28 29 29 28 29 29 28 29 29 29 29 29 29 29 29 29 29 29 29 29	1018 890 963 914 974 98 5577 738 985 909 904 977 76 5542 896 881 878 964 1012 35 5562 893 945 959 820 1041 985 48 85 995 897 909 909 909 909 909 909 909 909 909 9	138 123 172 115 150 8 833 105 118 129 103 121 152 12 740 137 85 146 119 122 129 199 5 813 106 119 152 138 164 172 9 860	270 236 281 242 274 27 1531 218 242 250 232 235 255 257 23 1477 260 208 252 233 259 27 1504 233 242 280 231 297 294 14 1591 251 249 244 278	56 53 62 43 55 7 331 40 47 54 46 4 43 46 4 4 280 58 50 48 51 325 49 38 59 62 53 51 31 62 53 51 66	8 4 10 6 6 3 1 34 6 6 6 4 4 4 4 6 6 7 7 1 34 12 5 5 9 7 7 11 10 0 0 5 4 5 7 7 8 8 3 3 7 3 3 3 3 6 5 5 7 7 4 5 5	35 22 42 36 30 2 2 202 17 31 22 24 32 22 150 29 21 24 23 22 24 36 2 21 27 27 27 27 28 36 27 27 27 28 37 28 37 38 38 38 38 38 38 38 38 38 38 38 38 38	129 120 166 111 143 7 795 102 109 121 98 114 149 11 704 127 81 139 111 112 186 5 761 101 110 144 1358 166 9 823	5 12 12 12 7 9 24 10 0 0 100 24 22 21 7 7 7 7 7 7 7 7 7 7 7 7 7 7 7 7 7	101 822 115 811 97 96 5568 54 1000 88 86 69 97 97 102 88 85 561 109 97 74 88 88 122 104 48 86 622 106 90 87 99 99	209 196 177 201 208 29 1181 124 211 202 176 209 164 17 1103 172 178 162 201 12 1108 185 183 193 135 232 209 15 1152	335 329 370 331 318 345 348 319 343 320 350 357 333 350 357 333 359 299 355 367 300 341 343 320 350 351 361 361 361 361 361 361 361 36	439 408 438 449 455 435 435 436 449 441 479 369 443 441 479 369 443 443 441 443 444 444 445 446 446 447 447 448 448 448 448 448 448



(Month-by-Month Team Batting, continued)

	Avg	G	АВ	R	н	2B	3B	HR	RBI	SB	ВВ	so	ОВР	SLG
April, 2009	.262	20	673	108	176	39	3	26	104	18	83	155	.347	.444
May, 2009	.239	29	948	130	227	52	11	28	124	14	114	203	.320	.406
June, 2009	.277	28	962	154	266	59	5	39	146	21	231	108	.350	.470
July, 2009	.249	26	831	116	207	52	10	25	109	25	117	184	.344	.426
August, 2009	.278	28	963	146	268	49	13	35	137	8	108	241	.353	.465
Sept., 2009	.261 .244	27 4	886 135	134	23 I 33	42 7	7	34 3	124 16	18 2	111 19	213 50	.345 .350	.439 .378
October, 2009 2009 Totals	.261	162	5398	804	1408	300	50	190	760	106	660	1277	.343	.441
April, 2010	.272	23	788	121	214	50	.7	26	113	15	.83	177	.344	.452
May, 2010	.249	28	938 907	125	234	34 39	H	26	120	15 14	111 81	194 238	.330	.392 .405
June, 2010 July, 2010	.258 .290	27 26	917	114 141	234 266	39 49	5 9	28 35	112 138	15	103	238	.323 .365	.405 .478
August, 2010	.243	27	905	108	220	49	ιí	23	104	21	91	211	.316	.398
Sept., 2010	.274	28	977	160	268	46	10	34	153	17	106	222	.346	.446
October, 2010	.163	3	98	- 1	16	3	- 1	1	1	2	10	28	.248	.245
2010 Totals	.263	162	5530	770	1452	270	54	173	741	99	585	1274	.336	.425
April, 2011	.236	25	840	119	198	48	4	24	111	18	99	202	.319	.388
May, 2011	.255	29	986	122	251	41	9	31	116	13	92	203	.321	.409
June, 2011	.264	27	919	115	243	44	5	30	110	19	86	182	.329	.421
July, 2011	.265	27	916	127	243	56	9	16	121	20	101	190	.340	.398
August, 211	.269	29	1011	143	272	51	5	36	137	24	101	212	.343	.436
Sept., 2011	.255	25	872	109	222	34	8	26	102	24	76	212	.320	.401
2011 Totals	.258	162	5544	735	1429	274	40	163	697	118	555	1201	.329	.410
April, 2012	.260	22	755	113	196	43	10	24	109	18	66	153	.324	.438
May, 2012	.264	28	960	150	253	51	9	38	146	20	96	189	.331	.454
June, 2012	.287	27	938	131	269	47	10	33	122	18	79	219	.346	.464
July, 2012	.250	24	837 979	83	209 288	40	8 9	20 24	78	12	60 78	183	.300	.388
August, 2012 Sept., 2012	.294 .281	29 29	989	142 127	288	60 56	5	26	133 119	19 12	66	193 241	.345 .331	.447 .427
October, 2012	.277	3	119	127	33	9	ĭ	1	9	12	5	35	.312	.395
2012 Totals	.274	162	5577	758	1526	306	52	166	716	100	450	1213	.330	.436
April, 2013	.282	27	949	141	268	46	9	36	136	20	94	194	.348	.464
May, 2013 June, 2013	.253 .278	28 28	968 994	120 129	245 276	48 55	1 10	31 35	115 121	24 19	77 65	213 218	.313 .325	.401 .459
July, 2013	.237	26	835	88	198	32	5	19	84	17	66	197	.293	.356
August, 2013	.273	28	950	115	259	47	7	iý	109	16	63	197	.318	.397
Sept., 2013	.293	25	903	113	265	55	4	19	108	16	62	185	.337	.426
2013 Totals	.270	162	5599	706	1511	283	36	159	673	112	427	1204	.323	.418
March, 2014	.188	1	32	- 1	6	0	0		1	0	1	10	.212	.281
April, 2014	.296	28	982	156	291	64	6	37	149	18	78	181	.347	.487
May, 2014	.276	27	920	122	254	53	3	34	117	15	64	201	.326	.451
June, 2014	.283	28	967	139	274	54	7	26	130	18	74	214	.335	.434
July, 2014	.261	25	859	90	224	43	6	25	87	13	57	216	.312	.412
August, 2014 Sept., 2014	.249 .294	28 25	955 897	113 134	238 264	41 52	8 11	31 32	107 130	8 13	64 59	242 217	.300 .344	.406 .484
2014 Totals	.276	162	5612	755	1551	307	41	186	721	85	397	1281	.327	.445
April, 2015	.280	21	732	88	205	52	5	19	86	.6	45	154	.764	.443
May, 2015	.254	27	912 988	119 140	232	34	4 9	35 34	117	14	59	223	.724	.416
June, 2015 July, 2015	.274 .286	29 24	988 831	140	271 238	44 43	13	27	133 110	23 13	75 69	216 192	.766 .810	.440 .467
August, 2015	.243	28	951	117	231	50	8	32	110	24	65	226	.708	.413
Sept., 2015	.261	29	1015	135	265	39	9	35	124	15	68	247	.727	.421
October, 2015	.259	4	143	24	37	12	- 1	4	22	2	7	25	.734	.441
2015 Totals	.265	162	5572	737	1479	274	49	186	702	97	388	1283	.315	.432
April, 2016	.278	23	808	126	225	50	8	37	120	14	76	186	.341	.498
May, 2016	.276	28	976	137	269	57	9	28	133	5	74	208	.326	.439
June, 2016	.275	27	928	155	255	61	5	39	149	12	99	227	.351	.477
July, 2016	.246	27	896	118	220	44	5	26	108	16	82	240	.311	.393
August, 2016	.298	28	998	173	297	53	12	40	165	10	95	220	.363	.495
Sept., 2016	.273	27	926	129	253	48	7	33	123	9	64	231	.321	.447
October, 2016 2016 Totals	.305 .275	162	82 5614	845	25 1 544	318	47	204	805	0 66	494	1330	.345	.427 .457
2010 100013		102					-1/	201						
April, 2017	.247	26	873	119	216	48	6	36	116	4	74	221	.310	.440
May, 2017 June, 2017	.278 .276	29 27	1001 944	157 140	278 261	48 43	6 7	33 24	150 133	8 16	73 92	239 251	.330 .342	.437 .413
June, 2017 July, 2017	.276	24	825	140	245	43 49	7	32	133	10	66	225	.342	.413
August, 2017	.269	27	912	117	245	49	3	35	116	ii	102	225	.347	.444
Sept., 2017	.270	28	945	140	255	54	8	32	134	10	108	240	.346	.446
October, 2017	.294		34	3	10	2		0	3	0	4	7	.368	.412
2017 Totals	.273	162	5534	824	1510	293	38	192	793	59	519	1408	.338	.444

	M	ONT	H-BY	-MOI	т нти	EAM	PITC	HING			
April, 1993	ERA 4.78		<u>L</u> 14	sv_	1 P	H	<u>R</u> 113	102	HR 15	<u>BB</u> 92	SO 116
May, 1993	7.03	7	22	4	258.2	343	221	202	38	119	164
June, 1993	5.80	11	14	5	218.2	271	158	141	31	85	136
July, 1993	5.91	10	17	6	236.0	286	163	155	37	88	145
August, 1993	4.29	14	16	11	266.2	276	157	127	28	122	161
Sept., 1993 October, 1993	4.28 7.88	17 0	9 3	8 0	235.1 24.0	237 32	133 22	112 21	30 2	87 16	171 20
1993 Totals	5.41	67	95	35	1431.1	1664	967	860	181	609	913
April, 1994 May, 1994	5.71 4.65	10 13	12 15	3 8	194.0 247.2	212 266	138 133	123 128	20 28	105 97	128 184
June, 1994	5.51	13	16	8	255.0	312	176	156	31	113	170
July, 1994	4.87	14	14	8	249.2	289	140	135	33	93	169
August, 1994	5.10	3	7		84.2	106	51	48	8	40	52
1994 Totals	5.15	53	64	28	1031.0	1185	638	590	120	448	703
April, 1995	3.86	4	1	2	49.0	44	21	21	3	28	38
May, 1995	6.02	13	15	8	248.0	295	176	166	32	118	199
June, 1995	3.65	15	12	9	241.2	224	106	98	24	96	156
July, 1995	4.60	17	11	Ш	250.2	285	151	128	23	81	171
August, 1995 Sept., 1995	5.96 4.71	11 16	17 11	4 8	249.0 241.0	311 271	185 135	165 126	43 33	91 95	166 153
October, 1995	7.00	i	0	i	9.0	13	9	7	2	3	8
1995 Totals	4.97	77	67	43	1288.1	1443	783	711	160	512	89 I
April, 1996	6.33	11	14	6	224.2	261	170	158	30	121	145
May, 1996	5.58	14	ii	7	218.1	233	147	133	35	88	146
June, 1996	5.76	15	14	6	254.2	295	177	163	39	96	166
July, 1996	5.44	14	14	4	243.0	272	167	147	39	106	148
August, 1996	5.24	16	14	3	263.0	291	162	153	34	106	177
Sept., 1996	5.34	13	12	8	219.0	245	141	130	21	107	150
1996 Totals	5.59	83	79	34	1422.2	1597	964	884	198	624	932
April, 1997	4.61	17	7	8	213.0	248	120	109	31	71	121
May, 1997	5.60	12	17	9	255.1	297	172	159	29	123	136
June, 1997 July, 1997	5.65 5.88	14 8	15 19	2	255.0 238.2	310 302	170 162	160 156	34 34	117 83	158 148
August, 1997	4.94	17	12	9	253.0	297	160	139	29	98	153
Sept., 1997	4.67	15	9	8	217.2	243	124	113	39	74	154
1997 Totals	5.25	83	79	38	1432.2	1697	908	836	196	566	870
March, 1998	2.00	ı	0	0	9.0	6	2	2	2	3	8
April, 1998	6.64	11	16	6	240.0	293	190	177	31	117	161
May, 1998	4.15	12	16	7	241.0	248	118	111	21	97	160
June, 1998	4.62	13	15	7	255.1	259	138	131	31	91	169
July, 1998	5.62 4.36	11 15	14 14	5 5	219.1 256.0	259 282	146 135	137 124	30 29	92 82	120 195
August, 1998 Sept., 1998	4.75	14	10	6	212.0	236	126	112	30	80	138
1998 Totals	4.99	77	85	36	1432.2	1583	855	794	174	562	951
April, 1999	5.67	9	10	4	165.0	197	112	104	19	87	121
May, 1999	5.43	12	17	3	258.1	311	173	156	43	139	196
June, 1999	6.68	13	13	5	229.0	289	190	170	44	119	165
July, 1999	6.74	12	18	9	263.0	317	203	197	56	136	173
August, 1999	5.23	14	16	7	268.2	298	167	156	42	126	201
Sept., 1999	5.90	11	14 2	5 0	218.0	247	150	143	27	115	154
October, 1999 1999 Totals	9.67 6.01	72	90	33	27.0 1 429.0	1700	33 1028	29 955	237	737	1032
April, 2000	6.17	11	14	7	213.0	266	163	146	36	95	153
May, 2000 June, 2000	5.38 4.61	17 15	8 10	7 4	221.0 224.1	238 245	137 122	132 115	40 34	85 74	174 164
July, 2000	6.02	7	22	2	251.1	289	179	168	49	116	174
August, 2000	4.18	18	ĪĪ	6	260.2	268	129	121	24	104	188
Sept., 2000	5.31	13	15	7	250.2	255	162	148	36	113	143
October, 2000	5.00		0	0	9.0	7	5	5	2		5
2000 Totals	5.26	82	80	33	1430.0	1568	897	835	221	588	1001
April, 2001	5.26	13	П	6	214.0	225	138	125	31	90	184
May, 2001	4.80	13	16	3	253.0	256	144	135	37	89	176
June, 2001	5.84	12	15 19	4 2	242.0 225.2	270	172	157	38	119	170
July, 2001 August, 2001	6.22 4.45	7 14	19	7	225.2	272 247	164 123	156 116	48 43	100 85	154 191
Sept., 2001	4.45 5.04	14	13	4	210.2	200	131	118	33	85 97	143
October, 2001	6.12	2	4	Ö	50.0	52	34	34	9	18	40
2001 Totals	5.29	73	89	26	1430.0	1522	906	841	239	598	1058



(Month-by-Month Team Pitching, continued)

	ERA	w	L	sv	IP	н	R	ER	HR	ВВ	so
April, 2002	4.92	10	16	7	226.2	245	138	124	27	94	150
May, 2002	3.47	19	10	9	264.1	229	113	102	18	103	190
June, 2002	5.98	10	17	7	236.1	290	175	157	36	89	152
July, 2002	6.00	9	16	5	214.2	263	153	143	40	91	136
August, 2002	4.79	13	16	8	257.2	247	147	137	56	101	152
Sept., 2002	6.42	12	14	7	227.0	280	172	162	48	104	140
2002 Totals	5.20	73	89	43	1426.2	1554	898	825	225	582	920
April, 2003	5.22	15	12	6	239.2	283	155	139	31	94	156
May, 2003	4.73	12	17	5	251.1	273	139	132	27	106	175
June, 2003	5.14	15	13	9	247.0	283	150	141	34	92	150
July, 2003	5.17	14	13	7	236.2	263	143	136	38	76	151
August, 2003	5.24	9	19	3	243.2	264	152	142	30	103	122
Sept., 2003	5.85	9	14	4	201.2	263	153	131	40	81	112
2003 Totals	5.20	74	88	34	1420.0	1629	892	82 I	200	552	866
April, 2004	6.27	9	12	5	182.1	197	134	127	35	82	114
May, 2004	5.96	10	19	5	259.2	305	176	172	32	131	193
June, 2004	5.75	9	17	6	231.2	272	153	148	30	134	137
July, 2004	4.75	18	10	9	250.0	283	143	132	28	120	129
August, 2004	5.79	9	18	5	233.0	274	157	150	39	106	168
Sept., 2004	4.88	13	15	6	254.2	277	142	138	27	114	191
October, 2004	6.00	0	3	0	24.0	26	18	16	7	10	15
2004 Totals	5.54	68	94	36	1435.1	1634	923	883	198	697	947
April, 2005	6.55	6	15	2	180.0	210	137	131	26	110	107
May, 2005	5.17	9	20	4	250.2	283	156	144	34	122	165
June, 2005	5.13	12	15	6	237.0	285	149	135	26	90	191
July, 2005	4.93	10	17	8	237.1	266	138	130	22	97	180
August, 2005	4.81	15	14	10	258.0	270	142	138	26	83	173
Sept., 2005	4.68	14	13	7	238.2	270	134	124	37	97	156
October, 2005	3.18	<u> </u>	- 1	0	17.0	16	6	6	4	5	9
2005 Totals	5.13	67	95	37	1418.2	1600	862	808	175	604	981
April, 2006	4.42	15	10	7	228.0	236	130	112	22	94	166
May, 2006	3.84	12	16	6	239.0	238	108	102	14	86	151
June, 2006	4.27	14	12	4	232.0	238	117	110	23	86	153
July, 2006	4.37	10	16	6	228.2	237	118	111	32	81	143
August, 2006	4.44	Ш	17	3	253.1	270	136	125	28	89	159
Sept., 2006	6.38	14	14	8	258.1	321	195	183	35	114	176
October, 2006 2006 Totals	6.75 4.66	7 6	86	0 34	8.0 I 447. I	9 1 549	8 812	749	155	5 53	952
April, 2007	4.49	10	16	.4	234.1	259	130	117	24	82	143
May, 2007	4.87	15	13	ΙΪ	253.0	259	139	137	23	96	149
June, 2007	4.53	14 15	13 9	5 7	240.1	260 208	128	121	32	71	146
July, 2007 August, 2007	4.11 3.82	15	14	4	214.2 261.1	259	106 128	98 111	23 32	57 88	141 180
Sept., 2007	4.02	20	8	8	255.1	237	119	114	28	104	197
October, 2007	5.54	I	0	0	13.0	15	8	8	2	6	11
2007 Totals	4.32	90	73	39	1472.0	1497	758	706	164	504	967
April, 2008	4.47	П	17	6	262.0	260	144	130	25	124	165
May, 2008	5.67	9	17	5	246.0	283	165	155	31	102	180
June, 2008	4.34	12	15	7	234.1	251	123	113	25	69	150
July, 2008	5.01	17	10	5	237.0	247	137	132	21	85	169
August, 2008	4.35	15	13	9	250.1	266	134	121	24	88	208
Sept., 2008	4.78	10	14	4	216.1	240	119	115	22	94	169
2008 Totals	4.77	74	88	36	1446.0	1547	822	766	148	562	1041
April, 2009	5.46	8	12	4	173.0	202	108	105	27	80	123
May, 2009	4.44	12	17	6	255.2	276	147	126	16	77	192
June, 2009	3.60	21	7	H	252.1	238	105	101	26	80	187
July, 2009	3.77	15	ιί	8	229.0	209	98	96	17	79	180
August, 2009	4.27	16	12	6	253.0	257	124	120	30	96	211
Sept., 2009	4.18	18	9	9	241.1	212	118	112	23	104	229
October, 2009	2.97	2	2	I	34.0	33	15	15	2	12	32
2009 Totals	4.22	92	70	45	1438.1	1427	715	675	141	528	1154
April, 2010	3.90	11	12	3	207.2	189	95	90	14	100	166
May, 2010	3.53	16	12	4	250.0	232	109	98	19	78	199
June, 2010	4.34	14	13	9	238.1	240	124	115	20	87	183
July, 2010	4.66	13	13	5	231.2	221	130	120	30	74	217
August, 2010	4.03	15	12	7	239.0	240	112	107	20	90	214
Sept., 2010	4.55	14	14	7	249.1	262	137	126	36	85	238
October, 2010	2.42	0	3 70	0	26.0	21	10	7	0		1224
2010 Totals	4.14	83	79	35	1442.0	1405	717	663	139	525	1234

(Month-by-Month Team Pitching, continued)

			_				_				
A:L 2011	3.53		<u>L</u> 8		IP 229.2	H 202	<u>R</u> 96	ER 90	<u>HR</u> 25	BB 75	SO
April, 2011										109	199
May, 2011	4.52	8	21	4 9	258.2	245 252	140	130	29	90	
June, 2011	3.88	14	13		241.0		120	104	24		171
July, 2011	5.06 4.91	12 13	15	5	233.0	247 297	138	131 142	30 38	82 93	202 188
August, 2011		9	16	6	260.1		148				
Sept., 2011	4.64		16	5	225.0	228	132	116	30	73	174
2011 Totals	4.43	73	89	41	1447.2	1471	774	713	176	522	1118
April, 2012	4.57	- 11	11	7	195.0	220	112	99	25	69	151
May, 2012	5.66	10	18	3	245.0	298	167	154	34	108	231
June, 2012	5.88	9	18	3	238.2	300	169	156	45	94	197
July, 2012	5.16	7	17	5	211.0	221	127	121	33	76	162
August, 2012	4.71	16	13	11	256.0	256	143	134	27	108	177
Sept., 2012	5.46	9	20	5	245.2	316	161	149	28	99	201
October, 2012	3.23	2	ı	2	30.2	26	11	- 11	6	12	25
2012 Totals	5.22	64	98	36	1422.0	1637	890	824	198	566	1144
April 2012	2 75	1.2	11	0	242 1	220	112	101	22	01	175
April, 2013	3.75 4.02	16 12	11 16	8 4	242.1 253.0	239 261	116 120	101 113	23 16	81 80	175 185
May, 2013	4.52	13	15	3	249.0	262	120	125	23	86	186
June, 2013		10		7				119	23 27	77	173
July, 2013	4.74 4.07	13	16 15	8	226.0 241.0	262 238	127 118	109	27	92	173
August, 2013											
Sept., 2013	5.65	10	17	5	224.2	283	151	141	23	101	168
2013 Totals	4.44	74	88	35	1436.0	1545	760	708	136	517	1064
March, 2014	11.25	0	1	0	8.0	14	10	10	1	2	- 11
April, 2014	3.96	16	12	9	250.0	238	123	110	32	82	190
May, 2014	4.24	12	15	2	233.2	226	118	110	32	92	159
June, 2014	6.48	8	20	3	243.0	297	187	175	38	97	171
July, 2014	4.66	8	17	4	228.0	264	126	118	19	92	185
August, 2014	5.09	10	18	5	247.2	251	144	140	31	105	197
Sept., 2014	4.36	12	13	1	220.2	238	110	107	20	61	161
2014 Totals	4.84	66	96	24	1431.0	1528	818	770	173	53 I	1074
April, 2015	4.62	П	10	8	187.0	202	105	96	20	77	144
May, 2015	4.65	ii	16	7	234.0	240	130	121	17	85	158
June, 2015	5.39	12	17	5	254.0	292	157	152	49	92	202
July, 2015	5.14	9	15	3	208.1	239	133	119	30	92	174
August, 2015	5.58	10	18	4	245.1	276	157	152	32	115	192
Sept., 2015	4.85	13	16	9	263.2	293	145	142	31	106	217
October, 2015	4.50	2	2	ó	34.0	37	17	17	4	12	25
2015 Totals	5.04	68	94	36	1426.1	1579	844	799	183	579	1112
April, 2016	5.50	11	12	5	206.1	221	135	126	32	73	180
May, 2016	4.78	13	15	9	246.2	277	137	131	22	77	187
June, 2016	5.17	13	14	7	236.2	261	150	136	36	91	203
July, 2016	3.76	15	12	8	237.0	221	106	99	18	91	184
August, 2016	5.30	12	16	3	248.0	261	157	146	34	116	226
Sept., 2016	5.02	П	16	5	234.2	274	165	131	36	91	217
October, 2016	4.50	0	2	0	20.0	17	10	10	3	8	26
2016 Totals	4.91	75	87	37	1429.1	1532	860	779	181	547	1223
April, 2017	4.58	16	10	12	234.0	225	125	119	28	84	193
May, 2017	3.91	17	12	9	260.1	236	118	113	30	106	246
June, 2017	5.05	15	12	7	238.2	251	137	134	40	93	219
July, 2017	5.38	12	12	7	209.0	237	134	125	34	86	178
August, 2017	4.27	12	15	6	240.1	248	119	114	32	75	196
Sept., 2017	4.02	15	13	6	246.1	246	118	110	26	79	234
October, 2017	6.00	0	1	0	9.0	10	6	6	0	9	4
2017 Totals	4.51	87	75	47	1437.2	1453	757	721	190	532	1270

3,000 HITS

On Aug. 7, 2016 at Coors Field, Miami Marlins outfielder Ichiro Suzuki tallied his 3,000th Major League hit in the seventh inning off Rockies lefthanded pitcher Chris Rusin. Ichiro became the 30th player in Major League history to reach the milestone and was the third Major Leaguer to reach 3,000 hits against the Rockies. The Houston Astros' Craig Biggio reached 3,000 hits on June 28, 2007 at Minute Maid Park off Aaron Cook. San Diego's Rickey Henderson reached the milestone on Oct. 7, 2001 at Qualcomm Stadium off John Thomson.

			HOI	ME A	ND	ROA	D, T	EAM	I BA	TTIN	1G			
1993 Total Home Away	.273 .306 .240	AB 5517 2754 2763	R 758 489 269	H 1507 843 664	2B 278 158 120	3 B 59 48 11	HR 142 77 65	RBI 704 449 255	SB 146 80 66	90 43 47	BB 388 228 160	SO 944 410 534	OBP .323 .361 .285	.422 .482 .362
1994 Total Home Away	.274 .298 .251	AB 4006 1940 2066	R 573 317 256	H 1098 579 519	2B 206 105 101	3B 39 34 5	HR 125 59 66	RBI 540 296 244	SB 91 41 50	53 23 30	BB 378 180 198	761 331 430	.337 .359 .317	.439 .479 .401
1995 Total Home Away	.282 .316 .247	AB 4994 2515 2479	R 785 485 300	H 1406 794 612	2B 259 140 119	3 B 43 31 12	HR 200 134 66	RBI 749 470 279	SB 125 55 70	CS 59 30 29	BB 484 257 227	943 422 521	.350 .383 .315	.471 .556 .384
Total Home Away	.287 .343 .228	AB 5590 2909 2681	961 658 303	H 1607 997 610	2B 297 189 108	3 B 37 26 11	HR 221 149 72	RBI 909 627 282	SB 201 118 83	66 35 31	BB 527 298 229	SO 1108 504 604	.355 .408 .295	.472 .579 .357
1997 Total Home Away	.288 .321 .253	AB 5603 2841 2762	R 923 545 378	H 1611 912 699	2B 269 155 114	3 B 40 23 17	HR 239 124 115	RBI 869 516 353	SB 137 77 60	65 32 33	BB 562 288 274	1060 449 611	OBP .357 .386 .327	.478 .523 .432
1998 Total Home Away	.291 .325 .257	AB 5632 2862 2770	R 826 526 300	H 1640 929 711	2B 333 178 155	3 B 36 22 14	HR 183 111 72	RBI 792 507 285	SB 67 35 32	CS 47 24 23	BB 469 266 203	949 427 522	.347 .382 .311	.461 .519 .401
1999 Total Home Away	.288 .325 .248	AB 5717 2938 2779	R 906 572 334	H 1644 955 689	2B 305 174 131	3 B 39 26 13	HR 223 144 79	RBI 863 547 316	SB 70 35 35	43 23 20	BB 508 269 239	863 378 485	.348 .383 .310	.472 .549 .390
2000 Total Home Away	.294 .334 .252	AB 5660 2887 2773	968 633 335	H 1664 964 700	2B 320 185 135	3 B 53 34 19	HR 161 112 49	RBI 905 591 314	SB 131 62 69	61 32 29	BB 601 330 271	907 411 496	.362 .401 .320	.455 .538 .368
200 I Total Home Away	.292 .331 .253	AB 5690 2866 2824	923 554 369	H 1663 948 715	2B 324 191 133	3 B 61 39 22	HR 213 124 89	RBI 874 518 356	SB 132 69 63	54 28 26	BB 511 243 268	SO 1027 469 558	.354 .387 .321	.483 .554 .410
2002 Total Home Away	.274 .313 .234	AB 5512 2773 2739	778 498 280	H 1508 867 641	2B 283 159 124	3 B 41 29 12	HR 152 97 55	RBI 726 463 263	SB 103 55 48	53 31 22	BB 497 268 229	SO 1043 452 591	.337 .376 .297	.423 .496 .348
2003 Total Home Away	.267 .294 .239	AB 5518 2749 2769	853 517 336	H 1472 809 663	2B 330 183 147	3 B 31 26 5	HR 198 113 85	RBI 814 493 321	SB 63 30 33	37 15 22	BB 619 329 290	SO 1134 491 643	.344 .372 .316	.445 .503 .388
2004 Total Home Away	.275 .303 .246	AB 5577 2792 2785	R 833 496 337	H 1531 846 685	2B 331 191 140	3B 34 22 12	HR 202 111 91	RBI 795 469 326	SB 44 18 26	33 16 17	BB 568 311 257	SO 1181 525 656	OBP .345 .375 .315	.455 .506 .403
2005 Total Home Away	.267 .300 .232	AB 5542 2824 2718	R 740 451 289	H 1477 847 630	2B 280 155 125	3 B 34 20 14	HR 150 86 64	RBI 704 435 269	SB 65 40 25	32 15 17	BB 509 274 235	SO 1103 496 607	.333 .366 .299	.411 .460 .359
2006 Total Home Away	.270 .294 .247	AB 5562 2752 2810	R 813 456 357	H 1504 809 695	2B 325 162 163	3 B 54 33 21	HR 157 75 82	RBI 761 425 336	SB 85 48 37	50 27 23	BB 561 295 266	SO 1108 490 618	.341 .366 .316	.433 .459 .408
2007 Total Home Away	.280 .298 .261	AB 5691 2836 2855	R 860 478 382	H 1591 845 746	2B 313 164 149	3 B 36 22 14	HR 171 103 68	RBI 823 460 363	SB 100 45 55	31 18 13	BB 622 319 303	SO 1152 522 630	.354 .372 .336	.437 .480 .395
2008 Total Home Away	.263 .278 .249	AB 5557 2742 2815	R 747 411 336	H 1462 761 701	2B 310 167 143	3 B 28 21 7	HR 160 92 68	RBI 714 393 321	SB 141 69 72	37 14 23	BB 570 289 281	SO 1209 552 657	.336 .350 .322	.415 .454 .377
2009 Total Home Away	.261 .287 .235	AB 5398 2675 2723	R 804 464 340	H 1408 767 641	2B 300 166 134	3 B 50 32 18	HR 190 98 92	RBI 760 438 322	SB 106 59 47	CS 55 30 25	BB 660 338 322	SO 1277 542 735	OBP .343 .377 .319	.441 .508 .399
2010 Total Home Away	.263 .298 .226	AB 5530 2775 2755	R 770 479 291	H 1452 828 624	2B 270 153 117	3 B 54 38 16	HR 173 108 65	RBI 741 460 281	SB 99 43 56	CS 42 22 20	BB 585 299 286	SO 1274 587 687	.336 .368 .303	.425 .498 .351

(Hom	e and I	Road,	Team	Batti	ng, co	ntinu	ıed)							
2011 Total Home Away	.258 .274 .242	AB 5544 2756 2788	735 439 296	H 1429 754 675	2B 274 147 127	3B 40 24 16	HR 163 94 69	RBI 697 415 282	SB 118 62 56	42 17 25	BB 555 304 251	1201 552 649	.329 .349 .309	.410 .447 .373
2012 Total Home Away	.274 .306 .241	AB 5577 2827 2750	758 486 272	H 1526 864 662	2B 306 174 132	3 B 52 38 14	HR 166 100 66	RBI 716 461 255	SB 100 45 55	CS 40 20 20	BB 450 259 191	SO 1213 546 667	.330 .367 .291	.436 .500 .371
2013 Total Home Away	.270 .293 .246	AB 5599 2836 2763	R 706 434 272	H 1511 830 681	2B 283 156 127	3B 36 30 6	HR 159 88 71	RBI 673 410 263	SB 112 75 37	32 16 16	BB 427 229 198	SO 1204 518 686	OBP .323 .347 .298	.418 .462 .374
2014 Total Home Away	.276 .322 .228	AB 5612 2868 2744	755 500 255	H 1551 924 627	2B 307 171 136	3B 41 33 8	HR 186 119 67	RBI 721 481 240	SB 85 53 32	CS 48 24 24	BB 397 209 188	\$0 1281 546 735	OBP .327 .372 .279	.445 .529 .357
2015 Total Home Away	.265 .302 .228	AB 5572 2819 2753	R 737 449 288	H 1479 851 628	2B 274 151 123	3B 49 35 14	HR 186 102 84	RBI 702 433 269	SB 97 54 43	CS 43 18 25	BB 388 210 178	\$0 1283 572 711	.748 .841 .652	.432 .489 .375
2016 Total Home Away	.275 .304 .246	AB 5614 2823 2791	R 845 508 337	H 1544 857 687	2B 318 189 129	3B 47 32 15	HR 204 116 88	RBI 805 490 315	SB 66 36 30	39 15 24	BB 494 283 211	SO 1330 594 736	OBP .336 .369 .302	.457 .516 .398
2017 Total Home Away	.273 .298 .248	AB 5534 2735 2799	R 824 488 336	H 1510 816 694	2B 293 156 137	3 B 38 30 8	HR 192 110 82	RBI 793 475 318	SB 59 24 35	CS 34 14 20	BB 519 278 241	SO 1408 641 767	OBP .338 .364 .312	SLG .444 .498 .390

1993 ERA W L SV CG IP H R ER HR	BB 609 320 289 BB 448 220 228 BB 512 252 260	\$0 913 483 430 \$0 703 351 352 \$0 891 458 433
Home Away 4.99 28 53 19 5 698.1 757 416 387 74 1994 ERA W L SV CG IP H R ER HR Total 5.15 53 64 28 4 1031.0 1185 638 590 120 Home 5.74 25 32 9 3 513.0 628 356 327 61 Away 4.57 28 32 19 1 518.0 557 282 263 59 1995 ERA W L SV CG IP H R ER HR	320 289 BB 448 220 228 BB 512 252 260	483 430 SO 703 351 352 SO 891 458
Away 4.99 28 53 19 5 698.1 757 416 387 74 1994 ERA W L SV CG IP H R ER HR Total 5.15 53 64 28 4 1031.0 1185 638 590 120 Home 5.74 25 32 9 3 513.0 628 356 327 61 Away 4.57 28 32 19 1 518.0 557 282 263 59 1995 ERA W L SV CG IP H R ER HR	289 BB 448 220 228 BB 512 252 260	430 SO 703 351 352 SO 891 458
1994	BB 448 220 228 BB 512 252 260	\$0 703 351 352 \$0 891 458
Total 5.15 53 64 28 4 1031.0 1185 638 590 120 Home 5.74 25 32 9 3 513.0 628 356 327 61 Away 4.57 28 32 19 1 518.0 557 282 263 59 1995 ERA W L SV CG IP H R ER HR	448 220 228 BB 512 252 260	703 351 352 SO 891 458
Home 5.74 25 32 9 3 513.0 628 356 327 61 Away 4.57 28 32 19 1 518.0 557 282 263 59	220 228 BB 512 252 260	351 352 SO 891 458
Away 4.57 28 32 19 1 518.0 557 282 263 59 1995 ERA W L SV CG IP H R ER HR	228 BB 512 252 260	352 SO 891 458
1995 ERA W L SV CG IP H R ER HR	BB 512 252 260	SO 891 458
	512 252 260	891 458
	252 260	458
Total 4.97 77 67 43 I 1288.1 1443 783 711 160	260	
Home 6.17 44 28 22 0 658.0 843 490 451 107		433
Away 3.70 33 39 21 1 630.1 600 293 259 53		
1996 ERA W L SV CG IP H R ER HR	BB	so
Total 5.59 83 79 34 5 1422.2 1597 964 884 198	624	932
Home 6.17 55 26 16 5 738.0 903 559 506 122	314	457
Away 4.97 28 53 18 0 684.2 694 405 378 76	310	475
1997 ERA W L SV CG IP H R ER HR	ВВ	so
Total 5.25 83 79 38 9 1432.2 1697 908 836 196	566	870
Home 5.67 47 34 19 4 738.0 932 501 465 121	263	451
Away 4.81 36 45 19 5 694.2 765 407 371 75	303	419
1998 ERA W L SV CG IP H R ER HR	ВВ	so
Total 4.99 77 85 36 9 1432.2 1583 855 794 174	562	951
Home 5.70 42 39 16 4 741.0 885 505 469 101	273	467
Away 4.23 35 46 20 5 691.2 698 350 325 73	289	484
1999 ERA W L SV CG IP H R ER HR	ВВ	so
Total 6.01 72 90 33 12 1429.0 1700 1028 955 237	737	1032
Home 7.11 39 42 13 4 739.0 987 626 584 159	385	526
Away 4.84 33 48 20 8 690.0 713 402 371 78	352	506
2000 ERA W L SV CG IP H R ER HR	ВВ	so
Total 5.26 82 80 33 7 1430.0 1568 897 835 221	588	1001
Home 6.06 48 33 13 3 739.0 896 531 498 133	303	522
Away 4.39 34 47 20 4 691.0 672 366 337 88	285	479
2001 ERA W L SV CG IP H R ER HR	ВВ	so
Total 5.29 73 89 26 8 1430.0 1522 906 841 239	598	1058
Home 6.12 41 40 12 4 734.0 834 531 499 144	332	537
Away 4.42 32 49 14 4 696.0 688 375 342 95	266	521
2002 ERA W L SV CG IP H R ER HR	ВВ	so
Total 5.20 73 89 43 I 1426.2 1554 898 825 225	582	920
Home 5.47 47 34 23 0 734.0 823 491 446 135	281	493
Away 4.92 26 55 20 I 692.2 731 407 379 90	301	427

(Home and Road, Team Pitching, continued)

2003	ERA	W	L	SV	CG	IP	Н	R	ER	HR	BB	so
Total	5.20	74	88	34	3	1420.0	1629	892	821	200	552	866
Home	5.07 5.35	49 25	32 56	20 14	1 2	737.0 683.0	847 782	450 442	415 406	117 83	247 305	472 394
Away	3.33	23	36	14	2	003.0	702	442	400	03	303	374
2004	ERA	w	L	sv	CG	IP	н	R	ER	HR	ВВ	so
Total	5.54	68	94	36	3	1435.1	1634	923	883	198	697	947
Home	6.27	38	43	18	2	733.0	906	532	511	110	374	488
Away	4.77	30	51	18		702. I	728	391	372	88	323	459
2005	ERA	W	L	SV	CG	IP	H	R	ER	HR	BB	SO
Total Home	5.13 5.18	67 40	95 41	37 18	4	1418.2 735.0	1600 860	862 447	808 423	175 84	604 293	981 505
Away	5.07	27	54	19	J I	683.2	740	415	385	91	311	476
, way	3.07		٥.	.,		003.2	7 10	113	303	/ /	311	170
2006	ERA	W	L	SV	CG	IP	н	R	ER	HR	BB	so
Total	4.66	76	86	34	5	1447.1	1549	812	749	155	553	952
Home	4.72	44	37	16	3	746.0	818	413	391	93	280	491
Away	4.59	32	49	18	2	701.1	731	399	358	62	273	461
2007	ERA	w	L	sv	CG	IP	н	R	ER	HR	ВВ	so
Total	4.32	90	73	39	4	1472.0	1497	758	706	164	504	967
Home	4.34	51	31	18	i	754.0	796	396	364	82	231	472
Away	4.29	39	42	21	3	718.0	701	362	342	82	273	495
2008	ERA	w	L	sv	CG	IP	H	R	ER	HR	BB	so
Total	4.77	74 43	88	36 19	3	1446.0 745.0	1547 814	822 420	766 400	148	562 253	1041 523
Home Away	4.83 4.70	43 31	38 50	17	3 0	745.0	733	402	366	82 66	309	518
Away	7.70	31	30	17	U	701.0	733	702	300	00	307	310
2009	ERA	w	L	SV	CG	IP	н	R	ER	HR	BB	so
Total	4.22	92	70	45	5	1438.1	1427	715	675	141	528	1154
Home	4.41	51	30	20	1	737.0	754	379	361	74	276	592
Away	4.03	41	40	25	4	701.1	673	336	314	67	252	562
2010	ERA	w	L	sv	CG	IP	н	R	ER	HR	ВВ	so
Total	4.14	83	79	35	6	1442.0	1405	717	663	139	525	1234
Home	4.25	52	25	20	2	743.0	743	379	351	79	232	634
Away	4.02	31	50	15	4	699.0	662	338	312	60	293	600
2011	ERA	W	L	SV	CĞ	IP	H	R	ER	HR	BB	so
Total Home	4.43 4.71	73 38	89 43	41 15	5 I	1447.2 742.0	1471 817	774 427	713 388	176 101	522 241	1118 544
Away	4.71	35	46	26	4	705.2	654	347	325	75	281	574
, way	1.13	33		20		703.2	051	317	323	,,	201	37 .
2012	ERA	w	L	SV	CG	IP	н	R	ER	HR	BB	so
Total	5.22	64	98	36	0	1422.0	1637	890	824	198	566	1144
Home	5.97	35	46	14	0	734.0	909	523	487	118	269	574
Away	4.41	29	52	22	0	688.0	728	367	337	80	297	570
2013	ERA	w	L	sv	CG	IP	н	R	ER	HR	ВВ	so
Total	4.44	74	88	35	Ĭ	1436.0	1545	760	708	136	517	1064
Home	4.43	45	36	16	0	747.0	813	387	368	71	241	535
Away	4.44	29	52	19	- 1	689.0	732	373	340	65	276	529
2014	ED.	367		634				_				
2014 Total	ERA 4.84	W	L 96	SV 24	CG	IP 1431.0	H 1528	R 818	ER 770	HR 173	BB 531	SO 1074
Home	5.05	45	36	22	i	740.0	825	444	415	90	266	525
Away	4.62	21	60	16	Ö	691.0	703	374	355	83	265	549
,												
2015	ERA	W	L	SV	CG	IP	H	R	ER	HR	BB	so
Total	5.04	68	94	36	4	1426.1	1579	844	799	183	579	1112
Home	5.68 4.37	36 32	45 49	14 22	3 I	730.1 696.0	878 701	483 361	461 338	100 83	287 292	560 552
Away	4.37	32	47	22	1	676.0	/01	361	338	83	292	552
2016	ERA	w	L	sv	CG	IP	н	R	ER	HR	ВВ	so
Total	4.91	75	87	37	2	1429.1	1532	860	779	181	547	1223
Home	5.40	42	39	19	2	736.0	840	477	442	99	257	636
Away	4.37	33	48	18	- 1	693.I	692	383	337	82	290	587
2017	ERA	w	L	sv	CG	IP	н	R	ER	HR	ВВ	so
Total	4.51	87	75	3V 47	CG	1437.2	1453	757	72 I	190	532	1270
Home	4.93	46	35	19	Ö	729.0	770	415	399	98	269	621
Away	4.09	41	40	28	ĭ	708.2	683	342	322	92	263	649

Career Batting Leaders

Games Played	Extra-Base Hits	Intentional Walks
Todd Helton	Todd Helton	Todd Helton
Larry Walker 1,170	Larry Walker 599	Larry Walker
Carlos González	Carlos González 491	Carlos González
Vinny Castilla	Dante Bichette	Brad Hawpe
Troy Tulowitzki	Vinny Castilla	Troy Tulowitzki
Brad Hawpe	Nolan Arenado 355	Nolan Arenado
DJ LeMahieu 790	Andres Galarraga	Andres Galarraga31
Garrett Atkins	Matt Holliday	Charlie Blackmon21
Charlie Blackmon764	Brad Hawpe	Three Players20
At-Bats	Total Bases	Strikeouts
Todd Helton	Todd Helton	Todd Helton 1,175
Carlos González	Larry Walker	Carlos González994
Vinny Castilla	Dante Bichette	Troy Tulowitzki
Larry Walker	Vinny Castilla	Brad Hawpe711 Larry Walker659
Troy Tulowitzki	Troy Tulowitzki	Vinny Castilla
Charlie Blackmon2,886	Andres Galarraga	Dante Bichette620
DJ LeMahieu	Nolan Arenado	Andres Galarraga610
Garrett Atkins	Matt Holliday	Dexter Fowler588
Nolan Arenado	Charlie Blackmon	Charlie Blackmon519
Runs Scored	Multi-Hit Games	Stolen Bases
Todd Helton	Todd Helton	Eric Young
Larry Walker	Larry Walker	Larry Walker
Dante Bichette	Carlos González	Carlos González
Troy Tulowitzki	Vinny Castilla	Dante Bichette
Vinny Castilla 611	Troy Tulowitzki	Willy Taveras
Charlie Blackmon	Andres Galarraga250	Juan Pierre
Matt Holliday 479 Andres Galarraga	Charlie Blackmon	Dexter Fowler
Nolan Arenado 420	DJ LeMahieu	DJ LeMahieu 69
	_,	_,
Hits 2512	Home Runs	Batting Avg. (1000 PA)
Todd Helton	Todd Helton	Larry Walker
Todd Helton 2,519 Larry Walker 1,361	Todd Helton	Larry Walker
Todd Helton	Todd Helton	Larry Walker
Todd Helton 2,519 Larry Walker 1,361 Dante Bichette 1,278 Vinny Castilla 1,206 Carlos González 1,202	Todd Helton 369 Larry Walker 258 Vinny Castilla 239 Carlos González 211 Dante Bichette 201	Larry Walker .334 Jeff Cirillo .320 Matt Holliday .319 Todd Helton .316 Andres Galarraga .316
Todd Helton 2,519 Larry Walker 1,361 Dante Bichette 1,278 Vinny Castilla 1,206 Carlos González 1,202 Troy Tulowitzki 1,165	Todd Helton 369 Larry Walker 258 Vinny Castilla 239 Carlos González 211 Dante Bichette 201 Troy Tulowitzki 188	Larry Walker 334 Jeff Cirillo 320 Matt Holliday 319 Todd Helton 316 Andres Galarraga 316 Dante Bichette 316
Todd Helton 2,519 Larry Walker 1,361 Dante Bichette 1,278 Vinny Castilla 1,206 Carlos González 1,202 Troy Tulowitzki 1,165 Charlie Blackmon 880	Todd Helton 369 Larry Walker 258 Vinny Castilla 239 Carlos González 211 Dante Bichette 201 Troy Tulowitzki 188 Andres Galarraga 172	Larry Walker .334 Jeff Cirillo .320 Matt Holliday .319 Todd Helton .316 Andres Galarraga .316 Dante Bichette .316 Juan Pierre .308
Todd Helton 2,519 Larry Walker 1,361 Dante Bichette 1,278 Vinny Castilla 1,206 Carlos González 1,202 Troy Tulowitzki 1,165 Charlie Blackmon 880 DJ LeMahieu 864	Todd Helton 369 Larry Walker 258 Vinny Castilla 239 Carlos González 211 Dante Bichette 201 Troy Tulowitzki 188 Andres Galarraga 172 Nolan Arenado 148	Larry Walker 334 Jeff Cirillo 320 Matt Holliday 319 Todd Helton 316 Andres Galarraga 316 Dante Bichette 316 Juan Pierre 308 Michael Cuddyer 307
Todd Helton 2,519 Larry Walker 1,361 Dante Bichette 1,278 Vinny Castilla 1,206 Carlos González 1,202 Troy Tulowitzki 1,165 Charlie Blackmon 880	Todd Helton 369 Larry Walker 258 Vinny Castilla 239 Carlos González 211 Dante Bichette 201 Troy Tulowitzki 188 Andres Galarraga 172	Larry Walker .334 Jeff Cirillo .320 Matt Holliday .319 Todd Helton .316 Andres Galarraga .316 Dante Bichette .316 Juan Pierre .308
Todd Helton 2,519 Larry Walker 1,361 Dante Bichette 1,278 Vinny Castilla 1,206 Carlos González 1,202 Troy Tulowitzki 1,165 Charlie Blackmon 880 DJ LeMahieu 864 Matt Holliday 848 Andres Galarraga 843	Todd Helton 369 Larry Walker 258 Vinny Castilla 239 Carlos González 211 Dante Bichette 201 Troy Tulowitzki 188 Andres Galarraga 172 Nolan Arenado 148 Matt Holliday 128 Brad Hawpe 118	Larry Walker 334 Jeff Cirillo 320 Matt Holliday 319 Todd Helton 316 Andres Galarraga 316 Dante Bichette 316 Juan Pierre 308 Michael Cuddyer 307 Ellis Burks 306 Charlie Blackmon 305
Todd Helton 2,519 Larry Walker 1,361 Dante Bichette 1,278 Vinny Castilla 1,206 Carlos González 1,202 Troy Tulowitzki 1,165 Charlie Blackmon 880 DJ LeMahieu 864 Matt Holliday 848 Andres Galarraga 843 Doubles	Todd Helton 369 Larry Walker 258 Vinny Castilla 239 Carlos González 211 Dante Bichette 201 Troy Tulowitzki 188 Andres Galarraga 172 Nolan Arenado 148 Matt Holliday 128 Brad Hawpe 118	Larry Walker 334 Jeff Cirillo 320 Matt Holliday 319 Todd Helton 316 Andres Galarraga 316 Dante Bichette 316 Juan Pierre 308 Michael Cuddyer 307 Ellis Burks 306 Charlie Blackmon 305
Todd Helton 2,519 Larry Walker 1,361 Dante Bichette 1,278 Vinny Castilla 1,206 Carlos González 1,202 Troy Tulowitzki 1,165 Charlie Blackmon 880 DJ LeMahieu 864 Matt Holliday 848 Andres Galarraga 843	Todd Helton 369 Larry Walker 258 Vinny Castilla 239 Carlos González 211 Dante Bichette 201 Troy Tulowitzki 188 Andres Galarraga 172 Nolan Arenado 148 Matt Holliday 128 Brad Hawpe 118 RBI Todd Helton 1,406	Larry Walker 334 Jeff Cirillo 320 Matt Holliday 319 Todd Helton 316 Andres Galarraga 316 Dante Bichette 316 Juan Pierre 308 Michael Cuddyer 307 Ellis Burks 306 Charlie Blackmon 305
Todd Helton 2,519 Larry Walker 1,361 Dante Bichette 1,278 Vinny Castilla 1,206 Carlos González 1,202 Troy Tulowitzki 1,165 Charlie Blackmon 880 DJ LeMahieu 864 Matt Holliday 848 Andres Galarraga 843 Doubles Todd Helton 592 Larry Walker 297 Dante Bichette 270	Todd Helton 369 Larry Walker 258 Vinny Castilla 239 Carlos González 211 Dante Bichette 201 Troy Tulowitzki 188 Andres Galarraga 172 Nolan Arenado 148 Matt Holliday 128 Brad Hawpe 118 RBI Todd Helton 1,406 Larry Walker 848 Dante Bichette 826	Larry Walker 334 Jeff Cirillo 320 Matt Holliday 319 Todd Helton 316 Andres Galarraga 316 Dante Bichette 316 Juan Pierre 308 Michael Cuddyer 307 Ellis Burks 306 Charlie Blackmon 305 On-Base Pct. (1000 PA) Larry Walker 426 Todd Helton 414 Matt Holliday 386
Todd Helton 2,519 Larry Walker 1,361 Dante Bichette 1,278 Vinny Castilla 1,206 Carlos González 1,202 Troy Tulowitzki 1,165 Charlie Blackmon 880 DJ LeMahieu 864 Matt Holliday 848 Andres Galarraga 843 Doubles Todd Helton 592 Larry Walker 297 Dante Bichette 270 Carlos González 245	Todd Helton 369 Larry Walker 258 Vinny Castilla 239 Carlos González 211 Dante Bichette 201 Troy Tulowitzki 188 Andres Galarraga 172 Nolan Arenado 148 Matt Holliday 128 Brad Hawpe 118 RBI Todd Helton 1,406 Larry Walker 848 Dante Bichette 826 Vinny Castilla 745	Larry Walker 334 Jeff Cirillo 320 Matt Holliday 319 Todd Helton 316 Andres Galarraga 316 Dante Bichette 316 Juan Pierre 308 Michael Cuddyer 307 Ellis Burks 306 Charlie Blackmon 305 On-Base Pct. (1000 PA) Larry Walker 426 Todd Helton 414 Matt Holliday 386 Jeff Cirillo 379
Todd Helton 2,519 Larry Walker 1,361 Dante Bichette 1,278 Vinny Castilla 1,206 Carlos González 1,202 Troy Tulowitzki 1,165 Charlie Blackmon 880 DJ LeMahieu 864 Matt Holliday 848 Andres Galarraga 843 Doubles Todd Helton 592 Larry Walker 297 Dante Bichette 270 Carlos González 245 Troy Tulowitzki 224	Todd Helton 369 Larry Walker 258 Vinny Castilla 239 Carlos González 211 Dante Bichette 201 Troy Tulowitzki 188 Andres Galarraga 172 Nolan Arenado 148 Matt Holliday 128 Brad Hawpe 118 RBI Todd Helton 1,406 Larry Walker 848 Dante Bichette 826 Vinny Castilla 745 Carlos González 685	Larry Walker 334 Jeff Cirillo 320 Matt Holliday 319 Todd Helton 316 Andres Galarraga 316 Dante Bichette 316 Juan Pierre 308 Michael Cuddyer 307 Ellis Burks 306 Charlie Blackmon 305 On-Base Pct. (1000 PA) Larry Walker 426 Todd Helton 414 Matt Holliday 386 Jeff Cirillo 379 Ellis Burks 378
Todd Helton	Todd Helton 369 Larry Walker 258 Vinny Castilla 239 Carlos González 211 Dante Bichette 201 Troy Tulowitzki 188 Andres Galarraga 172 Nolan Arenado 148 Matt Holliday 128 Brad Hawpe 118 RBI Todd Helton 1,406 Larry Walker 848 Dante Bichette 826 Vinny Castilla 745 Carlos González 685 Troy Tulowitzki 657	Larry Walker 334 Jeff Cirillo 320 Matt Holliday 319 Todd Helton 316 Andres Galarraga 316 Dante Bichette 316 Juan Pierre 308 Michael Cuddyer 307 Ellis Burks 306 Charlie Blackmon 305 On-Base Pct. (1000 PA) Larry Walker 426 Todd Helton 414 Matt Holliday 386 Jeff Cirillo 379
Todd Helton	Todd Helton 369 Larry Walker 258 Vinny Castilla 239 Carlos González 21 Dante Bichette 20 Troy Tulowitzki 188 Andres Galarraga 172 Nolan Arenado 148 Matt Holliday 128 Brad Hawpe 118 Todd Helton 1,406 Larry Walker 848 Dante Bichette 826 Vinny Castilla 745 Carlos González 685 Troy Tulowitzki 657 Andres Galarraga 579 Nolan Arenado 506	Larry Walker 334 Jeff Cirillo 320 Matt Holliday 319 Todd Helton 316 Andres Galarraga 316 Juan Pierre 308 Michael Cuddyer 307 Ellis Burks 306 Charlie Blackmon 305 On-Base Pct. (1000 PA) Larry Walker 426 Todd Helton 414 Matt Holliday 386 Jeff Cirillo 379 Ellis Burks 378 Eric Young 378
Todd Helton 2,519 Larry Walker 1,361 Dante Bichette 1,278 Vinny Castilla 1,206 Carlos González 1,202 Troy Tulowitzki 1,165 Charlie Blackmon 880 DJ LeMahieu 864 Matt Holliday 848 Andres Galarraga 843 Doubles Todd Helton 592 Larry Walker 297 Dante Bichette 270 Carlos González 2,45 Troy Tulowitzki 224 Vinny Castilla 208 Matt Holliday 188 Nolan Arenado 184 Brad Hawpe 166	Todd Helton 369 Larry Walker 258 Vinny Castilla 239 Carlos González 211 Dante Bichette 201 Troy Tulowitzki 188 Andres Galarraga 172 Nolan Arenado 148 Matt Holliday 128 Brad Hawpe 118 RBI Todd Helton 1,406 Larry Walker 848 Dante Bichette 826 Vinny Castilla 745 Carlos González 685 Troy Tulowitzki 657 Andres Galarraga 579 Nolan Arenado 506 Matt Holliday 483	Larry Walker
Todd Helton	Todd Helton 369 Larry Walker 258 Vinny Castilla 239 Carlos González 21 Dante Bichette 20 Troy Tulowitzki 188 Andres Galarraga 172 Nolan Arenado 148 Matt Holliday 128 Brad Hawpe 118 Todd Helton 1,406 Larry Walker 848 Dante Bichette 826 Vinny Castilla 745 Carlos González 685 Troy Tulowitzki 657 Andres Galarraga 579 Nolan Arenado 506	Larry Walker 334 Jeff Cirillo 320 Matt Holliday 319 Todd Helton 316 Andres Galarraga 316 Juan Pierre 308 Michael Cuddyer 307 Ellis Burks 306 Charlie Blackmon 305 On-Base Pct. (1000 PA) Larry Walker 426 Todd Helton 414 Matt Holliday 386 Jeff Cirillo 379 Ellis Burks 378 Eric Young 378 Walt Weiss 375 Brad Hawpe 374
Todd Helton 2,519 Larry Walker 1,361 Dante Bichette 1,278 Vinny Castilla 1,206 Carlos González 1,202 Troy Tulowitzki 1,165 Charlie Blackmon 880 DJ LeMahieu 864 Matt Holliday 848 Andres Galarraga 843 Doubles Todd Helton 592 Larry Walker 297 Dante Bichette 270 Carlos González 2,45 Troy Tulowitzki 224 Vinny Castilla 208 Matt Holliday 188 Nolan Arenado 184 Brad Hawpe 166	Todd Helton 369 Larry Walker 258 Vinny Castilla 239 Carlos González 211 Dante Bichette 201 Troy Tulowitzki 188 Andres Galarraga 172 Nolan Arenado 148 Matt Holliday 128 Brad Hawpe 118 RBI Todd Helton 1,406 Larry Walker 848 Dante Bichette 826 Vinny Castilla 745 Carlos González 685 Troy Tulowitzki 657 Andres Galarraga 579 Nolan Arenado 506 Matt Holliday 483	Larry Walker
Todd Helton 2,519 Larry Walker 1,361 Dante Bichette 1,278 Vinny Castilla 1,206 Carlos González 1,202 Troy Tulowitzki 1,165 Charlie Blackmon 880 DJ LeMahieu 864 Matt Holliday 848 Andres Galarraga 843 Doubles Todd Helton 592 Larry Walker 297 Dante Bichette 270 Carlos González 245 Troy Tulowitzki 224 Vinny Castilla 208 Matt Holliday 188 Nolan Arenado 184 Brad Hawpe 166 Garrett Atkins 162 Triples Dexter Fowler 53	Todd Helton 369 Larry Walker 258 Vinny Castilla 239 Carlos González 211 Dante Bichette 201 Troy Tulowitzki 188 Andres Galarraga 172 Nolan Arenado 148 Matt Holliday 128 Brad Hawpe 118 Todd Helton 1,406 Larry Walker 848 Dante Bichette 826 Vinny Castilla 745 Carlos González 685 Troy Tulowitzki 657 Andres Galarraga 579 Nolan Arenado 506 Matt Holliday 483 Garrett Atkins 479 Walks Todd Helton 1,335 Todd Helton 1,335 Todd Helton 1,335	Larry Walker
Todd Helton	Todd Helton 369 Larry Walker 258 Vinny Castilla 239 Carlos González 211 Dante Bichette 201 Troy Tulowitzki 188 Andres Galarraga 172 Nolan Arenado 148 Matt Holliday 128 Brad Hawpe 118 RBI Todd Helton 1,406 Larry Walker 848 Dante Bichette 826 Vinny Castilla 745 Carlos González 685 Troy Tulowitzki 657 Andres Galarraga 579 Nolan Arenado 506 Matt Holliday 483 Garrett Atkins 479 Walks Todd Helton 1,335 Larry Walker 584	Larry Walker
Todd Helton 2,519 Larry Walker 1,361 Dante Bichette 1,278 Vinny Castilla 1,206 Carlos González 1,202 Troy Tulowitzki 1,165 Charlie Blackmon 880 DJ LeMahieu 864 Matt Holliday 848 Andres Galarraga 843 Doubles Todd Helton 592 Larry Walker 297 Dante Bichette 270 Carlos González 245 Troy Tulowitzki 224 Vinny Castilla 208 Matt Holliday 188 Nolan Arenado 184 Brad Hawpe 166 Garrett Atkins 162 Triples Dexter Fowler 53 Neifi Perez 49 Larry Walker 44 Larry Walker 53 Neifi Perez 49 Larry Walker 44	Todd Helton 369 Larry Walker 258 Vinny Castilla 239 Carlos González 211 Dante Bichette 201 Troy Tulowitzki 188 Andres Galarraga 172 Nolan Arenado 148 Matt Holliday 128 Brad Hawpe 118 Todd Helton 1,406 Larry Walker 848 Dante Bichette 826 Vinny Castilla 745 Carlos González 685 Troy Tulowitzki 657 Andres Galarraga 579 Nolan Arenado 506 Matt Holliday 483 Garrett Atkins 479 Walks Todd Helton 1,335 Larry Walker 584 Troy Tulowitzki 435 Troy Tulowitzki 435 Troy Tulowitzki 435 Todd Helton 1,335 Larry Walker 584 Troy Tulowitzki 435 Troy Tulowitzki 435 Todd Helton 1,335 Larry Walker 584 Troy Tulowitzki 435 Todd Helton 1,335 Larry Walker 584 Troy Tulowitzki 435 Todd Helton 1,335 Larry Walker 584 Troy Tulowitzki 435 Todd Helton 1,335 Larry Walker 584 Troy Tulowitzki 435 Todd Helton 1,335 Larry Walker 584 Troy Tulowitzki 435 Todd Helton 1,335 Larry Walker 584 Troy Tulowitzki 435 Todd Helton 1,335 Larry Walker 584 Troy Tulowitzki 435 Todd Helton 1,335 Larry Walker 584 Troy Tulowitzki 435 Todd Helton 1,335 Larry Walker 584 Troy Tulowitzki 435 Todd Helton 1,335 Larry Walker 584 Troy Tulowitzki 435 Todd Helton 1,335 Larry Walker 584 Todd Helton 1,335 Larry Walker 584 Todd Helton 1,335 Larry Walker 584 Troy Tulowitzki 435	Larry Walker
Todd Helton	Todd Helton 369 Larry Walker 258 Vinny Castilla 239 Carlos González 211 Dante Bichette 201 Troy Tulowitzki 188 Andres Galarraga 172 Nolan Arenado 148 Matt Holliday 128 Brad Hawpe 118 RBI Todd Helton 1,406 Larry Walker 848 Dante Bichette 826 Vinny Castilla 745 Carlos González 685 Troy Tulowitzki 657 Andres Galarraga 579 Nolan Arenado 506 Matt Holliday 483 Garrett Atkins 479 Walks Todd Helton 1,335 Larry Walker 584	Larry Walker
Todd Helton 2,519 Larry Walker 1,361 Dante Bichette 1,278 Vinny Castilla 1,206 Carlos González. 1,202 Troy Tulowitzki 1,165 Charlie Blackmon 880 DJ LeMahieu 864 Matt Holliday 848 Andres Galarraga 843 Doubles Todd Helton 592 Larry Walker 297 Dante Bichette 270 Carlos González. 245 Troy Tulowitzki 224 Vinny Castilla 208 Matt Holliday 188 Nolan Arenado 184 Brad Hawpe 166 Garrett Atkins 162 Triples Dexter Fowler 53 Neifi Perez 49 Larry Walker 44 Todd Helton 37 Carlos González 49 Larry Walker 166 Carrett Atkins 162 Triples Dexter Fowler 53 Neifi Perez 49 Larry Walker 44 Todd Helton 37 Carlos González 35 Charlie Blackmon 33	Todd Helton 369 Larry Walker 258 Vinny Castilla 239 Carlos González 211 Dante Bichette 201 Troy Tulowitzki 188 Andres Galarraga 172 Nolan Arenado 148 Matt Holliday 128 Brad Hawpe 118 RBI Todd Helton 1,406 Larry Walker 848 Dante Bichette 826 Vinny Castilla 745 Carlos González 685 Troy Tulowitzki 657 Andres Galarraga 579 Nolan Arenado 506 Matt Holliday 483 Garrett Atkins 479 Walks Todd Helton 1,335 Larry Walker 584 Troy Tulowitzki 435 Brad Hawpe 400 Carlos González 380 Dexter Fowler 325	Larry Walker 334 Jeff Cirillo 320 Matt Holliday 319 Todd Helton 316 Andres Galarraga 316 Dante Bichette 316 Juan Pierre 308 Michael Cuddyer 307 Ellis Burks 306 Charlie Blackmon 305 On-Base Pct. (1000 PA) Larry Walker 426 Todd Helton 414 Matt Holliday 386 Jeff Cirillo 379 Ellis Burks 378 Eric Young 378 Walt Weiss 375 Brad Hawpe 374 Jeff Reed 373 Troy Tulowitzki 371 Slugging Pct. (1000 PA) Larry Walker 618 Ellis Burks 579 Andres Galarraga 577 Matt Holliday 552 Dante Bichette 540 Todd Helton 539
Todd Helton 2,519 Larry Walker 1,361 Dante Bichette 1,278 Vinny Castilla 1,206 Carlos González 1,202 Troy Tulowitzki 1,165 Charlie Blackmon 880 DJ LeMahieu 864 Matt Holliday 848 Andres Galarraga 843 Doubles Todd Helton 592 Larry Walker 297 Dante Bichette 270 Carlos González 245 Troy Tulowitzki 224 Vinny Castilla 208 Matt Holliday 188 Nolan Arenado 184 Brad Hawpe 66 Garrett Atkins 162 Triples Dexter Fowler 53 Neifi Perez 49 Larry Walker 44 Todd Helton 37 Carlos González 49 Larry Walker 53 Neifi Perez 49 Larry Walker 44 Todd Helton 37 Carlos González 35 Charlie Blackmon 33 DJ LeMahieu 29	Todd Helton 369 Larry Walker 258 Vinny Castilla 239 Carlos González 211 Dante Bichette 201 Troy Tulowitzki 188 Andres Galarraga 172 Nolan Arenado 148 Matt Holliday 128 Brad Hawpe 118 Todd Helton 1,406 Larry Walker 848 Dante Bichette 826 Vinny Castilla 745 Carlos González 685 Troy Tulowitzki 657 Andres Galarraga 579 Nolan Arenado 506 Matt Holliday 483 Garrett Atkins 479 Walker 1,335 Larry Tulowitzki 435 Brad Hawpe 400 Carlos González 380 Dexter Fowler 325 Walt Weiss 300	Larry Walker
Todd Helton 2,519 Larry Walker 1,361 Dante Bichette 1,278 Vinny Castilla 1,206 Carlos González 1,202 Troy Tulowitzki 1,165 Charlie Blackmon 880 DJ LeMahieu 864 Matt Holliday 848 Andres Galarraga 843 Doubles Todd Helton 592 Larry Walker 297 Dante Bichette 270 Carlos González 245 Troy Tulowitzki 224 Vinny Castilla 208 Matt Holliday 188 Molan Arenado 184 Brad Hawpe 166 Garrett Atkins 162 Triples Dexter Fowler 53 Neifi Perez 49 Larry Walker 44 Todd Helton 37 Carlos González 35 Charlie Blackmon 33 DJ LeMahieu 29 Eric Young 28	Todd Helton 369 Larry Walker 258 Vinny Castilla 239 Carlos González 21 Dante Bichette 20 Troy Tulowitzki 188 Andres Galarraga 172 Nolan Arenado 148 Matt Holliday 128 Brad Hawpe 118 Todd Helton 1,406 Larry Walker 848 Dante Bichette 826 Vinny Castilla 745 Carlos González 685 Troy Tulowitzki 657 Andres Galarraga 579 Nolan Arenado 506 Matt Holliday 483 Garrett Atkins 479 Walker 584 Trod Helton 1,335 Larry Walker 584 Troy Tulowitzki 435 Brad Hawpe 400 Carlos González 380 Dexter Fowler 325 Walt Weiss 300 Garrett Atkins 279	Larry Walker
Todd Helton 2,519 Larry Walker 1,361 Dante Bichette 1,278 Vinny Castilla 1,206 Carlos González 1,202 Troy Tulowitzki 1,165 Charlie Blackmon 880 DJ LeMahieu 864 Matt Holliday 848 Andres Galarraga 843 Doubles Todd Helton 592 Larry Walker 297 Dante Bichette 270 Carlos González 245 Troy Tulowitzki 224 Vinny Castilla 208 Matt Holliday 188 Nolan Arenado 184 Brad Hawpe 66 Garrett Atkins 162 Triples Dexter Fowler 53 Neifi Perez 49 Larry Walker 44 Todd Helton 37 Carlos González 49 Larry Walker 53 Neifi Perez 49 Larry Walker 44 Todd Helton 37 Carlos González 35 Charlie Blackmon 33 DJ LeMahieu 29	Todd Helton 369 Larry Walker 258 Vinny Castilla 239 Carlos González 211 Dante Bichette 201 Troy Tulowitzki 188 Andres Galarraga 172 Nolan Arenado 148 Matt Holliday 128 Brad Hawpe 118 Todd Helton 1,406 Larry Walker 848 Dante Bichette 826 Vinny Castilla 745 Carlos González 685 Troy Tulowitzki 657 Andres Galarraga 579 Nolan Arenado 506 Matt Holliday 483 Garrett Atkins 479 Walker 1,335 Larry Tulowitzki 435 Brad Hawpe 400 Carlos González 380 Dexter Fowler 325 Walt Weiss 300	Larry Walker



Single-Season Batting Leaders

Siligie	-season paining ne	auers
Games Played	Hits	RBI
162 Vinny Castilla 1998	219 Dante Bichette 1998	150 Andres Galarraga 1996
Neifi Perez 1998	216 Todd Helton 2000	147 Todd Helton 2000
Neifi Perez 2000	Matt Holliday 2007	146 Todd Helton 2001
161 Dante Bichette 1998	213 Charlie Blackmon . 2017	144 Vinny Castilla 1998
160 Vinny Castilla 1996	211 Ellis Burks 1996	141 Dante Bichette 1996
Todd Helton 2000	209 Todd Helton 2003	Preston Wilson 2003
Todd Helton 2003	208 Larry Walker 1997	140 Andres Galarraga 1997
Nolan Arenado 2016	206 Vinny Castilla 1998	137 Matt Holliday 2007
159 Nolan Arenado 2017	202 Juan Pierre 2001	133 Nolan Arenado 2016
Charlie Blackmon .2017	198 Garrett Atkins 2006	Dante Bichette 1999
Five other times	Dante Bichette 1996	Dance Dichette 1777
Tive other times	Dance Dichette 1770	<u>Walks</u>
Batting Average (qualifiers)	Extra-Base Hits	127 Todd Helton 2004
.379 Larry Walker 1999	105 Todd Helton 2001	116 Todd Helton 2007
.372 Todd Helton 2000	103 Todd Helton 2000	III Todd Helton 2003
.370 Andres Galarraga 1993	99 Larry Walker 1997	106 Todd Helton 2005
.366 Larry Walker 1997	93 Ellis Burks 1996	103 Todd Helton 2000
.363 Larry Walker 1998	92 Matt Holliday 2007	99 Todd Helton 2002
.358 Todd Helton 2003	89 Nolan Arenado 2015	98 Larry Walker 2003
.350 Larry Walker 2001	Andres Galarraga 1996	Todd Helton 2001
.348 DJ LeMahieu 2016	87 Nolan Arenado 2017	Walt Weiss 1995
.347 Todd Helton 2004	Todd Helton 2003	91 Todd Helton 2009
.344 Ellis Burks 1996	86 Charlie Blackmon . 2017	71 10dd Heitoll 2007
.344 EIIIS DUFKS 1776	oo Charlie Blackmon. 2017	Strikoouts
Slugging Bet (Doubles	Strikeouts
Slugging Pct. (qualifiers)	59 Todd Helton 2000	191 Trevor Story 2017
.720 Larry Walker 1997	54 Todd Helton 2001	175 Mark Reynolds 2017
.710 Larry Walker 1999		157 Andres Galarraga 1996
.698 Todd Helton 2000	53 Jeff Cirillo 2000	146 Andres Galarraga 1995
.685 Todd Helton 2001	50 Matt Holliday 2007	145 Brad Hawpe 2009
.662 Larry Walker 2001	49 Todd Helton 2003 Todd Helton 2004	141 Andres Galarraga 1997
.639 Ellis Burks 1996		139 Preston Wilson 2003
.630 Todd Helton 2003	48 Dante Bichette 1998	138 lan Stewart 2009
Larry Walker 1998	Garrett Atkins 2006	137 Brad Hawpe 2007
.620 Todd Helton 2004	46 Larry Walker 1997	136 Drew Stubbs 2014
Dante Bichette 1995	Larry Walker 1998	Stolen Bosse
On Pass Pet (mails.m)	Triples	Stolen Bases
On-Base Pct. (qualifiers)	<u>Triples</u>	68 Willy Taveras 2008
.469 Todd Helton 2004	15 Dexter Fowler 2011	53 Eric Young 1996
.463 Todd Helton 2000	14 Charlie Blackmon . 2017 Dexter Fowler 2010	47 Juan Pierre 2002
.45809 Larry Walker 1999		46 Juan Pierre 2001
.45804 Todd Helton 2003	II Dexter Fowler 2012	43 Charlie Blackmon . 2015
.452 Larry Walker 1997	Neifi Perez 1999	42 Eric Young 1993
.449 Larry Walker 2001	Neifi Perez 2000	39 Tom Goodwin 2000
.4448 Todd Helton 2005	Juan Pierre 2001	35 Eric Young 1995
.4447 Larry Walker 1998	Juan Uribe 2001	33 Willy Taveras 2007
.434 Todd Helton 2007	10 Four Players	Larry Walker 1997
.432 Todd Helton 2001	Total Passa	Pinch Hits
At Pata	Total Bases	Pinch Hits
At-Bats	409 Larry Walker 1997	28 John Vander Wal 1995
690 Neifi Perez 1999	405 Todd Helton 2000	23 Greg Norton 2003
662 Dante Bichette 1998	402 Todd Helton 2001	20 Lenny Harris 1999
651 Neifi Perez 2000	392 Ellis Burks 1996	19 Pat Valaika 2017
647 Neifi Perez 1998	387 Charlie Blackmon . 2017	17 Brandon Barnes 2014
645 Vinny Castilla 1998	386 Matt Holliday 2007	
644 Charlie Blackmon . 2017	380 Vinny Castilla 1998	Seth Smith 2009
636 Matt Holliday 2007	376 Andres Galarraga 1996	
633 Dante Bichette 1996	367 Todd Helton 2003	16 Mark Sweeney 2004
629 Vinny Castilla 1996	359 Dante Bichette 1995	John Vander Wal 1996
626 Andres Galarraga 1996		Picch III II I
	Home Runs	Pinch-Hit Home Runs
Runs	49 Larry Walker 1997	5 Mark Sweeney 2004
143 Larry Walker 1997	Todd Helton 2001	4 Pat Valaika 2017
142 Ellis Burks 1996	47 Andres Galarraga 1996	Ryan Raburn 2016
138 Todd Helton 2000	46 Vinny Castilla 1998	Greg Norton 2003
137 Charlie Blackmon . 2017	42 Todd Helton 2000	Angel Echevarria 1999
135 Todd Helton 2003	Nolan Arenado 2015	John Vander Wal 1995
132 Todd Helton 2001	41 Nolan Arenado 2016	Howard Johnson 1994
120 Andres Galarraga 1997	Andres Galarraga 1997	3 Greg Norton 2001
Matt Holliday 2007	40 Carlos González 2015	John Vander Wal 1998
119 Andres Galarraga 1996	Ellis Burks 1996	John Vander Wal 1996
Matt Holliday 2006	Vinny Castilla 1996	
	Dante Bichette 1995	
	Vinny Castilla 1997	



Year-by-Year Batting Leaders

	ATTING AVERAG		2016	González	42	2006	Carroll	10	2001	Walker	.449
1993	Galarraga	.370	2017	Arenado (tie)	43		Holliday	10	2002	Helton	.429
1994 1995	Galarraga Bichette	.319 .340		TRIPLES		2007	Sullivan Taveras	10 33	2003 2004	Helton Helton	.458 .469
1996	Burks	.344	1993	Young	8	2007	Taveras	68	2004	Helton	.445
1997	Walker	.366	1994	Kingery	8	2009	Fowler	27	2006	Atkins	.409
1998	Walker	.363	1995	Young (tie)	9	2010	González	26	2007	Helton	.434
1999 2000	Walker	.379	1996 1997	Burks Perez	8 10	2011	Young Jr.	27	2008	Holliday	.409
2000	Helton Walker	.372 .350	1997	Perez Perez	9	2012	González González	20 21	2009 2010	Helton Tulowitzki	.416 .381
2001	Walker	.338	1999	Perez (tie)	ıí	2013	Blackmon	28	2010	Helton	.385
2003	Helton	.358	2000	Perez	ii	2015	Blackmon	43	2012	Fowler	.389
2004	Helton	.347	2001	Pierre	- 11	2016	Blackmon	17	2013	Tulowitzki	.391
2005	Helton	.320		Uribe	11	2017	Desmond	15	2014	Morneau	.364
2006 2007	Atkins Holliday	.329 .340	2002 2003	Uribe Walker	7 7		TOTAL BASES		2015 2016	LeMahieu LeMahieu	.358 .416
2007	Holliday	.321	2003	Burnitz	4	1993	Hayes	299	2016	Blackmon	.399
2009	Helton	.325		Clayton	4	1994	Bichette	265	2017	Diacidiioii	.577
2010	González	.336	2005	Holliday	7	1995	Bichette	359	SLUC	GGING PERCENT	AGE
2011	Tulowitzki	.302	2006	Sullivan	10	1996	Burks	392	1993	Galarraga	.602
2012	Pacheco	.309	2007	Holliday	6	1 997 1998	Walker	409 380	1994 1995	Galarraga	.592
2013 2014	Cuddyer Morneau	.333 .319	2008	Matsui Barmes	6 6	1999	Castilla Helton	339	1996	Bichette Burks	.620 .639
2015	LeMahieu	.301	2009	Fowler	10	2000	Helton	405	1997	Walker	.720
2016	LeMahieu	.348	2010	Fowler	14	2001	Helton	402	1998	Walker	.630
2017	Blackmon	.331	2011	Fowler	15	2002	Helton	319	1999	Walker	.710
	RUNS		2012	Fowler	IÌ	2003	Helton	367	2000	Helton	.698
1993	Bichette	93	2013 2014	González Rutledge	6 7	2004 2005	Helton Helton	339 272	2001 2002	Helton Walker	.685 .602
1994	Galarraga	77	2015	Blackmon	ģ	2006	Holliday	353	2003	Helton	.630
1995	Bichette	102	2016	LeMahieu	8	2007	Holliday	386	2004	Helton	.620
1996	Burks	142	2017	Blackmon	14	2008	Holliday	290	2005	Helton	.534
1997 1998	Walker Walker	143 113		HOME RUNS		2009 2010	Tulowitzki	300	2006 2007	Holliday	.586
1998	Helton	113	1993	Hayes	25	2010	González Tulowitzki	35 I 292	2007	Holliday Holliday	.607 .538
2000	Helton	138	1994	Galarraga	31	2012	González	264	2009	Tulowitzki	.552
2001	Helton	132	1995	Bichette	40	2013	Cuddyer	259	2010	González	.598
2002	Helton	107	1996	Galarraga	47	2014	Blackmon	261	2011	Tulowitzki	.544
2003 2004	Helton	135 115	1 997 1998	Walker	49 46	2015 2016	Arenado Arenado	354 352	2012	González Tulowitzki	.510 .540
2004	Helton Helton	92	1999	Castilla Walker	37	2017	Blackmon	387	2013 2014	Morneau	.496
2006	Holliday	119	2000	Helton	42		Diacidinon		2015	Arenado	.575
2007	Holliday	120	2001	Helton	49		EXTRA-BASE HIT	S	2016	Arenado	.570
2008	Holliday	107	2002	Helton	30	1993	Hayes	72	2017	Blackmon	.601
2009 2010	Tulowitzki González	101 111	2003 2004	Wilson Burnitz	36 37	1994 1995	Bichette Bichette	62 80	м	IULTI-HIT GAME	
2010	González	92	2004	Helton	20	1996	Burks	93	1993	Galarraga	56
2012	González	89	2006	Holliday	34	1997	Walker	99	1994	Bichette	44
2013	Cuddyer	74	2007	Holliday	36	1998	Castilla	78	1995	Bichette	58
2014	Blackmon	82	2008	Hawpe	25	1999	Helton	.79	1996	Burks	65
2015 2016	Arenado Arenado	97 116	2009	Holliday Tulowitzki	25 32	2000 2001	Helton Helton	1 03 105	1997 1998	Walker Bichette (tie)	65 66
2017	Blackmon	137	2010	González	34	2001	Helton	73	1999	Perez	60
	Diacitinon		2011	Tulowitzki	30	2003	Helton	87	2000	Helton	63
	HITS		2012	Rosario	28	2004	Helton	83	2001	Helton	59
1993	Hayes	175	2013	González	26	2005	Helton	67	2002	Helton	57
1994 1995	Bichette Bichette (tie)	147 197	2014 2015	Dickerson Arenado (tie)	24 42	2006 2007	Holliday Holliday	84 92	2003 2004	Helton Helton	61 53
1996	Burks	211	2016	Arenado (tie)	41	2008	Holliday	65	2005	Helton	46
1997	Walker	208	2017	Arenado	37	2009	Hawpe [']	68	2006	Holliday	58
1998	Bichette	219		Blackmon	37	2010	González	77	2007	Holliday	59
1999	Perez Helton	193		DDI		2011	Tulowitzki	68	2008 2009	Atkins	52
2000 2001	Pierre	216		RBI	98		González	58		Helton	51
2002	Helton		1993			2013		55		González	57
2003		202 182	1993	Galarraga Haves	98	2013 2014	González Dickerson	55 57	2010	González Tulowitzki	57 53
	Helton	182 209	1994	Hayes Bichette	98 95	2014 2015	Dickerson Arenado	57 89	2010 2011 2012	Tulowitzki González	53 48
2004	Helton	182 209 190	1994 1 995	Hayes Bichette Bichette	98 95 1 28	2014 2015 2016	Dickerson Arenado Arenado	57 89 82	2010 2011 2012 2013	Tulowitzki González Cuddyer	53 48 44
2004 2005	Helton Helton	182 209 190 163	1994 1995 1996	Hayes Bichette Bichette Galarraga	98 95 1 28 1 50	2014 2015	Dickerson Arenado	57 89	2010 2011 2012 2013 2014	Tulowitzki González Cuddyer Morneau	53 48 44 48
2004 2005 2006	Helton Helton Atkins	182 209 190 163 198	1994 1995 1996 1997	Hayes Bichette Bichette Galarraga Galarraga	98 95 128 150 140	2014 2015 2016	Dickerson Arenado Arenado Arenado	57 89 82	2010 2011 2012 2013 2014 2015	Tulowitzki González Cuddyer Morneau Blackmon	53 48 44 48 48
2004 2005 2006 2007 2008	Helton Helton Atkins Holliday Atkins	182 209 190 163 198 216 175	1994 1995 1996 1997 1998 1999	Hayes Bichette Bichette Galarraga Galarraga Castilla Bichette	98 95 1 28 1 50 1 40 144 133	2014 2015 2016 2017	Dickerson Arenado Arenado Arenado WALKS Young	57 89 82	2010 2011 2012 2013 2014	Tulowitzki González Cuddyer Morneau	53 48 44 48
2004 2005 2006 2007 2008 2009	Helton Helton Atkins Holliday Atkins Helton	182 209 190 163 198 216 175 177	1994 1995 1996 1997 1998 1999 2000	Hayes Bichette Bichette Galarraga Galarraga Castilla Bichette Helton	98 95 128 150 140 144 133 147	2014 2015 2016 2017	Dickerson Arenado Arenado Arenado Young Weiss	57 89 82 87 63 56	2010 2011 2012 2013 2014 2015 2016	Tulowitzki González Cuddyer Morneau Blackmon LeMahieu Blackmon	53 48 44 48 48 59
2004 2005 2006 2007 2008 2009 2010	Helton Helton Atkins Holliday Atkins Helton González	182 209 190 163 198 216 175 177 197	1994 1995 1996 1997 1998 1999 2000 2001	Hayes Bichette Bichette Galarraga Galarraga Castilla Bichette Helton Helton	98 95 128 150 140 144 133 147	2014 2015 2016 2017 1993 1994 1995	Dickerson Arenado Arenado Arenado WALKS Young Weiss Weiss	57 89 82 87 63 56 98	2010 2011 2012 2013 2014 2015 2016 2017	Tulowitzki González Cuddyer Morneau Blackmon LeMahieu Blackmon	53 48 44 48 48 59 68
2004 2005 2006 2007 2008 2009 2010 2011	Helton Helton Atkins Holliday Atkins Helton González Tulowitzki	182 209 190 163 198 216 175 177 197 162	1994 1995 1996 1997 1998 1999 2000 2001 2002	Hayes Bichette Bichette Galarraga Galarraga Castilla Bichette Helton Helton Helton	98 95 128 150 140 144 133 147 146 109	2014 2015 2016 2017 1993 1994 1995 1996	Dickerson Arenado Arenado Arenado WALKS Young Weiss Weiss Weiss	57 89 82 87 63 56 98 80	2010 2011 2012 2013 2014 2015 2016 2017	Tulowitzki González Cuddyer Morneau Blackmon LeMahieu Blackmon PINCH HITS Tatum	53 48 44 48 48 59 68
2004 2005 2006 2007 2008 2009 2010	Helton Helton Atkins Holliday Atkins Helton González Tulowitzki González	182 209 190 163 198 216 175 177 197 162 157	1994 1995 1996 1997 1998 1999 2000 2001	Hayes Bichette Bichette Galarraga Galarraga Castilla Bichette Helton Helton Helton Wilson	98 95 128 150 140 144 133 147	2014 2015 2016 2017 1993 1994 1995	Dickerson Arenado Arenado Arenado WALKS Young Weiss Weiss	57 89 82 87 63 56 98	2010 2011 2012 2013 2014 2015 2016 2017	Tulowitzki González Cuddyer Morneau Blackmon LeMahieu Blackmon PINCH HITS Tatum Vander Wal	53 48 44 48 48 59 68
2004 2005 2006 2007 2008 2009 2010 2011 2012 2013 2014	Helton Helton Atkins Holliday Atkins Helton González Tulowitzki González Cuddyer Blackmon	182 209 190 163 198 216 175 177 197 162 157 162 171	1994 1995 1996 1997 1998 1999 2000 2001 2002 2003 2004 2005	Hayes Bichette Bichette Galarraga Galarraga Castilla Bichette Helton Helton Wilson Castilla Atkins	98 95 128 150 140 144 133 147 146 109 141 131 89	2014 2015 2016 2017 1993 1994 1995 1996 1997 1998 1999	Dickerson Arenado Arenado Arenado WALKS Young Weiss Weiss Weiss Walker Walker Helton	57 89 82 87 63 56 98 80 78 64 68	2010 2011 2012 2013 2014 2015 2016 2017	Tulowitzki González Cuddyer Morneau Blackmon LeMahieu Blackmon FINCH HITS Tatum Vander Wal Vander Wal Vander Wal	53 48 44 48 48 59 68 17 14 28 16
2004 2005 2006 2007 2008 2009 2010 2011 2012 2013 2014 2015	Helton Helton Atkins Holliday Atkins Helton González Tulowitzki González Cuddyer Blackmon Arenado	182 209 190 163 198 216 175 177 162 157 162 171	1994 1995 1996 1997 1998 1999 2000 2001 2002 2003 2004 2005 2006	Hayes Bichette Bichette Galarraga Galarraga Castilla Bichette Helton Helton Wilson Castilla Atkins Atkins	98 95 128 150 140 144 133 147 146 109 141 131 89 120	2014 2015 2016 2017 1993 1994 1995 1996 1997 1998 1999 2000	Dickerson Arenado Arenado Arenado Arenado YOUNG YOUNG Weiss Weiss Weiss Walker Walker Helton Helton	57 89 82 87 63 56 98 80 78 64 68 103	2010 2011 2012 2013 2014 2015 2016 2017	Tulowitzki González Cuddyer Morneau Blackmon LeMahieu Blackmon PINCH HITS Tatum Vander Wal Vander Wal Vander Wal Vander Wal	53 48 44 48 59 68 17 14 28 16 10
2004 2005 2006 2007 2008 2009 2010 2011 2012 2013 2014 2015 2016	Helton Helton Atkins Holliday Atkins Helton González Tulowitzki González Cuddyer Blackmon Arenado LeMahieu	182 209 190 163 198 216 175 177 197 162 157 162 171 177	1994 1995 1996 1997 1998 1999 2000 2001 2002 2003 2004 2005 2006 2007	Hayes Bichette Bichette Galarraga Galarraga Castilla Bichette Helton Helton Helton Castilla Atkins Atkins Holliday	98 95 128 150 140 144 133 147 146 109 141 131 89 120	2014 2015 2016 2017 1993 1994 1995 1996 1997 1998 1999 2000 2001	Dickerson Arenado Arenado Arenado Arenado WALKS Young Weiss Weiss Weiss Walker Helton Helton Helton	63 56 98 80 78 64 68 103 98	2010 2011 2012 2013 2014 2015 2016 2017	Tulowitzki González Cuddyer Morneau Blackmon LeMahieu Blackmon PINCH HITS Tatum Vander Wal Vander Wal Vander Wal Vander Wal Vander Wal Vander Wal	53 48 44 48 48 59 68 17 14 28 16 10 11
2004 2005 2006 2007 2008 2009 2010 2011 2012 2013 2014 2015	Helton Helton Atkins Holliday Atkins Helton González Tulowitzki González Cuddyer Blackmon Arenado	182 209 190 163 198 216 175 177 162 157 162 171	1994 1995 1996 1997 1998 1999 2000 2001 2002 2003 2004 2005 2006 2007 2008	Hayes Bichette Bichette Galarraga Galarraga Castilla Bichette Helton Helton Helton Castilla Atkins Atkins Holliday Atkins	98 95 128 150 140 144 133 147 146 109 141 131 89 120 137	2014 2015 2016 2017 1993 1994 1995 1996 1997 1998 1999 2000 2001 2002	Dickerson Arenado Arenado Arenado Arenado Young Weiss Weiss Weiss Walker Walker Helton Helton Helton Helton	57 89 82 87 63 56 98 80 78 64 68 103 98	2010 2011 2012 2013 2014 2015 2016 2017	Tulowitzki González Cuddyer Morneau Blackmon LeMahieu Blackmon PINCH HITS Tatum Vander Wal Vander Wal Vander Wal Vander Wal Vander Wal Vander Wal Harris	53 48 44 48 59 68 17 14 28 16 10
2004 2005 2006 2007 2008 2009 2010 2011 2012 2013 2014 2015 2016 2017	Helton Helton Atkins Holliday Atkins Helton González Tulowitzki González Cuddyer Blackmon Arenado LeMahieu	182 209 190 163 198 216 175 177 197 162 157 162 171 177 192 213	1994 1995 1996 1997 1998 1999 2000 2001 2002 2003 2004 2005 2006 2007	Hayes Bichette Bichette Galarraga Galarraga Galarraga Castilla Bichette Helton Helton Mison Castilla Atkins Atkins Holliday Atkins Tulowitzki González	98 95 128 150 140 144 133 147 146 109 141 131 89 120	2014 2015 2016 2017 1993 1994 1995 1996 1997 1998 1999 2000 2001	Dickerson Arenado Arenado Arenado Arenado WALKS Young Weiss Weiss Weiss Walker Helton Helton Helton	63 56 98 80 78 64 68 103 98	2010 2011 2012 2013 2014 2015 2016 2017	Tulowitzki González Cuddyer Morneau Blackmon LeMahieu Blackmon PINCH HITS Tatum Vander Wal Vander Wal Vander Wal Vander Wal Vander Wal Vander Wal	53 48 44 48 48 59 68 17 14 28 16 10 11
2004 2005 2006 2007 2008 2009 2010 2011 2012 2013 2014 2015 2016 2017	Helton Helton Atkins Holliday Atkins Helton González Tulowitzki González Cuddyer Blackmon Arenado LeMahieu Blackmon DOUBLES Hayes	182 209 190 163 198 216 175 177 197 162 157 162 171 177 192 213	1994 1995 1996 1997 1998 1999 2000 2001 2002 2003 2004 2005 2006 2007 2008 2009 2010	Hayes Bichette Bichette Galarraga Galarraga Castilla Bichette Helton Helton Helton Castilla Atkins Atkins Holliday Atkins Tulowitzki González Tulowitzki	98 95 128 150 144 133 147 146 109 141 131 89 120 137 99 92 117 105	2014 2015 2016 2017 1993 1994 1995 1996 1997 1998 2000 2001 2002 2003 2004 2005	Dickerson Arenado Arenado Arenado Arenado YMLKS Young Weiss Weiss Weiss Walker Walker Helton Helton Helton Helton Helton Helton Helton Helton Helton	63 56 98 80 78 64 68 103 98 111 127 106	2010 2011 2012 2013 2014 2015 2016 2017 1993 1994 1995 1997 1998 1999 2000 2001	Tulowitzki González Cuddyer Morneau Blackmon LeMahieu Blackmon PINCH HITS Tatum Vander Wal Vander Wal Vander Wal Vander Wal Vander Wal Vander Wal Harris Shumpert (tie) Norton	53 48 44 48 48 59 68 17 14 28 16 10 11 20 15
2004 2005 2006 2007 2008 2009 2010 2011 2012 2013 2014 2015 2016 2017	Helton Helton Atkins Holliday Atkins Helton González Tulowitzki González Cuddyer Blackmon Arenado LeMahieu Blackmon DOUBLES Hayes Bichette	182 209 190 163 198 216 175 177 197 162 157 162 177 192 213	1994 1995 1996 1997 1998 1999 2000 2001 2002 2003 2004 2005 2006 2007 2008 2010 2010 2011 2012	Hayes Bichette Bichette Galarraga Galarraga Galarraga Castilla Bichette Helton Helton Mison Castilla Atkins Atkins Holliday Atkins Tulowitzki González Tulowitzki González	98 95 128 150 140 144 133 147 146 109 141 131 89 120 137 99 92 117 105 85	2014 2015 2016 2017 1993 1994 1995 1996 1997 2000 2001 2002 2003 2004 2005 2006	Dickerson Arenado Arenado Arenado Arenado Arenado YALKS Young Weiss Weiss Weiss Walker Walker Helton	63 57 89 82 87 63 56 98 80 78 64 64 68 103 98 99 91 11 127 106	2010 2011 2012 2013 2014 2015 2016 2017 1993 1994 1995 1996 1997 2000 2001 2001 2002 2003	Tulowitzki González Cuddyer Morneau Blackmon LeMahieu Blackmon PINCH HITS Tatum Vander Wal Vander Wal Vander Wal Vander Wal Vander Wal Vander Wil Harris Shumpert (tie) Norton Norton	53 48 44 48 48 59 68 17 14 28 16 10 11 20 15 17 15 23
2004 2005 2006 2007 2008 2009 2010 2011 2012 2013 2014 2015 2016 2017	Helton Helton Atkins Holliday Atkins Helton González Tulowitzki González Cuddyer Blackmon Arenado LeMahieu Blackmon DOUBLES Hayes Bichette Bichette	182 209 190 163 198 216 175 177 162 157 162 171 177 192 213	1994 1995 1996 1997 1998 1999 2000 2001 2002 2003 2004 2005 2006 2007 2008 2009 2010 2011 2012 2013	Hayes Bichette Bichette Galarraga Galarraga Castilla Bichette Helton Helton Helton Castilla Atkins Atkins Holliday Atkins Tulowitzki González Tulowitzki González Cuddyer	98 95 128 150 144 133 147 146 109 141 131 89 120 137 99 92 117 105 85 84	2014 2015 2016 2017 1993 1994 1995 1996 1997 1998 1999 2000 2001 2002 2003 2004 2005 2006 2007	Dickerson Arenado Arenado Arenado Arenado YMLKS Young Weiss Weiss Weiss Walker Walker Helton	57 89 82 87 63 56 98 80 78 64 64 68 103 98 99 111 127 106 91 116	2010 2011 2012 2013 2014 2015 2016 2017 1993 1994 1995 1996 1997 1998 1999 2000 2001 2002 2003 2004	Tulowitzki González Cuddyer Morneau Blackmon LeMahieu Blackmon PINCH HITS Tatum Vander Wal Vander Wal Vander Wal Vander Wal Vander Wal Vander Wal Vander Wol Norton Norton Norton Sweeney	53 48 44 48 48 59 68 17 14 28 16 10 11 20 15 17 15 23
2004 2005 2006 2007 2008 2009 2010 2011 2012 2013 2014 2015 2016 2017	Helton Helton Atkins Holliday Atkins Helton González Tulowitzki González Cuddyer Blackmon Arenado LeMahieu Blackmon DOUBLES Hayes Bichette Bichette Burks	182 209 190 163 198 216 175 177 197 162 157 162 177 192 213 33 388 45	1994 1995 1996 1997 1998 1999 2000 2001 2002 2003 2004 2005 2006 2007 2008 2010 2010 2011 2012	Hayes Bichette Bichette Galarraga Galarraga Galarraga Castilla Bichette Helton Helton Milson Castilla Atkins Atkins Holliday Atkins Tulowitzki González Tulowitzki González Cuddyer Morneau	98 95 128 150 140 144 133 147 146 109 141 131 89 92 137 99 22 117 105 85 84 82	2014 2015 2016 2017 1993 1994 1995 1996 1997 2000 2001 2002 2003 2004 2005 2006	Dickerson Arenado Arenado Arenado Arenado YOUNG YOUNG Weiss Weiss Weiss Walker Helton	63 56 98 80 78 64 64 68 103 98 99 111 127 106 91 116 76	2010 2011 2012 2013 2014 2015 2016 2017 1993 1994 1995 1997 1998 1999 2000 2001 2002 2003 2004 2005	Tulowitzki González Cuddyer Morneau Blackmon LeMahieu Blackmon PINCH HITS Tatum Vander Wal Vander Wal Vander Wal Vander Wal Vander Wal Vander Wal Harris Shumpert (tie) Norton Norton Norton Sweeney Piedra	53 48 44 48 48 59 68 17 14 28 16 10 11 20 15 17 15 23 16 15
2004 2005 2006 2007 2008 2009 2010 2011 2012 2013 2014 2015 2016 2017	Helton Helton Atkins Holliday Atkins Helton Gonzälez Tulowitzki Gonzälez Cuddyer Blackmon Arenado LeMahieu Blackmon DOUBLES Hayes Bichette Birks Walker Bichette	182 209 190 163 198 216 177 197 162 157 162 171 171 172 213 33 38 45 46 48	1994 1995 1996 1997 1998 1999 2000 2001 2002 2003 2004 2005 2006 2007 2008 2010 2011 2012 2013 2014 2015 2014 2015	Hayes Bichette Bichette Galarraga Galarraga Galarraga Castilla Bichette Helton Helton Milson Castilla Atkins Atkins Holliday Atkins Tulowitzki González Tulowitzki González Cuddyer Morneau Arenado Arenado	98 128 128 150 140 144 133 147 146 109 120 137 120 137 105 85 84 82 130 133	2014 2015 2016 2017 1993 1994 1995 1996 1997 2000 2001 2002 2003 2004 2006 2007 2008 2008 2009 2010	Dickerson Arenado Arenado Arenado Arenado Arenado YOUNG YOUNG Weiss Weiss Weiss Walker Helton	63 63 56 98 80 78 80 78 80 78 103 104 107 106 91 116 76 89 91	2010 2011 2012 2013 2014 2015 2016 2017 1993 1994 1995 1996 1997 1998 1999 2000 2001 2002 2003 2004	Tulowitzki González Cuddyer Morneau Blackmon LeMahieu Blackmon PINCH HITS Tatum Vander Wal Vander Wal Vander Wal Vander Wal Vander Wal Vander Wal Vander Wol Norton Norton Norton Norton Sweeney Piedra Carroll Freeman	53 48 44 48 59 68 17 14 28 16 10 11 20 15 23 16 15 66
2004 2005 2006 2007 2008 2009 2010 2011 2012 2013 2014 2015 2016 2017	Helton Helton Atkins Holliday Atkins Helton González Cuddyer Blackmon Arenado Lef'ahieu Blackmon Blackmon Arenado Lef'ahieu Blackmon Willen Blackmon Hayen Helton	182 209 190 163 198 216 175 177 197 162 157 162 157 162 157 192 213	1994 1995 1996 1997 1998 1999 2000 2001 2002 2003 2004 2005 2006 2007 2008 2009 2010 2011 2012 2013 2014 2015	Hayes Bichette Bichette Bichette Galarraga Galarraga Castilla Bichette Helton Helton Wilson Castilla Atkins Atkins Tulowitzki González Tulowitzki González Cuddyer Morneau Arenado	98 95 128 150 144 133 147 146 109 141 131 89 120 137 99 2117 105 85 84 84 82 130	2014 2015 2016 2017 1993 1994 1995 1996 1997 1998 2000 2001 2002 2003 2004 2005 2006 2007 2008 2009 2011	Dickerson Arenado Arenado Arenado Arenado Arenado Arenado WALKS Young Weiss Weiss Weiss Walker Walker Helton Hampe Helton Helton Helton Helton Helton Helton Hampe Helton Helton Helton Helton Helton	63 56 98 80 78 64 68 103 98 99 111 127 106 76 76 77	2010 2011 2012 2013 2014 2016 2017 1993 1994 1995 1996 1997 1998 2000 2001 2002 2003 2004 2005 2006	Tulowitzki González Cuddyer Morneau Blackmon LeMahieu Blackmon PINCH HITS Tatum Vander Wal Vander Wal Vander Wal Vander Wal Vander Wal Vander Wol Norton Norton Norton Sweeney Piedra Carroll Freeman Spilborghs	53 48 44 48 59 68 17 14 28 16 10 11 20 23 16 15 15 6 6
2004 2005 2006 2007 2008 2009 2010 2011 2012 2013 2014 2015 2016 2017 1994 1995 1996 1996 1997 1998 1999	Helton Helton Atkins Holliday Atkins Helton Gonzälez Tulowitzki Gonzälez Cuddyer Blackmon Arenado LeMahieu Blackmon DOUBLES Hayes Bichette Bichette Burks Walker Bichette Helton Helton	182 209 190 163 198 216 175 177 197 162 157 171 171 171 192 213 33 38 45 46 48 39 59	1994 1995 1996 1997 1998 1999 2000 2001 2002 2003 2004 2005 2006 2007 2008 2010 2011 2012 2013 2014 2015 2014 2015	Hayes Bichette Bichette Galarraga Galarraga Galarraga Castilla Bichette Helton Helton Milson Castilla Atkins Atkins Holliday Atkins Tulowitzki González Tulowitzki González Tudowitzki González Tudowitzki González Cuddyer Morneau Arenado Arenado Arenado	98 128 128 150 140 144 133 147 146 109 120 137 120 137 105 85 84 82 130 133	2014 2015 2016 2017 1993 1994 1995 1996 1997 1998 1999 2000 2001 2002 2003 2004 2005 2006 2007 2008 2001 2010 2011 2011 2011	Dickerson Arenado Arenado Arenado Arenado Arenado WALKS Young Weiss Weiss Weiss Walker Helton Felton Helton Helton Helton Fowler Fowler	63 56 98 80 78 80 78 80 78 80 98 99 91 111 127 76 89 97 116 76 89 67 70 68	2010 2011 2012 2013 2014 2015 2016 2017 1993 1994 1995 1997 1998 1999 2000 2001 2002 2003 2004 2005	Tulowitzki González Cuddyer Morneau Blackmon LeMahieu Blackmon PINCH HITS Tatum Vander Wal Tarins Shumpert (tie) Norton Norton Norton Norton Sweeney Piedra Carroll Freeman Spilborghs Baker	53 48 44 48 59 68 17 14 28 10 11 20 15 17 15 23 16 16 16 66 66 69
2004 2005 2006 2007 2008 2009 2010 2011 2012 2013 2014 2015 2016 2017 2017 2019 2019 2019 2019 2019 2019 2019 2019	Helton Helton Atkins Holliday Atkins Helton González Cuddyer Blackmon Arenado Lef'ahieu Blackmon BOUBLES Hayes Bichette Burks Walker Bichette Helton Helton	182 209 163 198 216 175 177 197 162 177 192 213 33 38 45 48 48 48 48 48 48 48 48	1994 1995 1996 1997 1998 1999 2000 2001 2002 2003 2004 2006 2007 2008 2009 2010 2011 2012 2013 2014 2017	Hayes Bichette Bichette Galarraga Galarraga Galarraga Castilla Bichette Helton Helton Helton Castilla Atkins Atkins Tulowitzki González Tulowitzki González Tulowitzki González Cuddyer Morneau Arenado Arenado Arenado STOLEN BASES	98 95 128 150 140 144 133 147 146 109 141 131 89 120 137 99 217 105 85 84 82 130 133 130	2014 2015 2016 2017 1993 1994 1995 1996 1997 2000 2001 2002 2003 2004 2005 2006 2007 2009 2011 2012 2012 2013	Dickerson Arenado Arenado Arenado Arenado VALKS Young Weiss Weiss Weiss Weiss Weiss Weiss Welker Helton Fowler Fowler	87 89 82 87 63 56 98 80 78 64 64 68 103 98 1117 127 106 89 67 70 68 89 67	2010 2011 2012 2013 2014 2015 2016 2017 1993 1994 1995 1996 1997 1998 2000 2001 2002 2003 2004 2005	Tulowitzki González Cuddyer Morneau Blackmon LeMahieu Blackmon PINCH HITS Tatum Vander Wal Vander Wal Vander Wal Vander Wal Vander Wal Vander Wol Norton Norton Norton Sweeney Piedra Carroll Freeman Spilborghs Baker Spilborghs	53 48 44 48 59 68 17 14 28 16 10 11 20 23 16 6 6 6 6 9 9
2004 2005 2006 2007 2008 2009 2010 2011 2012 2013 2014 2015 2016 2017 1994 1995 1996 1997 1998 1999 2000 2001	Helton Helton Atkins Holliday Atkins Helton Gonzälez Tulowitzki Gonzälez Cuddyer Blackmon Arenado LeMahieu Blackmon DOUBLES Hayes Bichette Bichette Birks Walker Bichette Helton Helton Helton Walker	182 209 190 163 198 216 175 177 197 162 157 171 171 171 192 213 33 38 45 46 48 39 59	1994 1995 1996 1997 1998 1999 2000 2001 2002 2003 2004 2005 2006 2007 2008 2010 2011 2012 2013 2014 2015 2014 2015	Hayes Bichette Bichette Galarraga Galarraga Galarraga Castilla Bichette Helton Helton Milson Castilla Atkins Atkins Holliday Atkins Tulowitzki González Tulowitzki González Tulowitzki González Tudowitzki González Turenado Arenado Arenado Arenado Arenado Arenado STOLEN BASES Young	98 128 128 150 140 144 133 147 146 109 120 137 120 137 105 85 84 82 130 133	2014 2015 2016 2017 1993 1994 1995 1996 1997 1998 1999 2000 2001 2002 2003 2004 2005 2006 2007 2008 2001 2010 2011 2011 2011	Dickerson Arenado Arenado Arenado Arenado Arenado Arenado WALKS Young Weiss Weiss Weiss Walker Helton Telton Helton Helton Telton Tellon Tello	63 56 98 80 78 80 78 80 78 80 98 99 91 111 127 76 89 97 116 76 89 67 70 68	2010 2011 2012 2013 2014 2016 2017 1993 1994 1995 1996 1997 1998 2000 2001 2002 2003 2004 2005 2006	Tulowitzki González Cuddyer Morneau Blackmon LeMahieu Blackmon PINCH HITS Tatum Vander Wal Tarins Shumpert (tie) Norton Norton Norton Norton Sweeney Piedra Carroll Freeman Spilborghs Baker Spilborghs	53 48 44 48 59 68 17 14 20 15 17 15 23 16 16 15 29 9 9 9
2004 2005 2006 2007 2008 2009 2010 2011 2012 2013 2014 2015 2016 2017 2019 1994 1995 1996 1997 1998 1998 1999 2000 2001 2002 2002 2003 2004	Helton Helton Atkins Holliday Atkins Helton Gonzälez Tulowitzki Gonzälez Cuddyer Blackmon Arenado LeMahieu Blackmon DOUBLES Hayes Bichette Bichette Bichette Bichette Helton Helton Helton Walker Helton Helton	182 209 190 163 198 216 175 177 162 157 162 171 179 213 33 38 45 48 39 59 54 40 49	1994 1995 1996 1997 1998 1999 2000 2001 2002 2003 2004 2005 2006 2007 2010 2011 2012 2013 2014 2015 2016 2017	Hayes Bichette Bichette Bichette Galarraga Galarraga Galarraga Castilla Bichette Helton Helton Helton Castilla Atkins Atkins Holliday Atkins Tulowitzki González Tulowitzki González Tulowitzki González Tulowitzki González Tulowitzki Sonzález Tulowitzki	98 95 128 150 140 144 133 147 146 109 141 131 89 120 137 99 92 117 105 85 84 82 82 130 133 130	2014 2015 2016 2017 1993 1994 1995 1996 1997 2000 2001 2002 2003 2004 2005 2006 2007 2008 2009 2010 2011 2012 2012 2013 2014 2015 2015	Dickerson Arenado Arenado Arenado Arenado Arenado Arenado WALKS Young Weiss Weiss Weiss Walker Helton Telton Helton Helton Helton Helton Telton Helton Helton Helton Helton Helton Helton Helton Helton Howe Tellon Helton	89 82 87 63 56 98 80 78 64 68 103 98 99 111 127 106 76 89 91 116 76 89 67 77 70 68 68 65 65 65 66 68	2010 2011 2012 2013 2014 2015 2016 2017 1993 1994 1995 1996 2001 2001 2002 2003 2004 2007 2008 2009 2008 2009 2010	Tulowizki González Cuddyer Morneau Blackmon LeMahieu Blackmon PINCH HITS Tatum Vander Wal Forton Norton Norton Norton Sweeney Piedra Carroll Freeman Spilborghs Baker Spilborghs Smith Spilborghs Smith Spilborghs	53 48 44 48 59 68 17 14 20 11 20 15 23 16 15 6 6 6 9 9 9 10 17
2004 2005 2006 2007 2008 2009 2010 2011 2012 2013 2014 2015 2016 2017 1993 1994 1995 1996 1997 1998 1999 2000 2001 2003 2003 2003 2003	Helton Helton Atkins Holliday Atkins Helton González Tulowitzki González Cuddyer Blackmon Arenado Lef*ahieu Blackmon DOUBLES Hayes Bichette Burks Walker Bichette Helton Helton Helton Helton Helton Helton	182 209 190 163 198 216 2175 177 162 157 162 171 177 192 213 338 45 46 48 39 59 49 49 49	1994 1995 1996 1997 1998 1999 2000 2001 2002 2003 2004 2007 2008 2010 2011 2012 2013 2014 2015 2016 2017 2019 2019 2019 2019 2019 2019 2019 2019	Hayes Bichette Bichette Galarraga Galarraga Galarraga Castilla Bichette Helton Helton Helton Castilla Atkins Atkins Tulowitzki González Tulowitzki González Tulowitzki González Cuddyer Morneau Arenado Arenado Arenado STOLEN BASES Young Bichette Young Young	98 95 128 150 140 141 133 147 146 109 141 131 99 92 117 105 85 84 82 130 133 130 42 21 355 3	2014 2015 2016 2017 1993 1994 1995 1996 1997 1998 1999 2000 2001 2002 2003 2004 2005 2006 2007 2008 2009 2010 2011 2012 2013 2014 2015	Dickerson Arenado Arenado Arenado Arenado YOUNG WALKS YOUNG Weiss Weiss Weiss Weiss Weiss Weiss Helton Holton Helton Holton	87 89 82 87 63 56 98 80 78 64 68 103 99 111 127 106 91 116 76 89 67 70 68 65 50	2010 2011 2012 2013 2014 2016 2016 2017 1993 1994 1995 1996 1997 1998 2000 2001 2002 2003 2004 2005 2007 2008 2009 2010 2009 2011	Tulowitzki González Cuddyer Morneau Blackmon LeMahieu Blackmon PINCH HITS Tatum Vander Wal Vander Wal Vander Wal Vander Wal Vander Wal Vander Wol Vander Wal Vander Wal Freman Norton Norton Norton Norton Sweeney Piedra Carroll Freeman Spilborghs Baker Spilborghs Spilborghs Spilborghs Spilborghs Smith Spilborghs Smith	53 48 44 48 59 68 17 14 28 16 10 11 20 15 17 17 12 16 6 6 6 6 6 9 9 9 10 17 13 18 18 18 18 18 18 18 18 18 18 18 18 18
2004 2005 2006 2007 2008 2009 2010 2011 2012 2013 2014 2015 2016 2017 1994 1995 1996 1997 1998 1999 2000 2001 2002 2003 2004 2005 2006	Helton Helton Atkins Holliday Atkins Helton González Tulowitzki González Cuddyer Blackmon Arenado LeMahieu Blackmon DOUBLES Hayes Bichette Bichette Bichette Birks Walker Helton Atkins	182 209 190 163 198 216 175 177 187 187 187 187 187 213 33 38 45 48 39 59 54 40 49 49 49	1994 1995 1996 1997 1998 2000 2001 2002 2003 2004 2005 2006 2007 2010 2011 2012 2013 2014 2015 2017	Hayes Bichette Bichette Galarraga Galarraga Galarraga Galarraga Castilla Bichette Helton Helton Milson Castilla Atkins Atkins Holliday Atkins Tulowitzki González Tulowitzki González Tulowitzki González Tudowitzki González Tulowitzki González Tulo	98 95 128 150 140 144 133 147 146 109 121 137 192 117 105 85 84 82 130 133 130 42 21 35 53 33	2014 2015 2016 2017 2016 2017 1993 1994 1995 1996 1997 1998 1999 2000 2001 2002 2003 2004 2005 2006 2007 2008 2009 2010 2011 2012 2013 2014 2015 2016 2017	Dickerson Arenado Arenado Arenado Arenado VALKS Young Weiss Weiss Weiss Weiss Walker Helton Helton Helton Helton Helton Helton Helton Helton Helton Telton Helton H	57 89 82 87 63 56 98 80 78 64 68 69 91 11 127 106 91 116 76 89 67 77 68 65 55 56 68 69	2010 2011 2012 2013 2014 2015 2016 2017 1993 1994 1995 1996 2000 2001 2002 2003 2004 2007 2008 2007 2008 2009 2010 2011 2011 2011 2011 2011 2011	Tulowizki González Cuddyer Morneau Blackmon LeMahieu Blackmon PINCH HITS Tatum Vander Wal Freeman Sopilborghs Spilborghs Smith Spilborghs Smith Spilborghs Smith Spilborghs Smith Young	53 48 44 48 59 68 17 14 28 16 10 11 20 15 17 15 23 16 16 16 16 17 18 18 18 18 18 18 18 18 18 18 18 18 18
2004 2005 2006 2007 2008 2009 2010 2011 2012 2013 2014 2016 2017 1993 1994 1995 1997 1998 1999 2000 2001 2003 2004 2005 2005 2006 2007	Helton Helton Atkins Holliday Atkins Helton González Tulowitzki González Cuddyer Blackmon Arenado Lef*ahieu Blackmon DOUBLES Hayes Bichette Burks Walker Bichette Helton Helton Helton Helton Helton Helton Helton Atkins Holliday	182 209 190 163 198 216 2175 177 162 157 162 171 177 192 213 338 45 46 48 39 59 49 49 49 49 45 48 50	1994 1995 1996 1997 1998 1999 2000 2001 2002 2003 2004 2007 2008 2010 2011 2012 2013 2014 2015 2016 2017 2019 2019 2019 2019 2019 2019 2019 2019	Hayes Bichette Bichette Galarraga Galarraga Galarraga Castilla Bichette Helton Helton Helton Castilla Atkins Atkins Holliday Atkins Tulowitzki González Tulowitzki González Cuddyer Morneau Arenado Arenado Arenado STOLEN BASES Young Bichette Young Walker Bichette	98 95 128 150 144 131 146 109 120 137 99 120 137 105 85 482 130 133 130 133 130 133 130 133 130 133 130 131 14	2014 2015 2016 2017 1993 1994 1995 1996 1997 1998 2000 2001 2002 2003 2004 2005 2006 2007 2008 2010 2011 2012 2013 2014 2015 2016 2017	Dickerson Arenado Arenado Arenado Arenado VALKS Young Weiss Weiss Weiss Walker Helton Holton Helton Holton Helton Holton	89 82 87 87 88 80 80 80 80 80 80 81 81 11 11 11 11 66 91 91 11 68 97 68 67 70 68 68 68 68	2010 2011 2012 2013 2014 2016 2016 2017 1993 1994 1995 1996 1997 1998 2000 2001 2002 2003 2004 2005 2006 2007	Tulowitzki González Cuddyer Morneau Blackmon LeMahieu Blackmon PINCH HITS Tatum Vander Wal Vander Wal Vander Wal Vander Wal Vander Wal Vander Wal Freman Norton Norton Norton Norton Sweeney Piedra Carroll Freeman Spilborghs Baker Spilborghs Sp	53 48 44 48 59 68 17 14 28 10 11 20 15 17 15 66 66 69 99 107 117 118 119 119 119 119 119 119 119 119 119
2004 2005 2006 2007 2008 2009 2010 2011 2012 2013 2014 2015 2016 2017 1993 1994 1995 1996 1997 1998 1999 2000 2001 2002 2003 2004 2005 2006 2007 2006 2007 2006 2007 2007 2008 2009 2009 2009 2009 2009 2009 2009	Helton Helton Atkins Holliday Atkins Helton González Tulowitzki González Cuddyer Blackmon Arenado LeMahieu Blackmon DOUBLES Hayes Bichette Burks Walker Bichette Helton	182 209 190 163 198 216 175 177 187 187 187 187 187 213 33 38 45 48 39 59 54 40 49 49 49 48 50 38	1994 1995 1996 1997 1998 2000 2001 2002 2003 2004 2005 2006 2007 2010 2011 2012 2013 2014 2015 2017	Hayes Bichette Bichette Bichette Galarraga Galarraga Galarraga Castilla Bichette Helton Helton Helton Castilla Atkins Atkins Holliday Atkins Tulowitzki González Tulowitzki González Tulowitzki González Tulowitzki González Tulowitzki Sonzález Tulow	98 95 128 150 140 144 133 147 146 109 121 137 192 117 105 85 84 82 130 133 130 42 21 35 53 33	2014 2015 2016 2017 2016 2017 1993 1994 1995 1996 1997 1998 1999 2000 2001 2002 2003 2004 2005 2006 2007 2008 2009 2010 2011 2012 2013 2014 2015 2016 2017	Dickerson Arenado Arenado Arenado Arenado VALKS Young Weiss Weiss Weiss Weiss Walker Helton Helton Helton Helton Helton Helton Helton Helton Helton Telton Helton H	63 89 82 87 63 56 98 80 78 64 68 103 99 111 127 106 91 116 76 89 67 70 68 65 50 69	2010 2011 2012 2013 2014 2015 2016 2017 1993 1994 1995 1996 1997 1999 2000 2001 2002 2003 2004 2007 2008 2007 2008 2009 2010 2011 2012 2013 2014 2015 2016 2017 2017 2018 2019 2019 2019 2019 2019 2019 2019 2019	Tulowizki González Cuddyer Morneau Blackmon LeMahieu Blackmon PINCH HITS Tatum Vander Wal Freeman Sopilborghs Spilborghs Smith Spilborghs Smith Spilborghs Smith Spilborghs Smith Young	533 484 444 489 5968 17 14 28 16 10 11 17 15 20 15 16 16 6 6 6 9 9 9 10 17 13 8 8 8 13 16 16 17 17 18 18 18 18 18 18 18 18 18 18 18 18 18
2004 2005 2006 2007 2008 2010 2011 2012 2013 2014 2015 2016 2017 1994 1995 1996 1997 1998 1999 2000 2001 2002 2003 2004 2005 2007 2008	Helton Helton Atkins Holliday Atkins Helton González Tulowitzki González Cuddyer Blackmon Arenado LeMahieu Blackmon DOUBLES Hayes Bichette Bichette Bichette Bichette Helton	182 209 190 163 198 216 175 177 162 157 162 171 177 213 38 39 45 48 48 39 59 59 44 49 49 49 49 49 49 49 49 49 49 49 49	1994 1995 1996 1997 1998 1999 2000 2001 2002 2003 2004 2005 2006 2007 2010 2011 2012 2013 2014 2015 2016 2017	Hayes Bichette Bichette Bichette Galarraga Galarraga Galarraga Castilla Bichette Helton Helton Helton Castilla Atkins Atkins Holliday Atkins Tulowitzki González Tulowitzki González Tulowitzki González Tulowitzki González Tulowitzki Sonzález Tulow	98 95 128 150 140 144 133 147 146 109 120 137 195 120 137 195 120 137 130 133 130 141 141 131 131 130 133 130 141 141 139	2014 2015 2016 2017 1993 1994 1995 1996 1997 2000 2001 2002 2003 2004 2005 2006 2007 2008 2009 2010 2011 2012 2013 2014 2015 2016 2017 2018 2019 2019 2019 2019 2019 2019 2019 2019	Dickerson Arenado Arenado Arenado Arenado Arenado Arenado WALKS Young Weiss Weiss Weiss Walker Walker Helton Holden Helton Helto	57 89 82 87 63 56 98 80 78 64 68 103 99 111 127 106 91 116 76 89 67 70 68 65 50 50 68	2010 2011 2012 2013 2014 2015 2016 2017 2016 2017 1993 1994 1995 1997 1998 2000 2001 2002 2003 2004 2005 2006 2007 2008 2009 2010 2011 2012 2013 2014 2015 2016 2017 2018 2019 2019 2019 2019 2019 2019 2019 2019	Tulowitzki González Cuddyer Morneau Blackmon LeMahieu Blackmon PINCH HITS Tatum Vander Wal Vander W	533 48 44 48 48 59 68 77 14 28 16 10 11 120 15 15 15 6 6 6 6 6 6 6 6 6 6 79 9 9 10 17 13 18 13 10 17 13 14 14 14 15 15 15 15 15 15 15 15 15 15 15 15 15
2004 2005 2006 2007 2008 2009 2010 2011 2012 2013 2014 2015 2016 2017 1993 1995 1995 1997 1999 2000 2001 2002 2003 2004 2005 2006 2007 2008 2009 2011	Helton Helton Atkins Holliday Atkins Helton González Tulowitzki González Cuddyer Blackmon Arenado Lef*ahieu Blackmon DOUBLES Hayes Bichette Burks Walker Bichette Helton Helton Helton Helton Helton Helton Atkins Holliday Holliday Holliday Howe González Tulowitzki	182 209 190 163 198 216 2175 177 162 157 162 171 177 192 213 338 45 46 48 39 59 49 49 49 49 49 49 49 49 49 49 49 49 49	1994 1995 1996 1997 1998 1999 2000 2001 2002 2003 2004 2005 2006 2007 2008 2011 2012 2013 2014 2015 2016 2017 2018 2019 2019 2019 2019 2019 2019 2019 2019	Hayes Bichette Bichette Galarraga Galarraga Galarraga Galarraga Castilla Bichette Helton Helton Helton Castilla Atkins Atkins Holliday Atkins Tulowitzki Gonzilez Tulowitzki Gonzilez Cuddyer Morneau Arenado Arenado Arenado Arenado STOLEN BASES Young Walker Young Walker Walker Walker Shumpert Goodwin Pierre (tie)	98 95 128 150 144 133 147 165 195 120 155 153 130 153 154 144 154 155 155 155 155 155 155 155	2014 2015 2016 2017 2017 2018 2016 2017 2018 2019 2019 2019 2001 2002 2003 2004 2005 2006 2007 2008 2010 2011 2012 2013 2014 2015 2016 2017 2018 2019 2019 2019 2019 2019 2019 2019 2019	Dickerson Arenado Arenado Arenado Arenado Arenado Young Weiss Weiss Weiss Walker Helton Holton Helton Holton Holto	89 82 87 87 88 80 80 80 80 80 80 98 99 99 111 116 70 68 99 67 70 68 65 50 68 69 69 67 70 68 68 69 69 69 69 69 69 69 69 69 69 69 69 69	2010 2011 2012 2013 2014 2015 2016 2017 1993 1994 1995 1996 1997 1998 2000 2000 2000 2000 2005 2006 2007 2008 2009 2010 2011 2012 2013 2014 2015 2016 2017	Tulowitzki González Cuddyer Morneau Blackmon LeMahieu Blackmon PINCH HITS Tatum Vander Wal Vander Wal Vander Wal Vander Wal Vander Wal Harris Shumpert (tie) Norton Norton Norton Sweeney Piedra Carroll Freeman Spilborghs Baker Spilborghs Spilb	533 48 444 48 59 68 17 14 28 16 10 10 11 12 23 16 15 6 6 6 6 6 6 7 7 17 17 15 15 6 6 6 7 17 17 18 18 18 18 18 18 18 18 18 18 18 18 18
2004 2005 2006 2007 2008 2010 2011 2012 2013 2014 2015 2016 2017 1993 1994 1995 1996 1997 1998 1999 2000 2001 2002 2003 2004 2005 2007 2008	Helton Helton Atkins Holliday Atkins Helton González Tulowitzki González Cuddyer Blackmon Arenado LeMahieu Blackmon DOUBLES Hayes Bichette Bichette Bichette Bichette Helton	182 209 190 163 198 216 175 177 162 157 162 157 162 171 179 213 38 45 48 48 48 49 49 49 49 49 49 49 49 49 49 49 49 49	1994 1995 1996 1997 1998 2000 2001 2002 2003 2004 2005 2006 2007 2010 2011 2012 2013 2014 2015 2016 2017 2018 2019 2019 2019 2019 2019 2019 2019 2019	Hayes Bichette Bichette Galarraga Galarraga Galarraga Galarraga Gastilla Bichette Helton Helton Helton Castilla Atkins Atkins Holliday Atkins Tulowitzki González Godwin Fierre Fierr	98 95 128 150 140 144 133 147 146 109 120 137 99 120 137 105 85 84 82 130 133 130 42 21 135 53 33 14 14 14 39 46 47	2014 2015 2016 2017 1993 1994 1995 1996 2000 2001 2002 2003 2004 2005 2006 2007 2008 2009 2010 2011 2012 2013 2014 2015 2016 2017 ON 1993 1994 1995 1996	Dickerson Arenado Arenado Arenado Arenado Arenado Arenado Arenado WALKS Young Weiss Weiss Weiss Weiss Walker Helton Holton Helton Helton Helton Helton Helton Helton Holton Helton Helton Helton Helton Helton Helton Helton Helton Holton Helton Helto	63 89 82 87 63 56 98 80 78 64 68 103 99 111 127 106 91 116 76 89 67 70 68 65 50 50 68 69 403 337 403 403 403 403 403 403 403 403 403 403	2010 2011 2012 2013 2014 2015 2016 2017 2016 2017 1993 1994 1995 1997 1998 2000 2001 2002 2003 2004 2005 2006 2007 2008 2009 2010 2011 2012 2013 2014 2015 2016 2017 2018 2019 2019 2019 2019 2019 2019 2019 2019	Tulowitzki González Cuddyer Morneau Blackmon LeMahieu Blackmon PINCH HITS Tatum Vander Wal Vander W	533 48 44 48 48 59 68 77 14 28 16 10 11 120 15 15 15 6 6 6 6 6 6 6 6 6 6 79 9 9 10 17 13 18 13 10 17 13 14 14 14 15 15 15 15 15 15 15 15 15 15 15 15 15
2004 2005 2006 2007 2008 2009 2010 2011 2012 2013 2014 2015 2016 2017 1993 1994 1995 1997 1999 2000 2001 2002 2003 2004 2005 2007 2008 2009 2011 2012 2013	Helton Helton Atkins Holliday Atkins Helton González Tulowitzki González Cuddyer Blackmon Arenado LeMahieu Blackmon DOUBLES Hayes Bichette Burks Walker Bichette Helton Helton Helton Helton Helton Helton Helton Atkins Holliday Holliday Holliday Howe González Tulowitzki Pacheco Cuddyer	182 209 190 163 198 216 2175 177 162 157 162 171 177 192 213 338 45 46 48 39 59 49 49 49 45 48 49 49 49 49 49 49 49 49 49 49 49 49 49	1994 1995 1996 1997 1998 1999 2000 2001 2002 2003 2004 2005 2006 2007 2008 2011 2012 2013 2014 2015 2016 2017 2018 2019 2019 2019 2019 2019 2019 2019 2019	Hayes Bichette Bichette Galarraga Galarraga Galarraga Galarraga Castilla Bichette Helton Helton Helton Milson Castilla Atkins Holliday Atkins Tulowitzki Gonzalez Tulowitzki Gonzalez Tulowitzki Gonzalez Tulowitzki Gonzalez Young Morneau Arenado Arenado Arenado Arenado Arenado STOLEN BASES Young Walker Young Walker Walker Shumpert Goodwin Pierre Wilson	98 95 128 150 144 133 147 146 109 120 137 99 127 105 85 482 130 133 130 141 14 14 14 14 14 14 14 14 14 14 14 14	2014 2015 2016 2017 2016 2017 1993 1994 1995 1996 1997 1998 1999 2000 2001 2002 2003 2004 2005 2006 2007 2008 2010 2011 2012 2013 2014 2015 2016 2017 2018 2019 2019 2019 2019 2019 2019 2019 2019	Dickerson Arenado Arenado Arenado Arenado Arenado WALKS Young Weiss Weiss Weiss Walker Helton Holton Helton Holton Helton Holton	89 82 83 82 83 80 80 80 80 80 80 81 81 81 81 81 81 81 81 81 81 81 81 81	2010 2011 2012 2013 2014 2015 2016 2017 1993 1994 1995 1996 1997 1998 2000 2000 2000 2000 2000 2000 2000 2	Tulowitzki González Cuddyer Morneau Blackmon LeMahieu Blackmon PINCH HITS Tatum Vander Wal Vander Wal Vander Wal Vander Wal Vander Wal Vander Wal Freman Norton Norton Norton Norton Sweeney Piedra Carroll Freeman Spilborghs Baker Spilborghs Sp	533 48 44 48 48 59 68 77 14 28 16 10 11 120 15 15 15 6 6 6 6 6 6 6 6 6 6 79 9 9 10 17 13 18 13 10 17 13 14 14 14 15 15 15 15 15 15 15 15 15 15 15 15 15
2004 2005 2006 2007 2008 2010 2011 2012 2013 2014 2015 2016 2017 1994 1995 1996 1997 1998 1999 2000 2001 2002 2003 2004 2005 2007 2008 2009 2010 2011 2012 2013 2014 2015 2016 2017 2016 2017 2017 2018 2019 2019 2019 2019 2019 2019 2019 2019	Helton Helton Atkins Holliday Atkins Helton González Tulowitzki González Cuddyer Blackmon Arenado LeMahieu Blackmon DOUBLES Hayes Bichette Bichette Bichette Bichette Helton	182 209 190 163 198 216 175 177 162 157 162 157 162 171 179 213 38 45 48 48 48 49 49 49 49 49 49 49 49 49 49 49 49 49	1994 1995 1996 1997 1998 2000 2001 2002 2003 2004 2005 2006 2007 2010 2011 2012 2013 2014 2015 2016 2017 2018 2019 2019 2019 2019 2019 2019 2019 2019	Hayes Bichette Bichette Galarraga Galarraga Galarraga Galarraga Gastilla Bichette Helton Helton Helton Castilla Atkins Atkins Holliday Atkins Tulowitzki González Godwin Fierre Fierr	98 95 128 150 140 144 133 147 146 109 120 137 99 120 137 105 85 84 82 130 133 130 42 21 135 53 33 14 14 14 39 46 47	2014 2015 2016 2017 1993 1994 1995 1996 2000 2001 2002 2003 2004 2005 2006 2007 2008 2009 2010 2011 2012 2013 2014 2015 2016 2017 ON 1993 1994 1995 1996	Dickerson Arenado Arenado Arenado Arenado Arenado Arenado Arenado WALKS Young Weiss Weiss Weiss Weiss Walker Helton Holton Helton Helton Helton Helton Helton Helton Holton Helton Helton Helton Helton Helton Helton Helton Helton Holton Helton Helto	63 89 82 87 63 56 98 80 78 64 68 103 99 111 127 106 91 116 76 89 67 70 68 65 50 50 68 69 403 337 403 403 403 403 403 403 403 403 403 403	2010 2011 2012 2013 2014 2015 2016 2017 1993 1994 1995 1996 1997 1998 2000 2000 2000 2000 2000 2000 2000 2	Tulowitzki González Cuddyer Morneau Blackmon LeMahieu Blackmon PINCH HITS Tatum Vander Wal Vander W	533 48 44 48 48 59 68 77 14 28 16 10 11 120 15 15 15 6 6 6 6 6 6 6 6 6 6 79 9 9 10 17 13 18 13 10 17 13 14 14 14 15 15 15 15 15 15 15 15 15 15 15 15 15



Career Pitching Leaders

Appearances Steve Reed .461 Brian Fuentes .428 Matt Belisle .392 Curtis Leskanic .356 Manuel Corpas .311 Rafael Betancourt .309 Mike Muñoz .300	Innings Pitched	Winning Pct. (30 dec) Darren Holmes 639 (23-13) Curtis Leskanic 608 (31-20) Jorge De La Rosa 585 (86-61) Jon Gray 556 (20-16) Ubaldo Jiménez 554 (56-45) Steve Reed 532 (33-29) Marvin Freeman 526 (20-18)
Rex Brothers .286 Adam Ottavino .286 Jose Jiménez .265	Jhoulys Chacin 672.0 John Thomson 611.0 Kevin Ritz 576.1	Pedro Astacio .525 (53-48) Chad Bettis .521 (25-23) Aaron Cook .514 (72-68)
Starts 206	ERA (300.0 IP)	Saves
Aaron Cook. 206 Jorge De La Rosa 200 Jeff Francis 185 Jason Jennings 156 Ubaldo Jiménez 137 Jamey Wright 132 Pedro Astacio 129 Jhoulys Chacin 109 John Thomson 101 Kevin Ritz 98	Brian Fuentes 3.38 Steve Reed 3.63 Adam Ottavino 3.65 Ubaldo Jiménez 3.66 Jhoulys Chacin 3.78 Bruce Ruffin 3.84 Matt Belisle 3.88 Manuel Corpas 4.01 Chris Rusin 4.13 Jose Jiménez 4.13	Brian Fuentes 115 Jose Jiménez 102 Huston Street 84 Bruce Ruffin 60 Rafael Betancourt 58 Darren Holmes 46 Greg Holland 41 Dave Veres 39 Jerry Dipoto 36 Shawn Chacon 35
<u>Wins</u>	Complete Games	<u>Walks</u>
Jorge De La Rosa86 Aaron Cook72	Pedro Astacio	Jorge De La Rosa
leff Francis	Ubaldo liménez	Aaron Cook
Jeff Francis64Jason Jennings58	Ubaldo Jiménez	Jamey Wright387
Jason Jennings58 Ubaldo Jiménez56	Jason Jennings	Jamey Wright
Jason Jennings	Jason Jennings. 6 John Thomson 6 Roger Bailey 5	Jamey Wright. 387 Ubaldo Jiménez 371 Jeff Francis 333
Jason Jennings 58 Ubaldo Jiménez 56 Pedro Astacio 53 Kevin Ritz 39	Jason Jennings 6 John Thomson 6 Roger Bailey 5 Brian Bohanon 5	Jamey Wright 387 Ubaldo Jiménez 371 Jeff Francis 333 Shawn Chacon 293
Jason Jennings 58 Ubaldo Jiménez 56 Pedro Astacio 53 Kevin Ritz 39 Jhoulys Chacin 38	Jason Jennings 6 John Thomson 6 Roger Bailey 5 Brian Bohanon 5 Darryl Kile 5	Jamey Wright. 387 Ubaldo Jiménez 371 Jeff Francis 333 Shawn Chacon 293 Pedro Astacio 290
Jason Jennings 58 Ubaldo Jiménez 56 Pedro Astacio 53 Kevin Ritz 39	Jason Jennings 6 John Thomson 6 Roger Bailey 5 Brian Bohanon 5	Jamey Wright 387 Ubaldo Jiménez 371 Jeff Francis 333 Shawn Chacon 293
Jason Jennings 58 Ubaldo Jiménez 56 Pedro Astacio 53 Kevin Ritz 39 Jhoulys Chacin 38 Jamey Wright 35	Jason Jennings 6 John Thomson 6 Roger Bailey 5 Brian Bohanon 5 Darryl Kile 5 Armando Reynoso 5	Jamey Wright. 387 Ubaldo Jiménez 371 Jeff Francis 333 Shawn Chacon 293 Pedro Astacio 290 Jhoulys Chacin 280
Jason Jennings 58 Ubaldo Jiménez 56 Pedro Astacio 53 Kevin Ritz 39 Jhoulys Chacin 38 Jamey Wright 35 Tyler Chatwood 34 Losses Aaron Cook 68	Jason Jennings 6 John Thomson 6 Roger Bailey 5 Brian Bohanon 5 Darryl Kile 5 Armando Reynoso 5 3 Pitchers 3 Shutouts Jason Jennings 3	Jamey Wright. 387 Ubaldo Jiménez 371 Jeff Francis 333 Shawn Chacon 293 Pedro Astacio 290 Jhoulys Chacin 280 Kevin Ritz. 253 Strikeouts Jorge De La Rosa 985
Jason Jennings 58 Ubaldo Jiménez 56 Pedro Astacio 53 Kevin Ritz 39 Jhoulys Chacin 38 Jamey Wright 35 Tyler Chatwood 34 Losses Aaron Cook 68 Jeff Francis 62	Jason Jennings 6 John Thomson 6 Roger Bailey 5 Brian Bohanon 5 Darryl Kile 5 Armando Reynoso 5 3 Pitchers 3 Shutouts Jason Jennings 3 Ubaldo Jiménez 3	Jamey Wright. 387 Ubaldo Jiménez 371 Jeff Francis 333 Shawn Chacon 293 Pedro Astacio 290 Jhoulys Chacin 280 Kevin Ritz. 253 Strikeouts Jorge De La Rosa 985 Ubaldo Jiménez 773
Jason Jennings 58 Ubaldo Jiménez 56 Pedro Astacio 53 Kevin Ritz 39 Jhoulys Chacin 38 Jamey Wright 35 Tyler Chatwood 34 Losses Aaron Cook 68 Jeff Francis 62 Jorge De La Rosa 61	Jason Jennings 6 John Thomson 6 Roger Bailey 5 Brian Bohanon 5 Darryl Kile 5 Armando Reynoso 5 3 Pitchers 3 Shutouts Jason Jennings 3 Ubaldo Jiménez 3 Roger Bailey 2	Jamey Wright. 387 Ubaldo Jiménez 371 Jeff Francis 333 Shawn Chacon 293 Pedro Astacio 290 Jhoulys Chacin 280 Kevin Ritz. 253 Strikeouts Jorge De La Rosa 985 Ubaldo Jiménez 773 Pedro Astacio 749
Jason Jennings 58 Ubaldo Jiménez 56 Pedro Astacio 53 Kevin Ritz 39 Jhoulys Chacin 38 Jamey Wright 35 Tyler Chatwood 34 Losses Aaron Cook 68 Jeff Francis 62 Jorge De La Rosa 61 Jason Jennings 56 Jamey Wright 52	Jason Jennings 6 John Thomson 6 Roger Bailey 5 Brian Bohanon 5 Darryl Kile 5 Armando Reynoso 5 3 Pitchers 3 Shutouts Jason Jennings 3 Ubaldo Jiménez 3	Jamey Wright. 387 Ubaldo Jiménez 371 Jeff Francis 333 Shawn Chacon 293 Pedro Astacio 290 Jhoulys Chacin 280 Kevin Ritz. 253 Strikeouts Jorge De La Rosa 985 Ubaldo Jiménez 773
Jason Jennings 58 Ubaldo Jiménez 56 Pedro Astacio 53 Kevin Ritz 39 Jhoulys Chacin 38 Jamey Wright 35 Tyler Chatwood 34 Losses Aaron Cook 68 Jeff Francis 62 Jorge De La Rosa 61 Jason Jennings 56 Jamey Wright 52 Pedro Astacio 48	Jason Jennings 6 John Thomson 6 Roger Bailey 5 Brian Bohanon 5 Darryl Kile 5 Armando Reynoso 5 3 Pitchers 3 Shutouts Jason Jennings 3 Ubaldo Jiménez 3 Roger Bailey 2 Brian Bohanon 2 Aaron Cook 2 Jeff Francis 2	Jamey Wright. 387 Ubaldo Jiménez 371 Jeff Francis 333 Shawn Chacon 293 Pedro Astacio 290 Jhoulys Chacin 280 Kevin Ritz. 253 Strikeouts Jorge De La Rosa 985 Ubaldo Jiménez 773 Pedro Astacio 749 Jeff Francis 742 Jason Jennings 622 Aaron Cook 558
Jason Jennings 58 Ubaldo Jiménez 56 Pedro Astacio 53 Kevin Ritz 39 Jhoulys Chacin 38 Jamey Wright 35 Tyler Chatwood 34 Losses Aaron Cook 68 Jeff Francis 62 Jorge De La Rosa 61 Jason Jennings 56 Jamey Wright 52 Pedro Astacio 48 Jhoulys Chacin 48	Jason Jennings 6 John Thomson 6 Roger Bailey 5 Brian Bohanon 5 Darryl Kile 5 Armando Reynoso 5 3 Pitchers 3 Shutouts Jason Jennings 3 Ubaldo Jiménez 3 Roger Bailey 2 Brian Bohanon 2 Aaron Cook 2 Jeff Francis 2 John Thomson 2	Jamey Wright. 387 Ubaldo Jiménez 371 Jeff Francis 333 Shawn Chacon 293 Pedro Astacio 290 Jhoulys Chacin 280 Kevin Ritz. 253 Strikeouts Jorge De La Rosa 985 Ubaldo Jiménez 773 Pedro Astacio 749 Jeff Francis 742 Jason Jennings 622 Aaron Cook 558 Jhoulys Chacin 514
Jason Jennings 58 Ubaldo Jiménez 56 Pedro Astacio 53 Kevin Ritz 39 Jhoulys Chacin 38 Jamey Wright 35 Tyler Chatwood 34 Losses Aaron Cook 68 Jeff Francis 62 Jorge De La Rosa 61 Jason Jennings 56 Jamey Wright 52 Pedro Astacio 48	Jason Jennings 6 John Thomson 6 Roger Bailey 5 Brian Bohanon 5 Darryl Kile 5 Armando Reynoso 5 3 Pitchers 3 Shutouts Jason Jennings 3 Ubaldo Jiménez 3 Roger Bailey 2 Brian Bohanon 2 Aaron Cook 2 Jeff Francis 2	Jamey Wright. 387 Ubaldo Jiménez 371 Jeff Francis 333 Shawn Chacon 293 Pedro Astacio 290 Jhoulys Chacin 280 Kevin Ritz. 253 Strikeouts Jorge De La Rosa 985 Ubaldo Jiménez 773 Pedro Astacio 749 Jeff Francis 742 Jason Jennings 622 Aaron Cook 558

HUMIDOR

The humidor was implemented at Coors Field in 2002 per MLB's approval and it remains under MLB's management/oversight. The humidor is a temperature and humidity-controlled environment with settings that mirror the distribution warehouse in the Midwest from which the baseballs are shipped to all 30 teams. The humidor keeps the baseballs within MLB specifications for weight and measurement. Chain of custody procedures for the baseballs are maintained by the MLB Authenticator: The MLB Authenticator meets the Umpire's Room Attendant at the humidor, watches him put the baseballs in the ball bag, escorts the attendant with the balls to the Umpires Room and then to the dugout; the Authenticator is positioned in the dugout during the game next to the ball bag.



Single-Season Pitching Leaders

Annogrances	Savos	Poliof Wins
Appearances	Saves	Relief Wins
80 Matt Belisle 2012	41 Greg Holland 2017	II Gabe White 2000
79 Jose Mesa 2006	Jose Jiménez 2002	10 Matt Belisle 2011
Todd Jones2002	35 Huston Street 2009	9 Steve Reed 1993
78 Manny Corpas 2007	Shawn Chacon 2004	8 Rex Brothers 2012
	31 Rafael Betancourt 2012	7 Curtis Leskanic 1996
Brian Fuentes2005		
Mike Myers2000	Brian Fuentes 2005	Bruce Ruffin
Chuck McElroy	Dave Veres	Darren Holmes 1997
76 Matt Belisle 2010	30 Brian Fuentes 2008	Matt Belisle2010
Manuel Corpas2008	Brian Fuentes 2006	6 Seven Players (nine times)
Curtis Leskanic1995	29 Huston Street 2011	.,
Garas Ecskame	Ly Huston street	Strike outs/9.0 IP (missions)
6 6 4 1	1 1 5% 1 1	Strikeouts/9.0 IP (qualifiers)
Games Started	Innings Pitched	9.91Jon Gray2016
35 Darryl Kile 1998	232.0 Pedro Astacio 1999	9.39 Jorge De La Rosa2009
Kevin Ritz 1996	230.1 Darryl Kile 1998	8.85 Pedro Astacio2000
34 Ubaldo Jiménez 2008	221.2 Ubaldo Jiménez 2010	8.69 Ubaldo Jiménez2010
Jeff Francis2007	218.0 Ubaldo Jiménez 2009	8.17 Ubaldo Jiménez2009
Shawn Estes2004	216.0 Jason Marquis	8.17German Márquez2017
Pedro Astacio	215.1 Jeff Francis 2007	8.15 Pedro Astacio
Pedro Astacio	213.0 Kevin Ritz 1996	7.79 Ubaldo Jiménez2008
Jamey Wright 1998	212.2 Aaron Cook 2006	7.33 Denny Neagle2001
33 Five Pitchers (six times)	212.0 Jason Jennings 2006	7.31 Pedro Astacio
(211.1 Aaron Cook 2008	
\A/:	211.1 Aaron Cook 2000	Favoret Maller/O O ID (115)
Wins		Fewest Walks/9.0 IP (qualifiers)
19 Ubaldo Jiménez 2010	Complete Games	2.04 Aaron Cook2008
17 Jeff Francis 2007	7 Pedro Astacio 1999	2.14 Jason Hammel2009
Pedro Astacio	5 Roger Bailey 1997	2.33 Aaron Cook2006
Kevin Ritz	4 Ubaldo Jiménez 2010	2.38 Jason Hammel2010
16 Jason Jennings 2002	Pedro Astacio2001	2.39 Aaron Cook2007
Aaron Cook2008	Darryl Kile	2.61 Armando Reynoso1996
Jorge De La Rosa2009	Armando Reynoso1993	2.63 Jeff Francis
Jorge De La Rosa2013	3 Mark Thompson 1996	2.72German Márquez2017
15 Three Pitchers	Brian Bohanon 1999	2.76 John Thomson 1997
	Pedro Astacio2000	2.78 Jhoulys Chacin2013
Losses	ason ennings 2006	2.70 jiloulys Chaciii
	Jason Jennings 2006	Laurant DA Ameliant (
17 Darryl Kile 1998		Lowest BA Against (qualifiers)
16 Jamey Wright 2005	<u>Strikeouts</u>	.209 Ubaldo Jiménez2010
15 Tyler Chatwood 2017	214 Ubaldo Jiménez 2010	.229 Ubaldo Jiménez2009
Aaron Cook2006	210 Pedro Astacio 1999	.231 Jhoulys Chacin2011
Mike Hampton 2002	198 Ubaldo Jiménez 2009	.238 Jorge De La Rosa2014
Masato Yoshii2000	193 Jorge De La Rosa 2009	.243Jon Gray2016
14 Jhoulys Chacin 2011	Pedro Astacio2000	.245 Ubaldo Jiménez2008
Pedro Astacio	185 Jon Gray 2016	.249 Jorge De La Rosa2009
Jamey Wright 1998	172 Ubaldo Jiménez 2008	.250 Jeff Francis2006
13 Seven Pitchers (eight times)	170 Pedro Astacio 1998	.253 Jhoulys Chacin2013
(-8)	165 Jeff Francis 2007	.258 Jason Jennings2006
FRA (qualificus)	158 Darryl Kile	.200 jason jemmags
ERA (qualifiers)	130 Dailyi Nile	Home Dune Allewed
2.88 Ubaldo Jiménez2010	347 11	Home Runs Allowed
3.47 Jhoulys Chacin2013	<u>Walks</u>	39 Pedro Astacio 1998
Ubaldo Jiménez 2009	109 Darryl Kile 1999	38 Pedro Astacio 1999
3.49 Jorge De La Rosa2013	105 Shawn Estes 2004	33 Darryl Kile 1999
3.62 Jhoulys Chacin2011	Kevin Ritz	Kyle Kendrick2015
3.66 Joe Kennedy2004	103 Ubaldo Jiménez 2008	32 Pedro Astacio 2000
3.78 Jason Jennings2006	101 Jason Jennings2004	Masato Yoshii
3.96 Aaron Cook2008	96 Darryl Kile 1998	31 Mike Hampton 2001
3.99 Ubaldo Jiménez2008	95 Jamey Wright 1998	30 Shawn Estes 2004
4.00 Armando Reynoso1993	92 Ubaldo Jiménez 2010	Brian Bohanon
•	Brian Bohanon 1999	29 Denny Neagle 2001
Winning Pct. (qualifiers)	91 Mike Hampton 2002	,
• • • • • • • • • • • • • • • • • • • •	7	
.833 Marvin Freeman (10-2)1994		
.733 Denny Stark (11-4)2002		
.727 Jorge De La Rosa (16-6) 2013		
.704 Ubaldo Jiménez (19-8)2010		
.688 Julian Tavarez (11-5) 2000		
.667Antonio Senzatela (10-5). 2017		
Jason Jennings (16-8) 2002		
.654 Jeff Francis (17-9)2007		
652 Shawn Estes (15-8) 2004	ı	



.652 . . . Shawn Estes (15-8). 2004 .647... Aaron Cook (11-6)2009

Year-by-Year Pitching Leaders

	16	ar-r	у у- 1	ear Pitchin	ıg L	eadei	S	
	WINS		2014	De La Rosa	4.10	2009	Street	64
1993	Reynoso	12	2015	De La Rosa	4.17	2010	Belisle	76
1994	Freeman	10	2016	Chatwood	3.87	2011	Belisle	74
1995	Ritz	11	2017	Gray	3.67	2012	Belisle	80
1996	Ritz	17				2013	Lopez	75
1997	Bailey/Holmes	9		SAVES		2014	Ottavino	75
1998	Astacio/Kile	13	1993	Holmes	25	2015	Friedrich	68
1999	Astacio	17	1994	Ruffin	16	2016	Logan	66
2000	Astacio	12	1995 1996	Holmes Ruffin	14 24	2017	Dunn	68
2001	Bohanon	12 14	1997		16		STARTS	
2001	Hampton Jennings	16	1998	Dipoto Dipoto	19	1993	Reynoso	30
2002	Oliver	13	1999	Veres	31	1994	Nied	22
2004	Estes	15	2000	liménez	24	1995	Ritz	28
2005	Francis	14	2001	liménez	17	1996	Rtiz	35
2006	Francis	13	2002	liménez	41	1997	Bailey	29
2007	Francis	17	2003	Jiménez	20	1998	Kile (tie)	35
2008	Cook	16	2004	Chacon	35	1999	Astacio ´	34
2009	De La Rosa	16	2005	Fuentes	31	2000	Astacio	32
2010	Jiménez	19	2006	Fuentes	30	2001	Hampton	32
2011	Chacin	П	2007	Fuentes	20	2002	Jennings	32
2012	Brothers	8	2008	Fuentes	30	2003	Jennings/Oliver	32
2013	De La Rosa	16	2009	Street	35	2004	Estes	34
2014	De La Rosa	14 9	2010	Street	20	2005	Francis	33
2015	De La Rosa	14	2011	Street	29	2006	Jennings/Cook/	32
2016	Bettis	1 4 	2012 2013	Betancourt Brothers	31 19	2007	Francis	32 34
2017	Freeland Márquez	ii	2013	De La Rosa	23	2007	Francis Jiménez	34 34
	r iai quez	- 11	2014	Axford	25	2008	Jiménez/Marquis	33
	STRIKEOUTS		2013	McGee	15	2010	liménez	33
1993	Ruffin	126	2017	Holland (tied)	41	2011	Chacin	31
1994	G.W. Harris	82				2012	Francis	24
1995	Ritz	120		COMPLETE GAMES		2013	Chacin/Nicasio	31
1996	Ritz	105	1993	Reynoso	4	2014	De La Rosa	32
1997	J. Thomson	106	1994	Nied	2	2015	Kendrick	27
1998	Astacio	170	1995	Rekar	- 1	2016	Bettis	32
1999	Astacio	210	1996	M. Thompson	3	2017	Márquez	29
2000	Astacio	193	1997	Bailey	5			
2001	Neagle	139	1998	Kile	4	1000	RELIEF HOLDS	
2002	Jennings	127	1999	Astacio	7	1993	Reed	9
2003 2004	Jennings	119 133	2000 2001	Astacio	3 4	1994 1995	Reed	14 19
2004	Jennings Francis	128	2001	Astacio Neagle	i	1996	Leskanic Reed (tie)	22
2006	Jennings	142	2002	Cook/Oliver	i	1997	Muñoz	19
2007	Francis	165	2003	Jennings	i	1998	McElroy	19
2008	liménez	172	2004	Cook/Estes	i	1999	Dipoto	is
2009	liménez	198		Kennedy	i	2000	White	19
2010	liménez	214	2005	Cook	2	2001	Myers	10
2011	Chacin	150	2006	Jennings	3	2002	Jones	30
2012	Brothers	83	2007	Cook	2	2003	Fuentes	19
	Pomeranz	83	2008	Cook	2	2004	Harikkala	15
2013	Chacin	126	2009	Marquis	2		Reed	15
2014	De La Rosa	139	2010	Jiménez	4	2005	DeJean	18
2015	De La Rosa	134	2011	Chacin/Jiménez	2	2006	Mesa	19
2016	Gray	185	2012	None		2007	Hawkins	18
2017	Márquez	147	2013 2014	Chatwood Matzek	I I	2008	Buchholz Betancourt/Daley	21 12
	ERA (Min. 20 Starts)		2014	Rusin	2	2010	Betancourt Daley	23
1993	Reynoso	4.00	2013	Bettis/Gray	ĺ	2010	Betancourt	22
1994	Neid	4.80	2017	Chatwood	i	2012	Belisle	28
1995	Ritz	4.21			-	2013	Belisle	24
1996	Reynoso	4.96	_	APPEARANCES		2014	Ottavino	24
1997	Bailey	4.29	1993	Wayne	65	2015	Logan	23
1998	Kile '	5.20	1994	Reed	61	2016	Logan	28
1999	Astacio	5.04	1995	Leskanic	76	2017	Ottavino	21
2000	Bohanon	4.68	1996	Ruffin	71			
2001	Neagle	5.38	1997	Dipoto	74	Bold indica	ates NL leader	
2002	Jennings	4.52	1998	McElroy	78 73			
2003	Oliver	5.04	1999	Veres M. Myons	73 70			
2004	Kennedy	3.66	2000	M. Myers M. Myers	78 73			
2005 2006	Wright Jennings	5.46 3.78	2001 2002	M. Myers T. Jones	73 79			
2006	Jennings Cook	3.78 4.12	2002	Fuentes	79 75			
2007	Cook	3.96	2003	J. Lopez	75 75			
2009	liménez	3.47	2004	Chacon	66			
2010	Jiménez	2.88	2005	Fuentes	78			
2011	Chacin	3.62	2006	Mesa	79			
2012	Pomeranz	4.93	2007	Corpas	78			
2013	Chatwood	3.15	2008	Corpas	76			
				· .				

Single-Season Fielding Leaders

TC		

Putouts				<u>Assists</u>			ors		Fieldi	Fielding Pct. (qualifiers)		
821	Miguel Olivo	2010	82	Chris lannetta	2011	13	Wilin Rosario	2012	1.000	Chris Iannetta	2008	
733	Chris lannetta	2011	78	Wilin Rosario	2012	11	Jeff Reed	1996	.998	Chris Iannetta	2011	
730	Joe Girardi	1995	63	Wilin Rosario	2013	10	Joe Girardi	1995	.994	Kirt Manwaring	1997	
694	Wilin Rosario	2012	62	Miguel Olivo	2010	9	Wilin Rosario	2013	.993	Charles Johnson	2003	
679	Yorvit Torrealba	2007	61	Joe Girardi	1995		Miguel Olivo	2010		Nick Hundley	2015	
646	Wilin Rosario	2013	59	Chris lannetta	2009		Jayhawk Owens	1996	.992	Henry Blanco	1999	
643	Nick Hundley	2015	58	Henry Blanco	1999	8	Ben Petrick	2001		Gary Bennett	2002	
606	Chris lannetta	2008	56	Yorvit Torrealba	2007		J.D. Closser	2005		Joe Girardi	1994	
585	Wilin Rosario	2014		Joe Girardi	1994	7	7 Players			Chris Iannetta	2009	
582	Brent Mayne	2000	54	Wilin Rosario	2014		•		.991	Yorvit Torrealba	2007	

FIRST BASEMEN

Putouts Assists				Erro	ors		Fielding Pct. (qualifiers)				
1,528	A. Galarraga	1996	156	Todd Helton	2003	15	A. Galarraga	1997	.99870	Todd Helton	2007
1,458	A. Galarraga	1997	149	Todd Helton	2000	14	A. Galarraga	1996	.99859	Todd Helton	2001
1,448	Todd Helton	2007	146	Todd Helton	1998	13	A. Galarraga	1995	.99793	Todd Helton	2009
1,418	Todd Helton	2003	144	Todd Helton	2004	- 11	A. Galarraga	1993	.99734	Todd Helton	2004
1,367	Todd Helton	2006	120	Todd Helton	2001		Todd Helton	2003	.99726	Todd Helton	2006
1,357	Todd Helton	2002		Todd Helton	2005	9	Todd Helton	1999	.99725	Todd Helton	2011
1,356	Todd Helton	2004		A. Galarraga	1995	8	Todd Helton	2010	.9968	Justin Morneau	2014
1,349	Todd Helton	2009	117	A. Galarraga	1997		A. Galarraga	1994	.996	Todd Helton	2005
1,328	Todd Helton	2000	116	A. Galarraga	1996	7	Two Players (four	times)	.9952	Todd Helton	2000
1,302	Todd Helton	2001	113	Todd Helton	2002		, ,		.9953	Mark Reynolds	2017

SECOND BASEMEN

Putou	<u>its</u>		Assis	<u>ts</u>		Err	<u>ors</u>		Field	ing Pct. (quali	<u>fiers)</u>
345	Mike Lansing	1998	470	DJ LeMahieu	2017	15	Ronnie Belliard	2003	.995	Jamey Carroll	2006
340	Eric Young	1996	452	DJ LeMahieu	2015		Eric Young	1997	.99147	DJ LeMaheu	2016
300	DJ LeMahieu	2015	431	Eric Young	1996		Eric Young	1993	.99124	DJ LeMahieu	2014
276	DJ LeMahieu	2016	425	Mike Lansing	1998	12	Clint Barmes	2009	.989	DJ LeMahieu	2017
273	Aaron Miles	2004	422	DJ LeMahieu	2016		Eric Young	1996	.988	DJ LeMahieu	2015
258	Eric Young	1997	414	Eric Young	1997		Roberto Mejia	1993	.987	Mike Lansing	1998
257	DJ LeMahieu	2014	413	DJ LeMahieu	2014	- 11	Eric Young	1995	.985	Eric Young	1996
25 I	DJ LeMahieu	2017		Clint Barmes	2009	10	Aaron Miles	2004	.984	Aaron Miles	2004
241	Clint Barmes	2009	397	Jamey Carroll	2006		Mike Lansing	1998	.982	Clint Barmes	2009
224	Ronnie Belliard	2003	353	Aaron Miles	2004		Nelson Liriano	1994	.978	Eric Young	1997

THIRD BASEMEN

Puto	<u>uts</u>		Assis	its.		Erro	<u>·s</u>		Fieldi	ing Pct. (qualifi	ers)
124	Vinny Castilla	2004	389	Vinny Castilla	1996	21	Todd Zeile	2002	.987	Vinny Castilla	2004
123	Charlie Hayes	1993	385	Nolan Arenado	2015		Vinny Castilla	1997	.982	Jeff Cirillo	2001
112	Vinny Castilla	1997	378	Nolan Arenado	2016	20	Vinny Castilla	1996	.979	Nolan Arenado	2017
110	Vinny Castilla	1998	323	Vinny Castilla	1997		Charlie Hayes	1993	.9734	Nolan Arenado	2016
105	Nolan Arenado	2015	316	Vinny Castilla	2004	19	Garrett Atkins	2006	.9732	Nolan Arenado	2013
103	Nolan Arenado	2017		Vinny Castilla	1998		Vinny Castilla	1999	.972	Chris Stynes	2003
99	Nolan Arenado	2016	311	Nolan Arenado	2017	18	Garrett Atkins	2005	.970	Vinny Castilla	1998
98	Garrett Atkins	2006	309	Nolan Arenado	2013	17	Charlie Hayes	1994	.969	Ian Stewart	2009
97	Vinny Castilla	1996	308	Jeff Cirillo	2001		Nolan Arenado	2015	.966	Nolan Arenado	2016
96	Vinny Castilla	1999	304	Jeff Cirillo	2000	15	3 Players		.964	Ian Stewart	2010

SHORTSTOP

Puto	<u>uts</u>		Assis	<u>sts</u>		Err	ors		Field	ling Pct. (qualif	iers)
288	Neifi Perez	2000	561	Troy Tulowitzki	2007	30	Walt Weiss	1996	.991	Troy Tulowitzki	2011
272	Neifi Perez	1998	523	Neifi Perez	2000	27	Juan Uribe	2002	.987	Troy Tulowitzki	2007
262	Troy Tulowitzki	2007	516	Neifi Perez	1998	20	Neifi Perez	1998	.986	Troy Tulowitzki	2009
261	Troy Tulowitzki	2011	504	Juan Uribe	2002	18	Neifi Perez	2000	.986	Troy Tulowitzki	2013
	Juan Uribe	2002	481	Neifi Perez	1999		Clint Barmes	2006	.986	Royce Clayton	2004
260	Neifi Perez	1999	450	Walt Weiss	1996	17	Clint Barmes	2005	.984	Troy Tulowitzki	2010
220	Walt Weiss	1996	433	Troy Tulowitzki	2009	16	Walt Weiss	1995	.983	Walt Weiss	1997
215	Troy Tulowitzki	2009	417	Troy Tulowitzki	2011	14	Neifi Perez	1999	.982	Trevor Story	2017
213	Royce Clayton	2004		Royce Clayton	2004	13	Walt Weiss	1994	.981	Neifi Perez	1999
211	Troy Tulowitzki	2010	408	Trevor Story	2017	12	Freddie Benavides	1993	.978	Neifi Perez	2000

OUTFIELD

Put	<u>outs</u>		<u>Assi</u>	<u>sts</u>		Erro	ors		Field	ling Pct. (qualifi	iers)
363	Juan Pierre	2002	17	Dante Bichette	1999	13	Dante Bichette	1999	.996	Carlos González	2011
362	Juan Pierre	2001	16	Brad Hawpe	2006	- 11	Dante Bichette	1998		Carlos González	2010
339	Charlie Blackmo	n2017	14	Larry Walker	2002	9	Brad Hawpe	2008		Dexter Fowler	2010
331	Preston Wilson	2003		Dante Bichette	1998		Dante Bichette	1996		Cory Sullivan	2006
327	Charlie Blackmon	2015		Dante Bichette	1993		Dante Bichette	1993	.995	Juan Pierre	2002
317	Charlie Blackmon	2014	13	Larry Walker	1999	8	Dexter Fowler	2011	.992	Larry Walker	1997
309	Dexter Fowler	2011		Larry Walker	1995		Juan Pierre	2001	.991	Matt Holliday	2007
308	Dante Bichette	1993	12	Carlos González	2011	7	9 players tied			J. Hammonds	2000
306	Jay Payton	2003		Larry Walker	1997					Dante Bichette	1994
296	Matt Holliday	2007	Ш	Carlos González	2013				.990	Matt Holliday	2007



Regulars By Position

				rars r	,	2111011			
CAT(Year	CHER	AVG	HR	RBI	SHO Year	RTSTOP Player	AVG	HR	RBI
1993	Player Joe Girardi	.290	3	31	1993	Vinny Castilla	.255	9	30
1994	Joe Girardi	.276	4	34	1994	Walt Weiss	.251	1	32
995	Joe Girardi	.262	8	55	1995	Walt Weiss	.260	I	25
1996 1997	Jeff Reed	.284 .297	8 17	37 47	1996 1997	Walt Weiss Walt Weiss	.282 .270	8 4	48 38
1997	Jeff Reed Jeff Reed	.290	9	39	1998	Neifi Perez	.274	9	59
1999	Henry Blanco	.232	6	28	1999	Neifi Perez	.280	12	70
2000	Brent Mayne	.301	6	64	2000	Neifi Perez	.287	10	71
2001	Ben Petrick	.238	Щ	39	2001	Neifi Perez	.298	7	47
2002	Gary Bennett	.265	4 20	26	2002	Juan Uribe Juan Uribe	.300 .240	8 6	53 49
2003 2004	Charles Johnson Charles Johnson	.230 .236	13	61 47	2002	Jose Hernandez	.237	8	27
2005	J.D. Closser	.219	7	27	2003	Juan Uribe	.253	10	33
2006	Yorvit Torrealba	.247	7	43	2004	Royce Clayton	.279	8	54
2007	Yorvit Torrealba	.255	8	47	2005	Clint Barmes	.289	10	46
2008	Chris lannetta	.264	18	65	2006	Clint Barmes	.220	7	56
2009 2010	Chris lannetta	.228	16 14	52 58	2007 2008	Troy Tulowitzki	.291 .263	24 8	99 46
2010	Miguel Olivo Chris lannetta	.269 .238	14	55	2009	Troy Tulowitzki Troy Tulowitzki	.297	32	92
2012	Wilin Rosario	.270	28	71	2010	Troy Tulowitzki	.315	27	95
2013	Wilin Rosario	.292	21	79	2011	Troy Tulowitzki	.302	30	105
2014	Wilin Rosario	.267	13	54	2012	Troy Tulowitzki	.287	8	27
2015	Nick Hundley	.301	10	43		Josh Rutledge	.274	8	37
2016	Nick Hundley	.260	10	48	2013	Troy Tulowitzki	.312	28	82
2017	Tony Wolters	.240	0	16	2014 2015	Troy Tulowitzki	.340 .300	21 12	52 53
FIRST	T BASE				2013	Troy Tulowitzki Jose Reyes	.259	3	19
fear	Player	AVG	HR	RBI	2016	Trevor Story	.272	27	72
993	Andres Galarraga	.370	22	98	2017	Trevor Story	.239	24	82
994	Andres Galarraga	.319	31	85	T	•			
995	Andres Galarraga	.280	31	106		RD BASE	****		
996	Andres Galarraga	.304	47 41	150 140	Year 1993	Player Charlie Hayes	.305	HR 25	RBI 98
1997 1998	Andres Galarraga Todd Helton	.318 .315	25	97	1994	Charlie Hayes	.288	10	50
1999	Todd Helton	.320	35	131	1995	Vinny Castilla	.309	32	90
2000	Todd Helton	.372	42	147	1996	Vinny Castilla	.304	40	113
1001	Todd Helton	.336	49	146	1997	Vinny Castilla	.304	40	113
1002	Todd Helton	.329	30	109	1998	Vinny Castilla	.319	46	144
2003	Todd Helton	.358	33	117	1999	Vinny Castilla	.275	33	102
2004 2005	Todd Helton Todd Helton	.347 .320	32 20	96 79	2000 2001	Jeff Čirillo Jeff Cirillo	.326 .313	11 17	115 83
2005	Todd Helton	.302	15	81	2002	Todd Zeile	.273	18	87
2007	Todd Helton	.320	17	91	2003	Chris Stynes	.255	ίĭ	73
2008	Todd Helton	.264	7	29	2004	Vinny Castilla	.271	35	131
2009	Todd Helton	.325	15	86	2005	Garrett Atkins	.287	13	89
2010	Todd Helton	.256	.8	37	2006	Garrett Atkins	.329	29 25	120 111
2011 2012	Todd Helton Todd Helton	.302 .238	14 7	69 37	2007 2008	Garrett Atkins Garrett Atkins	.301 .286	21	99
2012	Todd Helton	.249	15	61	2000	lan Stewart	.259	10	41
2014	Justin Morneau	.319	i7	82	2009	Garrett Atkins	.226	9	48
2015	Ben Paulsen	.277	- 11	49		lan Stewart	.228	25	70
2016	Mark Reynolds	.282	14	53	2010	lan Stewart	.256	18	61
2017	Mark Reynolds	.267	30	97	2011	Ty Wigginton	.242	15	47
SECC	OND BASE				2012	Jordan Pacheco Chris Nelson	.309 .301	5 9	54 53
Year	Player	AVG	HR	RBI	2013	Nolan Arenado	.267	ΙÓ	52
1993	Eric Young	.269	3	42	2014	Nolan Arenado	.287	18	61
1994	Nelson Liriano	.255	3	31	2015	Nolan Arenado	.287	42	130
1995	Eric Young	.317	6	36	2016	Nolan Arenado	.294	41	133
1996	Eric Young	.324	8	74	2017	Nolan Arenado	.309	37	130
1997 1998	Eric Young Mike Lansing	.282 .276	6 12	45 66	LEET	FIELD			
1999	Kurt Abbott	.273	8	41	Year	Player	AVG	HR	RBI
	Terry Shumpert		10	37	1993	Jerald Clark	.282	13	67
		.347				Jeraid Clark	.202		
	Mike Lansing	.258	- H	47	1994	Eric Young	.272	7	30
	Mike Lansing Todd Walker	.258 .297	12	43	1994 1995	Eric Young Dante Bichette	.272 .340	7 40	128
2001	Mike Lansing Todd Walker Jose Ortiz	.258 .297 .255	12 13	43 35	1994 1995 1996	Eric Young Dante Bichette Ellis Burks	.272 .340 .344	7 40 40	128 128
200 I 2002	Mike Lansing Todd Walker Jose Ortiz Brent Butler	.258 .297 .255 .259	12 13 9	43 35 42	1994 1995 1996 1997	Eric Young Dante Bichette Ellis Burks Dante Bichette	.272 .340 .344 .308	7 40 40 26	128 128 118
2001 2002 2003	Mike Lansing Todd Walker Jose Ortiz Brent Butler Ronnie Belliard	.258 .297 .255 .259 .277	12 13 9 8	43 35 42 50	1994 1995 1996 1997 1998	Eric Young Dante Bichette Ellis Burks Dante Bichette Dante Bichette	.272 .340 .344 .308 .331	7 40 40 26 22	128 128 118 122
2001 2002 2003 2004	Mike Lansing Todd Walker Jose Ortiz Brent Butler Ronnie Belliard Aaron Miles	.258 .297 .255 .259 .277 .293	12 13 9	43 35 42 50 47	1994 1995 1996 1997 1998	Eric Young Dante Bichette Ellis Burks Dante Bichette Dante Bichette Dante Bichette	.272 .340 .344 .308 .331 .298	7 40 40 26 22 34	128 128 118 122 133
2001 2002 2003 2004	Mike Lansing Todd Walker Jose Ortiz Brent Butler Ronnie Belliard	.258 .297 .255 .259 .277	12 13 9 8 6	43 35 42 50	1994 1995 1996 1997 1998 1999 2000	Eric Young Dante Bichette Ellis Burks Dante Bichette Dante Bichette Dante Bichette Larry Walker	.272 .340 .344 .308 .331 .298 .309	7 40 40 26 22 34 9	128 128 118 122 133 51
2001 2002 2003 2004 2005	Mike Lansing Todd Walker Jose Ortiz Brent Butler Ronnie Belliard Aaron Miles Luis González Aaron Miles Jamey Carroll	.258 .297 .255 .259 .277 .293 .292 .281 .300	12 13 9 8 6 9 2 5	43 35 42 50 47 44 28 36	1994 1995 1996 1997 1998 1999 2000 2001	Eric Young Dante Bichette Ellis Burks Dante Bichette Dante Bichette Dante Bichette Larry Walker Ron Gant	.272 .340 .344 .308 .331 .298 .309 .257	7 40 40 26 22 34 9 8	128 128 118 122 133 51 22
2001 2002 2003 2004 2005 2006 2007	Mike Lansing Todd Walker Jose Ortiz Brent Butler Ronnie Belliard Aaron Miles Luis González Aaron Miles Jamey Carroll Kazuo Matsui	.258 .297 .255 .259 .277 .293 .292 .281 .300	12 13 9 8 6 9 2 5	43 35 42 50 47 44 28 36 37	1994 1995 1996 1997 1998 1999 2000	Eric Young Dante Bichette Ellis Burks Dante Bichette Dante Bichette Dante Bichette Larry Walker Ron Gant Todd Hollandsworth	.272 .340 .344 .308 .331 .298 .309 .257	7 40 40 26 22 34 9 8	128 128 118 122 133 51 22 48
2001 2002 2003 2004 2005 2006 2007	Mike Lansing Todd Walker Jose Ortiz Brent Butler Ronnie Belliard Aaron Miles Luis González Aaron Miles Jamey Carroll Kazuo Matsui Clint Barmes	.258 .297 .255 .259 .277 .293 .292 .281 .300 .288	12 13 9 8 6 9 2 5 4 11	43 35 42 50 47 44 28 36 37 44	1994 1995 1996 1997 1998 1999 2000 2001 2002	Eric Young Dante Bichette Ellis Burks Dante Bichette Dante Bichette Dante Bichette Larry Walker Ron Gant Todd Hollandsworth Jay Payton	.272 .340 .344 .308 .331 .298 .309 .257 .295	7 40 40 26 22 34 9 8 11	128 128 118 122 133 51 22 48 28
2001 2002 2003 2004 2005 2006 2007 2008	Mike Lansing Todd Walker Jose Ortiz Brent Butler Ronnie Belliard Aaron Miles Luis González Aaron Miles Jamey Carroll Kazuo Matsui Clint Barmes Jeff Baker	.258 .297 .255 .259 .277 .293 .292 .281 .300 .288 .290	12 13 9 8 6 9 2 5 4 11	43 35 42 50 47 44 28 36 37 44 48	1994 1995 1996 1997 1998 1999 2000 2001 2002	Eric Young Dante Bichette Ellis Burks Dante Bichette Dante Bichette Dante Bichette Larry Walker Ron Gant Todd Hollandsworth Jay Payton Jay Payton	.272 .340 .344 .308 .331 .298 .309 .257 .295 .335	7 40 40 26 22 34 9 8 11 8 28	128 128 118 122 133 51 22 48 28
2001 2002 2003 2004 2005 2006 2007 2008	Mike Lansing Todd Walker Jose Ortiz Brent Butler Ronnie Belliard Aaron Miles Luis González Aaron Miles Jamey Carroll Kazuo Matsui Clint Barmes Jeff Baker Clint Barmes	.258 .297 .255 .259 .277 .293 .292 .281 .300 .288 .290 .268	12 13 9 8 6 9 2 5 4 11 12 23	43 35 42 50 47 44 28 36 37 44 48 76	1994 1995 1996 1997 1998 1999 2000 2001 2002 2003 2004	Eric Young Dante Bichette Ellis Burks Dante Bichette Dante Bichette Dante Bichette Larry Walker Ron Gant Todd Hollandsworth Jay Payton Matt Holliday	.272 .340 .344 .308 .331 .298 .309 .257 .295 .335 .302	7 40 40 26 22 34 9 8 11 8 28	128 128 118 122 133 51 22 48 28 89 57
2001 2002 2003 2004 2005 2006 2007 2008 2009 2010	Mike Lansing Todd Walker Jose Ortiz Brent Butler Ronnie Belliard Aaron Miles Luis González Aaron Miles Jamey Carroll Kazuo Matsui Clint Barmes Jeff Baker	.258 .297 .255 .259 .277 .293 .292 .281 .300 .288 .290	12 13 9 8 6 9 2 5 4 11	43 35 42 50 47 44 28 36 37 44 48	1994 1995 1996 1997 1998 1999 2000 2001 2002 2003 2004 2005	Eric Young Dante Bichette Ellis Burks Dante Bichette Dante Bichette Dante Bichette Larry Walker Ron Gant Todd Hollandsworth Jay Payton Jay Payton Matt Holliday Matt Holliday	.272 .340 .344 .308 .331 .298 .309 .257 .295 .335 .302 .290	7 40 40 26 22 34 9 8 11 8 28 14	128 128 118 122 133 51 22 48 28 89 57 87
2001 2002 2003 2004 2005 2006 2007 2008 2009 2010 2011	Mike Lansing Todd Walker Jose Ortiz Brent Butler Ronnie Belliard Aaron Miles Luis Gonzälez Aaron Miles Jamey Carroll Kazuo Matsui Clint Barmes Jeff Baker Clint Barmes Clint Barmes	258 297 255 259 277 293 292 281 300 288 290 268 245 235 274	12 13 9 8 6 9 2 5 4 11 12 23 8 6	43 35 42 50 47 44 28 36 37 44 48 76 50 25 30	1994 1995 1996 1997 1998 1999 2000 2001 2002 2003 2004 2005 2006	Eric Young Dante Bichette Ellis Burks Dante Bichette Dante Bichette Dante Bichette Larry Walker Ron Gant Todd Hollandsworth Jay Payton Jay Payton Matt Holliday Matt Holliday Matt Holliday Matt Holliday	.272 .340 .344 .308 .331 .298 .309 .257 .295 .335 .302 .290 .307	7 40 40 26 22 34 9 8 11 8 28 14 19 34	128 128 118 122 133 51 22 48 28 89 57 87 114
2001 2002 2003 2004 2005 2006 2007 2008 2009 2010 2011 2012	Mike Lansing Todd Walker Jose Ortiz Brent Butler Ronnie Belliard Aaron Miles Luis González Aaron Miles Jamey Carroll Kazuo Matsui Clint Barmes Jeff Baker Clint Barmes Clint Barmes Clint Barmes Mark Ellis Marco Scutaro DJ LeMahieu	258 297 255 259 277 293 292 281 300 288 290 268 245 235 274 271 297	12 13 9 8 6 9 2 5 4 11 12 23 8 6 4 2	43 35 42 50 47 44 28 36 37 44 48 76 50 25 30 22	1994 1995 1996 1997 1998 1999 2000 2001 2002 2003 2004 2005 2006 2007	Eric Young Dante Bichette Ellis Burks Dante Bichette Dante Bichette Dante Bichette Larry Walker Ron Gant Todd Hollandsworth Jay Payton Matt Holliday Matt Holliday Matt Holliday Matt Holliday Matt Holliday Matt Holliday	.272 .340 .344 .308 .331 .298 .309 .257 .295 .335 .302 .290 .307 .326	7 40 40 26 22 34 9 8 11 8 28 14 19 34	128 128 118 122 133 51 22 48 28 89 57 87 114
2001 2002 2003 2004 2005 2006 2007 2008 2009 2010 2011 2012	Mike Lansing Todd Walker Jose Ortiz Brent Butler Ronnie Belliard Aaron Miles Luis González Aaron Miles Jamey Carroll Kazuo Matsui Clint Barmes Jeff Baker Clint Barmes Mark Ellis Marco Scutaro DJ LeMahieu DJ LeMahieu	258 297 255 259 277 293 292 281 300 288 290 268 245 235 274 271 297 280	12 13 9 8 6 9 2 5 4 11 12 23 8 6 4 2 2	43 35 42 50 47 44 28 36 37 44 48 76 50 25 30 22 28	1994 1995 1996 1997 1998 1999 2000 2001 2002 2003 2004 2005 2006 2007 2008	Eric Young Dante Bichette Ellis Burks Dante Bichette Dante Bichette Dante Bichette Larry Walker Ron Gant Todd Hollandsworth Jay Payton Jay Payton Matt Holliday	.272 .340 .344 .308 .331 .298 .309 .257 .295 .335 .302 .290 .307 .326 .340	7 40 40 26 22 34 9 8 11 8 28 14 19 34 36 25	128 128 118 122 133 51 22 48 28 89 57 87 114 137 88
2001 2002 2003 2004 2005 2006 2006 2007 2008 2009 2010 2011 2012	Mike Lansing Todd Walker Jose Ortiz Brent Butler Ronnie Belliard Aaron Miles Luis González Aaron Miles Jamey Carroll Kazuo Matsui Clint Barmes Jeff Baker Clint Barmes Clint Barmes Mark Ellis Marco Scutaro D LeMahieu D LeMahieu Josh Rutledge	258 297 255 259 277 293 292 281 300 288 290 268 245 235 274 271 297 280 233	12 13 9 8 6 9 2 5 4 11 12 23 8 6 4 2 2 7	43 35 42 50 47 44 48 36 37 44 48 76 50 25 30 22 28 19	1994 1995 1996 1997 1998 1999 2000 2001 2002 2003 2004 2005 2006 2007	Eric Young Dante Bichette Ellis Burks Dante Bichette Dante Bichette Dante Bichette Larry Walker Ron Gant Todd Hollandsworth Jay Payton Jay Payton Matt Holliday Seth Smith	.272 .340 .344 .308 .331 .298 .309 .257 .295 .335 .302 .290 .307 .326 .340 .321	7 40 40 26 22 34 9 8 11 8 28 14 19 34 36 25	128 128 118 122 133 51 22 48 28 89 57 87 114 137 88 55
2001 2002 2003 2004 2005 2006 2007 2008 2009 2010 2011 2013 2013	Mike Lansing Todd Walker Jose Ortiz Brent Butler Ronnie Belliard Aaron Miles Luis González Aaron Miles Jamey Carroll Kazuo Matsui Clint Barmes Jeff Baker Clint Barmes Clint Barmes Mark Ellis Marco Scutaro D LeMahieu DJ LeMahieu Josh Rutledge DJ LeMahieu	258 257 255 259 277 293 292 281 300 288 290 268 245 235 274 271 297 280 235	12 13 9 8 6 9 2 5 4 11 12 23 8 6 4 2 2 7 5	43 35 42 50 47 44 28 36 37 44 48 76 50 25 30 22 28 19	1994 1995 1996 1997 1998 1999 2000 2001 2002 2003 2004 2005 2006 2007 2008 2009	Eric Young Dante Bichette Ellis Burks Dante Bichette Dante Bichette Dante Bichette Larry Walker Ron Gant Todd Hollandsworth Jay Payton Matt Holliday Seth Smith Carlos González	.272 .340 .344 .308 .331 .298 .309 .257 .295 .335 .302 .290 .307 .326 .340 .321 .293	7 40 26 22 34 9 8 11 8 28 14 19 34 36 25 15	128 128 118 122 133 51 22 48 28 89 57 87 114 137 88 55 29
2001 2002 2003 2004 2005 2006 2006 2007 2008 2009 2010 2011 2013 2014 2015	Mike Lansing Todd Walker Jose Ortiz Brent Butler Ronnie Belliard Aaron Miles Luis González Aaron Miles Jamey Carroll Kazuo Matsui Clint Barmes Jeff Baker Clint Barmes Mark Ellis Marco Scutaro DJ LeMahieu Josh Rutledge DJ LeMahieu DJ LeMahieu DJ LeMahieu	258 297 255 259 277 293 299 281 300 288 290 268 245 235 271 297 280 235 267 301	12 13 9 8 6 9 2 5 4 11 12 23 8 6 4 2 7 5 6	43 355 42 50 47 44 48 36 37 44 48 76 50 25 30 22 28 19 42 61	1994 1995 1996 1997 1998 1999 2000 2001 2002 2003 2004 2005 2006 2007 2008	Eric Young Dante Bichette Ellis Burks Dante Bichette Dante Bichette Dante Bichette Larry Walker Ron Gant Todd Hollandsworth Jay Payton Jay Payton Matt Holliday Matt Holliday Matt Holliday Matt Holliday Matt Holliday Matt Holliday Seth Smith Carlos González (LF,CF,RF)	.272 .344 .308 .331 .298 .309 .257 .295 .335 .302 .290 .307 .326 .340 .321 .293 .284	7 40 40 26 22 34 9 8 11 8 28 14 19 34 36 25 15	128 128 118 1122 133 51 22 48 28 89 57 87 114 137 88 55 29
2001 2002 2003 2004 2005 2006 2007 2008 2009 2010 2011 2012 2013	Mike Lansing Todd Walker Jose Ortiz Brent Butler Ronnie Belliard Aaron Miles Luis González Aaron Miles Jamey Carroll Kazuo Matsui Clint Barmes Jeff Baker Clint Barmes Clint Barmes Mark Ellis Marco Scutaro D LeMahieu	258 257 255 259 277 293 292 281 300 288 290 268 245 235 274 271 297 280 235	12 13 9 8 6 9 2 5 4 11 12 23 8 6 4 2 2 7 5	43 35 42 50 47 44 28 36 37 44 48 76 50 25 30 22 28 19	1994 1995 1996 1997 1998 1999 2000 2001 2002 2003 2004 2005 2006 2007 2008 2009	Eric Young Dante Bichette Ellis Burks Dante Bichette Dante Bichette Dante Bichette Larry Walker Ron Gant Todd Hollandsworth Jay Payton Jay Payton Matt Holliday Matt Holliday Matt Holliday Matt Holliday Matt Holliday Matt Holliday Seth Smith Carlos González Carlos González (LF,CF,RF) Seth Smith	.272 .344 .308 .331 .298 .309 .257 .295 .302 .290 .307 .326 .340 .321 .293 .284	7 40 26 22 34 9 8 11 8 28 14 19 34 36 25 15	128 128 118 1122 133 51 22 48 28 89 57 87 87 114 137 88 55 29 117
2000 2001 2002 2003 2004 2005 2006 2007 2008 2009 2010 2011 2012 2013 2014 2015 2016 2017	Mike Lansing Todd Walker Jose Ortiz Brent Butler Ronnie Belliard Aaron Miles Luis González Aaron Miles Jamey Carroll Kazuo Matsui Clint Barmes Jeff Baker Clint Barmes Mark Ellis Marco Scutaro DJ LeMahieu Josh Rutledge DJ LeMahieu DJ LeMahieu DJ LeMahieu	258 297 255 259 277 293 292 281 300 288 290 268 245 235 274 271 297 280 235 301 333 443	12 13 9 8 6 9 2 5 4 11 12 23 8 6 4 2 2 7 5 6	43 35 42 50 47 44 48 36 37 44 48 76 25 30 22 28 19 42 61 66	1994 1995 1996 1997 1998 1999 2000 2001 2002 2003 2004 2005 2006 2007 2008 2009	Eric Young Dante Bichette Ellis Burks Dante Bichette Dante Bichette Dante Bichette Larry Walker Ron Gant Todd Hollandsworth Jay Payton Jay Payton Matt Holliday Matt Holliday Matt Holliday Matt Holliday Matt Holliday Matt Holliday Seth Smith Carlos González (LF,CF,RF)	.272 .344 .308 .331 .298 .309 .257 .295 .335 .302 .290 .307 .326 .340 .321 .293 .284	7 40 40 26 22 34 9 8 11 8 28 14 19 34 36 25 15	128 128 118 122 133 51 22 48 28 89 57 87 114 137 88 55 29

Catcher

(Regulars By Position, continued)

(L	.EFT	FIELD,	continued)
----	------	--------	------------

(LEF I	FIELD, Continued)			
2013	Carlos González	.302	26	70
2014	Carlos González	.238	Τİ	38
	Corey Dickerson	.312	24	76
2015	Corey Dickerson	.304	10	31
	Brandon Barnes	.251	2	17
2016	Gerardo Parra	.253	7	39
2017	Gerardo Parra	.309	10	71
CENT	ER FIELD			
Year	Player	AVG	HR	RBI
1993	Alex Cole	.256	0	24
1994	Mike Kingery	.349	4	41
1995	Mike Kingery	.269	8	37
1996	Ouinton McCracken	.290	3	40
1776	Larry Walker	.276	18	58
1997	Ellis Burks	.290	32	82
1998	Ellis Burks	.286	16	54
1999	Darryl Hamilton	.315	9	45
2000	Tom Goodwin	.271	5	47
2001	Juan Pierre	.327	2	55
2002	luan Pierre	.287	ī	35
2003	Preston Wilson	.282	36	141
2004	Jeromy Burnitz	.283	37	110
	Preston Wilson	.248	6	29
2005	Cory Sullivan	.294	4	30
	Preston Wilson	.258	15	47
2006	Cory Sullivan	.267	2	30
2007	Willy Taveras	.320	2	24
2008	Willy Taveras	.251	- 1	26
2009	Dexter Fowler	.266	4	34
2010	Dexter Fowler	.260	6	36
2011	Dexter Fowler	.266	5	45
2012	Dexter Fowler	.300	13	53
2013	Dexter Fowler	.263	12	42
2014	Charlie Blackmon (LF,CF,RF)	.288	19	72
	Drew Stubbs	.289	15	43
2015	Charlie Blackmon	.287	17	58
2016	Charlie Blackmon	.324	29	82
2017	Charlie Blackmon	.331	37	104

RIGHT FIELD

II FIELD			
Player	AVG	HR	RBI
Dante Bichette	.310	21	89
Dante Bichette	.304	27	95
Larry Walker	.306	36	101
Dante Bichette	.313	31	141
Larry Walker	.366	49	130
Larry Walker	.363	23	67
Larry Walker	.379	37	115
Jeffrey Hammonds	.335	20	106
Larry Walker	.350	38	123
Larry Walker	.338	26	104
Larry Walker	.284	16	79
Jeromy Burnitz	.283	37	110
Brad Hawpe	.262	9	47
Brad Hawpe	.293	22	84
Brad Hawpe	.291	29	116
Brad Hawpe	.283	25	85
Brad Hawpe	.285	23	86
Brad Hawpe	.255	7	37
Ryan Spilborghs	.279	10	39
Seth Smith	.284	15	59
Michael Cuddyer	.260	16	58
Michael Cuddyer	.331	20	84
Michael Cuddyer	.332	10	31
Carlos González	.271	40	97
Carlos González	.298	25	100
Carlos González	.262	14	57
	Player Dante Bichette Dante Bichette Larry Walker Dante Bichette Larry Walker Larry Burnitz Brad Hawpe Ryan Spilborghs Seth Smith Michael Cuddyer Michael Cuddyer Michael Cuddyer Carlos González Carlos González	Player AVG Dante Bichette .310 Larry Walker .306 Dante Bichette .313 Larry Walker .366 Larry Walker .363 Larry Walker .379 Jeffrey Hammonds .335 Larry Walker .380 Larry Walker .284 Jeromy Burnitz .283 Brad Hawpe .262 Brad Hawpe .291 Brad Hawpe .283 Brad Hawpe .285 Brad Hawpe .285 Brad Hawpe .285 Ryan Spilborghs .279 Seth Smith .284 Michael Cuddyer .260 Michael Cuddyer .331 Michael Cuddyer .331 Michael Cuddyer .332 Carlos González .271 Carlos González .298	Player AVG HR Dante Bichette 310 21 Dante Bichette 304 27 Larry Walker 306 36 Dante Bichette 313 31 Larry Walker 366 49 Larry Walker 363 23 Larry Walker 379 37 Jeffrey Hammonds 335 20 Larry Walker 350 38 Larry Walker 284 16 Jeromy Burnitz 283 37 Brad Hawpe 262 9 Brad Hawpe 291 29 Brad Hawpe 283 25 Brad Hawpe 285 23 Brad Hawpe 285 23 Brad Hawpe 255 7 Ryan Spilborghs 279 10 Seth Smith 284 15 Michael Cuddyer 331 20 Michael Cuddyer 331 20 Michael Cuddyer 332

CAREER STARTS IN THE FIELD

Chris lannetta411
Yorvit Torrealba339
Wilin Rosario 313
Joe Girardi 284
Jeff Reed 257
First Base
Todd Helton
Andres Galarraga 669
Mark Reynolds 234
Justin Morneau 168
Ben Paulsen
Second Base
DJ LeMahieu 722
Eric Young
Mike Lansing269
Clint Barmes
Aaron Miles 185

Third Base Vinny Castilla 916

Nolan Arenado 7	710
Garrett Atkins	632
Jeff Cirillo	288
lan Stewart	28 I
Shortstop	

Troy Tulowitzki 1,020

Neifi Perez 603	
Walt Weiss494	
Clint Barmes303	,
Juan Uribe	,

Left Field Matt Holliday

Matt Holliday	6/7
Dante Bichette	539
Carlos González	419
Jay Payton	175
Canau Dialianaan	170

Center Field

Dexter Fowler 55	4
Charlie Blackmon 51	6
Juan Pierre 31	6
Ellis Burks28	8
Preston Wilson 27	2

Right Field

Larry Walker	. 973
Brad Hawpe	. 715
Carlos González	. 496
Dante Bichette	. 424
Michael Cuddyer	. 216

470

The Franchise Record Book

CLUB GENERAL

WINS & LOSSES

Most Wins, Season

92 2009

Most Wins, Season, Home

55 1996

Most Wins, Season, Road

41 2x, last: 2017

Most Losses, Season

98 2012

Most Losses, Season, Home

46 2012

Most Losses, Season, Road 60 2014

Most Wins, Consecutive 11 2x, last: June 4-14, 2009

Most Wins, Consecutive, Home

11 June 30-July 24, 1996

Most Wins, Consecutive, Road 9 June 4-22, 2009

Most Losses, Consecutive

13 July 25-Aug. 6, 1993 (2)

Most Losses, Consecutive, Home

9 July 25-Aug. 18, 1993 Most Losses, Consecutive, Road

13 May 10-June 2, 2008

Most Wins Over One Club, Season 13 Arizona, 2004 (13-6)

Most Wins Over One Club, Season, Home

9 San Francisco, 2017 (9-1)

Most Wins Over One Club, Season, Road

7 San Diego, 2004 (7-3)

Most Wins Over One Club, Consecutive

11 Washington, Aug. 15, 2008-July 9, 2011 Most Wins Over One Club, Consecutive, Season

San Francisco, April 15-June 18, 2017

Most Wins Over One Club, Consecutive, Home

10 2x, last: San Francisco, Sept. 7, 2016-Sept. 5, 2017

Most Wins Over One Club, Consecutive, Road

8 New York-NL, April 11, 2011-Aug. 23, 2012

Most Losses to One Club, Season

15 2x, last: Arizona, 2008 (3-15)

Most Losses to One Club, Season, Home

7 7x, last: San Francisco, 2012 (2-7)

Most Losses to One Club, Season, Road

9 2x, last: San Francisco, 2003 (1-9)

Most Losses to One Club, Consecutive 16 Atlanta, May 6, 1993-May 22, 1994

WINNING PERCENTAGE

Highest Winning Percentage, Season

.568 2009 (92-70)

Highest Winning Percentage, Season, Home

.679 1996 (55-26)

Highest Winning Percentage, Season, Road

.506 2x, 2009 & 2017 (41-40)

MARGIN OF VICTORY & DEFEAT

Largest Margin of Victory

19 Sept. 20, 2005 vs. San Diego (20-1)

Largest Margin of Defeat

19 Aug. 18, 1995 vs. Chicago-NL (7-26)

Largest Margin of Victory, Shutout

16 Sept. 16, 2017 vs. San Diego

Largest Margin of Defeat, Shutout

Sept. 17, 1995 vs. Florida

ONE-RUN GAMES

Most One Run Games, Consecutive

5 April 25-29, 1994

Most One Run Games, Consecutive, All Wins

4 April 10-14, 2011

Most One Run Games, Consecutive, All Losses

4 3x, last: Sept. 5-9, 2012

LENGTH OF GAME

Longest Game, Nine Innings, Home:

June 24, 2016 vs. Arizona

Longest Game, Nine Innings, Road:

June 25, 2017 at Los Angeles-NL 4.19

Longest Game, Extra Innings, Home:

5:24 July 4, 2010 vs. San Francisco (15 innings)

Longest Game, Extra Innings, Road:

6:27 July 29, 2014 at Chicago-NL (16 innings)

Shortest Game, Nine Innings, Mile High Stadium:

1:59 Sept. 25, 1993 vs. Cincinnati Shortest Game, Nine Innings, Coors Field:

1:58 July I, 2008 vs. San Diego

Shortest Game, Nine Innings, Road:

1:52 June 30, 2006 at Seattle

Shortest Game, Extra Innings, Home:

2:28 Sept. 14, 2008 vs. Los Angeles-NL (10 innings)

Shortest Game, Extra Innings, Road:

2:27 April 8, 2007 at San Diego (10 innings)

Most Innings Game, Home:

18 Aug. 15, 2006 vs. Arizona

Most Innings Game, Road:

22 April 17, 2008 at San Diego

DEFICITS OVERCOME

Largest Deficit Overcome, Victory, Home

9 2x, last: Aug. 25, 2010 vs. Atlanta

Largest Deficit Overcome, Defeat, Home

7 April 27, 2016 vs. Pittsburgh

Largest Deficit Overcome, Victory, Road

6 Sept. 10, 2013 at San Francisco Largest Deficit Overcome, Defeat, Road

July 20, 1998 at Houston

Largest Deficit Overcome, Victory, 9th Inning or Later

6 July 6, 2010 vs. St. Louis

LEADS RELINQUISHED

Largest Lead Relinquished, Victory

8 Sept. 30, 2006 at Chicago-NL

Largest Lead Relinquished, Defeat, Home

8 June 22, 1999 vs. Chicago-NL

Largest Lead Relinquished, Defeat, Road

8 May 30, 2008 at Chicago-NL

Largest Lead Relinquished, Defeat, 9th Inning or Later 5 Aug. I, 2003 at Pittsburgh

PERSONNEL

Most Players, Season

55 2011

Fewest Players, Season

36 1994 Most Rookies, Season

19 2005

Most Players, Game 30 Sept. 15, 2015 at Los Angeles-NL

Most Players, Game, Both Clubs

58 Sept. 15, 2015 at Los Angeles-NL

Most Rookies in Starting Lineup 4x, last: Sept. 30, 2012 at Los Angeles-NL

TEAM BATTING

BATTING, SLUGGING, ON-BASE PCT.

Highest Batting Average, Season

.294 2000

Highest Slugging Percentage, Season 483 2001

Highest On-Base Percentage, Season

.362 2000

Most At-Bats, Season

5,717 1999

Most At-Bats, Game 73 April 17, 2008 at San Diego (22 innings)

Most At-Bats, Nine Inning Game

AT-BATS & PLATE APPEARANCES

51 Aug. 3, 2003 at Pittsburgh

Most Plate Appearances, Inning 18 July 30, 2010 vs. Chicago-NL (8th)



(Franchise Record Book, continued)

RUNS Fewest Hits, Home Most Runs Scored, Season 0 Sept. 17, 1996 vs. Los Angeles-NL Fewest Hits, Road 968 2000 2x, last: June 18, 2014 at Los Angeles-NL Most Runs Scored, Game 0 20 3x, last: Sept. 18, 2006 vs. San Francisco (20-8) Fewest Hits, Victory, Home 3 4x, last: April 19, 2013 vs. Arizona Most Runs, Victory, Home Fewest Hits, Victory, Road 20 3x, last: Sept. 18, 2006 vs. San Francisco (20-8) Most Runs, Victory, Road 3 6x, last: August 30, 2014 at Arizona 19 Sept. 25, 2011 at Houston (19-3) Most Hits, Inning Most Runs, Defeat, Home 12 July 30, 2010 vs. Chicago-NL (8th) 13 2x, last: Aug. 13, 1999 vs. Montreal (13-14) Most Hits, Consecutive, Inning 12 July 30, 2010 vs. Chicago-NL (8th, ML Record) Most Runs, Defeat, Road 12 May 4, 1999 at Chicago-NL (12-13) Most Games, Consecutive, Scoring Runs **EXTRA-BASE HITS** 99 Aug. 1, 2000-May 18, 2001 Most Extra-Base Hits, Season Most Games, Consecutive, Scoring Runs, Home 598 2001 (NL record) 361 July 5, 1999–Sept. 17, 2003 (ML record) Most Extra-Base Hits, Game Most Games, Consecutive, Scoring Runs, Road 14 May 31, 2016 vs. Cincinnati (7 2B, 7 HR) 64 Aug. 14, 1996-June 24, 1997 Most Extra-Base Hits, Inning Most Runs Scored, Inning July 30, 2010 vs. Chicago-NL (8th: 5 2B, 1 3B, 2 HR) 13 May 5, 2016 at San Francisco (5th) Most Innings, Consecutive, Scoring Runs **TOTAL BASES** 14 May 4-7, 1999 (tied NL record) Most Total Bases, Season **Most Runs Combined** 2,748 2001 (NL record) 36 May 19, 1999 vs. Cincinnati (L, 12-24) Most Total Bases, Game Most Runs Combined, Three-Game Series 47 May 31, 2016 vs. Cincinnati 70 June 18-20, 2002 vs. New York-AL Most Total Bases, Game, Both Clubs, Nine Inning Game 81 May 19, 1999 vs. Cincinnati (ML record) Fewest Runs Combined, Coors Field I 9x, last: June 12, 2010 vs. Toronto Consecutive Games Without Scoring a Run SINGLES 14x, last: Sept. 20-21, 2017 at San Francisco / San Diego Most Singles, Season 1,130 2000 **GROUNDED INTO DOUBLE PLAYS** Most Singles, Game Most Grounded Into Double Plays, Season May 3, 2000 vs. Montreal 148 1998 Most Grounded Into Double Plays, Game **DOUBLES** 5 4x, last: May 17, 2014 vs. San Diego Most Doubles, Season 333 1998 **LEFT ON BASE** Most Doubles, Game Most Left on Base, Season 9 July 2, 1993 vs. Chicago-NL 1,251 2007 Most Left on Base, 9-inning Game **TRIPLES** May 14, 1998 vs. Chicago-NL Most Triples, Season 17 Most Left on Base, Extra-inning Game 61 2001 20 July 4, 2010 vs. San Francisco (15 inn.) Most Triples, Game April 13, 2016 vs. San Francisco Fewest Left on Base, Game I 28x, last: Aug. 8, 2017 vs. Cleveland **HOME RUNS** PINCH-HITTING Most Home Runs, Season Most Pinch Hitters Announced, Season 239 1997 Most Home Runs, Season, Home 316 1998 Most Pinch Hitters Announced, Game 149 1996 (NL record) 6 5x, last: Sept. 13, 2014 at St. Louis Most Home Runs, Season, Road Highest Pinch-Hit Average, Season 115 1997 .299 1995 Most Home Runs, vs. One Opponent, Season Most Pinch-Hit Base Hits, Season 37 San Diego, 2001 72 1999 Fewest Home Runs, vs. One Opponent, Season Most Pinch-Hit Base Hits, Game 0 4x, last: Detroit, 2014 Sept. 2, 2016 vs. Arizona Most Home Runs, Game Most Pinch-Hit Base Hits, Consecutive At-Bats 7 2x, last: May 31, 2016 vs. Cincinnati 5 2x, last: Aug. 5-8, 2004 Most Games, Consecutive, Hitting a Home Run Most Pinch-Hit Home Runs, Season 17 2x, last: June 6-23, 1996 (36 home runs) 2x (1995, 2004) Most Games, Consecutive, Without Hitting a HR 11 7 2x, last: July 28-Aug. 3, 2014

Most Games, Consecutive, Without HR at Home Most Pinch-Hit Home Runs, Game 2 May 6, 1995 vs. Los Angeles-NL 6 June 16-29, 2004 HITS Most Home Runs, Inning Most Hits, Season 4 June 6, 1999 vs. Milwaukee (7th) Most Grand Slams, Season Most Hits, Game 8 2x (2007, 2012) Sept. 25, 2011 at Houston Most Pinch-Hit Grand Slams, Season 25 Most Hits, Victory, Home 2 2x (1993, 1998) May 3, 2000 vs. Montreal 24 Most Hits, Victory, Road **RUNS BATTED IN** 25 Sept. 25, 2011 at Houston Most RBI, Season Most Hits, Defeat, Home
21 May 14, 1998 vs. Chicago-NL 909 Most RBI, Game Sept. 20, 2005 vs. San Diego Sept. 18, 2006 vs. San Francisco Most Hits, Defeat, Road 18 June 12, 1997 at Seattle 20



40

Most Hits, Two Consecutive Games

June 17-18, 2000

Players with 4 or More RBI, Game

2x, last: Aug. 16, 2017 vs. ATL

SACRIFICE HITS & FLIES

Most Sacrifice Hits, Season

119 2006

Most Sacrifice Flies, Season

75 2000 (NL record)

Most Sacrifice Flies, Game

5 June 7, 2006 vs. Pittsburgh (NL Record)

HIT BY PITCH

Most Hit by Pitch, Season

82 1996

Most Hit by Pitch, Game

4 3x, last: April 13, 2008 at Arizona

WALKS

Most Walks Drawn, Season

660 2009

Most Walks Drawn, Game

16 July 16, 1994 vs. St. Louis

Most Intentional Walks Drawn, Season

2x last: 2006 64

STRIKEOUTS

Most Strikeouts, Season

1.408 2017

Most Strikeouts, Three-Game Series

42 May 20-22, 2003 at Los Angeles-NL

Most Strikeouts, 9-inning Game

18 May 15, 2015 at Los Angeles-NL

Most Strikeouts, Extra-inning Game

20 April 17, 2008 at San Diego (22 innings)

STOLEN BASES

Most Stolen Bases, Season

201 1996

Most Stolen Bases, Game

10 June 30, 1996 vs. Los Angeles-NL

Most Stolen Bases, Inning

4x, last: April 21, 2012 at Milwaukee (6th)

CAUGHT STEALING

Most Caught Stealing, Season

90 1993

Most Caught Stealing, Game

May 20, 1993 at San Diego

TEAM PITCHING

PITCHERS USED Most Pitchers, Season

30 2015

Fewest Pitchers, Season

18 1994

Most Pitchers, Game

Sept. 15, 2015 at Los Angeles-NL (16 innings) 13

EARNED RUN AVERAGE

Lowest Earned Run Average, Season

2010

Highest Earned Run Average, Season 6.01 1999

COMPLETE GAMES

Most Complete Games, Season

12 1999

Most Complete Games, Consecutive

2 3x, last: June 30-July 1, 2009, Jason Marquis and Jason Hammel

Fewest Complete Games, Season

0 2012

Most Incomplete Games, Consecutive, Season

162 April 6-Oct. 3, 2012 (NL record)

Most Incomplete Games, Consecutive, Overall

299 Aug. 12, 2011-July 12, 2013 (NL record)

SHUTOUTS

Most Shutouts, Season

2010 12

Most Complete-Game Shutouts, Season

2x, last: 2006

Most Shutouts, Consecutive

3x, last: June 19-20, 2006

HITS

Most Hits Allowed, Season

1,700 1999

Most Hits Allowed, Game

May 19, 1999 vs. Cincinnati 28

Fewest Hits Allowed, Game

0 April 17, 2010 at Atlanta

Most Hits Allowed, Inning

10 Sept. 12, 2004 vs. San Diego (9th)

RUNS

Most Runs Allowed, Season

1,028 1999

Fewest Runs Allowed, Season

638 1994 (117-game season)

715 2009

Most Runs Allowed, Game

26 Aug. 18, 1995 vs. Chicago-NL

Most Runs Allowed, Inning

Sept. 12, 2004 vs. San Diego (9th)

EARNED RUNS

Most Earned Runs Allowed, Season 955 1999

Fewest Earned Runs Allowed, Season

590 1994 (117-game season)

663 2010

Most Earned Runs Allowed, Game

26 Aug. 18, 1995 vs. Chicago-NL

Most Earned Runs Allowed, Inning

12 Sept. 12, 2004 vs. San Diego (9th)

SCORELESS INNINGS

Most Scoreless Innings, Consecutive 25.0 June 18-21, 2006

Most Scoreless Innings, Consecutive, vs. One Club 27.0 vs. Pittsburgh, Aug. 5, 2001-May 2, 2002

Most Scoreless Innings, Consecutive, by Bullpen May 27-June 2, 2010 20.1

HOME RUNS

Most Home Runs Allowed, Season

239 2001

Fewest Home Runs Allowed, Season

120 1994 (117-game season) 2013 (full season) 136

Most Home Runs Allowed, Game 7 July 2, 2002 vs. San Francisco

Most Home Runs Allowed, Consecutive Batters

3 5x, last: Sept. 10, 2011 vs. Cincinnati (5th)

Most Home Runs Allowed, Inning

4 2x, last: Sept. 18, 2011 vs. SF (4th) Most Home Runs Allowed, Calendar Month

56 2x, July, 1999 & Aug. 2002

Consecutive Games, Not Allowing a Home Run

5x, last: May 18-24, 2013 6 Consecutive Games, Not Allowing HR at Home

7 April 17-May 2, 2002

Most Grand Slams Allowed, Season

2003

HIT BATSMEN

Most Hit Batsmen, Season

84 2x (2003, 2005)

Fewest Hit Batsmen, Season 40 2013

Most Hit Batsmen, Game

4 4x, last: July 21, 2017 vs. Pittsburgh Most Hit Batsmen, Inning

2x, last: June 22, 2004 at Milwaukee (7th)

WALKS

Most Walks Issued, Season

737 1999 (NL record)

Most Walks Issued, Game 12 8x. last: Sept. 22, 1999 vs. Arizona Most Intentional Walks Issued, Season 84 2004

Most Intentional Walks Issued, Game

2x, last: Sept. 2, 2000 vs. Milwaukee

STRIKEOUTS

Most Strikeouts, Season 1,270 2017 Most Strikeouts, Game (9.0 innings) 17 June 18, 2015 vs. Houston Most Strikeouts, Consecutive 6 Sept. 17, 2016 vs. San Diego

Most Strikeouts, Inning

3x, last: Sept. 17, 2016 vs. San Diego

WILD PITCHES

Most Wild Pitches, Season 94 2012

Most Wild Pitches, Game

5 2x, last: June 25, 2017 vs. Los Angeles-NL Most Wild Pitches, Inning 3x, last: Aug. 23, 2015 vs. New York-NL (2nd)

BALKS

Most Balks, Season 22 1993 Most Balks, Game

2 7x, last: April 14, 2017 vs. San Francisco

PICKOFFS

Most Pickoffs, Season 28 1993

RELIEF PITCHING

Most Relief Appearances, Season 2015 584

Most Relief Appearances, Game

12 Sept. 15, 2015 at Los Angeles-NL (16 innings) Most Relief Wins, Season

36 2000 (led league)

Most Relief Losses, Season 39 2004 (tied, NL record)

Lowest Relief ERA, Season

3.65 1998

Most Relief Innings Pitched, Season 657.0 2012 (ML record)

Most Relief Innings Pitched, Game

15.0 April 17, 2008 (22 innings)

Most Relief Scoreless Innings, Consecutive, Game

11.1 Sept. 16, 2006 at Arizona (16 innings)

Most Relief Strikeouts, Season

589 2012

Most Relief Strikeouts, Game

12 Aug. 15, 2006 vs. Arizona (18 innings)

SAVES

Most Saves, Season 2017 47 Fewest Saves, Season 24 2014 Most Blown Saves, Season 34 2004 (ML record)

Best Save Percentage, Season 77.0 2017 (47 / 61)

TEAM FIELDING

FIELDING PERCENTAGE

Highest Fielding Percentage, Season 2007 (NL record)

ERRORS

Most Errors, Season 167 1993 Fewest Errors, Season 68 2007

Most Errors, Game

June 4, 1996 at Houston

Most Errors, Game, Both Clubs

8 3x, last: Sept. 8, 2006 vs. Washington

Most Games, Consecutive, One or More Errors

June 18-27, 1996

Most Games, Consecutive, No Errors

13 June 12-24, 1998

Most Errors, Inning 3 14x, last: May 1, 2015 at San Diego (4th)

Most Innings, Consecutive, No Errors

128 June 12-25, 1998

OUTFIELD ASSISTS

Most Outfield Assists, Season

48 1999

Most Outfield Assists, Game

3 4x, last: June 23, 2007 at Toronto

DOUBLE PLAYS

Most Double Plays, Season 202 1997

Most Double Plays, Game

6 June 5, 1997 vs. San Diego (11 innings)

Most Double Plays, 9-Inning Game

5x, last: May 23, 2010 at Kansas City

Most Games, Consecutive, One or More Double Plays 14 Aug. 30-Sept. 14, 1999 Most Double Plays, Game, Both Clubs

8 June 5, 1997 vs. San Diego (11 innings)

PASSED BALLS

Most Passed Balls, Season 22 2012

Most Passed Balls, Game

Sept. 9, 2012 at Philadelphia 4

INDIVIDUAL BATTING

MAJOR LEAGUE SERVICE

Most Major League Service, Position Player Todd Helton, 1997-2013 16.059

GAMES PLAYED

Most Games Played, Career

2,247 Todd Helton, 1997-2013 Most Games Played, Consecutive

307 Vinny Castilla, June 26, 1997-June 14, 1999

Most Games Played, Season

162 3x, last: Neifi Perez, 2000

Most Games Started, Career (including DH) 2,134 Todd Helton, 1997-2013

Most Games Started, Consecutive

282 Vinny Castilla, Mar. 31, 1998-June 14, 1999

Most Games Started, Season

162 Vinny Castilla, 1998

BATTING AVERAGE

Highest Batting Average, Career (min. 1,000 PA) .334 Larry Walker, 1995-2004

Highest Batting Average, Season

Larry Walker, 1999 (led league)

Highest Batting Average, Month (min. 50 PA)

.528 Larry Walker, September, 1998

SLUGGING PERCENTAGE

Highest Slugging Pct., Career (min 1,000 PA) .618 Larry Walker, 1995-2004

Highest Slugging Percentage, Season .720 Larry Walker, 1997 (led league)

ON-BASE PERCENTAGE

Highest On-Base Pct, Career (min 1,000 PA)

Larry Walker, 1995-2004

Highest On-Base Percentage, Season

.469 Todd Helton, 2004

PLATE APPEARANCES

Most Plate Appearances, Career

9,453 Todd Helton, 1997-2013 Most Plate Appearances, Season

732 Neifi Perez, 1999

Most Plate Appearances, Game

Helton, Taveras, Tulowitzki

April 17, 2008 at San Diego (22 inn.)

REACHING BASE SAFELY

Most Times Reaching Base, Career (H+BB+HP)

3,911 Todd Helton, 1997-2013

Most Times Reaching Base, Season

323 Todd Helton, 2000

Consecutive Game On-Base Streak, Season Michael Cuddyer, April 23-June 30, 2013

Consecutive Game On-Base Streak, Home, Season

45 Andres Galarraga, June 7-Sept. 12, 1996

Consecutive Game On-Base Streak, Road, Season 37 Larry Walker, April 2-June 25, 1997

Reaching Base Safely in Every PA, Game
7 Todd Helton, April 8, 2003 vs. St. Louis (13 inn.)

Most PA, Consecutive, Reaching Base Safely

Eric Young, Sept. 19-24, 1993 12

AT-BATS

Most At-Bats, Career

Todd Helton, 1997-2013 7.962

Most At-Bats, Season

690 Neifi Perez, 1999

Most At-Bats, Game

10 Willy Taveras, April 17, 2008 at San Diego

RUNS SCORED

Most Runs Scored, Career

1,401 Todd Helton, 1997-2013

Most Runs Scored, Season

Larry Walker, 1997 143 Most Runs Scored, Game

5 4x, last: Larry Walker, Sept. 24, 2001 vs. San Diego

Most Runs Scored, Inning

34x, last: Nolan Arenado, Carlos González, Gerardo 2 Parra, Mark Reynolds, Trevor Story; May 5, 2016 at San Francisco (5th)

BASE HITS

Most Hits, Rockies Uniform

2519 Todd Helton, 1997-2013

Most Hits, Season

219 Dante Bichette, 1998

Most Hits, Game

2x, last: Charlie Blackmon, April 4, 2014 vs. Arizona 6

Most Hits, Two Consecutive Games

2x, last: Charlie Blackmon, April 4-5, 2014

Most Hits, Not Making an Out / Consecutive PA Andres Galarraga, June 13-15, 1993

Most Games, Five or More Hits, Career

Carlos González, 2008-17

Most Games, Four or More Hits, Career

38 Todd Helton, 1997-2013

Most Hits, Inning

2 66x, last: Carlos González, July 23, 2017 vs. PIT (6th)

Most Hits, Calendar Month

50 Todd Helton, August, 2000

Most Hits Before All-Star Break

125 Todd Helton, 2003

Most Hits After All-Star Break

105 Dante Bichette, 1995

HITTING STREAKS

Longest Consecutive Game Hitting Streak Nolan Arenado, April 9-May 8, 2014

Longest Home Hitting Streak

30 Larry Walker, May 18-July 21, 2002

Longest Road Hitting Streak 21

Vinny Castilla, July 17-Sept. 1, 1997

Most Games, Consecutive, One or More Hits vs. Opponent Todd Helton vs. San Diego,

June 2, 2004-Sept. 6, 2005

EXTRA-BASE HITS

Most Extra-Base Hits, Career

998 Todd Helton, 1997-2013 Most Extra-Base Hits, Season 105 Todd Helton, 2001

Most Extra-Base Hits, Game

7x, last: Corey Dickerson, May 10, 2014 at Cincinnati

Most Extra-Base Hits, Consecutive PA 6 Larry Walker, May 21-22, 1996 (NL record)

Most Extra-Base Hits, Inning 2 6x, last: Mark Reynolds, April 14, 2016 vs. San Francisco

MULTI-HIT GAMES

Most Multi-Hit Games, Career

710 Todd Helton, 1997-2013

Most Multi-Hit Games, Season

68 Charlie Blackmon, 2017

Most Multi-Hit Games, Consecutive

8 Andres Galarraga, July 23-29, 1996

TOTAL BASES

Most Total Bases, Career

4,292 Todd Helton, 1997-2013

Most Total Bases, Season

409 Larry Walker, 1997

Most Total Bases, Game

14 3x, last: Nolan Arenado, July 19, 2017 vs. San Diego

Most Total Bases, Inning

4x, last: Cory Sullivan, April 9, 2006 at San Diego (5th) 6

SINGLES

Most Singles, Career

1,521 Todd Helton, 1997-2013

Most Singles, Season 163 Juan Pierre, 2001

Most Singles, Game

7x, last: Charlie Blackmon, July 12, 2014 vs. Minnesota

DOUBLES

Most Doubles, Career

592 Todd Helton, 1997-2013

Most Doubles, Season

59 Todd Helton, 2000 (led NL)

Most Doubles, Game

4 Jeff Baker, May 30, 2008 at Chicago-NL

TRIPLES

Most Triples, Career

52 Dexter Fowler 2008-2013

Most Triples, Season Dexter Fowler, 2011 15

Most Triples, Game

22x, last: Trevor Story, April 13, 2016 vs. San Francisco

HOME RUNS

Most Home Runs, Career

369 Todd Helton, 1997-2013

Most Home Runs, Season

49 2x, last: Todd Helton, 2001

Most Home Runs, Two Consecutive Seasons 91 Todd Helton, 2000-01

Most Home Runs, Season, Home

32 Andres Galarraga, 1996 Most Home Runs, Season, Road

29 Larry Walker, 1997

Most Home Runs, Season, vs. One Opponent

10 Nolan Arenado vs. San Francisco, 2015

Most Home Runs, Season, Switch-Hitter 13 2x. last: Dexter Fowler, 2012

Most Seasons, 30 Or More Home Runs

Todd Helton, 1999-2004

Vinny Castilla, 1995-99, 2004 Most Home Runs, Calendar Month

15 Troy Tulowitzki, September 2010

Most Home Runs, April

2x, last: Larry Walker, 2001

Most Home Runs, May

11 Todd Helton, 2002

Most Home Runs, June

12 2x, last: Nolan Arenado, 2015

Most Home Runs, July 12 Vinny Castilla, 1998

Most Home Runs, August

2x, last: Andres Galarraga, 1996 12

Most Home Runs, September

15 Troy Tulowitzki, 2010

Most Home Runs, Before All-Star Break

27 Larry Walker, 2001

Most Home Runs, After All-Star Break

27 2x, last: Carlos González, 2015

Most Home Runs, Game

3 I6x, last: Nolan Arenado, July 19, 2017 vs. SD

Most Home Runs, Leadoff Game, Career

28 Charlie Blackmon, 2011-2017

Most Home Runs, Leadoff Game, Season

10 Charlie Blackmon, 2016

Most Games, Two or More Home Runs, Career

28 Todd Helton, 1997-2013

Most Games, Two or More Home Runs, Season 8 3x, Todd Helton, 2000

Most Home Runs, Consecutive At Bats

4 Carlos González, May 30-31, 2012

Most Home Runs, Consecutive Plate Appearances Carlos González, May 30-31, 2012

Most Games, Consecutive, One or More HR

6 Nolan Arenado, Sept. 1-5, 2015

Most Games, Consecutive, One or More HR, Home 3x, last: Nolan Arenado, Sept. 1-5, 2015

Most Games, Consecutive, One or More HR, Road

10x, last: Troy Tulowitzki, April 11-14, 2011

Most Home Runs, Two Consecutive Games

6x, last: Nolan Arenado, July 19-21, 2017 vs. San Diego / Pittsburgh

Most Consecutive Team Home Runs Hit by One Player 6 2x, last: Preston Wilson, May 3-13, 2003

Most Players, 2 or More Home Runs, Game

Aug. 14, 1999 vs. Montreal (tied NL record) 3

Home Run, Both Sides Of The Plate, Same Game ı 2x, last: Dexter Fowler, Sept. 5, 2011 vs.

Arizona Longest Home Run, Rockie

Andres Galarraga, May 31, 1997 at Florida 529'

Longest Home Run, Rockie, Coors Field

Larry Walker, Aug. 31, 1997 vs. Oakland

GRAND SLAMS

Most Grand Slams, Career

Todd Helton, 1997-2012

Most Grand Slams, Season

16x, last: Carlos González, 2016

RUNS BATTED IN

Most RBI, Career

1,406 Todd Helton, 1997-2013

Most RBI, Season

150 Andres Galarraga, 1995

Most Seasons, 100 Or More RBI, Career

Todd Helton, 1999-2003 Vinny Castilla, 1996-99, 2004

Larry Walker, 1995, 1997, 1999, 2001-02

Dante Bichette, 1995-99

Most RBI, Calendar Month 40

Troy Tulowitzki, September, 2010 Most RBI, April

2x, last: Larry Walker, 2001 30

Most RBI, May

36 Todd Helton, 2001 Most RBI, June

39

Dante Bichette, 1996

Most RBI, July 35

Dante Bichette, 1995

Most RBI, August

36 Nolan Arenado, 2016

Most RBI, September (excluding October) 40 Troy Tulowitzki, 2010

Most RBI, Before the All-Star Break Preston Wilson, 2003 91

Most RBI, After the All-Star Break

80 Dante Bichette, 1995

Most RBI, Game

8 4x, Matt Holliday, Sept. 20, 2005 vs. San Diego

Most RBI, Two Consecutive Games

2x, last: Carlos González, Sept. 2-3, 2015

Most Games, Consecutive, One or More RBI

11 Carlos González, Aug. 15-27, 2011

Most RBI, Inning

2x, last: Justin Morneau, Sept. 17, 2014 5

vs. Los Ángeles-NL (1st)

Most RBI, Without A Hit, Game

Ben Petrick (0-for-3), Sept. 20, 2000 vs. San Diego

MULTI-RBI GAMES

Most Multi-RBI Games, Career

334 Todd Helton, 1997-2013

Most Multi-RBI Games, Season

44 Todd Helton, 2000

Most Multi-RBI Games, Consecutive

5 2x, last: Charlie Blackmon, April 21-25, 2017

SACRIFICE HITS

Most Sacrifice Hits, Career

67 Aaron Cook, 2002-2011

Most Sacrifice Hits, Season

24 Royce Clayton, 2004

Most Sacrifice Hits, Game

4 Cory Sullivan, June 14, 2006 at Washington

SACRIFICE FLIES

Most Sacrifice Flies, Career

93 Todd Helton, 1997-2013

Most Sacrifice Flies, Season

12 Jeff Cirillo, 2000

Most Sacrifice Flies, Game

10x, last: Justin Morneau, June 10, 2014 vs. Atlanta

WALKS

Most Walks, Career

Todd Helton, 1997-2013 1 335

Most Walks, Season

127 Todd Helton, 2004

Most Walks, Game 5 Todd Helton, April 29, 2007 vs. Atlanta

Most Games, Consecutive, One or More Walk

Ш Walt Weiss, Aug. 31-Sept. 19, 1997

INTENTIONAL WALKS

Most Intentional Walks, Career

185 Todd Helton, 1997-2013 Most Intentional Walks, Season

22 Todd Helton, 2x: 2000, 2005

Most Intentional Walks, Game 3 Andres Galarraga, April 30, 1993 at Florida

HIT BY PITCH

Most Hit by Pitch, Career

98 Larry Walker, 1995-2004

Most Hit by Pitch, Season

21 Eric Young, 1996

Most Hit by Pitch, Game 2 18x, last: Jonathan Lucroy, Aug. 11, 2017 at Miami

Most Hit by Pitch, Inning

2 Andres Galarraga, July 12, 1996 vs. San Diego (7th)

STRIKEOUTS

Most Strikeouts, Career

1,175 Todd Helton, 1997-2013

Most Strikeouts, Season

191 Trevor Story, 2017

Fewest Strikeouts, Season (qualifiers)

29 Juan Pierre, 2001 Highest PA/SO Ratio, Season (qualifiers)

23.55 Juan Pierre, 2001

Most Strikeouts, Game 2x, last: Carlos González, July 18, 2014 at Pittsburgh

GROUNDED INTO DOUBLE PLAYS

Most Double Plays Grounded Into, Career Todd Helton, 1997-2013 186

Most Double Plays Grounded Into, Season

27 2x, last: Jay Payton, 2003 Fewest GDP, Season (qualifiers)

2 2x, last: Charlie Blackmon, 2016

Highest AB/GIDP Ratio, Season (qualifiers) 289.0 Charlie Blackmon, 2016

Most Double Plays Grounded Into, Game

3 4x, last: Jason Giambi, June 15, 2012 at Detroit

RISP BATTING

Highest Average w/RISP, Season .422 Andres Galarraga, 1993

Most Hits w/RISP, Season 78 Andres Galarraga, 1996

Most At-Bats w/RISP, Season

207 Preston Wilson, 2003

STOLEN BASES

Most Stolen Bases, Career 180 Eric Young, 1993-97

Most Stolen Bases, Season 68

Willy Taveras, 2008 Most Stolen Bases, Consecutive Attempts

19 Willy Taveras, May 28-Aug. I, 2007

Most Stolen Bases, Game

Eric Young, June 30, 1996 vs. Los Angeles-NL 6

Most Stolen Bases, Inning

3 Eric Young, June 30, 1996 vs. Los Angeles-NL (3rd) Most Games, Consecutive, One or More SB

5 3x, last: Charlie Blackmon, June 11-15, 2011

CAUGHT STEALING

Most Caught Stealing, Career

69 Eric Young, 1993-97

Most Caught Stealing, Season

19 Eric Young, 2x: 1993, 1996

Most Caught Stealing, Game 3 Eric Young, May I, 1993 at Florida (II inn.)

Most Caught Stealing, Inning

2 2x, last: Larry Walker, April 30, 1998 at New York-NL (8th)

PINCH-HITTING

Most Pinch-Hit Appearances, Rockies Uniform 336 John Vander Wal, 1994-98

Most Pinch-Hit Appearances, Season

John Vander Wal, 1995 85

Most Pinch-Hit Base Hits, Rockies Uniform

79 John Vander Wal, 1994-98

Most Pinch-Hit Base Hits, Season

28 John Vander Wal, 1995 (ML record)

Most Pinch-Hit Base Hits, Consecutive At-Bats

2x, last: Ryan Spilborghs, Sept. 6-21, 2010

Highest Pinch-Hit Avg, Career (min. 75 AB)

.336 Seth Smith, 2007-11

Highest Pinch-Hit Avg, Season (min. 25 AB) .472 Seth Smith, 2009

Most Pinch-Hit Home Runs, Career John Vander Wal, 1994-98 12

Most Pinch-Hit Home Runs, Season

5 Mark Sweeney, 2004

Most Pinch-Hit RBI, Career

John Vander Wal, 1994-98 57

Most Pinch-Hit RBI, Season

23 Mark Sweeney, 2004

PITCHER BATTING

Highest Batting Avg, Season (min. 30 AB)

.344 Mike Hampton, 2002

Most Hits, Season

23 Mike Hampton, 2001

Most Hits, Game

John Thomson, June 1, 1997 at Florida

Most Home Runs, Career

10 Mike Hampton, 2001-02

Most Home Runs, Season

Mike Hampton, 2001 (tied NL record)

Most Home Runs, Game

2 Mike Hampton, June 5, 2001 vs. Houston

Most Runs Batted In, Season

16 Mike Hampton, 2001

Most Runs Batted In, Game 4 2x, last: Denny Neagle, Sept. 29, 2001 vs. Milwaukee

Most Total Bases, Game

8 Mike Hampton, June 5, 2001 vs. Houston

ROOKIE BATTING

Highest Batting Average (min. 400 AB)

.315 Todd Helton, 1998

Highest Slugging Percentage (min. 400 AB) .530 Todd Helton, 1998

Highest On-Base Percentage (min. 400 AB)

.380 Todd Helton, 1998

Most Games, Season

155 Troy Tulowitzki, 2007

Most At-Bats, Season

609 Troy Tulowitzki, 2007

Most Runs, Season

104 Troy Tulowitzki, 2007 Most Runs, Game

4 7x last: Trevor Story, June 26, 2016 vs. Arizona

Most Hits, Season 177 Troy Tulowitzki, 2007

Most Hits, Game

5 3x, last: Jose Ortiz, Aug. 10, 2001 at Cincinnati

Most Games, Consecutive, One or More Hits

17 David Dahl, July 25-Aug. 11, 2016

Most Home Runs, Season

28 Wilin Rosario, 2012

Most Home Runs, Game

3 Jose Ortiz, Aug. 17, 2001 vs. Florida

Most Runs Batted In, Season

99 Troy Tulowitzki, 2007

Most Runs Batted In, Game

6 3x, last: Jeff Baker, Sept. 18, 2006 vs. San Francisco

INDIVIDUAL PITCHING

MAJOR LEAGUE SERVICE

Most Major League Service, Pitcher

9.020 Aaron Cook, 2002-11

GAMES

Most Appearances, Career

461 Steve Reed, 1993-97, 2003-04

Most Appearances, Season 80 Matt Belisle, 2012

Most Appearances, Calendar Month

Mike Muñoz, June, 1994

GAMES STARTED

Most Games Started, Career

206 Aaron Cook, 2002-11

Most Games Started, Season

35 2x, last: Darryl Kile, 1998 Most Games Started, Calendar Month

5x, last: Alex White, August 2012

GAMES FINISHED

Most Games Finished, Career

243 Brian Fuentes, 2002-08 Most Games Finished, Season

Jose Jiménez, 2002 (led NL)

COMPLETE GAMES

Most Complete Games, Career

14 Pedro Astacio, 1997-2001

Most Complete Games, Season Pedro Astacio, 1999

Most Complete Games, Consecutive Starts

2 3x, last: Brian Bohanon, Aug. 28-Sept. 4, 1999

Low-Hit Complete Game

0 Ubaldo Jiménez, April 17, 2010 at Atlanta

Fewest Baserunners, Complete Game

3x, last: Chad Bettis, Sept. 5, 2016 vs. San Francisco

SHUTOUTS

Most Shutouts, Career

3 Jason Jennings

3 Ubaldo Jiménez

Most Shutouts, Season 2 3x, last: Ubaldo Jiménez, 2010

Fewest Hits Allowed, Shutout

Ubaldo Jiménez, April 17, 2010 at Atlanta

SAVES

Most Saves, Career

115 Brian Fuentes, 2002-08

Most Saves, Season

41 2x, last: Greg Holland, 2017

Most Saves, Season, Home

23 Jose Jiménez, 2002

Most Saves, Season, Road

24 Greg Holland, 2017

Most Saves, Calendar Month

11 3x, last: Greg Holland, April 2017 Most Saves, Before All-Star Break

28 Greg Holland, 2017

Most Saves, After All-Star Break 19 Brian Fuentes, 2005

Most Appearances, Consecutive, Earning a Save 10 Greg Holland, April 28-May 21, 2017

Most Save Situations Converted, Consecutive

26 Huston Street, June 8-September 27, 2009

Most Save Situations Converted, Consecutive, Season 26 Huston Street, June 8-September 27, 2009

Most Blown Saves, Season

2x, last: Manuel Corpas, 2008

EARNED RUN AVERAGE

Lowest ERA, Career (min. 300.0 IP)

3 38 Brian Fuentes, 2002-2008

Lowest ERA, Season (qualifiers) 2.88 Ubaldo Jiménez, 2010

Lowest ERA, Calendar Month (25.0 IP)

0.78 Úbaldo Jiménez, May, 2010

WINNING PERCENTAGE

Highest Winning Pct, Career (min. 30 decisions) .639 Darren Holmes (23-13), 1993-97

Highest Winning Pct, Season, Starter

833 Marvin Freeman (10-2), 1994

.733 Denny Stark (11-4), 2002 (full season)

WINNING DECISIONS

Most Wins, Career

86 Jorge De La Rosa, 2008-16

Most Wins, Season

19 Ubaldo Jiménez, 2010 Most Wins, Season, Relief

11 Gabe White, 2000

Most Wins, Consecutive Decisions, Overall

3x, last: Rex Brothers, May 15-June 9, 2012

Most Wins, Consecutive Decisions, Starter Ubaldo Jiménez, May 15-July 8, 2010

Most Wins, Consecutive Decisions, Reliever

Rex Brothers, May 15-June 9, 2012

Most Wins, Consecutive Starts

2x, last: Ubaldo Jiménez, May 15-June 17, 2010

Most Wins, Consecutive Starts At Home

7 Jorge De La Rosa, June 21-Aug. 22, 2009

Best Start To A Season, Starter

6-0 Ubaldo Jiménez, 2010

LOSING DECISIONS

Most Losses, Career

68 Aaron Cook, 2002-11

Most Losses, Season

17 Darryl Kile, 1998 Most Relief Losses, Season

10 Jose Jiménez, 2002

Most Losses, Consecutive Decisions

I 2 Jose Jiménez, July I, 2002–July 30, 2003

Most Losses, Consecutive Starts

8 John Thomson, Sept. 19, 1999-Aug. 8, 2001

Worst Start To A Season, Starter

4x, last: Yohan Flande, June 30-Sept. 24, 2014 0-6

INNINGS PITCHED

Most Innings Pitched, Career

1312.1 Aaron Cook, 2002-11

Most Innings Pitched, Season

232.0 Pedro Astacio, 1999

Most Innings Pitched, Season, Reliever

Curtis Leskanic, 1995 98.0

Most Innings Pitched, Game, Starter
10.0 Darryl Kile, Sept. 20, 1998 at San Diego Most

Innings Pitched, Game, Reliever

Bruce Ruffin, July 28, 1993 vs. Atlanta 6.1

RUNS

Most Runs Allowed, Career

708 Aaron Cook, 2002-11

Most Runs Allowed, Season

160 Pedro Astacio, 1998

Most Runs Allowed, Game

Shawn Chacon, June 7, 2003 vs. Kansas City (I) 12

EARNED RUNS

Most Earned Runs Allowed, Career

660 Aaron Cook, 2002-2011

Most Earned Runs Allowed, Season

145 Pedro Astacio, 1998

Most Earned Runs Runs Allowed, Game

Shawn Chacon, June 7, 2003 vs. Kansas City (1)

SCORELESS INNINGS

Most Scoreless Innings, Consecutive, Starter

33.0 Ubaldo Jiménez, May 15-June 6, 2010

Most Scoreless Innings, Consecutive, Reliever 37.1 Adam Ottavino, Sept. 7, 2014-Aug. 27, 2016

HITS ALLOWED

Most Hits Allowed, Career

1,519 Aaron Cook, 2002-11

Most Hits Allowed, Season

258 Pedro Astacio, 1999

Most Hits Allowed, Game

15 2x, last: Jamey Wright, June 27, 2005 vs. Houston

Fewest Hits Allowed, Complete Game

0 Ubaldo Jiménez, April 17, 2010 at Atlanta

HITLESS INNINGS

Most Hitless Innings, Consecutive 11.0

Tim Harikkala, April 20-May 11, 2004

Outs Before Allowing a Hit, Non-No-Hitter

Kyle Freeland, July 9, 2017 vs. Chicago-AL

BATTERS RETIRED

Most Batters Retired, Consecutive, Season

27 Rafael Betancourt, Aug. 27-Sept. 28, 2011

Most Batters Retired, Consecutive, Game

19 Jason Marquis, June 30, 2009 at Los Angeles-NL

HOME RUNS

Most Home Runs Allowed, Career

139 Pedro Astacio, 1997-2001

Most Home Runs Allowed, Season 39

Pedro Astacio, 1998 Most Home Runs Allowed, Game

5 3x, last: Alex White, Sept. 10, 2011 vs. Cincinnati

Most Home Runs Allowed, Inning

3 19x, last: Scott Oberg, April 19, 2015 at Los Angeles-NL (6th)

WALKS

Most Walks Issued, Career

481 Jorge De La Rosa, 2008-16

Most Walks Issued, Season

109 Darryl Kile, 1999

Fewest Walks Issued, Season (qualifiers)

Jason Hammel, 2009 42

Most Walks Issued, Game

10 Jason Jennings, Sept. 8, 2002 vs. San Diego

HIT BATSMEN

Most Hit Batsmen, Career

58 Pedro Astacio, 1997-2001

Most Hit Batsmen, Season

17 Pedro Astacio, 1998 Most Hit Batsmen, Game

4 Pedro Astacio, April 22, 2001 at Arizona

(tied ML record)



STRIKEOUTS

Most Strikeouts, Career

985 Jorge De La Rosa, 2008-16

Most Strikeouts, Season

214 Ubaldo Jiménez, 2010

Most Strikeouts, Season, Left-Hander

193 Jorge De La Rosa, 2009

Most Strikeouts, Season, Reliever

107 Curtis Leskanic, 1995

Most Strikeouts, Game, Starter

Jon Gray, Sept. 17, 2016 vs. San Diego 16

Most Strikeouts, Consecutive Starts

26 Jon Gray, Sept. 17-23, 2016

Most Strikeouts, Game, Reliever

Bruce Ruffin, Sept. 14, 1993 (1) vs. Houston

Most Strikeouts, Consecutive Batters Faced 8 Justin Miller, Sept. 7-11, 2015

Most Strikeouts, Inning

2x, last: Jon Gray, Sept. 17, 2016 vs. San Diego

Most Strikeouts, Consecutive, Start Of Game

2x, last: Jon Gray, June 5, 2016 at San Diego

WILD PITCHES

Most Wild Pitches, Career

70 Jorge De La Rosa, 2008-16

Most Wild Pitches, Season

16 Ubaldo Jiménez, 2x, 2008 and 2010

Most Wild Pitches, Game

2x, last: Adam Ottavino, June 25, 2017 at Los Angeles-NL

BALKS

Most Balks, Career

II Armando Reynoso, 1993-96

Most Balks, Season

Armando Reynoso, 1993 6

PICKOFFS

Most Pickoffs, Career (including caught stealings)

Jamey Wright, 1996-99, 2004-05

Most Pickoffs, Season (including caught stealings) 8 3x, last: Jamey Wright, 1998

Most Pickoffs, Game

10x, last: Tyler Chatwood, April 5, 2017 at Milwaukee

NUMBER OF PITCHES

Most Pitches Thrown, Career

19,636 Aaron Cook, 2002-11

Most Pitches Thrown, Season

3,675 Darryl Kile, 1998

Most Pitches Thrown, Game

Pedro Astacio, June 6, 1999 vs. Milwaukee 153

INHERITED RUNNERS STRANDED

Pct. Inherited Runners Scored, Season (Min 20)

5.7 Justin Speier, 2002

PITCHING, ROOKIE SEASON

Most Appearances

75 Javier Lopez, 2003

Most Wins

16 Jason Jennings, 2002

Lowest ERA (min. 100 IP)

3 28 Jhoulys Chacin, 2010

Most Games Started 33 Jeff Francis, 2005

Most Complete Games

4 Armando Reynoso, 1993

Most Shutouts

5x, last: Jon Gray, Sept. 17, 2016 vs. San Diego

Most Saves

Carlos Estévez, 2016 11

Most Innings Pitched

189.0 Armando Reynoso, 1993

Most Strikeouts

185 Jon Gray, 2016

INDIVIDUAL FIELDING

FIELDING PERCENTAGE

Highest Fielding Pct. Career (min. 250 games)

IB: Todd Helton, 1997-2013

.991 2B: DJ LeMahieu, 2012-17 .973 3B: Jeff Cirillo, 2000-01

.985 SS: Troy Tulowitzki, 2006-2015

.995 C: Chris lannetta, 2006-11

.992 OF: Cory Sullivan, 2005-2008

1.000 P: Kevin Ritz, 1994-98 (min. 200 G / 50 GS)

Highest Fielding Pct., Season (qualifiers)

.999 IB: Todd Helton, 2007

.995 2B: Jamey Carroll, 2006

.987 3B: Vinny Castilla, 2004

.991 SS: Troy Tulowitzki, 2011

1.000 C: Chris lannetta, 2008

.996 OF: Carlos González, 2011

1.000 P: 20x, last: Tyler Chatwood, 2017

TOTAL CHANCES

Most Total Chances, Career

20.714 Todd Helton, 1997-2013

Most Total Chances, Season Andres Galarraga, 1996 1,658

Most Total Chances, Game

IB: 25, Todd Helton, April 17, 2008 at San Diego (22)

15, Eric Young, June 5, 1997 vs. San Diego (11) 2B:

3R. 11, Nolan Arenado, May 1, 2015 at San Diego

SS: 17, Juan Uribe, June 30, 2003 vs. Arizona (12)

OF: 10, Willy Taveras, April 17, 2008 at San Diego (22)

18, Yorvit Torrealba, April 17, 2008 C: at San Diego (22)

PUTOUTS

Most Putouts, Career

18,907 Todd Helton, 1997-2013

Most Putouts, Season 1.528

Andres Galarraga, 1996 Most Putouts, Game

IB: 25, Todd Helton, April 17, 2008 at San Diego (22)

9, Kazuo Matsui, June 25, 2007 vs. Chicago-NL 5, 3x, last: Nolan Arenado, May 25, 2015 at Cincinnati 2B: 3B:

8, 2x, last: Troy Tulowitzki, April 10, 2010 vs. San Diego SS:

OF: 10, Willy Taveras, April 17, 2008 at San Diego (22)

18, Yorvit Torrealba, April 17, 2008 C:

at San Diego (22)

ASSISTS

Most Assists, Career

3,208 Troy Tulowitzki, 2006-2015

Most Outfield Assists, Career

94 Larry Walker, 1995-2004

Most Assists, Season 561 Troy Tulowitzki, 2007

Most Outfield Assists, Season

17 Dante Bichette, 1999

Most Assists, Game

5, Todd Helton, 5x, last: June 20, 2012 at Philadelphia IB:

2B: 12, DJ LeMahieu, August 28, 2012 vs. Los Angeles-NL 3B: 9, Jeff Cirillo, July 23, 2001 vs. San Francisco

12, Juan Uribe, June 30, 2003 vs. Arizona (12) SS:

2, 27x, last: Gerardo Parra, Aug. 11, 2017 vs. Miami OF:

5, 3x, last: Wilin Rosario, Sept. 13, 2011 at Milwaukee C:

Most Outfield Assists, Inning

6x, last: Matt Holliday, April 21, 2007 vs. San Diego

ERRORS

Most Errors, Career

107 Vinny Castilla, 1993-99, 2004, 2006

Most Errors, Season

30 Walt Weiss, 1996

Most Errors, Game

3 5x, last: Jose Ortiz, Sept. 18, 2001 vs. Arizona Most Errorless Games, Consecutive, Non-Pitcher

158 Chris Iannetta, June 23, 2007-May 22, 2009

Most Errorless Games, Consecutive, Infielder Todd Helton, June 15, 2007-April 28, 2008

Most Errorless Games, Consecutive, Season 121 Charlie Blackmon, April 29-Sept. 15, 2015 Most Errorless Total Chances, Consecutive 1,191 Todd Helton, June 14, 2007-April 28, 2008

CATCHER CAUGHT STEALING

Highest Caught Stealing Pct., Career (min. 250 games) .306 Jeff Reed, 1996-99

Highest Caught Stealing Pct., Season (min. 80 games)

.489 Danny Ardoin, 2005

Most Runners Thrown Out, Season

37 Henry Blanco, 1999 (led league) Most Runners Thrown Out, Game

7x, last: Yorvit Torrealba, April 25, 2008 at Los Angeles-NL

Most Runners Thrown Out, Consecutive Steal Attempts 8 Joe Girardi, Sept. 9-18, 1993

OPPONENT RECORDS

INDIVIDUAL BATTING, OPPONENT

Most Hits, Game

2x, last: Paul Lo Duca, May 28, 2001 at Los Angeles-NL

Most Home Runs, Game

15x, last: A. McCutchen, April 26, 2016 vs. Pittsburgh 3

Most RBI, Game 9

Sammy Sosa, Aug. 10, 2002 vs. Chicago-NL James Loney, Sept. 28, 2006 vs. Los Angeles-NL

Most Hits, Season

Joe Panik, 2017 with San Francisco

Most Home Runs, Season

10 Barry Bonds, 2001 with San Francisco Reggie Sanders, 2001 with Arizona

Most RBI, Season

29 Phil Nevin, 2001 with San Diego

Highest Average, Season (min. 20 PA)

.600 Ryan Ludwick, 2008 with St. Louis (12-for-20)

Most Hits, Career

225 | leff Kent, 1993-2008

Most Home Runs, Career

54 Barry Bonds, 1993-2007

Most RBI, Career

142 Matt Kemp, 2006-2017

Highest Average, Career (min. 75 PA) .410 Robin Ventura (43-for-105)

INDIVIDUAL PITCHING, OPPONENT

Most Strikeouts, Game

Randy Johnson, April 21, 2002 at Arizona 17

Fewest Hits Allowed, Complete Game

Clayton Kershaw, June 18, 2014 at Los Angeles-NL Hideo Nomo, Sept. 17, 1996 vs. Los Angeles-NL Al Leiter, May 11, 1996 at Florida

Most Wins, Season

Brad Penny, 2006 with Los Angeles-NL (5-0)

Most Wins, Career

21 Clayton Kershaw, 2008-2017

Highest Win Pct., Career (100.0 IP)

Hideo Nomo, 1995-2004 (10-2) .833

Lowest ERA, Career (100.0 IP)

Randy Johnson, 1997-2009 (211.1 IP, 58 ER) 2.47

CLUB BATTING, OPPONENT

Most Singles, Game

18 2x, last: May 13, 2009 vs. Houston

Most Doubles, Game

5x, last: Aug. 22, 2015 vs. New York-NL

Most Triples, Game

Sept. 27, 2016 vs. San Francisco

Most Home Runs, Game

7 July 2, 2002 vs. San Francisco

Most Extra-Base Hits, Game

15 May 19, 1999 vs. Cincinnati Most Total Bases, Game

55 May 19, 1999 vs. Cincinnati

Most RBI, Game

Aug. 18, 1995 vs. Chicago-NL 26

Most Left on Base, Game

16 3x, last: July 29, 2014 at Chicago-NL Most Home Runs, Season, by One Opponent 32 4x, last: Arizona, 2005

CLUB PITCHING, OPPONENT

Most Scoreless Innings, Consecutive

30.0 St. Louis, Sept. 30-Oct. 3, 2010

Most Shutouts, Consecutive

14x, last: Aug. 11-12, 2015 at New York-NL

INDIVIDUAL & CLUB FIELDING, OPPONENT

Most Errors, Opponent, Game May 2, 2004 vs. Atlanta

Most Errors, Individual Opponent, Game

Mark DeRosa, May 2, 2004 vs. Atlanta

UBALDO'S NO-NO

On April 17, 2010 at Turner Field, Ubaldo Jiménez pitched the first no-hitter in Rockies history.

- liménez's line: 9.0 IP. 0 H. 0 ER. 6 BB. 7 SO. 31 batters faced.
- Jiménez threw the first no-hitter in Colorado's 2,703rd game.
- · Entering the game, four existing teams in MLB had not thrown a no-hitter: Colorado (est. 1993), Tampa Bay (est. 1998), San Diego (est. 1969) and New York-NL (est. 1962).
- Prior to this no-hitter, the deepest a Colorado pitcher had gone into a potential no-hitter was Jason Jennings, who went 6.2 innings without giving up a hit on Aug. 1, 2002 at Pittsburgh.
- Jiménez threw a career-high 128 pitches, one more than his previous high (127 pitches, June 12, 2009 vs. Seattle); he threw 72 strikes and his fastball averaged 96.8 mph.
- Jiménez faced 31 consecutive batters without allowing a hit.
- When he reached 83 pitches, liménez had thrown 42 balls and 41 strikes, but he did not walk any batters after the fifth inning.
- liménez is the sixth Dominican player to throw a no-hitter—entering the 2017 season, this is tied with Venezuela for the countries with the most no-hitters other than the U.S.



Franchise Bests

CYCLES

Rockies Cycles (8)

Dante Bichette

June 10, 1998 vs. Texas Rangers (W, 9-8, 10 inn.) - After going hitless in his first two at-bats, Bichette doubled, homered, tripled and hit the game-winning 10th inning RBI single.

Neifi Perez

July 25, 1998 vs. St. Louis Cardinals (W, 5-2) - Perez doubled, tripled, singled and then homered on a 0-1 pitch in the seventh inning.

• Todd Helton •

June 19, 1999 vs. Florida Marlins (W, 10-2) - Helton cycled in only four trips to the plate; he doubled, singled, homered and tripled off the right-field wall in the seventh.

• Mike Lansing •

June 18, 2000 vs. Arizona Diamondbacks (W, 19-2) - Lansing's four-inning cycle is believed to be the fastest in Major League history: triple, home run, double, single.

• Troy Tulowitzki •

Aug. 10, 2009 vs. Chicago Cubs (W, 11-5) - Tulowitzki hit a home run, single, double and triple to become the first shortstop in MLB history to go 5-for-5 (or better) and have at least seven RBI in same game.

• Carlos González •

July 31, 2010 vs. Chicago Cubs (W, 6-5) - González hit a single, triple, double and walk-off home run to become the fourth player to complete the cycle on a walk-off home run.

• Michael Cuddyer •

Aug. 17, 2014 vs. Cincinnati Reds, Game 2 (W, 10-6) - Cuddyer hit a triple, home run, single and double to become the 30th player in MLB history with multiple cycles and the third player in MLB history with a cycle in each league, joining Bob Watson and John Olerud.

Nolan Arenado

June 18, 2017 (Father's Day) vs. San Francisco Giants (W, 7-5) - Arenado hit a triple, single, double, and walk-off home run to become the fifth player in Major League history to complete the cycle on a walk-off home run. It was the first cycle to be completed with the batter's team trailing in Major League history.

Opponents Cycles (8)

John Mabry

May 18, 1996 vs. St. Louis Cardinals (W, 9-8) - Mabry was the 15th Cardinal to hit for the cycle and first since 1964 (Ken Boyer) to do it in natural order (single, double, triple, homer).

* Craig Biggio *

April 8, 2002 vs. Houston Astros (L, 4-8) - Biggio became the sixth player in Astros history to hit for the cycle—single, triple, homer, double—and he accomplished the feat in the Rockies 2002 home opener.

Fred Lewis

May 13, 2007 vs. San Francisco Giants (L, 2-15) - Lewis became the 24th player in Giants history to hit for the cycle—double, homer, triple, single—and the cycle came in the game in which he hit his first Major League home run; this was the fourth time in MLB history that has happened.

* Pablo Sandoval *

Sept. 15, 2011 vs. San Francisco Giants (L, 5-8) - Sandoval became the 25th player in Giants history to hit for the cycle—homer, single, double, triple—and the fourth Giants third baseman to hit for cycle.

• Scott Hairston •

April 27, 2012 vs. New York Mets (W, 18-9) - This was the 10th cycle in Mets history—single, home run, triple, double—and Hairston's four hits tied his career-high.

• Shin-Soo Choo •

July 21, 2015 vs. Texas Rangers (L, 0-9) - Collecting a career-high tying four hits, Choo doubled in the second inning, homered in the fourth, singled in the fifth and tripled in the ninth for the eighth cycle in Rangers franchise history.

• Matt Kemp •

Aug. 14, 2015 vs. San Diego Padres (L, 5-9) - The first cycle in Padres history, Kemp recorded his first-ever cycle with a two-run homer in the first inning, a single in the third, a double in the seventh and triple in the ninth.

• Wil Myers •

April. 10, 2017 vs. San Diego Padres (L, 3-5) - The second cycle in Padres history and the first in MLB during the 2017 season, Myers hit a single, double, home run and triple. He had previously fallen a triple short of the cycle seven different times in his career.

CONSECUTIVE GAME ON-BASE STREAKS

Overall		Home			Road			
Gm	Batter	Dates	Gm	Batter	Dates	Gm	Batter	Dates
46	M. Cuddyer	April 23-June 30, 2013	49	V. Castilla	Sept. 6, 1997-June 27, 1998	37	L. Walker	April 2-June 25, 1997
41	T. Tulowitzki	May 26-July 20, 2015	48	T. Helton	Sept. 5, 2001-June 14, 2002	34	M. Cuddyer	April 10-July 10, 2013
41	T. Helton	Aug. 28, 2007-April 9, 2008	47	E. Young	July 27, 1996-May 25, 1997	32	M. Holliday	July 22, 2007-April 13, 2008
41	A. Galarraga	Sept. 17, 1996-May 10, 1997	46	E. Young	Sept. 30, 1995-July 25, 1996	27	T. Helton	June 1-Aug. 8, 2011
38	D. LeMahieu	Aug. 9-Sept. 22, 2016	45	A. Galarraga	June 7-Sept. 12, 1996	27	M. Holliday	June 14-Aug. 16, 2008
38	M. Holliday	July 22- Sept. 2, 2007	44	C. González	May 20-Sept. 2, 2012	27	A. Galarraga	July 19 (2)-Sept. 21, 1997
35	T. Helton	May 28-July 5, 2006	39	L. Walker	April 27-July 21, 2002	23	T. Helton	June 10 - Aug. 6, 2009
35	L. Walker	April 27-June 8, 2002	38	T. Helton	Aug. 20, 2007-May 6, 2008	23	A. Galarraga	Sept. 7, 1996-May 10, 1997
34	L. Walker	May 4-June 10, 1997	38	J. Cirillo	April 10-July 13, 2000	23	E. Young	Aug. 16, 1995-May 6, 1996
33	E. Young	July 1-Aug. 10, 1995	37	Two Players		22	Two Players	

LONGEST HITTING STREAKS

Games	Player	Dates	Average (H-AB)
28	Nolan Arenado	April 9-May 8, 2014	.360 (40-for-111)
27	Michael Cuddyer	May 28-June 30, 2013	.372 (42-for-113)
23	Dante Bichette	May 22-June 18, 1995	.404 (40-for-99)
22	Vinny Castilla	Aug. 9-Sept. I, 1997	.386 (32-for-83)
21	Carlos González	Sept. 23, 2015-April 16, 2016	.405 (34-for-84)
21	Troy Tulowitzki	June 15-July 9, 2015	.354 (29-for-82)
21	Larry Walker	April 25-May 19, 1999	.506 (41-for-81)
20	Larry Walker	May 4-25, 1998	.342 (27-for-79)
19	Carlos González	July 19-Aug. 13, 2016	.405 (26-for-72)
19	Eric Young	July 18-Aug. 10, 1995	.425 (32-for-75)
19	Dante Bichette	July 19-Aug. 8, 1995	.333 (26-for-78)

HOME/ROAD HITTING STREAKS

Home Hitting Streaks

Road Hitting Streaks

G	Batter	Dates	G	Batter	Dates
30	Larry Walker	May 18-July 21, 2002	21	Vinny Castilla	July 17-Sept. 1, 1997
29	Carlos González	May 20-July 31, 2012	19	Cory Sullivan	Sept. 14, 2005-April 27, 2006
27	Neifi Perez	April 27-June 22, 2001	19	Matt Holliday	Sept. 8, 2005-April 13, 2006
27	Eric Young	June 7-July 25, 1996	17	Nolan Arenado	April 2-May 8, 2014
25	Matt Holliday	May 16-July 6, 2007	16	Todd Helton	June 15-July 20, 2003
25	Dante Bichette	April 26-June 18, 1995	15	Michael Cuddyer	May 28-July 6. 2013
22	Todd Helton	June 24-Aug. 17, 2005	15	Todd Helton	Aug. 19-Sept. 16, 2006
22	Andres Galarraga	May 30-July 7, 1993	15	Larry Walker	April 25-May 26, 1999
21	Jeff Cirillo	May 24-July 13, 2000	15	Andres Galarraga	May 21-June 21, 1997
19	Three Players		15	Eric Young	July 1-Aug. 10, 1995

BATTING AROUND TWICE IN THE SAME GAME (11)

Date / Opponent	Innings	Date / Opponent	Innings
Aug. 12, 1995 at Atlanta	3rd / 8th	Aug. 7, 2007 vs. Milwaukee	6th / 8th
June 12, 1997 at Seattle	2nd / 5th	Aug. 8, 2007 vs. Milwaukee	2nd / 4th
June 21, 1998 vs. Los Angeles	2nd / 6th	April 28, 2010 vs. Arizona	3rd / 4th
May 3, 2000 vs. Montreal	3rd / 4th	Sept. 2, 2016 vs. Arizona	5th / 8th
July 3, 2002 vs. San Francisco	2nd / 8th	Sept. 27, 2017 vs. Miami	2nd / 6th
Sept. 21, 2002 vs. Arizona	5th / 7th		

STEALS OF HOME (16)

PLAYER	DATE	INNING	OPPONENT	PITCHER / CATCHER
Charlie Hayes	June 22, 1993	6th	vs. Cincinnati	Ayala/Oliver
Dante Bichette	July 23, 1993	İst	vs. St. Louis	Watson/Pagnozzi
Andres Galarraga	June 14, 1995	2nd	vs. Cincinnati	Schourek/Berryhill
Larry Walker	June 30, 1995	İst	at Los Angeles	Candiotti/Piazza
Walt Weiss	May 5, 1996	7th	vs. Florida	Rapp/Johnson
Eric Young	June 30, 1996	3rd	vs. Los Angeles	Nomo/Piazza
Ellis Burks	July 14, 1996	5th	vs. San Diego	Valenzuela/Flaherty
Quinton McCracken	May 21, 1997	İst	at San Francisco	Rueter/Jensen
Kevin Ritz	June 5, 1997	4th	vs. San Diego	Hitchcock/Hernandez
Todd Helton	May 30, 1998	2nd	vs. Houston	Schourek/Ausmus
Tom Goodwin	June 7, 2000	İst	at Seattle	Moyer/Lampkin
Todd Helton	Sept. 24, 2000	3rd	vs. Florida	Sanchez/Castro
Greg Norton	Sept. 29, 2001	3rd	vs. Milwaukee	Haynes/Ochoa
Matt Holliday	Aug. 9, 2006	9th	at Los Angeles	Saito/Martin
Chris Nelson	Sept. 9, 2010	8th	vs. Cincinnati	Masset/Olivo
Dexter Fowler	July 21, 2011	2nd	vs. Atlanta	Hanson/McCann

INDIVIDUAL PITCHING STREAKS

Consecutive Winning Starts

- Ubaldo Jiménez, May 15-June 17, 2010
- Jorge De La Rosa, June 21-July 30, 2009
- Jorge De La Rosa, Aug. 9-Sept. 4, 2013
- Aaron Cook, April 13-May 9, 2008

Consecutive Winning Decisions

- Rex Brothers, May 15, 2012-June 9,
- Ubaldo Jiménez, May 15-July 8, 2010 Julian Tavarez, May 16-Sept. 5, 2000
- Rafael Betancourt, June 6, 2010-May 2, 2015
- Jeff Francis, June 14-Aug. 8, 2007 8
- Mike DeJean, May 12, 1997-June 28,

Consecutive Losing Decisions

- Jose Jiménez, July I, 2002-July 30, 2003
- 10 Christian Friedrich, July 17,2012-Aug. 21, 2015
- Shawn Chacon, June 29, 2003-June 20, 2004
- John Thomson, Aug. 21, 1999-Aug. 8, 10 2001
- Franklin Morales, Sept. 12, 2009-Aug. 4, 2011
- 8 Darryl Kile, May 15-July 2, 1998
- John Thomson, Aug. 28, 1998-May 12,
- 8 Greg Harris, June 10-Aug. 7, 1994



CONSECUTIVE SAVES

Saves, Consecutive Appearances

- 10 Greg Holland, April 28-May 21, 2017
- 9 Greg Holland, April 3-21, 2017
- 9 Darren Holmes, Aug. 8-28, 1993
- 7 Huston Street, June 8-18, 2009
- 7 Jose Jiménez, Aug. 1-18, 2002
- 6 Six players

Save Opp., Consecutive, Converted

- 26 Huston Street, June 8-Sept. 27, 2009
- 23 Greg Holland, April 3-June 9, 2017
- 21 Brian Fuentes, July 25, 2005-April 27, 2006
- 17 Brian Fuentes, July 7-Sept. 25, 2008
- 17 Jose Jiménez, Sept. 23, 2001-June 1, 2002
- 16 Manny Corpas, July 7-Sept. 19, 2007
- 16 Darren Holmes, June 11-Aug. 28, 1993
- 14 Huston Street, June 4-July 29, 2011
- 14 Rex Brothers, June 4-August 4, 2013

LOW-HIT GAMES

Rockies

Hits	Date	Opponent	Result	Pitchers	First hit
0	April 17, 2010	at Atlanta	W, 4-0	Jiménez	_
- 1	June 20, 2006	vs. Oakland	W, 6-0	Jennings, Martin, Fuentes	J.Kendall, IB, Ist
- 1	June 6, 2016	at Los Angeles-NI	L W, 6-1	Chatwood, Germen	K. Kendrick, 2nd
- 1	July 9, 2017	vs. Chicago-AL	W, 10-0	Freeland, Lyles	M. Cabrera, IB, 9th
2	April 14, 1994	at Philadelphia	W, 5-0	Nied, Ruffin, Holmes	L. Dykstra, 2B, 5th
2	Sept. 22, 1995	at San Francisco	W, 6-1	Ritz, Bailey, Leskanic	M. Williams, 2B, 2nd
2	May 24, 1998	at Cincinnati	W, 3-I	Jones, McElroy, Dipoto	J. Nunnally, 2B 4th
2	Sept. 10, 1998	Florida	W, 3-I	Kile	L. Castillo, 1B, 3rd
2	May 20, 2000	at Philadelphia	W, 4-3	Jarvis, Tavarez, De Jean, Myers, Jiménez	T. Glanville, HR, 6th
2	Aug. I, 2000	at Chicago-NL	W, 2-I	Astacio, White	E. Young, 2B, 1st
2	May 2, 2002	Pittsburgh	W, 7-2	Thomson, Mercker, Reyes	A. Rios, IB, 7th
2	Aug. 1, 2002	at Pittsburgh	W, 3-0	Jennings, Speier, Jiménez	R. Mackowiak, 1B, 7th
2	Sept. 27, 2003	at San Diego	W, 10-2	Stark, Cook, J. Young, Tsao	S. Burroughs, IB, 3rd
2	April 22, 2004	Los Angeles-NL	W, 7-1 (6)	Estes	P. Lo Duca, 1B, 4th
2	May 29, 2006	at San Diego	W, 5-0	Jennings	M. Bellhorn, 1B, 2nd
2	June 30, 2006	at Seattle	W, 2-0	Fogg	A. Beltre, IB, Ist
2	July 24, 2006	vs. St. Louis	W, 7-0	Francis	Y. Molina, 1B, 6th
2	July 26, 2008	at Cincinnati	W, 5-I	De La Rosa, Corpas, Buchholz	K. Griffey, HR, 4th
2	July 30, 2009	at Los Angeles-NI	L W, 3-0	Marquis	J. Loney, 1B, 2nd
2	April 9, 2010	vs. San Diego	W, 7-0	De La Rosa, Betancourt, Rogers	C. Headley, IB, 4th
2	May 22, 2011	at Milwaukee	L, 3-1	Jiménez	R. Braun, 3B, 3rd
2	April 14, 2013	at San Diego	W, 2-I	De La Rosa, Lopez, Belisle, Betancourt	Y. Alonso, IB, Ist
2	April 18, 2014	vs. Philadelphia	W, 12-1	Chatwood, Bettis, Belisle	C. Asche IB, 5th
2	May 29, 2015	at Philadelphia	W, 4-I	Bettis, Axford	C. Asche, IB, 8th
2	Sept. 5, 2016	vs. San Francisco	W, 6-0	Bettis	E. Nunez, IB, 5th
2	April 15, 2017	at San Francisco	W, 5-0	Chatwood	C. Marrero, IB, 6th

Opponents

Hits	Date	Opponent	Result	Pitchers	First hit
0	May 11, 1996	at Florida	L, 0-11	A. Leiter	_
0	Sept. 17, 1996	Los Angeles-NL	L, 0-9	H.Nomo	_
0	June 18, 2014	at Los Angeles-NL	L, 0-8	C. Kershaw	_
- 1	Sept. 25, 1993	Cincinnati	L, 0-6	J. Rijo	Hayes, 2B, 2nd
- 1	July 9, 1994	at Florida	L, 2-4	P. Rapp, J. Johnstone, R. Nen	Kingery, HR, 7th
- 1	Aug. 29, 1995	at Pittsburgh	L, 0-4	P. Wagner	Galarraga, IB, 9th
- 1	Sept. 17, 1995	Florida	L, 0-17	P. Rapp	Bichette, IB, 4th
- 1	July 4, 1997	at San Francisco	L, 0-4	S. Estes, R. Beck	McCracken, IB, Ist
- 1	July 19, 2000	at Los Angeles-NL	. L, I-9	K. Brown, M. Fetters	Walker, IB, Ist
- 1	April 5, 2002	at Los Angeles-NL	. L, I-9	A. Ashby, O. Daal	Zeile, IB, 5th
- 1	June 25, 2002	at Los Angeles-NL	L, 0-4	O. Perez	Estalella, IB, 6th
- 1	Aug. 18, 2003	at New York-NL	L, 0-8	S. Trachsel	Tsao, 2B, 6th
- 1	Sept. 14, 2003	at Arizona	L, 0-5	R. Johnson	Reyes, IB, 5th
- 1	May 23, 2004	at New York-NL	L, 0-4	T. Glavine	Pellow, 2B, 8th
- 1	May 1, 2006	at Atlanta	L, 0-2	T. Hudson	Jennings, IB, 3rd
- 1	June 24, 2007	at Toronto	L, 0-5	D. McGowan	Baker, IB, 9th
- 1	July 12, 2008	at New York-NL	L, 0-3	P. Martinez, C. Muniz, A. Heilman, S. Schoeneweis, B. Wagner	Hawpe, IB, 4th
- 1	Sept. 6, 2008	vs. Houston	L, 0-2	R. Oswalt	Hawpe, IB, 5th
- 1	April 13, 2009	at Chicago-NL	L, 0-4	T. Lilly, A. Guzman, A. Heilman, K. Gregg	Atkins, IB, 7th
- 1	April 22, 2009	at Florida	L, I-4	A. Sanchez	Fowler, IB, 9th
- 1	Sept. 19, 2011	vs. San Diego	L, 2-8	C. Luebke, E. Frieri	Ellis, HR, 6th
- 1	May 10, 2013	at St. Louis	L, 0-3	S. Miller	Young, IB, Ist
- 1	Aug. 26, 2014	at San Francisco	L, 0-3	M. Bumgarner	Morneau, 2B, 8th
- 1	June 17, 2016	at Miami	L, 1-5	A. Conley, N. Wittgren, K. Barraclough, D. Phelps, D. McGowan	González, 2B, 6th

COMBINED SHUTOUTS

		COMBINED
Date	Opp	Pitchers
April 14, 1994	Opp. at PHI	Nied, Ruffin, Holmes
May 8, 1994	at SD	Nied, M. Muñoz, S. Reed
May 15, 1994 Aug. 10, 1994	at HOU vs. ATL(6)	Reynoso, S. Reed, Ruffin Ritz, S. Reed
Aug. 10, 1994 Aug. 30, 1995 June 1, 1996	at PIT	Rekar, S. Reed Ritz, S. Reed, Painter, Ruffin
June 1, 1996	at PIT	Ritz, S. Reed, Painter, Ruffin
June 12, 1996 July 7, 1996	vs. HOU at LAD	Freeman, Holmes, Hawblitzel Ritz, Leskanic, Ruffin
July 7, 1996 July 27, 1997	vs. CHC	Thomson, Holmes
Sept. 14, 1997	at ATL at ARI	Astacio, Dipoto Thomson, McElroy
April I, 1998 Sept. 12, 1998 Sept. 20, 1998 May 30, 1999	at SD	Astacio, McElroy, Dipoto
Sept. 20, 1998	at SD (11)	Kile, Veres Kile, DeJean, Veres
May 30, 1999 June 24, 2000	at PHI at ARI	Kile, DeJean, Veres Yoshii, G. White, Myers, Jiménez
April 2, 2001 April 18, 2001	vs. STL	Hampton, Jiménez
April 18, 2001	at SD	Hampton, Jiménez Hampton, K. Davis
April 19, 2001 Oct. 5, 2001 April 30, 2002	at SD at SD	Neagle, Wasdin, G. White, Jiménez Jennings, Speier, J. Powell, Jiménez
April 30, 2002	vs. PIT	Jennings, Speier, J. Powell, Jiménez Hampton, R. White, M. James
May 1, 2002 May 8, 2002	vs. PIT	Neagle, Jiménez
luly 15, 2002	at MON at SD	Chacon, Nichting, Mercker, R. White Stark, Speier, T. Iones
July 15, 2002 Aug. 1, 2002	at PIT	Stark, Speier, T. Jones Jennings, Speier, Jiménez Neagle, T. Jones, Jiménez Jennings, Speier, T. Jones, Jiménez Stark, T. Jones, Jiménez
Aug. 9, 2002 Aug. 12, 2002	vs. CHC at FLA	Neagle, T. Jones, Jiménez
Sept. 24, 2002	at LAD	Stark, T. Jones, Jiménez
Sept. 24, 2002 April 20, 2003 May 18, 2003	vs. SD	Chacon, Fuences, Jimenez
May 18, 2003	vs. MON	Chacon, Fuentes, Speier, Lopez, Reed, Jiménez
May 28, 2003	vs. LAD	Chacon, Darensbourg
May 28, 2003 June 10, 2003	at MIN	Jennings, Fuentes
May 5, 2004	at MON	Kennedy, Harikkala, Fuentes, Nuñez, Chacon
June 24, 2004	at MIL	Cook, Chacon
June 10, 2005 June 30, 2005 July 9, 2005 May 3, 2006	vs. DET	Wright, Witasick, Fuentes
June 30, 2005	at STL vs. SD	Francis, Miceli, Witasick, Cortes Jennings, Witasick, Fuentes
May 3, 2006	vs. CIN	Francis, Mesa, Fuentes
June 19, 2006	vs. OAK	B. Kim. Ramirez, Mesa, King
June 20, 2006	vs. OAK vs. TEX	Jennings, Martin, Fuentes B. Kim, Mesa, Fuentes
June 25, 2006 May 23, 2007	at ARI	Francis, Corpas, Fuentes
June 30, 2007	at HOU	Francis, Hawkins, Affeldt
Aug. 15, 2007 Sept. 12, 2007	at SD at PHI	U. Jiménez, Hawkins, Julio, Corpas Bautista, Redman, Morillo, Newman
Sept. 16, 2007 Sept. 26, 2007 June 3, 2008	vs. FLA	Morales, Julio, Fuentes, Corpas
Sept. 26, 2007	at LAD at LAD	Fogg, Affeldt, Fuentes, Corpas
June 11, 2008	vs. SF	Francis, Buchholz, Fuentes Jiménez, Buchholz, Fuentes
June 11, 2008 June 14, 2008 July 27, 2008	at CWS	De La Rosa, Grilli, Buchholz, Fuentes
July 27, 2008 Sept. I, 2008	at CIN vs. SF	Jiménez, Speier, Vizcaino, Wells De La Rosa, Corpas, Fuentes Cook, Fuentes, Corpas
Sept. 14, 2008	vs. LAD	Cook, Fuentes, Corpas
Sept. 17, 2008	vs. SD	Hernandez, Rusch, Speier, Corpas,
April 7, 2009	at ARI	Fuentes Jiménez, Corpas, Street
May 29, 2009 July 3, 2009 July 6, 2009	vs. SD	Marquis, Street
July 3, 2009	vs. ARI vs. WAS	De La Rosa, Peralta, Street Marquis, Street
Aug. 12, 2009	vs. PIT	Jiménez, Morales
Aug. 12, 2009 April 9, 2010 April 22, 2010	vs. SD	De La Rosa, Betancourt, Rogers
April 22, 2010 May 8, 2010	at WAS at LAD	Jiménez, Beimel, Morales Chacin, Flores, Beimel
May 8, 2010 May 20, 2010	at HOU	Jiménez, Belisle, Corpas
May 22, 2010	at KC vs. HOU	Francis, Beimel, Belisle, Corpas
June 12, 2010 June 18, 2010	vs. MIL	Hammel, Corpas Hammel, Beimel, Betancourt,
		Corpas
July 18, 2010 July 20, 2010	at CIN at FLA	Cook, Beimel, Betancourt, Street Francis, Chacin, Flores
Aug. 22, 2010	at ARI	Chacin, Beimel, Street
April 5, 2011	vs. LAD	Chacin, Betancourt, Street
June 6, 2011	at SD	Mortensen, Brothers, Belisle, Betancourt, Reynolds, Street
July 1, 2011	vs. KC	Nicasio, Escalona
July 15, 2011	vs. MIL at SD	Nicasio, Lindstrom, Street
July 15, 2011 Sept. 2, 2011 June 4, 2012	at SD at ARI	Millwood, Brothers, Betancourt Friedrich, Belisle, Ottavino
Aug. 6, 2012	at LAD	Pomeranz, Ottavino, Belisle, Betancourt
Aug. 10, 2012	at SF	Chatwood, Ottavino, Belisle, Betancourt
Aug. 23, 2012	at NYM	Chatwood, Ottavino, Brothers, Harris, Belisle
Aug. 27, 2012	vs. LAD	Francis, Roenicke, Brothers, Belisle
Sept. 4, 2012	at ATL	Pomeranz, Torres, Brothers, Belisle
Sept. 26, 2012	vs. CHC	Pomeranz, White, Scahill

Date	Орр.	Pitchers
May 7, 2013	vs. NYY	De La Rosa, Belisle, Brothers,
May 19, 2013	vs. SF	Betancourt Nicasio, Belisle, Brother,
		Betancourt
May 24, 2013	at SF	Chatwood, Outman, Belisle, Lopez
July 12, 2013	at LAD	Nicasio, Brothers, Betancourt
Sept. 28, 2013	at LAD	Nicasio, Outman, Ottavino, Belisle, Bettis, Brothers
April 12, 2014	at SF	Anderson, Kahnle, Belisle, Ottavino, Brothers, Hawkins
August 30, 2014	at ARI	Matzek, Brown, Friedrich, Ottavino, Hawkins
Sept. 7, 2014	vs. SD	Morales, Brown, Ottavino, Friedrich
April 6, 2015	at MIL	Kendrick, Betancourt, Friedrich
April 13, 2015	at SF	Butler, Brown, Friedrich, Logan, Betancourt
Aug. 30, 2015	at PIT	De La Rosa, Oberg, Friedrich, Diaz, Axford
April 17, 2016	at CHC	Chatwood, Castro, McGee
April 29, 2016	at ARI	Chatwood, Germen, Miller, Oberg
May 4, 2016	at SD	Chatwood, McGee
May 8, 2016	at SF	Butler, Logan, Estevez, Qualls, McGee
June 8, 2016	at LAD	Rusin, Qualls, Logan, Estevez, McGee
Aug. 31, 2016	vs. LAD	Anderson, Rusin, Logan, Estevez
Sept. 28, 2016	at SF	Chatwood, Logan, Ottavino
April 23, 2017	vs. SF	Freeland, Oberg, Rusin
May 10, 2017	vs. CHC	Márquez, Holland
May 26, 2017	vs. STL	Senzatela, Lyles
July 9, 2017	vs. CWS	Freeland, Lyles
Aug. 14, 2017	vs. ATL	Bettis, Dunn, Holland
Aug. 27, 2017	at ATL	Gray, Neshek, Dunn McGee
Sept. 16, 2017	vs. SD	Anderson, Freeland, Hoffman
Sept. 22, 2017	at SD	Gray, Rusin, Neshek, McGee, Holland
Sept. 26, 2017	vs. MIA	Anderson, Rusin, Gray
Sept. 29, 2017	vs. LAD	Bettis, Estévez, Oberg

COMPLETE-GAME SHUTOUTS (31)

· ·		•			
	Date	Орр.	Н	BB	so
David Nied	June 21, 1994	vs. HOU	4	ı	4
Mark Thompson		vs. FLA	7	4	4
Roger Bailey	April 16, 1997	at CHC	5	I	0
Roger Bailey	May 4, 1997	vs. PHI	9	0	3
John Thomson	Aug. 6, 1997	at NYM	4	3	2
Darryl Kile	April 30, 1998	at NYM	4	5	8
Mark Brownson*	July 21, 1998	at HOU	4	I	7
Brian Bohanon	Aug. 28, 1999 (2	2) vs. PHI	4	4	10
Brian Bohanon	Sept. 13, 2000	at SD	9	3	3
Mike Hampton	May 9, 2001	vs. NYM	7	3	5
Pedro Astacio	July 5, 2001	at SD	3	2	7
Jason Jennings*	Aug. 23, 2001	at NYM	5	4	8
John Thomson	Sept. 30, 2001	vs. MIL	5	3	9
Sunny Kim	Sept. 24, 2005	vs. SF	3	- 1	3
Jason Jennings	May 6, 2006	vs. HOU	7	- 1	9
Jason Jennings	May 29, 2006	at SD	2	3	7
Josh Fogg	June 30, 2006	at SEA	2	I	- 1
Jeff Francis	July 24, 2006	vs. STL	2	0	8
Jeff Francis	Aug. 29, 2007	at SF	6	I	3
Aaron Cook	July 1, 2008	vs. SD	5	0	4
Aaron Cook	May 21, 2009	at ATL	4	- 1	3
Jason Marquis	June 30, 2009	at LAD	2	0	3
Ubaldo Jiménez	April 17, 2010	at ATL	0	6	7
Ubaldo Jiménez	May 31, 2010	at SF	4	2	9
Jhoulys Chacin	April 15, 2011	vs. CHC	6	2	7
Ubaldo Jiménez	June 1, 2011	at LAD	4	0	7
Tyler Matzek	Sept. 5, 2014	vs. SD	3	- 1	6
Chris Rusin	Aug. 16, 2015	vs. SD	5	- 1	4
Chad Bettis	Sept. 5, 2016	vs. SF	2	0	7
Jon Gray	Sept. 17, 2016	vs. SD	4	0	16
Tyler Chatwood	April 15, 2017	at SF	2	- 1	4
*Major League debut					
Purple Bold Indicate	es at Coors Field				



(Franchise Bests, continued)

		CO	MPLETE	GAMES (II	2)		
Date	Pitcher	Орр.	Result	Date	Pitcher	Орр.	Result
April 15, 1993	Nied	NYM	W, 5-3	May 9, 2001	Hampton	NYM	W, 6-0
April 27, 1993	B. Henry	CHC	W, 11-2	May 18, 2001	Astacio	at FLA	L, I-2
April 30, 1993	Reynoso	at FLA	W, 6-2	June 3, 2001	Astacio	SF	W, 11-2
May 10, 1993	Reynoso	SF	W, 7-4	July 5, 2001	Astacio	at SD	W, 4-0
May 31, 1993	Reynoso	PIT	W, 6-2	July 17, 2001	Astacio	at OAK	L, 2-3
June 26, 1993	Reynoso Bottenfield	at SF at LA	W, 5-1 W, 4-2	July 23, 2001	Hampton	SF at NYM	W, 8-2 W, 10-0
Aug. 10, 1993 Aug. 12, 1993	Blair	at LA	W, 4-1	Aug. 23, 2001 Sept. 30, 2001	Jennings Thomson	MIL	W, 10-0 W, 10-0
Aug. 29, 1993	Painter	at NYM	W, 6-I	Aug. 30, 2002	Neagle	at SD	L. 0-2
April 23, 1994	G.W. Harris	CHC	W, 8-2	April 18, 2003	Cook	SD	W, 12-1
May 3, 1994	Reynoso	STL	W, 10-1	May 21, 2003	Jennings	at LA	L, 2-3
June 21, 1994	Nied	HOU	W, 8-0	Aug. 31, 2003	Oliver	at LA	L, 0-3
July 7, 1994	Nied	at FLA	W, 2-I	April 22, 2004	Estes	LA	W, 7-1(6)
July 24, 1995	Rekar	at PHI	W, 11-3	Aug. I, 2004	Cook	ARI	W, 10-2
May 5, 1996	Ritz	FLA	W, 5-4	Oct. I, 2004	Kennedy	at HOU	L, 2-4
May 19, 1996	M. Thompson	STL	W, 10-3	April 22, 2005	Jennings	LA	W, 9-I
June 27, 1996	Ritz	LA	W, 13-1	Sept. 11, 2005	Cook	ARI	W, 7-2
Aug. 6, 1996	M. Thompson	FLA	W, 11-0	Sept. 24, 2005	S. Kim	SF	W, 6-0
Aug. 24, 1996	M. Thompson	PIT	W, 9-3	Oct. 2, 2005	Cook	at NYM	W, 11-3
April 16, 1997	R. Bailey	at CHC	W, 4-0	May 6, 2006	Jennings	vs. HOU	W, 5-0
April 22, 1997	R. Bailey	FLA	W, 13-4	May 29, 2006	Jennings	at SD	W, 5-0
May 4, 1997	R. Bailey	PHI	W, 9-0	June 30, 2006	Fogg	at SEA	W, 2-0
May 9, 1997 June 1, 1997	R. Bailey Thomson	at PHI at FLA	L, 1-3 W, 9-2	July 24, 2006 July 25, 2006	Francis Jennings	vs. STL vs. STL	W, 7-0 L, 0-1
June 14, 1997	R. Bailey	at OAK	W, 7-1	May 26, 2007	Cook	at SF	W. 6-1
June 28, 1997	Ritz	SF	W, 9-2	June 10, 2007	Hirsh	at BAL	W, 6-1
July 24, 1997	Jam. Wright	CHC	W. 7-I	July 25, 2007	Cook	vs. SD	W. 10-2
Aug. 6, 1997	Thomson	at NYM	W. 4-0	Aug. 29, 2007	Francis	at SF	W, 8-0
April 30, 1998	Kile	at NYM	W, 4-0	May 25, 2008	Cook	vs. NYM	W, 4-1
June 4, 1998	Thomson	ARI	W, 5-2	July 1, 2008	Cook	vs. SD	W, 4-0
June 12, 1998	Kile	at LA	L, 1-2	July 22, 2008	Jiménez	vs. LAD	W, 10-1
June 21, 1998	B. Jones	LA	W, 11-6	May 2, 2009	Marquis	at ATL	W, 5-1
July 21, 1998	Brownson	at HOU	W, 5-0	May 21, 2009	Cook	at LAD	W, 9-0
Aug. 5, 1998	Jam. Wright	at PIT	W, 6-2	June 12, 2009	Jiménez	vs. SEA	W, 6-4
Aug. 6, 1998	Thomson	at PIT	W, 5-1	June 30, 3009	Marquis	at LAD	W, 3-0
Aug. 9, 1998	Kile	NYM	W, 11-4	July 1, 2009	Hammel	at LAD	L, 0-1
Sept. 10, 1998	Kile	FLA	W, 3-1	*April 17, 2010	Jiménez	at ATL	W, 4-0
April 29, 1999	Kile	at STL	W, 6-2	April 24, 2010	Cook	vs. FLA	W, 8-I
May 14, 1999 May 16, 1999	Bohanon Astacio	at ARI at ARI	W, 4-1 W, 5-1	May 31, 2010 June 11, 2010	Jiménez Iiménez	at SF vs. TOR	W, 4-0 W, 5-3
May 26, 1999	Astacio	at HOU	L, 2-3	June 11, 2010 June 26, 2010	Cook	at LAA	vv, 3-3 L, 4-2
June 23, 1999	Astacio	CHC	W, 10-1	Sept. 1, 2010	Jiménez	at SF	L, 2-1
July 6, 1999	Astacio	LA	W, 5-2	April 15, 2011	Chacin	vs. CHC	W, 5-0
Aug. 5, 1999	Astacio	at CIN	W, 2-I	May 18, 2011	De La Rosa	at PHI	L, 2-1
Aug 20, 1999	Astacio	at CHC	W, 11-3	May 22, 2011	Jiménez	at MIL	L, 3-1
Aug. 28, 1999	Bohanon	PHI (2)	W, 4-0	June 1, 2011	Jiménez	at LAD	L, 3-0
Sept. 4, 1999	Bohanon	at NYM	L, 2-4	Aug. 11, 2011	Chacin	at CIN	L, 2-1
Sept. 19, 1999	Thomson	LA	L, 2-5(7)	July 13, 2013	Chatwood	at LAD	L, I-0
Sept. 29, 1999	Astacio	at ARI	W, 4-I	Sept. 5, 2014	Matzek	vs. SD	W, 3-0
May 8, 2000	Astacio	at HOU	W, 3-I	May 8, 2015	Butler	vs. LAD	W, 2-I (5.I)
June 20, 2000	Astacio	at CIN	L, 2-3	Aug. 16, 2015	Rusin	vs. SD	W, 5-0
Aug. 20, 2000	Astacio	FLA	W, 13-4	Sept. 3, 2015	Rusin	vs. SF	W, 11-3
Aug. 27, 2000	Bohanon	at PIT	W, 9-2	Sept. 16, 2015	De La Rosa	at LAD	L, 0-2
Sept. 5, 2000	Tavarez	CHC	W, 10-2	Sept. 5, 2016	Bettis	vs. SF vs. SD	W, 6-0
Sept. 13, 2000	Bohanon Wasdin	at SD FLA	W, 11-0	Sept. 17, 2016	Gray Chatwood	at SF	W, 8-0 W, 5-0
Sept. 23, 2000	vvasuin	FLA	L, I-3(7)	April 15, 2017	Charmood	at or	vv, 3-U

^{*}Purple Bold indicates No-Hitter

NINE-INNING INCOMPLETE GAMES (6) Pitcher Date Opp. ER вв so Result May 18, 1993 at San Diego 9.0 Colorado won, 2-1, in 11 innings Willie Blair 8 Pedro Astacio June 14, 1998 at Los Angeles 9.0 3 ı Ī I 6 Colorado won, 3-2, in 12 innings Darryl Kile Sept. 20, 1998 at San Diego 10.0 0 0 2 7 Colorado won, I-0, in II innings 3 Aug. 10, 1999 at Milwaukee 0 9 Colorado lost, 2-1, in 10 innings Pedro Astacio 9.0 2 1 at Milwaukee 7 Pedro Astacio June 3, 2000 9.0 5 0 3 Colorado lost, 2-1, in 12 innings Aaron Cook April 8, 2007 at San Diego 9.0 Colorado lost, 2-1 in 10 innings

TOP STRIKEOUT PERFORMANCES

Rockies							
SO	Pitcher	Date	Opponent				
16	Jon Gray	Sept. 17, 2016	San Diego				
14	Darryl Kile	Aug. 20, 1998	at Montreal				
13	Ubaldo Jiménez	May 3, 2010	at San Diego				
13	Shawn Chacon	June 7, 2001	vs. Houston				
12	Jon Gray	June 5, 2016	at San Diego				
12	Jhoulys Chacin	June 27, 2010	at Los Angeles-AL				
12	Jorge De La Rosa	May 9, 2009	vs. Florida				
12	John Thomson	Oct. 7, 2001	at San Diego				
12	Pedro Astacio	Aug. 1, 2000	at Chicago-NL				
12	Darryl Kile	Aug. 30, 1998	vs. Chicago-NL				
12	Pedro Astacio	Sept. 14, 1997	at Atlanta				

Opponents

so	Pitcher	Date	Opponent
17	Randy Johnson	April 21, 2002	at Arizona
15	Clayton Kershaw	June 18, 2014	at Los Angeles-NL
14	Terry Mulholland	June 4, 1993	at Philadelphia
14	Randy Johnson	April 13, 2001	vs. Arizona
14	Randy Johnson	July 25, 2004	at Arizona
14	A.J. Burnett	Aug. 29, 2004	at Florida
14	Jon Lester	July 29, 2015	at Chicago-NL

Strikeouts By Reliever

so	Pitcher	Date	Opponent
9	Bruce Ruffin	Sept. 14, 1993(1)	Houston
7	Allan Simpson	Aug. 8, 2004	Cincinnati
6	Guillermo Moscoso	June 5, 2012	at Arizona
6	Esmil Rogers	Sept. 28, 2010	Los Angeles-NL
6	Aquilino Lopez	July 29, 2005	Philadelphia
6	Marcos Carvajal	July 27, 2005	New York-NL
6	Brian Bohanon	May 12, 2000	San Francisco
6	Rigo Beltran	Aug. 26, 1999	at Pittsburgh
6	Bobby Jones	April 19, 1998(2)	Atlanta
6	John Burke	Sept. 7, 1996	at Houston
6	Bruce Ruffin	July 28, 1993	Atlanta

Strikeouts, Consecutive Starts

0	Pitcher	Date	Opponent
26	Jon Gray	Sept.17-23, 2016	SD, at LAD
22	Darryl Kile	Aug. 15-20, 1998	PHI at MON
22	Jorge De La Rosa	May 9-15, 2009	FLA, at PIT
21	John Thomson	Sept. 30-Oct. 7, 2001	MIL, at SD
21	Pedro Astacio	May 8-13, 2000	at HOU, SF
21	Pedro Astacio	May 13-19, 2000	SF, at PHI
21	Pedro Astacio	May 19-24, 2000	at PHI, CHC
21	Pedro Astacio	April 30-May 5, 1999	at PIT, at CHC
21	Pedro Astacio	Sept. 14-19, 1997	at ATL, at LAD

DOUBLEHEADERS (53-53)

(Date Opponent Result)

*Aug. 6, 1993 at San Diego 0-2 (L 3-6, L 2-6) *Aug. 21, 1993 vs. New York-NL 2-0 (W 4-3, W 8-6) *Sept. 14, 1993 vs. Houston 2-0 (W 9-4, W 6-5+) *June 28, 1994 vs. San Diego 1-1 (W 10-9, L 3-11+) *July 4, 1994 at Chicago-NL I-I (L 3-4,W 4-2+) July 23, 1996 vs. New York-NL 2-0 (W 10-7, W 11-10) *Aug. 17, 1996 at Cincinnati 0-2 (L 3-5, L 5-9) June 8, 1997 vs. Florida 1-1 (W 7-2, L 1-9) *July 19, 1997 at Chicago-NL 0-2 (L 0-7, L 5-6) **Aug. 25, 1997** vs. Cincinnati 0-2 (L 6-7, L 4-6) **Sept. 6, 1997** vs. St. Louis 1-1 (L 7-10+, W 7-6) **April 19, 1998** vs. Atlanta 1-1 (L 3-5, W 10-7) July 23, 1998 vs. Cincinnati 2-0 (W 6-4,W 6-4) *Aug. 18, 1998 at New York-NL 0-2 (L 2-6, L 3-6) July 3, 1999 vs. San Diego 2-0 (W 12-10, W 8-6) July 22, 1999 at Los Angeles 2-0 (W 4-1, W 12-11) Aug. 13, 1999 vs. Montreal 0-2 (L 13-14+, L 6-8) Aug. 15, 1999 vs. Montreal 2-0 (W 8-2, W 12-4) Aug. 28, 1999 vs. Philadelphia 2-0 (W 11-6, W 4-0) **April 16, 2000** vs. St. Louis 1-1 (L 3-9, W 14-13) July 4, 2000 at San Fran. 0-2 (L I-4, L 0-3) July 17, 2000 vs. Oakland I-I (L 10-II, W 10-9+) *Aug. 15, 2000 at New York-NL 0-2 (L 5-7, L 3-4) June 14, 2001 vs. Seattle 1-1 (W 8-2, L 1-5) *May 8, 2003 at Atlanta 0-2 (L 6-12, L 2-5) June 7, 2003 vs. Kansas City 0-2 (L 11-13, L 5-9) May 1, 2004 vs. Atlanta 1-1 (W 3-2, L 7-11)

*May 13, 2004 vs. Pittsburgh 1-1 (W 7-5, L 2-11) Aug. 19, 2004 vs. New York-NL 0-2 (L 3-10, L 2-4) *Sept. 23, 2004 vs. Arizona 2-0 (W 7-1, W 2-1+) *Aug. 8, 2005 vs. Florida 2-0 (W 4-3+, W 5-3) **Sept. 18, 2007** vs. Los Angeles-NL 2-0 (W 3-1, W 9-8) *Aug. 7, 2008 vs. Washington 0-2 (L 3-6, L 3-6) July 30, 2009 at New York-NL I-I (L 0-7, W 4-2) *Aug. 16, 2009 at Florida 1-1 (L 3-10, W 7-3) *April 24, 2010 vs. Florida I-I (L I-4,W 8-I) May 15, 2010 vs. Washington 2-0 (W 6-2, W 4-3) *April 14, 2011 at New York-NL 2-0 (W 6-5, W 9-4) May 24, 2011 vs. Arizona 1-1 (W 12-4, L 2-5) *April 25, 2012 vs. Pittsburgh I-I (W 2-I, L I-5) May 28, 2012 vs. Houston 2-0 (W 9-7,W 7-6+) **Sept. 9, 2012** at Philadelphia 0-2 (L 2-3, L 4-7) April 16, 2013 vs. New York-NL 2-0 (W 8-4, W, 9-8+) April 23, 2013 vs. Atlanta 0-2 (L 3-4, L 2-10) Aug. 17, 2014 vs. Cincinnati 2-0 (W 10-9, W 10-5) *May 6, 2015 vs. Arizona 0-2 (L 7-13, L 1-5) May 23, 2015 vs. San Francisco I-I (L 8-10, W 5-3) June 2, 2015 vs. Los Angeles-NL 1-1 (W 6-3, L 8-9) **Sept. I, 2015** vs. Arizona 0-2 (L 4-6, L 3-5) Aug. 31, 2016 vs. Los Angeles-NL 1-1 (W 7-0, L 8-10) *May 9, 2017 vs. Chicago-NL I-I (W 10-4, L 1-8) May 18, 2017 at Minnesota 1-1 (W 5-1, L 0-2) July 30, 2017 at Washington 1-1 (W 10-6, L 1-3)

- * Traditional doubleheader. All others are split doubleheaders
- + extra innings



Franchise Superlatives

LONGEST WINNING & LOSING STREAKS

Longest Winning Streaks

Games	Dates
	June 4-14, 2009
П	Sept. 16-27, 2007
10	Sept. 3-12, 2010
9	Aug. 26-Sept. 5, 1997
8	April 12-20, 2013
8	Sept. 4-11, 2009
8	Sept. 8-15, 1996
8	July 7-17, 1996
7	June 3-10, 2017
7	April 9-15, 2011
7	May 22-29, 2007
7	Sept. 6-12, 1998
7	April 3-12, 1997
7	May 14-22, 1996

Longest Losing Streaks

Games	Dates
13	July 25-Aug. 6, 1993(2)
11	April 28-May 13, 2015
11	July 4-17, 2000
10	April 24-May 7, 2005
9	Sept. 15-23, 2012
9	Sept. 15-23, 2011
9	Aug. 24-Sept. I, 2002
9	June 24-July 2, 1999

LONGEST & SHORTEST GAMES

Longest Game, Nine Innings

Time	Date	Opponent	Score
4:30*	June 25, 2016	vs. Arizona	L, 9-10
4:20	June 30, 1996	vs. Los Angeles	W, 16-15
4:19	April 16, 2000 (2)	vs. St. Louis	W, 14-13
4:19	June 15, 2017	at Los Angeles-NL	L, 6-12
4:12	June 28, 2000	vs. San Francisco	W, 17-13
4:08	Sept. 29, 2001	vs. Milwaukee	W, 14-12
4:03	June 19, 2002	vs. New York-AL	L, 10-20

^{*}National League record

Longest Game, Extra-innings

Time	Inn	Date	Opponent	Score
6:27	16	July 29, 2014	at Chicago-NL	L, 3-4
6:16	22	April 17, 2008	at San Diego	W, 2-I
5:24	15	July 4, 2010	vs. San Francisco	W, 4-3
5:23	16	Sept. 15, 2015	at Los Angeles-NL	W, 5-4
5:21	18	Aug. 15, 2006	vs. Arizona	L, I-2
5:11	14	April 8, 2011	at Pittsburgh	L, 3-4
5:09	15	Sept. 19, 2013	vs. St. Louis	W, 7-6

Most Innings, Game

Inn	Date	Opponent	Score
22	April 17, 2008	at San Diego	W, 2-I
18	Aug. 15, 2006	vs. Arizona	L, 1-2
16	Sept. 15, 2015	at Los Angeles-NL	W, 5-4
	July 29, 2014	at Chicago-NL	L, 3-4
	Sept. 16, 2006	at Arizona	L, 6-7
15	Sept. 19, 2013	vs. St. Louis	W, 7-6
	July 4, 2010	vs. San Francisco	W, 4-3
	July 4, 1994 (2)	at Chicago-NL	W, 4-2

Shortest Games, Overall

		,	
Time	Date	Opponent	Score
1:41 (6)	May 8, 2015	vs. Los Angeles-NL	L, I-2
1:41 (7)	May 23, 1998	at Cincinnati	L, I-4
1:51 (7)	Sept. 23, 2000	vs. Florida	L, I-3
1:52	June 30, 2006	at Seattle	W, 2-0
1:53 (6)	April 22, 2004	vs. Los Angeles	W, 7-I
1:55 (6)	June 11, 2010	vs. Toronto	W, 5-3
1:55	June 25, 2002	at Los Angeles-NL	L, 0-4
1:55	June 24, 1995	at San Diego	L, 0-2
1:56	May 20, 2004	at Cincinnati	L, I-3
1:56	Aug. 11, 1995	at Atlanta	L, 3-5
1:58 (7)	Aug. 1, 2001	vs. Philadelphia	L, 1-8
1:58	July 1, 2008	vs. San Diego	W, 4-0
1:59	June 27, 1993	at San Francisco	L, 0-5
1:59	Sept. 25, 1993	vs. Cincinnati	W, 6-0
1:59 (6)	Aug. 10, 1994	vs. Atlanta	W, I-0

Shortest Games, Coors Field

Time	Date	Opponent	Score
1:41 (6)	May 8, 2015	Los Angeles-NL	L, 1-2
1:51 (7)	Sept. 23, 2000	Florida	L, 1-3
1:53 (6)	April 22, 2004	Los Angeles-NL	W, 7-I
1:55 (6)	June 11, 2010	Toronto	W, 5-3
1:58	July 1, 2008	San Diego	W, 4-0
1:58 (7)	Aug. 1, 2001	Philadelphia	L, 1-8
2:02 (6)	Sept. 19, 1999	Los Angeles	L, 2-5
2:04 (6)	June 8, 2014	Los Angeles	L, 6-1
2:05	April 7, 2008	Atlanta	W, 2-I
2:06 (7)	Aug. 26, 1996	Cincinnati	W, 9-5
2:06	July 31, 2006	Milwaukee	W, 4-2

(7)—Rain-shortened, seven innings (6)—Rain-shortened, six innings

HOMESTANDS & ROAD TRIPS

Best Homestands

(min. two opponents)

Dates	Opponents	W	L	Pct.
July 11-17, 1996	SD, SF	7	0	1.000
April 26-May 2, 2002	PHI, PIT	6	0	1.000
Sept. 1-10, 2009	NYM, ARI, CIN	9	- 1	.900
June 12-21, 2009	SEA, TB, PIT	8	- 1	.889
July 3-9, 1995	HOU, MON	6	- 1	.857
Sept. 4-10, 1998	SD, FLA	6	- 1	.857
May 23-29, 2003	SF, LA	6	- 1	.857
July 17-23, 2008	PIT, LA	6	- 1	.857
Sept. 15-21, 2014	LAD, ARI	6	- 1	.857
June 2-7, 1995	PIT, STL	5	- 1	.833
April 4-10, 2003	ARI, STL	5	- 1	.833
June 15-21, 2007	TB, NYY	5	- 1	.833
July 2-8, 2007	NYM, PHI	5	- 1	.833
May 1-6, 2014	NYM, TEX	5	- 1	.833
June 9-15, 2016	PIT, SD, NYY	5	- 1	.833
July 17-23, 2017	SD, PIT	5	- 1	.833
May 3-7, 2006	CIN, HOU	4	- 1	.800
July 1-11, 2010	SF, STL, SD	8	2	.800
Sept. 6-15, 2010	CIN, ARI, SD	8	2	.800

Best Road Trips

(min. two opponents)

Dates	Opponents	w	L	Pct.
Sept. 21-27, 2007	SD, LA	6	0	1.000
April 7-14, 2011	PIT, NYM	7	- 1	.875
Aug. 25-30, 2000	PIT, PHI	5	- 1	.833
April 7-13, 2006	SD, ARI	5	- 1	.833
May 21-27, 2007	ARI, SF	5	- 1	.833
Aug. 15-21, 2008	WAS, LA	5	- 1	.833
April 19-23, 1996	NYM, CHC	4	- 1	.800
July 21-25, 2004	LA, ARI	4	- 1	.800

Worst Homestands

(min. two opponents)

Dates	Opponents	W	L	Pct.
Sept. 15-21, 2011	SF, SD	0	7	.000
June 8-14, 2012	LAA, OAK	0	6	.000
May 6-13, 1993	ATL, SF	- 1	7	.125
July 23-29, 1999	STL, HOU	- 1	6	.143
Sept. 14-20, 2012	SD, SF	- 1	6	.143
May 28-June 2, 1993	PHI, PIT	- 1	5	.167
June 20-25, 2014	MIL, STL	- 1	5	.167
April 22-27, 2016	LAD, PIT	- 1	5	.167

Worst Road Trips

(min. two opponents)

Dates	Opponents	W	L	Pct.
June 25-July 1, 1999	SD, SF	0	7	.000
June 8-13, 2004	NYY, TB	0	6	.000
April 8-13, 2005	SF, ARI	0	6	.000
Aug. 18-24, 2006	NYM, MIL	0	6	.000
June 23-29, 2008	KC, DET	0	6	.000
Sept. 8-14, 2014	NYM, STL	0	6	.000
July 2-6, 1997	TEX, SF	0	5	.000
Aug. 29-Sept. 3, 2003	LA, SF	0	5	.000
June 22-July 1, 2007	TOR, CHC, HOU	- 1	9	.100
July 29-August 8, 2013	ATL, PIT, NYM	- 1	9	.100
April 29-May 8, 2005	LA, SD, FLA	- 1	8	.111
June 14-22, 2005	CLE, BAL, HOU	- 1	8	.111
June 23-July 2, 2017	LAD, SF, ARI	- 1	8	.111
May 6-14, 1996	ATL, FLA, CIN	- 1	7	.125
July 12-19, 2001	TEX, OAK, SF	- 1	7	.125

GAME 163

On Oct. I, 2007, the Rockies vs. San Diego Padres matchup at Coors Field marked the seventh one-game playoff in Major League history. In the tiebreaker, Colorado took its first lead of the game into the sixth inning, battling back from a 5-3 deficit heading into the third inning. With the Rockies leading 6-5 with two outs in the eighth inning, Matt Holliday's miscue in left field allowed the Padres to score the tying run, pushing the game into extra innings. It stayed knotted at six until San Diego broke the tie with a Scott Hairston two-run home run off Jorge Julio in the 13th inning. With an 8-6 lead, the Padres called on Trevor Hoffman to try and seal a victory for San Diego. With their backs against the wall and the Rockies' season on the line, Kazuo Matsui led off the bottom half of the frame with a double and then scored on Troy Tulowitzki's two-bagger to bring the Rockies within a run. Holliday followed with a first-pitch triple, scoring Tulowitzki to tie the game at eight. The Padres chose to intentionally walk Todd Helton in order to face Jamey Carroll with Holliday and the winning run on third. Carroll hit the first pitch he saw from Hoffman to right field, where Brian Giles caught the ball and threw home to try and cut down Holliday. Holliday tagged from third and, diving head first into home plate, narrowly beat Giles' throw to win the game, 9-8 in 13 innings, taking them to the postseason.

Home Run History

30-HOME RUN SEASONS (38)

No.	Player	Year		Player	Year		Player	Year
49	Todd Helton	2001	38	Larry Walker	2001	33	Todd Helton	2003
49	Larry Walker	1997	37	Nolan Arenado	2017	33	Vinny Castilla	1999
47	Andres Galarraga	1996	37	Charlie Blackmon	2017	32	Troy Tulowitzki	2009
46	Vinny Castilla	1998	37	leromy Burnitz	2004	32	Todd Helton	2004
42	Nolan Arenado	2015	37	Larry Walker	1999	32	Ellis Burks	1997
42	Todd Helton	2000	36	Matt Holliday	2007	32	Vinny Castilla	1995
41	Nolan Arenado	2016	36	Preston Wilson	2003	31	Dante Bichette	1996
41	Andres Galarraga	1997	36	Larry Walker	1995	31	Andres Galarraga	1995
40	Carlos González	2015	35	Vinny Castilla	2004	31	Andres Galarraga	1994
40	Vinny Castilla	1997	35	Todd Helton	1999	30	Mark Reynolds	2017
40	Dante Bichette	1995	34	Carlos González	2010	30	Troy Tuĺowitzki	2011
40	Ellis Burks	1996	34	Matt Holliday	2006	30	Todd Helton	2002
40	Vinny Castilla	1996	34	Dante Bichette	1999			

GAMES WITH THREE HOME RUNS

Rockies (16)

Player	Opponent
Nolan Arenado	vs. San Diego
Charlie Blackmon	at Philadelphia
Carlos González	at Cincinnati
Carlos González	vs. Houston
Jason Giambi	at Philadelphia
Larry Walker	at Cleveland
Todd Helton	vs. Los Angeles
Jose Ortiz	vs. Florida
Todd Hollandsworth	vs. Arizona
Jeff Cirillo	vs. San Francisco
Todd Helton	vs. Montreal
Vinny Castilla	vs. Milwaukee
Larry Walker	at St. Louis
Mike Lansing	vs. Arizona
Larry Walker	at Montreal
Andres Galarraga	at San Diego
	Nolan Arenado Charlie Blackmon Carlos González Jason Giambi Larry Walker Todd Helton Jose Ortiz Todd Hollandsworth Jeff Cirillo Todd Helton Vinny Castilla Larry Walker Mike Lansing Larry Walker

Opponents (15)

	11	,
Date	Player	Opponent
April 26, 2016	Andrew McCutchen	vs. Pittsburgh
Aug. 21, 2015	Yoenis Cespedes	vs. New York-N
May 12, 2011	Carlos Beltran	vs. New York-N
June 24, 2010	Dustin Pedoria	vs. Boston
Sept. 6, 2009	Chris Young	vs. Arizona
Sept. 16, 2003	Richard Hidalgo	vs. Houston
July 7, 2003	Shea Hillenbrand	at Arizona
Aug. 27, 2002	Barry Bonds	vs. San Fran.
Aug. 10, 2002	Sammy Sosa	vs. Chicago-NL
Oct. 6, 2001	Phil Nevin	at San Diego
Sept. 9, 2001	Barry Bonds	vs. San Francisco
Aug. 9, 2001	Sammy Sosa	at Chicago-NL
May 19, 1999	Jeffrey Hammonds	vs. Cincinnati
June 29, 1996	Mike Piazza	vs. Los Angeles
Aug. 15, 1995	Reggie Sanders	at Cincinnati

INNINGS WITH THREE OR MORE HOME RUNS (29)

No.	Date, Opp.	Inn.	Batters	No.	Date, Opp.	Inn.	Batters
4	6/6/99 vs. MIL	7	Blanco, Perez, Bichette, Echevarria	3	4/25/99 at SF	7	Lansing, Echevarria, Hamilton
3	7/23/17 vs. PIT	6	Story, Valaika, Reynolds	3	6/7/97 vs. FLA	- 1	Walker, Galarraga, Bichette
3	7/19/17 vs. SD	4	Arenado, Story, Blackmon	3	5/29/97 at FLA	6	Walker, Galarraga, Bichette
3	6/20/16 at MIA	2	Story, Reynolds, Hundley	3	4/5/97 at MON	7	Burks, Walker, Castilla
3	4/5/16 at ARI	4	Story, Hundley, LeMahieu	3	9/2/96 at PIT	3	Castilla, Ritz, Weiss
3	9/25/15 vs. LAD	4	Blackmon, González, Dickerson	3	7/23/96 (2) vs. NYM	- 1	Bichette, Galarraga, Castilla
3	7/26/15 vs. CIN	3	Arenado, Paulsen, González	3	6/14/96 vs. PHI	- 1	Burks, Vander Wal, Castilla
3	5/27/10 vs. ARI	7	Smith, González, Spilborghs	3	5/4/96 vs. FLA	- 1	E. Young, Burks, Galarraga
3	4/27/04 vs. FLA	4	Burnitz, Johnson, Holliday	3	8/1/95 vs. LA	4	Kingery, Bichette, Galarraga
3	9/28/03 at SD	7	Johnson, Norton, Payton	3	7/23/95 vs. NYM	- 1	Bichette, Castilla, Burks
3	6/22/02 vs. TB	5	Butler, Walker, Helton	3	7/7/95 vs. MON	2	Walker, Galarraga, Castilla
3	6/8/01 vs. STL	8	Helton, Gant, Norton	3	5/6/95 vs. LAD	7	Bichette, Mejia, Kingery
3	5/10/01 vs. NYM	6	Perez, Gant, Helton	3	6/10/94 at CIN	8	Bichette, Vander Wal, Castilla
3	9/1/99 vs. PIT	6	Helton, Barry, Perez	3	5/3/94 vs. STL	8	Bichette, Burks, Mejia
3	7/31/99 at STL	3	Helton, Bichette, Castilla				·

TOP TEAM HOME RUN GAMES

Rockies

No.	Date, Opp.
7	May 31, 2016 vs. Cincinnati
7	April 5, 1997 at Montreal
6	June 5, 2013 at Cincinnati
6	July 4, 2008 vs. Miami
6	Sept. 17, 1999 vs. Los Angeles-NL
6	Aug 14, 1999 vs. Montreal
6	June 9, 1999 vs. Seattle

Opponents

No.	Date, Opp.	No.	Date, Opp.
7	July 2, 2002 vs. San Francisco	6	June 12, 2001 vs. Seattle
6	April 23, 2014 vs. San Francisco	6	June 14, 2000 vs. Houston
6	April 8, 2014 vs. Chicago-AL	6	May 19, 1999 vs. Cincinnati
6	Sept. 18, 2011 vs. San Francisco	6	Sept. 26, 1997 vs. Los Angeles-NL
6	Aug. 22, 2007 vs. Pittsburgh	6	June 30, 1996 vs. Los Angeles-NL
6	Oct. 2, 2004 at Houston	6	June 29, 1996 vs. Los Angeles
6	Aug. 11, 2004 at Philadelphia	6	May 30, 1993 vs. Philadelphia
6	Sept. 16, 2003 vs. Houston		
6	Aug. 21, 2002 vs. Montreal		
6	Aug. 10, 2002 vs. Chicago-NL		



PINCH-HIT HOME RUNS (150)

				INC	
Player	Date	Inn	On	Opp.	Pitcher
Jim Tatum	5/4/93	8	3	at CHC	Dan Plesac
Daryl Boston	9/1/93 9/20/93	8 4	0 3	MON SD	Dennis Martinez
Jay Gainer Jay Gainer	9/28/93	9	0	at SF	Doug Brocail Rod Beck
Howard Johnson	5/9/94	7	Ö	at SF	Rich Monteleone
John Vander Wal	5/25/94	5	İ	CIN	Jose Rijo
Howard Johnson	6/25/94	7	- 1	SF	Salomon Torres
Howard Johnson	6/28/94(1)		3	SD	Mike Campbell
Dante Bichette Howard Johnson	7/2/94 7/5/94	7 7	2	at STL at CHC	Rich Rodriguez Chuck Crim
John Vander Wal	5/6/95	6	2	LAD	Todd Williams
Mike Kingery	5/6/95	7	ō	LAD	Antonio Osuna
John Vander Wal	5/21/95	9	0	at CIN	Pete Smith
Ellis Burks^	6/2/95	9	2	PIT	Dan Miceli
John Vander Wal	7/9/95	7	0	MON	Greg Harris
Dante Bichette Joe Girardi	7/26/95 8/6/95	8 9	0	at HOU SD	Dave Veres Trevor Hoffman
Larry Walker	8/24/95	7	2	PIT	Jason Christiansen
Larry Walker John Vander Wal	9/21/95	7	ō	at SF	Sergio Valdez
Mike Kingery	9/29/95	7	0	SF	Mark Leiter
Harvey Pulliam	9/30/95	8	0	SF	Pat Gomez
John Vander Wal [^]	5/18/96	9	2	STL	Dennis Eckersley
John Vander Wal	6/30/96	8	I	LAD LAD	Al Osuna
John Vander Wal Harvey Pulliam	9/16/96 6/29/97	8	0	SF	Todd Worrell R. Rodriguez
Todd Helton	8/25/97(2)	9	0	CIN	Jeff Shaw
Harvey Pulliam	9/10/97	7	Ō	HOU	Mike Magnante
John Vander Wal	9/14/97	9	2	at ATL	John Smoltz
John Vander Wal	4/20/98	7	2	ATL	Greg Maddux
Larry Walker John Vander Wal	5/6/98	6	3	at PHI	Jerry Spradlin Scott Elarton
John vander vvai Jeff Reed	6/25/98 7/27/98	6 9	2	HOU OAK	Bill Taylor
John Vander Wal	7/5/98	ģ	Ö	at SD	Andy Ashby
Terry Shumpert	8/4/98	5	Ō	at PIT	Chris Peters
Jeff Reed	8/16/98	8	3	PHI	Ricky Bottalico
Kurt Abbott	9/9/98	8	I	FLA	Justin Speier
Kurt Abbott	9/14/98	9	0	LAD	Carlos Perez
Angel Echevarria Angel Echevarria	4/25/99 5/1/99	7 6	0	at SF at PIT	Alan Embree Todd Ritchie
Angel Echevarria	5/4/99	7	2	at CHC	Felix Heredia
Jeff Barry	7/2/99	8	ō	SD	Sterling Hitchcock
Kurt Abbott	9/12/99	6	2	MIL	Hector Ramirez
Larry Walker	7/17/99	9	- 1	at CIN	Scott Williamson
J.R. Phillips	9/11/99	8	0	MIL	Rocky Coppinger
J.R. Phillips Angel Echevarria	9/26/99 10/1/99	8	I	at FLA SF	Braden Looper Russ Ortiz
Jeff Manto	4/9/00	8	2	at FLA	Braden Looper
Bubba Carpenter	5/16/00	ŭ	0	at NY	Turk Wendell
Darren Bragg	6/26/00	7	2	SF	John Johnstone
Terry Shumpert	8/6/00	7	2	PHI	Bruce Chen
T. Hollandsworth	8/18/00	8	0	FLA	Dan Miceli
Brooks Kieschnick	6/7/01 6/8/01	8	0	HOU STL	Shane Reynolds
Greg Norton Terry Shumpert	6/27/01	8	0	SD	Alan Benes Tom Davey
Greg Norton	7/7/01	7	Ö	ANA	Shigetoshi Hasegawa
Greg Norton	8/5/01	8	0	PIT	Omar Olivares
Greg Norton	5/13/02	6	3	FLA	Gary Knotts
Terry Shumpert	5/15/02	7	0	FLA	A.J. Burnett
Greg Norton	5/24/02	8	I	SF	Francisco Rodriguez
Ross Gload Ben Petrick	9/18/02 9/19/02	7 7	0 I	STL STL	Gabe Molina Jeff Fassero
Greg Norton	6/20/03	9	i	DET	Franklyn German
Chris Stynes	6/30/03	ĺ2	2	ARI	Jose Valverde
Greg Norton	7/4/03	8	0	at MIL	Leo Estrella
Greg Norton	8/12/03	Ш	2	at MON	Rocky Biddle
Greg Norton	9/28/03	7	0	at SD	Jay Witasick
Luis González	4/21/04	6	0	LAD PHI	Hideo Nomo
C. Johnson Mark Sweeney	5/17/04 7/9/04	7 9	I	at SD	Rheal Cormier Trevor Hoffman
Mark Sweeney	8/4/04	7	i	CHC	Kyle Farnsworth
Todd Greene	8/6/04	8	Ö	CIN	Phil Norton
Mark Sweeney	8/7/04	8	0	CIN	Josh Hancock
Mark Sweeney	8/22/04	7	0	MON	Luis Ayala
Luis González	8/31/04	7	1	at SF	Scott Eyre
Mark Sweeney	9/7/04	7	3	SF	Jason Schmidt

Player	Date	Inn	On	Орр.	Pitcher
Garrett Atkins	9/11/04	7	I	SD	Steve Watkins
Brad Hawpe	9/13/04 5/20/05	6 8	0	at ARI at PIT	Lance Cormier Rick White
Cory Sullivan JD Closser	6/8/05	9	Ö	CWS	Shingo Takatsu
Dustan Mohr*	7/10/05	4	Ö	SD	Dennys Reyes
Iorge Piedra	8/21/05	8	2	CHC	Scott Williamson
Luis González	5/12/06	9	0	at HOU	Trever Miller
Jorge Piedra	6/10/06	8	0	LA	Danys Baez
JD Closser	6/17/06	9	0	at STL	Jason Isringhausen
Jason Smith Jeff Salazar	8/11/06 9/18/06	8	0	CHC SF	Scott Eyre Billy Sadler
Brad Hawpe	9/24/06	8	ĭ	ATL	Tyler Yates
Jeff Baker	4/2/07	6	Ö	ARI	Brandon Medders
Steve Finley	4/17/07	8	0	SF	Vinnie Chulk
Ryan Spilborghs	6/28/07	8	- 1	at HOU	Chad Qualls
Jamey Carroll	8/11/07	6	3	CHC	Rich Hill
Chris lannetta	6/3/08	9	0	at LA	Cory Wade Tyler Yates
Seth Smith*	7/18/08	7 7	0	PIT WAS	Tyler Yates
Ian Stewart Seth Smith	8/5/08 8/17/08	8	1 2	at WAS	John Lannan Jesus Colome
lan Stewart	4/8/09	7	0	at ARI	Billy Buckner
Clint Barmes	4/24/09	8	Ĭ	LAD	Hong-Chih Kuo
Seth Smith	8/21/09	8	0	SF	Jeremy Affeldt
Jason Giambi	9/19/09	9	2	at ARI	Scott Schoeneweis
Chris lannetta [^]	9/29/09	Ш	I	MIL	David Weathers
Seth Smith	4/16/10	5	2	at ATL	Derek Lowe
Seth Smith Jason Giambi^	5/27/10 6/23/10	7 9	I	ARI BOS	Dan Haren
Brad Hawpe	7/29/10	7	0	PIT	Jon Papelbon Steven Jackson
Jason Giambi [^]	9/12/10	9	ĭ	ARI	Sam Demel
Melvin Mora	9/26/10	8	2	SF	Matt Cain
Ryan Spilborghs	4/20/11	7	2	SF	Guillermo Mota
Charlie Blackmon	7/1/11	8	0	KC	Joakim Soria
Jason Giambi	8/16/11	9	I	FLA	Juan Oviedo
Chris Nelson	9/23/11 4/29/12	7	0	at HOU NYM	Lance Pendleton
Todd Helton Tyler Colvin	5/1/12	8 7	3 	LAD	Tim Byrdak Josh Lindblom
Jason Giambi [^]	5/2/12	9	2	LAD	Scott Elbert
Dexter Fowler	5/20/12	9	0	SEA	Brandon League
Dexter Fowler	5/27/12	8	0	at CIN	Mat Latos
Chris Nelson	6/1/12	8	0	LAD	Josh Lindblom
Eric Young Jr.	7/8/12	8	0	at WAS	Sean Burnett
Wilin Rosario	8/2/12 8/25/12	8 5	I	STL at CHC	Brian Fuentes
Josh Rutledge Tyler Colvin	9/11/12	9	i	SF	Brooks Raley Sergio Romo
Todd Helton	4/14/13	7	i	at SD	Dale Thayer
Reid Brignac	5/15/13	6	0	at CHC	Jeff Samardzija
Todd Helton	5/31/13	9	- 1	LAD	Brandon League
Charlie Blackmon	8/6/13	6	0	at NYM	Jenrry Mejia
Josh Rutledge	9/3/13	8	0	LAD	Paco Rodriguez
Charlie Culberson	9/15/13	5 9	- !	at ARI	Randall Delgado
Charlie Culberson [^] Brandon Barnes [*]	5/3/14 6/5/14	8	0	NYM ARI	Kyle Farnsworth Brad Ziegler
Drew Stubbs	6/24/14	8	0	STL	Jason Motte
Brandon Barnes	7/11/14	7	Ö	MIN	Matt Guerrier
Ben Paulsen	9/1/14	7	- 1	SF	Jean Machi
Wilin Rosario	4/8/14	10	0	at MIL	Francisco Rodriguez
Drew Stubbs	5/6/2015 (1)		I	ARI	Josh Collmenter
Troy Tulowitzki	6/25/15	8	0	ARI	Daniel Hudson
Daniel Descalso Ryan Raburn	7/27/15 4/10/16	9 7	0	at CHC	Jason Motte James Shields
Ryan Raburn	5/15/16	7	ĭ	NYM	Jim Henderson
Daniel Descalso	6/7/16	7	Ö	at LAD	Joe Blanton
Ryan Raburn	7/15/16	9	3	at ATL	Dario Alvarez
Mark Reynolds	7/21/16	7 7	0	ATL	Hunter Cervenka
Stephen Cardullo	8/31/16 (1)		0	LAD	Casey Fien
Daniel Descalso	9/2/16	8	0	ARI	Silvino Bracho
Tom Murphy	9/4/16	7	0	ARI STI	Patrick Corbin
Ryan Raburn Alexi Amarista	9/19/16 4/29/17	9 7	0	at ARI	Kevin Siegrist Zack Greinke
Trevor Story	6/16/17	6	0	SF	Jeff Samardzija
Pat Valaika	6/18/17	7	0	SF	Ty Blach
Pat Valaika	7/23/17	6	Ö	PIT	Wade LeBlanc
Pat Valaika	7/24/17	8	1	at STL	Zach Duke
Pat Valaika	9/16/17	7	3	SD	Cory Mazzoni

Bold: Grand slams (II) *Inside-the Park (3) ^Game-ending (7)



		HOM	E RUNS BY	PITCHERS	(46)		
Player	Date	Орр.	Pitcher	Player	Date	Орр.	Pitcher
Armando Reynoso	5/10/93	SF	Trevor Wilson	Denny Neagle	8/12/01	at CIN	Lance Davis
Armando Reynoso	8/28/93	at NYM	Bobby Jones	Jason Jennings	8/23/01	at NYM	Donnie Wall
Marvin Freeman	6/18/94	at LAD	Ramon Martinez	Denny Neagle (GS)	9/29/01	MIL	Jimmy Haynes
Bill Swift	5/7/95	LAD	Hideo Nomo	Mike Hampton	5/11/02	at NYM	Al Leiter
Marvin Freeman	5/23/95	CHC	Kevin Foster	Denny Stark	5/18/02	ATL	Kevin Millwood
Roger Bailey	7/20/96	at SD	Andy Ashby	Mike Hampton	6/24/02	at LAD	Kazuhisa Ishii
Kevin Ritz	9/2/96	at PIT	Esteban Loaiza	Mike Hampton	8/29/02	SF	Livan Hernandez
Darren Holmes	4/13/97	MON	Carlos Perez	Shawn Chacon	4/15/03	at ARI	John Patterson
Mark Thompson	4/15/97	at CHC	Kent Bottenfield	Darren Oliver	7/10/03	SF	Brian Powell
Jamey Wright	8/5/98	at PIT	Francisco Cordova	Jason Jennings	5/8/04	at CHC	Greg Maddux
Curtis Leskanic	6/9/99	SEA	Rafael Carmona	Jason Hammel	5/20/11	at MIL	Zack Greinke
Brian Bohanon	9/10/99	MIL	Bill Pulsipher	Kevin Millwood	9/7/11	ARI	Joe Saunders
Masato Yoshii	5/26/00	PIT	Francisco Cordova	Kevin Millwood	9/25/11	at HOU	Lance Pendleton
Gabe White	6/10/00	TEX	Matt Perisho	Drew Pomeranz	5/7/12	at SD	Edinson Volquez
Brian Bohanon	8/11/00	at MON	Dustin Hermanson	Alex White	9/10/12	SF	Ryan Vogelsong
Brian Bohanon	9/19/00	SD	Matt Clement	Alex White	9/16/12	at SD	Andrew Werner
Mike Hampton	4/7/01	SD	Woody Williams	Jhoulys Chacin	9/20/13	ARI	Randall Delgado
Mike Hampton	5/20/01	at FLA	Ryan Dempster	Jordan Lyles	4/30/14	at ARI	Josh Collmenter
Mike Hampton	6/5/01	HOU	Wade Miller	Chris Rusin	7/30/15	at STL	Carlos Martinez
Mike Hampton	6/5/01	HOU	Wade Miller	Kyle Kendrick	9/7/15	at SD	Ian Kennedy
Mike Hampton	6/10/01	STL	Dustin Hermanson	Tyler Anderson	7/9/16	PHI	Jerad Eickhoff
Mike Hampton	7/1/01	at ARI	Miguel Batista	Kyle Freeland	5/21/17	at CIN	Bronson Arroyo
Mike Hampton	8/9/01	at CHC	Felix Heredia	Jon Gray	7/5/17	CIN	Scott Feldman

GRAND SLAMS (100)									
Player	Date	Inn	Орр.	Pitcher	Player	Date	Inn	Орр.	Pitcher
Jim Tatum (PH)	5/4/93	8	at CHC	Dan Plesac	Yorvit Torrealba	5/29/07	4	STL	B. Looper
Charlie Hayes	7/26/93	8	ATL	Jay Howell	Garrett Atkins	6/14/07	3	at BOS	Josh Beckett
Jay Gainer (PH)	9/20/93	4	SD	Doug Brocail	Brad Hawpe	6/16/07	I.	TB	Andy Sonnanstine
Andres Galarraga	4/16/94	7	MON	Mel Rojas	Ryan Spilborghs	7/3/07	4	NYM	Joe Smith
Andres Galarraga	5/30/94	6	at NYM	Mike Maddux	Garrett Atkins	8/4/07	8	at ATL	Octavio Dotel
Dante Bichette	6/27/94	8	SD	Pablo Martinez	Jamey Carroll	8/11/07	6	CHC	Rich Hill
Howard Johnson (PH)		4	SD	Mike Campbell	lan Stewart	8/21/07	3	PIT	Tony Armas
Dante Bichette	7/17/94	3	STL	Rick Sutcliffe	Troy Tulowitzki	9/29/07	5	ARI	Dustin Nippert
Dante Bichette	5/9/95	- 1	SF	Trevor Wilson	Brad Hawpe	6/7/08	- 1	MIL	Dave Bush
Andres Galarraga	7/2/95	3	at LAD	Ramon Martinez	Matt Holliday	7/4/08	7	FLA	Logan Kensing
Andres Galarraga	9/8/95	7	CIN	Chuck McElroy	Troy Tulowitzki	9/15/08	4	SD	Wade LeBlanc
Vinny Castilla	4/6/96	- 1	at MON	Kirk Rueter	Chris lannetta	9/16/08	6	SD	Charlie Haeger
Vinny Castilla	7/12/96	7	SD	Willie Blair	Chris lannetta	5/4/09	7	at SD	Cla Meredith
Andres Galarraga	4/30/97	6	CHC	Ramon Tatis	lan Stewart	5/12/09	5	HOU	Tim Byrdak
Andres Galarraga	5/31/97	4	at FLA	Kevin Brown	Chris lannetta	5/13/09	9	HOU	Geoff Geary
Dante Bichette	9/10/97	7	HOU	John Hudek	Todd Helton	5/21/09	4	at ATL	James Parr
Ellis Burks	5/2/98	9	at NYM	Greg McMichael	Ryan Spilborghs	8/24/09	14	SF	Merkin Valdez
Larry Walker (PH)	5/6/98	6	at PHI	Jerry Spradlin	lan Stewart	9/9/10	7	SD	Luke Gregerson
Larry Walker	5/29/98	8	HOU	Doug Henry	Melvin Mora	8/11/10	8	at NYM	Manny Acosta
Dante Bichette	8/10/98	7	MON	Anthony Telford	Melvin Mora	9/18/10	8	at LAD	Jeff Weaver
leff Reed (PH)	8/16/98	8	PHI	Ricky Bottalico	Carlos González	9/23/10	7	at ARI	Blaine Boyer
Neifi Perez	7/2/99(2)	2	SD	Heath Murray	Eliezer Alfonzo	6/30/11	6	at SD	Luke Gregerson
Dante Bichette	9/17/99 ^	5	LAD	Robinson Chéco	Ramon Hernandez	4/27/12	7	vs. NYM	Bobby Parnell
Tom Goodwin	4/30/00	1	NYM	Dennis Cook	Todd Helton	4/29/12	8	vs. NYM	Tim Byrdak
leffrey Hammonds	5/2/00	1	MON	Jeremy Powell	Michael Cuddyer	5/5/12	- 1	ATL	Mike Minor
Tom Goodwin	7/17/00(2)	7	OAK	Mike Magnante	Michael Cuddyer	5/30/12	- 1	HOU	Lucas Harrell
Larry Walker	8/11/00`	6	at MON	Scott Forster	Todd Helton '	6/12/12	- 1	OAK	Tommy Milone
Todd Hollandsworth	9/13/00	1	at SD	Adam Eaton	Carlos González	7/20/12	3	at SD	Jason Marquis
Todd Helton	5/28/01	3	at LAD	Eric Gagne	Dexter Fowler	9/1/12	8	SD	Miles Mikolas
Denny Neagle	9/29/01	4	MIL	Jimmy Haynes	Josh Rutledge	9/16/12	5	at SD	Nick Vincent
Greg Norton	5/13/02	6	FLA	Gary Knotts	Nolan Arenado	5/4/13	7	TB	David Price
Greg Norton	5/30/02	1	at SD	Bobby Jones	Iordan Pacheco	5/17/13	5	SF	Madison Bumgarner
Benny Agbayani	6/5/02	4	LAD	Omar Daal	Nolan Arenado	5/3/14	5	NYM	Jenrry Mejia
Todd Hollandsworth	6/20/02	6	NYY	Mike Thurman	Ryan Wheeler	6/26/14	4	at MIL	Wily Peralta
Todd Helton	8/7/02	5	CIN	Joey Hamilton	Matt McBride	8/20/14	6	KC	Danny Duffy
Charles Johnson	6/7/03(1)	8	KC	Jason Grimsley	Michael Cuddyer	9/19/14	6	ARI	Eury De La Rosa
Chris Stynes	6/19/03 ´	1	SD	Brian Lawrence	Carlos González	8/7/15	8	at WAS	Drew Storen
Preston Wilson	8/28/03	7	SF	lim Brower	Carlos González	9/2/15	7	ARI	Keith Hessler
Larry Walker	9/23/03	1	ARI	Brandon Webb	Nolan Arenado	9/26/15	- 1	LAD	Brett Anderson
C. Johnson	4/7/04	8	at ARI	Andrew Good	Charlie Blackmon	5/31/16	7	CIN	Dayan Diaz
Matt Holliday	6/12/04	6	at TB	Rob Bell	Carlos González	6/26/16	5	ARI	Patrick Corbin
Mark Sweeney	9/7/04	7	SF	lason Schmidt	Ryan Raburn	7/15/16	9	at ATL	Dario Alvarez
Aaron Miles	5/8/05	4	at FLA	Al Leiter	Stephen Cardullo	8/31/16 (2)	i i	LAD	Bud Norris
Garrett Atkins	6/28/05	8	HOU	Russ Springer	Nick Hundley	9/2/16	8	ARI	Silvino Bracho
Todd Helton	8/27/05	5	at SD	Brian Lawrence	Carlos González	9/5/16	3	SF	Matt Moore
Garrett Atkins	9/14/05	5	at LAD	D.J. Houlton	Nolan Arenado	9/21/16	2	STL	Luke Weaver
Yorvit Torrealba	6/7/06	2	PIT	Oliver Perez	Trevor Story	4/21/17	4	SF	Johnny Cueto
Garrett Atkins	8/13/06	3	CHC	Carlos Marmol	lan Desmond	6/3/17	7	at SD	lose M. Torres
Todd Helton	9/10/06	7	WAS	Chris Schroder	Mark Reynolds	9/10/17	8	at LAD	Walker Buehler
Matt Holliday	9/24/06	5	ATL	Chuck James	Pat Valaika	9/16/17	7	SD	Cory Mazzoni
,									,

LEADOFF HOME RUNS

Colorado (72)

	_		,
Player Eric Young	4/9/93	Opp. MON	Pitcher Kent Bottenfield
Nelson Liriano	9/29/93	at SF	Salomon Torres
Eric Young	7/4/94 (2)	at CHC	Jim Bullinger
Mike Kingery	6/12/95	CIN	Kevin Jarvis
Ellis Burks	6/19/95	FLA	Chris Hammond
Eric Young	7/9/95	MON	Pedro Martinez
Eric Young	8/6/95	SD	Chris Dishman
T. Hubbard	8/25/95 4/30/96	STL at LAD	Mike Morgan Hideo Nomo
Eric Young* Eric Young	5/4/96	FLA	Chris Hammond
Eric Young	7/16/96	SF	Mark Leiter
Eric Young	8/5/96	FLA	Pat Rapp
Neifi Perez	6/2/98	ARI	Brian Anderson
Neifi Perez	7/21/98	at HOU	Mike Hampton
Darryl Hamilton	8/19/98 4/12/99	at NY SD	Masato Yoshii Woody Williams
Darryl Hamilton Neifi Perez	5/15/99	at ARI	Randy Johnson
Terry Shumpert	6/14/99	SF	Shawn Estes
Neifi Perez	9/6/00	CHC	Kerry Wood
Ronnie Belliard	9/11/03	at STL	Sterling Hitchcock
Aaron Miles	4/14/04	ARI	Elmer Dessens
Aaron Miles	7/2/04	DET	Jeremy Bonderman
Jorge Piedra Kazuo Matsui	8/24/04 9/16/06	at ATL at ARI	Russ Ortiz Claudio Vargas
Jamey Carroll	9/30/06	at CHC	Juan Mateo
Willy Taveras	6/7/07	HOU	Roy Oswalt
Dexter Fowler*	4/8/09	at ARI	Doug Davis
Ryan Spilborghs	5/2/09	at SF	Matt Cain
Carlos González	9/5/09	ARI	Doug Davis
Carlos González Carlos González	9/19/09	at ARI	Max Scherzer Dan Haren
Carlos González	4/26/10 6/4/10	ARI at ARI	lan Kennedy
Carlos González	6/27/11	at CHC	Matt Garza
Ryan Spilborghs	7/15/11	vs. MIL	Yovani Gallardo
Carlos González	7/21/11	vs. ATL	Tommy Hanson
Dexter Fowler	9/5/11	vs. ARI	Wade Miley
Dexter Fowler Tyler Colvin	5/28/12 (2) 6/12/12	vs. HOU vs. OAK	Jordan Lyles Bartolo Colon
Dexter Fowler	7/18/12	vs. PIT	James McDonald
Eric Young Jr.	8/8/12	at LAD	Chad Billingsley
Tyler Colvin	8/27/12	vs. LAD	Josh Beckett
Dexter Fowler	4/29/13	at LAD	Ted Lilly
Dexter Fowler	6/2/13	vs. LAD	Matt Magill
Charlie Blackmon Charlie Blackmon	9/24/13 5/6/14	vs. BOS	John Lackey Robbie Ross Jr.
Charlie Blackmon	5/10/14	vs. TEX at CIN	Alfredo Simon
Charlie Blackmon	6/5/14	vs. ARI	Bronson Arroyo
Charlie Blackmon	7/9/14	vs. SD	Eric Stults
Charlie Blackmon	9/24/14	at SD	Joe Weiland
Charlie Blackmon	5/3/15	at SD	James Shields
Charlie Blackmon Charlie Blackmon	6/14/15 7/3/15	at MIA at ARI	Dan Haren Chase Anderson
Charlie Blackmon	8/4/15	SEA	Vidal Nuno
Charlie Blackmon	8/24/15	at ATL	Julio Teheran
Charlie Blackmon	9/20/15	SD	James Shields
Charlie Blackmon	5/3/16	at SD	Andrew Cashner
Charlie Blackmon	5/30/16	CIN	Dan Straily
Charlie Blackmon Charlie Blackmon	5/31/16 6/21/16	CIN at NYY	Jon Moscot Ivan Nova
Charlie Blackmon	6/25/16	ARI	Shelby Miller
Charlie Blackmon	8/6/16	MIA	Andrew Cashner
Charlie Blackmon	8/9/16	TEX	A.J. Griffin
Charlie Blackmon	8/11/16	at TEX	Lucas Harrell
David Dahl	8/19/16	CHC	Kyle Hendricks
Charlie Blackmon Charlie Blackmon	9/14/16 10/2/16	at ARI MIL	Rubby De La Rosa Tyler Cravy
Charlie Blackmon	4/16/17	at SF	Jeff Samardzija
Charlie Blackmon	6/22/17	ARI	Zack Godley
Charlie Blackmon	6/30/17	at ARI	Robbie Ray
Charlie Blackmon	7/17/17	SD	Luis Perdomo
Charlie Blackmon	8/8/17	at CLE	Corey Kluber
Charlie Blackmon	8/18/17	MIL	Matt Garza

Opponents (68)

Player	Date	Орр.	Pitcher
Craig Biggio	6/11/93	HOU	Armando Reynoso
Henry Cotto	7/6/93	LA	Armando Reynoso
M. Grissom	8/31/93	MON	Greg Harris
Craig Biggio	9/15/93	HOU	Greg Harris
Tuffy Rhodes	4/24/94	CHC	David Nied
Ray Lankford	4/26/94 5/3/94	at STL STL	Armando Reynoso
Ray Lankford Jerry Browne	7/22/94	FLA	Armando Reynoso Lance Painter
Bernard Gilkey*	8/25/95	STL	Bryan Rekar
John Mabry	8/27/95	STL	Armando Reynoso
Chris Stynes	4/10/98	CIN	Darryl Kile
Chris Stynes	4/12/98	CIN	Pedro Astacio
Brant Brown	8/2/98	at CHC	Pedro Astacio
J.D. Drew	7/24/99	STL	Darryl Kile
Mike Cameron	8/5/99	at CIN	Pedro Astacio
Rondell White*	8/13/99 (2)	MON	Brian Bohanon
Al Martin	9/1/99	PIT	Luther Hackman
Placido Polanco*	4/13/00	STL	Scott Karl
Darin Erstad Paul LoDuca	7/8/00 5/23/01	at LAA LA	Brian Bohanon Pedro Astacio
Paul LoDuca	7/29/01	at LA	Shawn Chacon
Ichiro Suzuki	6/29/02	at SEA	Mike Hampton
Craig Counsell	7/8/03	at ARI	Denny Neagle
Eric Young	7/25/03	MIL	Chin-hui Tsao
Marlon Byrd	8/6/03	PhI	Chin-hui Tsao
Tony Womack	4/16/04	at STL	Denny Stark
Damian Jackson	5/9/04	at CHC	Joe Kennedy
Kaz Matsui	5/22/04	at NYM	Aaron Cook
Kaz Matsui	5/23/04	at NYM	Shawn Estes
Ray Durham	7/18/04	SF	Adam Bernero
Khalil Greene	9/11/04	SD	Jeff Francis
Luis Terrero	9/15/04	at ARI	Shawn Estes
Craig Biggio Jimmy Rollins	10/2/04 4/20/05	at HOU at PHI	Shawn Estes
Dave Roberts	5/4/05	at SD	Jamey Wright Jason Jennings
Randy Winn	8/25/05	SF	Byung-Hyun Kim
Omar Vizquel	4/22/06	SF	Aaron Cook
Jeff DaVanon*	7/23/06	at ARI	Byung-Hyun Kim
Rafael Furcal	8/8/06	at LA	Byung-Hyun Kim
Jimmy Rollins	7/7/07	PHI	Rodrigo Lopez
Chris Young	4/5/08	ARI	Jeff Francis
Hanley Ramirez*	7/4/08	FLA	Greg Reynolds
Felipe Lopez	4/6/09	ARI	Aaron Cook
Stephen Drew	9/22/10	ARI	Ubaldo Jiménez
Chris Coghlan Andrew McCutche	4/22/11 n 4/30/11	FLA PIT	Jhoulys Chacin Jason Hammel
Chris Denorfia	6/14/11	SD	Juan Nicasio
Ryan Roberts	8/29/11	ARI	Alex White
Will Venable	9/3/11	SD	Alex White
Jordan Schafer	4/7/12	at HOU	Jamie Moyer
Dee Gordon	5/1/12	LAD	Jhoulys Chacin
Jimmy Rollins	6/21/12	at PHI	Jeff Francis
Dave Sappelt	9/25/12	CHC	Jorge De La Rosa
David DeJesus	5/15/13	at CHC	Jon Garland
Nate McLouth	8/16/13	a BAL	Juan Nicasio
Will Venable Didi Gregorius	9/6/13 6/4/14	at SD ARI	Juan Nicasio Jordan Lyles
Rickie Weeks*	6/26/14	at MIL	Christian Friedrich
Dexter Fowler	7/29/15	at CHC	Eddie Butler
Matt Carpenter	7/31/15	at STL	Kyle Kendrick
Zack Cozart*	5/30/16	CIN	Chad Bettis
Dexter Fowler	8/19/16	CHC	Tyler Anderson
Trea Turner	8/28/16	at WAS	Chad Bettis
Chase Utley	8/31/16 (2)	LAD	Jeff Hoffman
Jean Segura	9/13/16	at ARI	Jorge De La Rosa
Jean Segura	9/14/16	at ARI	Jeff Hoffman
Manuel Margot Whit Merrifield	4/11/17 8/24/17	SD at KC	Antonio Senzatela German Márquez
**IIIL I IEITIIIEIG	0/27/1/	at NC	German Flarquez



^{* -} First Pitch of Game

	_		(-TO-BAC						
Date	Opp.	Players		lnn_	Date	Opp.	Players		Inn
5/4/93 7/22/93	at CHC STL	Girardi-Clark Bichette-Galarraga	Jose Guzman Bob Tewksbury	5 I	9/23/01 9/25/01	at MON SD	Ortiz-L.Walker L. Walker-Helton	Scott Stewart Trevor Hoffman	9
4/9/94	at PIT	Galarraga-Hayes	Zane Smith	4	9/30/01	MIL	Norton-Uribe	leff D'Amico	3
4/23/94	CHC	Young-Bichette	Dan Plesac	8	10/5/01	SD	Walker-Helton	Kevin Jarvis	6
4/29/94	at CHC	Bichette-Hayes	Steve Trachsel	4	5/21/02	SD	Walker-Helton	Dennis Tankersley	Ī
5/9/94	at SF	Galarraga-Hayes	Bryan Hickerson	4	5/23/02	SD	Walker-Helton	Brett Tomko	5
5/9/94 6/10/94	at SF at CIN	Mejia-Johnson Vander Wal-Castilla	Rich Monteleone I. Roper / H. Carrasco	7 Ω	6/22/02	ТВ	Butler-Walker Walker-Helton	Wilson Alvarez Wilson Alvarez	5 5
7/16/94	STL	Bichette-Galarraga	Rene Arocha	8	7/19/02	MIL	Hollandsworth-Uribe	Ruben Quevedo	2
7/23/94	FLA	Galarraga-Hayes	Rich Scheid	5	4/20/03	SD	C. Johnson-Stynes	Jake Peavy	2
5/6/95	LAD	Mejia-Kingery	Antonio Osuna	7	4/25/03	CHC	Helton-Walker	Mike Remlinger	8
7/3/95	HOU	Galarraga-Castilla	Doug Drabek	3	4/29/03	CIN	Wilson-Walker	Chris Reitsma	4
7/3/95	HOU	Bichette-Walker	Jim Dougherty	8 9	5/29/03	LAD DET	Payton-Helton Helton-Wilson	Odalis Perez	4 7
7/4/95 7/7/95	MON	Burks-Bichette Walker-Galarraga	Todd Jones Gabe White	2	6/21/03 7/25/03	MIL	Wilson-Walker	Gary Knotts Wes Obermueller	4
.,,,,,		Galarraga-Castilla	Gabe White	2	9/11/03	at STL	Payton-Pellow	Sterling Hitchcock	3
7/9/95	MON	Bichette-Walker	Pedro Martinez	6	9/27/03	at SD	Wilson-Walker	Joe Roa	5
7/23/95	NYM	Castilla-Burks	Bobby Jones	I	4/20/04	LAD	Johnson-Burnitz	Kazuhisa Ishii	2
7/29/95	at MON	Galarraga-Bichette	Jeff Fassero	8	4/27/04	FLA	Burnitz-Johnson	Darren Oliver	4
8/1/95 8/2/95	LAD LAD	Kingery-Bichette Bichette-Castilla	Ismael Valdes Kevin Tapani	3 	5/18/04	at CIN	Johnson-Holliday Burnitz-Holliday	Darren Oliver Cory Lidle	4 2
8/3/95	LAD	Bichette-Castilla	Ramon Martinez	i	5/18/04	at CIN	Burnitz-Holliday	Brian Reith	7
9/20/95	at SD	Castilla-Weiss	Tim Worrell	7	5/19/04	at CIN	Castilla-Burnitz	T. Jones / D. Graves	
4/12/96	NYM	Walker-Galarraga	Mark Clark	6	6/10/04	at NYY	González-Freeman	Jose Contreras	4
4/19/96	at NYM	Bichette-Walker	Pete Harnisch	5	7/16/04	SF	Holliday-Greene	Felix Rodriguez	7
5/4/96	FLA	Young-Burks	Chris Hammond	!	7/18/04	SF	Burnitz-Wilson	Matt Herges	9
5/21/96 6/14/96	PIT PHI	Walker-Galarraga Vander Wal-Castilla	Matt Ruebel Mitch Williams	!	8/7/04 9/13/04	CIN at ARI	Burnitz–Wilson Castilla–Burnitz	Paul Wilson Lance Cormier	2 5
6/18/96	MON	Burks-Bichette	leff Fassero	3	5/17/05	SF	Holliday-Mohr	Noak Lowry	2
6/29/96	LAD	Burks-Bichette	I. Valdes / C. Park	8	5/31/05	STL	Mohr-Greene	Mark Mulder	4
7/23/96(1)) NYM	Weiss-Burks	Bobby Jones	5	8/3/05	at SF	Shealy-González	BradHennessey	2
7/23/96(2)) NYM	Bichette-Galarraga	Pete Harnisch	1	8/21/05	CHC	Holliday-Atkins	Greg Maddux	5
0/10/07	ATI	Galarraga-Castilla	Pete Harnisch	I	9/3/05	LAD	Hawpe-Atkins	D.J. Houlton	5 4
8/10/96 8/17/96(2)	at ATL	Galarraga-Castilla Walker-Bichette	Mark Wohlers Giovanni Carrara	10 3	4/9/06 7/31/06	at SD MIL	Hawpe–Smith Atkins–Holliday	Jake Peavy Chris Capuano	3
8/20/96	STL	Galarraga-Bichette	Andy Benes	2	9/10/06	WAS	Helton–Atkins	Chris Schroder	7
9/13/96	HOU	Burks-Bichette	Shane Reynolds	6	9/19/06	SF	Atkins-Holliday	Matt Cain	3
4/5/97	at MON	Walker-Galarraga	Anthony Telford	4	6/15/07	TB	Atkins-Hawpe	James Shields	- 1
4/5/97	at MON	Burks-Walker	Dave Veres	7	8/21/07	PIT	Tulowitzki-Hawpe	Shane Youman	7
5/6/97 5/12/97	NYM at PHI	Burks-Bichette	Barry Manuel Mike Mimbs	5 5	9/27/07 6/7/08	at LAD MIL	Atkins-Hawpe	Esteban Loaiza Dave Bush	4 1
5/26/97	STL	Bichette-Coles Galarraga-Castilla	Mark Petkovsek	8	6/21/08	NYM	Hawpe-lannetta Atkins-Hawpe	Pedro Martinez	5
5/29/97	at FLA	Walker-Galarraga	Alex Fernandez	6	7/20/08	PIT	Baker-Holliday	Zack Duke	5
		Galarraga-Bichette	Alex Fernandez	6	4/6/09	at ARI	Tulowitzki-lannetta	Brandon Webb	4
6/7/97	FLA	Walker-Galarraga	Rick Helling	Ţ	4/8/09	at ARI	Torrealba-Stewart	Billy Buckner	7
(120/07	ANIA	Galarraga-Bichette	Rick Helling	!	5/6/09	SF	Murton-Torrealba	Randy Johnson	5
6/30/97 7/25/97	ANA CHC	Walker-Galarraga Bichette-Castilla	Kevin Gross Kevin Foster	i	6/4/09 6/18/09	at HOU TB	Hawpe-Atkins Barmes-Helton	Wandy Rodriguez Matt Garza	5 3
8/9/97	PIT	Walker-Galarraga	Steve Cooke	i	7/31/09	at CIN	lannetta-González	David Weathers	8
9/15/97	at FLA	Walker-Galarraga	Alex Fernandez	7	8/30/09	at SF	Helton-Tulowitzki	Matt Cain	5
9/16/97	at FLA	Walker-Galarraga	Antonio Alfonseca	5	9/3/09	NYM	lannetta-Stewart	Pat Misch	7
9/18/97	at SD	Walker-Galarraga	Tim Worrell	8	5/15/10(2)		González-Smith	Luis Atilano	3
5/10/98	at MON	Bichette-Helton	Anthony Telford	8	5/26/10	ARI	González-Smith	Juan Gutierrez	7
5/13/98 5/29/98	CHC HOU	Castilla-Helton Walker-Castilla	Steve Trachsel Doug Henry	5 8	5/27/10	ARI	Smith-González González-Spilborghs	Dan Haren Dan Haren	7
5/31/98	HOU	Castilla-Helton	Jose Lima	Ĭ	7/27/10	PIT	Hawpe-Barmes	Zach Duke	5
6/26/98	OAK	Helton-J. Reed	Jim Dougherty	7	8/4/10	SF	González-Tulowitzki	Denny Bautista	6
9/4/98	SD	Castilla-Helton	Alex Hitchcock	4	9/22/10	at ARI	Mora-Helton	Rodrigo Lopez	- 1
4/25/99	at SF	Echevarria-Hamilton	Alan Embree	7	4/14/11	at NYM	González-Tulowitzki	R. Dickey / B. Parnell	
6/9/99	SEA	Abbott-Bichette	J. Fassero / M. Suzuki	5	4/14/12	vs. ARI vs. LAD	Colvin-Hernandez	Josh Collmenter	2
6/22/99 6/28/99	CHI at SD	Bichette-Castilla Walker-Bichette	Steve Trachsel W. Cunnane / T. Hoffman	9	6/1/12 6/15/12	at DET	Nelson-Cuddyer González-Cuddyer	Josh Lindblom Luis Marte	8 10
7/26/99	HOU	Bichette-Barry	Trever Miller	7	6/23/12	at TEX	Nieves-Fowler	Michael Kirkman	5
7/31/99	at STL	Bichette-Castilla	Larry Luebbers	3	4/24/13	vs. ATL	Cuddyer-Rutledge	Tim Hudson	2
8/15/99(2)		Bichette-Castilla	Steve Bennett	4	5/16/13	vs. SF	Helton-Arenado	Matt Cain	2
8/30/99	PIT	Helton-Echevarria	Chris Peters	5	6/5/13	at CIN	González-Tulowitzki	Manny Parra	8
9/1/99 9/10/99	PIT	Helton-Barry	Jason Schmidt	6	6/28/13 5/10/14	vs. SF at CIN	Cuddyer-Rosario	Barry Zito	3
9/10/99	MIL NYM	Helton-Castilla Castilla-Clemente	Bill Pulsipher Octavio Dotel	I 3	5/10/14	at CIN at CIN	Blackmon-Dickerson Dickerson-Tulowitzki	Alredo Simon J.J. Hoover	1 6
9/17/99	LAD	Bichette-Helton	Robinson Checo	5	9/3/14	vs. SF	Arenado-Dickerson	Ryan Vogelsong	5
4/13/00	STL	Helton-Bragg	Darryl Kile	2	6/6/15	vs. MIA	González-Rosario	D. Phelps / A. Rienzo	
5/1/00	MON	Helton-Hammonds	Dustin Hermanson	3	7/26/15	vs. CIN	Arenado-Paulsen	Michael Lorenzen	3
5/24/00	CHI	Hammonds-Carpenter	Kyle Farnsworth	6	8/22/15	vs. NYM	Blackmon-Reyes	J. Niese / E. O'Flaherty	6
7/4/00	PHI	Cirillo-Helton	Kent Bottenfield	Ī	9/4/15	vs. SF	González-Arenado	Chris Heston	Ī
8/27/00 9/29/00	at PIT at ATL	Helton-Hollandsworth Hollandsworth-Shumpert	Bronson Arroyo Andy Ashby	5 5	4/4/16 4/10/16	at ARI vs. SD	Story-González González-Arenado	Zack Greinke James Shields	3 1
4/4/01	STL	Helton-Cirillo	Alan Benes	2	4/10/16	vs. SD vs. SD	Story-González	Brandon Maurer	8
4/12/01	at STL	L. Walker-Helton	Dustin Hermanson	7	4/29/16	at ARI	Story-Arenado	Robbie Ray	5
5/10/01	NYM	Gant-Helton	Glendon Rusch	6	6/2/16	vs. CIN	González-Arenado	Alfredo Simon	4
5/20/01	at FLA	L. Walker-Helton	Ryan Dempster	1	6/14/16	vs. NYY	Story-Raburn	Nathan Eovaldi	4
6/1/01	SF	Perez-L. Walker	Kirk Rueter	3	6/20/16	at MIA	Reynolds-Hundley	Paul Clemens	2
6/3/01	SF	L. Walker-Helton	Mark Gardner	3	8/3/16	vs. LAD	LeMahieu-González	Brock Stewart	5
6/8/01	STL	Helton-Gant	Alan Benes	8	8/12/16	at PHI	Blackmon-LeMahieu	David Hernandez	9
7/28/01 8/24/01	LAD at MIL	Cirillo-Helton Ortiz-L.Walker	Chan Ho Park Allen Levrault	3 5	8/28/16 9/2/16	at WAS vs. ARI	Arenado-Dahl Hundley-Descalso	Lucas Giolito Silvino Bracho	3 8
9/6/01	LAD	Ortiz-E.vvaiker Ortiz-Fasano	Giovanni Carrara	8	9/7/16	vs. ARI vs. SF	Dahl-Murphy	Albert Suarez	4
	ARI	Ortiz-Helton	Curt Schilling	3		ack-to-ba	ck-to-back HR	Juli C Gual CE	•
9/18/01 9/18/01	ARI	Helton-Cirillo	Byung-Hyung Kim	9					

	BACK-TO-BACK HOME RUNS, CONTINUED												
Date	Орр.	Players	Pitcher(s)	Inn	1 1	Date	Орр.	Players	Pitcher(s)	Inn			
4/4/16	at ARI	Story-González	Zack Greinke	3	1	9/2/16	ARI	Hundley-Descalso	Silvino Bracho	8			
4/10/16	SD	González-Arenado	James Shields	- 1	9	9/7/16	SF	Dahl-Murphy	Albert Suarez	4			
4/10/16	SD	Story-González	Brandon Maurer	8		4/8/17	vs. LAD	Reynolds-Parra	Clayton Kershaw	6			
4/29/16	at ARI	Story-Arenado	Robbie Ray	5	8	8/26/17	at ATL	Blackmon-LeMahieu	Arodys Vizcaino	9			
6/2/16	CIN	González-Arenado	Alfredo Simon	4	1 9	9/24/17	at SD	Valaika-Blackmon	Buddy Baumann	9			
6/14/16	NYY	Story-Raburn	Nathan Eovaldi	4	Ι.								
6/20/16	at MIA	Reynolds-Hundley	Paul Clemens	2	'	Bold = I	back-to-ba	ack-to-back HR					
8/3/16	LAD	LeMahieu-González	Brock Stewart	5									
8/12/16	at PHI	Blackmon-LeMahieu	David Hernandez	9									
8/28/16	at WAS	Arenado-Dahl	Lucas Giolito	3									

MOST BACK-TO-BACK HR

Rk.	Player HR	t
Τ.	Todd Helton35	5
2.	Larry Walker	1
3.	Dante Bichette	
4.	Andres Galarraga	5
5.	Vinny Castilla	3

TOP BACK-TO-BACK DUOS

I.	Larry Walker-Andres Galarraga
2.	Larry Walker-Todd Helton 9
	Walker-Helton (8), Helton-Walker (1)
3.	Andres Galarraga-Dante Bichette 7
	Galarraga-Bichette (4), Bichette-Galarraga (3)
4.	Dante Bichette-Vinny Castilla 6
	all 6 in that order

GAME-ENDING HOME RUNS (50)

Player	Date	Opponent	Pitcher	Inn.	On	Final
Ellis Burks	4/17/94	Montreal	Gil Heredia	10	0	6-5
Dante Bichette	4/26/95	New York-NL	Mike Remlinger	14	2	11-9
Ellis Burks (PH)	6/2/95	Pittsburgh	Danny Miceli	9	2	7-4
Vinny Castilla	8/20/95	Chicago-NL	Turk Wendell	9	- 1	4-2
John Vander Wal (PH)	5/18/96	St. Louis	Dennis Eckersley	9	2	9-8
Dante Bichette	7/11/96	San Diego	Trevor Hoffman	10	2	8-5
Dante Bichette	8/20/96	St. Louis	T.J. Mathews	13	- 1	5-4
Larry Walker	6/5/97	San Diego	Terry Burrows	11	- 1	9-7
Dante Bichette	5/31/98	Houston	Doug Henry	9	- 1	7-5
Vinny Castilla	6/3/98	Arizona	Gregg Olson	9	- 1	3-2
Neifi Perez	9/27/98	San Francisco	Robb Nen	9	0	9-8
Larry Walker	5/21/99	Arizona	John Frascatore	11	0	8-7
Dante Bichette	5/23/99	Arizona	Gregg Olson	9	- 1	7-6
Todd Helton	6/18/99	Florida	Matt Mantei	9	- 1	11-10
Larry Walker	8/18/99	Atlanta	John Rocker	9	2	4-1
Todd Helton	5/27/00	Pittsburgh	lason Christiansen	9	0	7-6
Todd Hollandsworth	4/15/01	Arizona	Matt Mantei	10	2	10-7
Larry Walker	6/2/01	San Francisco	Chad Zerbe	9	- 1	7-5
Todd Helton	7/31/01	Philadelphia	Rheal Cormier	9	0	7-6
leff Cirillo	9/18/01	Arizona	Byung-Hyung Kim	9	0	10-9
Todd Zeile	6/20/02	New York-AL	Steve Karsay	10	2	14-11
Todd Helton	8/21/03	Florida	Braden Looper	9	0	5-4
Vinny Castilla	5/17/04	Philadelphia	Tim Worrell	9	i	7-6
Clint Barmes	4/4/05	San Diego	Trevor Hoffman	9	i	12-10
Dustan Mohr	8/8/05 (1)	Florida	Valerio de los Santos	тi	Ó	4-3
Matt Holliday	4/29/07	Atlanta	Steve Colyer	ii	i	9-7
Todd Helton	9/18/07 (G2)	Los Angeles-NL	Takashi Saito	9	i	9-8
Omar Ouintanilla	8/24/08	Cincinnati	Mike Lincoln	12	Ó	4-3
Todd Helton	6/20/09	Pittsburgh	Jesse Chavez	9	i	9-7
Ryan Spilborghs	8/24/09	San Francisco	Merkin Valdez	14	3	6-4
Chris Iannetta	9/29/09	Milwaukee	David Weathers	ii	ĭ	7-5
Chris lannetta	4/14/10	New York-NL	Jenrry Mejia	10	Ö	6-5
Miguel Olivo	5/12/10	Philadelphia	Chad Durbin	10	0	4-3
ason Giambi	6/23/10	Boston	Jonathan Papelbon	9	ĭ	8-6
Seth Smith	7/6/10	St. Louis	Ryan Franklin	9	2	12-9
Chris lannetta	7/7/10	St. Louis	Evan MacLane	9	0	8-7
Carlos González	7/31/10	Chicago-NL	Sean Marshall	9	0	6-5
lason Giambi	9/12/10	Arizona	Sam Demel	9	i	4-2
lason Giambi	8/15/11	Florida	Randy Choate	9	2	7-4
Todd Helton	4/14/12	Arizona	J.J. Putz	9	ĺ	8-7
lason Giambi	5/2/12		Scott Elbert	9	2	8-5
		Los Angeles-NL		9	0	8-5 10-9
Nolan Arenado	6/7/13	San Diego	Joe Thatcher	9	-	
Charlie Culberson	5/3/14	New York-NL	Kyle Farnsworth		- !	11-10
Justin Morneau	5/18/14	San Diego	Dale Thayer	10	I	8-6
Drew Stubbs	8/17/14 (G1)	Cincinnati	J.J. Hoover	9	2	10-9
Wilin Rosario	9/18/14	Arizona	Addison Reed	9	. !	7-6
Michael McKenry	8/5/215	Seattle	Mayckol Guaipe	Ш	1	7-5
Carlos González	9/26/15	Los Angeles-NL	Yimi Garcia	9	1	8-6
Mark Reynolds	6/26/16	Arizona	Silvino Bracho	9	1	9-7
Nolan Arenado	6/18/17	San Francisco	Mark Melancon	9	2	7-5

EXTRA-INNING HOME RUNS (56)

Player	Date	Opp.	Inn.	On	Pitcher
Dante Bichette	5/20/93	at SD	П	0	Gene Harris
Dante Bichette	8/23/93	at PHI	13	0	Roger Mason
Ellis Burks	4/17/94	MON	10	0	Gil Heredia
Dante Bichette	4/26/95	NYM	14	2	Mike Remlinger
Dante Bichette	7/11/96	SD	10	2	Trevor Hoffman
Andres Galarraga	8/10/96	at ATL	10	0	Mark Wohlers
Vinny Castilla	8/10/96	at ATL	10	0	Mark Wohlers
Dante Bichette	8/20/96	STL	13	- 1	T.J. Mathews
Dante Bichette	9/24/96	at SD	- 11	0	Trevor Hoffman
Vinny Castilla	4/28/97	at HOU	10	0	Billy Wagner
Larry Walker	6/5/97	SD	- 11	- 1	Terry Burrows
Jeff Reed	7/14/97	LA	10	0	Todd Worrell
Vinny Castilla	7/22/97	at MON	12	- 1	Dave Veres
Ellis Burks	9/6/97 (I) STL	12	0	Dennis Eckersley
Ellis Burks	6/15/98	at SF	12	- 1	John Johnstone
Larry Walker	5/21/99	ARI	- 11	0	John Frascatore
Todd Helton	6/2/99	at ATL	- 11	0	Russ Springer
Edgard Clemente	8/19/99	ATL	14	0	Bruce Chen
Bubba Carpenter	5/16/00	at NYM	- 11	0	Turk Wendell
Ben Petrick	8/30/00	at PHI	- 11	0	Wayne Gomes
T Hollandsworth	4/15/01	ARI	10	2	Matt Mantei
Larry Walker	5/12/02	at NYM	13	- 1	Kane Davis
Bobby Estalella	5/28/02	at SD	12	0	Jeremy Fikac
Todd Zeile	6/20/02	NYY	10	2	Steve Karsay
Chris Stynes	6/30/03	ARI	12	2	Jose Valverde
Greg Norton	8/12/03	at MON	- 11	2	Rocky Biddle
Todd Greene	4/8/04	at ARI	- 11	0	Steve Randolph
Todd Helton	5/9/04	at ChC	10	0	Joe Borowski

Player	Date	Орр.	Inn.	On	Pitcher
Larry Walker	6/25/04	at CLE	10	- 1	Jose Jiménez
Todd Helton	7/22/05	at PIT	10	- 1	Jose Mesa
Dustan Mohr	8/8/05 (I) FLA	- 11	0	Valerio de los Santos
Matt Holliday	4/29/07	ATL	- 11	- 1	Steve Colyer
Troy Tulowitzki	6/22/07	at TOR	10	- 1	Jeremy Accardo
Troy Tulowitzki	6/28/07	at HOU	- 11	0	Brian Moehler
Brad Hawpe	9/21/07	at SD	14	0	Joe Thatcher
Omar Quintanilla	8/24/08	CIN	12	0	Mike Lincoln
Ryan Spilborghs	8/24/09	SF	14	3	Merkin Valdez
Chris lannetta	9/29/09	MIL	- 11	- 1	David Weathers
Chris lannetta	4/14/10	NYM	10	0	Jenrry Mejia
Ian Stewart	5/5/10	at SD	12	0	Tim Stauffer
Miguel Olivo	5/12/10	PHI	10	0	Chad Durbin
Todd Helton	8/7/10	at PIT	10	- 1	Sean Gallagher
Carlos González	4/29/12	NYM	10	0	Frank Francisco
Carlos González	6/15/12	at DET	10	2	Luis Marte
Michael Cuddyer	6/15/12	at DET	10	0	Luis Marte
Troy Tulowitzki	5/25/13	at SF	10	0	Sergio Romo
Justin Morneau	4/24/14	SF	- 11	- 1	Sergio Romo
Justin Morneau	5/18/14	SD	10	- 1	Dale Thayer
Corey Dickerson	8/10/14	at ARI	10	0	Oliver Perez
Wilin Rosario	4/8/15	at MIL	10	0	Francisco Rodriguez
Michael McKenry	8/5/15	SEA	- 11	- 1	Mayckol Guaipe
Nolan Arenado '	9/15/15	at LAD	16	0	Mat Latos
Charlie Blackmon	8/27/16	at WAS	- 11	- 1	Yusmeiro Petit
Carlos González	8/27/16	at WAS	- 11	- 1	Yusmiero Petit
Mark Reynolds	9/11/16	at SD	10	0	Kevin Quackenbush
Charlie Blackmon	8/9/17	at CLE	12	0	Zach McAllister

INSIDE-THE-PARK HOME RUNS

Rockies (17)

Opponents (14)

Player	Date	Inn	Opp.	Pitcher
Ellis Burks	4/15/94	6	MON	Jeff Fassero
Eric Young	4/23/94	8	CHC	Dan Plesac
Ellis Burks	6/14/96	1	PHI	Mike Williams
Mike Lansing	9/6/98	6	SD	Scott Sanders
Larry Walker	5/17/99	9	CIN	Pete Harnisch
Tom Goodwin	4/5/00	2	at ATL	Kevin Millwood
Clint Barmes	5/8/05	2	at FLA	Al Leiter
Dustan Mohr*	7/10/05	4	SD	Dennys Reyes
Garrett Atkins	9/23/07	7	at SD	W. Ledezma
Jeff Baker	6/17/08	3	CLE	Paul Byrd
Seth Smith*	7/18/08	7	PIT	Tyler Yates
Clint Barmes	9/22/09	7	SD	Luis Perdomo
Eric Young Jr.#	8/8/12	1	at LAD	Chad Billingsley
Brandon Barnes*	6/5/14	8	ARI	Brad Ziegler
Brandon Barnes	6/14/14	9	at SF	Sergio Romo
Charlie Blackmon	4/21/17	4	SF	Johnny Cueto
Charlie Blackmon	7/16/17	7	at NYM	Chasen Bradford

Player	Date	Inn	Opp.	Pitcher
Deion Sanders	7/26/93	3	ATL	Curtis Leskanic
Fred McGriff	7/27/93	6	ATL	Steve Reed
Steve Finley	9/14/93 (2)	7	HOU	Gary Wayne
Kurt Abbott	9/9/95	- 1	at FLA	Kevin Ritz
Kurt Abbott	5/29/97	3	at FLA	Bobby Jones
Rey Sanchez^	6/11/04	10	at TB	Shawn Chacon
Jayson Werth	4/21/08	6	PHI	Mark Redman
Andres Torres	7/4/10	8	SF	Jason Hammel
Trent Oeltjen	8/20/11	12	LAD	Matt Reynolds
Conor Gillaspie	9/27/11	7	at SF	Esmil Rodgers
Nori Aoki	4/20/12	4	at MIL	Jhoulys Chacin
Angel Pagan [^]	5/25/13	10	at SF	Rafael Betancourt
Philip Gosselin	10/1/15	7	at ARI	Justin Miller
Kelby Tomlinson	10/3/15	I	SF	Chris Rusin

^{*-}Pinch-Hit HR

^{^-}Game-ending

^{#-}Leadoff HR

Coors Field Home Run History

YEAR-BY-YEAR AT COORS FIELD

Year	Rockies	Visitors	Total	Per Gm	Year	Rockies	Visitors	Total	Per Gm
1995	134	107	241	3.3	2007	103	82	185	2.3
1996	149	122	271	3.3	2008	92	82	174	2.1
1997	124	121	245	3.0	2009	98	74	172	2.1
1998	111	101	212	2.6	2010	108	79	187	2.3
1999	144	159	303	3.7	2011	94	101	195	2.4
2000	112	133	245	3.0	2012	100	118	218	2.7
2001	124	144	268	3.3	2013	88	71	159	1.9
2002	97	135	232	2.9	2014	119	90	209	2.6
2003	113	117	230	2.8	2015	102	100	202	2.5
2004	111	110	221	2.7	2016	116	99	215	1.3
2005	86	84	170	2.1	2017	110	98	208	2.6
2006	75	93	168	2	Total	2.510	2.420	4.930	2.6

SINGLE-GAME HOME RUNS AT COORS FIELD

Combined

- July 2, 2002 vs. SF (Col 3, SF 7) 10
- May 1, 2000 vs. MON (Col 5, Mon 5)
- Aug. 14, 1999 vs. MON (Col 6, Mon 4)
- 10 June 9, 1999 vs. SEA (Col 5, Sea 5)
- 10 June 30, 1996 vs. LA (Col 4, LA 6)

Rockies

- May 31, 2016 vs. Cincinnati
- July 4, 2008 vs. Florida
- 6 Sept. 17, 1999 vs. Los Angeles-NL
- Aug. 14, 1999 vs. Montreal 6
- June 9, 1999 vs. Seattle

Opponents

- July 2, 2002 vs. San Francisco
- 6 April 23. 2014 vs. San Francisco
- April 8, 2014 vs. Chicago-AL Sept. 18, 2011 vs. San Francisco
- Aug. 22, 2007 vs. Pittsburgh
- Sept. 16, 2003 vs. Houston
- Aug. 21, 2002 vs. Montreal
- 6 Aug. 10, 2002 vs. Chicago-NL
- lune 12, 2001 vs. Seattle
- June 14. 2000 vs. Houston
- May 19, 1999 vs. Cincinnati
- Sept. 27, 1997 vs. Los Angeles June 30, 1996 vs. Los Angeles
- June 29, 1996 vs. Los Angeles

MOST HOME RUNS AT COORS FIELD

All Players				Visitors			Team				
No.	Player	HR	No.	Player	HR	No.	Player	HR			
1.	Todd Helton	227	I.	Barry Bonds	26	I.	Colorado Rockies	2,510			
2.	Larry Walker	154	2.	Eric Karros	21	2.	San Francisco Giants	285			
3.	Vinny Castilla	132		Sammy Sosa	21	3.	San Diego Padres	248			
4.	Carlos González	129	4.	Jeff Kent	20	4.	Los Angeles Dodgers	241			
5.	Dante Bichette	Ш		Ryan Klesko	20	5.	Arizona Diamondbacks	211			
6.	Troy Tulowitzki	107	6.	Adrian González	19	6.	Cincinnati Reds	145			
7.	Matt Holliday	91		Matt Kemp	19	7.	Chicago Cubs	130			
8.	Nolan Arenado	85	8.	Adrian Beltre	18	8.	Washington/Montreal	126			
9.	Andres Galarraga	73	9.	Mike Piazza	17	9.	Atlanta Braves	124			
10.	C. Blackmon / B. Hawpe	61		Luis González	17	10.	St. Louis Cardinals	120			

	STSEASO		OPPONENTS					
Player Vinny Castilla Larry Walker Yorvit Torrealba Matt Holliday Matt Holliday Matt Holliday Brad Hawpe Garrett Atkins Carlos González	Date Oct. 3, 1995 Oct. 4, 1995 Oct. 14, 2007 Oct. 14, 2007 Oct. 15, 2007 Oct. 27, 2007 Oct. 28, 2007 Oct. 28, 2007 Oct. 11, 2009	Opponent Atlanta Atlanta Arizona Arizona Arizona Boston Boston Boston Philadelphia	Player Marquis Grissom Chipper Jones Chipper Jones Marquis Grissom Marquis Grissom Shane Victorino Mark Reynolds Chris Snyder Mike Lowell Bobby Kielty	Date Oct. 3, 1995 Oct. 3, 1995 Oct. 4, 1995 Oct. 4, 1995 Oct. 4, 1995 Oct. 6, 2007 Oct. 14, 2007 Oct. 15, 2007 Oct. 28, 2007 Oct. 28, 2007	Team Atlanta Atlanta Atlanta Atlanta Atlanta Atlanta Atlanta Philadelphia Arizona Arizona Boston Boston			
			Chase Utley Shane Victorino Jayson Werth	Oct. 11, 2009 Oct. 12, 2009 Oct. 12, 2009	Philadelphia Philadelphia Philadelphia			

(Coors Field Home Run History, continued)

LONGEST HOME RUNS AT COORS FIELD									
Distance	Player	Team	Date	Pitcher	Inning				
I. ^ 504'	Giancarlo Stanton	Miami	8/6/16	Chad Bettis	5				
2. * 496'	Mike Piazza	Los Angeles-NL	9/26/97	Darren Holmes	6				
3. 494'	Giancarlo Stanton	Miami	8/17/12	Josh Roenicke	6				
4. 493'	Larry Walker	Oakland	8/31/97	Mike Oquist	5				
^ 493'	Michael Taylor	Washington	8/20/15	Yohan Flande	7				
7. 492'	Barry Bonds	San Francisco	8/27/02	Denny Stark	1				
7. 490'	Sammy Sosa	Chicago-NL	8/10/02	Shawn Chacon	3				
8. 488'	Barry Bonds	San Francisco	9/9/01	Scott Elarton	1				
9. 487'	Andres Galarraga	Seattle	8/28/97	Omar Olivares	6				
10. ^ 484'	Giancarlo Stanton	Miami	6/5/15	Eddie Butler	3				
^ 484'	Mark Reynolds	Atlanta	7/21/16	Hunter Cervenka	5				

^{*}Off the LCF billboard between the scoreboard and Rockpile

ALL-TIME HOME RUNS BY BALLPARK

MOST HOME RUNS HIT AT HOME, MLB HISTORY HR Club Year Home Park 153 Texas Rangers 2005 Ameriquest Field in Arlington 149 Colorado Rockies 1996 Coors Field 146 Toronto Blue Jays 2010 Rogers Centre 145 Chicago White Sox 2004 U.S. Cellular Field 144 Colorado Rockies 1999 Coors Field 143 Chicago White Sox 2008 U.S. Cellular Field 140 New York Yankees 2017 Yankee Stadium (new) 140 Texas Rangers 2003 The Ballpark at Arlington 138 New York Yankees 2012 Yankee Stadium 137 Chicago Cubs 2004 Wrigley Field 136 Chicago White Sox 2006 U.S. Cellular Field 136 New York Yankees 2017 Camden Yards 135 Baltimore Orioles 2017 Camden Yards 135 Houston Astros 2000 Enron Field 134 Colorado Rockies 1995 Coors Field MOST HOME RUNS BY BALLPARK, MLB HISTORY HR Park, City Home Club(s) Year 303 Coors Field, Denver Colorado Rockies 1999 277 U.S. Cellular Field, Chicago Chicago White Sox 2004 271 Coors Field, Denver Colorado Rockies 1996 268 Coors Field, Denver Colorado Rockies 2001 266 Enron Field, Houston Houston Astros 2000 253 Sportsman's Park, St. Louis St. Louis Cardinals 1925									
HR Club Year Home Park	MOST	HOME BLINS I	шт лт	HOME MIR HIS	TORY				
153 Texas Rangers 2005 Ameriquest Field in Arlington 149 Colorado Rockies 1996 Coors Field 146 Toronto Blue Jays 2010 Rogers Centre 145 Chicago White Sox 2004 U.S. Cellular Field 144 Colorado Rockies 1999 Coors Field 143 Chicago White Sox 2008 U.S. Cellular Field 140 New York Yankees 2017 Yankee Stadium (new) 140 Texas Rangers 2003 The Ballpark at Arlington 138 New York Yankees 2012 Yankee Stadium 137 Chicago Cubs 2004 Wrigley Field 136 Chicago White Sox 2006 U.S. Cellular Field 136 New York Yankees 2009 Yankee Stadium (new) 135 Baltimore Orioles 2017 Camden Yards 135 Houston Astros 2000 Enron Field 134 Colorado Rockies 1995 Coors Field MOST HOME RUNS BY BALLPARK, MLB HISTORY HR Park, City Home Club(s) Year 303 Coors Field, Denver Colorado Rockies 1999 277 U.S. Cellular Field, Chicago Chicago White Sox 2004 271 Coors Field, Denver Colorado Rockies 1996 268 Coors Field, Denver Colorado Rockies 2001 266 Enron Field, Houston Houston Stross 2000				· ·	, i OK i				
149 Colorado Rockies 1996 Coors Field 146 Toronto Blue Jays 2010 Rogers Centre 145 Chicago White Sox 2004 U.S. Cellular Field 144 Colorado Rockies 1999 Coors Field 143 Chicago White Sox 2008 U.S. Cellular Field 140 New York Yankees 2017 Yankee Stadium (new) 140 Texas Rangers 2003 The Ballpark at Arlington 138 New York Yankees 2012 Yankee Stadium 137 Chicago Cubs 2004 Wrigley Field 136 Chicago White Sox 2006 U.S. Cellular Field 136 New York Yankees 2019 Yankee Stadium 137 Chicago Cubs 2004 Urigley Field 136 New York Yankees 2009 Yankee Stadium (new) 135 Baltimore Orioles 2017 Camden Yards 135 Houston Astros 2000 Enron Field 134 Colorado Rockies 1995 Coors Field MOST HOME RUNS BY BALLPARK, MLB HISTORY HR Park, City Home Club(s) Year 303 Coors Field, Denver Colorado Rockies 1999 277 U.S. Cellular Field, Chicago Chicago White Sox 2004 271 Coors Field, Denver Colorado Rockies 1996 268 Coors Field, Denver Colorado Rockies 1996 266 Enron Field, Houston Houston Astros 2000					ngton				
146 Toronto Blue Jays 2010 Rogers Centre 145 Chicago White Sox 2004 U.S. Cellular Field 144 Colorado Rockies 1999 Coors Field 143 Chicago White Sox 2008 U.S. Cellular Field 140 New York Yankees 2017 Yankee Stadium (new) 140 Texas Rangers 2003 The Ballpark at Arlington 138 New York Yankees 2012 Yankee Stadium 137 Chicago Cubs 2004 Wrigley Field 136 Chicago White Sox 2006 U.S. Cellular Field 136 New York Yankees 2009 Yankee Stadium (new) 135 Baltimore Orioles 2017 Camden Yards 135 Houston Astros 2000 Enron Field 134 Colorado Rockies 1995 Coors Field MOST HOME RUNS BY BALLPARK, MLB HISTORY HR Park, City Home Club(s) Year 303 Coors Field, Denver Colorado Rockies 1999 277 U.S. Cellular Field, Chicago Chicago White Sox 2004 271 Coors Field, Denver Colorado Rockies 1996 268 Coors Field, Denver Colorado Rockies 1996 268 Coors Field, Houston Houston Astros 2000		· ·			ligion				
145									
144 Colorado Rockies 1999 Coors Field 143 Chicago White Sox 2008 U.S. Cellular Field 140 New York Yankees 2017 Yankee Stadium (new) 140 Texas Rangers 2003 The Ballpark at Arlington 138 New York Yankees 2012 Yankee Stadium 137 Chicago Cubs 2004 Wrigley Field 136 Chicago White Sox 2006 U.S. Cellular Field 136 New York Yankees 2009 Yankee Stadium (new) 135 Baltimore Orioles 2017 Camden Yards 135 Houston Astros 2000 Enron Field 134 Colorado Rockies 1995 Coors Field MOST HOME RUNS BY BALLPARK, MLB HISTORY HR Park, City Home Club(s) Year 303 Coors Field, Denver Colorado Rockies 1999 277 U.S. Cellular Field, Chicago Chicago White Sox 2004 271 Coors Field, Denver Colorado Rockies 1996 268 Coors Field, Denver Colorado Rockies 2001 266 Enron Field, Houston Houston Stross 2000									
143 Chicago White Sox 2008 U.S. Cellular Field 140 New York Yankees 2017 Yankee Stadium (new) 140 Texas Rangers 2003 The Ballpark at Arlington 138 New York Yankees 2012 Yankee Stadium 137 Chicago Cubs 2004 Wrigley Field 136 Chicago White Sox 2006 U.S. Cellular Field 136 New York Yankees 2009 Yankee Stadium (new) 135 Baltimore Orioles 2017 Camden Yards 135 Houston Astros 2000 Enron Field 134 Colorado Rockies 1995 Coors Field MOST HOME RUNS BY BALLPARK, MLB HISTORY HR Park, City Home Club(s) Year 303 Coors Field, Denver Colorado Rockies 1999 277 U.S. Cellular Field, Chicago Chicago White Sox 2004 271 Coors Field, Denver Colorado Rockies 1996 268 Coors Field, Denver Colorado Rockies 2001 266 Enron Field, Houston Houston Astros 2000		•							
140 New York Yankees 2017 Yankee Stadium (new) 140 Texas Rangers 2003 The Ballpark at Arlington 138 New York Yankees 2012 Yankee Stadium 137 Chicago Cubs 2004 Wrigley Field 136 Chicago White Sox 2006 U.S. Cellular Field 136 New York Yankees 2009 Yankee Stadium (new) 135 Baltimore Orioles 2017 Camden Yards 135 Houston Astros 2000 Enron Field 134 Colorado Rockies 1995 Coors Field MOST HOME RUNS BY BALLPARK, MLB HISTORY		•••••••••••••••••••••••••••••••••••							
140		0							
138 New York Yankees 2012 Yankee Stadium 137 Chicago Cubs 2004 Wrigley Field 136 Chicago White Sox 2006 U.S. Cellular Field 136 New York Yankees 2009 Yankee Stadium (new) 135 Baltimore Orioles 2017 Camden Yards 135 Houston Astros 2000 Enron Field 134 Colorado Rockies 1995 Coors Field MOST HOME RUNS BY BALLPARK, MLB HISTORY HR Park, City Home Club(s) Year 303 Coors Field, Denver Colorado Rockies 1999 277 U.S. Cellular Field, Chicago Chicago White Sox 2004 271 Coors Field, Denver Colorado Rockies 1996 268 Coors Field, Denver Colorado Rockies 1996 266 Enron Field, Houston Houston Astros 2000				` '					
137					n				
136 Chicago White Sox 2006 U.S. Cellular Field 136 New York Yankees 2009 Yankee Stadium (new) 135 Baltimore Orioles 2017 Camden Yards 135 Houston Astros 2000 Enron Field 134 Colorado Rockies 1995 Coors Field MOST HOME RUNS BY BALLPARK, MLB HISTORY HR Park, City Home Club(s) Year 303 Coors Field, Denver Colorado Rockies 1999 277 U.S. Cellular Field, Chicago Chicago White Sox 2004 271 Coors Field, Denver Colorado Rockies 1996 268 Coors Field, Denver Colorado Rockies 2001 266 Enron Field, Houston Houston Astros 2000									
136 New York Yankees 2009 Yankee Stadium (new) 135 Baltimore Orioles 2017 Camden Yards 135 Houston Astros 2000 Enron Field 134 Colorado Rockies 1995 Coors Field MOST HOME RUNS BY BALLPARK, MLB HISTORY HR Park, City Home Club(s) Year 303 Coors Field, Denver Colorado Rockies 1999 277 U.S. Cellular Field, Chicago Chicago White Sox 2004 271 Coors Field, Denver Colorado Rockies 1996 268 Coors Field, Denver Colorado Rockies 2001 266 Enron Field, Houston Houston Astros 2000		· ·		0 /					
135 Baltimore Orioles 2017 Camden Yards 135 Houston Astros 2000 Enron Field 134 Colorado Rockies 1995 Coors Field MOST HOME RUNS BY BALLPARK, MLB HISTORY HR Park, City Home Club(s) Year 303 Coors Field, Denver Colorado Rockies 1999 277 U.S. Cellular Field, Chicago Chicago White Sox 2004 271 Coors Field, Denver Colorado Rockies 1996 268 Coors Field, Denver Colorado Rockies 2001 266 Enron Field, Houston Houston Astros 2000		0							
135 Houston Astros 2000 Enron Field 134 Colorado Rockies 1995 Coors Field MOST HOME RUNS BY BALLPARK, MLB HISTORY HR Park, City Home Club(s) Year 303 Coors Field, Denver Colorado Rockies 1999 277 U.S. Cellular Field, Chicago Chicago White Sox 2004 271 Coors Field, Denver Colorado Rockies 1996 268 Coors Field, Denver Colorado Rockies 1996 268 Coors Field, Denver Colorado Rockies 2001 266 Enron Field, Houston Houston Astros 2000				' '					
MOST HOME RUNS BY BALLPARK, MLB HISTORY HR Park, City Home Club(s) Year 303 Coors Field, Denver Colorado Rockies 1999 277 U.S. Cellular Field, Chicago Chicago White Sox 2004 271 Coors Field, Denver Colorado Rockies 1996 268 Coors Field, Denver Colorado Rockies 2001 266 Enron Field, Houston Houston Astros 2000									
MOST HOME RUNS BY BALLPARK, MLB HISTORY HR Park, City Home Club(s) Year 303 Coors Field, Denver Colorado Rockies 1999 277 U.S. Cellular Field, Chicago Chicago White Sox 2004 271 Coors Field, Denver Colorado Rockies 1996 268 Coors Field, Denver Colorado Rockies 2001 266 Enron Field, Houston Houston Astros 2000	135	Houston Astros	2000	Enron Field					
HRPark, CityHome Club(s)Year303Coors Field, DenverColorado Rockies1999277U.S. Cellular Field, ChicagoChicago White Sox2004271Coors Field, DenverColorado Rockies1996268Coors Field, DenverColorado Rockies2001266Enron Field, HoustonHouston Astros2000	134	Colorado Rockies	1995	Coors Field					
HRPark, CityHome Club(s)Year303Coors Field, DenverColorado Rockies1999277U.S. Cellular Field, ChicagoChicago White Sox2004271Coors Field, DenverColorado Rockies1996268Coors Field, DenverColorado Rockies2001266Enron Field, HoustonHouston Astros2000	MOST	HOME RUNS I	BY BAL	LPARK. MLB HIS	STORY				
277 U.S. Cellular Field, Chicago Chicago White Sox 2004 271 Coors Field, Denver Colorado Rockies 1996 268 Coors Field, Denver Colorado Rockies 2001 266 Enron Field, Houston Houston Astros 2000				· ·					
277 U.S. Cellular Field, Chicago Chicago White Sox 2004 271 Coors Field, Denver Colorado Rockies 1996 268 Coors Field, Denver Colorado Rockies 2001 266 Enron Field, Houston Houston Astros 2000	303				1999				
271 Coors Field, Denver Colorado Rockies 1996 268 Coors Field, Denver Colorado Rockies 2001 266 Enron Field, Houston Houston Astros 2000	277			Chicago White Sox	2004				
268Coors Field, DenverColorado Rockies2001266Enron Field, HoustonHouston Astros2000	271		0	•	1996				
266 Enron Field, Houston Houston Astros 2000	268		•		2001				
	266			Houston Astros	2000				
250 50. 6. 6. 6. 6. 6. 6. 6. 6. 6. 6. 6. 6. 6.	253		ouis						
and St. Louis Browns	233	5po. co 5 r ark, 5t. E.	0 0.0						

[^] Projected distance using StatCast

Low-Run Games & Comebacks

I-0 GAMES

Date	Score	Opponent	Win	Loss	GW RBI (Inn.)
July 15, 1993	L, 0-1	at Chicago-NL	Morgan (CG)	Blair	Buechele (4th)
May 8, 1994	W, I-0	at San Francisco	Nied	Ge. Harris	Kingery (9th)
Aug. 10, 1994	W, I-0 (6)	vs. Atlanta	Ritz	Glavine	Bichette (4th)
Sept. 12, 1998	W, I-0	at San Francisco	Astacio	Nen	Reed (9th)
Sept. 20, 1998	W, I-0 (II)	at San Diego	Kile	Myers	Hamilton (11th)
May 30, 1999	W, I-0	at Philadelphia	Kile	Ogea	Walker (8th)
May 19, 2001	L, 0-1	at Florida	Penny	Thomson	Millar (7th)
Aug. 12, 2002	W, I-0	at Florida	Jennings	Burnett	Helton (4th)
Aug. 14, 2002	L, 0-1	at Florida	Lloyd	Santos	J. Encarnacion (9th)
Sept. 24, 2002	W, I-0	at Los Angeles	Stark	Od. Perez	Zeile (1st)
July 24, 2003	L, 0-1 (11)	at Los Angeles	Shuey	J. Lopez	S. Green (11th)
Aug. 2, 2003	L, 0-1	at Pittsburgh	Meadows	Jennings	J. Hernandez (2nd)
July 9, 2005	W, I-0	vs. San Diego	Jennings	Lawrence	González (6th)
April 16, 2006	L, 0-1	vs. Philadelphia	Myers	Cook	Howard (7th)
July 25, 2006	L, 0-1	vs. St. Louis	Carpenter	Jennings	Pujols (6th)
Aug. 1, 2006	L, 0-I	vs. Milwaukee	Bush	Fogg	Damian Miller (7th)
June 11, 2008	W, I-0	vs. San Diego	Fuentes	Yabu	No RBI; Molina error
Sept. 14, 2008	W, I-0 (10)	vs. Los Angeles	Corpas	Kuo	Tulowitzki (10th)
Sept. 17, 2008	W, I-0	vs. San Diego	Hernandez	Geer	Koshansky (4th)
May 3, 2009	L, 0-1 (10)	at San Francisco	Medders	Corpas	Aurilia (10th)
July 1, 2009	L, 0-1	at Los Angeles-NL	Troncoso	Hammel	Furcal (8th)
July 6, 2009	W, I-0	vs. Washington	Marquis	Stammen	Helton (1st)
June 12, 2010	W, I-0	vs. Toronto	Hammel	Morrow	González (6th)
July 18, 2010	W, I-0	at Cincinnati	Cook	Wood	lannetta (6th)
Aug. 10, 2010	L, 0-1	at New York-NL	Pelfrey	Jiménez	Reyes (7th)
Aug. 22, 2010	W, I-0	at Arizona	Chacin	Heilman	Fowler (8th)
Oct. 2, 2010	L, 0-1	at St. Louis	Motte	Morales	No RBI (11th)
Aug. 23, 2012	W, I-0	at New York-NL	Brothers	Parnell	Nelson (8th)
Sept. 5, 2012	L, 0-1	at Atlanta	Minor	White	No RBI (4th)
Sept. 6, 2012	L, 0-1	at Atlanta	Hudson	Chacin	No RBI (2nd)
July 13, 2013	L, 0-1	at Los Angeles-NL	Greinke	Chatwood	Ramirez (1st)
Sept. 28, 2013	W, I-0	at Los Angeles-NL	Nicasio	Grienke	Arenado (4th)
April 12, 2014	W, I-0	at San Francisco	Kahnle	Cain	Tulowitzki (3rd)
Sept. 22, 2014	L, 0-1	at San Diego	Stults	Matzek	Rivera (1st)
May 17, 2015	L, 0-1	at Los Angeles-NL	Bolsinger	Kendrick	Grandal (4th)
June 8, 2016	W, I-0	at Los Angeles-NL	Rusin	Maeda	Descalso (7th)
July 17, 2016	L, 0-1	at Atlanta	J. Johnson	Germen	d'Arnaud (9th)

Bold Purple at Coors Field or Mile High Stadium

LOW-RUN GAMES AT COORS

After no 1-0 games over the park's first 10 years, there have now been nine 1-0 contests at Coors Field since 2005. The first came on July 9, 2005, when the Rockies beat the Padres I-0. It happened in the 847th regular season game in the facility's history; according to the Elias Sports Bureau, the 846 total contests without a 1-0 game is the longest span of any park in Major League history. The previous record was 635 games, held by the Philadelphia Athletics of the American Association from 1882 to 1891. On Sept. 14, 2008 vs. Los Angeles, the Rockies defeated the Dodgers 1-0 in 10 innings; this game was scoreless through nine innings—a first in Coors Field history. According to the Elias Sports Bureau, that game was the first game ever played at either Mile High Stadium or Coors Field that was scoreless at the end of the ninth inning (previously at Coors Field: 0-0 after eight innings on June 11 vs. San Francisco). The Rockies played 1,257 previous games in Colorado in their history, the longest streak of home games without a 0-0 score through nine innings for any team since the Athletics played 1,615 straight home games in which at least one team scored before extra frames; the A's streak lasted more than 20 years (June 22, 1947 through Sept. 3, 1967), spanning the club's relocation from Philadelphia to Kansas City.

Date, Opponent	Result	COL Starter	Opp. Starter
July 9, 2005 vs. San Diego	W, I-0	Jason Jennings	Brian Lawrence
April 16, 2006 vs. Philadelphia	L, 0-1	Aaron Cook	Brett Myers
July 25, 2006 vs. St. Louis	L, 0-1	Jason Jennings	Chris Carpenter
Aug. 1, 2006 vs. Milwaukee	L, 0-1	Josh Fogg	Dave Bush
June 11, 2008 vs. San Francisco	W, I-0	Ubaldo Jiménez	Tim Lincecum
Sept. 14, 2008 vs. Los Angeles (10 inn.).	W, I-0	Aaron Čook	Greg Maddux
Sept. 17, 2008 vs. San Diego	W, I-0	Livan Hernandez	Josh Geer
July 6, 2009 vs. Washington	W, I-0	Jason Marquis	Craig Stammen
June 12, 2010 vs. Toronto	W, I-0	Jason Hammel	Brendan Morrow

LARGEST COMEBACK VICTORIES AT COORS FIELD

Deficit															
Erased	Date	Line Score	- 1	2	3	4	5	6	7	8	9	R	Н	Е	
9 (4-13)	July 4, 2008	Florida	5	2	0	6	0	0	4	0	0	17	22	2	
		Colorado	- 1	2	-1		4	3	4	0	2	18	21	0	
9 (1-10)	August 25, 2010	Atlanta	3	4	3	0	0	0	0	0	0	10	14	2	
		Colorado	0	-1	0	- 1	3	3	0	4	х	12	14	<u>0</u> I	
8 (0-8)	June 28, 1994 (GM I)	San Diego	0	2	5	- 1	0	-1	0	0	0	9	18	- 1	
		Colorado	0	0	0	6	3	0	0		х	10	14	3	
8 (0-8)	Sept. 27, 2001	San Diego	2	6	0	0	0	0	- 1	0	0	9	14	- 1	
		Colorado	0	2	9	0	2	0	0	0	х	13	18	2	
8 (0-8)	July 4, 2004	Detroit	- 1	4	0	2	- 1	0	0	0	0	8	12	- 1	
		Colorado	0	0	0	0	6	4	0	0	х	10	10	<u>2</u>	
7 (0-7)	June 12, 1993	Houston	0	2	5	0	- 1	- 1	0	0	2	- 11	13	- 1	
		Colorado	0	0	0	4		3		5	х	14	20	<u>5</u>	
7 (2-9)	July 12, 1996	San Diego	3	0	-1	0	- 1	4	0	0	3	12	14	0	
		Colorado	0	-1	0	- 1	0	0	-11	0	х	13	12	2	
7 (0-7)	Sept. 27, 1998	San Francisco	0	0	3	0	4	0	0	- 1	0	8	12	0	
		Colorado	0	0	0	0	6	0	2	0	- 1	9	15		
7 (1-8)	June 28, 2000	San Francisco	5	- 1	2	3	0	0	- 1	0	1	13	13	2	
		Colorado	0	-1	4	0	3	4	4	-1	х	17	17		
7 (0-7)	May 13, 2003	New York-NL	3	3	0	0	-1	0	0	- 1	0	8	13	- 1	
		Colorado	0	0	0	0	0	0	4	5	X	9	15	0	
7 (0-7)	Sept. 24, 2006	Atlanta	5	0	0	2	0	Т	0	0	0	8	15	0	
	•	Colorado	0	0	0	2	4	0	- 1	2	x	9	13	0	
7 (9-2)	July 6, 2010	St. Louis	0	0	3	2	Ī	3	0	0	0	9	Ш	I	
		Colorado	0	0	2	0	0	0	-1	0	9	12	19	- 1	

HOW TO FIGURE

Batting Average — Divide the total number of hits collected by a player by the total number of at bats. Example: Player A is 12-of-40 or .300.

Slugging Percentage — Divide the number of total bases by the total number of at-bats. Example: Player A's 12 hits include six singles (6), one double (2), two triples (6) and three home runs (12) for a total of 26 total bases in 40 at-bats and a .650 slugging percentage.

On-Base Percentage — Divide the total of hits, walks and hit by pitch by the total at-bats, bases on balls, hit by pitch and sacrifice flies.

Earned Run Average — The total number of earned runs allowed by a pitcher is divided by the total number of innings pitched and then multiplied by nine for his pergame average. *Example: Pitcher B has allowed 12 earned runs in 45 innings of work for a 2.40 ERA.*

Fielding Percentage — The sum of putouts and assists is divided by the sum of putouts, assists and errors. Example: Player C has made 16 putouts and 24 assists and two errors. That's 40 putouts and assists divided by 42 chances for a fielding average of .952.

Magic Number — Determine the number of games yet to be played by the division leader, add one, then subtract the number of games ahead in the loss column of the standings from the closest opponent.

Rockies on Opening Day

	OPENING DAY RESULTS (14-11)										
Date	Орр.	Result	Starter	W-L	IP	Н	R	ER	ВВ	so	
April 5, 1993	at New York	L, 0-3	Nied	L	5.0	6	2	2	6	3	
April 4, 1994	Philadelphia	L, 6-12	Reynoso	-	6.0	5	2	2	2	4	
April 26, 1995	New York	W, 11-9 (14)	Swift	-	6.0	10	5	5	0	4	
April 2, 1996	at Philadelphia	W, 5-3	Ritz	W	5.1	- 1	0	0	7	4	
April I, 1997	at Cincinnati	L, 4-11	Ritz	L	5.0	8	5	5	4	2	
March 31, 1998	at Arizona	W, 9-2	Kile	W	7.0	4	- 1	- 1	3	4	
April 4, 1999#	at San Diego	W, 8-2	Kile	W	6.2	5	2	2	4	4	
April 3, 2000	at Atlanta	L, 0-2	Astacio	L	7.1	6	2	2	- 1	5	
April 2, 2001	St. Louis	W, 8-0	Hampton	W	8.1	5	0	0	3	5	
April I, 2002	at St. Louis	L, 2-10	Hampton	L	3.2	9	6	6	3	- 1	
April I, 2003	at Houston	L, 4-10	Jennings	L	4.0	9	8	8	- 1	5	
April 6, 2004	at Arizona	W, 6-2	Estes	W	7.0	2	- 1	- 1	2	3	
April 4, 2005	vs. San Diego	W, 12-10	Kennedy	-	5.0	7	6	6	4	7	
April 3, 2006	vs. Arizona	W, 3-2 (11)	Jennings	-	7.0	6	- 1	- 1	- 1	6	
April 2, 2007	vs. Arizona	L, 6-8	Cook	-	6.0	9	5	5	4	4	
April I, 2008*	at St. Louis	W, 2-I	Wells	-	5.1	4	- 1	- 1	3	3	
April 6, 2009	at Arizona	L, 8-9	Cook	-	2.1	7	6	6	- 1	2	
April 5, 2010	at Milwaukee	W, 5-3	Jiménez	W	6.0	8	- 1	- 1	- 1	6	
April I, 2011	vs. Arizona	L, 6-7	Jiménez	-	6.0	7	6	5	- 1	- 1	
April 6, 2012	at Houston	W, 5-3	Guthrie	W	7.0	4	3	3	3	- 1	
April I, 2013	at Milwaukee	L, 4-5 (10)	Chacin	-	6.2	3	- 1	- 1	3	6	
March 31, 2014	at Miami	L, I-10	De La Rosa	L	4.1	4	5	5	2	6	
April 6, 2015	at Milwaukee	W, 10-0	Kendrick	W	7.0	7	0	0	0	6	
April 4, 2016	at Arizona	W, 10-5	De La Rosa	-	4.2	8	5	5	2	8	
April 3, 2017	at Milwaukee	W, 7-5	Gray	-	4.0	6	5	5	2	7	

in Monterrey, Mexico *Rained out Mar. 31 (Francis)

	HOME OPENER RESULTS (15-10)										
Date	Opponent	Result	Starter	W-L	IP	н	R	ER	ВВ	so	
April 9, 1993	Montreal	W, 11-4	B. Smith	W	7.0	6	0	0	0	T	
April 4, 1994	Philadelphia	L, 6-12	Reynoso	-	6.0	5	2	2	2	4	
April 26, 1995	New York	W, 11-9 (14)	Swift	-	6.0	10	5	5	0	4	
April 8, 1996	Chicago	L, 6-9	Ritz	L	7.0	- 11	9	9	4	4	
April 7, 1997	Cincinnati	W, 13-2	Swift	W	6.0	3	2	- 1	2	4	
April 7, 1998	St. Louis	L, 11-12	Astacio	L	5.0	5	6	6	2	7	
April 12, 1999	San Diego	L, 5-8 (11)	Astacio	-	7.0	7	3	3	2	8	
April 10, 2000	Cincinnati	W, 7-5	Arrojo	W	6.0	6	2	2	0	4	
April 2, 2001	St. Louis	W, 8-0	Hampton	W	8.1	5	0	0	3	5	
April 8, 2002	Houston	L, 4-8	Neagle	L	5.2	9	6	6	4	2	
April 4, 2003	Arizona	W, 2-I	Chacon	W	7.0	2	- 1	- 1	0	8	
April 12, 2004	Arizona	W, 7-4	Jennings	-	6.0	6	3	3	4	3	
April 4, 2005	San Diego	W, 12-10	Kennedy	-	5.0	7	6	6	4	7	
April 3, 2006	Arizona	W, 3-2 (11)	Jennings	-	7.0	6	- 1	- 1	- 1	6	
April 2, 2007	Arizona	L, 6-8	Cook	-	6.0	9	5	5	4	4	
April 4, 2008	Arizona	L, 1-8	Redman	L	5.2	9	5	4	3	4	
April 10, 2009	Philadelphia	W, 10-3	Marquis	W	7.0	5	2	2	2	2	
April 9, 2010	San Diego	W, 7-0	De La Rosa	W	7.0	- 1	0	0	- 1	9	
April I, 2011	Arizona	L, 6-7	Jiménez	-	6.0	7	6	5	- 1	- 1	
April 9, 2012	San Francisco	L, 0-7	Chacin	L	4.0	4	4	4	5	3	
April 5, 2013	San Diego	W, 5-2	Francis	W	6.0	5	- 1	- 1	- 1	5	
April 4, 2014	Arizona	W, 12-2	Nicasio	W	7.0	4	- 1	- 1	- 1	6	
April 10, 2015	Chicago-NL	W, 5-I	Matzek	-	4.0	4	- 1	- 1	3	4	
April 8, 2016	San Diego	L, 6-13	Lyles	L	3.1	7	5	5	3	4	
April 7, 2017	Los Angeles-NL	W, 2-I	Freeland*	W	6.0	4	- 1	- 1	2	6	

^{*}Major League debut



CF RF LF SS IB C 3B

CF RF SS IB

3B LF C 2B

RHP

CF SS RF

3B LF IB C 2B P

CF 2B RF 3B SS LF IB C

(Rockies on Opening Day, continued)

Mike Lansing Kirt Manwaring Darryl Kile

2B C P

4 55 32

Matt Holliday Garrett Atkins Brad Hawpe Luis González Danny Ardoin Jason Jennings

_			
	OPENING D	AY LINEUPS	
1993 April 5 at New York 21 Eric Young 2B 5 Alex Cole CF 10 Dante Bichette RF 14 Andres Galarraga 1B 24 Jerald Clark LF 13 Charlie Hayes 3B 7 Joe Girardi C 12 Freddie Benavides S 17 David Nied P	2000 April 3 at Atlanta 24 Tom Goodwin CF 3 Mike Lansing 2B 33 Larry Walker RF 7 Jeff Cirillo 3B 17 Todd Helton 1B 4 Jeffrey Hammonds LF 5 Neifi Perez SS 8 Brent Mayne C 34 Pedro Astacio P	2007	March 31 at Miami 19 Charlie Blackmon Cf 3 Michael Cuddyer Ri 5 Carlos González Li 2 Troy Tulowitzki Si 33 Justin Morneau Li 20 Wilin Rosario C 8 Nolan Arenado 3 9 DJ LeMahieu 2 12 Jorge De La Rosa
1994 April 4 vs. Philadelphia 22 Walt Weiss SS 20 Howard Johnson LF 10 Dante Bichette RF 14 Andres Galarraga IB 13 Charlie Hayes 3B 26 Ellis Burks CF Joe Girardi C 8 Roberto Mejia 2B 42 Armando Reynoso P	2001	2008	April 6 at Milwaukee 19 Charlie Blackmon CI 5 Carlos González RI 2 Troy Tulowitzki SI 33 Justin Morneau IE 8 Nolan Arenado 36 6 Cory Dickerson II 4 Nick Hundley DEMANIE LEMANIE SI 37 Kyle Kendrick RHI
1995	2002 April I at St. Louis 9 Juan Pierre CF 4 Juan Uribe SS 33 Larry Walker RF 17 Todd Heliton 18 7 Todd Heliton 18 27 Todd Hollandsworth LF 2 Jose Ortiz 28 29 Gary Bennett C 10 Mike Hampton P	2009 April 6 Artizona 19	2016 April 5 at Arizona 19 Charlie Blackmon Cl 27 Trevor Story St 5 Carlos González R 28 Nolan Arenado 38 8 Gerardo Parra L 11 Mark Reynolds L 4 Nick Hundley C 9 DJ LeMahieu 25 29 Jorge De La Rosa
1996	2003 April I at Houston 10 Ronnie Belliard 2B 24 Jay Payton LF 17 Todd Helton IB 33 Larry Walker RF 44 Preston Wilson CF 18 Jose Hernandez SS 23 Charles Johnson C 7 Chris Stynes 3B 32 Jason Jennings P	2010 April 5 at Milwaukee 5 Carlos González CF 7 Seth Smith LF 17 Todd Helton IB 2 Troy Tulowitzki SS 11 Brad Hawpe RF 20 Chris Iannetta C 9 Ian Stewart 3B 12 Clint Barmes 2B 38 Ubaldo Jiménez P	2017 April 3 at Milwaukee 19 Charlie Blackmon Cl 9 DJ LeMahieu ZE 5 Carlos González R 28 Nolan Arenado 3E 27 Trevor Story SS 8 Gerardo Parra LI 12 Mark Reynolds IE 14 Tony Wolters C 55 Jon Gray
1997 April I at Cincinnati 21 Eric Young 2B 26 Ellis Burks CF 10 Dante Bichette LF 13 Larry Walker RF 14 Andres Galarraga IB 9 Vinny Castilla 3B 8 Kirt Manwaring C 22 Walt Weiss SS 30 Kevin Ritz P	2004 April 6 at Arizona 4 Luis González 2B 10 Royce Clayton SS 17 Todd Helton B 44 Preston Wilson CF 9 Vinny Castilla 3B 19 Kir Pellow LF 35 Jeromy Burnitz RF Charles Johnson C Shawn Estes P P P P P P P P P	2011 April 1 vs. Arizona	
1998 March 31 ta Arizona 3 Mike Lansing	2005 April 4 vs. San Diego 6 Aaron Miles 2B 12 Clint Barmes SS 17 Todd Helton IB 44 Preston Wilson CF 5 Matt Holliday LF 22 Dustan Mohr RF 10 Jeff Baker 3B 7 J.D. Closser C 37 Joe Kennedy P	2012	
1999 April 4 vs. San Diego (in Mexico) 12 Darryl Hamilton CF 5 Neifi Perez SS 28 Lenny Harris RF 10 Dante Bichette LF 9 Vinny Castilla 3B 17 Todd Helton 1B 3 Mike Lansing 2B	2006 April 3 vs. Arizona 31 Cory Sullivan CF 12 Clint Barmes SS 17 Todd Helton IB 5 Matt Holliday LF 27 Garrett Atkins 3B 11 Brad Hawpe RF 4 Luis González 2B 55 Danny Ardoin C	2013 April I at Milwaukee 24 Dexter Fowler CF 14 Josh Rutledge 2B 5 Carlos González LF 2 Troy Tulowitzki SS 3 Michael Cuddyer RF 17 Todd Helton 1B 20 Wilin Rosario C 10 Chris Nelson 3B	



20 10 45

Chris Nelson Jhoulys Chacin 3B RHP

IB LF 3B RF 2B C P

Rockies on Special Occasions

ROCKIES ON HOME FIREWORKS NIGHTS (37-23)

Date	Opponent	Result	Attendance
July 3, 1993	Chicago	W, 5-4	63,826
July 14, 1994	St. Louis	W, 8-I	63,745
July 4, 1995	Houston	L, 8-16	48,078
July 11, 1996	San Diego	W, 8-5 (10)	45,703
July 10, 1997	San Diego	L, 5-11	45,833
June 24, 1998	Houston	W, 8-6	48,150
July 3, 1999 (D)	San Diego	W, 12-10	38,375
July 3, 1999 (N)	San Diego	W, 8-6	48,750
July 13, 2000	Cincinnati	L, 6-15	48,735
Sept. 22, 2000	Florida	L, 4-8	45,529
July 6, 2001	Anaheim	L, 5-6	48,576
Sept. 28, 2001	Milwaukee	W, 6-5	44,109
July 3, 2002	San Francisco	W, 14-4	48,504
July 5, 2002	San Diego	W, 9-6	48,540
Sept. 20, 2002	Arizona	W, 9-4	37,842
July 2, 2003	Arizona	W, 6-2	47,032
July 3, 2003	Arizona	L, 4-8	48,560
Sept. 19, 2003	San Diego	W, 6-5	31,976
July 2, 2004	Detroit	W, 9-8 (10)	47,585
July 3, 2004	Detroit	W, 11-6	48,131
Sept. 24, 2004	St. Louis	L, 4-5	45,053
May 30, 2005	St. Louis	L, 4-5	34,239
July 4, 2005	Los Angeles-NL	L, 3-4 (11)	48,538
Sept. 23, 2005	San Francisco	L, 6-7	35,265
July 3, 2006	San Francisco	L, 6-9	48,364
July 4, 2006	San Francisco	W, 6-I	48,078
Sept. 22, 2006	Atlanta	W, 6-4	33,260
July 3, 2007	New York-NL	W, 11-3	48,040
July 4, 2007	New York-NL	W, 17-7	48,123
Sept. 28, 2007	Arizona	L, 2-4	48,190
July 3, 2008	Florida	W, 6-5 (11)	48,084
July 4, 2008	Florida	W, 18-17	48,691
Sept. 19, 2008	Arizona	W, 3-2	43,137
July 3, 2009	Arizona	W, 5-0	49,026
July 4, 2009	Arizona	L, 7-11	49,096
Sept. 25, 2009	St. Louis	W, 2-I	48,847
July 2, 2010	San Francisco	W, 6-3	48,127
July 3, 2010	San Francisco	L, 8-11	49,271
Sept. 24, 2010	San Francisco	L, 1-2	49,071
July 1, 2011	Kansas City	W, 9-0	48,282
July 2, 2011	Kansas City	W, 9-6	49,277
Sept. 16, 2011	San Francisco	L, 1-9	47,302
June 29, 2012	San Diego	W, 10-2	42,785
June 30, 2012	San Diego	L, 8-4	48,169
Sept. 21, 2012	Arizona	L, 15-5	42,359
July 3, 2013	Los Angeles-NL	L, 10-8	48,628
July 4, 2013	Los Angeles-NL	W, 9-5 W, 9-4	48,794 38,247
Sept. 20, 2013 July 3, 2014	Arizona Los Angeles-NL	L, 2-3	48,533
July 4, 2014		L, 0-9	48,815
Sept. 19, 2014	Los Angeles-NL Arizona	L, 0-9 W, 8-3	29,036
May 23, 2015	San Francisco	W, 10-5	30,189
July 10, 2015	Atlanta	W, 5-3	48,254
Sept. 25, 2015	Los Angeles-NL	w, 7-4	38,485
July 8, 2016	Philadelphia	L, 3-5	42,335
July 9, 2016	Philadelphia	W, 8-3	48,105
Sept. 30, 2016	Milwaukee	W, 4-I	41,068
July 3, 2017	Cincinnati	W, 5-3	49,131
July 4, 2017	Cincinnati	L, I-8	48,338
Sept. 29, 2017	Los Angeles-NL	W, 9-I	48,395
p		*	-,



(Rockies on Special Occasions, continued)

ROCKIES ON JULY 4 (9-17)										
Date	Opponent	Result	Winner	Loser	Attendance					
July 4, 1993	CHICAGO-NL	W, 3-I	Parrett	Morgan	59,259					
July 4, 1994	at Chicago-NL (I)	L, 3-4	Bautista	Ruffin	-					
July 4, 1994	at Chicago-NL (2)	W, 4-2	Walton	Myers	37,167					
July 4, 1995	HOUSTON	L, 8-16	Hampton	Olivares	48,078					
July 4, 1996	at Los Angeles	L, 4-9	Valdez	Freeman	54,331					
July 4, 1997	at San Francisco	L, 0-4	Estes	Wright	41,566					
July 4, 1998	at San Diego	L, 1-9	Langston	lones	61,148					
July 4, 1999	SAN DIEGO	L, 0-11	Ashby	Bohanon	38059					
July 4, 2000	at San Francisco (1)	L, I-4	Hernandez	Yoshii	-					
July 4, 2000	at San Francisco (2)	L, 0-3	Gardner	Karl	40,930					
July 4, 2001	at San Diego	L, 3-8	Hitchcock	Suzuki	34,188					
July 4, 2003	at Milwaukee	W, 8-6	Reed	Estrella	21,144					
July 4, 2004	DETROIT	W, 10-8	Bernero	Knotts	26,944					
July 4, 2005	LOS ANGELES-NL	L, 3-4	Carrara	Witasick	48,538					
July 4, 2006	SAN FRANCISCO	W, 6-I	Francis	Schmidt	48,078					
July 4, 2007	NEW YORK-NL	W, 17-7	Fogg	Hernandez	48,123					
July 4, 2008	FLORIDA	W, 18-17	Buchholz	Gregg	48,691					
July 4, 2009	ARIZONA	L, 7-11	Schoeneweis	Peralta	49,096					
July 4, 2010	SAN FRANCISCO	W, 4-3 (15)	Flores	Mota	35,274					
July 4, 2011	at Atlanta	L, 1-4	Hanson	Jiménez	36,137					
July 4, 2012	at St. Louis	L, 1-4	Wainwright	Guthrie	42,338					
July 4, 2013	LOS ANGELES-NL	W, 9-5	Chacin	Capuano	48,794					
July 4, 2014	LOS ANGELES-NL	L, 0-9	Kershaw	Jurrjens	48,815					
July 4, 2015	at Arizona	L, 3-7	Corbin	Hale	42,113					
July 4, 2016	at San Francisco	L, 1-3	Peavy	Anderson	41.874					
July 4, 2017	CINCINNATI	L, 1-8	Bailey	Freeland	48,338					

ROCKIES ON MEMORIAL DAY (14-12)

Date	Opponent	Result	Winner	Loser	Attendance
May 31, 1993	PITTSBURGH	W, 6-2	Reynoso	Wakefield	47,665
May 30, 1994	at New York	W, 12-2	Ritz	Gozzo	20,705
May 29, 1995	at St. Louis	L, 5-6 (11)	Habyan	Bailey	26,962
May 27, 1996	at St. Louis	W, 5-2	Ritz	Stottlemyre	38,043
May 26, 1997	ST. LOUIS	W, 9-7	Delean	Petkovsek	48,043
May 25, 1998	at St. Louis	W, 6-I	Thomson	Busby	42,038
May 31, 1999	at Atlanta	L, 1-3	Millwood	Astacio	34,136
May 29, 2000	HOUSTON	W, 8-7	White	Cabrera	41,231
May 28, 2001	at Los Angeles	L, 10-11 (11)	Herges	Villone	27,812
May 27, 2002	at San Diego	L, 5-8	Lawrence	Hampton	15,666
May 26, 2003	SAN FRANCISCO	W, 12-7	Fuentes	Nathan	28,340
May 31, 2004	at San Diego	W, 7-I	Jennings	Eaton	38,355
May 30, 2005	ST. LOUIS	L, 4-5	Marquis	Witasick	34,239
May 29, 2006	at San Diego	W, 5-0	Jennings	Thompson	27,904
May 28, 2007	ST. LOUIS	W, 6-2	Francis	Wells	31,575
May 26, 2008	at Philadelphia	L, 5-20	Moyer	De La Rosa	44,764
May 25, 2009	LOS ANGELES-NL	L, 6-16	Ohman	De La Rosa	37,024
May 31, 2010	at San Francisco	W, 4-0	liménez	Lincecum	42,645
May 30, 2011	at Los Angeles-NL	L, I-7	Billingsley	Hammel	36,962
May 28, 2012	HOUSTON (I)	W, 9-7	Belisle	Rodriguez	34,546
May 28, 2012	HOUSTON (2)	W, 7-6 (10)	Roenicke	Myers	35,786
May 27, 2013	at Houston	L, 3-2 (12)	Clemens	Lopez	16,044
May 26, 2014	at Philadelphia	L, 0-9	Kendrick	Chacin	27,289
May 25, 2015	at Cincinnati	W, 5-4	Betancourt	Chapman	20,516
May 30, 2016	CINCINNATI	L, 8-11	Straily	Bettis	30,608
May 29, 2017	SEATTLE	L, 5-6	Gaviglio	Chatwood	40,298

ROCKIES ON LABOR DAY (15-6)

Date	Opponent	Result	Winner	Loser	Attendance
Sept. 6, 1993	at Montreal	L, 3-4	Scott	Reed	40,066
Sept. 4, 1995	at Chicago-NL	L, 0-2	Castillo	Rekar	31,601
Sept. 2, 1996	at Pittsburgh	W, 8-3	Ritz	Loaiza	9,513
Sept. I, 1997	at Anaheim	W, 4-I	Thomson	Watson	19,614
Sept. 7, 1998	FLORIDA	W, 15-10	Leskanic	Ludwick	41,094
Sept. 6, 1999	at Montreal	W, 5-3	Astacio	Thurman	7,698
Sept. 4, 2000	CHICAGO-NL	W, 6-2	Rose	Lieber	40,277
Sept. 3, 2001	at San Francisco	W, 4-I	Jennings	Rueter	41,528
Sept. 2, 2002	at San Diego	W, 5-2	Jennings	B. Jones	31,857
Sept. 4, 2006	at San Diego	L, 5-7	Seanez	Fuentes	35,722
Sept. 3, 2007	SAN FRANCISCO	W, 7-4	Francis	Cain	30,168
Sept. 1, 2008	SAN FRANCISCO	W, 4-0	De La Rosa	Sanchez	31,388
Sept. 7, 2009	CINCINNATI	W, 4-3	Betancourt	Fisher	40,357
Sept. 6, 2010	CINCINNATI	W, 10-5	Jiménez	Bray	40,237
Sept. 5, 2011	ARIZONA	L, 7-10	Miley	Rogers	40,342
Sept. 3, 2012	at Atlanta	L, I-6	Medlen	Chatwood	24,848
Sept. 2, 2013	LOS ANGELES	L, 10-8	Kershaw	Manship	36,822
Sept. 1, 2014	SAN FRANCISCO	W, 10-9	Hawkins	Romo	33,711
Sept. 7, 2015	at San Diego	W, 6-4	Kenrick	Kennedy	24,585
Sept. 5, 2016	SAN FRANCISCO	W, 6-0	Bettis	Moore	26,574
Sept. 4, 2017	SAN FRANCISCO	W, 4-3	Holland	Okert	28,300

ROCKIES ON MOTHER'S DAY (10-15)

Date	Opponent	Result	Winner	Loser	Attendance
May 9, 1993	AŤĽANTA	L, 7-12	McMichael	S. Reed	70,797
May 8, 1994	at San Diego	W, I-0	Nied	Ge. Harris	14,328
May 14, 1995	at Florida	W, 6-3	Ritz	Rapp	20,490
May 12, 1996	at Florida	L, 5-7	Nen	Leskanic	21,058
May 11, 1997	at Philadelphia	L, I-3	Schilling	Thomson	21,282
May 10, 1998	at Montreal	W, 5-3	Kile	Kline	10,041
May 9, 1999	PHILADELPHIA	L, 8-10	Ryan	Veres	40,251
May 14, 2000	SAN FRANCISCO	W, 11-7	G. White	Hernandez	44,577
May 13, 2001	MONTREAL	L, 10-14	Lloyd	Astacio	42,235
May 12, 2002	at New York-NL	W, 4-3 (13)	R. White	K. Davis	33,578
May 11, 2003	at Florida	L, 2-7	Pavano	Cook	9,205
May 9, 2004	at Chicago-NL	L, 4-5 (13)	Rusch	Fassero	39,155
May 8, 2005	at Florida	W, 8-3	Francis	Leiter	17,538
May 14, 2006	at Houston	L, 0-3	Pettitte	Francis	37,614
May 13, 2007	SAN FRANCISCO	L, 2-15	Cain	Buchholz	24,243
May 11, 2008	at San Diego	L, I-6	Young	Reynolds	28,624
May 10, 2009	FLORIDA	W, 3-2	Cook	Volstad	30,197
May 9, 2010	at Los Angeles-NL	L, 0-2	Jiménez	Kershaw	40,718
May 15, 2011	SAN DIEĞO	L, 2-8	Latos	Hammel	38,109
May 13, 2012	at Los Angeles-NL	L, 5-11	Lilly	White	49,124
May 12, 2013	at St. Louis	W, 8-2	De La Rosa	Garcia	40,881
Mat 11, 2014	at Cincinnati	L, I-4	Bailey	Nicasio	33,143
May 10, 2015	LOS ANGELES-NL	L 5-9	Kershaw	Oberg	30,710
May 8, 2016	at San Francisco	W 2-0	Butler	Samardzija	41,593
May 14, 2017	LOS ANGELES-NL	W, 9-6	Senzatela	Urias	41,051

ROCKIES ON FATHER'S DAY (13-12)

Date	Opponent	Result	Winner	Loser	Attendance
June 20, 1993	SÁN DIEGO	W, 3-I	Reed	Mason	63,661
June 19, 1994	at Los Angeles-NL	L, 3-7	Astacio	Ritz	51,015
June 18, 1995	ATLANTĂ	L, 4-9	Mercker	Freeman	48,032
June 16, 1996	PHILADELPHIA	W, 11-3	Ritz	B. Muñoz	48,041
June 15, 1997	at Oakland	L, 2-5	Prieto	Ritz	24,333
June 21, 1998	LOS ANGELES-NL	W, 11-6	B. Jones	Park	48,186
June 20, 1999	FLORIDA	W, 8-7	Bohanon	Dempster	47,070
June 18, 2000	ARIZONA	W, 19-2	Yoshii	Reynoso	48,117
June 17, 2001	at Cincinnati	W, 4-3	Bohanon	Dessens	25,947
June 16, 2002	CLEVELAND	L, 4-5	Colon	Neagle	40,794
June 15, 2003	at Detroit	W, 5-4	Jennings	Knotts	19,323
June 20, 2004	BALTIMORE	L, 2-4	B. Ryan	Chacon	40,532
June 19, 2005	at Baltimore	L, 2-4	H. Penn	Francis	45,945
June 18, 2006	at St. Louis	L, I-4	Carpenter	Fogg	45,657
June 17, 2007	TAMPA BAY	L, 4-7	Kazmir	Cook	31,190
June 15, 2008	at Chicago-AL	W, 5-3	Cook	Contreras	32,044
June 21, 2009	PITTSBURGH	W, 5-4	De La Rosa	Maholm	44,131
June 20, 2010	MILWAUKEE	L, 1-6	Hoffman	Corpas	46,511
June 19, 2011	DETROIT	L, 1-9	Verlander	Cook	49,015
June 17, 2012	at Detroit	L, 0-5	Scherzer	Guthrie	40,619
June 16, 2013	PHILADELPHIA	W, 5-2	Chacin	Hamels	45,186
June 15, 2014	at San Francisco	W, 8-7	Belisle	Gutierrez	41,824
June 21, 2015	MILWAUKEE	W, 10-4	Rusin	Garza	41,487
June 19, 2016	at Miami	L, 0-3	Koehler	Anderson	24,993
June 18, 2017	SAN FRANCISCO	W, 7-5	Estévez	Melancon	48,341

ROCKIES AND THE WEATHER

HOTTEST HOME GAMES				COL	DEST	HOME GA	MES		
Game	Denver	Day or			Game	Denver	Day or		
Temp (F)	High	Night	Game Date	Opponent	Temp (F) Low	Night		Opponent
100	105	N	June 25, 2012	Washington	23	6	D	April 23, 2013 (Gf	11) Atlanta
			•	ŭ	28	10	D	April 18, 2013	New York-NL
97	98	N	July 5, 2017	Cincinnati	28	7	D	April 12, 1997	Montreal
97	98	D	June 7, 2006	Pittsburgh	30	6	D	April 23, 2013 (GI	12) Atlanta
97	99	D	July 29, 2005	Philadelphia	35	21	D	April 15, 1999	San Diego
			, ,	•	35	-	N	Oct. 11, 2009 (GM	1 3) Philadelphia
97	100	D	July 13, 2003	Los Angeles-NL	37	32	N	April 21, 2004	Los Angeles-NL
97	99	Ν	July 1, 2002	San Francisco	37	23	D	April 12, 2004	Arizona
97	104	D	June 26, 1994	San Francisco	37	28	D	Sept. 24, 2000	Florida
96	98	N	July 19, 2008	Pittsburgh	38	31	Ν	Sept. 22, 2000	Florida
,,	,0	11	July 17, 2000	i itabai gii	38	27	D	April 16, 1998	Los Angeles-NL
					38	37	Ν	May 23, 1995	Chicago-NL

The Last Time it Happened...

10 or more consecutive wins	June 4-14, 2009 (11)
	April 28-May 13, 2015 (11)
	July 25-Aug. 6, 1993
	,, , , , , , , , , , , , , , , , , , ,
Tie	None
Suspended game	May 22-Sept. 1, 2014 vs. San Francisco (4-2 loss, 9.0 innings)
Rain-shortened completed game in Denver	
Rain-shortened completed game on the road	April 23, 2000 at St. Louis (6-3 loss, 6.0 innings)
	June 8, 2016 at Los Angeles-NL
	June 12, 2010 vs. Toronto
	July 17, 2016 at Atlanta
I-0 loss at home	Aug. 1, 2006 vs. Milwaukee
Doubleheader sweep	Aug. 17, 2014 vs. Cincinnati
	(10-9 and 10-5 wins)
	Sept. 1, 2015 vs. Arizona (6-4 and 5-3 losses)
Doubleheader sweep by an opponent on the road	Sept. 9, 2012 at Philadelphia (3-2 and 7-4 losses)
	None
Scheduled doubleheader at home	
Farm arms arms as how	h.m. 15 10 2017 C 5
	Sept. 7-10, 2017 at Los Angeles-NL
	Sept. 21-24, 2015 vs. Pittsburgh
Four-game sweep by an opponent on the road	Sept. 22-25, 2016 at Los Angeles-NL
Characteristic transfer in the same transfer in	S+ 14 2000 1 A NII 1 0 :- 10 ::
	Sept. 14, 2008 vs. Los Angeles-NL, I-0 in 10 innings
	Sept. 20, 1998 at San Diego, I-0 in 11 innings
	April 30, 2017 at Arizona, 2-0 in 13 innings
Shutout loss in extra innings at nome	None None
Opening Day shutout	April 3, 2000 at Atlanta, 2-0
	April 10-17, 2001 at 3an Diego (0-0, 4-0)
	None
TWO Straight Shatout losses at home	1 10110
20 or more hits	July 19, 2017 vs. San Diego (21)
	Aug. 3, 2003 at Pittsburgh
	Sept. 25, 2011 at Houston
	·
Allowed 20 or more hits	June 21, 2017 vs. Arizona (20)
Allowed 24 or more hits	May 13, 2009 vs. Houston (24)
Allowed 25 or more hits	May 19, 1999 vs. Cincinnati (28)
	July 2, 1993 vs. Chicago-NL
	April 11, 2012 vs. San Francisco (eight)
Seven or more doubles	July 16, 2017 at New York-NL (seven)
e de la constantina de la constantina de la constantina de la constantina de la constantina de la constantina	A :112.0014 . C . E . :
	April 13, 2016 vs. San Francisco
	Charlie Blackmon, April 13, 2016 vs. San Francisco (1st inning)
	ález, Melvin Mora, Sept. 25, 2010 vs. San Francisco (5th inning)
Back-to-back triplesJay Payton &	Carlos González, Sept. 25, 2010 vs. San Francisco (5th inning)
Eive hame mine in a game	L.L. 22 2017 Pr. 1
	July 23, 2017 vs. Pittsburgh
	June 5, 2013 at Cincinnati
Seven nome runs in a game	May 31, 2016 vs. Cincinnati (franchise record)
Five home runs allowed in a game	May 30 2016 vs Cincinnati
	April 23, 2014 vs. San Francisco
Seven nome runs allowed in a game	July 2, 2002 vs. San Francisco
Three home runs in a game home player	
The conomic runs in a fame, nome, player	(Clayton Richard, Kevin Quackenbush)
Three home runs in a game away player	Charlie Blackmon, Aug. 12, 2016 at Philadelphia
The Control in a fame, away, player	(Jake Thompson, Edubray Ramos, David Hernandez)
Three home runs in an inning team	July 23, 2017 vs. Pittsburgh (sixth inning)
The Contine runs in an infilling, team	Trevor Story, Pat Valaika, Mark Reynolds
	in eron ocon y, i ac valaika, i lai k Neyholds

(The Last Time it Happened, continued)

	June 6, 1999 vs. Milwaukee (7th inning) enry Blanco, Neifi Perez, Dante Bichette, Angel Echevarria
Three consecutive home runs	
Three consecutive home runs allowed	Sept. 10, 2011 vs. Cincinnati (5th inning) Chris Heisey, Joey Votto, Jay Bruce
13 total bases in a game	Nolan Arenado, July 19 vs. San Diego Nolan Arenado, July 19 vs. San Diego Nolan Arenado, July 19 vs. San Diego Nolan Arenado, July 19 vs. San Diego
Two grand slams allowed in a game	April 28, 1996 vs. Montreal Expos
10 or more runs scored in an inning, awayMay 15 plate appearances in an inning, home	July 26, 2015 vs. Cincinnati (10, 3rd inning) 5, 2016 at San Francisco (13, 5th inning, franchise record) April 27, 2012 vs. New York Mets (5th inning) May 5, 2016 at San Francisco (17, 5th inning) July 30, 2010 vs. Chicago Cubs (8th inning)
	June 21, 2017 vs. Arizona (10, 4th inning) Sept. 12, 2004 vs. San Diego (12, 9th inning)
(Paul Goldschmid	Sept. 1, 2015 (Game I) vs. Arizona lt), Jose Reyes to DJ LeMahieu to Ben Paulsen (9th inning) Sept. 12, 2007 at Philadelphia
Grounded into five or more double plays Opponents grounded into five or more double plays	(Matt Holliday), Greg Dobbs to Chase Utley (1st inning)
Five steals in a game	May 30, 2013 vs. Houston
Seven steals in a game Eight steals in a game	
	July 29, 2015 at Chicago Cubs (3) April 21, 2012 at Milwaukee (4)
Steal by a pitcher	Mike Hampton, July 22, 2002 at Arizona (3rd inning) (ack Greinke, July 13, 2013 at Los Angeles-NL (5th inning)
	Tyler Chatwood, April 15, 2017 at San Francisco (5-0 win) De La Rosa, Sept. 16, 2015 at Los Angeles Dodgers (2-0)
	Never
2-hitter, home	July 9, 2017 vs. Chicago-AL (Kyle Freeland, Jordan Lyles)Sept. 5, 2016 vs. San Francisco (Chad Bettis, 6-0 win) April 15, 2017 at San Francisco (Tyler Chatwood, 5-0 win) 9, 2015 at Philadelphia (Chad Bettis, John Axford, 4-1 win)
	Aug 11-12, 2015 at New York-NL, (4-0, 3-0) .Aug. 26, 2014 at San Francisco (Madison Bumgarner, 3-0)
One-hitter by opponentAug. Combined one-hitter by opponent	June 18, 2014 at Los Angeles-NL (Clayton Kershaw, 8-0) 26, 2014 at San Francisco (Madison Bumgarner, 3-0 loss)June 17, 2016 at Miami yle Barraclough, David Phelps, Dustin McGowan, 1-5 loss)
Combined two-hitter by opponent	July 13, 2013 at Los Angeles-NL (Zack Greinke, 1-0 loss) Aug. 22, 2017 at Kansas City or, Peter Moylan, Kelvin Herrera, Scott Alexander, 2-3 loss)

(The Last Time it Happened, continued)

Two straight complete gamesJune 30-July 1, 2009 (Jason Marquis, 3-0 win and Jason Hammel, 1-0 loss) Two straight complete-game wins
Two straight complete-game shutouts by opponent
Three blown saves in a game
Four strikeouts in an inning
Three errors in an inning
Inside the park home run
Switch-hit home runs in a game
Pinch-hit grand slamPat Valaika, Sept. 16, 2017 vs. San Diego (Cory Mazzoni) Pinch-hit grand slam, opponentFernando Tatis, July 27, 2009 at New York-NL (Franklin Morales)
Pinch-hit appearance by a pitcher
Home run in a 1-0 win
Two home runs in an inning, opponent player
Leadoff home run, first pitch
Consecutive home runs to lead off first, opponent
Home run to lead off season
Game-ending home run
Home run in five or more consecutive games
Three hits in Major League debut

(The Last Time it Happened, continued)

Home run in first Major League plate appearance Home run as first Major League hit	
Two hits in an inning	Carlos González, July 23, 2017 vs. Pittsburgh Nolan Arenado, July 19, 2017 vs. San Diego Charlie Blackmon, April 4, 2014 vs. Arizona
Three hits in a game by a pitcher	German Márquez, July 7, 2017 vs. Chicago-AL (two hits)
	Mark Reynolds, April 14, 2016 vs. San Francisco (5th inning)
	Brandon Crawford, Sept. 27, 2016 vs. San Francisco
	Five players, May 5, 2016 at San Francisco (5th inning)
	Nolan Arenado, June 18, 2017 vs. San Francisco Wil Myers, April 10, 2017 vs. San Diego
Seven RBI in a game	
Five walks in a game	
Four home runs allowed in a game	Scott Oberg, April 19, 2015 at Los Angeles-NL (6th inning) leff Hoffman, Aug. 17, 2017 vs. Atlanta
	Brian Bohanon, Aug. 28, 1999 vs. Philadelphia (4-0 win) and Sept. 4, 1999 at New York-NL (4-2 loss)
	Roger Bailey, April 16, 1997 at Chicago-NL (4-0 win) and April 22, 1997 vs. Florida (13-4 win)
	Eddie Butler and Brett Anderson May 8 2015 vs. Los Angeles-NL (5 ½ innings)Tyler Chatwood and Zack Greinke, July 13, 2013 at Los Angeles-NL (1-0 loss)
	Franklin Morales, July 21, 2014 vs. Washington (4th inning)
Played 11 innings. Played 12 innings. Played 13 innings. Played 14 innings. Played 15 innings. Played 16 innings. Played 18 innings.	

All-Time Roster

PLAYER	POS.	YEAR(S)	BIRTHPLACE
Abbott, Kurt	INF/O		Zanesville, OH
Acevedo, Jose	RHP	2005	Santo Domingo, D.R.
Acevedo, Juan Adames, Cristhian	RHP	1995, 2001 2014-17	Ciudad Juarez, Mexico
Affeldt, Jeremy	INF LHP	2006-07	Santo Domingo, D.R. Phoenix, AZ
Agbayani, Benny	OF	2002	Honolulu, HI
Aldred, Scott	LHP	1993	Flint, MI
Alfonzo, Eliezer	C	2011	Puerto la Cruz, VZ
Allen, Luke	OF	2003	Covington, GA
Alomar Jr., Sandy	С	2002	Salinas, P.R.
Alston, Garvin	RHP	1996	Mt. Vernon, NY
Amarista, Alexi	INF	2017	Barcelona, VZ
Amezaga, Alfredo	INF LHP	2005, 2011	Ciudad Obregon, Mexico Midland, Texas
Anderson, Brett Anderson, Matt	RHP	2014 2005	Louisville, KY
Anderson, Tyler	LHP	2016-17	Las Vegas, NV
Anthony, Eric	OF	1996	San Diego, CA
Arenado, Nolan	INF	2013-17	Newport Beach, CA
Ardoin, Danny	C	2005-06	Ville Platte, LA
Arias, Alberto	RHP	2007-08	Santo Domingo, D.R.
Arrojo, Rolando	RHP	2000	Havana, Cuba
Asencio, Miguel	RHP	2006	Villa Mella, D.R.
Ashby, Andy	RHP	1993	Kansas City, MO
Astacio, Pedro	RHP INF	1997-2001 2003-09	Hato Mayor, D.R.
Atkins, Garrett Axford, John	RHP	2003-09	Orange, CA Simcoe, Ontario
Aybar, Manny	RHP	2000	Bani, D.R.
Bailey, Roger	RHP	1995-97	Chattahoochee, FL
Baker, Jeff	INF	2005-09	Badkissagen, W. Germany
Barker, Sean	OF	2007	Bakersfield, CA
Barmes, Clint	INF	2003-10	Vincennes, IN
Barnes, Brandon	OF	2014-16	Orange, CA
Barry, Jeff	OF	1998-99	Medford, OR
Bartee, Kimera	OF	2001	Omaha, NE
Bates, Jason	INF RHP	1995-98 2006-07	Downey, CA Sanchez, D.R.
Bautista, Denny Beckett, Robbie	LHP	1996-97	Austin, TX
Beimel, Joe	LHP	2009-10	St. Mary's, PA
Belinda, Stan	RHP	2000	Huntingdon, PA
Belisle, Matt	RHP	2009-14	Austin, TX
Belitz, Todd	LHP	2001	Des Moines, IA
Bellhorn, Mark	INF	2003	Boston, MA
Belliard, Ronnie	INF	2003	Bronx, NY
Bellorin, Edwin	C	2007-09	Bolivar, VZ
Beltran, Rigo	LHP	1999-2000	Tijuana, Mexico
Benavides, Freddie	INF C	1993 2001-02	Laredo, TX
Bennett, Gary Bergman, Christian	RHP	2014-16	Waukegan, IL Altadena, CA
Bernero, Adam	RHP	2003-04	San Jose, CA
Bernier, Doug	IF.	2008	Santa Maria, CA
Betancourt, Rafael	RHP		
Bettis, Chad	RHP	2013-17	Lubbock, TX
Bichette, Dante	OF	1993-99	West Palm Beach, FL
Bigbie, Larry	OF	2005	Hobart, IN
Billings, Bruce	RHP	2011	San Diego, CA
Blackmon, Charlie	OF	2011-17	Dallas, TX
Blair, Willie	RHP C	1993-94 1999	Paintsville, KY
Blanco, Henry Boggs, Mitchell	RHP	2013	Caracas, VZ Dalton, GA
Bohanon, Brian	LHP	1999-2001	Denton, TX
Boston, Daryl	OF	1993	Cincinnati, OH
Bottenfield, Kent	RHP	1993-94	Portland, OR
Bowers, Cedrick	LHP	2008	Gainesville, FL
Bowie, Micah	LHP	2008	Webster, TX
Bragg, Darren	OF	2000	Waterbury, CT
Brignac, Reid	INF	2013	Saint Amant, LA
Brito, Jorge	С	1995-96	Moncion, D.R.
Brothers, Rex	LHP OF	2011-15 2012	Murfreesboro, TN
Brown, Andrew Brown, Brooks	RHP	2012	Dallas, TX Statesboro, GA
Brownson, Mark	RHP	1998-99	Lake Worth, FL
Brumbaugh, Cliff	OF	2001	Wlimington, DE
Buchholz, Taylor	RHP	2007-10	Lower Merion, PA
Burke, John	RHP	1996-97	Durango, CO
Burks, Ellis	OF	1994-98	Vicksburg, MS
Burnitz, Jeromy	OF	2004	Westminster, CA
Butler, Brent	INF	2001-03	Lauringbury, NC
Butler, Eddie	RHP	2014-16	Chesapeake, VA
Byrnes, Eric	OF	2005	Redwood City, CA
Cabrera, Edwar Cangelosi, John	LHP OF	2012-13 1999	Bani, D.R. Brooklyn, NY
Capellan, Jose	RHP	2008	Cotui, D.R.
Carpenter, Bubba	OF	2000	Dallas, TX
r	-		,

Tropier			
PLAYER	POS.	YEAR(S)	BIRTHPLACE
Carasiti, Matt	RHP	2016	New Britain, CT
Cardullo, Stephen	INF	2016-17	Hollywood, FL
Carle, Shane Carrara, Giovanni	RHP RHP	2017 2000	Santa Cruz, CA Edo Anzoategui, VZ
Carroll, Jamey	INF	2006-07	Evansville, IN
Carvajal, Marcos	RHP	2005	Bolivar, VZ
Castellano, Pedro	INF	1993, 1995-96	
Castilla, Vinny	INF	1993-99, 2004, 2006	Oaxaca, Mexico
Castillo, Frank	RHP	1997	El Paso, TX
Catro, Miguel	RHP	2015-16	La Romana, DR
Castro, Simon	RHP	2015	San Jose de Los Llanos, DR
Chacin, Jhoulys Chacon, Shawn	RHP RHP	2009-14 2001-05	Maracaibo, Zulia, VZ Anchorage, AK
Chatwood, Tyler	RHP	2012-17	Fontana, CA
Chouinard, Bobby	RHP	2000-01	Manila, Phillipines
Christman, Tim	RHP	2001	Oneonta, NY
Cirillo, Jeff	INF	2000-01	Pasadena, CA
Clark, Jerald	OF	1993	Crockett, TX
Clarke, Darren	RHP	2007	San Diego, CA
Clayton, Royce Clemente, Edgard	INF OF	2004 1998	Burbank, CA Santurce, PR
Closser, J.D.	C.	2004-06	Beech Grove, IN
Cockrell, Alan	OF	1996	Kansas City, KS
Colbrunn, Greg	INF/C	F 1998	Fontana, CA
Cole, Alex	OF	1993	Fayetteville, NC
Coles, Darnell	INF/C		San Bernardino, CA
Colina, Alvin	C	2006	Puerto Cabello, VZ
Colvin, Tyler Contreras, Jose	OF RHP	2012-13 2009	Augusta, GA Las Martinas, Cuba
Cook, Aaron	RHP	2002-11	Ft. Campbell, KY
Corey, Mark	RHP	2002	Coudersport, PA
Corpas, Manuel	RHP	2006-10, 2013	Panama City, Panama
Cortes, David	RHP	2005-06	Mexicali, Mexico
Counsell, Craig	INF	1995, 1997	South Bend, IN
Croushore, Rick	RHP	2000	Lakehurst, NY
Cruz, Jacob Cruz, Nelson	OF RHP	2001 2003	Oxnard, CA Puerto Plata, D.R.
Cuddyer, Michael	OF	2012-14	Norfolk, VA
Culberson, Charlie	INF	2013-14	Rome, GA
Cust, Jack	OF	2002	Fleminton, NJ
Czajkowski, Jim	RHP	1994	Parma, OH
Dahl, David	OF	2016-17	Birmingham, AL
Daley, Matt	RHP	2009-11	Flushing Queens, NY
Darensbourg, Vic	LHP RHP	2003 2001	Los Angeles, CA Chicago, IL
Davenport, Joe Davis, Kane	RHP	2001	Ripley, WV
Day, Zach	RHP	2005-06	Cincinnati, OH
De La Rosa, Jorge	LHP	2008-16	Monterrey, Mexico
De los santos, Valerio	LHP	2008	Las Matas de Farfan, D.R.
Decker, Steve	C	1996	Rock Island, IL
Deduno, Samuel	RHP	2010	La Romana, D.R.
DeJean, Mike Delcarmen, Manny	RHP RHP	2010	Baton Rouge, LA
Descalso, Daniel	INF	2015-16	Boston, MA Redwood City, CA
Desmond, Ian	INF	2017	Sarasota, FL
Dessens, Elmer	RHP	2007	Hermosillo, Mexico
Diaz, Jairo	RHP	2015-17	Puerto La Cruz, VZ
Dickerson, Corey	OF	2013-15	McComb, MS
Dingman, Craig	RHP	2001	Wichita, KS
Dipoto, Jerry Dohmann, Scott	RHP RHP	1997-2001 2004-06	Jersey City, NJ New Orleans, LA
Dotel, Octavio	RHP	2010	Santo Domingo, D.R.
Driskill, Travis	RHP	2004	Omaha, NE
Dunn, Mike	LHP	2017	Farmington, NM
Eaton, Adam	RHP	2009	Seattle, WA
Echevarria, Angel	OF		Bridgeport, CT
Ekstrom, Mike	RHP	2012	Portland, OR
Elarton, Scott Eldred, Brad	RHP IB	2001-04 2010	Lamar, CO Fort Lauderdale, FL
Ellis, Mark	2B	2011	Rapid City, SD
Embree, Alan	LHP	2009	Dalles, OR
Encarnacion, Mario	OF	2001	Bani, D.R.
Escalona, Edgmer	RHP	2010-13	La Guaira, VZ
Esposito, Mike	RHP	2005	Los Angeles, CA
Estalella, Bobby	С	2002-03	Hialeah, FL
Estes, Shawn Estévez, Carlos	LHP RHP	2004 2016-17	San Bernardino, CA Santo Domingo, D.R.
Estrada, Horacio	RHP	2001	San Joaquin, VZ
Farmer, Mike	LHP	1996	Gary, IN
Fasano, Sal	С	2001	Chicago, IL
Fassero, Jeff	LHP	2004	Springfield, IL
Field, Nate	RHP	2006	Denver, CO
Field, Tommy	INF	2011-12	Austin, TX



(All-Time Roster, continued)

(All-Time Roster, continued)			
PLAYER	POS.	YEAR(S)	BIRTHPLACE
Finley, Steve	OF	2007	Union City, TN
Flande, Yohan	LHP	2014-16	El Seibo, D.R.
Flores, Randy	LHP RHP	2002, 2009-10	
Fogg, Josh Fowler, Dexter	OF	2006-07,2009 2008-13	Atlanta, GA
Francis, Jeff			Vancouver, B.C.
Fredrickson, Scott	RHP	1993	Manchester, NH
Freeland, Kyle	LHP	2017	Denver, CO
Freeman, Choo	OF	2004-06	Pine Bluff, AR
Freeman, Marvin	RHP	1994-96	Chicago, IL
Friedrich, Christian	LHP	2012-15	Evanston, IL
Frye, Jeff	INF	2000	Oakland, CA
Fuentes, Brian	LHP INF	2002-07 1993	Merced, CA Panama City, FL
Gainer, Jay Galarraga, Andres	INF	1993-97	Caracas, VZ
Gant, Ron	OF	2001	Victoria, TX
Garabito, Eddy	INF	2005	Manrreza, D.R.
Garland, Jon	RHP	2013	Valencia, CA
Garneau, Dustin	C	2015-17	Torrance, CA
Garner, Cole	OF	2011	Long Beach, CA
Germen, González	RHP	2015-16	La Romana, D.R.
Giambi, Jason	IB	2009-12	West Covina, CA
Gibson, Derrick	OF	1999	Winter Haven, FL
Gil, Geronimo	C	2007	Estacion Lagunas, Mexico
Girardi, Joe Gissell, Chris	C RHP	1993-95 2004	Peoria, IL Tacoma, WA
Gload, Ross	INF	2004	Brooklyn, NY
Gomez, Hector	INF	2011	San Pedro, DR
Gonzales, Rene	INF	1997	Austin, TX
González, Carlos	OF	2009-17	Maracaibo, VZ
González, Edgar	RHP	2011	Monterrey, MX
González, Lariel	RHP	1998	San Cristobal, D.R.
González, Luis	INF/O		Macay, Venezuela
Goodwin, Curtis	OF	1998	Oakland, CA
Goodwin, Tom	OF	2000	Fresno, CA
Grahe, Joe	RHP RHP	1995 1993	West Palm Beach, FL
Grant, Mark	RHP	2015-17	Aurora, IL Chandler, OK
Gray, Jon Greene, Todd	C	2004-05	Augusta, GA
Grilli, Jason	RHP	2008-09	Royal Oak, MI
Gurka, Jason	LHP	2015-16	Houston, TX
Guthrie, Jeremy	RHP	2012	Roseburg, OR
Habyan, John	RHP	1996	Bay Shore, NY
Hackman, Luther	RHP	1999	Columbus, MS
Hale, David	RHP	2015-16	Marietta, GA
Hamilton, Darryl	OF	1998-99	Baton Rouge, LA
Hammel, Jason	RHP OF	2009-11	Greenville, SC
Hammonds, Jeffrey Hampson, Justin	LHP	2000 2006	Plainfield, NJ Belleville, IL
Hampton, Mike	LHP	2001-02	Brooksville, FL
Hanigan, Ryan	C	2017	Washington, D.C.
Harikkala, Tim	RHP	2004, 2007	West Palm Beach, FL
Harkey, Mike	RHP	1994	San Diego, CA
Harris, Greg W.	RHP	1993-94	Greensboro, NC
Harris, Lenny	INF/O		Miami, FL
Harris, Will	RHP	2012	Houston, TX
Hawblitzel, Ryan	RHP	1996	West Palm Beach, FL
Hawkins, LaTroy	RHP OF	2007, 2014-15	Gary, IN Fort Worth, TX
Hawpe, Brad Hayes, Charlie	INF	2004-10 1993-94	Hattiesburg, MS
Helton, Todd	INF	1997-2013	Knoxville, TN
Henry, Butch	LHP	1993	El Paso, TX
Herges, Matt	RHP	2007-09	Champaign, IL
Hernandez, Jose	INF	2003	Rio Piedras, D.R.
Hernandez, Livan	RHP	2008	Villa Clara, Cuba
Hernandez, Pedro	LHP	2014	Barquisimeto, VZ
Hernandez, Ramon	C	2012	Caracas, VZ
Herrera, Jonathan	IF I LLD		Maracaibo, Venezuela
Hickerson, Bryan	LHP RHP	1995 2007-08	Bemidji, MN Santa Monica, CA
Hirsh, Jason Hocking, Denny	INF/O		Torrance, CA
Hoffman, Jeff	RHP	2016-17	Latham, NY
Holland, Greg	RHP	2017	Marion, NC
Hollandsworth, Todd		2000-02	Dayton, OH
Holliday, Matt	OF	2004-08	Stillwater, OK
Holmes, Darren	RHP	1993-97	Asheville, NC
House, Craig	RHP	2000	Okinawa, Japan
Hubbard, Trenidad	OF	1994-96	Chicago, IL
Hundley, Nick	C	2015-16	Corvallis, OR
Hunter, Brian L.	OF	2000	Portland, OR
Hurst, Bruce	LHP	1993	St. George, UT
Huskey, Butch	OF RHP	2000 1997	Anadarko, OK South Adelaide, Australia
Hutton, Mark Iannetta, Chris	С	2006-11	Providence, RI
iailietta, Ciris	~	2000-11	o fidelice, IN

PLAYER	POS.	YEAR(S)	BIRTHPLACE
James, Mike	RHP	2002	Fort Walton, FL
Jarvis, Kevin	RHP	2000, 2004	Lexington, KY
Jennings, Jason	RHP	2001-06	Dallas, TX
Jennings, Robin	OF	2001	Singapore, Singapore
Jiménez, Jose	RHP	2000-03	San Pedro de Macoris, D.R.
Jiménez, Ubaldo	RHP	2006-11	Nagua, D.R.
Johnson, Alan	RHP	2011	Birmingham, AL
Johnson, Charles	C	2003-04	Fort Pierce, FL
Johnson, Howard	OF	1994	Clearwater, FL
Jones, Bobby M.	LHP	1997-99	Orange, NJ
Jones, Chris	OF	1993-94	Utica, NY
Jones, Terry	OF	1996	Birmingham, AL
Jones, Todd	RHP	2002-03	Marietta, GA
Julio, Jorge	RHP	2007	Caracas, Venezuela
Jurrjens, Jair Kahnle, Tommy	RHP	2014	Willemstad, Curacao
	RHP	2014-15	Latham, NY
Kapler, Gabe	OF	2002-03	Hollywood, CA
Karl, Scott	LHP	2000	Fontana, CA
Kelly, Mike	OF	1999	Los Angeles, CA
Kendrick, Kyle	RHP	2015	Houston, TX
Kennedy, Joe	LHP	2004-05	La Mesa, CA
Kensing, Logan	RHP RHP	2013	San Antonio, TX
Keppel, Bobby		2007 F 2001	St. Louis, MO
Kieschnick, Brooks	INF/O		Robstown, TX
Kile, Darryl		1998-99	Garden Grove, CA
Kim, Byung-Hyun	RHP	2005-07 2005-06	Gwangju, South Korea
Kim, Sun-Woo King, Ray	RHP LHP	2005-06	Inchon, South Korea Chicago, IL
	OF	1994-95	St. James, MN
Kingery, Mike Knudson, Mark	RHP	1993	Denver, CO
Koshansky, Joe	INF	2007-08	Shreveport, LA
Kouzmanoff, Kevin	INF	2011	Newport Beach, CA
Kroon, Marc	RHP	2004	Bronx, NY
Laffey, Aaron	LHP	2015	Cumberland, MD
Lansing, Mike	INF	1998-2000	
Ledesma, Aaron	INF	2000	Rawlins, WY Union City, CA
Lee, David	RHP	1999-2000	Pittsburgh, PA
LeMahieu, DJ	INF	2012-17	Visalia, CA
Leskanic, Curtis	RHP	1993-99	Homestead, PA
Lindstrom, Matt	RHP	2011	Rexburg, ID
Liriano, Nelson	INF	1993-94, 1998	Puerto Plata, D.R.
Little, Mark	OF	2001-02	Edwardsville, IL
Logan, Boone	LHP	2015-16	San Antonio, TX
Lopez, Aquilino	RHP	2005	Villa Altagracia, D.R.
Lopez, Javier	LHP	2003-05	San Juan, PR
Lopez, Jose	INF	2011	Anzoategui, VZ
Lopez, Rodrigo	RHP	2007	Tlalnepantla, Mexico
Lopez, Wilton	RHP	2013-14	Leon, Nicaragua
Lowe, Sean	RHP	2002	Dallas, TX
Lucroy, Jonathan	С	2017	Eustis, FL
Lyles, Jordan	RHP	2014-17	Hartsville, SC
Mabry, John	INF	2007	Wilmington, DE
Machado, Anderson	INF	2005	Caracas, Venezuela
Manship, Jeff	RHP	2013	San Antonio, TX
Manto, Jeff	INF	2000	Bristol, PA
Manwaring, Kirt	С	1997-99	Elmira, NY
Márquez, German	RHP	2016-17	San Felix, Bolivar, VZ
Marquis, Jason	RHP	2009	Mohasset, NY
Marrero, Eli	OF	2006	Havana, Cuba
Martin, Chris	RHP	2014	Arlington, TX
Martin, Tom	LHP	2006-07	Charleston, SC
Masset, Nick	RHP	2014	St. Petersburg, FL
Matsui, Kazuo	INF	2006-07	Osaka, Japan
Matzek, Tyler	LHP	2014-15	Mission Viejo, CA
Mayne, Brent	C	2000-01	Loma Linda, CA
McBride, Matt		F 2012, 2014-15	Bethlehem, PA
McCov Mike	RHP	2007	Toledo, OH
McCoy, Mike McCracken, Quinton	INF	2009	San Diego, CA
McCurry, Jeff	RHP	1995-97 1997	Wilmington, NC
	LHP	1998-99	Tokyo, Japan
McElroy, Chuck McGee, Jake	LHP	2016-17	Port Arthur, TX San Jose, CA
	RHP	2016-17	Naperville, IL
McHugh, Collin McKeel, Walt	С	2002	Wilson, NC
McKenry, Michael	c	2010, 2014-15	Knoxville, TN
	INF	2010, 2014-15	Yorba Linda, CA
McMahon, Ryan McRae, Brian	OF	1999	Bradenton, FL
Mejia, Roberto	INF	1993-95	Hato Mayor, D.R.
Melhuse, Adam	C		Santa Clara, CA
Mendoza, Carlos	OF	2000-01, 2008	Bolivar, VZ
Mercker, Kent	LHP	2002	Indianapolis, PA
Mesa, Jose	RHP	2002	Azua, D.R.
Miceli, Dan		2001, 2003, 2005	
Miles, Aaron	INF	2004-05	Pittsburg, CA
, =			0,

(All-Time Roster, continued)

PLAYER	POS.	YEAR(S)	BIRTHPLACE
Miller, Jim	RHP	2011	Morristown, NJ
Miller, Justin Miller, Matt	RHP RHP	2015-16 2003	Bakersfield, CA Greenwood, MS
Millwood, Kevin	RHP	2011	Gastonia, NC
Minchey, Nate	RHP	1997	Austin, TX
Mohr, Dustan	OF	2005	Hattiesburg, MS
Moore, Marcus	RHP	1993-94	Oakland, CA
Mora, Melvin	INF	2010	Agua Negra, VZ
Moraga, David	LHP	2000	Torrance, CA
Morales, Franklin Morales, Jose	LHP 2 C	007-11, 2014 2011	San Juan Morros, VZ Rio Piedras, PR
Morillo, Juan	RHP	2006-07	San Pedro de Macoris, D.R.
Morneau, Justin	INF	2014-15	New Westminster, Can.
Mortensen, Clayton	RHP	2011	Rexburg, ID
Moscoso, Guillermo	RHP	2012	Maracay, VZ
Motte, Jason	RHP	2016	Port Huron, MI
Moyer, Jamie	LHP LHP	2012 1993-98	Sellersville, PA Baldwin Park, CA
Muñoz, Mike Murphy, Dale	OF	1993	Portland, OR
Murphy, Tom	C.	2015-17	West Monroe, NY
Murphy, Tom Murton, Matt	OF	2009	Ft. Lauderdale, FL
Myers, Mike	LHP	2000-01	Arlington Heights, CA
Neagle, Denny	LHP	2001-03	Gambrills, MD
Neal, Blaine	RHP	2005	Marlton, NJ
Nelson, Chris	INF RHP	2010-13 2017	Washington, D.C. Madison, WI
Neshek, Pat Newman, Josh	LHP	2017	Portsmouth, OH
Nicasio, Juan	RHP	2011-14	San Francisco de Macoris, D.R.
Nichting, Chris	RHP	2001-02	Cincinnati, OH
Nied, David	RHP	1993-96	Dallas, TX
Nievez, Wil	С	2012	San Juan, P.R.
Nix, Jayson	IF	2008	Dallas, TX
Nokes, Matt	C	1995	San Diego, CA
Norton, Greg	INF/OF RHP	2001-03 2004	San Leandro, CA Havana, Cuba
Nuñez, Vladimir Ochoa, Alex	OF	2001	Miami Lakes, FL
Oberg, Scott	RHP	2015-17	Tewksbury, MA
Ojeda, Miguel	С	2006	Guaymas, Mexico
Olivares, Omar	RHP	1995	Mayaguez, P.R.
Oliver, Darren	LHP	2003	Kansas City, MO
Olivo, Miguel	C	2010	Villa Vasquez, D.R.
Olson, Tim Ortega, Rafael	INF OF	2005 2012	Grand Forks, ND El Tigre, VZ
Ortiz, Jose	INF	2001-02	Santo Domingo, D.R.
Ortiz, Ramon	RHP	2007	Cotui, D.R.
Oswalt, Roy	RHP	2013	Kosciusko, MS
Ottavino, Adam	RHP	2012-17	New York, NY
Outman, Josh	LHP	2012-13	St. Louis, MO
Owens, Jayhawk	C	1993-96	Cincinnati, OH
Ozuna, Pablo Pacheco, Jordan	INF INF/C	2003 2011-14	Santo Domingo, D.R. Albuquerque, NM
Pagnozzi, Matt	C	2011	Miami, Arizona
Painter, Lance	LHP	1993-96	Bedford, England
Parker, Kyle	INF/OF	2014-15	Fort Thomas, KY
Parra, Gerardo	OF	2016-17	Santa Barbara, Zulia, VZ
Parrett, Jeff	RHP	1993	Indianapolis, IN
Patterson Jordan Paulino, Felipe	OF RHP	2016 2011	Mobile, AL Santo Domingo, DR
Paulsen, Ben	INF/OF	2014-16	Plymouth, WI
Payton, Jay		002-03, 2010	Zanesville, OH
Pellow, Kit	INF/OF/C		Kansas City, MO
Peña, Elvis	INF	2000	San Pedro de Macoris, D.R.
Peralta, Joel	RHP	2009	Bonao, D.R.
Perez, Neifi	INF INF	1996-2001 1999	Villa Mella, D.R.
Petersen, Chris Petrick, Ben	C/OF	1999-2003	Boston, MA Salem, OR
Phillips, J.R.	INF/OF	1999	West Covina, CA
Phillips, Paul	С	2009-10	Demopolis, AL
Piedra, Jorge	OF	2004-06	Sun Valley, CA
Pierre, Juan	OF	2000-02	Mobile, AL
Podsednik, Scott	OF	2008	West, TX
Pomeranz, Drew	LHP LHP	2011-13 1999	Collierville, TN
Porzio, Mike Powell, Jay	RHP	2001	Waterbury, CT Meridian, MS
Pridie, Jason	OF	2014	Phoenix, AZ
Pulliam, Harvey	OF	1995-97	San Francisco, CA
Putnam, Zach	RHP	2012	Rochester, MI
Qualls, Chad	RHP	2016-17	Lomita, CA
Quintanilla, Omar	INF	2005-09	El Paso, TX
Raabe, Brian	INF OF	1997	New Ulm, MN
Raburn, Ryan Ramirez, Ramon	RHP	2016 2006-07	Tampa, FL Puerto Plata, D.R.
Ramirez, Roberto	LHP	1999	Vega de Alatorre, Mexico
Rath, Fred	RHP	1998	Dallas, TX

PLAYER	POS.	YEAR(S)	BIRTHPLACE
Redman, Mark	LHP	2007-08	San Diego, CA
Reed, Jeff	С	1996-99	Joliet, IL
Reed, Steve			Los Angeles, CA
Register, Steven	RHP	2008	Columbus, GA
Rekar, Bryan	RHP	1995-97	Dallas, TX
Relatord, Desi	INF/OF OF	2005 2005	Valdosta, GA
Restovich, Michael Reyes, Dennys	RHP	2003	Rochester, MN Higuera De Zaragnza, Mex.
Reyes, Jose	INF	2015	Santiago, D.R.
Reyes, Rene	OF	2003-04	Margarita, VZ
Reynolds, Greg	RHP	2008, 2011	Pacifica, CA
Reynolds, Mark	INF	2016-17	Pikeville, KY
Reynolds, Matt	LHP	2010-12	Knoxville, TN
Reynoso, Armando	RHP	1993-96	San Luis Potosi, Mexico
Richard, Chris Rincon, Juan	OF RHP	2003 2009-10	San Diego, CA Maracaibo, Venezuela
Ritz, Kevin	RHP	1994-98	Eatontown, NJ
Roa, Joe	RHP	2003	Southfield, MI
Roberts, Ken	LHP	2015	Murfreesboro, TN
Roenicke, Josh	RHP	2011-12	Baltimore, MD
Rogers, Esmil	RHP	2009-12	Santo Domingo, D.R.
Romano, Jason	INF/OF	2002	Tampa, FL
Romero, J.C.	LHP C	2011 2003	Rio Piedras, PR
Romero, Mandy	RHP	2003	Miami, FL Calabozo, VZ
Rondon, Jorge Rosario, Wilin	С	2013	Bonao, DR
Rose, Brian	RHP	2000	New Bedford, MA
Rosscup, Zac	LHP	2017	Clackamas, OR
Ruffin, Bruce	LHP	1993-97	Lubbock, TX
Rusch, Glendon	LHP	2009	Seattle, WA
Rusin, Chris	LHP	2015-17	Detroit, MI
Rutledge, Josh	INF	2012-14	Birmingham, AL
Saberhagen, Bret	RHP	1995	Chicago Heights, IL
Sager, A.J. Saipe, Mike	RHP RHP	1995 1998	Columbus, OH San Diego, CA
Salazar, Jeff	OF	2006	Oklahoma City, OK
Sanchez, Jesus	LHP	2003	Nizao, D.R.
Sanchez, Jonathan	LHP	2012	Mayaguez, P.R.
Sanford, Mo	RHP	1993	Americus, GA
Santos, Victor	RHP	2002	Las Matas de Farfan, D.R.
Scahill, Rob	RHP	2012-14	Lombard, IL
Scott, Tim	RHP	1997	Hanford, CA
Scutaro, Marco Seay, Bobby	INF LHP	2012 2005	San Felipe, VZ Sarasota, FL
Sefcik, Kevin	INF	2003	Tinley Park, IL
Senzatela, Antonio	RHP	2017	Valencia, VZ
Serafini, Dan	LHP	2007	San Francisco, CA
Servais, Scott	C	2000	LaCrosse, WI
Service, Scott	RHP	1993	Cincinnati, OH
Sexton, Chris	INF/OF	1999	Cincinnati, OH
Sheaffer, Danny	C	1993-94	Jacksonville, FL
Shealy, Ryan Shepherd, Keith	INF RHP	2005-06 1993	Fort Lauderdale, FL Wabash, IN
Shumpert, Terry	INF/OF	1998-2002	Paducah, KY
Simpson, Allan	RHP	2004-05	Springfield, IL
Smith, Bryn	RHP	1993	Marietta, GA
Smith, Greg	LHP	2010	Alexandria, LA
Smith, Jason	INF	2006	Meridian, MS
Smith, Seth	OF	2007-11	Jackson, MS
Sosa, Juan	INF/OF	1999	San Francisco de Macoris, D.R.
Speier, Justin	RHP 2	2001-03 005, 2007-09	Walnut Creek, CA Frankfort, KY
Speier, Ryan Spilborghs, Ryan	OF	2005-11	Santa Barbara, CA
Stark, Denny	RHP	2003-11	Hicksville, OH
Stewart, Ian	INF/OF	2008-11	Long Beach, CA
Street, Huston	RHP	2009-11	Austin, TX
Stoops, Jim	RHP	1998	Edison, NJ
Story, Trevor	INF	2016-17	Irving, TX
Strittmatter, Mark	C	1998	Huntington, NY
Stubbs, Drew	OF	2014-15	Atlanta, TX
Stults, Eric	LHP INF	2011 2003	Plymouth, IN
Stynes, Chris Sullivan, Cory	OF	2005-08	Queens, NY Tulsa, OK
Suzuki, Mac	RHP	2003-00	Kobe, Japan
Sweeney, Mark	INF/OF	2003-04	Framingham, MA
Swift, Bill	RHP	1995-97	Portland, Maine
Tapia, Raimel	OF	2016-17	San Pedro de Macoris, D.R.
Tatum, Jim	C/INF	1993, 1995	Grossmont, CA
Tauchman, Mike	OF	2017	Palatine, IL
Tavarez, Julian	RHP	2000 2007-08	Santiago, D.R.
Taveras, Willy Thompson, Mark	OF RHP	2007-08 1994-98	Tenares, D.R. Russellville, KY
Thompson, Milt	OF	1996	Washington, DC
Thomson, John	RHP	1997-2001	Vicksburg, MS
			<u> </u>

(All-Time Roster, continued)

PLAYER	POS.	YEAR(S)	BIRTHPLACE
Torrealba, Yorvit	C 2	2006-09, 2013	Caracas, Venezuela
Torres, Carlos	RHP	2012	Santa Cruz, CA
Tracy, Andy	INF	2004	Bowling Green, OH
Tsao, Chin-hui	RHP	2003-05	Hua-Lien, Taiwan
Tulowitzki, Troy	INF	2006-15	Santa Clara, CA
Uribe, Juan	INF	2001-03	Bani, D.R.
Valaika, Pat	INF	2016-17	Valencia, CA
Van Burkleo, Ty	INF	1994	Oakland, CA
Vance, Cory	LHP	2002-03	Dayton, OH
Vander Wal, John	INF/OF	1994-98	Grand Rapids, MI
Vaughn, Greg	OF	2003	Sacramento, CA
Venafro, Mike	LHP	2006	Takoma Park, MD
Veres, Dave	RHP	1998-99	Montgomery, AL
Villone, Ron	RHP	2001	Englewood, NJ
Vizcaino, Luis	RHP	2008	Bani, D.R.
Volstad, Chris	RHP	2013	Palm Beach Garden, FL
Wainhouse, David	RHP	1998-99	Toronto, Ontario
Walker, Larry	OF	1995-2004	Maple Ridge, B.C.
Walker, Pete	RHP	2000	Beverly, MA
Walker, Todd	INF	2000-01	Bakersfield, CA
Walton, Bruce	RHP	1994	Bakersfield, CA
Wasdin, John	RHP	2000-01	Fort Belvoir, VA
Watkins, Pat	OF	1999	Raleigh, NC
Wayne, Gary	RHP	1993	Dearborn, MI
Wedge, Eric	C	1993	Fort Wayne, IN
Weiss, Walt	INF	1994-97	Tuxedo, NY

PLAYER	POS.	YEAR(S)	BIRTHPLACE
Wells, Kip	RHP	2008	Houston, TX
Wendell, Turk	RHP	2004	Pittsfield, MA
White, Alex	RHP	2011-12	Greenville, NC
White, Derrick	OF	1998	San Rafael, CA
White, Gabe	LHP	2000-01	Sebring, FL
White, Rick	RHP	2002	Springfield, OH
Wheeler, Ryan	INF	2013-14	Torrance, CA
Wigginton, Ty	INF/OF	2011	San Diego, CA
Williams, Jackson	C	2014	Tulsa, OK
Williams, Randy	LHP	2005	Harlingen, TX
Wilson, Preston	OF	2003-05	Bamberg, SC
Witasick, Jay	RHP	2005	Baltimore, MD
Wolters, Tony	C	2016-17	Vista, CA
Womack, Tony	INF/OF	2003	Chatham, VA
Wright, Jamey	RHP 19	96-99, 2004-05	Oklahoma City, OK
Ynoa, Rafael	INF	2014-16	Santiago, D.R.
Yoshii, Masato	RHP	2000	Osaka, Japan
Young, Eric	INF/OF	1993-97	New Brunswick, NJ
Young, Jr., Eric	INF	2009-13	New Brunswick, NJ
Young, Gerald	OF	1993	Tela, Honduras
Young, Jason	RHP	2003-04	Oakland, CA
Zaun, Gregg	C	2003	Glendale, CA
Zeile, Todd	INF	2002	Van Nuys, CA

Numerical Roster

00

*Brad Andress, 2000-08

0

Adam Ottavino, 2013-16

I

*Jerry Royster, 1993 Trenidad Hubbard, 1994-95 Curtis Goodwin, 1998 *Dave Garcia, 2000-02 Pablo Ozuna, 2003 Anderson Machado, 2005 Jamey Carroll, 2006-07 Doug Bernier, 2008 Eric Young Jr., 2011-13 Brandon Barnes, 2014-16 Ryan McMahon, 2017

Gerald Young, 1993
*Gene Glynn, 1994, 1996-98
Terry Jones, 1996
Chris Petersen, 1999
Juan Sosa, 1999
Aaron Ledesma, 2000
Jeff Frye, 2000
Brent Butler, 2001
Jose Ortiz, 2002
*Mike Gallego, 2002, 2005-07
*Sandy Alomar Sr.,

2003-04 Troy Tulowitzki, 2007-15 Alexi Amarista, 2017

*Jerry Royster, 1993 Dale Murphy, 1993 Q. McCracken, 1995-97 Mike Lansing, 1998-2000 Ron Gant, 2001 Jason Romano, 2002 Rene Reyes, 2003 Jorge Piedra, 2004-06 *Jamie Quirk, 2006 Willy Taveras, 2007-08 Eric Young, Jr., 2009-10 Michael Cuddyer, 2012-14 Daniel Descalso, 2015-16 Mike Tauchman, 2017

4

Nelson Liriano, 1993-94 Craig Counsell, 1995 *Jackie Moore, 1997-98 Chris Sexton, 1999 Jeffrey Hammonds, 2000 Juan Uribe, 2001-03 Luis González, 2004-06 Jayson Nix, 2008 *Jim Tracy, 2009-12 Chris Nelson, 2013 Ryan Wheeler, 2013 Ben Paulsen, 2014 Nick Hundley, 2015-16 Pat Valaika. 2017

5 Alex Cole, 1993 Neifi Perez, 1996-2001 Brent Butler, 2002-03 Tony Womack, 2003 Matt Holliday, 2004-08 Carlos González, 2009-17

Daryl Boston, 1993 Jason Bates, 1995-98 *Bruce Kimm, 1999 leff Frye, 2000 Juan Pierre, 2000 Ben Petrick, 2001-03 Mandy Romero, 2003 Aaron Miles, 2004-05 Omar Quintanilla, 2006-09 Melvin Mora, 2010 Tommy Field, 2011 Alex White, 2012 Corey Dickerson, 2013-15 Ryan Raburn, 2016

Joe Girardi, 1993-95 Trenidad Hubbard, 1996 Craig Counsell, 1997 Kurt Abbott, 1998-99 Jeff Cirillo, 2000-01 Todd Zeile, 2002

Kurt Abbott, 1998-99 Jeff Cirillo, 2000-01 Todd Zeile, 2002 Chris Stynes, 2003 Rene Reyes, 2004 J.D. Closser, 2005-06 Kazuo Matsui, 2007 *Mike Gallego, 2008 Seth Smith, 2009-11 Matt McBride, 2012, Jose Reyes, 2015 Raimel Tapia, 2017

8 Roberto Mejia, 1993-95

Kirt Manwaring, 1997-99 Brent Mayne, 2000-01 Bobby Estalella, 2002-03 *Jamie Quirk, 2004 Desi Relaford, 2005 Omar Quintanilla, 2005 Yorvit Torrealba, 2006-09, 2013 Michael McKenry, 2010, 2014-15 Charlie Blackmon, 2011-12 Gerardo Parra, 2016-17

9

Vinny Castilla, 1993-99 Juan Pierre, 2001-02 *Jamie Quirk, 2003, 05-08 Vinny Castilla, 2004, 06, *07-14 lan Stewart, 2009-11 DJ LeMahieu, 2012-17

10 Dante Bichette, 1993-99, *2013 Mike Hampton, 2001-02 Ronnie Belliard, 2003 Royce Clayton, 2004 Chris Nelson, 2010-12 Cristhian Adames, 2014 Ben Paulsen, 2015-16 Bud Black, 2017

Matt Nokes, 1995 Angel Echevarria, 1996-98 *Jim Leyland, 1999 *Toby Harrah, 2000-02 Luke Allen, 2003 Brad Hawpe, 2004-10 *Tom Runnells, 2011-16

*Mike Redmond, 2017

12 Freddie Benavides, 1993 Mike Kingery, 1994-95 Pedro Castellano, 1996 Brian Raabe, 1997 Darryl Hamilton, 1998-99 Edgard Clemente, 1999 Brian Hunter, 2000 Todd Walker, 2001 Jose Ortiz, 2001-02 Clint Barmes, 2003-06, 08-10 Steve Finley, 2007 Seth Smith, 2007 Wilin Rosario, 2011 Andrew Brown, 2012 Juan Nicasio, 2013-14 Matt McBride, 2015

13 Charlie Hayes, 1993-94 Ryan Hawblitzel, 1996 *Clint Hurdle, 1997-03, 2005-07 Jeff Fassero, 2004 *Carney Lansford, 2011 Drew Pomeranz, 2012-13 Drew Stubbs, 2014-15 Dustin Garneau, 2016-17

Mark Reynolds, 2016-17

Andres Galarraga, 1993-97 Todd Walker, 2000 Greg Norton, 2001-03 Matt Anderson, 2005 Troy Tulowitzki, 2006 Sean Barker, 2007 Dexter Fowler, 2008 Matt Murton, 2009 Mark Ellis, 2011 Josh Rutledge, 2012-14 Rene Lachemann, 2015 Tony Wolters, 2016-17

Pedro Castellano, 1993, 1995 Jeff Reed, 1996-99 Ben Petrick, 1999-2000 Denny Neagle, 2001-03 Alfredo Amezaga, 2005 Jeff Salazar, 2006 Edwin Bellorin. 2007-09

Alfredo Amezaga, 2005 Jeff Salazar, 2006 Edwin Bellorin, 2007-09 Jay Payton, 2010 Kevin Kouzmanoff, 2011 Jeremy Guthrie, 2012 Jordan Pacheco, 2013 Jackson Williams, 2014 Tyler Matzek, 2015

10

Danny Sheaffer, 1993-94 Curtis Leskanic, 1995-99 *Fred Kendall, 2000 Mac Suzuki, 2001 Kimera Bartee, 2001 Jose Jiménez, 2002-03 Denny Hocking, 2004 Jamey Wright, 2004-05 Eli Marrero, 2006 Kazuo Matsui, 2006 Geronimo Gil, 2007 Kip Wells, 2008 Adam Melhuse, 2008 Huston Street, 2009-11 Reid Birgnac, 2013 Kyle Parker, 2014-15 Stephen Cardullo, 2017

17 David Nied, 1993-96



(Numerical Roster, continued)

Todd Helton, 1997-2013

#17 retired by the Rockies in honor of Todd Helton on 8/17/14

18

Bruce Ruffin, 1993-97 Mike DeJean, 2000, 2005-06 *Fred Kendall, 2001-02 Jose Hernandez, 2003 Andy Tracy, 2004 Cory Sullivan, 2007-08 Mike McCoy, 2009 *Jim Tracy, 2009 Jonathan Herrera, 2010-13 Cristhian Adames, 2015-17

19

Willie Blair, 1993-94 Jim Tatum, 1995 Jamey Wright, 1996-97 Derrick White, 1998 Edgard Clemente, 1998-99 Scott Karl, 2000 Mark Little, 2001-02 Gabe Kapler, 2002-03 Kit Pellow, 2003-04 Ryan Spilborghs, 2005-11 Marco Scutaro, 2012 Charlie Blackmon, 2013-17

Jim Tatum, 1993 Howard Johnson, 1994 Bill Swift, 1995-97 Mike Saipe, 1998 *Lorenzo Bundy, 1999 *Dallas Williams, 2000-02 Greg Vaughn, 2003 Todd Greene, 2004-05 Miguel Ojeda, 2006 Chris Iannetta, 2006-11 Wilin Rosario, 2012-15 lan Desmond, 2017

Jamey Wright, 1998-99 Masato Yoshii, 2000 Kevin Sefcik 2001 Adam Melhuse, 2001 Jack Cust, 2002 Chris Richard, 2003 Choo Freeman, 2004-06 Clint Barmes, 2007 Jonathan Herrera, 2008 Jason Marguis, 2009 Miguel Olivo, 2010 Ty Wigginton, 2011 Tyler Colvin, 2012-13 Eric Young, Sr. 1993-97, *2014-16 Jonathan Lucroy, 2017

22

Eric Wedge, 1993 Nelson Liriano, 1998 Mark Strittmatter, 1998 Pat Watkins, 1999 Terry Shumpert, 1999-2002 Dustan Mohr, 2005 Scott Podsednik, 2008

Tom Runnells, 2010 lose Lopez, 2011 Jordan Pacheco, 2012 Walt Weiss, 1994-97, 2003-04, 2013-16

23

*Don Zimmer, 1993-95 Bryan Rekar, 1996-97 Chuck McElroy, 1998-99 John Cangelosi, 1999 Jeff Manto, 2000 Bubba Carpenter, 2000 Elvis Peña, 2000 Joe Davenport, 2001 Jacob Cruz, 2001 Ross Gload, 2002 Charles Johnson, 2003-04 Ryan Speier, 2005, 07-08 Jason Giambi, 2009-12 Charlie Culberson, 2013-14 Tom Murphy, 2016-17

Jerald Clark, 1993 *Dwight Evans, 1994 Harvey Pulliam, 1995-97 *Ken Griffey, 1996 Jeff Barry, 1998 Derrick Gibson, 1998 Tom Goodwin, 2000 lay Payton, 2003 Vladimir Nuñez, 2004 Jason Smith, 2006 lan Stewart, 2007-08 Dexter Fowler, 2009-13 Iordan Lyles, 2015-16 Ryan McMahon, 2017

25 *Don Baylor, 1993-98, 09-10 *Buddy Bell, 2000-02

Sandy Alomar Jr., 2002 Mark Sweeney, 2003-04 Michael Restovich, 2005 Bobby Keppel, 2007 Seth Smith, 2008 *Rich Dauer, 2011-12 *Blake Doyle, 2014-16

26

*Amos Otis, 1993 Ellis Burks, 1994-98 *Rich Donnelly, 1999-2002 Walt McKeel, 2002 Mark Bellhorn, 2003 Jeff Francis, 2004-10, 2012-13 Jose Morales, 2011 lason Pridie, 2014 David Dahl, 2016-17

Greg W. Harris, 1993 Butch Henry, 1993 Mike Harkey, 1994 Ty Van Burkleo, 1994 Jorge Brito, 1995-96 Steve Decker, 1996 Milt Thompson, 1996 Darryl Hamilton, 1998 Mike Kelly, 1999 Jeff Barry, 1999 Todd Hollandsworth, 2000-02 lay Payton, 2002

Vic Darensbourg, 2003 Garrett Atkins, 2003-09 Greg Smith, 2010 Matt Lindstrom, 2011 Ion Garland, 2013 Tyler Chatwood, 2014 Trevor Story, 2016-17

28

Bryn Smith, 1993 Lance Painter, 1993-96 Rene Gonzales, 1997 Darnell Coles, 1997 Greg Colbrunn, 1998 Terry Shumpert, 1998 Lenny Harris, 1999 Mike Myers, 2000-01 Aaron Cook, 2003-11 Nolan Arenado, 2013-17

29

*Ron Hassey, 1993-95 Eric Anthony, 1996 Harvey Pulliam, 1996 Mark Thompson, 1998 *Milt May, 1999 Scott Servais, 2000 Carlos Mendoza, 2000 Ron Villone, 2001 Gary Bennett, 2001-02 *Dave Collins, 2003-06 Dan Serafini, 2007 Jorge De La Rosa, 2008-16 Shane Carle, 2017

Keith Shepherd, 1993 Kevin Ritz, 1994-98 Rolando Arrojo, 2000 Adam Melhuse, 2000 Justin Speier, 2001-03 I.D. Closser, 2004 Jose Acevedo, 2005 *Glenallen Hill, 2007-11 Josh Roenicke, 2012 Brett Anderson, 2014 Tom Murphy, 2015 Jason Motte, 2016 Ryan Hanigan, 2017

Greg W. Harris, 1994 Roger Bailey, 1995, 1997 Bret Saberhagen, 1995 J.R. Phillips, 1999 Darren Bragg, 2000 Robin Jennings, 2001 Sal Fasano, 2001 Gregg Zaun, 2003 *Clint Hurdle, 2004 Cory Sullivan, 2005-06 Rodrigo Lopez, 2007 Cedrick Bowers, 2008 Matt Daley, 2009-11 *Glenallen Hill, 2012 Chris Volstad, 2013 Eddie Butler, 2014-16 Kyle Freeland, 2017

32

Jayhawk Owens, 1993 Scott Aldred, 1993 Mike Harkey, 1994 Mark Thompson, 1995-97 Mark Brownson, 1998-99 Kevin Jarvis, 2000 Dan Miceli, 2001 Jason Jennings, 2002-06

LaTroy Hawkins, 2007, 2014-15 Glendon Rusch, 2009 J.C. Romero, 2011 Tyler Chatwood, 2012-17

33

Chris Jones, 1993-94 Larry Walker, 1995-2004 Justin Morneau, 2014-15

Mo Sanford, 1993 Scott Service, 1993 Jayhawk Owens, 1994-96 Pedro Astacio, 1997-2001 Shawn Chacon, 2002-05 Larry Bigbie, 2005 Matt Herges, 2007-08 Matt Belisle, 2009-14 Aaron Laffey, 2015 Jeff Hoffman, 2016-17

John Vander Wal, 1994-98 Henry Blanco, 1999 Gabe White, 2000 Butch Huskey, 2000 Cliff Brumbaugh, 2001 Aaron Cook, 2002 Nelson Cruz, 2003 Jeromy Burnitz, 2004 Eric Byrnes, 2005 Nate Field, 2006 Taylor Buchholz, 2007-10 Octavio Dotel, 2010 Ionathan Sanchez, 2012 Chad Bettis, 2013-17

36 *Larry Bearnarth, 1993-95 Mike Farmer, 1996 Bobby M. Jones, 1997-99 Gabe White, 2000-01 *Bob Apodaca, 2003-12 Tommy Filed, 2012 Christian Bergman, 2014-16 *Steve Foster, 2017

Jay Gainer, 1993 *Rick Mathews, 1995 John Burke, 1996-97 *Tommy Sandt, 1999 Stan Belinda, 2000 Kane Davis, 2001 Darren Oliver, 2003 Joe Kennedy, 2004-05 Josh Fogg, 2006-07 Greg Reynolds, 2011 Adam Ottavino, 2012 Nick Masset, 2014 Pat Neshek, 2017

Jeff Parrett, 1993 Jim Czajkowski, 1994 Roger Bailey, 1995-96 Jeff McCurry, 1997 Lariel González, 1998 Manny Aybar, 2000 Kevin Jarvis, 2004 Ryan Shealy, 2005 Ubaldo Jiménez, 2006-11 Edgar González, 2011 *Rene Lachemann, 2013-14

Kyle Kendrick, 2015 Mike Dunn 2017

Steve Reed, 1993-97 Jim Stoops, 1998 Angel Echevarria, 1999-00 Jay Powell, 2001 Brian Fuentes, 2002 Steve Reed, 2003-04 Blanie Neal, 2005 Tom Martin, 2006-07 Elmer Dessens, 2007 Valerio de los Santos 2008 Paul Phillips, 2009-10 *Stu Cole, 2013-17

40 Brian Rose, 2000 Scott Elarton, 2001 Brian Fuentes, 2003-08

Brad Fldred 2010 Kevin Millwood, 2011 *Bo McLaughlin, 2012-14 *Darren Holmes, 1993-97, 2015-17

Mark Knudson, 1993 *Bill Plummer, 1994 *Art Howe, 1995 Robbie Beckett, 1996-97 David Wainhouse, 1998 Brian Bohanon, 1999-2001 Denny Stark, 2002-04 lay Witasick, 2005 Jeremy Affeldt, 2006-07 Jose Capellan, 2008 Alberto Arias, 2008 Alan Embree, 2009 Bruce Billings, 2011 Cole Garner, 2011 Wil Nieves, 2012

42

A. Reynoso, 1993-96 *Jackie Moore, 1997

Mitchell Boggs, 2013

Jair Jurrjens, 2014

*Jeff Salazar, 2017

#42 retired by all teams in 1997 as a tribute to lackie Robinson

Andy Ashby, 1993 Mike Muñoz, 1993-98 David Wainhouse, 1999 Bobby Chouinard, 2000-01 Dan Miceli, 2003 Adam Bernero, 2003-04 Ryan Shealy, 2006 *Rich Dauer, 2009-10 Alex White, 2011 *Carney Lansford, 2012 Collin McHugh, 2013 Pedro Hernandez, 2014 Rafael Ynoa, 2014-16 *Tony Diaz, 2017

44

Marvin Freeman, 1994-96 Alan Cockrell, 1996 Mike Delean, 1997-2000



(Numerical Roster, continued)

Rolando Arrojo, 2000 Mario Encarnacion, 2001 *Alan Cockrell, 2002 Preston Wilson, 2003-05 Alberto Arias, 2007 Ramon Ortiz, 2007 Micah Bowie, 2008 Juan Nicasio, 2011-13 Roy Oswalt, 2013 Ryan Wheeler, 2014 Tyler Anderson, 2016-17

45

Curtis Leskanic, 1993-94 *Frank Funk, 1996 Jerry Dipoto, 1997-2001 Victor Santos, 2002 Javier Lopez, 2003-04 Zach Day, 2005-06 Josh Newman, 2007-08 Elmer Dessens, 2007 Jhoulys Chacin, 2009-14 Scott Oberg, 2015-17

Kent Bottenfield, 1993-94 Greg W. Harris, 1993-94 *Paul Zuvella, 1996 *P.J. Carey, 1997 John Wasdin, 2000-01 Todd Belitz, 2001 Mark Corey, 2002 Matt Miller, 2003 Tim Harikkala, 2004 Bobby Seay, 2005 Miguel Asencio, 2006 Zach McClellan, 2007 lason Hammel, 2009-11 Edwar Cabrera, 2013 Tyler Matzek, 2014 Miguel Castro, 2015-16

47

Bruce Hurst, 1993 Lance Painter, 1993 Mark Thompson, 1994 Omar Olivares, 1995 Bryan Hickerson, 1995 *Jackie Moore, 1996 Nate Minchey, 1997 Dave Veres, 1998-99 Giovanni Carrara, 2000 Horacio Estrada, 2001 Chris Nichting, 2002 Cory Vance, 2003 Scott Dohmann, 2004-06 Justin Hampson, 2006 John Mabry, 2007 loe Koshansky, 2007-08 Samuel Deduno, 2010 Alan Johnson, 2011

Drew Pomeranz, 2011 Mike Ekstrom, 2012 Rafael Ortega, 2012 Chris Martin, 2014 lairo Diaz, 2015-17

A.J. Sager, 1995 John Habyan, 1996 Frank Castillo, 1997 Rigo Beltran, 1999-2000 Craig House, 2000 Chris Nichting, 2001 Mike James, 2002 Marc Kroon, 2004 Tim Olson, 2005 Byung-Hyun Kim, 2006 Jason Hirsh, 2007-08 Esmil Rogers, 2010-12 Will Harris, 2012 Boone Logan, 2014-16 German Márquez, 2017

Scott Fredrickson, 1993 Juan Acevedo, 1995 *Frank Funk, 1997-98 Roberto Ramirez, 1999 Jose Jiménez, 2000-01 Dennys Reyes, 2002 Jason Young, 2003-04 Byung-Hyun Kim, 2005 Jose Mesa, 2006 Byung-Hyun Kim, 2007 Tim Harikkala, 2007 Jason Grilli, 2008-09 Adam Eaton, 2009 Rex Brothers, 2011-15 Antonio Senzatela, 2017

50

Garvin Alston, 1996 *Bill Hayes, 1998 Luther Hackman, 1999 David Lee, 2000 Iulian Tavarez, 2000 Craig Dingman, 2001 Benny Agbayani, 2002 Rick White, 2002 Randy Flores, 2002 Joe Roa, 2003 Scott Elarton, 2003-04 Travis Driskill, 2004 Allan Simpson, 2004-05 Aquilino Lopez, 2005 David Cortes, 2005-06 Sun-Woo Kim, 2005-06 Juan Morillo, 2006-07 Jorge Julio, 2007 Jose Vizcaino, 2008 Josh Fogg, 2009

Matt Reynolds, 2010-12 Jim Miller, 2011 Jamie Moyer, 2012 Jeff Manship, 2013 Brooks Brown, 2014 Dustin Garneau, 2015 Chad Qualls, 2016-17

51

Brooks Brown, 2015 Jake McGee, 2016-17

52

John Thomson, 1997-2002 Sean Lowe, 2002 *Duane Espy, 2003-06 Juan Morillo, 2008 *Jim Wright, 2011-14 Chris Rusin, 2015-17

53

Gary Wayne, 1993 Bruce Walton, 1993 Mark Hutton, 1997 Fred Rath, 1998 Mike Porzio, 1999 *Marcel Lachemann, 2000-01 Cory Vance, 2002 *Rick Mathews, 2003-08 Randy Flores, 2009-10 Manny Delcarmen, 2010 Christian Friedrich, 2012-15 Rene Lachemann, 2016 *Ron Gideon, 2017

54

Marcus Moore, 1993-94 Tim Scott, 1997 David Lee, 1999 Rick Croushore, 2000 Pete Walker, 2000 Tim Christman, 2001 Kent Mercker, 2002 *Goose Gossage, 2003-04 Randy Williams, 2005 Denny Bautista, 2006-07 Greg Reynolds, 2008 Jose Contreras, 2009 Eric Stults, 2011 Zach Putnam, 2012 Tommy Kahnle, 2014-15 Carlos Estévez, 2016-17

55

Mark Grant, 1993 Joe Grahe, 1995 Brooks Kieschnick, 2001 *Jim Wright, 2002, 2009-10

Jesus Sanchez, 2003 Shawn Estes, 2004 Danny Ardoin, 2005-06 Alvin Colina, 2006 Mark Redman, 2007-08 Felipe Paulino, 2011 Eliezer Alfonzo, 2011 Ramon Hernandez, 2012 Jon Gray, 2015-17

Bryan Rekar, 1995 Brian McRae, 1999 Shawn Chacon, 2001 *Mark Strittmatter, 2003-05 Ray King, 2006 Franklin Morales, 2007-11. 2014 Josh Roenicke, 2011 Guillermo Moscoso, 2012 Logan Kensing, 2013 * Steve Foster, 2015-16 Greg Holland, 2017

57

Darryl Kile, 1998-99 Jason Jennings, 2001

Dan Miceli, 2005 Alan Cockrell, 2007-08 Juan Rincon, 2009-10 Jordan Pacheco, 2011, 2014 *Jerry Weinstein, 2013 Yohan Flande, 2015-16 *Duane Espy. 2017

Todd Jones, 2002-03 Chris Gissell, 2004 *Mark Strittmatter, 2006-07 Clayton Mortensen, 2011 Carlos Torres, 2012 Wilton Lopez, 2013-14

60

Manuel Corpas, 2006-10. 2013 Justin Miller, 2015-16 Zac Rosscup, 2017

61

Ramon Ramirez, 2006-07 Livan Hernandez, 2008 Esmil Rogers, 2009 Edgmer Escalona, 2010-13 David Hale, 2015-16 Matt Carasiti, 2016

62 Marcos Carvajal, 2005

Rob Scahill, 2012-14 Jorge Rondon, 2015 González Germen. 2015-16

Rafael Betancourt, 2009-13, 2015

64

Simon Castro, 2015

Jason Gurka, 2015-16 Stephen Cardullo, 2016

66 John Axford, 2015

*Aaron Muñoz, 2017

67

Ken Roberts, 2015 German Marguez, 2016

68

Raimel Tapia, 2016

71

Chin-hui Tsao, 2003-05

72

Jordan Patterson, 2016

73 Robert Averette, 2001

Pat Valaika, 2016

75 *Mike Hamilton, 2003

*Walt Weiss, 2002

88 Josh Outman, 2012-13

97

Joe Beimel, 2009-10

Turk Wendell, 2004 Darren Clarke, 2007 Alfredo Amezaga, 2011

* manager/coach

Key Dates in Rockies History

1985

Aug. 8 – Baseball's new Basic Agreement permits the National League to expand by two teams

1987

Oct. 31 – U.S. Senators from eight states, including Colorado Sen. Tim Wirth, create a Congressional task force to investigate baseball expansion.

1989

June 15 – Baseball says it will announce a timetable for NL expansion within 90 days after a new Basic Agreement.

1990

Aug. 14 – Denver-area voters pass a 0.1 percent sales tax to finance construction of a new ballpark, if MLB awards a team.

Aug. 23 – Colorado's Baseball Advisory Committee, headed by Gov. Roy Romer, designates the Colorado Baseball Partnership to spearhead the formation of an ownership group.

Sept. 18 – The NL Expansion Committee hears Denver's presentation.

Dec. 18 – The NL unveils its short list of six potential expansion sites: Buffalo, Denver, Orlando, South Florida, Tampa-St. Petersburg and Washington, D.C.

1991

March 13 – The Denver Metropolitan Major League Baseball Stadium District chooses its site: 20th and Blake.

March 15 – Ownership announces that the proposed park will be named Coors Field.

March 26 – The NL Expansion Committee visits Denver.

June 10 – MLB Commissioner Fay Vincent announces Denver and South Florida are the NL's selections for expansion.

July 5 – Major League owners unanimously approve Denver and South Florida as baseball's two newest franchises. Colorado Baseball Partnership announces that the team will be called the Colorado Rockies and unveils the team logo.

Sept. - Bob Gebhard is named the first general manager.

1992

Feb. 14 – KOA-Radio (850 AM) signs a five-year contract, becoming the flagship station.

March 2 – Ownership chooses Tucson, Ariz., as the Rockies' Spring Training home.

April 16 – KWGN-TV (Channel 2) signs a five-year agreement to become the Rockies' exclusive over-the-air television station.

June 16 – Bend, Ore., hosts the first game in organization history, a Single-A Northwest League contest between the Bend Rockies and Boise Hawks. With the Rockies trailing 4-1 in the bottom of the eighth, catcher Will Scalzitti hits a grand slam to give his club a dramatic 6-4 win.

July 4 – The Rockies unveil their 1993 uniforms (home, road, and Sunday alternate) at a Team USA-Team Cuba baseball gamat Mile High Stadium in front of 61,165 fans. Also, the team improves its logo.

Sept. 2 – Colorado businessmen Jerry McMorris, Oren Benton and Charles Monfort acquire the owning interests of the Club.

Oct. 16 – Ground is broken on the future site of Coors Field.

Nov. 9 – The Colorado Baseball Partnership completes its acquisition of the franchise by paying the \$95 million franchise fee.

Nov. 17 – The Rockies select David Nied from the Atlanta Braves to open the MLB Expansion Draft in New York City. At the same time, over 20,000 fans fill Denver's Currigan Hall to watch the historic event. After the draft, Colorado trades Kevin Reimer and Jody Reed for Dante Bichette and Rudy Seanez.

1993

Jan. 26 – The Rockies restructure their front office. Jerry McMorris becomes Chairman, President and C.E.O.; Oren Benton and Charles Monfort become Vice Chairmen.

Feb. 18 – Pitchers and catchers report to Tucson, Ariz., for the Club's inaugural Spring Training. Position players report five days later.

April 5 – The Club plays its first regular season game against the New York Mets at Shea Stadium. Dwight Gooden pitches a three-hit shutout.

April 9 – The Rockies host Montreal at Mile High Stadium. Eric Young homers to lead off the bottom of the first, bringing the record-setting crowd of 80,227 to its feet. Colorado wins, 11-4, behind 37-year-old Bryn Smith, who blanks the Expos over the first seven innings.

Sept. 17 – The Rockies surpass the four million mark on their 71st game date, breaking MLB's single-season attendance record.

Nov. 2 – The Club and the Denver Metropolitan Stadium District agree to expand Coors Field to approximately 50.200.

1994

Jan. 13 – Responding to fan requests, the Club alters its uniforms. Names are placed on the back of the home jerseys, while the road uniform's lettering is changed from silver to purple.

1995

April 26 – The Rockies inaugurate Coors Field in dramatic fashion. Dante Bichette hits a game-winning, three-run home run to beat the New York Mets in the 14th inning, 11-9

June 2 – The Rockies select the University of Tennessee's Todd Helton in the first round (eighth overall) of Major League Baseball's First-Year Player Draft.

June 26 – National League President Leonard Coleman announces that Coors Field has been selected to host the 1998 All-Star Game.

Oct. I – The Rockies defeat the San Francisco Giants, 10-9, to claim the National League Wild Card, becoming the first expansion team to reach post-season play prior to its eighth year of competition.

Oct. 3 – The Rockies host Atlanta for the first postseason game in franchise history. The Braves win, 5-4, in the National League Division Series opener.

Oct. 6 – Colorado wins its first postseason game, 7-5 over the Braves in Game Three.

Nov. 7 – Don Baylor is announced as National League Manager of the Year, after leading his third-year club to post-season play.

1996

Feb. 15 – The city of Tucson and the Rockies reach an agreement in principal to keep the city as the Rockies Spring Training home for the next 15 years.

1997

Feb. 26 – The Rockies and FOX Sports Rocky Mountain reach a multi-year agreement for the cable rights to the club, beginning with seven telecasts in 1997 and expanding to 50 games each year for the remainder of the contract.

April 5 – At Olympic Stadium in Montreal, the Rockies hit a then-franchise-record seven home runs, including three by Larry Walker.

May 31 – Andres Galarraga hit a 529-foot grand slam off Kevin Brown, then was ejected four innings later for charging the mound after being hit by a pitch in the Rockies' 8-4 victory over the Florida Marlins at Miami. Galarraga's slam was the longest home run ever at Pro Player Stadium, and the longest in the Rockies' history.



(Key Dates in Rockies History, continued)

Sept. 24 - Minor League pitcher Doug Million passes away after a severe asthma attack in Mesa, Ariz., where he was taking part in Instructional League.

Nov. 13 - Larry Walker wins the National League's Most Valuable Player. He becomes the first Canadian and first Rockie to win the award. Walker is voted first on 22 of the 28 ballots submitted.

Dec. 8 - Richard L. Monfort becomes Vice Chairman, joining his brother, Charles, who has held the position since 1992.

1998

July 6 - Coors Field hosts the 69th annual Major League All-Star festivities. Ken Griffey, Jr. beats out Jim Thome to win the Home Run Derby.

July 7 - In the highest-scoring All-Star game to that point, the American League beats the National League 13-8 in the 69th Mid-Summer Classic at Coors Field. Roberto Alomar earns the MVP award.

Oct. 5 - Jim Leyland is named just the second manager in Rockies' history.

1999

April 4 - The Rockies and San Diego Padres become the first teams to open a Major League schedule outside of the U.S. or Canada, playing in Monterrey, Mexico. Colorado wins, 8-2.

May 5 - Beating the Chicago Cubs 13-6, the Rockies become the third team in the 1900s to score a run in every inning.

May 7 - The Rockies tie a National League record established by the 1894 Pirates and 1949 Giants when they extend their scoring streak to 14 consecutive innings, three shy of the Major League record of 17 set by the 1903 Red Sox.

April 20 - Tragedy strikes nearby Columbine High School and the Rockies postpone two home games with the Montreal Expos.

Aug. 20 - Bob Gebhard, the franchise's first and only general manager, resigns.

Sept. 20 - Dan O'Dowd is named the second general manager in franchise history.

Oct. 20 - Buddy Bell is named the third manager in franchise history.

2000

lan. 19 - Rockies introduce additions to their uniforms, as well as an alternate purple jersey, home uniform and purple-billed cap.

May 3 - The Rockies set a then-franchise record with 24 hits in a 16-7 win vs. Montreal at Coors Field.

June 18 - In a 19-2 win over Arizona, Mike Lansing hits for the cycle in four innings.

The second baseman gets a triple in the first inning, a two-run home run in the second, a double in the third, and a single in the fourth

Aug. 22 - Catcher Brent Mayne pitches a scoreless 12th inning vs. the Atlanta Braves and becomes the first position player to be credited with a win since Rocky Colavito in 1968, and the last to do so until Wilson Valdez in 2011. The Rockies win 7-6 in 12 innings.

Aug. 14 - President George W. Bush attends the Rockies game vs. Atlanta at Coors Field. Colorado wins, 5-4, in 10

Oct. 18 - Keli McGregor is named Rockies club president.

2002

April 26 - Clint Hurdle is named the fourth manager in team history, replacing Buddy Bell.

Nov. 4 – Jason Jennings becomes the first Rockie to be named NL Rookie of the Year. Jennings is the only player to appear on all 32 ballots and wins the award in a landslide with 150 points.

2003

March 31 - Charlie Monfort is named Chairman and CEO.

April 8 - By going 4-for-4 along with three walks, Rockies' first baseman Todd Helton sets a club record by reaching base in all seven plate appearances in Colorado's 15-12 loss at Coors Field.

April 10 - In a 7-6 win vs. St. Louis, the Rockies turn the first triple play in club history. With Scott Rolen on second base and Tino Martinez on first, Colorado's first baseman Todd Helton catches Orlando Palmeiro's soft liner for the first out and throws to shortstop Jose Hernandez, who steps on second for the second out and then tags Martinez to complete the triple play.

Aug. 3 - The Rockies tie the club record with 24 hits in a 16-4 win at Pittsburgh.

2004

Aug. 6 - The Rockies trade Larry Walker, the franchise's all-time leader in nearly every offensive category, to the St. Louis Cardinals for three Minor Leaguers.

Nov. 9 - In a meeting of the directors and shareholders of the Colorado Rockies, general partner Jerry McMorris is removed as an officer of the club.

2005

June 7 - The Rockies select infielder Troy Tulowitzki in the first round (seventh overall) of Major League Baseball's First-Year Player Draft.

Dec. 15 - Charlie and Dick Monfort purchase the Jerry McMorris financial interest in the franchise, ending McMorris' affiliation with the Rockies.

2006

April 9 - Cory Sullivan becomes the 11th player in Major League history to hit two triples in the same inning and the first since Gil Coan of the Washington Senators accomplished the feat in 1951.

June 7 - With just 10 sacrifice flies during their first 58 games, the Rockies tie a Major League with five sac-flies during the 16-9 Coors Field victory over Pittsburgh.

June 20 - The combined efforts of Rockies starter Jason Jennings and relievers Tom Martin and Brian Fuentes produce the first one-hitter in franchise history. The 6-0 victory against Oakland marks the third time that one hit or less has been given up in a Coors Field contest.

Aug. 14 - Vinny Castilla signs with Colorado, returning to the Rockies to finish his career.

2007

April 29 - At Coors Field during a 9-7 Colorado victory over the Braves, Troy Tulowitzki turns the 13th unassisted triple play in MLB history. With base runners on first and second on the move in the top of the seventh, Tulowitzki catches Chipper Jones' line drive (1), steps on second to retire Kelly Johnson (2), and then tags Edgar Renteria (3) returning to first base.

Oct. I - The Rockies clinch the NL Wild Card after defeating the Padres 9-8 in 13 innings of Game 163 at Coors Field in what was just the seventh one-game playoff in Major League history.

Oct. 6 - The Rockies complete a threegame sweep of the Philadelphia Phillies to win the NL Division Series.

Oct. 15 - Colorado completes a fourgame sweep of the Arizona Diamondbacks to win the club's first National League Championship and advances to their first-ever World Series vs. Boston. This win is also the 21st win of 22 games.

2008

April 22 - The Rockies play 22 innings at San Diego, beating the Padres by a score of 2-1 in what is the longest game in franchise history by innings. The game lasts six hours and sixteen minutes, and is won on a Troy Tulowitzki RBI double that scores Willy Taveras from third base.

July I - In the shortest nine-inning game in Coors Field history, Aaron Cook threw 79 pitches in the 1:58 contest. Cook allowed five hits in the 4-0 win.

Nov. 12 - The Rockies acquire outfielder Carlos González, left-handed pitcher Greg Smith and right-hander Huston Street



(Key Dates in Rockies History, continued)

from the Oakland Athletics in exchange for outfielder Matt Holliday.

2009

May 19 - Todd Helton becomes the first player in club history to record 2,000 hits with a single at Atlanta off Jair Jurrjens.

May 29 – Jim Tracy is named the Rockies' fifth manager in franchise history, replacing Clint Hurdle, whose teams won 534 games.

Oct. I – The Rockies clinch the NL Wild Card after defeating the Brewers 9-2 at Coors Field

Nov. 17 – Construction begins on Salt River Fields at Talking Stick, the Rockies' and Diamondbacks' new Spring Training complex, with an aggressive fast-tracked schedule to get the stadium done by the 2011 campaign.

Nov. 18 – Manager Jim Tracy is named the National League Manager of the Year. Tracy becomes the second Rockies Manager to win the award, joining his 2009 hitting coach Don Baylor (1995).

2010

April 17 – Ubaldo Jiménez throws the first no-hitter in franchise history. Jiménez led the Rockies to a 4-0 victory over Atlanta at Turner Field.

April 20 – Rockies President Keli McGregor, while on a business trip for the club, passes away in Salt Lake City. The 47-year-old baseball executive spent 17 years with Colorado, joining the Rockies in 1993 as senior director of operations.

July 31 – Carlos González hits a game-ending home run to complete the sixth cycle in franchise history in the Rockies' 6-5 comeback win vs. the Chicago Cubs. González became the fifth player to complete the cycle with a game-ending home run.

2011

Feb. 26 – The Rockies play their first game at the new Spring Training facility in Scottsdale, Ariz., Salt River Fields at Talking Stick.

April I – Fox Sports Net Rocky Mountain is officially re-branded as *ROOT SPORTS* Rocky Mountain.

May 19 – In the Rockies' 7-1 victory over Philadelphia at Citizens Bank Park, 40 year-old Jason Giambi becomes the second-oldest player to hit three home runs in a game.

June 30 – Todd Helton becomes the first Rockies player to play in 2,000 career MLB games.

Sept. 25 — En route to a 19-3 win at Houston, the Rockies record a franchise-record 25 hits.

2012

April 17 – Jamie Moyer becomes the oldest pitcher in MLB history to earn a win, beating the San Diego Padres, 5-3, at Coors Field.

May 31 – At Coors Field, Carlos González sets a franchise record and becomes the 22nd Major League player to hit a home run in his fourth straight at-bat. He hit three homers on May 30.

November 7 – Walt Weiss is named the sixth manager in Rockies history.

2013

April 23 – In the first game of a doubleheader between the Rockies and the Atlanta Braves, the temperature at first pitch is an MLB-record low 23 degrees. Game 2 warms up to 30 degrees. Atlanta wins both games, 4-3 and 10-2.

Sept. 25 – Todd Helton plays his final home game before a sold-out Coors Field crowd vs. Boston. Helton homers in his first at-bat and finishes the game 2-for-3 with a double, home run and three RBI.

Sept. 28 – Todd Helton plays his final game (at Los Angeles Dodgers), finishing his career playing all 2,247 games for the organization that originally drafted him.

2014

April 4 – Charlie Blackmon ties a team record established by Andres Galarraga in 1995, collecting six hits in the Rockies' 12-2 rout of Arizona in the home opener. Blackmon is the first Major Leaguer to collect three doubles, two singles, and a home run in a game.

July 29 – The Rockies play their longest game in history at six hours and 27 minutes against the Cubs at Wrigley Field in Chicago. The result is a 4-3 loss in 16 innings.

Aug. 17 – The Rockies retire Todd Helton's number 17 in a pregame ceremony. He is the first player in franchise history to have his number retired.

Oct. 8 – The Rockies name Jeff Bridich the Club's third general manager following the resignation of Dan O'Dowd.

2015

July 28 – Troy Tulowitzki is traded to the Toronto Blue Jays along with LaTroy Hawkins for Miguel Castro, Jeff Hoffman, Jose Reyes and Jesus Tinoco.

June 14 – Jorge De La Rosa earns his 73rd career win, at Miami, surpassing Aaron Cook for the Rockies' all-time win record.

2016

Feb. 20 - Coors Field plays host to the first outdoor college hockey game in Colorado history as the University of Denver Pioneers beat the Colorado College Tigers, 4-I. A week later on Feb. 27, the Colorado Avalanche host the Detroit Red Wings as part of the NHL's Stadium Series and fall 5-3.

April 4 – Trevor Story becomes the first Major League player to ever hit two home runs in a debut on Opening Day. Story also becomes the first Rockies player to ever homer twice in a Major League debut. No shortstop had ever hit two home runs in a debut since Bert Campaneris of the Kansas City Athletics on July 23, 1964 at Minnesota.

June 24 - The Rockies and Diamondbacks played the longest nine-inning game in National League history, a 10-9 Arizona win in four hours, 30 minutes at Coors Field.

Aug. 7 – Miami outfielder Ichiro Suzuki hit a seventh-inning triple at Coors Field off Chris Rusin for his 3,000th Major League hit. He becomes the 30th Major League player to reach the milestone.

Sept. 17 – Jon Gray sets a franchise and Coors Field record with 16 strikeouts vs. San Diego in his first Major League complete-game shutout.

Nov. 7 – Bud Black is named the seventh manager in Rockies history.

2017

June 18 – Nolan Arenado hits a walkoff home run to complete the cycle on Father's Day, the fifth player in MLB history to complete the cycle with a walk-off home run.

July 9 – Denver native Kyle Freeland takes a no-hit bid through 8.1 innings at Coors Field, the longest no-hit bid in Denver in franchise history.

Aug. 14 — Chad Bettis returns from testicular cancer to make his first start of the season vs. the Atlanta Braves.

Sept. 16 – The Rockies beat the Padres 16-0, the largest margin of victory in a shutout in franchise history.

Sept. 29 – Charlie Blackmon records his 102nd RBI of the season, setting a Major League record for RBI by a leadoff hitter.

Sept. 30 – With a Brewers loss to the Cardinals, the Rockies clinch the second Wild Card, the fourth playoff berth in franchise history.

Oct. 4 – The Rockies lose to the Diamondbacks II-8 in the National League Wild Card Game.

Nov. 7 – Nolan Arenado wins his fifth consecutive Rawlings Gold Glove Award, becoming the first player in National League history, and the first infielder in MLB history, to win a Gold Glove in each of their first five seasons.



History of Baseball in Denver

Although Major League Baseball did not arrive until 1993, professional baseball in the Rocky Mountain Region can be traced back to 1886 with the advent of the Western League. The Denver Bears were crowned the first league champions and baseball in the Mile High City would go on to become an off-and-on occurrence over the next 60 years, with the game becoming a permanent fixture in 1948.

Built in 1948, Mile High Stadium was known as Bears Stadium until 1969. Denver finally became a Triple-A city in 1955, when the American League's Philadelphia A's moved to Kansas City, thus allowing the Bears' owners, the Howsam family, the opportunity to purchase the then-homeless New York Yankees' Minor League affiliate for \$90,000. The Yankees tabbed an untried Ralph Houk to manage the Triple-A club and were led by the likes of Bobby Richardson, Tony Kubek and Ralph Terry. The first Triple-A champions in Denver history was the 1960 Bears, piloted by Charlie Metro.

When the Broncos became a charter member of the American Football League in 1959, the south stands (8,100 seats) and portable east stands (9,616 seats) were added to give a capacity of 34,657 for football. The

Broncos began play in 1960.

From 1963-68, the Bears were a member of the Pacific Coast League. The 1968 entry was the affiliate of the Minnesota Twins, managed by the fiery Billy Martin and led by Graig Nettles and Bob Oliver.

After Denver voters turned down a stadium bond issue to build an all-purpose metropolitan stadium in 1967, a non-profit group began a fund-raising drive with the goal of purchasing the stadium for the city. In February 1968, the group bought the stadium from Rocky Mountain Empire Sports for \$1.8 million and presented it to the city. A 16,000-seat upper deck was immediately constructed over the west stands, raising the capacity to over 50,000. In December 1968, the stadium was renamed Denver Mile High Stadium. Further expansion of Mile High began in 1975 and was completed in 1977. Voters passed a \$25 million bond issue in 1974 to expand the stadium from its capacity of 51,706 to 75,100. The construction of 60 Penthouse Suites atop the west stands brought the stadium to its final capacity of 76,098 in 1986.

The Bears moved to the American Association in 1969, which would stand as the home of all of the remaining Denver franchises until 1992. From 1970-83, the Bears established themselves as a championship franchise, winning five league crowns and three other division titles. Graced by future big league stars such as Tim Wallach and Tim Raines, the Bears drew record crowds night after night, including a 1982 Fireworks Night crowd of 65,666, which established a Minor League record.

Under new ownership, the Zephyrs came on to the Denver scene in 1985, as an affiliate of the Cincinnati Reds. The likes of Eric Davis, Paul O'Neill and Barry Larkin displayed their talents in Denver before moving on to prominent big league careers.

The Z's joined the Milwaukee Brewers chain in 1987 and remained a Brewer's affiliate until 1992. One of the



Mile High Stadium on Opening Day, April 9, 1993

most memorable moments in the Zephyrs' tenure at Mile High was a 582-foot home run by Joey Meyer into the upper deck of the east stands. One seat in the all-blue colored section was painted orange to signify Meyer's towering blast. John Jaha later sent one near Meyer's homer, just a few feet to the left. Gary Sheffield and Greg Vaughn were some of the other fan-favorites of the more recent Zephyr clubs.

When Major League owners unanimously approved Denver and South Florida as baseball's two newest franchises on July 5, 1991, not only did that date mark the birth of the Rockies but also the end of over 100 years of Minor League baseball in Denver.

A Major League record crowd of 80,227 packed Mile High for the first home game in franchise history, April 9, 1993 vs. Montreal. Eric Young hit a home run to lead off the bottom of the first inning as the Rockies cruised to an 11-4 victory, signifying the beginning of big league baseball in the Rocky Mountain region.

The Rockies moved into Coors Field in 1995 after shattering nearly every attendance mark in the books. In 135 dates at Mile High, the Rockies drew 7,701,861 fans, an average of 57,051 per game.

After drawing 4,483,350 in the 1993 inaugural season, the Rockies were on pace to shatter that mark in 1994, averaging 58,598 through 56 home dates, which would have put the season ending mark at 4,687,840, if it were not for the strike that ended the 1994 season in August. In those first two seasons at Mile High, the Rockies had 52 occasions when better than 60,000 paid to watch baseball; 21 times the crowd eclipsed 70,000.

Demolition of Mile High was completed in March 2002. On Aug. 29, 2006, the Rockies and the Rocky Mountain Chapter of SABR unveiled a plaque commemorating Bears/ Mile High Stadium, and a home plate made of steel was placed on the exact location of home plate at Mile High, which is currently in a parking lot adjacent to the Broncos' new home.



Franchise Firsts

Club General

- Game: April 5, 1993 at New York (loss, 0-3)
- Win: April 9, 1993 vs. Montreal, 11-4
- Extra-Inning Game: May 1, 1993 at Florida (7-6 loss in 11)
- Ejection: May 10, 1993 vs. San Francisco, Charlie Hayes in the sixth inning
- Error: April 7, 1993 at New York, Charlie Hayes in the first inning
- Postponement: April 12, 1993 vs. New York
- Rain Delay: April 24, 1993 vs. Florida, 1:11 delay

Individual Batting


- Batter: April 5, 1993 at New York, Eric Young (bunt ground out vs. Dwight Gooden)
- Base Hit: April 5, 1993 at New York, Andres Galarraga (second inning)
- Run: April 7, 1993 at New York, Dante Bichette (seventh inning solo homer)
- RBI: April 7, 1993 at New York, Dante Bichette (seventh inning solo homer)
- Extra-Base Hit: April 7, 1993 at New York, Dante Bichette (seventh inning solo homer)
- Double: April 9, 1993 vs. Montreal, Jerald Clark (first inning)
- Triple: April 10, 1993 vs. Montreal, Joe Girardi (fifth inning)
- Home Run: April 7, 1993 at New York, Dante Bichette off Bret Saberhagen (seventh inning)
- Grand Slam: May 4, 1993 at Chicago, Jim Tatum off Dan Plesac (eighth inning, pinch-hit)
- Stolen Base: April 5, 1993 at New York, Eric Young (third inning)
- Pinch-Hitter: April 5, 1993 at New York, Daryl Boston (eighth inning, strikeout)
- Walk: April 5, 1993 at New York, Alex Cole by Dwight Gooden
- Strikeout: April 5, 1993 at New York, Andres Galarraga by Dwight Gooden

Individual Pitching

- Pitch: April 5, 1993 at New York, David Nied to Vince Coleman
- Win: April 9, 1993 vs. Montreal, Bryn Smith
- Complete Game: April 15, 1993 vs. NYM, David Nied
- Shutout: April 14, 1994 at Philadelphia, David Nied (7.0), Bruce Ruffin (1.0) and Darren Holmes (1.0)
- Complete-Game Shutout: June 21, 1994 vs. Houston, David Nied
- Save: April 23, 1993 vs. Florida, Darren Holmes

(Individual Pitching, continued)

- Walk: April 5, 1993 at New York, Eddie Murray by David Nied (third inning)
- **Strikeout:** April 5, 1993 at New York, Vince Coleman by David Nied (first inning)
- Wild Pitch: April 7, 1993 at New York, Scott Aldred
- Balk: April 13, 1993 vs. New York, Andy Ashby
- No-Hitter: April 17, 2010 at ATL, Ubaldo Jiménez



Eric Young led off the franchise's first-ever home game with a home run off Montreal's Kent Bottenfield.

ONLY PLAYERS IN MLB HISTORY WITH .370 AVERAGE, 40 HR, 140 RBI

Player, Club	Year	Avg-HR-RBI
Babe Ruth (NYY)	1920	.376-54-137
Babe Ruth (NYY)	1921	.378-59-171
R. Hornsby (STL)	1922	.401-42-152
Babe Ruth (NYY)	1924	.378-46-121
Lou Gehrig (NYY)	1927	.373-47-175
Chuck Klein (PHI)	1930	.386-40-170
Babe Ruth (NYY)	1931	.373-46-163
Todd Helton (COL)	2000	.372-42-147

HIGHEST AVERAGE, FIRST BASEMAN MAJOR LEAGUE HISTORY

Avg.	Player	Club	Year
.420	George Sisler	STL-A	1922
.407	George Sisler	STL-A	1920
.401	Bill Terry	NY-N	1930
.388	Rod Carew	MIN	1977
.379	Lou Gehrig	NYY	1930
.374	Lou Gehrig	NYY	1928
.373	Lou Gehrig	NYY	1927
.372	Todd Helton	COL	2000
.372	Bill Terry	NY-N	1929

Rockies Award Winners

ItoCK.
NL Most Valuable Player 1997 Larry Walker (BBWAA)
NL Manager of the Year 1995 Don Baylor (BBWAA) 2009 Jim Tracy (BBWAA, Sporting News)
NL Rookie of the Year 2002Jason Jennings (BBWAA)
Major League Player of the Year 2000 Todd Helton (AP, Baseball Digest) 2010 Carlos González (Players Choice)
NL Player of the Year 2000 Todd Helton (Sporting News) 2010 Carlos González (Players Choice)
NL Rookie Pitcher of the Year 2002 Jason Jennings (Sporting News)
NL Rookie Player of the Year 1998Todd Helton (Sporting News)
All-Rookie Team

Comeback Player of the Year

2016.....Trevor Story (Baseball Digest) 2017..... German Marquez (Topps)Kyle Freeland (Baseball Digest)

1993 Andres Galarraga (Sporting News)

1998 Todd Helton (Topps, Baseball Digest) 2002 Jason Jennings (Topps, Baseball Digest) 2007 Troy Tulowitzki (Topps, Baseball Digest) 2012 Wilin Rosario (Topps, Baseball Digest)

2013......Nolan Arenadò (Topps, Baseball Digest, Baseball America)



1998	Larry Walker
	Larry Walker
2000	
2001	Todd Helton
	Larry Walker
2002	Todd Helton
	Larry Walker
2004	Todd Helton
	Carlos González
	Troy Tulowitzki
2011	Troy Tulowitzki
2012	Carlos González
2013	Nolan Arenado
	Carlos González
2014	Nolan Arenado
	DJ LeMahieu
2015	Nolan Arenado
2016	Nolan Arenado
2017	Nolan Arenado
	DJ LeMahieu

Rawlings Platinum Glove 2017 Nolan Arenado

Mel Ott Award

NL leader in Home Runs
1995 Dante Bichette
1996 Andres Galarraga
1997 Larry Walker
2015 Nolan Arenado (tied
2016 Nolan Arenado (tied



Rawlings Gold Glove award in 2017.

Louisville Silver Slugger 1995 Dante Bichette (OF) Vinny Castilla (3B) 1996 Ellis Burks (OF) Andres Galarraga (IB) Eric Young (2B) 1997Vinny Castilla (3B)Larry Walker (OF) 1998 Vinny Castilla (3B) 1999 Larry Walker (OF) 2000 Todd Helton (1B) 2001 Mike Hampton (P)

	Todd Helton (IB)
2002	Mike Hampton (P)
	Todd Helton (IB)
2003	Todd Helton (IB)
2006	Matt Holliday (OF)
2007	Matt Holliday (OF)
2008	Matt Holliday (OF)
2010	Carlos González (OF)
	Troy Tulowitzki (SS)
2011	Troy Tulowitzki (SS)
2013	Michael Cuddyer (ÓF)
2015	Nolan Arenado (3B)
	Carlos González (OF)
2016	Nolan Arenado (3B)
	Charlie Blackmon (OF)

Lou Brock Award

League Leade	er in Stolen Bases
1996	Eric Young
2001	Juan Pierre (co-winner)
2008	Willy Taveras

Tony Gwynn Award

NL leader in batting average
1993 Andres Galarraga (.370)
1998 Larry Walker (.363)
1999Larry Walker (.379)
2000 Todd Helton (.372)
2001 Larry Walker (.350)
2007 Matt Holliday (.340)
2010 Carlos González (.336)
2013 Michael Cuddyer (.331)
2014 Justin Morneau (.319)
2016
2017 Charlie Blackmon (.331)

2017 Nolan Arenado (3B) Charlie Blackmon (OF)

(Rockies Award Winners, continued)

KIII.	DI.			4.1			
NL	ria	ver	OI	the	М	ont	n

June, 1993 Andres Galarraga (.420-6-21)	
Sept., 1993Andres Galarraga (.382-5-23)	
April, 1994 Ellis Burks (.413-9-17)	
July, 1995 Dante Bichette (.296-11-35)	
Sept., 1995 Dante Bichette (.365-8-28)	
June, 1996 Dante Bichette (.375-11-39)	
April, 1997Larry Walker (.456-11-29)	
May, 2000Todd Helton (.512-11-26)	
Aug., 2000Todd Helton (.476-7-32)	
May, 2002Todd Helton (.347-10-28)	
July, 2002Larry Walker (.438-5-17)	
April, 2003Todd Helton (.337-6-27)	
Sept., 2007 Matt Holliday (.367-12-30)	
Sept., 2010Troy Tulowitzki (.322-15-40)	
April, 2014Troy Tulowitzki (.381-7-22)	
July, 2015 Carlos González (.386-11-24)	
Sept., 2015 Nolan Arenado (.336-12-35)	
May, 2017 Charlie Blackmon (.359-6-22)	
July, 2017Nolan Arenado (.389-8-30)	
. , .	

NL Pitcher of the Month

April, 2003	Shawn	Chacon	(4-0,	1.04)
April, 2010	Ubaldo	Jiménez	(5-0,	0.79)
May. 2010	Ubaldo	liménez	(5-1.	0.78)

NL Rookie of the Month

Aug., 2002 Jason Jennings (5-1, 3.55)
April, 2005Clint Barmes (.410-4-14)
June, 2005 Garrett Atkins (.364-3-26)
Aug., 2007Troy Tulowitzki (.333-6-25)
July, 2008lan Stewart (.432-1-15)
April, 2016Trevor Story (.261-10-20)
April, 2017Antonio Senzatela (3-1, 2.81)

Roberto Clemente Award Nominees 1996 | Jason Rates | Dante Richette | A Galarraga

1996	Jason Bates, Dante Bichette, A.Galarraga
1997	Dante Bichette, Steve Reed, Walt Weiss
1998	Dante Bichette, Kevin Ritz, Larry Walker
1999	lerry Dipoto
2000	Todd Helton
2001	Mike Hampton
2002	Todd Helton
2003	Charles Johnson
2004	Charles Johnson
2005	Jason Jennings
2006	Ramon Ramirez
2007	Matt Holliday
2008	Jeff Francis
2009	Aaron Cook
2010	Troy Tulowitzki
2011	Troy Tulowitzki
2012	Michael Cuddyer
2013	Todd Helton
2014	Michael Cuddyer
2015	Kyle Kendrick
2016	Carlos González
2017	lan Desmond

NL Player of the Week May 31 June 6 1993 Andres Galarraga (600 L6)

May 31-June 6, 1993	Andres Galarraga (.600-1-6)
Sept. 13-19, 1993	Charlie Hayes (.385-2-9)
July 14-17, 1994	Dante Bichette (.632-2-12)
May 8-14, 1995	Vinny Castilla (.609-4-14)
July 3-9, 1995	Andres Galarraga (.429-2-5)
July 31-Aug. 6, 1995	Dante Bichette (.433-6-14)
May 14-19, 1996	Ellis Burks (.467-3-7)
May 20-26, 1996	Larry Walker (.500-2-8)
June 10-16, 1996	Vinny Castilla (.346-4-8)

June 17-23, 1996	.Ellis Burks (.423-6-9)
June 24-30, 1996	*Dante Bichette (.500-4-11)
Sept. 9-15, 1996	.Ellis Burks (.643-2-10)
April I-6, 1997	.Larry Walker (.440-6-11)
(NL Player of the Week,	continued)
April 7-13, 1997	Vinny Castilla (.438-2-7)
May 19-25, 1997	.Ellis Burks (.435-5-11) . Dante Bichette (.458-4-15)
July 21-27, 1997	.Dante Bichette (.458-4-15)
Sept. 15-21, 1997	.Larry Walker (.320-5-12) .Larry Walker (.500-6-18)
April 26-May 2, 1999	Larry Walker (.500-6-18)
May 17-23, 1999	.*Dante Bichette (.429-3-11)
June 14-20, 1999	.Todd Helton (.550-5-15)
Aug. 9-15, 1999	.*Dante Bichette (.433-4-12)
May 8-14, 2000	.Todd Helton (.609-4-9)
June 26-July 2, 2000	.*Jeff Cirillo (.636-4-16)
July 24-30, 2000	.*Jeffrey Hammonds (.583-2-8)
Aug. 14-20, 2000	.*Todd Helton (.484-4-12)
Aug. 19-25, 2002	.*Jay Payton (.375-3-12)
April 14-20, 2003	.*Shawn Chacon (2-0, 0.00)
July 7-13, 2003	.*Preston Wilson (.429-4-15)
July 19-25, 2004	.Vinny Castilla (.323-5-9)
July 4-10, 2005	.Todd Helton (.522-4-12)
July 25-31, 2005	.Matt Holliday (.444-3-8)
Sept. 19-25, 2005	.Todd Helton (.529-2-9)
April 2-9, 2006	.Garrett Atkins (.462-1-7)
Sept. 18-24, 2006	.*Matt Holliday (.400-4-12)
Sept. 25-Oct. 1, 2006	.Garrett Atkins (.522-2-6)
May 28-June 3, 2007	.Brad Hawpe (.455-3-8)
July 23-29, 2007	.Matt Holliday (.364-4-10)
Aug. 6-12, 2007	.*Troy Tulowitzki (.483-3-12)
Sept. 10-16, 2007	.Matt Holliday (.407-6-11)
Sept. 17-23, 2007	.Brad Hawpe (.520-3-10)
April 7-13, 2008	.Matt Holliday (.480-2-10) .Jeff Baker (.435-4-7)
June 16-22, 2008	.Jeff Baker (.435-4-7)
June 1-7, 2009	.lan Stewart (.480-4-12)
June 8-14, 2009	*Huston Street (1.93, 5 saves)
Aug. 31-Sept. 6, 2009	.Seth Smith (.542-4-10)
Sept. 14-20, 2009	.Troy Tulowitzki (.391-4-5)
April 12-18, 2010	. Ubaldo Jiménez (0.00, No-Hitter)
July 27-Aug. 1, 2010	.Carlos González (.533-4-7)
Aug. 23-29, 2010	. Carlos González (.545-4-11) .Troy Tulowitzki (.370-6-11)
Sept. 6-12, 2010	. Iroy Tulowitzki (.3/0-6-11)
Sept. 13-19, 2010	.Troy Tulowitzki (.346-6-17)
Aug. 22-28, 2011	Carlos González (.481-3-10)
Sept. 10-16, 2012	.Chris Nelson (.560-1-5)
June 10-16, 2013	.Carlos González (.476-3-8)
	.Charlie Blackmon (.500-1-5)
	.*Charlie Blackmon (.542-1-6)
	Justin Morneau (.375-3-12)
	Troy Tulowitzki (.619-2-8)
Aug. 11-17, 20114	.Corey Dickerson (.393-3-11)
Aug. 18-24, 2014	.Nolan Arenado (.545-2-3)
June 22-28, 2015	Nolan Arenado (.391-7-14)
July 20-26, 2015	*Carlos González (.476-5-11)
April 4-10, 2016	Trevor Story (.333-7-12)
April 11-17, 2016	.*Nolan Arenado (.370-4-12) .Charlie Blackmon (.424-5-9)
June 20-20, 2016	. Charlie Diackinon (.424-5-9)
July 18-24, 2016	.Trevor Story (.478-6-12)
May 22 20 2017	.Charlie Blackmon (.563-7-9) .Charlie Blackmon (.400-3-12)
lung 17 23 2017	.Nolan Arenado (.458-4-13)
june 17-23, 2017	.140iaii Al Cilauo (.130-1-13)

^{*} Co-Player of the Week



Rockies All-Stars

1993 - Camden Yards (July 13) Andres Galarraga, IB

1994 - Three Rivers Stadium (July 12) Dante Bichette, OF Don Baylor, coach

1995 - The Ballpark in Arlington (July 11) Dante Bichette, OF *Vinny Castilla, 3B

1996 - Veterans Stadium (July 9)

**Dante Bichette, OF Ellis Burks, OF Eric Young, 2B

1997 - Jacobs Field (July 8) Andres Galarraga, 1B **Larry Walker, OF

1998 - Coors Field (July 7)
Dante Bichette, OF
Vinny Castilla, 3B
**Larry Walker, OF
Don Baylor, coach Dave Cilladi, trainer

1999 - Fenway Park (July 13) **Larry Walker, OF

2000 - Turner Field (July II) Jeff Cirillo, 3B Todd Helton, IB Jeffrey Hammonds, OF

2001 - SAFECO Field (July 10) Mike Hampton, P **Todd Helton, IB *Larry Walker, OF/DH

2002 - Miller Park (July 9) **Todd Helton, 1B

2003 - U.S. Cellular Field (July 15) +Shawn Chacon, RHP

**Todd Helton, IB Preston Wilson, OF Tom Probst, trainer

2004 - Minute Maid Park (July 13) Todd Helton, IB Clint Hurdle, coach

2005 - Comerica Park (July 12) Brian Fuentes, LHP

2006 - PNC Park (July 11) Brian Fuentes, LHP Matt Holliday, OF



The Rockies had four All-Stars in 2017 with Nolan Arenado and Charlie Blackmon voted in by the fans as starters.

2007 - AT&T Park (July 10) +Brian Fuentes, LHP Matt Holliday, OF

2008 - Yankee Stadium (July 15) *Aaron Cook, RHP
*Matt Holliday, OF
Clint Hurdle, manager
Bob Apodaca, Alan Cockrell,
Mike Gallego, Glenallen Hill,
Rick Mathews, Jamie Quirk, Mark Strittmatter and Brad Andress, coaches

2009 - Busch Stadium (July 15) Brad Hawpe, RF Jason Marquis, RHP

2010 - Angels Stadium (July 13) *Ubaldo Jiménez, RHP +Troy Tulowitzki, SS

2011 - Chase Field (July 12) *Troy Tulowitzki, SS

2012 - Kauffman Stadium (July 10) *Carlos González, OF (DH)

2013 - Citi Field (July 16) **Carlos González, OF **Troy Tulowitzki, SS *Michael Cuddyer, OF (DH)

2014 - Target Field (July 15) **Troy Tulowitzki, SS Charlie Blackmon OF

2015 - Great American Ball Park (July 14) Nolan Arenado, 3B *DJ LeMahieu, 2B Troy Tulowitzki, SS Scott Gehret, trainer

2016 - PETCO Park (July 12) Nolan Arenado, 3B Carlos González, OF

2017 - Marlins Park (July 11) **Nolan Arenado, 3B **Charlie Blackmon, CF DJ LeMahieu, 2B Greg Holland, RHP

** voted starter by fans * named starter by NL manager + injured, did not play

ALL-STAR STAT LINES

Player	Seasons	Avg.	AB	R	Н	2B	3B	HR	RBI	
Ellis Burks	I (1996)	.500	2	0		0		0	0	
Jeff Cirillo	I (2000)	.000	1	0	0	0	0	0	0	
Michael Cuddyer	1 (2013)	.000	1	0	0	0	0	0	0	
Jeffrey Hammonds	I (2000)	.000	1	0	0	0	0	0	0	
Brad Hawpe	I (2009)	.000	2	0	0	0	0	0	0	
Preston Wilson	I (2003)	.500	2	Ó	i	Ó	Ó	0	Ó	
Eric Young	I (1996)	.000	1	0	0	0	0	0	0	
Charlie Blackmon	2 (2014, 2017)	.000	5	0	0	0	0	0	0	
Vinny Castilla	2 (1995, 1998)	.000	4	Ó	Ó	Ó	Ó	0	Ó	
Andres Galarraga	2 (1993, 1997)	.000	4	0	0	0	0	0	0	
DJ LeMahieu	2 (2015, 2017)	.000	2	0	0	0	0	0	0	
Nolan Arenado	3 (2015-17)	.333	6	Ó	2	Ó	Ó	0	Ó	
Carlos González	3 (2012-13, 2016)	.167	6	0	1	0	0	0	0	
Matt Holliday	3 (2006-08)	.125	8	i	1	0	0	i	i	
Dante Bichette	4 (1994-96, 1998)	.286	7	1	2	i	Ó	0	0	
Larry Walker	4 (1997-99, 2001)	.000	6	1	0	0	0	0	0	
Todd Helton	5 (2000-04)	.222	9	2	2	0	0	i	3	
Troy Tulowitzki	5 (2010-11, 2013-1	5) .250	8	0	2	i	Ó	0	0	

Pitcher	Seasons	W-L	ERA	IP	н	R	ER	BB	so
Shawn Chacon	I (2003)		INJ	URED-Did I	Not Pitch				
Aaron Cook	I (2008)	0-0	0.00	3.0	4	0	0	3	1
Mike Hampton	1 (2001)	0-0	0.00	1.0	I	I	0	0	0
Greg Holland	I (2017)	0-0	0.00	1.0	I	0	0	0	2
Ubaldo Jiménez	1 (2010)	0-0	0.00	2.0	2	0	0	1	1
Brian Fuentes	3 (2005-07)	0-0	0.00	1.0	0	0	0	0	I

Rockies Postseason History

ROCKIES ALL-TIME POSTSEASON STATS

		_																	GI			
PLAYER	AVG	Ģ	AB	R	<u> </u>	TB	2B	3B	HR	RBI	SH		HP	BB	IBB	so	SB	CS	DP	Ě		OBP
Amarista, A	1.000	- !	Ļ	0	- !	1	0	0	0	- !	0	0	0	0	0	0	0	0	0	0	1.000	1.000
Arenado, N	.189	1 15	5 53	2	1 10	4 18	0 5	0	-	5	0	0	0	5	0	8	0	0	0	0	.800 .271	.340
Atkins, G				6			0	0	0	J I		0	0	0	0	8	0	0	0	0		
Baker, J	.500	4	4	0	2	2	0	0	0	0	0	0		0		1	0	0		-	.500	.500
Barmes, C	.000	4	14	0		Ų	0	0	0		- !		0	0	0	2	0	0	0	0	.000	.000
Bates, J	.250	4	4	0	I	ı				0	- !	0	0			Ü	0	0	0	0	.250	.250 .000
Blackmon, C	.000		.4	•	.0	.0	0	0	0		ı	0	•	0	0	3	0		0	•	.000	
Bichette, D	.588	4	17 6	6	10	16 3	3	0	0	3	0	Ĭ	0	0	0	3 	0	0	0	0	.611	.941 .500
Burks, E	.333	2		I	2	0	ı		0	2	0	0		Ų	0		0	0		I		.000
Carroll, J	.000	- 1	2 15	0	7	17	0	0			0	0	0	0	0	0		0	0	0	.333	
Castilla, V	.467	4		3			ı		3	6	•	0	ı			1	I				.500	1.133
Desmond, I	.500	- !	. 2	!	Į	Į	0	0	0	0	0		0	0	0	0	0	0	0	0	.500	.500
Fowler, D	.214	4	14	- !	3	3	0	0	0	2	ı	2	0	ı	0	3	I	0	0	0	.235	.214
Galarraga, A	.278	4	18	!	5	6	ı	0	0	2	0	0	0	0	0	6	0	0	0	0	.278	.333
Giambi, J	.333	3	3	I	ı	ı	0	0	0	ı	0	0	0	0	0	ı	0	0	0	0	.333	.333
Girardi, J	.125	4	16	0	. 2	. 2	0	•	Ų	0	0	0	•	0	0	2	2	0	0	I	.125	.125
González, C	.545	.5	22	5	12	17	2	0	!	2	0	0	0	2	0	.2	0	2	ı	0	.773	.583
Hawpe, B	.256	13	43	.4	11	16	0	!	I	4	0	0	0	8	0	17	0	0	0	I	.373	.372
Helton, T	.211	15	57	П	12	16	2	I	0	. 4	0	I	0	8	0	11	0	0	0	0	.303	.281
Holliday, M	.289	ΙĬ	45	6	13	28	0	0	5	10	0	0	I	I	0	12	I	0	0	0	.319	.622
Hubbard, T	.000	3	. 2	0	0	0	0	0	0	0	0	0	0	0	0	0	0	0	0	0	.000	.000
Kingery, M	.200	4	10	I	2	2	0	0	0	0	2	0	0	0	0	I	0	0	0	0	.200	.200
LeMahieu, D	.000	. !	5	0	0	0	0	0	0	0	0	0	0	0	0	2	0	0	0	0	.000	.000
Lucroy, J	.667	. !	3	2	. 2	4	I	0	0	I	0	0	0	I	0	0	0	0	0	0	1.333	.750
Matsui, K	.304	H	46	5	14	23	2	2	I	8	I	0	0	3	I	12	0	2	0	I	.347	.500
Owens, J	.000	. !	. !	0	0	0	0	0	0	0	0	0	0	0	0	Ţ	0	0	0	0	.000	.000
Parra, G	.500	. !	4	Ţ	2	2	0	0	0	- !	0	0	0	0	0	0	0	0	0	0	.500	.500
Reynolds, M	.000	Ţ	3	0	0	0	0	0	0	1	0	0	0	0	0	0	0	0	. !	0	.000	.000
Smith, S	.364	9	11	2	4	5	!	0	0	2	0	0	0	. !	. !	2	0	0	0	0	.417	.455
Spilborghs, R	.172	13	29	4	5	6	Į.	0	0	0	0	0	0	6	- !	9	0	0	0	0	.314	.207
Stewart, I	.000	2	. !	0	0	0	0	0	0	0	0	0	0	. !	0	1	0	0	0	0	.500	.000
Story, T	.500	. !	4	2	2	5	0	0	1	1	0	0	0	0	0	0	0	0	0	0	1.250	.500
Tapia, R	1.000	. !	. !	0	Ţ	1	0	0	0	0	0	0	0	0	0	0	0	0	0	0	1.000	1.000
Sullivan, C	.333	6	6	0	2	2	0	0	0	0	0	0	0	0	0	Ţ	0	0	0	0	.333	.333
Taveras, W	.115	7	26	4	3	4	I.	0	0	Į.	0	0	- !	2	0	8	0	- 1	0	0	.207	.154
Torrealba, Y	.283	15	53	6	15	25	4	0	2	12	2	0	0	4	Į.	Ш	2	0	0	- !	.333	.472
Tulowitzki, T	.211	15	57	3	12	20	5	0	Į.	6	0	- 1	- !	4	0	17	3	0	Į.	0	.270	.351
Valaika, P	1.000	- I	I.	0	- 1	2	- 1	0	0	0	0	0	0	0	0	0	0	0	0	0	2.000	1.000
Vander Wal, J		4	4	0	0	0	0	0	0	0	0	0	0	0	0	2	- 1	0	0	0	.000	.000
Walker, L	.214	4	14	3	3	6	0	0	- 1	3	0	0	- 1	3	I	4	- 1	- 1	0	0	.389	.429
Weiss, W	.167	4	12	I	2	2	0	0	0	0	0	0	- 1	3	I	3	0	- 1	0	0	.375	.167
Young, E	.438	4	16	3	7	0	- 1	0	- 1	2	0	0	0	2	I	2	0	- 1	0	3	.500	.688
Young, E Jr.	.000	2		0	0	- 11	0	0	0	0	0	0	0	0	0	0	0	0	0	0	.000	.000
Totals	.254	20	684	86	174	274	32	4	20	83	12	5	7	59	8	159	8	2	13	12	.401	.316

PITCHER	W-L	ERA	G	GS	CG	GF	SHO	sv	IP	н	R	ER	HR	нв	ВВ	IBB	so	WP	вк л	AVG
Affeldt, J	0-0	1.69	7	0	0	0	0	0	5.1	3	- 1			0		0	4	0	0	.167
Anderson, T	0-0	18.00	- 1	0	0	0	0	0	1.0	2	2	2	- 1	0	0	0	- 1	0	0	.400
Beimel, I	0-0	0.00	3	0	0	- 1	0	0	0.2	- 1	0	0	0	0	0	0	0	0	0	.333
Belisle, M	0-0	0.00	2	0	0	0	0	0	2.0	0	0	0	0	0	- 1	0	2	0	0	.000
Betancourt, R	0-0	3.86	3	0	0	0	0	0	2.1	2	- 1	- 1	- 1	0	- 1	0	3	0	0	.222
Contreras, I	0-0	4.50	2	0	0	0	0	0	2.0	3	- 1	- 1	0	0	2	0	3	0	0	.375
Cook, A	1-1	4.91	2	2	0	0	0	0	11.0	13	6	6	- 1	0	2	0	6	0	0	.302
Corpas, M	1-0	0.87	9	0	0	8	0	5	10.1	6	- 1	- 1	0	- 1	0	0	7	0	0	.167
Daley, M	0-0	0.00	- 1	0	0	0	0	0	1.0	- 1	0	0	0	0	- 1	0	0	- 1	0	.333
Estévez	0-0	27.00	- 1	0	0	0	0	0	0.1	- 1	- 1	- 1	0	0	0	0	- 1	0	0	.500
Fogg, J	2-1	5.91	3	2	0	0	0	0	10.2	18	7	7	- 1	0	3	- 1	6	0	0	.391
Francis, I	2-1	4.86	3	3	0	0	0	0	16.2	21	9	9	3	2	6	2	15	0	0	.313
Fuentes, B	1-0	6.52	10	0	0	0	0	0	9.2	14	7	7	2	0	5	0	- 11	- 1	0	.333
Gray, J	0-I	27.00	- 1	- 1	0	0	0	0	1.1	7	4	4	I	0	0	0	2	0	0	.636
Hammel, J	0-0	9.82	- 1	- 1	0	0	0	0	3.2	4	4	4	I	0	3	0	5	0	0	.286
Hawkins, L	0-0	1.80	5	0	0	2	0	0	5.0	2	- 1	- 1	0	0	- 1	0	3	0	0	.133
Herges, M	1-0	0.00	7	0	0	0	0	0	7.0	2	0	0	0	0	3	0	6	0	0	.091
Holland, G	0-0	27.00	- 1	0	0	- 1	0	0	0.2	3	2	2	0	0	- 1	- 1	0	- 1	0	.600
Holmes, D	1-0	0.00	3	0	0	- 1	0	0	1.2	6	2	0	0	0	0	0	2	0	0	.500
Jiménez, U	0-2	3.54	5	5	0	0	0	0	28.0	26	- 11	- 11	3	- 1	16	2	24	- 1	0	.248
Leskanic, C	0-I	6.00	3	0	0	- 1	0	0	3.0	3	2	2	I	0	0	0	4	0	0	.250
Marquis, J	0-0	0.00	- 1	0	0	- 1	0	0	1.0	- 1	0	0	0	0	0	0	0	0	0	.250
McGee, J.	0-0	0.00	- 1	0	0	0	0	0	0.1	0	0	0	0	0	0	0	0	0	0	0.00
Morales, F	0-0	7.82	8	2	0	0	0	0	12.2	15	- 11	- 11	I	2	7	- 1	7	0	- 1	.300
Munoz, M	0-I	13.50	4	0	0	0	0	0	1.1	4	2	2	0	0	- 1	0	- 1	0	0	.500
Neshek, P	0-0	13.50	- 1	0	0	0	0	0	1.1	2	2	2	0	0	- 1	0	2	0	0	.333
Oberg, S	0-0	0.00	- 1	0	0	0	0	0	0.2	0	0	0	0	0	0	0	2	0	0	.000
Painter, L	0-0	5.40	- 1	- 1	0	0	0	0	5.0	5	3	3	2	0	2	0	4	0	0	.250
Reed, S	0-0	0.00	3	0	0	0	0	0	2.2	2	0	0	0	- 1	- 1	I	3	0	0	.200
Reynoso, A	0-0	0.00	- 1	0	0	0	0	0	1.0	2	0	0	0	0	0	0	0	0	0	.400
Ritz, Kevin	0-0	7.71	2	- 1	0	0	0	0	7.0	12	7	6	3	0	3	I	5	0	0	.387
Ruffin, B	0-0	2.70	4	0	0	- 1	0	0	3.1	3	- 1	- 1	0	0	2	0	2	0	0	.250
Rusin, C.	0-0	0.00	- 1	0	0	0	0	0	2.1	2	0	0	0	0	2	I	3	0	0	.222
Saberhagen, B	0-1	11.25	- 1	- 1	0	0	0	0	4.0	7	6	5	- 1	0	- 1	0	3	0	0	.368
Speier, Ř	0-0	0.00	3	0	0	- 1	0	- 1	2.1	- 1	- 1	0	0	0	3	0	- 1	0	0	.125
Street, H	0-2	13.50	3	0	0	2	0	- 1	2.2	6	4	4	0	0	3	0	- 1	0	0	.500
Swift, Bill	0-0	6.00	- 1	- 1	0	0	0	0	6.0	7	4	4	0	0	2	0	3	0	0	.318
Thompson, M	0-0	0.00		0	0		0		1.0	0	0	0	0	0	0	0	0	0	0	.000
Totals	9-11	4.96	20	20	0	20	0	8	178.0	207	103	98	23	7	74	10	142	4	П	.293

	2017 NL WILD CARD GAME STATS																					
																			GI			
PLAYER	AVG	G	AB	R	Н	TB	2B	3B	HR	RBI	SH	SF	HP	BB	IBB	so	SB	CS	DP	Е	SLG	OBP
Amarista, A	1.000	- 1	I	0		I	0	0	0		0	0	0	0	0	0	0	0	0	0	1.000	1.000
Arenado, N	.200	- 1	5	2	- 1	4	0	0	- 1	- 1	0	0	0	0	0	- 1	0	0	0	0	.800	.200
Blackmon, C	.000	- 1	4	0	0	0	0	0	0	- 1	- 1	0	0	0	0	- 1	0	0	0	0	.000	.000
Desmond, I	.500	- 1	2	- 1	- 1	I	0	0	0	0	0	0	0	0	0	- 1	0	0	0	0	.500	.500
González, C	.400	- 1	5	2	2	. 2	. 0	0	0	- 1	0	0	0	0	0	- 1	0	0	0	0	.400	.400
LeMahieu, D	.000	- 1	5	0	0	0	0	0	0	0	0	0	0	0	0	2	0	0	0	0	.000	.000
Lucroy, J	.667	- 1	3	2	2	. 4	2	0	0	- 1	0	0	0	- 1	0	0	0	0	0	0	1.333	.750
Parra, G	.500	- 1	4	- 1	2	. 2	. 0	0	0	- 1	0	0	0	0	0	0	0	0	0	0	.500	.500
Reynolds, M	.000	- 1	3	0	0	0	0	0	0	- 1	0	0	0	0	0	0	0	0	- 1	0	.000	.000
Story, T	.500	- 1	4	2	2	. 5	0	0	- 1	- 1	0	0	0	0	0	0	0	0	0	0	1.250	.500
Tapia, R	1.000	- 1	- 1	0	- 1	- 1	0	0	0	0	0	0	0	0	0	0	0	0	0	0	1.000	1.000
Valaika, P	1.000	- 1	- 1	0	- 1	2		0	0	0	0	0	0	0	0	0	0	0	0	0	2.000	1.000
COLORADO	O .342	- 1	38	8	13	22	. 3	0	2	8	- 1	0	0	- 1	0	6	0	0	ı	0	.597	.359
OPPONENT	TS .415	- 1	41	- 11	17	32		4	2	П	0	0	0	4	2	П	0	0	0	0	.780	.467
PITCHER	W-	·L	ERA	G	GS	CG	GF	SHO	SV	ı	P	н	R	ER	HR	НВ	BB	IBB	SC	W	Р ВК	AVG
Anderson, T	0	-0	18.00	- 1	0	0	0	0	0	- 1	.0	2	2	2	- 1	0	0	0	- 1		0 0	.400
Estévez	0	-0	27.00	- 1	0	0	0	0	0	0	.1	1	- 1	- 1	0	0	0	0	- 1		0 0	.500
Gray, J	0	-1	27.00	- 1	- 1	0	0	0	0	- 1	.1	7	4	4	- 1	0	0	0	2	2	0 0	.636
Holland, G	0	-0	27.00	- 1	0	0	- 1	0	0	0	.2	3	2	2	0	0	- 1	- 1	()	1 0	.600
McGee, J.	0	-0	0.00	- 1	0	0	0	0	0	0	.1	0	0	0	0	0	0	0	()	0 0	0.00
Neshek, P	0	-0	13.50	- 1	0	0	0	0	0	- 1	.1	2	2	2	0	0	- 1	0	2	2	0 0	.333
Oberg, S	0	-0	0.00	- 1	0	0	0	0	0	0	.2	0	0	0	0	0	0	0	2	2	0 0	.000
Rusin, C.	0	-0	0.00		0	0	0	0	0	2	.I	2	0	0	0	0	2	- 1	3	}	0 0	.222
COLORADO	O O	٠I	12.38	ı	ı	0	- 1	0	0	8.	.0	17	П	П	2	0	4	2			I 0	.415
OPPONENT	rs I	-0	8.00	I	I	0	I	0	0	9.	.0	13	8	8	2	0	I	0	6	•	0 0	.342

2017 WILD CARD GAME ROSTER

Manager: Bud Black (20); Coaches: Stu Cole (39), Tony Diaz (43), Duane Espy (58), Steve Foster (36), Ron Gideon (53), Darren Holmes (40), Aaron Muñoz (66), Mike Redmond (11), Jeff Salazar (41); Trainers: Keith Dugger and Scott Gehret

No.	Name	Pos.
2	Amarista, Alexi	INF
44	Anderson, Tyler	LHP
28	Arenado, Nolan	INF
19	Blackmon, Charlie	OF
20	Desmond, Ian	INF/OF
38	Dunn, Mike	LHP
54	Estévez, Carlos	RHP
5	González, Carlos	OF
55	Gray, Jon	RHP
30	Hanigan, Ryan	С
56	Holland, Greg	RHP
9	LeMahieu, DJ	INF

No.	Name	Pos.
21	Lucroy, Jonathan	С
51	McGee, Jake	LHP
37	Neshek, Pat	RHP
45	Oberg, Scott	RHP
8	Parra, Gerardo	OF
12	Reynolds, Mark	INF
52	Rusin, Chris	LHP
49	Senzatela, Antonio	RHP
27	Story, Trevor	INF
7	Tapia, Raimel	OF
3	Tauchman, Mike	OF
4	Valaika, Pat	INF
14	Wolters, Tony	С

							Oct. 4, 0	Ch	ase	=	ele	b			4	Ari II, Col	8						
						FINA COL ARIZ	ORADO (l :	2 3 0 0 1 2	4 4 0	5 0	6 0 0	7 I 2	8 2 3	9 X	R H E 8 13 0 11 17 0							
Colorado	ΑВ	R	н	вы	вв	K	Arizona		AB	R	н	ві	вв	κ		Colorado	IP	н	R	ER	вв	so	HR
Blackmon, CF	4	0	0	1	0	1	Peralta, LF		5	2	3	0	0	0		Gray (L, 0-1)	1.1	7	4	4	0	2	- 1
LeMahieu, 2B	5	0	0	0	0	2	Marte, SS		5	- 1	3	- 1	0	2		Oberg	0.2	0	0	0	0	2	0
González, RF	5	0	2	1	0	1	Goldschmi	dt,	IB 5	- 1	2	3	0	- 1		Anderson	1.0	2	2	2	0	- 1	- 1
Arenado, 3B	5	2	- 1	1	0	1	Martinez, F	RF	4	- 1	0	0	- 1	2		Rusin	2.1	2	0	0	2	3	0
Story, SS	4	2	2	1	0	0	Lamb, 3B		5	3	4	0	0	0		Neshek	1.1	2	2	2	- 1	2	0
Parra, LF	4	1	2	1	0	0	Pollock, C	F	5	- 1	2	2	0	- 1		McGee	0.1	0	0	0	0	0	0
Reynolds, 1B	3	0	0	-	0	0	Descalso, 2	2B	3	2	- 1	2	2	2		Estévez	0.1	- 1	- 1	I	0	I	0
Valaika, PH	I	0	- 1	0	0	0	Mathis, C		4	0	- 1	- 1	- 1	2		Holland	0.2	3	2	2		0	0
Lucroy, C	3	2	2	-	- 1	0	Greinke, P		2	0	0	0	0	0		Totals	8.0	17	П	П	4	П	2
Tapia, PH	- 1	0	-	0	0	0	Ray, P		- 1	0	0	0	0	ı									
Amarista, PH	I	0	- 1	-	0	0	Bradley, P		- 1	0	- 1	2	0	0		Arizona	IP	Н	R	ER	BB	SO	HR
Desmond, IB	2			0	0		Drury, PH			0	0	0	0	0	.	Greinke	3.2	6	4	4	- 1	- 1	0
Totals	38	8	13	8	ı	6	Totals		41	П	17	П	4	П		Chafin (W, 1-0		0	0	0	0	0	0
																Ray	2.1	2	- 1	- 1	0	3	0
																De La Rosa	0.1	0	0	0	0	0	0
																Bradley	1.1	3	2	2	0	0	2
																Rodney	1.0	2	- 1		0	2	0_
																Totals	9.0	13	8	8	- 1	6	2



The Rockies line up for the anthem at the NL Wild Card Game in Phoenix, Ariz.

2009 NI	_ DIVISION	SERI	ES ST	TATS
		\sim	ì)

																			GI			
PLAYER	AVG	G	AB	R	Н	TB	2B	3B	HR	RBI	SH	SF	HP	BB	IBB	so	SB	CS	DP	Е	SLG	OBP
Atkins, G	.231	4	13	0	3	5	2	0	0	2	0	0	0	0	0	3	0	0	0	0	.385	.231
Barmes, C	.000	4	14	0	0	0	0	0	0	0	- 1	0	0	0	0	2	0	0	0	- 1	.000	.000
Beimel, J	-	3	0	0	0	0	0	0	0	0	0	0	0	0	0	0	0	0	0	0	-	-
Belisle, M	.000	2	- 1	0	0	0	0	0	0	0	0	0	0	0	0	0	0	0	0	0	.000	.000
Betancourt, R	-	3	0	0	0	0	0	0	0	0	0	0	0	0	0	0	0	0	0	0	-	-
Contreras, J	-	2	0	0	0	0	0	0	0	0	0	0	0	0	0	0	0	0	0	0	-	-
Cook, A	.500	- 1	2	- 1	- 1	- 1	0	0	0	0	0	0	0	0	0	- 1	0	0	0	0	.500	.500
Daley, M	-	- 1	0	0	0	0	0	0	0	0	0	0	0	0	0	0	0	0	0	0	-	-
Fowler, D	.214	4	14	- 1	3	3	0	0	0	2	- 1	2	0	- 1	0	3	0	0	- 1	0	.214	.235
Giambi, J	.333	3	3	- 1	- 1	- 1	0	0	0	- 1	0	0	0	0	0	- 1	0	0	0	0	.333	.333
González, C	.588	4	17	5	10	15	2	0	- 1	- 1	0	0	0	2	0	- 1	2	- 1	0	0	.882	.632
Hammel, J	-	- 1	0	0	0	0	0	0	0	0	0	0	0	- 1	0	0	0	0	0	0	-	1.000
Hawpe, B	.000	2	4	0	0	0	0	0	0	0	0	0	0	0	0	- 1	0	0	0	- 1	.000	.000
Helton, T	.188	4	16	5	3	3	0	0	0	2	0	0	0	3	0	2	0	0	0	0	.188	.316
Jiménez, U	.250	2	4	0	- 1	- 1	0	0	0	0	0	0	0	0	0	2	0	0	0	0	.250	.250
Marquis, J	-	- 1	0	0	0	0	0	0	0	0	0	0	0	0	0	0	0	0	0	0	-	-
Morales, F	-	4	0	0	0	0	0	0	0	0	0	0	0	0	0	0	0	0	0	0	-	-
Smith, S	.200	3	5	0	- 1	- 1	0	0	0	0	0	0	0	- 1	- 1	- 1	0	0	0	0	.200	.333
Spilborghs, R	.222	4	9	- 1	2	3	- 1	0	0	0	0	0	0	- 1	- 1	2	0	0	0	0	.333	.300
Stewart, I	.000	2	- 1	0	0	0	0	0	0	0	0	0	0	- 1	0	- 1	0	0	0	0	.000	.500
Street, H	-	3	0	0	0	0	0	0	0	0	0	0	0	0	0	0	0	0	0	0	-	-
Torrealba, Y	.357	4	14	- 1	5	10	2	0	- 1	4	- 1	0	0	0	0	5	0	0	0	0	.714	.357
Tulowitzki, T	.250	4	16	0	4	6	2	0	0	3	0	- 1	- 1	0	0	2	0	0	2	0	.375	.278
Young, E	.000	2	- 1	0	0	0	0	0	0	0	0	0	0	0	0	0	0	0	0	0	.000	.000
Totals	.254	4	134	15	34	49	9	0	2	15	3	3	ı	10	2	27	2	П	3	2	.366	.304

PITCHER	W-L	ERA	G	GS	CG	GF	SHO	SV	IP	Н	R	ER	HR	HB	BB	IBB	so	WP	вк	AVG
Beimel, J	0-0	0.00	3	0	0	- 1	0	0	0.2	- 1	0	0	0	0	0	0	0	0	0	.333
Belisle, M	0-0	0.00	2	0	0	0	0	0	2.0	0	0	0	0	0	- 1	0	2	0	0	.000
Betancourt, R	0-0	3.86	3	0	0	0	0	0	2.1	2	- 1	- 1	- 1	0	- 1	0	3	0	0	.222
Contreras, J	0-0	4.50	2	0	0	0	0	0	2.0	3	- 1	- 1	0	0	2	0	3	0	0	.375
Cook, A	1-0	5.40	- 1	- 1	0	0	0	0	5.0	7	3	3	0	0	2	0	4	0	0	.350
Daley, M	0-0	0.00	- 1	0	0	0	0	0	1.0	- 1	0	0	0	0	- 1	0	0	- 1	0	.333
Hammel, J	0-0	9.82	- 1	- 1	0	0	0	0	3.2	4	4	4	- 1	0	3	0	5	0	0	.286
Jiménez, U	0-I	5.25	2	2	0	0	0	0	12.0	15	7	7	2	0	3	- 1	- 11	0	0	.306
Marquis, J	0-0	0.00	- 1	0	0	- 1	0	0	1.0	- 1	0	0	0	0	0	0	0	0	0	.250
Morales, F	0-0	0.00	4	0	0	0	0	0	2.2	0	0	0	0	0	3	- 1	- 1	0	0	.000
Street, H	0-2	13.50	3	0	0	2	0	- 1	2.2	6	4	4	0	0	3	0	- 1	0	0	.500
Totals	1-3	5.75	4	4	0	4	0	ı	36.0	51	27	23	7	- 1	12	2	27	0	0	.331

2009 NLDS ROSTER

Manager: Jim Tracy (4); Coaches: Bob Apodaca (36), Don Baylor (25), Rich Dauer (45), Glenallen Hill (30), Jim Wright (55); Trainer: Keith Dugger

No.	Name	Pos.
27	Atkins, Garrett	INF
12	Barmes, Clint	INF
97	Beimel, Joe	LHP
63	Betancourt, Rafael	RHP
34	Belisle, Matt	RHP
54	Contreras, Jose	RHP
28	Cook, Aaron	RHP
31	Daley, Matt	RHP
24	Fowler, Dexter	OF
23	Giambi, Jason	INF
5	González, Carlos	OF
46	Hammel, Jason	RHP
П	Hawpe, Brad	OF

No.	Name	Pos.
17	Helton, Todd	INF
20	lannetta, Chris	С
56	Morales, Franklin	LHP
38	Jiménez, Ubaldo	RHP
21	Marquis, Jason	RHP
7	Smith, Seth	OF
19	Spilborghs, Ryan	OF
9	Stewart, lan	INF
16	Street, Huston	RHP
2	Tulowitzki, Troy	INF
8	Torrealba, Yorvit	С
4	Young Jr., Eric	INF



2009 NLDS GAME-BY-GAME STATS

ame I				00	ct.	7,	Citi	zens B	anl	c P	ar	k						Phi 5, Co	ol I						0-I
						(L Drado Delphia	I 0 0	0	0	0	5 0 2	6 0 3	7 0 0	8 0	9 x	R H E I 6 I 5 I2 0							
Colorado	ΑВ	R	Н	BI	ВВ	K		Philadel		AB				SI B	В	K	Ī	Colorado	 IP	н	R	ER	вв	so	HR
Fowler, CF González, LF	4	0	2	0	0	0		Rollins, S Victorino		4	. (0		0	0	0		lima á m a m (1 0 1)	5.0	9	5	5		4	0
Helton, IB	4	0	0	٥	0	0		Utley, 2B		4		ı		٥	0	2		Jiménez (L, 0-1) Beimel	0.0	7	0	0	0	0	0
Tulowitzki, SS	-	0	2	i	n	0		Howard.		4			,	i	٥	ī		Daley	1.0	i	0	0	i	0	0
Atkins, 3B	4	0	ī	١	n	2		Werth, R		3	-	, ,)	i	i	'n		Morales	1.0	0	0	0	0	0	0
Torrealba, C	3	0	i	0	n	0		Ibanez, Li		4	. 1	1)	2	0	0		Marquis	1.0	ĭ	0	0	0	0	0
Hawpe, RF	3	0	0	0	0	ĭ		Feliz, 3B		4	. (n	ı	0	0	0		Totals	9.0	12	5	5	2	4	0
Barmes, 2B	3	0	0	0	0	0		Ruiz, C		3	Ò	n	i	Ī	ĭ	0			,,,		•	•	_	•	•
Jiménez, P	2	0	0	0	0	2		Lee, P		2	Ò	0	i	0	0	0		Philadelphia	IP	н	R	ER	вв	so	HR
Beimel, P	0	0	0	0	0	0		Totals		32	5	5 12	2 .	5	2	4		Lee (W, I-0)	9.0	6	ï	1	0	5	0
Daley, P	0	0	0	0	0	0												Totals	9.0	6	Ť	Ť	0	5	0
Morales, P	0	0	0	0	0	0																			
Spilborghs, P	0	0	0	0	0	0																			
Marquis, P	0	0	0	0	0	0																			
Totals	32	П	6	Т	0	5																			

ame 2				0	ct.	8, 0	Citizens Ba	ınk	Pa	rk							Col 5, Phi	4						I -I
						С	NAL DLORADO IILADELPHIA	•	2 3 0 0	_	5 1 1 0	i (5 0 3	7 I 0	8 0	9 0 0	R H E 5 9 I 4 II 0							
Colorado	ΑВ	R	н	ВΙ	вв	K	Philadelpl	hia <i>I</i>	ΑB	R	н	BII	вв	K		l	Colorado	ΙP	н	R	ER	вв	so	HR
González, LF	5	-1	3	0	0	1	Rollins, SS		5	0	1	0	0	- 1			Cook (W, I-0)	5.0	7	3	3	2	4	0
Fowler, CF	2	0	0	2	0	2	Victorino, 0	CF	5	1	3	0	0	0			Contreras	1.0	2	0	0	0	- 1	0
Helton, IB	5	-1	- 1	- 1	0	- 1	Utley, 2B		4	1	1	0	0	- 1			Belisle	1.0	0	0	0	0	- 1	0
Tulowitzki, SS	3	0	0	0	0	0	Howard, I	В	4	1	2	1	0	- 1			Betancourt	0.2	- 1	- 1	- 1	0	0	- 1
Atkins, 3B	2	0	0	0	0	- 1	Werth, RF		4	1	1	1	0	- 1			Morales	0.1	0	0	0	0	0	0
Stewart, PH-3B	- 1	0	0	0	- 1	- 1	Ibanez, LF		4	0	2	2	0	0			Street (S, I)	1.0	- 1	0	0	- 1	0	0
Torrealba, C	3	-1	2	2	0	0	Feliz, 3B		3	0	-	0	0	- 1			Totals	9.0	10	4	4	3	6	- 1
Spilborghs, RF	3	- 1	- 1	0	- 1	- 1	Нарр, Р		0	0	0	0	0	0										
Barmes, 2B	3	0	0	0	0	- 1	Eyre, P		0	0	0	0	0	0										
Cook, P	2	-	- 1	0	0	1	Myers, P		0	0	0	0	0	0			Philadelphia	IΡ	Н	R	ER	BB	so	HF
Contreras, P	0	0	0	0	0	0	Bastardo, P	•	0	0	0	0	0	0			Hamels (L, 0-1)	5.0	7	4	4	0	5	- 1
Smith, P	I	0	ı	0	0	0	Madson, P		0	0	0	0	0	0			Blanton	1.0	- 1	- 1	I	0	- 1	0
Belisle, P	0	-	0	0	0	0	Francisco, I	•	ı	0	0	0	0	0			Нарр	0.0	I	0	0	0	0	0
Giambi, PH	- 1	0	0	0	0	- 1	Ruiz, C		2	0	0	0	- 1	- 1			Eyre	1.0	0	0	0	0	- 1	0
Betancourt, P	0	•	0	0	0	0	Stairs, PH		0	0	0	0	- 1	0			Myers	0.2	0	0	0	2	0	0
Morales, P	0	-	0	0	0	0	Lee, PR		0	0	0	0	0	0			Bastardo	0.1	0	0	0	0	- 1	0
Street, P	0		0	0	0	0	Hamels, P		0	0	0	0	I	0			Madson	1.0	0	0	0	0	2_	0
Totals	3 I	5	9	5	2	10	Dobbs, PH		- 1	0	0	0	0	0			Totals	9.0	9	5	5	2	10	ı
							Blanton, P		0	0	0	0	0	0										
							Cairo, P		2	0	0	0	0	0										
							Totals		35	4	11	4	3	6										

Rollins, SS 5 I I 0 0 2 González, LF 4 3 3 I I 0 Happ 3.0 5 3 Victorino, CF 3 I 0 0 I I Fowler, CF 4 0 2 0 0 I Blanton 2.2 3 I Utley, 2B 4 2 3 I 1 0 0 0 0 Eyre 0.1 2 I	ER BB SO HR 3 2 4 0 1 0 0 1
Rollins, SS 5 1 1 0 2 González, LF 4 3 3 1 1 0 Happ 3.0 5 3 Victorino, CF 3 1 0 0 1 I Fowler, CF 4 0 2 0 0 1 Blanton 2.2 3 1 Utley, 2B 4 2 3 1 1 0 0 0 0 0 Eyre 0.1 2 1	3 2 4 0
Rollins, SS 5 1 1 0 2 González, LF 4 3 3 1 1 0 Happ 3.0 5 3 Victorino, CF 3 1 0 0 1 I Fowler, CF 4 0 2 0 0 1 Blanton 2.2 3 1 Utley, 2B 4 2 3 1 1 0 0 0 0 0 Eyre 0.1 2 1	
Victorino, CF 3 1 0 0 I I Fowler, CF 4 0 2 0 0 I Blanton 2.2 3 I Utley, 2B 4 2 3 I I 0 0 0 0 0 Eyre 0.1 2 I	1 0 0 1
Utley, 2B	
	1 0 0 0
	0 0 2 0
Werth, RF 3 I 0 0 2 2 Young, PR 0 0 0 0 0 0 Durbin (W, I-0) I.0 0 0	0 0 0 0
	0 2 0 0
Lidge, P 0 0 0 0 0 0 Torrealba, C 4 0 0 0 0 3 Totals 9.0 10 5	5 2 4 I
Feliz, 3B 3 0 1 0 1 1 Atkins, 3B 4 0 2 2 0 0	
Ruiz, C 4 0 2 2 0 I Spilborghs, RF 4 0 I 0 0 I Colorado IP H R E	ER BB SO HR
Happ, P I 0 0 0 0 I Street, P 0 0 0 0 0 0 Hammel 3.2 4 4	4 3 5 I
Dobbs, PH	0 1 1 0
Blanton, P I 0 0 0 0 1 Hammel, P 0 0 0 0 1 0 Beimel 0.1 0 0	0 0 0 0
Eyre, P 0 0 0 0 0 0 Belisel, P I 0 0 0 0 Contreras I.0 I I	1 2 2 0
Madson, P 0 0 0 0 0 0 Beimel, P 0 0 0 0 0 Morales I.0 0 0	0 0 0 0
Stairs, PH	0 1 3 0
Durbin, P 0 0 0 0 0 0 Smith, PH I 0 0 0 0 0 Street (L, 0-1) 1.0 2 I	1 1 0 0
Francisco, LF 0 0 0 0 0 0 0 Morales, P 0 0 0 0 0 Totals 9.0 8 6	6 8 II I
Totals 32 6 8 6 8 1 Betancourt, P 0 0 0 0 0 0	
Hawpe, RF	
Totals 35 5 10 5 4 6	

Game 4				0	ct.	12,	Coors Field									Phi 5, Col	4						I-3
						PH	NAL I ILADELPHIA I DLORADO 0	0	0	0	5 0	6 	7 0 0	8 0 3	9 3 0	R H E 5 9 2 4 9 0							
Philadelphia	ΑВ	R	н	ві	вв	к	Colorado	AB	R	н	ві	ВЕ	3	K	ı	Philadelphia	IP	н	R	ER	вв	so	HR
Rollins, SS	5	0	2	0	0	ï	González, RF	4	0	2	0	-	Ī	0		Lee	7.1	5	3	1	3	5	0
Victorino, CF	5	2	2	i	0	0	Fowler, CF	4	i	- 1	0		I	0		Madson (W, I-0)	0.2	2	i	- 1	Ĺ	0	0
Utley, 2B	2	1	- 1	0	3	0	Helton, IB	4	2	- 1	0		I	0		Eyre	0.2	2	0	0	0	0	0
Howard, IB	4	- 1	- 1	2	- 1	- 1	Tulowitzki, SS	5	0	- 1	- 1	(0	2		Lidge (S, 2)	0.1	0	0	0	0	- 1	0
Werth, RF	4	-1	2	2	- 1	1	Atkins, 3B	3	0	0	0	(0	0		Totals	9.0	9	4	2	4	6	0
Ibanez, LF	3	0	0	0	- 1	2	Giambi, PH	- 1	- 1	- 1	- 1	(0	0									
Madson, P	0	0	0	0	0	0	Street, P	0	0	0	0	(0	0		Colorado	IΡ	н	R	ER	BB	so	HR
Cairo, PH-LF	- 1	0	0	0	0	0	Beimel, P	0	0	0	0	(0	0		Jiménez	7.0	6	2	2	2	7	2
Feliz, 3B	4	0	0	0	0	1	Torrealba, C	4	0	2	2	. (0	2		Morales	0.1	0	0	0	3	I	0
Ruiz, C	4	0	- 1	0	0	-	Smith, LF	3	0	0	0		I	I		Betancourt	0.2	0	0	0	0	0	0
Lee, P	3	0	0	0	0	2	Barmes, 2B	4	0	0	0	(0	I		Street (L, 0-2)	0.2	3	3	3	- 1	- 1	0
Francisco, LF	0	0	0	0	0	0	Jiménez, P	2	. 0	- 1	0	(0	0		Beimel	0.1	0	0	0	0		0
Dobbs, PH	I	0	0	0	0	- 1	Spilborghs, PH	(I	0	0	0		-	0		Totals	9.0	9	5	5	6	9	2
Eyre, P	0	0	0	0	0	0	Morales, P	0	0	0	۰	•	_	0									
Lidge, P	0		0	0	0		Betancourt, P			0	0	•	•	0									
Totals	36	5	9	5	6	9	Stewart, 3B	0		-	•			0									
							Young, PH		0	_	_	_	-	0									
							Totals	36	4	9	4	4	4	6									

2007: 21 WINS IN 22 GAMES

The 2007 season was a historical one for the Colorado Rockies, as the team won its first National League Championship and advanced to the World Series for the first time in franchise history.

The Rockies captivated fans throughout baseball with an unprecedented run at the end of the season, winning 14 of their final 15 regular season games (including a one-game playoff for the Wild Card), sweeping the National League Division Series vs. the Phillies and the Championship Series vs. the Diamondbacks. All told, the club won 21 of 22 games heading into the 2007 World Series before being swept in four games by the Boston Red Sox.

Resiliency might be the best word to describe the 2007 Colorado Rockies. The club overcame an 18-27 start to the season, a 1-9 road trip at the end of June and the loss of three starting pitchers. The Rockies went from last place in the National League West to posting the league's best record after May 22 with a mark of 72-46 (.610), including a franchise-record 20 victories in September. The team finished at 17 games above .500, easily a franchise-best for any point in any season. The club's 90 wins matched Arizona for the most victories of any National League team in '07. 2007 became the first 90-win season in Rockies franchise history.

The sensational 21-of-22 run began on Sept. 16. Entering that day's game, the Rockies found themselves four-and-ahalf games behind Wild Card leader San Diego, and they trailed both Philadelphia and Los Angeles by 3.0 games each. Colorado was also in the midst of a three-game losing streak, but the Rockies avoided a sweep, hitting four home runs (one of which was Todd Helton's 300th career home run) and collecting 20 hits to defeat the Marlins 13-0.

Following an off day, the Rockies hosted the Dodgers for four games, beginning with a doubleheader on Sept. 18. Colorado won game one by a 3-1 count as Jeff Francis struck out a career-best 10 batters, the most by a Rockies pitcher since 2003. In the nightcap, Helton hit one of the most memorable home runs in franchise history: a 418-foot two-run walk-off home run off Takashi Saito to give the Rockies a 9-8 victory and completing the doubleheader sweep. The win pushed Colorado to seven games above .500 for just the second time in '07. The Rockies defeated the Dodgers 6-5 in the third game of the set, as Brad Hawpe hit a two-run homer in the eighth inning, and the following day, Matt Holliday highlighted a six-run second inning with his 11th home run in 12 games in the Rockies' 9-4 win.

The club then traveled to Southern California for a six-game trip against San Diego and Los Angeles. In the first game of a three-game series with the Padres, the Rockies led 1-0 entering the ninth inning, but that lead vanished as Manny Corpas allowed a solo home run to Adrian González to lead off the frame. However, Brad Hawpe's home run in the 14th inning gave the Rockies a 2-1 victory, securing the club's first winning season since 2000. The Rockies went on to sweep San Diego, highlighted by a franchise-best 17th win of the season for starter Jeff Francis. The sweep notched the Rockies' 84th win of the year, setting the single-season team record.

The Rockies then traveled up the coast to play the Dodgers in three night games. In the opener, on Sept. 25, Troy Tulowitzki homered in the sixth inning to drive in the tying and go-ahead runs while Helton recorded a pair of run-scoring singles to give the Rockies their ninth consecutive victory, tying a franchise record. The following night, Josh Fogg held the Dodgers scoreless, allowing just five hits over 6.2 innings and the Rockies scored two runs in the third inning in their 2-0 shutout victory against Los Angeles. In the final road game of the season, Colorado extended its winning streak to 11 games with a 10-4 win in L.A. on Sept. 27. The club had reeled off a perfect 6-0 road trip, the first unbeaten, multi-city trip in franchise history.

Now it came down to the final weekend of the regular

season as Colorado hosted first-place Arizona for three games at Coors Field. The Rockies and NL East co-leaders Philadelphia and New York all sat 1.0 game behind NL Wild Card leader San Diego (Colorado also trailed Arizona by 2.0 games in the division).

In front of 48,190 fans, the Rockies' II-game winning streak was quickly snapped by Arizona as staff ace Brandon Webb held the Rockies to just two runs in seven innings and dealt the Rockies' and Jeff Francis a 4-2 Rockies loss. The Rockies now had to win its two remaining games and hope for the Padres to lose against the Brewers in their last two games to have a shot at the postseason by guaranteeing a tiebreaker game between the clubs to be held at Coors Field.

With their playoff hopes hanging in the balance, the Rockies' resiliency came into play. First, on Sept. 29, Tulowitzki hit his first career grand slam, Holliday drove in two runs with a double, and Garrett Atkins plated two runs as the Rockies defeated the D-backs 11-1. Meanwhile, in Milwaukee, the Padres were one strike away from a victory that would have ended Colorado's season, but closer Trevor Hoffman allowed a game-tying triple to Tony Gwynn Jr., and the Padres fell to the Brewers in extra innings. Colorado's playoffs hopes were still alive. The Rockies headed into the final day of the season needing a win and a Padres loss to force a tie in the NL Wild Card standings.

On the season's final day, the Rockies scored three times against NL West Champion Arizona in the eighth inning, snapping a 1-1 tie, just as the Padres' final score was posted on the Coors Field out-of-town scoreboard to the roaring applause of 46,375 Rockies fans. Ahead 4-1 going into the ninth inning, the Rockies' Corpas entered the game with a chance to close out the victory and extend the Rockies' season. Corpas gave up a couple hits, a Conor Jackson sacrifice fly and a two-out RBI single from Alberto Callaspo, before fielding Stephen Drew's infield grounder and firing it to first, where Todd Helton caught it and erupted in jubilation.

The Rockies had won 13 of their last 14 games to force the Wild Card tiebreaker on Oct. 1: Rockies vs. Padres at Coors Field. It marked the seventh one-game playoff in Major League history.

In the tiebreaker, Colorado took its first lead of the game in the sixth inning, battling back from a 5-3 deficit heading into the third inning. With the Rockies leading 6-5 with two outs in the eighth inning, Holliday's miscue in left field allowed the Padres to score the tying run, pushing the game into extra innings. It stayed knotted at six until San Diego broke the tie with a Scott Hairston two-run home run off Jorge Julio in the 13th inning. With an 8-6 lead, the Padres called on Trevor Hoffman to try and seal a victory for San Diego.

Backs against the wall and their season on the line, Kazuo Matsui led off the bottom half of the frame with a double and immediately scored on Tulowitki's two-bagger to bring the Rockies within a run. Holliday followed with a first-pitch triple, scoring Tulowitzki to tie the game at eight. The Padres chose to intentionally walk Helton in order to face Jamey Carroll with Holliday and the winning run on third. Carroll hit the first pitch he saw from Hoffman to right field, where Giles caught the ball and threw home to try and cut down Holliday. Holliday tagged from third and, diving head first into home plate, narrowly beat Giles' throw to win the game, 9-8 in 13 innings.

The Rockies were going to the postseason in dramatic fashion, and for just the second time in franchise history.

The Rockies would go on to sweep the Philadelphia Phillies in the NL Division Series in three games, and then sweep the Arizona Diamondbacks in the NLCS in four games, capping the 21-of-22 run and becoming National League Champions. Despite losing the World Series title to the Boston Red Sox, this 2007 Rockies season was certainly a magical run for the ages.

2007 NL DIVISION SERIES STATS GI PLAYER AVG AB ТВ 2B 3B HR RBI SH SF HP BB IBB SO SB CS DP E SLG OBP Atkins, G .231 .385 .231 Baker,J 1.000 ı ī ı 1.000 1.000 .000 Carroll, n n n .000 .000 Hawpe,B .273 П ı .273 .385 n Helton T Holliday,M .231 .692 .231 lannetta,C .000 .000 .000 .417 1.083 Matsui.K ī Smith S .500 ī ı .500 .500 .250 Spilborghs,R .250 .455 Sullivan.C .500 Torrealba Y n n ī Tulowitzki,T .167 .500 .231 Fogg,J .000 n n .000 .000 .000 n ი Francis,J i .000 liménez.U .000 ı .000 .000 Morales,F .000 n n n n n .000 .000 COLORADO .267 П .495 .339 OPPONENTS .172 3 .366 .274 PITCHER W-L **ERA** G GS CG GF SHO SV ΙP н R ER HR HB BB IBB SO WP BK AVG 9.00 Affeldt.I 0-0 1.0 .250 .000 Buchholz,T 0-0 0.0 Corpas,M 0-0 0.00 3.1 .167 Fogg,J 1-0 0.00 ı 2.0 .143 Francis.I 1-0 3.00 6.0 .190 Fuentes,B 1-0 0.00 2.1 .125 Hawkins,L 0-0 0.00 1.0 .000 0-0 0.00 0.2 .000 Herges.M Jiménez,U 0-0 1.42 ī 6.1 .143 Morales,F 0-0 9.00 I 3.0 .273 0-0 n 0.0 .000 Redman M Speier,R 0-0 0.00 1.1 .200 COLORADO 3-0 2.33 27.0 .172 OPPONENTS 5.54 26.0 O п 0 .267 0-3

2007 NLDS ROSTER


Manager: Clint Hurdle (13); Coaches: Bob Apodaca (36), Alan Cockrell (58), Mike Gallego (2), Glenallen Hill (30), Rick Mathews (53), Jamie Quirk (9);

Trainers: Keith Dugger and Scott Gehret

No.	Name	Pos.
41	Affeldt, Jeremy	LHP
27	Atkins, Garrett	INF
10	Baker, Jeff	INF
35	#Buchholz, Taylor	RHP
1	Carroll, Jamey	INF
28	**Cook, Aaron	RHP
60	Corpas, Manny	RHP
37	Fogg, Josh	RHP
26	Francis, Jeff	LHP
40	Fuentes, Brian	LHP
32	Hawkins, LaTroy	RHP
П	Hawpe, Brad	OF
17	Helton, Todd	INF
49	Herges, Matt	RHP

^ LCS, WS roster only
** WS roster only

No.	Name	Pos.
5	Holliday, Matt	OF
20	lannetta, Chris	С
38	Jiménez, Ubaldo	RHP
7	Matsui, Kazuo	INF
56	Morales, Franklin	LHP
55	*Redman, Mark	LHP
12	Smith, Seth	OF
23	Speier, Ryan	RHP
19	Spilborghs, Ryan	OF
18	Sullivan, Cory	OF
3	^Taveras, Willy	OF
8	Torrealba, Yorvit	С
2	Tulowitzki, Troy	INF



* DS roster only # DS, LCS roster only

2007 NLDS GAME-BY-GAME STATS

Game I				Oc	t.	3, C	Citizens Bar	ık	Pa	rk						Col 4, Phi	2						I-0
						C	I nal Olorado Hiladelphia	0	2 3 3 0 0 0	4 0 0	5 0 2	6 0	7 0	8 I 0	9 0 0	R H E 4 6 0 2 4 0							
Colorado	ΑВ	R	н	ВΙ	вв	K	Philadelph	ia	ΑВ	R	н	BIE	зв	K	1	Colorado	IP	н	R	ER	вв	so	HR
Matsui, 2B	4	0	0	0	- 1	2	Rollins, SS		3	0	0	0	1	1		Francis (W, I-0)	6.0	4	2	2	2	8	2
Tulowitzki, SS	3	0	0	-1	- 1	2	Victorino, R	F	4	0	0	0	0	1		Hawkins	1.0	0	0	0	- 1	0	0
Holliday, LF	4	-1	- 1	-1	0	1	Utley, 2B		4	0	0	0	0	4		Fuentes	1.0	0	0	0	- 1	- 1	0
Helton, IB	4	1	-1	0	0	1	Howard, IE	}	4	0	0	0	0	3		Corpas (S, I)	1.0	0	0	0	0	- 1	0
Atkins, 3B	4	- 1	- 1	-	0	1	Rowand, Cl	=	4	- 1	-1	1	0	0		Totals	9.0	4	2	2	4	10	2
Hawpe, RF	4	0	0	0	0	3	Burrell, LF		3	- 1	- 1	1	-	0									
Spilborghs, CF	2	- 1	0	0	2	2	Helms, 3B		2	0	0	0	0	0		Philadelphia	ΙP	Н	R	ER	BB	so	HR
Corpas, P	0	0	0	0	0	0	Dobbs, PH		0	0	0	0	-	0		Hamels (L, 0-1)	6.2	3	3	3	4	7	0
Torrealba, C	4	0	2	- 1	0	0	Bourn, PR		0	0	0	0	0	0		Gordon	0.2	- 1	- 1	- 1	0	2	- 1
Francis, P	2	0	0	0	0	0	Nunez, 3B		0	0	0	0	0	0		Romero	0.2	0	0	0	0	0	0
Hawkins, P	0	0	0	0	0	0	Ruiz, C		3	0	-	0	0	1		Myers	1.0	2	0	0	0	3	0
Fuentes, P	0	0	0	0	0	0	Hamles, P		2	0	-	0	0	0		Totals	8. I	6	4	4	4	12	- 1
Sullivan, PH-CF		0	- 1	0	0		Gordon, P		0	0	0	0	0	0									
Totals	32	4	6	4	4	12	Romero, P		0	0	0	0	0	0									
							Iguchi, PH		0	0	0	0	-	0									
							Myers, P		0	0	_	0	0	0									
							Totals			2	4	2	4										

ame 2				0	ct.	4, C	itizens Bank	Pa	rk						Col 10, Ph	i 5						2-0
						CC		2 3 0 0 2 0	4 4 0	5 0	6 4 1	7 0	8 0 0	9 0 0	R H E 10 12 1 5 9 0							
Colorado	ΑВ	R	н	ВΙ	вв	K	Philadelphia	ΑВ	R	н	BI E	зв	K	1	Colorado	ΙP	н	R	ER	вв	so	HE
Matsui, 2B	5	2	3	5	0	0	Rollins, SS	5	1	2	4	0	0		Morales	3.0	3	3	3	2	3	- 1
Corpas, P	0	0	0	0	0	0	Utley, 2B	5	0	2	0	0	1		Fogg (W, I-0)	2.0	- 1	0	0	0	- 1	0
Tulowitzki, SS	5	1	2	1	0	2	Burrell, LF	4	0	- 1	0	1	1		Affeldt	1.0	- 1	- 1	- 1	0	2	- 1
Holliday, LF	5	1	2	2	0	1	Howard, IB	4	1	2	1	0	2		Speier	1.1	- 1	- 1	0	0	0	C
Helton, IB	5	0	0	0	0	1	Rowand, CF	4	0	0	0	0	2		Fuentes	0.1	- 1	0	0	2	- 1	(
Atkins, 3B	5	1	- 1	0	0	0	Werth, RF	3	0	0	0	1	1		Corpas (S, 2)	1.1	2	0	0	0	- 1	(
Hawpe, RF	3	1	- 1	0	2	1	Helms, 3B	0	1	0	0	1	0		Totals	8.0	9	5	4	4	8	2
Spilborghs, CF	3	1	-1	0	- 1	0	Dobbs, PH-3B	2	0	0	0	0	1									
Speier, P	0	0	0	0	0	0	Iguchi, PH	0	0	0	0	1	0		Philadelphia	ΙP	н	R	ER	ВВ	so	Н
Fuentes, P	0	0	0	0	0	0	Nunez, 3B	0	0	0	0	0	0		Kendrick (L, 0-1)	3.2	5	5	5	2	2	2
Carroll, 2B	0	0	0	0	0	0	Ruiz, C	4	1	- 1	0	0	0		Lohse	1.1	- 1	- 1	- 1	0	- 1	- 1
Torrealba, C	3	2	- 1	2	- 1	0	Kendrick, P	- 1	0	0	0	0	0		Mesa	0.1	- 1	3	3	2	0	(
Morales, P	- 1	0	0	0	0	1	Lohse, P	0	0	0	0	0	0		Condrey	1.2	4	- 1	- 1	0	2	(
Smith, PH	- 1	1	- 1	0	0	0	Bourn, PH	- 1	0	0	0	0	0		Alfonseca	1.0	- 1	0	0	0	0	(
Fogg, P	- 1	0	0	0	0	0	Mesa, P	0	0	0	0	0	0		Romero	1.0	0	0	0	0	- 1	(
Affeldt, P	0	0	0	0	0	0	Condrey, P	0	0	0	0	0	0		Totals	9.0	12	10	10	4	6	3
Sullivan, CF	- 1	0	0	0	0	0	Victorino, PH	- 1	1	- 1	0	0	0									
Totals	38	10	12	10	4	6	Alfonseca, P	0	0	0	0	0	0									
							Romero, P	0	0	0	0	0	0									
							Coste, PH		0	0	0	0	0									
							Totals	35	5	9	5	4	8	- [

									Col 2, Phi							3-0
	PHILADELPHIA 0	2 3 0 0 0 0	4 0 0	5 0 I	6 0 0	7 1 0	8 0 I	9 0 ×	R H E 1 3 0 2 9 0							
Philadelphia AB R H BI BB	K Colorado	AB	R	НЕ	BI B	В	K	Ī	Philadelphia	ΙP	н	R	ER	вв	so	HR
Rollins, SS 3 0 0 0 1	2 Matsui, 2B	3	0	2	1	1	0		Moyer	6.0	5	1	- 1	2	2	0
Utley, 2B 2 0 0 0 2	0 Tulowitzki, SS	4	0	0	0	0	1		Gordon	1.1	- 1	0	0	- 1	2	0
Burrell, LF 4 0 0 0 0	2 Holliday, LF	4	0	0	0	0	1		Romero (L, 0-1)	0.1	3	- 1	- 1	0	0	0
Romero, P 0 0 0 0 0	0 Helton, IB	3	0	0	0	1	0		Myers	0.1	0	0	0	0	0	0_
Myers, P 0 0 0 0 0	0 Atkins, 3B	4	I	1	0	0	0		Totals	8.0	9	2	2	3	4	0
Howard, IB 4 0 I 0 0	2 Hawpe, RF	4	0	2	0	0	1									
Rowand, CF 4 0 0 0 0	 Spilborghs, CF 	3	0	1	0	0	1		Colorado	IΡ	Н	R	ER	BB	so	HR
Victorino, RF 4 I I I 0	0 Fuentes, P	0	0	0	0	0	0		Jiménez	6. I	3	-	- 1	4	5	I
Ruiz, C 2 0 1 0 1	0 Baker, PH	- 1	0	1	1	0	0		Herges	0.2	0	0	0	0	0	0
Nunez, 3B 2 0 0 0 0	0 Corpas, P	0	0	0	0	0	0		Fuentes (W, I-0)	1.0	0	0	0	0	2	0
Dobbs, PH-3B I 0 0 0 0	0 Torrealba, C	3	I	2	0	I	0		Corpas (S, 3)	1.0	0	0	0	0	- 1	0
Moyer, P 2 0 0 0 0	0 Jiménez, P	- 1	0	0	0	0	0		Totals	9.0	3	- 1	ı	4	8	1
Iguchi, PH I 0 0 0 0	0 Herges, P	0	0	0	0	0	0									
Gordon, P 0 0 0 0 0	0 Smith, PH	- 1	0	0	0	0	0									
Werth, LF 0 0 0 0 0	0 Sullivan, CF		0	_	0	0	0									
Totals 29 I 3 I 4	8 Totals	31	2	9	2	3	4									



The Rockies celebrate as they defeat the Phillies in a three-game sweep in the 2007 NLDS. It was the club's first-ever postseason series win.

OPPONENTS

			200)7	NL	Cŀ	-IA	MP	10	NS	:11	P	13:	NIE	s s		T	s				
																			GI			
PLAYER	AVG	G	AB	R	Н	TE	3 2B	3B	HR	RBI	SH	SF	НР	ВВ	IBB	so	SB	CS	DP	Е	SLG	OBP
Atkins,G	.143	4	14	0	2		2 0	0	0	0	0	0	0	2	I	2	0	0	0	0	.143	.250
Baker,J	.500	2	2	0	- 1		1 0	0	0	0	0	0	0	0	0	- 1	0	0	0	0	.500	.500
Carroll,J	.000	2	- 1	0	C) (0	0	0	0	0	0	0	- 1	0	0	0	0	0	0	.000	.500
Hawpe,B	.333	4	12	2	4	4	4 0	0	0	2	0	0	0	5	0	3	0	0	0	0	.333	.529
Helton,T	.214	4	14	3	3		3 0	0	0	- 1	0	- 1	0	2	0	4	0	0	0	0	.214	.294
Holliday,M	.333	4	15	3	5		1 0	0	2	4	0	0	- 1	- 1	0	6	0	0	0	0	.733	.412
Iannetta,C	.000	0	0	0	0	(0	0	0	0	0	0	0	0	0	0	0	0	0	0	.000	.000
Matsui,K	.235	4	17	2	4	4	4 0	0	0	2	I	0	0	- 1	0	5	I	0	0	1	.235	.278
Smith,S	.500	2	2	- 1	I	- 2	2 I	0	0	2	0	0	0	0	0	0	0	0	0	0	1.000	.500
Spilborghs,R	.500	2	2	- 1	I		1 0	0	0	0	0	0	0	0	0	0	0	0	0	0	.500	.500
Sullivan,C	.000	- 1	I	0	C) (0	0	0	0	0	0	0	0	0	I	0	0	0	0	.000	.000
Taveras,W	.167	4	18	3	3		4 I	0	0	- 1	0	0	0	2	0	5	I	0	0	0	.222	.250
Torrealba,Y	.200	4	15	2	3		7 I	0	I	4	0	0	0	2	0	5	0	0	0	0	.467	.294
Tulowitzki,T	.188	4	16	- 1	3		3 0	0	0	0	0	0	0	- 1	0	5	0	0	- 1	0	.188	.235
Fogg,J	.000	I	- 1	0	C		0		0	0	0	0	0	- 1	0	0	0	0	0	0	.000	.500
Francis,J	.000	I	2	0	C		0		0	0	I	0	0	0	0	0	0	0	0	0	.000	.000
Jiménez,U	.000	I	2	0	C		0		0	0	0	0	0	0	0	2	0	0	0	0	.000	.000
Morales,F	.000	I	I	0	C		0		0	0	0	0	0	0	0	0	0	0	0	0	.000	.000
COLORAD		4	135	18	30				3	16	2	ı	I	18	- 1	39	2	0	ı	2	.311	.316
OPPONEN [*]	TS .254	4	142	8	36	5	1 7	ı	2	8	0	0	4	8	I	28	0	2	4	3	.359	.312
PITCHER	W-		ERA	G	GS	CG	GF	SHO	sv		Р	н	R	ER	HR	HB	BB	IBB	so	wi	P RK	AVG
Affeldt,	0-		0.00	2	0	0	0	0	0		.1	0	0	0	0	0		0			0 0	
Buchholz,T	0-	-		0	0	0	0	0	0		.0	0	0	0	0	0	0	0			0 0	
Corpas,M	Ī-	0	1.69	4	0	0	3	0	2	5	.i	3	i	Ī	0	i	0	0	3		0 0	
Fogg,	1-	0	1.50	- 1	i	0	0	0	0	6	.0	7	- 1	- 1	i	0	i	0			0 0	.318
Francis,	1-	0	1.35	- 1	- 1	0	0	0	0	6	.2	7	- 1	- 1	0	2	- 1	0	4		0 0	.292
Fuentes,B	0-		7.36	4	0	0	0	0	0		.2	7	3	3	Ī	0	0	0			0 0	
Hawkins,L	0-	0	0.00	2	0	0	0	0	0	2	.0	1	0	0	0	0	0	0	Ī		0 0	.125
Herges,M	1-		0.00	3	0	0	0	0	0		.0	i	0	0	0	0	Ī	0			0 0	
Jiménez,U	0-	0	1.80	i	i	0	0	0	0	5	.0	5	İ	i	0	0	4	i	6		I 0	.263
Morales,F	0-	0	2.25	- 1	- 1	0	0	0	0	4	.0	5	1	- 1	0	Ĺ	- 1	0	2		0 0	.313
Redman,M	0-	0		0	0	0	0	0	0	0	.0	0	0	0	0	0	0	0	0	(0 0	.000
Speier,R	0-	0	0.00	- 1	0	0	- 1	0	- 1	- 1	.0	0	0	0	0	0	0	0	- 1	(0 0	.000
COLORADO	O 4-	0	1.89	4	4	0	4	0	3	38.	.0	36	8	8	2	4	8	Т	28		1 0	.254



The Rockies hoist the NL Championship trophy after sweeping the Arizona Diamondbacks in four games.



2007 NLCS GAME-BY-GAME STATS

Game I			(Oc	t.	П,	Chase Field								Col 5, Ari	I						I-0
						CC	NAL I DLORADO 0 RIZONA I	2 3 1 3 0 0	0	0	6 0	7 1 0	8 0 0	9 0 0	R H E 5 8 0 1 9 1							
Colorado	ΑВ	R	н	ВΙ	вв	K	Arizona	AB	R	н	BIE	зв	K	1	Colorado	ΙP	н	R	ER	вв	so	HR
Taveras, CF	5	-1	-1	0	0	2	Young, CF	2	0	0	0	2	0		Francis (W, I-0)	6.2	7	- 1	- 1	- 1	4	0
Corpas, P	0	0	0	0	0	0	Drew, SS	4	-1	- 1	0	0	1		Herges `	0.0	0	0	0	- 1	0	0
Matsui, 2B	5	-1	-1	1	0	2	Byrnes, LF	4	0	2	1	0	1		Affeldt	0.1	0	0	0	0	0	0
Holliday, LF	3	-1	-1	0	- 1	1	Jackson, IB	4	0	- 1	0	0	0		Fuentes	1.0	- 1	0	0	0	2	0
Helton, IB	4	-1	-1	0	0	0	Reynolds, 3B	3	0	0	0	0	0		Corpas	1.0	- 1	0	0	0	0	0
Atkins, 3B	3	0	-1	0	- 1	0	Snyder, C	4	0	- 1	0	0	2		Totals	9.0	9	- 1	ı	2	6	0
Hawpe, RF	3	0	2	2	- 1	1	Upton, RF	2	0	0	0	0	1									
Tulowitzki, SS	4	0	-1	0	0	1	Salazar, PH	- 1	0	0	0	0	0		Arizona	ΙP	Н	R	ER	BB	so	HR
Torrealba, C	3	- 1	0	0	- 1	2	Ojeda, 2B	4	0	- 1	0	0	0		Webb (L, 0-1)	6.0	7	4	4	2	4	0
Francis, P	2	0	0	0	0	0	Webb, P	2	0	- 1	0	0	1		Cruz	0.2	0	- 1	0	2	- 1	0
Herges, P	0	0	0	0	0	0	Cruz, P	0	0	0	0	0	0		Slaten	0.1	0	0	0	0	0	0
Affeldt, P	0	0	0	0	0	0	Slaten, P	0	0	0	0	0	0		Nippert	1.0	- 1	0	0	0	2	0
Fuentes, P	0	0	0	0	0	0	Cirillo, PH	- 1	0	- 1	0	0	0		Pena	1.0	0	0	0	0	3	0_
Sullivan, PH-CF	- 1	0	0	0	0	1	Nippert, P	0	0	0	0	0	0		Totals	9.0	8	5	4	4	10	0
Totals	33	5	8	3	4	10	Pena, P	0	0	0	0	0	0									
							Montero, PH	- 1	0	-1	0	0	0									
							Totals	32	ī	9	1	2	6									

ame 2				Oc	t.	12, (Chase	F	eld								Col	13,	, A	ri 2 ((III)	nn	.)			2-0
					F	INAL		1	2	3 4	5	6	7	8	9	10	П	R	н	E]					
						OLO	RADO	0	1	0 0	- 1	0	0	0	0	0	1	3	7	1						
					A	RIZO	NA	0	0	I 0	0	0	0	0	- 1	0	0	2	9	I						
Colorado	ΑВ	R	н	ві	ВВ	к	Ari	zon	a	AB	R	н	BII	вв	к	ī	Color	ado		IP	н	R	ER	вв	so	HR
Taveras, CF	4	Ī	Ī	Ĩ	2	1	You	ing, (CF	4	Ī	Ī	i	Ť	3		liméne	z		5.0	5	ï	Ī	4	6	0
Speier, P	0	0	0	0	0	0		w, S		4	0	1	0	-1	0		Herges			1.0	İ	0	0	0	0	0
Matsui, 2B	4	0	-1	0	- 1	1	Byn	nes,	LF	5	0	-1	1	0	0		Hawkir			1.0	- 1	0	0	0	- 1	0
Holliday, LF	5	0	0	0	0	3	Ćlai	k, I	В	4	0	2	0	-1	0		Fuente	s		1.0	- 1	0	0	0	2	0
Helton, IB	4	1	0	-1	0	1	Rey	nold	s, 3B	5	0	- 1	0	0	2		Corpas	(W	/, 1-0) 2.0	- 1	- 1	- 1	0	2	0
Atkins, 3B	4	0	- 1	0	0	1	Sala	zar,	RF	3	0	0	0	0	- 1		Speier	(S, I)	1.0	0	0	0	0	- 1	0
Corpas, P	0	0	0	0	0	0	Upt	on, F	PH-RI	2	0	0	0	0	2		Totals	5		11.0	9	2	2	4	12	0
Spilborghs, PH-CF	- 1	-1	- 1	0	0	0	Sny	der,	С	4	0	- 1	0	- 1	2											
Tulowitzki, SS	5	0	-	0	0	1		da, 2	B.	5	0	-	0	0	2		Arizo	na		IP	н	R	ER	BB	so	HR
Hawpe, RF	3	0	-	0	2	0		is, P		- 1	-	-	0	0	0		Davis			5.0	5	2	- 1	4	5	0
Torrealba, C	4	0	-	- 1	- 1	2			, PH	- 1	0	0	0	0	0		Cruz			1.0	0	0	0	0	- 1	0
iménez, P	2	0	0	0	0	2	Cru	,		0	0	0	0	0	0		Pena			2.0	- 1	0	0	0	3	0
Smith, PH	- 1	0	0	0	0	0	, ,	son,	PH	- 1	0	0	0	0	0		Lyon			1.0	0	0	0	0	- 1	0
Herges, P	0	0	0	0	0	0	Pen	,		0	0	0	0	0	0		Valvero	de (L	_, 0-I		I	I	I	3	2	0
Hawkins, P	0	0	0	0	0	0	Lyo			0	0	0	0	0	0		Slaten			0.1	0	0	0	0	0	0
Fuentes, P	0	•	0	0	0	0			, PH	I	0	0	0	0	0		Totals	•		11.0	7	3	2	7	12	0
Carroll, PH-3B		0	0	0		0		erde		0	0	0	0	0	0											
Totals	38	3	7	3	/	12		en, P		0	0	0	0	0	0											
								ings, t als	rн	41	_0 2	<u>0</u>	2	0	0 12											

Game 3				00	t.	14,	Coors Field								Col 4, Ari I 3-0	
						AR	IAL I IZONA 0 DLORADO I	2 3 0 0 0 0)	4 ! I () (•	7 8		R H E 1 8 0 4 9 0	
Arizona	ΑВ	R	н	ВІ	вв	K	Colorado	AB	R	н	ві	вв	K	1	Arizona IP H R ER BB SO HR	t
Young, CF	3	0	- 1	0	- 1	1	Taveras, CF	5	0	0	0	0	- 1		Hernandez (L, 0-1) 5.2 8 4 4 2 4 2	
Drew, SS	4	0	2	0	0	1	Matsui, 2B	4	0	- 1	0	0	0		Pena 0.1 0 0 0 0 1	
Byrnes, LF	4	0	0	0	0	1	Holliday, LF	4	- 1	2	- 1	0	- 1		Slaten 0.2 I 0 0 2 I 0	
Ćlark, IB	4	0	0	0	0	0	Helton, IB	3	- 1	- 1	0	- 1	2		Nippert I.I 0 0 0 0 0 0	
Reynolds, 3B	4	1	-1	1	0	1	Atkins, 3B	3	0	0	0	- 1	0		Totals 8.0 9 4 4 4 5 3	
Salazar, RF	2	0	-1	0	0	0	Hawpe, RF	3	- 1	- 1	0	- 1	- 1			
Upton, PH-RF	2	0	0	0	0	0	Tulowitzki, SS	4	0	- 1	0	0	- 1		Colorado IP H R ER BB SO HR	
Montero, C	3	0	-1	0	0	0	Torrealba, C	4	- 1	2	3	0	0		Fogg (W, I-0) 6.0 7 I I I 3 I	
Ojeda, 2B	3	0	0	0	0	0	Fogg, P	- 1	0	0	0	- 1	0		Affeldt 1.0 0 0 0 0 0 0	
Nippert, P	0	0	0	0	0	0	Baker, PH	- 1	0	- 1	0	0	0		Fuentes I.0 I 0 0 0 I 0	
Hernandez, P	2	0	Ĺ	0	0	0	Affeldt, P	0	0	0	0	0	0		Corpas (S, I) 1.0 0 0 0 0 0 0	
Pena, P	0	0	0	0	0	0	Fuentes, P	0	0	0	0	0	0		Totals 9.0 8 I I I 4 I	-
Slaten, P	0	0	0	0	0	0	Spilborghs, PH	ı i	0	0	0	0	0			
Cirillo, 2B	Ĭ	0	Ĭ	0	0	0	Corpas, P	. 0	0	0	0	0	0			
Totals	32	I	8	Ī	Ī	4	Totals	33	4	9	4	4	6			

Same 4					Эc	t.	15,	Coors Field									Col 6, Ari	4						4-(
							AF	RIZONA 0	0	3 I 0	4 0 6	5 0 0	6 0	7 0	8 3 0	9 0 ×	R H E 4 10 1 6 6 1							
Arizona	АВ	R	ŀ	11	ВΙΙ	вв	K	Colorado	AE	3	R	н	31 E	вВ	K	1	Arizona	IP	н	R	ER	вв	so	н
Young, CF	5	0		2	0	0	1	Taveras, CF	4	4	1	1	0	0	1		Owings (L, 0-1)	3.2	6	6	2	2	2	- 1
Drew, SS	5	-1		ı	0	0	0	Matsui, 2B	4	4	1	1	1	0	2		Cruz	2.1	0	0	0	- 1	6	0
Byrnes, LF	4	0		0	0	- 1	1	Holliday, LF	3	3	1	2	3	0	1		Lyon	2.0	0	0	0	0	3	0
Jackson, IB	4	-1		2	1	0	0	Helton, IB	3	3	0	1	0	1	1		Totals	8.0	6	6	2	3	П	- 1
Reynolds, 3B	4	0		0	0	0	2	Atkins, 3B	4	4	0	0	0	0	1									
Snyder, C	4	- 1		2	3	0	0	Corpas, P	()	0	0	0	0	0		Colorado	ΙP	Н	R	ER	BB	so	Н
Upton, RF	3	0		2	0	0	0	Hawpe, RF		3	1	0	0	-	1		Morales	4.0	5	- 1	- 1	- 1	2	0
Cirillo, 2B	3	0		0	0	0	0	Tulowitzki, SS		3	1	0	0	1	2		Herges (W, I-0)	2.0	0	0	0	0	2	0
Clark, PH	- 1	0		0	0	0	-	Torrealba, C	4	4	0	0	0	0	1		Hawkins	1.0	0	0	0	0	0	0
Ojeda, 2B	0	0		0	0	0	0	Morales, P		l	0	0	0	0	0		Fuentes	0.2	4	3	3	0	- 1	- 1
Owings, P	2	-1		ı	0	0	1	Smith, PH		I	1	1	2	0	0		Corpas (S, 2)	1.1		0	0	0		0
Cruz, P	0	0		0	0	0	0	Herges, P	()	0	0	0	0	0		Totals	9.0	10	4	4	- 1	6	- 1
Callaspo, PH	- 1	0		0	0	0	0	Baker, PH		I	0	0	0	0	1									
Lyon, P	0	0		0	0	0	0	Hawkins, P	()	0	0	0	0	0									
Salazar, PH	- 1	0		0	0	0	0	Fuentes, P	()	0	0	0	0	0									
Totals	37	4	1	0	4	- 1	6	Carroll, 3B	()	0	0	0	0	0									
								Totals	3	ī	6	6	6	3	ш									

					20	07	W	OR	LD	SE	₽RI	ES	S	ΓΑ	TS							
																			GI			
PLAYER	AVG	G		R					HR		SH		HP		IBB		SB	CS	DP	Е		OBP
Atkins,G	.154	4		3	_			•	I	2	0	0	I	3	0	2	0	0	0	0	.462	
Baker,J	.000	I		0					0	0	0	0	0	0	0	0	0	0	0	0	.000	
Carroll,J	.000	I		0	-			-	0	0	0	0	0	0	0	0	0	0	0	0	.000	
Hawpe,B	.250	4		- 1	4		-		I	2	0	0	0	I	0	8	0	0	0	0	.563	
Helton,T	.333	4		2	_		_		0	I	0	0	0	2	0	3	0	0	0	0	.467	.412
Holliday,M	.294	4		I	5			-	I	3	0	0	0	0	0	3	0	0	- 1	0	.471	.294
Iannetta,C	.000	0	-	0					0	0	0	0	0	0	0	0	0	0	0	0	.000	
Matsui,K	.294	4		- 1	5	, 6	5 I	0	0	0	0	0	0	0	0	5	- 1	0	0	0	.353	.294
Smith,S	.500	2	. 2	0	I	-	0	0	0	0	0	0	0	0	0	I	0	0	0	0	.500	
Spilborghs,R	.000	4	10	0	C) (0	0	0	0	0	0	0	2	0	4	0	0	0	0	.000	
Sullivan,C	.333	2	. 3	0	I	-	0	0	0	0	0	0	0	0	0	0	0	0	0	0	.333	.333
Taveras,W	.000	3	8	- 1	C) (0	0	0	0	0	0	- 1	0	0	3	0	0	0	0	.000	.111
Torrealba,Y	.143	4		0	_	-		-	0	I	- 1	0	0	0	0	I	0	0	- 1	0	.143	.143
Tulowitzki,T	.231	4	13	I	3	5	5 2	. 0	0	I	0	0	0	2	0	5	0	0	0	0	.385	.333
Cook,A	.500	- 1	2	0	- 1	- 1	0	0	0	0	0	0	0	0	0	0	0	0	0	0	.500	.500
Morales,F	.000	2	. 1	0	0) (0	0	0	0	0	0	0	0	0	- 1	0	0	0	0	.000	.000
COLORADO	218.	4	133	10	29	46	6	- 1	3	10	ı	0	2	10	0	36	- 1	0	2	0	.346	.283
OPPONENT		4	141	29		74	18	0	3	29	2	2	- 1	19	3	20	2	0	3	2	.525	.411
DH	.000	4	- 5	0	C) () (0	0	0	0	0	0	- 1	0	3	0	0	0	0	.000	.167
PITCHER	w-	·L	ERA	G	GS	CG	GF	SHO	sv		Р	н	R	ER	HR	нв	вв	IBB	so	w	Р ВК	AVG
Affeldt,J	0	-0	0.00	4	0	0	0	0	0	3	.0	2	0	0	0	0	- 1	0	2		0 0	.200
Buchholz,T	0	-0		0	0	0	0	0	0	0	.0	0	0	0	0	0	0	0	0		0 0	.000
Cook,A	0	-1	4.50	- 1	- 1	0	0	0	0	6	.0	6	3	3	- 1	0	0	0	2		0 0	.261
Corpas,M	0	-0	0.00	2	0	0	2	0	0	- 1	.2	-1	0	0	0	0	0	0	- 1		0 0	.167
Fogg,J	0	-1	20.25	- 1	- 1	0	0	0	0	2	.2	10	6	6	0	0	2	- 1	2		0 0	.588
Francis,J	0	-1	13.50	- 1	- 1	0	0	0	0	4	.0	10	6	6	- 1	0	3	2	3		0 0	.455
Fuentes,B	0	-0	9.82	3	0	0	0	0	0	3	.2	6	4	4	- 1	0	2	0	- 1		0 0	.375
Hawkins,L	0	-0	4.50	2	0	0	2	0	0	2	.0	1	- 1	- 1	0	0	0	0	2		0 0	.200
Herges,M	0	-0	0.00	3	0	0	0	0	0	3	.1	1	0	0	0	0	2	0	4		0 0	.100
Jiménez,U	0	-1	3.86	- 1	- 1	0	0	0	0	4	.2	3	2	2	0	- 1	5	0	2		0 0	.188
Morales,F	0	-0	21.00	2	0	0	0	0	0	3	.0	7	7	7	0	0	- 1	0	- 1		0 I	.438
Redman,M	0	-0		0	0	0	0	0	0	0	.0	0	0	0	0	0	0	0	0		0 0	.000
Speier,R	0	-0		- 1	0	0	0	0	0	0	.0	0	0	0	0	0	3	0	0		0 0	.000
COLORADO	O O	-4	7.68	4	4	0	4	0	0	34	.0	47	29	29	3	Т	19	3	20		0 I	.333
OPPONENT	rs 4-	-0	2.50	4	4	0	4	0	3	36	.0	29	10	10	3	2	10	0	36		0 0	.218





2007 WORLD SERIES GAME-BY-GAME STATS

Game I			•	Oc	t.	24,	Fenway P	ar	k							Bos 13, Co	ol I						0- I
						CC	IAL LORADO STON	I 0 3	ī	0 (4 ! 0 (2 7	; 6) (0	9 0 ×	R H E 1 6 0 13 17 0							
Colorado	ΑВ	R	н	ві	вв	K	Boston		AE	R	н	ві	вв	K	1	Colorado	ΙP	н	R	ER	вв	so	HR
Taveras, CF	4	0	0	0	0	2	Pedroia, 2	2B		5 1	- 1	2	- 1	0		Francis (L, 0-1)	4.0	10	6	6	3	3	- 1
Matsui, 2B	4	0	-1	0	0	1	Youkilis,	В		3	2	-1	- 1	- 1		Morales	0.2	6	7	7	- 1	0	0
Holliday, LF	4	0	0	0	0	2	Ortiz, DI	ł		5 2	. 3	2	0	0		Speier	0.0	0	0	0	3	0	0
Helton, IB	4	0	2	0	0	1	Hinske, P	H-D	ΗΙ	0	0	0	0	- 1		Herges	1.1	0	0	0	- 1	- 1	0
Atkins, 3B	4	1	- 1	0	0	1	Ramirez,	LF	4	1 3	3	2	- 1	0		Affeldt	1.0	- 1	0	0	0	0	0
Hawpe, RF	4	0	0	0	0	4	Crisp, CF			0	0	0	0	0		Hawkins	1.0	0	0	0	0	2	0
Tulowitzki, SS	3	0	2	1	0	0	Lowell, 31	3	3	3 1	- 1	0	2	0		Totals	8.0	17	13	13	8	6	- 1
Torrealba, C	3	0	0	0	0	1	Varitek, C		4	1 I	2	2	- 1	2									
Spilborghs, DF	1 2	0	0	0	- 1	0	Drew, RF			5 1	2	2	0	- 1		Boston	ΙP	Н	R	ER	BB	SO	HR
Totals	32	ī	6	ī	ī	12	Lugo, SS		4	1 0	3	-1	- 1	0		Beckett (W, I-0)	7.0	6	- 1	- 1	- 1	9	0
							Cora, SS		(0 (0	0	0	0		Timlin	1.0	0	0	0	0	2	0
							Ellsbury, (CF-L	.F 4	1	0	-1	- 1	1		Gagne	1.0	0	0	0	0	- 1	0
							Totals		41	13	17	13	8	6		Totals	9.0	6	T	T	T	12	0

Game 2				Od	ct.	25	, F	enway Pa	ır	K								Bos	2,	Co	П						0-2
								AL LORADO ITON	I I 0	2 0	3 0	4 0	5 0	6 0	0	0	9 0 ×	R 1 2	H 5	E 0							
Colorado	ΑВ	R	н	ві	вв	ĸ		Boston		A	В	R	н	BI E	вВ	ĸ	- [Colora	do		ΙP	н	R	ER	вв	so	HR
Taveras, CF	3	-1	0	0	0	- 1		Pedroia, 2E	3		4	0	1	0	1	0		Jiménez	(L,	0-1)	4.2	3	2	2	5	2	0
Matsui, 2B	4	0	0	0	0	2		Youkilis, II	3		3	0	0	0	2	0		Affeldt			0.0	0	0	0	- 1	0	0
Holliday, LF	4	0	4	0	0	0		Ortiz, DH			3	1	0	0	1	-1		Herges			1.0	- 1	0	0	- 1	0	0
Helton, IB	3	0	0	1	- 1	- 1		Ramirez, L	F		4	0	1	0	0	0		Fuentes			2.0	- 1	0	0	0	- 1	0
Atkins, 3B	4	0	0	0	0	0		Lowell, 3B			3	1	1	1	1	0		Corpas			0.1	- 1	0	0	0	0	0
Hawpe, RF	4	0	- 1	0	0	2		Drew, RF			2	0	2	0	1	0		Totals			8.0	6	2	2	7	3	0
Tulowitzki, SS	2	0	0	0	- 1	- 1		Varitek, C			3	0	0	1	0	2											
Torrealba, C	2	0	0	0	0	0		Ellsbury, C	F		3	0	1	0	1	0		Boston	1		ΙP	Н	R	ER	BB	so	HR
Spilborghs, DH	1 3	0	0	0	0	3		Lugo, SS			3	0	0	0	0	0		Schilling	(W	, 1-0)	5. I	4	- 1	- 1	2	4	0
Totals	29	- 1	5	1	2	10		Totals		2	8	2	6	2	7	3		Okajima	ı		2.1	0	0	0	0	4	0
																		Papelbo	n (S	, I)	1.1	- 1	0	0	0	2	0
																		Totals			9.0	5	П	- 1	2	10	0

Same 3			(Эc	t. 2	27,	Coors Fie	ld								Bos 10, Co	ol 5						0-3
							IAL STON ILORADO	0	2 3 0 6 0 0	4 0 0	5 0 0	6 0 2	7 0 3	8 3 0	9 I 0	R H E 10 15 1 5 11 0							
Boston	ΑВ	R	н	BII	вв	K	Colorado	,	ΑВ	R	н	BI E	зв	K	1	Boston	IP	н	R	ER	вв	so	HR
Ellsbury, CF-RF	5	2	4	2	0	0	Matsui, 2E	3	5	1	3	0	0	1		Matsuzaka (W, I-0)	5.1	3	2	2	3	5	0
Pedroia, 2B	5	1	3	2	0	0	Tulowitzk	i, SS	4	1	1	0	1	1		Lopez	0.0	2	0	0	0	0	0
Papelbon, P	0	0	0	0	0	0	Holliday, I	_F	5	1	1	3	0	0		Timlin	0.2	2	2	2	0	0	0
Ortiz, IB	4	1	1	1	0	2	Helton, II	3	4	1	1	0	1	1		Okajima	1.0	2	- 1	- 1	0	2	- 1
Youkilis, IB	- 1	0	0	0	0	0	Atkins, 3B		2	1	0	0	2	1		Delcarmen	0.2	- 1	0	0	- 1	0	0
Ramirez, LF	4	0	0	0	- 1	1	Hawpe, R	F	5	0	2	1	0	2		Papelbon (S, 2)	1.1	1_	0	0	0	0	0
Lowell, 3B	5	2	2	2	0	1	Torrealba	, C	5	0	2	1	0	0		Totals	9.0	11	5	5	4	7	- 1
Drew, RF	4	0	-1	0	0	1	Sullivan, C	F	2	0	0	0	0	0									
Okajima, P	0	0	0	0	0	0	Spilborghs, Pl	HÆF	2	0	0	0	0	0		Colorado	ΙP	Н	R	ER	BB	so	HR
Delcarmen, P	0	0	0	0	0	0	Fogg, P		0	0	0	0	0	0		Fogg (L, 0-1)	2.2	10	6	6	2	2	0
Cora, 2B	0	0	0	0	0	0	Morales, F	•	- 1	0	0	0	0	1		Morales	2.1	- 1	0	0	0	- 1	0
Varitek, C	4	1	-	1	0	1	Smith, PH		- 1	0	-	0	0	0		Affeldt	1.0	0	0	0	0	- 1	0
Lugo, SS	3	2	-	0	2	0	Affeldt, P		0	0	0	0	0	0		Herges	1.0	0	0	0	0	3	0
Matsuzaka, P	3	0	-	2	0	1	Baker, PH		- 1	0	0	0	0	0		Fuentes	1.0	3	3	3	- 1	0	0
Lopez, P	0	0	0	0	0	0	Herges, P		0	0	0	0	0	0		Hawkins	1.0		- 1		0	0	0
Timlin, P	0	0	0	0	0	0	Fuentes, P		0	0	0	0	0	0		Totals	9.0	15	10	10	3	7	0
Crisp, CF		-	-1	0	0	0	Taveras, Pl		- 1	0	0	0	0	0									
Totals	39	10	15	10	3	7	Hawkins, F		0	0	0	0	0	0									
							Totals		38	5	ш	5	4	7	- [

Game 4				Oc	t.	28,	Coors Field								Bos 4, Col	3						0-4
						ВО	NAL I STON I DLORADO 0	2 3 0 0 0 0	0	Ī	6 0	7 1	8 1 2	9 0 0	R H E 4 9 0 3 7 0							
Boston	AB F	2	н	ВП	вв	K	Colorado	ΑB	R	н	BIE	зв	K	I	Boston	ΙP	н	R	ER	вв	so	HR
Ellsbury, CF-LF	4	I	2	0	0	1	Matsui, 2B	4	0	1	0	0	1		Lester (W, I-0)	5.2	3	0	0	3	3	0
Pedroia, 2B	4 (0	0	0	0	0	Corpas, P	0	0	0	0	0	0		Delcarmen	0.2	2	- 1	- 1	0	- 1	- 1
Ortiz, IB	3 (0	1	1	- 1	0	Smith, PH	- 1	0	0	0	0	1		Timlin	0.2	0	0	0	0	2	0
Crisp, PR-CF	0 (0	0	0	0	0	Tulowitzki, SS	4	0	0	0	0	3		Okajima	0.1	2	2	2	0	0	- 1
Ramirez, LF	4 (0	0	0	0	1	Holliday, LF	4	0	0	0	0	1		Papelbon (S, 3)	1.2	0	0	0	0	- 1	0
Okajima, P	0 (0	0	0	0	0	Helton, IB	4	- 1	2	0	0	0		Totals	9.0	7	3	3	3	7	2
Papelbon, P	0 (0	0	0	0	0	Atkins, 3B	3	- 1	-1	2	- 1	0									
Lowell, 3B	4 :	2	2	1	0	0	Spilborghs, CF	3	0	0	0	- 1	- 1		Colorado	ΙP	Н	R	ER	BB	SO	HR
Drew, RF	4 (0	0	0	0	1	Hawpe, RF	3	- 1	-1	1	- 1	0		Cook (L, 0-1)	6.0	6	3	3	0	2	- 1
Varitek, C	4 (0	2	1	0	0	Torrealba, C	4	0	0	0	0	0		Affeldt	1.0	- 1	0	0	0	- 1	0
Lugo, SS	3 (0	1	0	0	0	Cook, P	2	0	- 1	0	0	0		Fuentes	0.2	2	- 1	- 1	- 1	0	- 1
Lester, P	2 (0	0	0	0	1	Affeldt, P	0	0	0	0	0	0		Corpas	1.1	0	0	0	0	- 1	0
Delcarmen, P	0 (0	0	0	0	0	Sullivan, PH	- 1	0	-1	0	0	0		Totals	9.0	9	4	4	- 1	4	2
Timlin, P	0 (0	0	0	0	0	Fuentes, P	0	0	0	0	0	0									
Kielty, PH	- 1	I	1	1	0	0	Carroll, 2B	1	0	0	0	0	0									
Youkilis, IB	0 (0	0	0	0	0	Totals	34	3	7	3	3	7									
Totals	33 4	4	9	4	Ī	4																

1995 DIVISION SERIES STATS

																			GI			
PLAYER	AVG	G	AB	R	н	TB	2B	3B	HR	RBI	SH	SF	HP	ВВ	IBB	so	SB	CS	DP	Ε	SLG	OBP
Bates, J	.200	4	5	0	I	I	0	0	0	0		0	0	0	0	0	0	0	0	0	.200	.200
Bichette, D	.588	4	17	6	10	16	3	0	- 1	3	0	0	0	- 1	0	3	0	0	0	0	.941	.611
Burks, E	.333	2	6	- 1	2	3	- 1	0	0	2	0	- 1	0	0	0	- 1	0	0	0	- 1	.500	.286
Castilla, V	.467	4	15	3	7	17	- 1	0	3	6	0	0	- 1	0	0	- 1	0	0	- 1	- 1	1.133	.500
Galarraga, A	.278	4	18	- 1	5	6	- 1	0	0	2	0	0	0	0	0	6	0	0	0	0	.333	.278
Girardi, J	.125	4	16	0	2	2	0	0	0	0	0	0	0	0	0	2	0	0	2	- 1	.125	.125
Holmes, D	.000	3	0	0	0	0	0	0	0	0	0	0	0	0	0	0	0	0	0	0	.000	.000
Hubbard, T	.000	3	2	0	0	0	0	0	0	0	0	0	0	0	0	0	0	0	0	0	.000	.000
Kingery, M	.200	4	10	- 1	2	2	0	0	0	0	2	0	0	0	0	- 1	0	0	0	0	.200	.200
Leskanic, C	.000	3	0	0	0	0	0	0	0	0	0	0	0	0	0	0	0	0	0	0	.000	.000
Munoz, M	.000	4	0	0	0	0	0	0	0	0	0	0	0	0	0	0	0	0	0	0	.000	.000
Owens, J	.000	- 1	- 1	0	0	0	0	0	0	0	0	0	0	0	0	- 1	0	0	0	0	.000	.000
Painter, L	.000	2	2	0	0	0	0	0	0	0	0	0	0	0	0	- 1	0	0	0	0	.000	.000
Reed, S	.000	3	0	0	0	0	0	0	0	0	0	0	0	0	0	0	0	0	0	0	.000	.000
Reynoso, A	.000	- 1	0	0	0	0	0	0	0	0	0	0	0	0	0	0	0	0	0	0	.000	.000
Ritz, K	.000	2	2	0	0	0	0	0	0	0	0	0	0	0	0	0	0	0	0	-1	.000	.000
Ruffin, B	.000	4	0	0	0	0	0	0	0	0	0	0	0	0	0	0	0	0	0	0	.000	.000
Saberhagen, B	.000	- 1	- 1	0	0	0	0	0	0	0	0	0	0	0	0	0	0	0	0	0	.000	.000
Swift, B	.000	- 1	3	0	0	0	0	0	0	0	0	0	0	0	0	2	0	0	0	0	.000	.000
Thompson, M	.000	- 1	0	0	0	0	0	0	0	0	0	0	0	0	0	0	0	0	0	0	.000	.000
Vander Wal, J	.000	4	4	0	0	0	0	0	0	0	0	0	0	0	0	2	0	0	- 1	0	.000	.000
Walker, L	.214	4	14	3	3	6	0	0	- 1	3	0	0	- 1	3	- 1	4	- 1	0	- 1	0	.429	.389
Weiss, W	.167	4	12	- 1	2	2	0	0	0	0	0	0	- 1	3	- 1	3	ı	0	0	0	.167	.375
Young, E	.438	4	16	3	7	- 11	- 1	0	- 1	2	0	0	0	2	- 1	2	ı	0	0	3	.688	.500
Totals	.287	4	143	19	41	66	7	0	6	18	3	- 1	3	9	3	29	3	0	5	7	.462	.340


PITCHER	W-L	ERA	G	GS	CG	GF	SHO	SV	IP	н	R	ER	HR	НВ	ВВ	IBB	so	WP	вк	AVG
Holmes, D	1-0	0.00	3	0	0	- 1	0	0	1.2	6	2	0	0	0	0	0	2	0	0	.500
Leskanic, C	0-I	6.00	3	0	0	- 1	0	0	3.0	3	2	2	- 1	0	0	0	4	0	0	.250
Munoz, M	0-I	13.50	4	0	0	0	0	0	1.1	4	2	2	0	0	- 1	0	- 1	0	0	.500
Painter, L	0-0	5.40	- 1	- 1	0	0	0	0	5.0	5	3	3	2	0	2	0	4	0	0	.250
Reed, S	0-0	0.00	3	0	0	0	0	0	2.2	2	0	0	0	- 1	- 1	- 1	3	0	0	.200
Reynoso, A	0-0	0.00	- 1	0	0	0	0	0	1.0	2	0	0	0	0	0	0	0	0	0	.400
Ritz, K	0-0	7.71	2	- 1	0	0	0	0	7.0	12	7	6	3	0	3	- 1	5	0	0	.387
Ruffin, B	0-0	2.70	4	0	0	- 1	0	0	3.1	3	- 1	- 1	0	0	2	0	2	0	0	.250
Saberhagen, B	0-1	11.25	- 1	- 1	0	0	0	0	4.0	7	6	5	- 1	0	- 1	0	3	0	0	.368
Swift, B	0-0	6.00	- 1	- 1	0	0	0	0	6.0	7	4	4	0	0	2	0	3	0	0	.318
Thompson, M	0-0	0.00	I	0	0	I	0	- 1	1.0	0	0	0	0	0	0	0	0	0	0	.000
Totals	1-3	5.75	4	4	0	4	0	- 1	36.0	51	27	23	7	- 1	12	2	27	0	0	.331

1995 NLDS ROSTER

Manager: Don Baylor (25); Coaches: Larry Bearnarth (36), Ron Hassey (29), Art Howe (41), Rick Mathews (37), Don Zimmer (23); Trainer: Dave Cilladi

No.	Name	Pos.
6	Bates, Jason	INF
10	Bichette, Dante	OF
26	Burks, Ellis	OF
9	Castilla, Vinny	INF
14	Galarraga, Andres	INF
7	Girardi, Joe	С
40	Holmes, Darren	RHP
1	Hubbard, Trenidad	OF
12	Kingery, Mike	OF
16	Leskanic, Curtis	RHP
43	Munoz, Mike	LHP
34	Owens, Jayhawk	С
28	Painter, Lance	LHP

NI-	Name	D
No.	Name	Pos.
39	Reed, Steve	RHP
23	Rekar, Bryan	RHP
42	Reynoso, Armando	RHP
30	Ritz, Kevin	RHP
18	Ruffin, Bruce	LHP
31	Saberhagen, Bret	RHP
20	Swift, Bill	RHP
32	Thompson, Mark	RHP
35	Vander Wal, John	OF
33	Walker, Larry	OF
22	Weiss, Walt	INF
21	Young, Eric	INF





1995 DIVISION SERIES GAME-BY-GAME STATS

Game I			(Эc	t. 3	, C	oors Field								Atl 5, Col	4						0- I
						AT	IAL I LANTA 0 LORADO 0	0	3 4 1 () 2	2 (9 I 0	R H E 5 I2 I 4 I3 4							
Atlanta	ΑВ	R	н	ві	вв	к	Colorado	ΑВ	R	н	ві	вв	к	1	Atlanta	ΙP	н	R	ER	вв	so	HR
Grissom, CF	5	ï	2	ī	0	0	Young, 2B	4	0	2	0	ī	0		Maddux	7.0	9	3	3	2	0	I
Lemke, 2B	5	0	- 1	0	0	Ĺ	Girardi, C	3	0	- 1	0	0	0		McMichael	0.1	1	Ĺ	Ĺ	- 1	0	0
C. Jones, 3B	5	2	2	2	0	0	Vander Wal, Pl	4 I	0	0	0	0	0		Pena (W, I-0)	0.2	- 1	0	0	- 1	- 1	0
McGriff, IB	5	0	- 1	0	0	1	Munoz, P	0	0	0	0	0	0		Wohlers (S, Í)	1.0	2	0	0	- 1	2	0
Justice, RF	2	- 1	- 1	0	2	1	Holmes, P	0	0	0	0	0	0		Totals	9.0	13	4	4	5	3	\top
Klesko, LF	4	- 1	3	0	0	1	Kingery, CF	- 1	0	-1	0	0	0									
McMichael, P	0	0	0	0	0	0	Bichette, LF	4	- 1	2	0	- 1	0		Colorado	ΙP	н	R	ER	BB	so	HR
Pena, P	0	0	0	0	0	0	Walker, RF	3	- 1	-1	0	2	0		Ritz	5.1	7	3	2	2	4	2
Wohlers, P	0	0	0	0	0	0	Galarraga, IB	5	- 1	2	0	0	-1		Reed	1.0	- 1	0	0	- 1	- 1	0
O'Brien, C	2	0	0	0	0	1	Burks, CF	3	0	2	2	0	0		Ruffin	0.2	0	0	0	0	0	0
Polonia, PH	- 1	0	0	- 1	0	0	Leskanic, P	0	0	0	0	0	0		Munoz	0.2	- 1	- 1	- 1	0	- 1	0
Lopez, C	- 1	0	- 1	0	0	0	Painter, PH	- 1	0	0	0	0	- 1		Holmes	0.1	2	0	0	0	0	0
Blauser, SS	2	0	0	0	- 1	1	Castilla, 3B	3	- 1	2	2	0	0		Leskanic (L, 0-1)	1.0				0		
Smith, PH	I	0	- 1	- 1	0	0	Hubbard, PR	0	0	0	0	0	0		Totals	9.0	12	5	4	3	7	3
Belliard, SS	0	0	0	0	0	0	Owens, C	- 1	0	0	0	0	- 1									
Maddux, P	3	-	0	0	0	1	Weiss, SS	2	-	0	0	- 1	0									
Devereaux, PH		0	0	0	0		Ritz, P	2	. 0	0	0	0	0									
Totals	37	5	12	5	3	7	Reed, P	0	0	0	0	0	0									
							Ruffin, P	0	0	0	0	0	0									
							Bates, PH-3B		0	0	0	0	0									
							Totals	34	4	13	4	5	3									

Game 2				Oc	t. 4	4, C	oors Field									Atl 7, Col	4						0-2
						AT	IAL LANTA LORADO	I 2 I 0 0 0	3 I 0	4 I 0	5 0 0	6 0 3	0	8 0 1	9 4 0	R H E 7 13 4 8 2							
Atlanta	ΑВ	R	н	ВП	вв	K	Colorado	Α	В	R	H E	BI E	В	K	1	Atlanta	IP	н	R	ER	вв	so	HR
Grissom, CF	6	2	2	2	0	2	Young, 2B		5	0	1	0	0	1		Glavine	7.0	5	3	2	- 1	3	- 1
Lemke, 2B	4	- 1	- 1	0	-1	0	Burks, CF		3	1	0	0	0	1		Avery	0.2	- 1	- 1	- 1	0	- 1	0
C. Jones, 3B	5	- 1	3	0	0	0	Kingery, CF	:	2	0	0	0	0	0		Pena (W, 2-0)	0.1	- 1	0	0	0	0	0
McGriff, IB	4	-	- 1	-	- 1	2	Bichette, LF	:	4	2	3	0	0	0		Wohlers (S, 2)	1.0	- 1	0	0	0	2	0_
Justice, RF	4	0	- 1	0	- 1	0	Walker, RF		4	I	1	3	0	1		Totals	9.0	8	4	3	- 1	6	- 1
Lopez, C	4	0	- 1	-	0	2	Galarraga,	В	4	0	1	1	0	1									
Klesko, LF	3	0	0	0	0	1	Castilla, 3B		3	0	0	0	0	0		Colorado	ΙP	Н	R	ER	BB	so	HR
Devereaux, PH	2	- 1	- 1	0	0	0	Girardi, C		4	0	0	0	0	0		Painter	5.0	5	3	3	2	4	2
Blauser, SS	2	0	0	0	0	1	Weiss, SS		3	0	I	0	1	I		Reed	1.1	- 1	0	0	0	I	0
Polonia, PH	- 1	0	0	0	0	1	Painter, P		I	0	0	0	0	0		Ruffin	0.2	2	0	0	I	I	0
Avery, P	0	0	0	0	0	0	Hubbard, P	Н	I	0	0	0	0	0		Leskanic	1.0	2	- 1	- 1	0	2	0
Pena, P	0	0	0	0	0	0	Reed, P		-	0	0	0	0	0		Munoz (L, 0-1)	0.1	- 1	- 1	- 1	0	0	0
Mordecai, PH	- 1	ı	ı	-	0	0	Ruffin, P		0	0	0	0	0	0		Holmes	0.2	2	2	0	0	2	0
Wohlers, P	0	0	0	0	0	0	Bates, PH		I	0	I	0	0	0		Totals	9.0	13	7	5	3	10	2
Glavine, P	3	0	- 1	0	0	1	Leskanic, P		0	0	0	0	0	0									
Smith, PH	- 1	0	- 1	0	0	-	Munoz, P		•	0	0	0	0	0									
Belliard, SS		0	0	0	0		Holmes, P		-	0	0	0	0	0									
Totals	41	7	13	5	3	10	Vander Wal			0		0	0										
							Totals	3	6	4	8	4	ı	6									

Game 3				Oc	t. (6, A	tlanta-Fulto	n C	ou	ınt	y	Sta	di	um	n Col 7, At	15 (IO i	nn.)			1-2
						CC	NAL I : DLORADO I (LANTA 0 (2 3 0 2 0 0	4 0 3	5 0 0	6 2 0	7 0 1	8 0 0	9 0 1	2 7 9	E 0 0						
Colorado	ΑВ	R	н	ві	вв	K	Atlanta	ΑВ	R	н	ВП	вв	K	١	Colorado	IP	н	R	ER	вв	so	HR
Young, 2B	3	2	- 1	2	- 1	0	Grissom, CF	5	0	2	0	0	-1		Swift	6.0	7	4	4	2	3	0
Reed, P	0	0	0	0	0	0	Lemke, 2B	5	0	0	0	0	- 1		Reed	0.1	0	0	0	0	0	- 1
Munoz, P	0	0	0	0	0	0	C. Jones, 3B	5	0	- 1	0	0	- 1		Munoz	0.0	- 1	0	0	0	0	0
Leskanic, P	0	0	0	0	0	0	McGriff, IB	4	- 1	- 1	0	- 1	0		Leskanic	1.0	0	0	0	0	- 1	0
Ruffin, P	0	0	0	0	0	0	Justice, RF	3	1	0	0	0	0		Ruffin	1.0	- 1	- 1	- 1	0	- 1	0
Holmes, P	0	0	0	0	0	0	Klesko, LF	4	3	3	1	0	- 1		Holmes (W, 1-0	0.2	2	0	0	0	0	0
Vander Wal, PH	1 1	0	0	0	0	0	Lopez, C	4	0	2	2	0	- 1		Thompson (S, 1)	1.0	0	0	0	0	0	0_
Thompson, P	0	0	0	0	0	0	Blauser, SS	2	0	0	0	0	- 1		Totals	10.0	Ш	5	5	2	5	- 1
Kingery, CF	4	0	0	0	0	1	Belliard, SS	0	0	0	0	0	0									
Bichette, LF	5	2	3	0	0	2	Smith, PH	0	0	0	0	0	0		Atlanta	ΙP	Н	R	ER	BB	so	HR
Walker, RF	3	ı	-	0	- 1	1	Mordecai, PH	2	0	- 1	1	0	0		Smoltz	5.2	5	5	5	- 1	6	2
Galarraga, 1B	5	0	-	1	0	3	Smoltz, P	2	0	0	0	0	0		Clontz	1.1	0	0	0	0	2	0
Castilla, 3B	5	ı	2	3	0	1	Clontz, P	0	0	0	0	0	0		Borbon	1.0	- 1	0	0	0	3	0
Girardi, C	5	0	0	0	0	I	Devereaux, Ph	1 1	0	0	0	0	0		McMichael	1.0	0	0	0	- 1	I	0
Weiss, SS	3	1	I	0	- 1	1	Borbon, P	0	0	0	0	0	0		Wohlers (L, 0-1)		3	2	2	- 1	0	0
Swift, P	3	0	0	0	0	2	McMichael, P	0	0	0	0	0	0		Mercker	0.1	0	0	0	0	0	0
Bates, 2B		0	0	0	0	0	Polonia, PH	- 1	0	- 1	1	0	0		Totals	10.0	9	7	7	3	12	2
Totals	38	7	9	6	3	12	Wohlers, P	0	0	0	0	0	0									
							Mercker, P	0	0	0	0	0	0									
							Totals	38	5	П	5	2	6	-	l							

						F	INAL I	2	3	, 4	4 !	5	6	7	8	9	RHE							
						C	OLORADO 0	0	3	() (0	1	0	0	0	4 11 1							
						A	TLANTA 0	0	4	1	2	I	3	0	0	х	10 15 0							
Colorado	AB	R	н	BI I	вв	ĸ	Atlanta	AI	ВІ	R	н	31 1	вв	к		1	Colorado	IP	н	R	ER	вв	so	HE
Young, 2B	4	1	3	0	0	1	Grissom, CF		5	2	5	I	0	0			Saberhagen (L,O-I)	4.0	7	6	5	- 1	3	- 1
Kingery, CF	3	1	1	0	0	0	Lemke, 2B		5	2	2	I	0	1			Ritz	1.2	5	4	4	- 1	- 1	- 1
Bichette, LF	4	1	2	3	0	1	C. Jones, 3B		3	I	1	2	2	-1			Munoz	0.1	- 1	0	0	- 1	0	0
Walker, RF	4	0	0	0	0	2	McGriff, IB		5	2	3	5	0	0			Reynoso	1.0	2	0	0	0	0	0
Galarraga, IB	4	0	-	0	0	1	Justice, RF		4	0	1	0	- 1	-1			Ruffin	1.0	0	0	0	- 1	0	0
Castilla, 3B	4	1	3	1	0	0	Klesko, LF		4	I	1	0	0	0			Totals	8.0	15	10	9	4	4	2
Girardi, C	4	0	- 1	0	0	1	Devereaux, LF		1	0	0	0	0	0										
Weiss, SS	4	0	0	0	0	1	O'Brien, C		3	0	1	0	- 1	0			Atlanta	ΙP	н	R	ER	BB	so	HE
Saberhagen, P	- 1	0	0	0	0	0	Belliard, SS		4	1	0	0	0	- 1			Maddux (W, I-0)	7.0	10	4	4	0	7	2
Hubbard, PH	- 1	0	0	0	0	0	Maddux, P		3	I	1	0	0	0			Pena	2.0	- 1	0	0	0	- 1	0
Ritz, P	0	0	0	0	0	0	Smith, PH		1	0	0	0	0	0			Totals	9.0	Ш	4	4	0	8	2
Munoz, P	0	0	0	0	0	0	Pena, P		0	0	0	0	0	0										
Bates, PH	- 1	0	0	0	0	0	Totals	3	8 I	0 I	5	9	4	4										
Reynoso, P	0	0	0	0	0	0																		
Ruffin, P	0	0	0	0	0	0																		
Vander Wal, PH	1	0	0	0	0	1																		

Rockies Attendance

YEAR-BY-YEAR ATTENDANCE

Year	Home Att.	Avg.	Dates	*Rank (NL / ML)	Road Att.	Avg.	Dates
1993	4,483,350	56,751	79	Ist / Ist	2,695,071	33,688	80
1994	3,281,511	58,598	56	Ist / Ist	1,758,853	29,811	59
1995	3,390,037	47,084	72	Ist / Ist	1,794,948	24,930	72
1996	3,891,014	48,037	81	Ist / Ist	2,130,129	26,627	80
1997	3,888,453	48,006	81	Ist / Ist	2,238,993	27,987	80
1998	3,789,347	46,782	81	Ist / Ist	2,154,522	26,932	80
1999	3,481,065	42,976	81	Ist / Ist	2,273,665	28,070	81
2000	3,285,710	40,564	81	3rd / 5th	2,323,144	27,902	80
2001	3,166,821	39,097	81	2nd / 5th	2,498,241	30,842	81
2002	2,737,838	33,800	81	6th / 8th	2,372,413	29,289	81
2003	2,334,085	28,816	81	9th / 14th	2,229,517	27,869	80
2004	2,338,069	29,596	79	9th / 15th	2,588,553	31,957	81
2005	1,914,389	23,930	80	14th / 26th	2,540,968	31,370	81
2006	2,104,362	25,980	81	13th / 23rd	2,626,037	32,420	81
2007	2,376,250	28,979	82	11th / 17th	2,734,074	33,754	81
2008	2.650.218	33.218	80	9th / 13th	2.607.997	32,197	81
2009	2,665,080	32,902	81	8th / I I th	2,456,754	30,709	80
2010	2,875,245	35,941	80	6th / 10th	2,550,944	31,493	81
2011	2.909.777	35.923	81	7th / 13th	2.423.939	29,925	81
2012	2,630,458	32,475	81	7th / 14th	2,584,080	31,902	81
2013	2,793,828	34,492	81	5th / 10th	2,646,265	32,670	81
2014	2.680.329	33,090	81	5th / 10th	2.564.425	31,660	81
2015	2,506,789	31,335	80	8th / 14th	2,507,923	30,962	81
2016	2,602,524	32,130	81	6th / 11th	2,548,764	32,848	81
2017	2,953,650	36,465	81	5th / 8th	2,476,640	30,576	81
Totals Coors Field	68,174,045 63,362,834	35,886 34,250	1,982 1,850		60,326,859	30,361	1,987

^{*} Rank Based on Total Attendance

	C	OORS FIELD TO	OP 10 (Regula	r Season Only)	
	PAID TICKET	rs	TI	CKETS DISTRIB	UTED
Total	Date	Opponent	Total	Date	Opponent
49,509	April 9, 2010	San Diego	50,977	April 8, 2016	San Diego
49,427	April 10, 2009	Philadelphia	50,967	April 10, 2015	Chicago-NL
49,374	April I, 2011	Arizona [*]	50,956	April 9, 2010	San Diego
49,360	April 8, 2016	San Diego	50,942	April I, 2011	Arizona
49,303	April 10, 2015	Chicago-NL	50,925	April 10, 2009	Philadelphia
49,282	April 9, 2012	San Francisco	50,842	April 2, 2007	Arizona
49,271	July 3, 2010	San Francisco	50,795	April 4, 2008	Arizona
49,233	April 4, 2008	Arizona	50,749	April 9, 2012	San Francisco
49,227	July 2, 2011	Kansas City	50,732	April 3, 2006	Arizona
49,169	April 7, 2017	Los Angeles-NL	50,726	April 5, 2013	San Diego
49,131	July 3, 2017	Cincinnati	50,667	April 4, 2014	Arizona

ATTENDANCE RECORDS

REGULAR SEASON

	A		D. C. Dr.
*Season	Attendance	Opponent	Date/Year 1993
	4,483,350 3,891,014		1996
Season, Coors Field	- , , -	C. I	
*Four-Game Series	259,113	St. Louis	July 14-17, 1994
*Three-Game Series	217,009	San Francisco	June 24-26, 1994
Two-Game Series	107,237	St. Louis	April 28-29, 1993
Four-Game Series, Coors Field	193,183	San Francisco	June 26-29, 1997
Three-Game Series, Coors Field	146,530	New York-AL	June 18-20, 2002
Two-Game Series, Coors Field	96,981	Los Angeles	July 14-15, 1997
*Day Game (Paid)	80,227	Montreal	April 9, 1993
Night Game (Paid)	73,957	San Francisco	June 24, 1994
Day Game, Coors Field (Paid)	49,509	San Diego	April 9, 2010
Night Game, Coors Field (Paid)	49,271	San Francisco	July 3, 2010
Single Game, Coors Field (Total)	50,956	San Diego	April 9, 2010
Home Opener, Coors Field (Paid)	49,509	San Diego	April 9, 2010
Road Game (largest)	61,247	San Diego	April 6, 1999
Road Game (smallest)	3,183	at Montreal	May 9, 2002
Home Game (smallest)	18,119	San Diego	Sept. 22, 2005
Doubleheader	60,613	New York-NL	Aug. 21, 1993
Interleague Game	49,227	Kansas City	July 2, 2011
Memorial Day	47,665	Pittsburgh	May 31, 1993
Independence Day	59,259	Chicago	July 4, 1993
Labor Day	54,035	Pittsburgh	Sept. 5, 1993
Weeknight (non-holiday)	73,957	San Francisco	Fri. June 24, 1994
Weekday	65,043	Atlanta	Thu., Aug. 11, 1994
Saturday (day)	72,123	Atlanta	May 21, 1994
Saturday (night)	72,280	San Francisco	July 31, 1993
Sunday	73,171	San Francisco	June 26, 1994

POSTSEASON AND ALL-STAR GAME

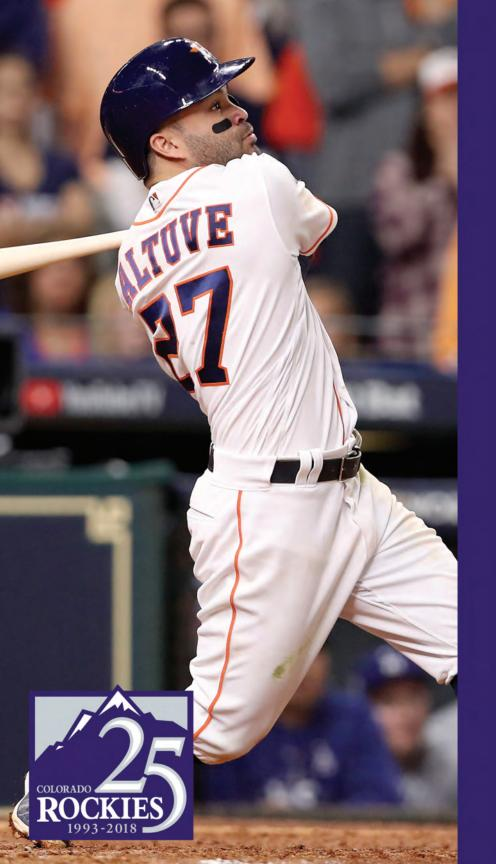
All-Star Game	51,267	July 7, 1998
NLDS, Game 3 vs, PHI	50,724	Oct. 6, 2007
NLCS, Game 4 vs. AZ	50,213	Oct. 15, 2007
NLCS, Game 3 vs. AZ	50,137	Oct. 14, 2007
NLDS, Game 2 vs. ATL	50,063	Oct. 4, 1995
World Series, Game 4 vs. BOS	50,041	Oct. 28, 2007
World Series, Game 3 vs. BOS	49,983	Oct. 27, 2007

^{*}Major League Record

SELLOUT STREAK

The Rockies enjoyed a 203-game home sellout streak from June 13, 1995 to Sept. 5, 1997. Over the course of those 203 dates, the club posted a 127-76 ledger for a .626 winning percentage. The streak ultimately came to a halt with the second game of a doubleheader on Sept. 6, 1997 vs. St. Louis.





2017 & All-Time Record vs. Opponents

	2017	REC	ORD		
	нс	ME	RO	AD	TOTALS
	W	L	w	L	W L
VS. ATLANTA	2	2	2	1	4 3
VS. MIAMI	2	1	0	3	2 4
VS. NEW YORK	2	- 1	1	2	3 3
VS. PHILADELPHIA	2	- 1	3	- 1	5 2
VS. WASHINGTON / MON.	ī	3	2	i	3 4
TOTALS VS. NL EAST **	9	8	8	8	17 16
	•	•	•	•	
	w	L	w	L	W L
VS. CHICAGO	2	- 1	3	- 1	5 2
VS. CINCINNATI	2	2	2	- 1	4 3
VS. MILWAUKEE	ī	2	3	i	4 3
VS. PITTSBURGH	2	Ī	ī	2	3 3
VS. ST. LOUIS	2	i	0	3	2 4
TOTALS VS. NL CENTRAL		7	9	8	18 15
TOTALS VS. NE CENTRAL	7	'	7	0	10 13
	w	L	w	L	W L
VS. ARIZONA	3	6	5	5	8 11
VS. LOS ANGELES	5	5	5	4	10 9
VS. SAN DIEGO	6	3	6	4	12 7
VS. SAN FRANCISCO	9	Ĭ	3	6	12 7
TOTALS VS. NL WEST **	23	15	19	19	42 34
		.,	.,	.,	
TOTALS VS. NL **	41	30	36	35	77 65
	w	L	w	L	W L
VS. BALTIMORE	-	-	-	-	
VS. BOSTON	_	_	_	-	
VS. NEW YORK	_	_	-	_	
VS. TAMPA BAY	_	_	_	_	
VS. TORONTO					
TOTALS VS. AL EAST **	-				
TOTALS VS. AL LAST					
	w	L	w	L	W L
VS. CHICAGO	2	Ī	-	-	2 1
VS. CLEVELAND	2	0	1	1	3 i
VS. DETROIT	ī	2			1 2
VS. KANSAS CITY	•	-	Ī	2	1 2
	-	-			
VS. MINNESOTA	-	-	2	I	2 1
TOTALS VS. AL CENTRAL *	· 5	3	4	4	9 7
	w	L	w	L	W L
VS. HOUSTON	-	-	-	-	
VS. LOS ANGELES	-	_	_	_	
VS. OAKLAND	-	-	-	-	
	0	2	ī	ī	ı 3
VS. SEATTLE	U	2	1	1	
VS. TEXAS	-	-		-	: :
TOTALS VS. AL WEST **	0	2	- 1	ı	I 3
TOTALS VS. AL **	5	5	5	5	10 10
OVERALL TOTALS	46	35	41	40	87 75

	AL	L-TIME	REC	ORD	
но	ME	RO	AD	тот	ALS
w	L	W	L	W	L
49	54	31	65	80	119
58	41	35	64	93	105
57	37	34	64	91	101
41	49	39	57	80	106
54	41	53	42	107	83
268	224	200	296	468	520
w	L	w	L	w	L
52	46	43	51	95	97
59	40	40	56	99	96
44	26	30	40	74	66
54	42	42	59	96	101
53	48	41	60	94	108
292	218	213	300	505	518
w	L	w	L	w	L
89	88	63	114	152	202
100	110	78	128	178	238
116	90	101	109	217	199
113	93	74	134	187	227
429	390	320	500	749	890
989	832	733	1096	1722	1928
w	L	w	L	w	L
2	- 1	6	6	8	7
5	3	4	7	9	10
7	4	2	6	9	10
9	6	0	3	9	9
7	2	0	9	7	11
30	16	12	31	42	47
w	L	w	L	w	L
5	7	2	- 1	7	8
9	2	4	10	13	12
10	5	5	10	15	15
8	6	3	8	- 11	14
3	3	4	5	7	8
35	23	18	34	53	57
W	L	w	L	w	L
50	31	30	56	80	87
2	П	6	13	8	24
8	6	5	9	13	15
8	Ш	8	П	16	22
10	8	6	9	16	17
28	40	26	45	54	85
93	79	56	110	149	189
1082	911	789	1206	1871	2117

^{**} All-Time Records include teams that may no longer be part of that division/league

	١	EAR-BY	-YEAR INT	TERLEAGU	JE RECO	RD	
YEAR	HOME	ROAD	TOTAL	YEAR	HOME	ROAD	TOTAL
1997	6-2	3-5	9-7	2008	5-I	2-7	7-8
1998	3-3	1-5	4-8	2009	5-I	6-3	11-4
1999	2-4	2-4	4-8	2010	5-I	4-5	9-6
2000	5-I	1-5	6-6	2011	5-4	3-3	8-7
2001	1-5	1-5	2-10	2012	0-9	2-4	2-13
2002	5-4	2-7	7-11	2013	3-7	2-8	5-15
2003	6-3	3-3	9-6	2014	6-4	1-9	7-13
2004	7-2	1-8	8-10	2015	2-8	3-7	5-15
2005	5-4	1-5	6-9	2016	4-6	5-5	9-11
2006	7-2	4-2	11-4	2017	5-5	5-5	10-10
2007	6-3	4-5	10-8	Totals	93-79	56-110	149-189

Arizona Diamondbacks



401 East Jefferson Street, Phoenix, AZ 85004

CHASE FIELD Opened: 1998 Capacity: 48,618

Communications Staff

Senior Vice President, Content & Communications:
Josh Rawitch (602) 462-6746
E-mail: jrawitch@dbacks.com
Senior Director, Player & Media Relations:
Casey Wilcox (602) 462-6661
E-mail: cwilcox@dbacks.com
Senior Manager, Player & Media Relations:
Pat O'Connell (602) 462-6586
E-mail: poconnell@dbacks.com
Manager, Player and Media Relations:
Patrick Kurish (602) 462-6688
E-mail: jckurish@dbacks.com
Senior Manager, Corporate Communications:
Katie Krause (602) 462-6749
E-mail: kkrause@dbacks.com

Long Streaks vs. Diamondbacks

HOME WINNING: 7, July 18, 2002-April 6, 2003
HOME LOSING: 5, 3x, last: June 21-Sept. 3, 2017
ROAD WINNING: 4, 2x, last: April 6-May 1, 2016
ROAD LOSING: 9, April 20-Sept. 29, 2002
OVERALL WINNING: 7, July 23-Sept. 13, 2004
OVERALL WINNING: 7, Oct. 2, 2001-April 14, 2002
MOST RUNS SCORED: 20, Sept. 23, 2003
MOST RUNS ALLOWED: 17, Sept. 28, 2002
LONGEST GAME: 18 innings, Aug. 15, 2006
TIMES COL SHUTOUT ARI: 9x, last: April 29, 2006
TIMES ARI SHUTOUT COL: 11x, last: Sept. 14, 2017

	All-Tim	e vs. Arizo	na
YEAR	HOME	ROAD	TOTAL
1998	3-3	3-3	6-6
1999	4-3	3-3	7-6
2000	4-2	2-5	6-7
2001	5-5	1-8	6-13
2002	4-5	1-9	5-14
2003	6-4	3-6	9-10
2004	8-I	5-5	13-6
2005	3-6	4-5	7-11
2006	3-7	4-5	7-12
2007	5-4	5-4	10-8
2008	2-7	1-8	3-15
2009	6-3	5-4	11-7
2010	7-2	2-7	9-9
2011	3-6	2-7	5-13
2012	4-5	4-5	8-10
2013	5-4	2-8	7-12
2014	6-4	4-5	10-9
2015	4-5	2-8	6-13
2016	4-6	5-4	9-10
2017	3-6	5-5	8-11
Totals	89-88	63-114	152-202

Last Colorado Sweep

 at COL
 at ARI

 3-Game:
 Sept. 10-12, 2010
 April 29-May 1, 2016

 4-Game:
 Sept. 18-21, 2014
 Never

Last Arizona Sweep

 at COL
 at ARI

 3-Game:
 Sept. I-3, 2017
 Sept. 12-14, 2016

 4-Game:
 April II-14, 2002
 Sept. 26-29, 2002

Atlanta Braves



755 Hank Aaron Drive, Atlanta, GA 30315

SUNTRUST PARK

Opened 2017 Capacity: 41,084

Media Relations Staff

Senior Director. Media Relations:
Brad Hainje (404) 614-1307
E-mail: brad.hainje@braves.com
Sr. Manager. Media Relations:
Adrienne Midgley (404) 614-1556
E-mail: adrienne.midgley@braves.com
Sr. Coordinator. Media Relations:
Jonathan Kerber (404) 614-1379
Email: jonathan.kerber@braves.com
Coordinator. Media Relations:
Jared Burleyson (404) 614-1541
E-mail: jared.burleyson@braves.com

Long Streaks vs. Braves

HOME WINNING: 11, June 11, 2014-Aug. 14, 2017
HOME LOSING: 11, May 6, 1993-Aug. 9, 1994
ROAD WINNING: 5, Sept. 12, 1997-April 26, 1998
ROAD LOSING: 7, 2x, last: Sept. 5, 2012-May 23, 2014
OVERALL WINNING: 6, June 11, 2014-July 12, 2015
OVERALL LOSING: 16, May 6, 1993-May 22, 1994
MOST RUNS SCORED: 19, June 7, 1996
MOST RUNS SLOCRED: 19, June 7, 1996
MOST RUNS ALLOWED: 20, April 18, 1999
LONGEST GAME: 14 innings, Aug. 19, 1999
TIMES COL SHUTOUT ATL: 7x, last: Aug. 27, 2017
TIMES ATL SHUTOUT COL: 14x, last: Luly 17, 2016

All-Time vs. Atlanta

YEAR 1993	HOME	ROAD 0-6	TOTAL 0-13
1993	0-7 1-5	0-6 1-3	2-8
1995	2-4	2-5	4-9
1996	5-1	2-4	7-5
1997	3-3	3-2	6-5
1998	1-3	2-2	3-5
1999	3-3	1-2	4-5
2000	1-2	3-3	4-5
2001	1-2	1-2	2-4
2002	1-2	2-2	3-4
2003	0-3	0-3	0-6
2004	2-1	0-3	2-4
2005	2-1	2-1	4-2
2006	3-I	0-2	3-3
2007	1-2	1-2	2-4
2008	3-I	0-3	3-4
2009	2-2	2-2	4-4
2010	3-0	1-2	4-2
2011	2-2	0-4	2-6
2012	0-3	1-3	1-6
2013	1-2	0-4	1-6
2014	2-2	I-2	3-4
2015	4-0	2-1	6- I
2016	4-0	2-1	6- I
2017	2-2	2- i	4-3
Totals	49-54	31-65	80-119

Last Colorado Sweep

 at COL
 at ATL

 3-Game:
 Aug. 23-25, 2010
 Sept. 12-14, 1997

 4-Game:
 July 21-24, 2016
 Never

Last Atlanta Sweep

 at COL
 at ATL

 3-Game:
 May 4-6, 2012
 Sept. 9-11, 2008

 4-Game:
 May 6-9, 1993
 June 29-Aug. 1, 2013



Chicago Cubs



1060 West Addison Street, Chicago, IL 60613

WRIGLEY FIELD

Opened: 1914 Capacity: 41,577

Media Relations Staff

Director, Media Relations: Peter Chase (773) 404-4020 E-mail: pchase@cubs.com Assistant Director, Media Relations: Jason Carr (773) 404-4023 E-mail: jcarr@cubs.com Coordinator, Media Relations: Alex Wilcox (773) 404-4073 E-mail: awilcox@cubs.com

Long Streaks vs. Cubs

HOME WINNING: 6, 2x, last: Aug. 9, 2009-April 15, 2011 HOME LOSING: 4, 3x, last: Aug. 3, 2004-Aug. 19, 2005 ROAD WINNING: 5, 2x, last: Aug. 2, 1996-April 16, 1997 ROAD LOSING: 9, Oct. 1, 2006-April 13, 2009 OVERALL WINNING: 7, Aug. 2, 1996-May 1, 1997 OVERALL LOSING: 6, 2x, last: Oct. 1, 2006-Aug. 10, 2007 MOST RUNS SCORED: 17, July 30, 2010 MOST RUNS ALLOWED: 26, Aug. 18, 1995 LONGEST GAME: 16 innings, July 29, 2014 TIMES COL SHUTOUT CHC: 7x, last: May 10, 2017 TIMES CHC SHUTOUT COL: 8x, last: Aug. 26, 2012

All-Time vs. Cubs

YEAR	HOME	ROAD	TOTAL
1993	3-3	1-5	4-8
1994	1-5	5-1	6-6
1995	3-4	4-2	7-6
1996	2-4	5-I	7-5
1997	6-0	3-2	9-2
1998	1-5	1-2	2-7
1999	1-2	4-2	5-4
2000	4-2	1-2	5-4
2001	2-1	1-2	3-3
2002	1-2	1-2	2-4
2003	2-1	1-2	3-3
2004	0-3	1-2	1-5
2005	2-1	I-3	3-4
2006	2-1	2-1	4-2
2007	2-2	0-3	2-5
2008	1-1	0-4	1-5
2009	3-I	1-1	4-2
2010	3-0	0-2	3-2
2011	2-1	2-1	4-2
2012	3-0	1-2	4-2
2013	2-1	1-2	3-3
2014	1-2	1-3	2-5
2015	1-2	1-2	2-4
2016	2-1	2-1	4-2
2017	2-1	3-I	5-2
Totals	52-46	43-51	95-97

Last Colorado Sweep

at CHC 3-Game: Sept. 25-27, 2012 July 4-6, 1994 July 24-27, 1997 4-Game: Never

Last Cubs Sweep

at COL at CHC 3-Game: Aug. 3-5, 2004 June 25-27, 2007 4-Game: Never May 29-June 1, 2008

Cincinnati Reds



100 Joe Nuxhall Way, Cincinnati, OH 45202

GREAT AMERICAN **BALL PARK**

Opened: 2003 Capacity: 42,271

Media Relations Staff

Vice President, Media Relations: Rob Butcher (513) 765-7090 E-mail: rbutcher@reds.com Director, Media Relations: Larry Herms (513) 765-7092 E-mail: lherms@reds.com Director, Media Relations, Digital Content: Jamie Ramsey (513) 765-7093 E-mail: jramsey@reds.com

Long Streaks vs. Cincinnati

HOME WINNING: 10, Aug. 23, 2008-Sept. 9, 2010 HOME LOSING: 5, July 13, 2000-April 28, 2001 ROAD WINNING: 6, July 25, 2008-Aug. 2, 2009 ROAD LOSING: 10, May 14, 1993-June 11, 1994 OVERALL WINNING: 9, Aug. 23, 2008-Sept. 10, 2009 OVERALL LOSING: 6, 2x, last: May 26, 2012-June 3, 2013 MOST RUNS SCORED: 17, 2x, last: May 31, 2016 MOST RUNS ALLOWED: 24, May 19, 1999 LONGEST GAME: 12 innings, 2x, last: Aug. 24, 2008 TIMES COL SHUTOUT CIN: 3x, last: July 18, 2010 TIMES CIN SHUTOUT COL: 5x, last: June 3, 2013

All-Time vs. Cincinnati

YEAR	HOME	ROAD	TOTAL
1993	4-2	0-7	4-9
1994	3-I	1-3	4-4
1995	5-I	2-4	7-5
1996	3-4	3-3	6-7
1997	4-2	2-3	6-5
1998	3-3	2-1	5-4
1999	0-3	2-4	2-7
2000	2-4	1-2	3-6
2001	1-2	5-I	6-3
2002	3-0	0-3	3-3
2003	1-2	1-2	2-4
2004	2-I	1-2	3-3
2005	3-0	0-3	3-3
2006	1-1	0-4	1-5
2007	2-1	2-1	4-2
2008	2-1	3-0	5-I
2009	4-0	3-0	7-0
2010	4-0	1-2	5-2
2011	2-1	2-2	4-3
2012	0-3	1-2	1-5
2013	2-1	2-1	4-2
2014	3-I	1-2	4-3
2015	2-I	2-1	4-2
2016	I-3	1-2	2-5
2017	2-2	2-1	4-3
Totals	59-40	40-56	99-96

Last Colorado Sweep

at COL at CIN June 3-5, 2005 3-Game: July 31-Aug. 2, 2009 4-Game: Sept. 6-9, 2010 Never

Last Cincinnati Sweep

at COL at CIN 3-Game: July 27-29, 2012 July 15-17, 2005 4-Game July 13-16, 2006 Never



Houston Astros



501 Crawford Street Houston, Texas 77002

MINUTE MAID PARK

Opened: 2000 Capacity: 41,168

Communications Staff

Senior Vice President, Marketing & Communications: Anita Sehgal (713) 259-8952

E-mail: asehgal@astros.com

Vice President, Communications:

Gene Dias (713) 259-8985 E-mail: gdias@astros.com

Senior Manager, Communications: Steve Grande (713) 259-8990

E-mail: sgrande@astros.com Senior Manager, Communications:

Dena Propis (713) 259-8545 E-mail: dpropis@astros.com

Coordinator, Communications:

Chris Peixoto (713) 259-8988 E-mail: cpeixoto@astros.com

Long Streaks vs. Houston

HOME WINNING: 7, 2x, last: Aug. 22, 2011-May 31, 2012 HOME LOSING: 4, May 29, 2013-June 18, 2015 ROAD WINNING: 3, 3x, last: Sept. 24, 2011-April 6, 2012 ROAD LOSING: 7, 2x, last: Oct. 1, 2004-May 12, 2006 OVERALL WINNING: 6, Sept. 8, 1996-April 28, 1997 OVERALL LOSING: 7, Oct. 1, 2004-Jun 27, 2005 MOST RUNS SCORED: 19, Sept. 25, 2011 MOST RUNS ALLOWED: 16, 3x, last: July 28, 1999 LONGEST GAME: 13 innings, Sept. 24, 2011 TIMES COL SHUTOUT HOU: 7x, last: May 20, 2010 TIMES HOU SHUTOUT COL: 8x, last: Sept. 6, 2008

All-Time vs. Houston

YEAR	HOME	ROAD	TOTAL
1993	7-0	4-2	11-2
1994	2-I	3-4	5-5
1995	2-I	2-3	4-4
1996	5-I	3-4	8-5
1997	3-2	2-4	5-6
1998	4-1	2-4	6-5
1999	1-3	1-3	2-6
2000	4-2	1-2	5-4
2001	2-1	0-3	2-4
2002	2-1	1-2	3-3
2003	1-2	1-2	2-4
2004	1-2	0-3	1-5
2005	1-2	0-3	1-5
2006	3-0	1-2	4-2
2007	2-I	I-3	3-4
2008	1-2	2-1	3-3
2009	1-2	I-3	2-5
2010	1-3	1-1	2-4
2011	3-0	2-2	5-2
2012	4-0	1-2	5-2
2013	0-2	1-1	1-3
2015	0-2	0-2	0-4
Totals	50-3 I	30-56	80-87

Last Colorado Sweep

Aug. 22-24, 2011 3-Game: Never

May 28-31, 2012

Last Houston Sweep

Never

at COL at HOU June 20-22, 2005 3-Game: Never Never Never 4-Game:

Los Angeles Angels of Anaheim

4-Game:



2000 Gene Autry Way, Anaheim, CA 92806

ANGEL STADIUM

Opened: 1960 Capacity: 45,477

Baseball Information Staff

Vice President, Communications: Tim Mead (714) 940-2003

E-mail: tim.mead@angels.com

Director, Communications: Eric Kay (714) 940-2173 E-mail: eric.kay@angels.com

Senior Manager, Communications:

Adam Chodzko (714) 940-2138 E-mail: adam.chodzko@angels.com

Manager, Communications:

Matt Birch (714) 940-2014 E-mail: matt.birch@angels.com

Last Colorado Sweep

at COL at I $\Delta\Delta$ 3-Game: Never Never

4-Game: Never Never

All-Time vs. Los Angeles

		_		
YEAR	HOME	ROAD	TOTAL	
1997	1-1	2-0	3-I	
1998	0-0	0-3	0-3	
1999	1-2	0-0	1-2	
2000	0-0	0-3	0-3	
2001	0-3	0-0	0-3	
2006	0-0	2-I	2-1	
2009	0-0	1-2	1-2	
2010	0-0	1-2	1-2	
2012	0-3	0-0	0-3	
2015	0-2	0-2	0-4	
Totals	2-11	6-13	8.24	

Long Streaks vs. Los Angeles

HOME WINNING: I, 2x, last: July 11, 1999 HOME LOSING: 8, July 6, 2001-July 8, 2015 ROAD WINNING: 3, June 27, 2006-June 22, 2009 ROAD LOSING: 7, June 5, 1998-June 26, 2006 OVERALL WINNING: 3, June 27, 2006-June 22, 2009 OVERALL LOSING: 9, June 26, 2010-July 8, 2015 MOST RUNS SCORED: 12, June 27, 2006 MOST RUNS ALLOWED: 12, July 7, 2000 LONGEST GAME: 11 innings, 2x, last: May 13, 2015 TIMES COL SHUTOUT LAA: Never TIMES LAA SHUTOUT COL: 1x, June 5, 1998

Last Los Angeles Sweep

at COL June 8-10, 2012 July 7-9, 2000 3-Game: 4-Game Never Never



Los Angeles Dodgers



1000 Elysian Park Avenue, Los Angeles, CA 90090

DODGER STADIUM

Opened: 1962 Capacity: 56,000

Communications Staff

Senior Director. Public Relations:
Joe Jareck (323) 224-1549
E-mail: joej@ladodgers.com
Assistant Director. Public Relations:
Yvonne Carrasco (323) 224-4220
E-mail: yvonnec@ladodgers.com
Senior Manager. Public Relations:
Jon Chapper (323) 224-1589
E-mail: jonc@ladodgers.com
Assistant. Public Relations:
Daisuke Sugiura (323) 224-1342

E-mail: daisukes@ladodgers.com <u>Spanish Language Translator:</u> Jesus Quinonez (323) 224-1342 E-mail: jesusq@ladodgers.com

Last Colorado Sweep

 at COL
 at LAD

 3-Game:
 Sept. 25-27, 2015
 Sept. 25-27, 2007

 4-Game:
 Sept. 18-20, 2007
 Sept. 7-10, 2017

Last Los Angeles Sweep

 at COL
 at LAD

 3-Game:
 Sept. 27-29, 2010
 July 1-3, 2016

 4-Game:
 Never
 Sept. 22-26, 2016

All-Time vs. Los Angeles

			-
YEAR	HOME	ROAD	TOTAL
1993	3-3	4-3	7-6
1994	2-5	2-1	4-6
1995	1-5	3-4	4-9
1996	4-3	2-4	6-7
1997	1-5	4-2	5-7
1998	3-3	3-3	6-6
1999	4-3	4-2	8-5
2000	3-4	1-5	4-9
2001	4-5	4-6	8-11
2002	5-5	2-7	7-12
2003	5-4	2-8	7-12
2004	5-5	3-6	8-11
2005	7-3	4-5	11-8
2006	2-7	2-8	4-15
2007	7-2	5-4	12-6
2008	4-5	4-5	8-10
2009	2-7	2-7	4-14
2010	3-6	4-5	7-11
2011	6-3	3-6	9-9
2012	6-3	2-7	8-10
2013	4-5	6-4	10-9
2014	4-6	2-7	6-13
2015	5-4	3-7	8-11
2016	5-4	2-8	7-12
2017	5-5	5-4	10-9
Totals	100-110	78-128	178-238

Long Streaks vs. Los Angeles

HOME WINNING: 6, 2x, July 28-Sept. 20, 2007 HOME LOSING: 5, 2x, last: July 14-Sept. 27, 1997 ROAD WINNING: 6, Aug. 9, 1993-June 18, 1994 ROAD LOSING: 9, June 16, 2014-April 19, 2015 OVERALL WINNING: 7, Sept. 18-27, 2007 OVERALL LOSING: 9, July 24, 2003-April 10, 2004 MOST RUNS SCORED: 18, Sept. 17, 1999 MOST RUNS ALLOWED: 22, July 21, 2001 LONGEST GAME: 16 innings, Sept. 15, 2015 TIMES COL SHUTOUT LAD: 16x, last: Aug. 31, 2016 TIMES LAD SHUTOUT COL: 35x, last: June 24, 2017

Miami Marlins



501 Marlins Way, Miami, FL 33125

MARLINS PARK

Opened: 2012 Capacity: 37,442

Communications Staff

Vice President, Communications & Outreach:
Jason Latimer (305) 480-1390
E-mail: Jlatimer@marlins.com
Director. Publications & Baseball Information:
Marty Sewell (305) 480-1389
E-mail: msewell@marlins.com
Manager. Baseball Information:
Joe Vieira (305) 480-1396
E-mail: yieira@marlins.com
Manager. Communications & Spanish Media Liaison
Jon Erik Alvarez (305) 480-1395
E-mail: jalvarez@marlins.com
Coordinator. Communications:
Maria Armella (305) 480-1391
E-mail: jalvareal (305) 480-1391

Long Streaks vs. Marlins

HOME WINNING: 8, April 28, 1998-June 20, 1999
HOME LOSING: 5, June 2, 2006-Sept. 15, 2007
ROAD WINNING: 5, May 8, 2005-July 31, 2007
ROAD LOSING: 10, Aug. 8, 1995-Aug. 15, 1996
OVERALL WINNING: 8, April 28, 1998-June 20, 1999
OVERALL LOSING: 7, April 28, 2004-May 7, 2005
MOST RUNS SCORED: 18, July 4, 2008
MOST RUNS ALLOWED: 17, Zx, last: July 4, 2008
LONGEST GAME: 13 innings, 2x, last: Aug. 23, 2014
TIMES COL SHUTOUT MIA: 5x, last: Sept. 26, 2017
TIMES MIA SHUTOUT COL: 12x, last: June 19, 2016

All-Time vs. Marlins

YEAR	HOME	ROAD	TOTAL
1993	4-2	3-3	7-5
1994	2-4	1-5	3-9
1995	3-3	2-4	5-7
1996	5-I	0-7	5-8
1997	3-2	4-2	7-4
1998	5-I	1-2	6-3
1999	3-0	2-4	5-4
2000	3-3	1-2	4-5
2001	3-0	1-2	4-2
2002	3-I	2-1	5-2
2003	3-0	1-2	4-2
2004	1-2	0-3	1-5
2005	2-1	1-2	3-3
2006	0-3	3-0	3-3
2007	1-2	2-1	3-3
2008	3-I	2-2	5-3
2009	1-2	1-2	2-4
2010	2-1	1-3	3-4
2011	2-1	1-2	3-3
2012	2-2	1-2	3-4
2013	1-3	2-1	3-4
2014	2-1	1-3	3-4
2015	1-2	1-3	2-5
2016	1-2	1-3	2-5
2017	2-1	0-3	2-4
Totals	58-4 I	35-64	93-105

Last Colorado Sweep

 at COL
 at MIA

 3-Game:
 Aug. 19-21, 2003
 April 28-30, 2006

 4-Game:
 Sept. 7-10, 1998
 Never

Last Marlins Sweep

 at COL
 at MIA

 3-Game:
 June 2-4, 2006
 Aug. II-I3, 2017

 4-Game:
 Never
 May 9-12, 1996



Milwaukee Brewers



One Brewers Way, Milwaukee, WI 53214

MILLER PARK

Opened: 2001 Capacity: 41,900

Communications Staff

Senior Vice President, Communications:
Tyler Barnes (414) 902-4468
E-mail: tyler.barnes@brewers.com

Senior Director, Media Relations: Mike Vassallo (414) 902-4473

E-mail: mike.vassallo@brewers.com Senior Manager. Media Relations: Ken Spindler (414) 902-4469

E-mail: ken.spindler@brewers.com <u>Manager, Media Relations:</u> Zach Weber (414) 902-4470

E-mail: zach.weber@brewers.com

Translator/Media Relations Assistant:
Carlos Brizuela (414) 902-4594
E-mail: carlos.brizuela@brewers.com

Last Colorado Sweep

 at COL
 at MIL

 3-Game:
 Aug. 13-15, 2012
 April 6-8, 2015

 4-Game:
 Never
 Never

Last Milwaukee Sweep

at COL at MIL

3-Game: June 20-22, 2014 Aug. 22-24, 2016 4-Game: Never Never

All-Time vs. Milwaukee

An Thire van Thirudakee				
YEAR	HOME	ROAD	TOTAL	
1998	3-3	1-4	4-7	
1999	5-I	1-2	6-3	
2000	1-2	3-3	4-5	
2001	3-0	2-1	5-1	
2002	3-0	0-3	3-3	
2003	3-0	2-I	5-1	
2004	0-3	2-1	2-4	
2005	1-2	0-3	1-5	
2006	2-1	0-3	2-4	
2007	3-0	1-2	4-2	
2008	2-I	2-2	4-3	
2009	3-0	3-0	6-0	
2010	4-2	1-2	5-4	
2011	2-2	1-4	3-6	
2012	3-0	2-1	5-1	
2013	2-1	2-1	4-2	
2014	0-3	I-3	1-6	
2015	2-1	3-0	5-1	
2016	1-2	0-3	1-5	
2017	1-2	3-I	4-3	
Totals	44-26	30-40	74-66	

Long Streaks vs. Milwaukee

HOME WINNING: 9, Sept. 28, 2001-July 27, 2003 HOME LOSING: 4, June 20, 2014-June 19, 2015 ROAD WINNING: 4, 2x, last: June 29, 2014-April 8, 2015 ROAD LOSING: 6, 2x, last: June 9, 2009-April 5, 2010 OVERALL WINNING: 7, 2x, last: June 9, 2009-April 5, 2010 OVERALL LOSING: 6, 2x, last: June 20-28, 2014 MOST RUNS SCORED: 19, Aug. 8, 2007 MOST RUNS ALLOWED: 13, June 20, 2014 LONGEST GAME: 14 innings, May 20, 2011

TIMES COL SHUTOUT MIL: 5x, last: April 6, 2015

TIMES MIL SHUTOUT COL: 3x, last: Aug. 1, 2006

New York Mets



126th Street, Flushing, NY 11368

CITI FIELD

Opened: 2009 Capacity: 41,922

Media Relations Staff

Vice President, Media Relations:
Jay Horwitz (718) 565-4330
E-mail: jhorw@nymets.com
Executive Director. Communications:
Harold Kaufman (718) 559-3108
Email: hkaufman@nymets.com
Director. Media Relations:
Ethan Wilson (718) 803-4027
E-mail: ewils@nymets.com
Coordinator. Media Relations:

Mike Passanisi (718) 565-4322
E-mail: mpassanisi@nymets.com
Coordinator. Media Relations;

Melissa Strozza (718) 559-4331 E-mail: mstrozza@nymets.com

Assistant, Media Relations: E-mail: cguillen@nymets.com

All-Time vs. New York

YEAR	HOME	ROAD	TOTAL
1993	4-2	2-4	6-6
1994	2-1	3-0	5-I
1995	4-1	I-3	5-4
1996	5-I	2-4	7-5
1997	4-1	2-4	6-5
1998	1-2	2-4	3-6
1999	3-3	1-2	4-5
2000	1-2	2-4	3-6
2001	3-I	1-2	4-3
2002	1-2	2-1	3-3
2003	2-1	0-4	2-5
2004	1-2	0-3	1-5
2005	2-1	1-3	3-4
2006	0-3	1-2	1-5
2007	3-0	1-2	4-2
2008	3-3	0-3	3-6
2009	2-1	1-3	3-4
2010	2-1	1-2	3-3
2011	1-2	4-0	5-2
2012	1-2	4-0	5-2
2013	3-I	0-3	3-4
2014	3-I	0-3	3-4
2015	0-3	0-4	0-7
2016	3-0	3-I	6-I
2017	2-1	1-2	3-3
Totals	55-36	33-62	88-98

Last Colorado Sweep

 at COL
 at NYM

 3-Game:
 May 13-15, 2016
 May 30-June 1, 1994

 4-Game:
 Never
 Aug, 20-23, 2012

Last New York Sweep

 at COL
 at NYM

 3-Game:
 Aug. 21-23, 2015
 Sept. 8-10, 2014

 4-Game:
 Never
 Aug. 10-13, 2015

Long Streaks vs. New York

HOME WINNING: 5, Aug. 31, 2006-May 23, 2008
HOME LOSING: 4, May 4, 2014-Aug. 23, 2015
ROAD WINNING: 8, April 11, 2011-Aug. 23, 2012
ROAD LOSING: 10, 2x, Isar-Aug. 6, 2013-Aug. 13, 2015
OVERALL WINNING: 7, Aug. 20, 2012-April 18, 2013
OVERALL LOSING: 11, May 4, 2014-Aug. 23, 2015
MOST RUNS SCORED: 18, April 27, 2012
MOST RUNS SCORED: 18, April 27, 2012
MOST RUNS ALLOWED: 14, 4x, last: July 14, 2017
LONGEST GAME: 14 innings, April 26, 1995
TIMES COL SHUTOUT NYM: 5x, last: Aug. 23, 2012
TIMES NYM SHUTOUT COL: 18x, last: Aug. 23, 2012



Oakland Athletics



7000 Coliseum Way, Oakland. CA 94621

OAKLAND COLISEUM

Opened: 1968 Capacity: 48,592

Communications Staff

Director. Baseball Communications:
Fernando Alcalá (510) 563-2236
E-mail: falcala@athletics.com
Manager. Baseball Information:
Mike Selleck (510) 563-2233
E-mail: selleck@athletics.com
Manager. Baseball Communications:

Mark Ling (510) 746-4418
E-mail: mling@athletics.com
Coordinator. Baseball Communications:
Juan Dorado (510) 563-2287
E-mail: idorado@athletics.com

Long Streaks vs. Oakland

HOME WINNING: 4, July 17, 2000-June 20, 2006
HOME LOSING: 4, June 21, 2006-June 14, 2012
ROAD WINNING: 3, June 26-28, 2009
ROAD LOSING: 7, June 15, 1997-July 17, 2001
OVERALL WINNING: 3, 2x, last: June 26-28, 2009
OVERALL LOSING: 4, 2x, last: June 12, 2012-June 29, 2015
MOST RUNS SCORED: 18, July 18, 2000
MOST RUNS ALLOWED: 11, July 17, 2000
LONGEST GAME: 11 innings, June 21, 2006
TIMES COL SHUTOUT CAK: 2x, last: June 20, 2006
TIMES COL SHUTOUT COL: Never

ΛII	-Time	ve ()ald	and

YEAR	HOME	ROAD	TOTAL
1997	2-0	1-1	3-I
1998	2-I	0-0	2-1
1999	0-0	0-3	0-3
2000	2-I	0-0	2-1
2001	0-0	0-3	0-3
2006	2-I	0-0	2-1
2009	0-0	3-0	3-0
2012	0-3	0-0	0-3
2015	0-0	1-2	1-2
Totals	8-6	5-9	13-15

Last Colorado Sweep

 at COL
 at OAK

 3-Game:
 Never
 June 26-28, 2009

 4-Game:
 Never
 Never

Last Oakland Sweep

 at COL
 at OAK

 3-Game:
 June 12-14, 2012
 July 15-17, 2001

 4-Game:
 Never
 Never

Philadelphia Phillies



One Citizens Bank Way, Philadelphia, PA 19148

CITIZENS BANK PARK

Opened: 2004 Capacity: 43,651

Communications Staff

Director. Baseball Communications:
Greg Casterioto (215) 218-5297
E-mail: gasterioto@phillies.com
Coordinator. Baseball Communications:
Chris Ware (215) 218-5245
E-mail: cware@phillies.com
Assistant. Baseball Communications:
Kenny Ayres (215) 218-5142
E-mail: kayres@phillies.com
Assistant. Baseball Communications:
jim Hogan (215) 218-5248
E-mail: jingan@phillies.com
Comm. Rep. / Spanish Language Translator:
Diego Ettedgui (215) 218-5328

E-mail: dettedguì@phillies.com

Long Streaks vs. Philadelphia

HOME WINNING: 5, Aug. 28, 1999-Aug. 5, 2000 HOME LOSING: 5, May 28, 1993-Aug. 18, 1993 ROAD WINNING: 3, 5x, last: May 22-24, 2017 ROAD LOSING: 7, 2x, last: Aug. 5, 2009-May 18, 2011 OVERALL WINNING: 6, May 30, 1999-May 20, 2000 OVERALL LOSING: 7, May 3, 2002-Aug. 5, 2003 MOST RUNS SCORED: 12, 2x, last: April 18, 2014 MOST RUNS ALLOWED: 20, May 26, 2008 LONGEST GAME: 13 innings Aug. 23, 1993 TIMES COL SHUTOUT PHI: 5x, last: Sept. 12, 2007 TIMES PHI SHUTOUT COL: 8x, last: May 26, 2014

All-Time vs. Philadelphia

			•
YEAR	HOME	ROAD	TOTAL
1993	1-5	2-4	3-9
1994	0-3	2-1	2-4
1995	3-I	1-1	4-2
1996	4-2	2-4	6-6
1997	2-3	2-4	4-7
1998	1-2	4-2	5-4
1999	3-3	2-I	5-4
2000	2-I	4-2	6-3
2001	I-2	1-2	2-4
2002	3-0	0-3	3-3
2003	2-I	0-3	2-4
2004	2-2	3-I	5-3
2005	1-3	1-1	2-4
2006	1-2	2-2	3-4
2007	2-I	2-2	4-3
2008	0-2	0-3	0-5
2009	1-2	1-2	2-4
2010	2-I	0-4	2-3
2011	0-3	1-1	1-4
2012	1-2	1-5	2-7
2013	2-I	1-3	3-4
2014	2-1	1-2	3-3
2015	2-2	3-0	5-2
2016	2-2	0-3	2-5
2017	2-1	3-I	5-2
Totals	41-49	39-57	80-106

Last Colorado Sweep

at COL at PHI
3-Game: April 26-28, 2002 May 29-31, 2015
4-Game: June 13-16, 1996 Never

Last Philadelphia Sweep

 at COL
 at PHI

 3-Game:
 Aug. I-3, 2011
 Aug. I2-14, 2016

 4-Game:
 Never
 July 23-26, 2010



Pittsburgh Pirates



115 Federal Street, Pittsburgh, PA 15212

PNC PARK

Opened: 2001 Capacity: 38,747

Communications Staff

Director. Baseball Communications: Jim Trdinich (412) 325-4728 E-mail: jim.trdinich@pirates.com Director. Media Relations: Dan Hart (412) 325-4976 E-mail: dan.hart@pirates.com

Long Streaks vs. Pittsburgh

HOME WINNING: 7, July 17, 2008-June 21, 2009
HOME LOSING: 8, July 27, 2014-April 27, 2016
ROAD WINNING: 4, Aug. 25, 2000-May 4, 2001
ROAD LOSING: 7, Aug. 3, 2013-Aug. 29, 2015
OVERALL WINNING: 6, 2x, last: Aug. 8, 2000-May 4, 2001
OVERALL LOSING: 8, Sept. 21, 2015-May 20, 2016
MOST RUNS SCORED: 16, 2x, last: June 7, 2006
MOST RUNS ALLOWED: 15, 2x, last: May 11, 2004
LONGEST GAME: 14 innings, April 8, 2011
TIMES COL SHUTOUT PIT: 7x, last: Aug. 30, 2015
TIMES PIT SHUTOUT COL: 7x, last: April 29, 2011

All-Time vs. Pittsburgh

			0
YEAR 1993	HOME 4-2	ROAD 4-2	TOTAL 8-4
1994	1-2	i-ī	2-3
1995	5-I	3-3	8-4
1996	5-I	2-4	7-5
1997	3-2	1-5	4-7
1998	2-1	3-3	5-4
1999	0-3	2-4	2-7
2000	4-2	3-0	7-2
2001	1-2	1-2	2-4
2002	3-0	1-2	4-2
2003	1-2	2-4	3-6
2004	1-2	1-2	2-4
2005	1-2	2-5	3-7
2006	2-1	1-2	3-3
2007	1-3	3-0	4-3
2008 2009	4-0 5-1	1-2 1-2	5-2 6-3
2010	1-2	2-2	8-3 3-4
2010	1-2	3-I	4-3
2011	1-2	1-2	2-4
2013	3-0	1-2	4-2
2014	2-1	0-3	2-4
2015	0-4	1-2	I-6
2016	Ĭ-3	i-2	2-5
2017	2-1	1-2	3-3
Totals	54-42	42-59	96-101

Last Colorado Sweep

 at COL
 at PIT

 3-Game:
 Aug. 9-11, 2013
 July 16-18, 2007

 4-Game:
 July 17-20, 2008
 Never

Last Pittsburgh Sweep

 at COL
 at PIT

 3-Game:
 Aug. 30-Sept. 1, 1999
 July 18-20, 2014

 4-Game:
 Sept. 21-24, 2015
 Never

St. Louis Cardinals



Vice President, Communications

700 Clark Street, St. Louis, MO 63102

BUSCH STADIUM

Opened: 2006 Capacity: 44,494

Communications Staff

Ron Watermon (314) 345-9464
E-mail: vwatermon@cardinals.com
Director. Communications:
Brian Bartow (314) 345-9313
E-mail: bbartow@cardinals.com
Supervisor. Baseball Communications:
Michael Whitty (314) 345-9877
E-mail: mwhitty@cardinals.com
Coordinator. Baseball Information & Media Services:
Chris Tunno (314) 345-9781
E-mail: ctunno@cardinals.com

Long Streaks vs. St. Louis

HOME WINNING: 7, May 17, 1996-May 26, 1997
HOME LOSING: 4, 4x, last: May 30, 2007-May 6, 2008
ROAD WINNING: 4, 2x, last: June 5-8, 2009
ROAD LOSING: 5, 4x, last: May 18, 2016-July 26, 2017
OVERALL WINNING: 7, 2x, last: May 7, 2008-Sept. 25, 2009
OVERALL LOSING: 5, 2x, last: Sept. 30, 2010-May 27, 2011
MOST RUNS SCORED: 15, 2x, last: May 28, 2011
MOST RUNS ALLOWED: 15, 3x, last-April 8, 2003
LONGEST GAME: 15 innings, Sept. 19, 2013
TIMES COL SHUTOUT STL: 4x, last: May 26, 2017
TIMES STL SHUTOUT COL: 12x, last: May 27, 2017

All-Time vs. St. Louis

YEAR	HOME	ROAD	TOTAL
1993	2-4	3-3	5-7
1994	5-I	3-3	8-4
1995	2-4	3-3	5-7
1996	6-0	2-4	8-4
1997	4-2	3-2	7-4
1998	2-4	1-2	3-6
1999	0-3	4-2	4-5
2000	3-I	2-2	5-3
2001	5-I	1-2	6-3
2002	0-3	2-1	2-4
2003	2-1	2-1	4-2
2004	0-3	1-2	1-5
2005	2-2	2-2	4-4
2006	1-2	1-5	2-7
2007	2-2	1-2	3-4
2008	4-4	2-4	6-8
2009	2-1	4-0	6-I
2010	3-0	0-4	3-4
2011	1-2	1-2	2-4
2012	1-2	1-3	2-5
2013	2-2	1-2	3-4
2014	1-2	0-3	1-5
2015	2-1	1-3	3-4
2016	1-2	1-2	2-4
2017	2-1	0-3	2-4
Totals	53-48	41-60	94-108

Last Colorado Sweep

 at COL
 at STL

 3-Game:
 July 6-8, 2010
 Never

 4-Game:
 July 14-17, 1994
 June 5-8, 2009

Last St. Louis Sweep

 at COL
 at STL

 3-Game:
 Sept. 24-26, 2004
 July 24-26, 2017

 4-Game:
 Never
 Sept. 30-Oct. 3, 2010



San Diego Padres

YEAR



100 Park Boulevard, San Diego, CA 92101

PETCO PARK

Opened: 2004 Capacity: 40,209

Communications Staff

Director, Communications: Craig Hughner (619) 795-5261 E-mail: swilson@padres.com Manager, Media Relations: Darren Feeney (619) 795-5293 E-mail: dfeeney@padres.com Manager, Communications:
Danny Sanchez (619) 795-5136
E-mail: dsanchez@padres.com Coordinator, Media Relations: J.P. Nolan (619) 795-5302 E-mail: jnolan@padres.com Coordinator, Communications: Vanessa Dominguez (619) 795-5258 E-mail: vdominguez@padres.com

Long Streaks vs. San Diego

HOME WINNING: 6, Sept. 27, 2001-July 6, 2002 HOME LOSING: 5, April 6, 2001-June 26, 2001 ROAD WINNING: 5, Sept. 12, 2000-April 19, 2001 ROAD LOSING: 6, 3x, last: Sept. 24, 2014-July 18, 2015 OVERALL WINNING: 7, June 3-Sept. 16, 2017 OVERALL LOSING: 7, 2x, last: May 1-Aug. 15, 2015 MOST RUNS SCORED: 20, Sept. 20, 2005 MOST RUNS ALLOWED: 16, 3x, last: April 9, 2016 LONGEST GAME: 22 innings, April 17, 2008 TIMES COL SHUTOUT SD: 24x, last: Sept. 16, 2017 TIMES SD SHUTOUT COL: 20x, last: Sept. 23, 2017



All-Time vs. San Diego

ROAD

TOTAL

HOME

2005 4-5 7-11 6-4 6-4 5-4 5-4 4-5 5-4 4-5 2006 10-9 11-8 2007 2008 9-9 2009 5-4 7-2 10-8 5-4 3-6 5-4 12-6 2010 6-3 2011 2012 8-10 5-4 3-7 7-3 12-7 2013 2014 7-2 10-9 5-5 6-3 2-7 7-12 10-9 2015 4-6 2016 2017 6-3 12-7 116-90 101-109 217-199 Totals

Last San Diego Sweep

at COL at SD May 1-3, 2015 Sept. 19-21, 2011 3-Game 4-Game: Never June 25-28, 1999

Last Colorado Sweep

at COL at SD July 17-19, 2017 3-Game: April 12-14, 2013 4-Game: July 11-14, 1996 Never

San Francisco Giants



24 Willie Mays Plaza, San Francisco, CA 94107

AT&T PARK

Opened: 2000 Capacity: 41,915

Media Relations Staff

Senior Director, Broadcast Communications & Media Operations: Maria Jacinto (415) 972-2447 Email: mjacinto@sfgiants.com

Senior Director, Media Relations: Matt Chisholm (415) 972-2441 E-mail: mchisholm@sfgiants.com

Senior Manager, Hispanic Communications & Marketing:

Erwin Higueros (415) 972-2442 E-mail: ehigueros@sfgiants.com

Manager, Media Relations: Liam Connolly (415) 972-2448 E-mail: lconnolly@sfgiants.com

Coordinator, Media Relations: Megan Brown (415) 972-2440

E-mail: mbrown@sfgiants.com

Last Colorado Sweep

at SF 3-Game: April 21-23, 2017 April 13-15, 2015 4-Game: June 15-18, 2017 Never

Last San Francisco Sweep

Aug. 3-5, 2012 April 8-10, 2013 3-Game: 4-Game: Sept. 15-18, 2011 Sept. 17-20, 2012

All-Time vs. San Francisco

YEAR	HOME	ROAD	TOTAL
1993	1-6	2-4	3-10
1994	1-2	2-5	3-7
1995	5-2	3-3	8-5
1996	4-2	1-6	5-8
1997	3-3	1-5	4-8
1998	4-2	3-3	7-5
1999	3-3	1-6	4-9
2000	6-I	0-6	6-7
2001	5-4	4-6	9-10
2002	4-6	4-5	8-11
2003	6-3	1-9	7-12
2004	4-6	4-5	8-11
2005	4-5	3-6	7-11
2006	6-3	4-5	10-8
2007	5-4	5-4	10-8
2008	5-4	6-3	11-7
2009	6-3	2-7	8-10
2010	5-4	4-5	9-9
2011	3-6	2-7	5-13
2012	2-7	2-7	4-14
2013	7-3	3-7	9-10
2014	5-4	5-5	10-9
2015	5-5	6-3	11-8
2016	5-4	4-6	9-10
2017	9-1	3-6	12-7
Totals	113-93	74-134	187-227

Long Streaks vs. San Francisco

HOME WINNING: 10, Sept. 7 2016-Sept. 5, 2017 HOME LOSING: 7, May 11, 1993-June 25, 1994 ROAD WINNING: 4, 2x, last: April 13-June 26, 2015 ROAD LOSING: 13, April 23, 1999-May 24, 2001 OVERALL WINNING: 9, April 15-June 18, 2017 OVERALL VININING. 7,7pin 13-jane 18,5277 OVERALL LOSING: 10, Sept. 11, 2012-May 16, 2013 MOST RUNS SCORED: 20, Sept. 18, 2006 MOST RUNS ALLOWED: 18, July 2, 2002 LONGEST GAME: 15 innings, July 4, 2010
TIMES COL SHUTOUT SF: 16x, last: April 23, 2017
TIMES SF SHUTOUT COL: 25x, last: Sept. 20, 2017



Seattle Mariners



1250 First Avenue South, Seattle, WA 98134

SAFECO FIELD

Opened: 1999 Capacity: 47,715

Communications Staff

Senior Vice President, Marketing & Communications:

Kevin Martinez (206) 346-4426 E-mail: kmartinez@mariners.com

Vice President, Communications: Tim Hevly (206) 346-4402

E-mail: thevly@mariners.com

<u>Director, Public Information:</u>
Rebecca Hale (206) 346-4360

E-mail: rhale@mariners.com

Senior Manager, Baseball Information:

Kelly Munro (206) 346-4401 E-mail: kmunro@mariners.com

Coordinator, Baseball Information;
Ryan Hueter (206) 346-4403
E-mail: rhueter@mariners.com

Last Seattle Sweep

at COL3-Game: May 18-20, 2012
4-Game: Never

at SEA Never Never

All-Time vs. Seattle

YEAR	HOME	ROAD	TOTAL
1997	2-0	0-2	2-2
1998	0-0	1-2	1-2
1999	1-2	0-0	1-2
2000	0-0	1-2	1-2
2001	1-2	0-0	1-2
2002	0-0	1-2	1-2
2006	0-0	2-I	2-1
2009	3-0	0-0	3-0
2012	0-3	0-0	0-3
2015	1-2	2-I	3-3
2017	0-2	1-1	1-3
Totals	8-11	8-11	16-22

Long Streaks vs. Seattle

HOME WINNING: 3, June 12-14, 2009
HOME LOSING: 5, May 18, 2012-Aug. 4, 2015
ROAD WINNING: 2, 2x, last: July 2, 2006-Sept. 11, 2015
ROAD LOSING: 4, July 1, 1998-June 6, 2000
OVERALL WINNING: 4, July 2, 2006-June 14, 2009
OVERALL LOSING: 5, May 18, 2012-Aug. 4, 2015
MOST RUNS SCORED: 16, June 9, 1999
MOST RUNS ALLOWED: 12, June 12, 1997
LONGEST GAME: 11 innings, 2x, last: Aug. 5, 2015
TIMES COL SHUTOUT SEA: 1x, June 30, 2006
TIMES SEA SHUTOUT COL: 2x, last: May 31, 2017

Last Colorado Sweep

 at COL
 at SEA

 3-Game:
 6/12-14/09
 Never

 4-Game:
 Never
 Never

Texas Rangers



1000 Ballpark Way, Arlington, TX 76011

GLOBE LIFE PARK

Opened: 1994 Capacity: 48,114

Communications Staff

Executive Vice President, Communications: John Blake (817) 273-5208 E-mail: jblake@texasrangers.com Senior Director, Media Relations:

Rich Rice (817) 273-5204
E-mail: rrice@texasrangers.com

Manager, Media Relations:

Brian SanFilippo (817) 436-5909 E-mail: bsanfilippo@texasrangers.com

Coordinator, Communications;
Kate Munson (817) 273-5241
E-mail: kmunson@texasrangers.com

Long Streaks vs. Texas

HOME WINNING: 5, June 24, 2006-July 20, 2015
HOME LOSING: 4, July 21, 2015-Aug. 9, 2016
ROAD WINNING: 2, June 12, 1999-June 13, 1999
ROAD LOSING: 3, July 2, 1997-June 11, 1999
OVERALL WINNING: 5, June 12, 1999-June 11, 2000
OVERALL WINNING: 5, July 21, 2015-Aug. 10, 2016
MOST RUNS SCORED: 12, 3x, last: Aug. 11, 2016
MOST RUNS ALLOWED: 10, 3x, last: July 22, 2015
LONGEST GAME: 12 innings, June 9, 2000
TIMES COL SHUTOUT TEX: 1x, last: June 25, 2006
TIMES TEX SHUTOUT COL: 2x, last: July 21, 2015

All-Time vs. Texas

YEAR	HOME	ROAD	TOTAL
1997	1-1	0-2	1-3
1998	1-2	0-0	1-2
1999	0-0	2-1	2-1
2000	3-0	0-0	3-0
2001	0-0	1-2	1-2
2006	2-1	0-0	2-1
2012	0-0	1-2	1-2
2014	2-0	1-1	3-1
2015	1-2	0-0	1-2
2016	0-2	1-1	1-3
Totals	10-8	6-9	16-17

Last Colorado Sweep

 at COL
 at TEX

 3-Game:
 June 9-11,2000
 Never

 4-Game:
 Never
 Never

Last Texas Sweep

 at COL
 at TEX

 3-Game:
 Never
 Never

 4-Game:
 Never
 Never



Washington Nationals



1500 South Capitol Street SE, Washington, DC 20003

NATIONALS PARK

Opened: 2008 Capacity: 41,339

Communications Staff

Vice President, Communications:
 Jennifer Giglio (202) 640-7707
 E-mail: jennifer.giglio@nationals.com
 Executive Director. Communications:
 Elizabeth Alexander (202) 640-7710
 E-mail: elizabeth.alexander@nationals.com
 Director. Communications:
 Kyle Brostowitz (202) 640-7439
 E-mail: kyle.brostowitz@nationals.com
 Manager. Communications:

Carly Rolfe (202) 640-7439 E-mail: carly.rolfe@nationals.com

Coordinator, Communications:

Christopher Browne (202) 640-7702 E-mail: christopher.browne@nationals.com

Long Streaks vs. Washington/Montreal

HOME WINNING: 7, 3x, last: Sept. 7, 2006-Aug. 26, 2007
HOME LOSING: 4, 3x, last: June 12, 2013-July 22, 2014
ROAD WINNING: 6, Aug. 15, 2008-Aug. 20, 2009
ROAD LOSING: 5, April 18, 1993-May 27, 1994
OVERALL WINNING: 9, Aug. 15, 2008-Aug. 20, 2009
OVERALL WINNING: 7, April 18-Sept. 8, 1993
MOST RUNS SCORED: 16, May 3, 2000
MOST RUNS ALLOWED: 21, April 28, 1996
LONGEST GAME: 13 innings, April 27, 1996
TIMES COL SHUTOUT WAS/MTL: 5x, last: April 22, 2010
TIMES WAS/MTL SHUTOUT COL: 7x, last: July 10, 2011

All-Time vs. Washington/Montreal

		_	
YEAR	HOME	ROAD	TOTAL
1993	2-4	1-5	3-9
1994	3-0	1-2	4-2
1995	4-0	3-I	7-I
1996	2-4	1-5	3-9
1997	3-3	4-1	7-4
1998	3-0	4-2	7-2
1999	4-2	2-1	6-3
2000	3-0	4-2	7-2
2001	1-2	2-2	3-4
2002	2-1	2-1	4-2
2003	2-2	1-2	3-4
2004	1-2	1-2	2-4
2005	0-3	2-1	2-4
2006	4-0	4-0	8-0
2007	3-0	I-3	4-3
2008	1-3	3-0	4-3
2009	3-0	3-0	6-0
2010	3-I	2-2	5-4
2011	2-2	2-1	4-3
2012	2-2	2-1	4-3
2013	1-2	2-2	3-4
2014	1-2	0-3	1-5
2015	1-2	2-1	3-3
2016	2-1	2-1	4-2
2017	1-3	2-1	3-4
Totals	54-41	53-42	107-83

Last Colorado Sweep

 at COL
 at WAS

 3-Game:
 July 6-8, 2009
 Aug. 18-20, 2009


 4-Game:
 Sept. 7-10, 2006
 June 12-15, 2006

Last Washington/Montreal Sweep

at COL at WAS
Aug. 12-14, 2005 | une 30-july 2, 2014

3-Game: Aug. 12-14, 2005 June 30-July 4-Game: Never Never





Minor League Affiliates



ALBUQUERQUE ISOTOPES (TRIPLE-A)

Pacific Coast League - Triple-A

Isotopes Park (1969; Renovation in 2003)

1601 Avenida Cesar Chavez Southeast, Albuquerque, N.M. 87106

(505) 924-2255 ◆ www.abqisotopes.com

Vice President/GM: John Traub ◆ PR contact: Kevin Collins ◆ Affiliate since 2015



HARTFORD YARD GOATS (DOUBLE-A)

Eastern League - Double-A

Dunkin' Donuts Park (2016)

1214 Main Street, Hartford, Conn. 06103

(860) 224-8383 ◆ www.yardgoatsbaseball.com

GM: Tim Restall ◆ PR contact: Jeff Dooley ◆ Affiliate since 2016



LANCASTER JETHAWKS (HIGH-A)

California League - High-A

The Hangar (1996)

45116 Valley Central Way, Lancaster, Calif. 93536

(661) 726-5400 ◆ www.jethawks.com

Executive VP: Tom Backemeyer ◆ PR contact: Jason Schwartz ◆ Affiliate since 2017



ASHEVILLE TOURISTS (LOW-A)

South Atlantic League - Low-A

McCormick Field (1992)

30 Buchanan Place, Asheville, N.C. 28801

(828) 258-0428 ◆ (828) 258-0320 fax ◆ www.theashevilletourists.com

GM: Larry Hawkins ◆ PR contact: Doug Maurer ◆ Affiliate since 1994



BOISE HAWKS (SHORT-SEASON)

Northwest League - Short Season-A

Memorial Stadium (1989)

5600 Glenwood Road, Boise, Idaho 83714

(208) 322-5000 ◆ (208) 322-6846 fax ◆ www.boisehawks.com

GM: Bob Flannery ◆ PR contact: Joe Kelly ◆ Affiliate since 2015



GRAND JUNCTION ROCKIES (ROOKIE LEVEL)

Pioneer League - Rookie Level

Suplizio Field (1949; Renovation in 2012)

1315 North Avenue, Grand Junction, Colo. 81501

(970) 255-7625 ♦ (970) 241-2374 fax ♦ www.gjrockies.com

President: Joe Kubly ◆ Affiliate since 2001 - Grand Junction since 2012



DOMINICAN SUMMER LEAGUE ROCKIES | & 2

ROOKIE LEVEL

Dominican Summer League - Rookie Level

Complejo Las Americas - Calle Prolongacion Caracol Boca Chica, Dominican Republic ◆ Affiliate since 2000 (added a second team in 2018) (809) 696-3324

DOUG MILLION AWARD Awarded annually to the most outstanding MiLB performer								
1992	John Burke	RHP	2001	Ryan Kibler	RHP	2010	Matt Reynolds	LHP
1993	Quinton McCracken	OF	2002	Brad Hawpe	IB	2011	Edwar Ćabrera	LHP
1994	Juan Acevedo	RHP	2003	Chin-hui Tsao	RHP	2012	Corey Dickerson	OF
1995	Derrick Gibson	OF	2004	Jeff Francis	LHP	2013	Eddie Butler	RHP
1996	Neifi Perez	INF	2005	Jim Miller	RHP	2014	Correlle Prime	IB
1997	Todd Helton	IB	2006	Franklin Morales	LHP	2015	Antonio Senzatela	RHP
1998	Mike Kusiewicz	LHP	2007	Brandon Hynick	RHP	2016	Brian Mundell	IB
1999	Josh Kalinowski	RHP	2008	Jhoulys Chacin	RHP			
2000	Juan Pierre	OF	2009	Christian Friedrich	LHP	l		

Colorado Rockies Player Development

Senior Director - Player Development	Zach Wilson
Coordinator - Minor League Operations	
Coordinator - Minor League Video/Assistant, Baseball Operations	leff Nelson
Director - Pitching Operations	Mark Wiley
Pitching Coordinator	Doug Linton
Pitching Coordinator	Darryl Scott
Director - Pitching Operations	Mark Strittmatter
Hitting Coordinator	Darin Everson
Outfield and Baserunning Coordinator	
Mental Skills Coordinator	
Rehabilitation Coordinator	Scott Murayama
Assistant Rehabilitation Coordinator	Andy Stover
Physical Performance Coordinator	Trevor Swartz
Supervisor - Cultural Development	
Cultural Development Coordinator	
Equipment Manager	



Doug LintonPitching Coordinator

Doug Linton enters his sixth season as the Rockies pitching coordinator and his 13th in the Rockies' Minor League system as a pitching coach ... he previously served as the Rockies roving pitching coordinator in 2012 ... prior to that he spent two seasons as the Triple-A Colorado Springs pitching coach and a season as the pitching coach for High-A Modesto ... he began his coaching career with the Rockies as the pitching coach for the Short-Season Tri-City Dust Devils in the Northwest League in 2006 and 2007 ... the right-handed pitcher played seven seasons in the Majors with Toronto (1992-93, 2003), California (1993), New York-NL

(1994), Kansas City (1995-96) and Baltimore (1999) ... he owns a lifetime record of 17-20 with a 5.78 ERA in 112 games (35 starts) ... Linton made his Major League debut on Aug. 3, 1992 at Boston, pitching 3.2 innings of relief ... he was selected by Toronto in the 43rd round of the 1986 First-Year Player Draft ... Linton attended the University of California at Irvine ... he and his wife, Lisa, have three children, Ryan, Austin and Carter, and reside in Surprise, Ariz.



Darryl ScottPitching Coordinator

Darryl Scott begins his second season as a Rockies pitching coordinator ... he previously served two seasons as pitching coach for Triple-A Albuquerque after serving in the same role the previous two seasons at Double-A Tulsa ... was High-A Modesto's pitching coach from 2011-12 ... Scott's first year in the organization was 2009 as the pitching coach for Short-Season Tri-City ... he moved into coaching in 2009 after an 11-year professional playing career ... played in the Rockies organization in 1995 and 2000, both with Triple-A Colorado Springs ... was a part of the 1995 Pacific Coast League Championship Sky Sox team ... originally signed

with the California Angels in 1990 as an undrafted free agent ... made his Major League debut May 31, 1993 with the Angels against the eventual World Series champion Toronto Blue Jays, tossing a scoreless inning ... spent time with six organizations over his 11-year career: the Angels, Rockies, Indians, Phillies, Expos and Diamondbacks ... also spent time playing professionally in Japan and Venezuela ... he and his wife Liz have three boys, Casey, Ryan and Christopher ... Scott played college baseball at Loyola Marymount University, earning a degree in psychology.



Mark Strittmatter Catching Coordinator

Mark Strittmatter enters his sixth season as the Rockies catching coordinator after spending the 2011-12 seasons as a Major League coach for the Pittsburgh Pirates ... was a member of National League All-Star coaching staff led by Clint Hurdle at Yankee Stadium in 2008 ... before the Pirates, spent eight years (2003-2010) as the bullpen catcher for the Rockies ... was the Rockies Major League catching coach 2008-09 ... the former catcher spent almost his entire nine-year playing career in the Rockies Minor League system from 1992 until halfway through the 2000 season ... finished off the last few months of his career with San

Diego's Triple-A affiliate ... Strittmatter appeared in four games for the Rockies in 1998 and went hitless in four at-bats as a September call-up, making his Major League debut as the starting catcher on Sept. 3, 1998 at County Stadium in Milwaukee ... Strittmatter and his wife, Katie, have two children, son Sean and daughter Emily.





Darin EversonHitting Coordinator

Darin Everson enters his 21st year in professional baseball, his sixth with Colorado ... begins his first season as the Rockies hitting coordinator, after spending the 2017 season as the hitting coach for Triple-A Albuquerque ... spent the previous two seasons as the manager for Double-A Hartford and New Britain after serving as Double-A Tulsa's hitting coach from 2013-14 ... prior to joining the Rockies, he was the manager and director of baseball operations for the Washington Wild Things of the independent Frontier League (2010-11) ... Everson was part of the Florida Marlins organization for four years, serving most recently as field manager with the Greensboro Grasshoppers of the Low-A South Atlantic League during the 2009 season ... in 2007

and 2008, he served as field manager of the Short-Season Jamestown Jammers ... he first joined the Marlins organization as the hitting coach for the High-A Jupiter Hammerheads in 2006 ... prior to his professional coaching career, Everson served as an associate scout for the Baltimore Orioles 2003-04 ... Everson played catcher/first base in Minor League baseball for seven years with the Montreal Expos, Pittsburgh Pirates and Boston Red Sox, as well as in the Frontier League and Northern League ... Darin and his wife, Teri, have three children, Jared, Taylor and Taryn.



Anthony SandersOutfield and Baserunning Coordinator

Anthony Sanders enters his first season as the Rockies outfield and baserunning coordinator ... was previously the supervisor of High-A development for two seasons (2016-17), after serving three seasons as the manager for the Rookie Level Grand Junction Rockies (2013-15) ... he was named the Pioneer League Manager of the Year following the 2014 season after guiding the Rockies to a 43-33 overall record ... during the 2015 offseason, was a member of the silver medal-winning Team USA Premier 12 coaching staff led by Manager Willie Randolph ... began his career with the Rockies as the hitting coach at Short-Season Tri-City from 2007-12 ... the former Major

League outfielder was drafted by the Toronto Blue Jays in the seventh round of the 1992 First-year Player Draft and played three seasons in the Major Leagues with Toronto (1999) and Seattle (2000-01) ... he appeared in 13 Major League contests, batting .240 (6-for-25) with four RBI ... the Tucson, Ariz. native had an extensive Minor League background, playing parts of 14 seasons in the Minors, including one with Triple-A Colorado Springs in 2004 ... also won a gold medal with Team USA in the 2000 Summer Olympics in Sydney, Australia ... received his master's degree in business management ... Sanders and his wife, Claudia, have three children, Logan, Marcus and Troy, and reside in Tucson, Ariz.

Minor League Staff



Doug Chadwick Mental Skills Coordinator



Ricky Dominguez Equipment Manager



Scott Murayama Rehabilitation Coordinator



Josh Rosenthal Supervisor, Cultural Development



Andy Stover Assistant Rehabilitation Coordinator



Trevor Swartz Physical Performance Coordinator

Medical Staff



Mickey Clarizio Boise



John Duff Grand Junction



Andri Guevara Dominican Republic



Josh Guterman Lancaster



Hoshito Mizutani Hartford



Frank Ovalles Dominican Republic



Heath Townsend Albuquerque

Not Pictured: Kelsey Branstetter (Asheville)



Colorado Rockies Scouting Department

Vice President - Scouting	Bill Schmidt
Vice President - International Scouting & Development	Rolando Fernandez
Assistant General Manager - Player Personnel	Jon Weil
Senior Director - Scouting Operations	Marc Gustafson
Assistant Director - Scouting	Damon lannelli
Assistant Director - Scouting Operations	Sterling Monfort
Coordinator - Scouting Research/Staff Counsel	Matt Obernauer
Advance Scout	Joe Little
Advance Scout	Chris Warren
Special Assistant to the General Manager	Danny Montgomery
Special Assistant - Player Personnel	, , ,

MAJOR LEAGUE AND PROFESSIONAL SCOUTS



Doug Bernier Colorado



John Corbin Georgia



Ty Coslow Kentucky



Steve Fleming Virginia



Will George Delaware



Mark Germann Colorado



Jack Gillis Florida



Joe Housey Florida



Mike Paul Arizona

AMATEUR SCOUTS



Mike Ericson National Crosschecker Arizona

Rick Mathews

Special Assistant



Damon lannelli Assistant Director - Scouting Mississippi



Sterling Monfort Assistant Director -Scouting Operations



Jay Matthews National Crosschecker North Carolina

PART-TIME AMATEUR SCOUTS

Norm DeBriyn Arkansas Dave McQueen

Louisiana

Greg Pullia Massachusetts

HERB HIPPAUF SCOUTING AWARD

Herb Hippauf joined the Rockies in 1992, helping the club prepare for the Expansion Draft, then served as a national crosschecker until his untimely death in 1995. Each year in Hippauf's memory, the Rockies Scouting Department honors an individual that exemplifies loyalty, dedication, honesty and is committed to doing what is in the best interest of the Colorado Rockies.

	D D:
1995	Penny Biever
1996	Jeff Schugel
1997	Jay Darnell
1998	Bruce Andrew
1999	Robyn Lynch
2000	Pat Daugherty
2001	Danny Montgomery
2002	Dave Holliday
2003	Coley Brannon
2004	Bert Holt
2005	Rolando Fernandez
2006	Ty Coslow
2007	Jack Gillis
2008	Kasey McKeon
2009	Dave Snow
2010	Zach Wilson
2011	Mike Garlatti
2012	Jon Weil
2013	Jay Matthews
2014	Gary Wilson
2015	Rick Mathews
2016	John Cedarburg

Mike Ericson

2017



AREA SCOUTING SUPERVISORS



Scott Alves Arizona, El Paso, Las Vegas, New Mexico, Utah



Brett Baldwin Illinois, Iowa, Kansas, Minnesota, Missouri, Nebraska, North Dakota, South Dakota, Wisconsin



Julio Campos Puerto Rico, Dominican Republic



John Cedarburg Central and South Florida



Scott Corman Indiana, Kentucky, Eastern Illinois, Tennessee



Jordan Czarniecki North Carolina, South Carolina, Virginia



Jeff Edwards South Texas, Southwest Louisiana



Sean Gamble Georgia, Northern Florida



Mike Garlatti Maine, New Hampshire, Vermont, Massachusetts, Connecticut, Delaware, Rhode Island, Eastern New York, New Jersey, Maryland, Washington D.C.



Matt Hattabaugh Southern and Central California, Hawaii



Darin Holcomb Northern California, Northern Nevada



Jon Lukens Southern California



Matt Pignataro Idaho, Montana, Oregon, Washington, Western Canada



Jesse Retzlaff Arkansas, Oklahoma, North Texas



Rafael Reyes Puerto Rico, South Florida



Ed Santa Eastern Canada, Michigan, Ohio, Western Pennsylvania, West Virginia



Zack Zulli Alabama, Mississippi, Florida Panhandle, New Orleans

INTERNATIONAL SCOUTS



Martin Cabrera Dominican Republic



Rogers Figueroa Colombia



Enmanuel Frias
Dominican Scouting/
Development
Operations Assistant



Arnaldo Gomez
Dominican Scouting/
Operations Coordinator



Carlos Gomez Venezuela



Raul Gomez International



Orlando Medina Supervisor, Latin America



Alving Mejias International, Mexico



Frank Roa Dominican Republic



Yull Silano Supervisor, Venezuela



Jossher Suarez Venezuela



Rockies 2017 First-Year Amateur Draft Selections

Name	Pos	B/T	Ht	Wt	DOB	Round	Pick#	Signed
Ryan Vilade	SS	R/R	6' 2"	194	02/18/1999	2	48	06/21/2017
Tommy Doyle	RHP	R/R	6' 6"	235	05/01/1996	CBB	70	06/21/2017
Will Gaddis	RHP	R/R	6' 1"	185	03/12/1996	3	86	06/21/2017
Pearson McMahan	RHP	L/R	6' 2"	190	07/01/1996	4	116	06/21/2017
Nick Kennedy	LHP	R/L	6' 1"	200	06/20/1996	5	146	06/21/2017
Chad Spanberger	IB	L/R	6' 3"	235	11/01/1995	6	176	06/21/2017
Lucas Gilbreath	LHP	L/L	6' 1"	185	03/05/1996	7	206	06/18/2017
Bret Boswell	2B	L/R	6' I"	180	10/04/1994	8	236	06/21/2017
Sean Bouchard	IB	R/R	6' 3"	215	05/16/1996	9	266	06/21/2017
Austin Bernard	C	S/R	5' 10"	195	03/14/1996	10	296	06/21/2017
Hunter Williams	LHP	L/L	6' 1"	220	02/07/1996	11	326	06/18/2017
Matt McLaughlin	SS	R/R	6' 1"	185	02/02/1996	12	356	06/21/2017
Shameko Smith	RHP	R/R	6' 1"	190	06/04/1997	13	386	06/18/2017
Nic Motley	С	R/R	6' 3"	210	08/01/1996	14	416	06/18/2017
Colton Hathcock	RHP	R/R	6' 2"	185	11/02/1995	15	446	06/18/2017
Alan Trejo	SS	R/R	6' 2"	185	05/30/1996	16	476	06/18/2017
Jeff Bohling	3B	S/R	5' 10"	190	05/04/1994	17	506	06/18/2017
Garrett Schilling	RHP	R/R	6' 2"	185	10/25/1995	18	536	06/21/2017
Joey Bartosic	CF	R/R	6' 0"	190	07/29/1994	19	566	06/18/2017
Casey Golden	RF	R/R	6' 2"	185	09/01/1994	20	596	06/18/2017
Nate Harris	RHP	R/R	6' 0"	190	09/07/1994	21	626	06/21/2017
Daniel Jipping	OF	R/R	6' 2"	232	04/10/1996	22	656	06/21/2017
Danny Edgeworth	3B	L/R	6' 3"	210	07/26/1995	23	686	06/21/2017
Jesse Lepore	RHP	R/R	6' 4"	210	06/15/1996	24	716	06/21/2017
Derrik Watson	RHP	R/R	6' 2"	175	08/21/1994	25	746	06/18/2017
Aubrey McCarty	RF	S/S	6' 3"	205	01/24/1995	26	776	06/21/2017
Brandon Lambright	RHP	L/R	6' 3"	205	08/26/1994	27	806	06/18/2017
Brett Stephens	LF	L/R	6' 0"	190	03/18/1995	28	836	06/19/2017
Todd Czinege	2B	R/R	6' 2"	204	07/28/1994	29	866	06/18/2017
Jeff Moberg	2B	R/R	5' 9"	170	07/18/1994	30	896	06/18/2017
Reagan Biechler	LHP	L/L	6' 1"	195	11/09/1994	31	926	06/18/2017
Moises Ceja	RHP	R/R	6' 0"	175	08/17/1995	32	956	06/21/2017
Alec Byrd	LHP	L/L	6' 3"	175	03/31/1995	33	986	Unsigned
Hayden Roberts	RHP	R/R	6' 0"	187	08/22/1995	34	1016	06/18/2017
James Notary	RHP	R/R	6' 3"	205	02/04/1999	35	1046	Unsigned
Michael Agis	RHP	R/R	5' 11"	190	09/06/1994	36	1076	06/18/2017
Tyler Hardman	3B	R/R	6' 3"	205	01/27/1999	37	1106	Unsigned
Drake Davis	RHP	R/R	6' 1"	180	10/10/1998	38	1136	Unsigned
Colin Hall	CF	L/R	5' 11"	175	09/15/1998	39	1166	Unsigned
J.T. Stanley	C	R/R	5' 9"	175	08/19/1998	40	1196	Unsigned

MAJOR LEAGUE RULE 5 DRAFT

l	DRAFT	ED BY ROCKIES		DRAFTED	FROM ROCKIE	S
l	Player, Position	Triple-A Club	Year	Player, Position	Organization	Year
ı	Marc Pisciotta, RHP	Buffalo (Pirates)	1993	Jeff Huson, INF	Seattle Mariners	1997
ı	Kevin Logsdon, LHP	Charlotte (Indians)	1994	Matt Roney, RHP	Pittsburgh Pirates	2002
ı	*Victor Hall, CF	Tucson (D'Backs)	2002	Michael Bumatay, LHP	Detroit Tigers	2003
ı	Matt White, LHP	Buffalo (Indians)	2003	Steven Register, RHP	New York Mets	2007
ı	Luis Gonzalez, INF	Buffalo (Indians)	2003	Everth Cabrera, INF	San Diego Padres	2008
ı	Matt Merricks, LHP	Las Vegas (Dodgers)	2004	David Patton, RHP	Cincinnati Reds	2008
ı	^Luis E. Gonzalez, LHP	Las Vegas (Dodgers)	2005	Coty Woods, RHP	Texas Rangers	2012
ı	Danny Rosenbaum, LHP	Syracuse (Nationals)	2012	Russell Wilson, INF	Texas Rangers	2013
ı	Tommy Kahnle, RHP	Scranton/WB (Yankees)	2013	Taylor Featherston, INF	Chicago Cubs	2014
ı	+Mark Canha, IB	New Orleans (Marlins)	2014	Josh Rutledge, INF	Boston Red Sox	2016
	** Luis Perdomo, RHP	Memphis (Cardinals)	2015	Julian Fernandez, RHP	San Francisco Giants	2017

- * Traded to Houston to acquire RHP Nelson Cruz ^ Traded to Seattle in exchange for cash considerations # Traded to Texas in exchange for cash considerations

- + Traded to Oakland to acquire RHP Austin House ** Traded to San Diego in exchange for cash considerations

			OUT OF THE YEAR for scouting excellence	AWA	RD
1992	Al Hargesheimer	2001	Mike Ericson	2010	Orlando Medina
1993	Frank Mattox	2002	John Cedarburg	2011	Chris Forbes
1994	Pat Jones	2003	Terry Wetzel	2012	Damon lannelli
1995	Mike Garlatti	2004	Mike Berger	2013	Alan Matthews
1996	Dar Cox	2005	Jay Matthews	2014	Jon Lukens
1997	Ty Coslow	2006	Gary Wilson	2015	Mike Paul
1998	Jorge de Posada	2007	Francisco Cartaya	2016	Matt Hattabaugh
1999	Ed Santa	2008	Scott Corman	2017	Jordan Czarniecki
2000	Damon lannelli	2009	Chris Warren		

ALL-TIME FIRST SELECTIONS - First-Year Player Draft

<u>Year</u>	Player (Pick)	Pos.	School
1992	John Burke (27)	RHP	University of Florida
1993	Jamey Wright (28)	RHP	Westmoore HS (OK)
1994	Doug Million (7)	LHP	Sarasota HS (FL)
1995	Todd Helton (8)	IB	University of Tennessee
1996	Jake Westbrook (21)	RHP	Madison Co. HS (GA)
1997	Mark Mangum (18)	RHP	Kingwood HS (TX)
1998	Matt Roney (28)	RHP	Edmond North HS (OK)
1999	Jason Jennings (16)	RHP	Baylor University
2000	Matt Harrington (7)	RHP	Palmdale HS (CA)
2001	^ Jayson Nix (44)	SS	Midland HS (TX)
2002	Jeff Francis (9)	LHP	University of British Columbia
2003	Ian Stewart (10)	3B	La Quinta HS (CA)
2004	Chris Nelson (9)	SS	Redan HS (GA)
2005	Troy Tulowitzki (7)	SS	Cal State Long Beach
2006	Greg Reynolds (2)	RHP	Stanford University
2007	Casey Weathers (8)	RHP	Vanderbilt University
2008	Christian Friedrich (25)	LHP	Eastern Kentucky
2009	Tyler Matzek (11)	LHP	Capistrano Valley HS (CA)
2010	Kyle Parker (26)	OF	Clemson University
2011	Tyler Anderson (20)	LHP	University of Oregon
2012	David Dahl (10)	CF	Oak Mountain HS (AL)
2013	Jon Gray (3)	RHP	University of Oklahoma
2014	Kyle Freeland (8)	LHP	University of Evansville (IN)
2015	Brendan Rodgers (3)	SS	Lake Mary HS (FL)
2016	Riley Pint (4)	RHP	St. Thomas Aquinas HS (KS)
2017	Ryan Vilade (48)	INF	Stillwater HS (OK)
^ Sandwich pick, compensation	selection for not signing first round pick in 2	000.	

CHARTING THE ROCKIES' ALL-TIME FIRST-YEAR PLAYER DRAFT BY POSITION

All positions determined by MLB Scouting Bureau.

Most Players Drafted By Grade

647 Four-Year College 421 High School

200 Junior College

П Other

Players Drafted By Position

657 Pitcher

285 Infielder

224 Outfielder

108 Catcher

Position Breakdown

Right-Handed Pitcher

172 Left-Handed Pitcher

116 Shortstop

108

Catcher 91 Outfield General

76 Center Field

70 Third Base

59 First Base

40 Second Base

37 Right Field

29 Left Field



Minor League Achievements

ORGANIZATIONAL CHAMPIONS

Colorado Springs Sky Sox1995 Pacific Coast League (Triple-A)	Salem Avalanche
Portland Rockies	Asheville Tourists
Tucson Rockies 1998 Arizona League (Rookie Level)	Asheville Tourists

AWARD WINNERS

MINOR LEAGUE PLAYER OF THE YEAR

Baseball America, USA Today Jeff Francis (Tulsa, Colorado Springs), 2004

LEAGUE MVP

Rene Reyes (Arizona Rookie), 1998
Garrett Atkins,Co-MYP (Northwest), 2000
Rene Reyes (South Atlantic), 2001
Brad Hawpe (Carolina), 2002
Ryan Shealy (Pioneer), 2002
Matt Miller (South Atlantic), 2005
Brandon Hynick (Pioneer), 2006
Brandon Hynick (California), 2007
Darin Holcomb (South Atlantic), 2008
Jordan Pacheco (South Atlantic), 2009
Kent Matthes (California), 2011
David Dahl (Pioneer), 2012

(LEAGUE MVP, cont.) Rosell Herrera (South Atlantic), 2013

Brian Mundell (South Atlantic), 2016

LEAGUE ROLAIDS RELIEF CHAMPION (League, Team)
Diogenes Gomez (Arizona Rookie, Tucson), 1998

Craig House (Northwest, Portland), 1999
Travis Thompson (Carolina, Salem), 1999

David Wainhouse (Pacific Coast, Colo. Springs), 1999 Brad Clontz (Pacific Coast, Colo. Springs), 2003

Jim Miller (Northwest, Tri City), 2004

Ryan Speier (Texas, Tulsa), 2004

Steven Register (Texas, Tulsa), 2007

Andrew Johnston (Texas, Tulsa), 2009

Craig Baker (California, Modesto), 2009

BATTING TITLES (18)

League	. <u>Player</u>	.Avg	Team Year
Arizona	. Whitey Schwartzbauer	344	Chandler 1996
Arizona	. Rene Reyes	429	Tucson1998
Northwest	Juan Pierre	352	Portland 1998
Arizona	. Juan Ventura	399	Tucson 1999
Southern	Juan Pierre	326	Carolina 2000
S. Atlantic	Rene Reyes	322	Asheville 2001
Carolina	. Brad Hawpe	347	Salem2002
Pacific Coast	Garrett Atkins	366	Colo. Springs 2004
Pioneer	. Corey Wimberly	181	Casper 2005
Arizona	. Corey Wimberly	407	Peoria2007
Texas	. Matt Miller	344	Tulsa2008
Arizona	Eric Young Jr	430	Phoenix2008
S. Atlantic	Kiel Roling	331	Asheville 2009
Pioneer	. David Dahl	379	G. Junction 2012
S. Atlantic	Rosell Herrera	343	Asheville 2013
Pioneer	. Raimel Tapia	357	G. Junction 2013
S. Atlantic	Shane Hoelscher	328	Asheville 2015
California	Yonathan Daza	341	Lancaster 2017

INDIVIDUAL NO-HITTERS (10)

Date	Pitcher Pitcher	Opp.
July 17, 1996	Scott Randall, Asheville	Fayetteville
Aug. 4, 1996	Luther Hackman, Salem	Kinston
Aug. 26, 1998	Josh Kalinowski, Asheville	Charleston, S.O.
June 26, 2000	Julio de Paula, Asheville	Cape Fear
Aug. 7, 2002	Kip Bouknight, Salem	Frederick
July 6, 2003	Jeff Francis, Visalia	Modesto
July 23, 2008	Bruce Billings, Asheville	Lakewood
June 30, 2009	Brandon Hynick, Colo. Springs	Portland
June 29, 2010	Gustavo Brazoban, DSL-Rockies	DSL-D'Backs
July 5, 2010	Jayson Aquino, DSL-Rockies	DSL-Padres

ERA TITLES (23)

League	Pitcher	ERA	. <u>Team</u>	Year
	Mark Thompson			
Eastern	. Juan Acevedo	.2.37	New Haven	1994
Northwest	Scott Randall	.1.99	Portland	1995
S. Atlantic	. Mike Kusiewicz	.2.06	. Asheville	1995
Arizona	.Shawn Chacon	.1.60	. Chandler	1996
Eastern	. Mike Vavrek	.2.57	New Haven	1997
Northwest	Justin Miller	.2.14	Portland	1997
Arizona	Jermaine Van Buren	.2.22	. Tucson	1998
Eastern	.Mike Kusiewicz	.2.32	New Haven	1998
Carolina	. Josh Kalinowski	.2.11	. Salem	1999
Texas	. Chin-hui Tsao	.2.46	. Tulsa	2003
Texas	. Jeff Francis	.1.98	. Tulsa	2004
California	Franklin Morales	.3.68	. Modesto	2006
California	Brandon Hynick	.2.52	. Modesto	2007
Texas	. Samuel Deduno	.2.57	. Tulsa	2009
S. Atlantic	. Juan Nicasio	.2.41	. Asheville	2009
Pioneer	. Albert Campos	.2.05	. Casper	2010
	. Josh Hungerman			
S. Atlantic	. Tyler Anderson	.2.47	. Asheville	2012
Pioneer	. Eddie Butler	.2.13	G. Junction	2012
Texas	. Tyler Anderson	.1.98	. Tulsa	2014
California	. Antonio Senzatela	.2.51	. Modesto	2015
California	. Parker French	.2.85	. Modesto	2016

HIT FOR THE CYCLE (18)

Player, Club Neifi Perez, Colo. Springs Ben Petrick, Carolina Scott Seal, Salem Rene Reyes, Carolina Jorge Piedra, Tulsa Jorge Piedra, Tulsa Hector Tena, Visalia Ryan Spilborghs, Tulsa Choo Freeman, Colo. Springs Chris Nelson, Asheville Jinaysson Agustin, Asheville Joe Koshansky, Colo. Springs David Kandilas, Casper Trevor Story, Modesto Max George, Grand Junction
Pat Valaika

Орр. at Salt Lake Huntsville Frederick at Greenville at Frisco at Midland Modesto at Arkansas Fresno at Savannah Greenville Tucson Tucson at Ogden at Visalia Helena Fresno Salt Lake

Albuquerque Isotopes (Triple-A)



Glenallen Hill

Manager

Glenallen Hill enters his sixth season as the Rockies Triple-A manager, his 14th season overall as a member of the Rockies organization ... served as a Major League coach with the Rockies from 2007-12 ... had previously been the hitting coach for High-A Modesto from 2004-06 ... Hill also served as the Modesto manager for the last three months of the 2006 season when former skipper Chad Kreuter was named head coach at USC ... named to the coaching staff for the California/Carolina League All-Star Game in 2006 ... in 2008, he served on the National League All-Star coaching staff led by Clint Hurdle at Yankee Stadium ... Hill's

playing career concluded in 2001 after nearly 19 seasons, including 13 in the Majors ... drafted by Toronto in the ninth round of the 1983 June draft, he went on to see Major League time with the Blue Jays (1989-91), Indians (1991-93), Cubs (1993-94, 1998-2000), Giants (1995-97), Mariners (1998), Yankees (2000) and Angels (2001) ... compiled a .271 lifetime average with 186 homers and 586 RBI in 1,162 games ... was one of the game's top pinch-hitters, as he possessed a .287 lifetime average in the pinch with 13 home runs ... known for hitting one of the most famous home runs of all-time, a 500-foot home run onto the rooftops beyond Wrigley Field ... graduated in 1983 from Santa Cruz High School, where he was just the second high school athlete ever to be offered scholarships to Arizona State University in both baseball and football (Reggie Jackson) ... Glenallen and his wife, Lori, have four children: Simone, Chanel, Heleyna and Glenallen Jr.



Brandon Emanuel Pitching Coach

Brandon Emanuel enters his fifth season in the Rockies organization, his first as the pitching coach for Triple-A Albuquerque ... was previously the pitching coach for High-A Lancaster/ Modesto from 2014-17 ... prior to joining the Rockies spent seven years as a pitching coach in the Los Angeles Angels organization (2007-13) ... in 2016, his staff led the California League in team ERA, with three pitchers finishing in the top three in the league in individual ERA (French, Rodriguez, Almonte) and two pitchers finishing first and second in the league in strikeouts (Castellani, Almonte) ... in 2011, he completed MLB Scout School and was a pitching coach

in the Arizona Fall League ... spent nine seasons (1998-2006) as a Minor League player after being selected in the second round of the 1998 First-Year Player Draft by the Angels out of Northwestern State University of Louisiana ... Emanuel finished his Minor League playing career at Triple-A lowa in the Chicago Cubs organization ... he and his wife, Susan, have a daughter named Liana.



Tim Doherty Hitting Coach

Tim Doherty begins his first season as the hitting coach for Triple-A Albuquerque, his third season overall in the Rockies organization ... served as the hitting coach for Double-A Hartford in 2017 and spent the 2016 season as the hitting coach at Rookie Level Grand Junction ... previously spent three seasons in the Twins organization and prior to joining the Twins, he served as the assistant to Red Sox Hitting Coach Dave Magadan in 2012 ... coached nine seasons with the Kansas City T-Bones of the American Association (2003-11), serving as their hitting coach from 2003-09 and their manager from 2010-11 ... coached collegiately at

Southwest Texas State University (1994-97), University of Southwestern Louisiana (1993), Seminole Junior College (1990-92) and Oral Roberts University (1989) ... served as an associate scout for the Cleveland Indians during his tenure at Seminole JC ... Tim is married to Jan and they have three children: daughter, Jordyn, son, Cameron, and step-daughter, Alex.

P.J. CAREY PLAYER DEVELOPMENT AWARD

Founded in 2014, awarded annually to the top player development staff member

2014 Recipient: Ron Gideon 2015 Recipient: Edison Lora 2016 Recipient: Brandon Emanuel 2017 Recipient: Jesse Stender



Hartford Yard Goats (Double-A)



Warren Schaeffer Manager

Warren Schaeffer enters his first season as the manager for Double-A Hartford, after serving as Low-A Asheville's manager for the past three seasons ... spent the previous two seasons as the hitting coach for Short-Season Tri-City (2012-13) ... Schaeffer spent the six years prior to that as a Minor League player in the Rockies organization, reaching as high as Triple-A ... the Rockies selected Schaeffer in the 38th round of the 2007 draft out of Virginia Tech University ... Warren and his wife, Callie, have two children, Beauman and Emerson.



Mark Brewer Pitching Coach

Mark Brewer enters his first season with Double-A Hartford after serving as the pitching coach for Triple-A Albuquerque in 2017 ... previously spent three seasons as Asheville's pitching coach (2014-16)... in his first season, Asheville won the 2014 South Atlantic League Championship with a team ERA of 3.75 ... came to Colorado after serving as the pitching coach for Triple-A Buffalo in the New York Mets organization ... has over 20 years of professional pitching coach experience for the Los Angeles Dodgers (1993-99, 2001-04), Texas Rangers (1999-2000), Kansas City Royals (2004-05), Pittsburgh Pirates (2008-09) and

the Mets (2006-08, 2009-12) ... has over 18 years of experience as a pitching coach in the Dominican Winter Leagues ... lives with his wife, Rosalba Reyna de Brewer, and their children, Nikki, Kasey, Andrew and Taussen, in Broken Arrow, Okla



Lee Stevens Hitting Coach

Lee Stevens begins his sixth season in the Rockies organization, his first with Double-A Hartford ... was the hitting coach at Rookie Level Grand Junction in 2017, where he was previously the hitting coach for three seasons, 2013-15 ... spent the 2016 season as the hitting coach at High-A Modesto ... a former first-round draft pick of the California Angels in 1986, Stevens played eight years in the Major Leagues with California (1990-92), Texas (1996-99), Montreal (2000-02) and Cleveland (2002), and has 18 total years in professional baseball ... was a career .254 (847-for-3332) Major League hitter with 144 home runs and 531 RBI in

1,012 games ... in addition, he hit 146 Minor League home runs and played two seasons in Japan for the Kintetsu Buffaloes (1994-95) ... Lee resides in Phoenix, Ariz, and has two sons, Matthew (26) and Brett (21), and daughter, Paydenlee (14).

	ROCKIES	SINGL	E-SE	ASON MIN	OR L	EAGUE	RECORD	S
.381 .379 .367	ING AVERAGE (2 Corey Wimberly David Dahl Jose Gomez SCORED Eric Young Jr. Jeff Salazar	2005 2012 2016 2009 2004	TRIPL 14 14 12 HOME 41 38	Chone Figgins Carlos Mendoza (6) Players Tied ERUNS J.R. Phillips Joe Koshansky	2000 2000 1999 2005	ERA (1 1.89 1.98 2.03 2.03 WINS	00 IP) Bryan Rekar Tyler Anderson Jhoulys Chacin Mike Kusiewicz	1995 2014 2008 1995
113 HITS 187 180 177	Garrett Hampson Juan Pierre Neifi Perez Yonathan Daza	2017 1999 1996 2017	36 RBI 122 121 120	Phil Hiatt Nolan Arenado Joe Koshansky Andy Tracy	2000 2011 2008 2004	17 17	Keith Weiser Juan Acevedo EOUTS Edwar Cabrera Josh Kalinowski	2007 1994 2011 1998
59 47 47 46	BLES Brian Mundell Correlle Prime Christian Colonel (5) Players Tied	2016 2014 2007	115 115	Derrick Gibson Joe Koshansky EN BASES Eric Young Jr. Bernard Hutchinson Eric Young Jr. Everth Cabrera	1995 2005 2006 1997 2007 2008	214 196	Josh Kalinowski Scott Shoemaker Jeff Francis ARANCES Jim Miller Jim Miller Jentry Beckstead Matt Daley	1997 2004 2011 2005 2003 2008

Lancaster JetHawks (High-A)



Frank Gonzales Supervisor of Development

Frank Gonzales enters his sixth season with the Rockies, his first season as supervisor of development with High-A Lancaster ... was previously the manager of Rookie Level Grand Junction for two seasons (2016-17) ... managed Short-Season Boise in 2015, his first year as a manager ... spent the previous two years as Short-Season Tri-City's pitching coach ... the La Junta, Colo. native spent the majority of his eight-year professional career in the Detroit Tigers organization ... was the head baseball coach at Fort Collins (Colo.) High School for four years (2009-12) after coaching Colorado State University's club baseball team from 1999-2005 ... he

also played collegiately at Colorado State University ... he and his wife, Gina, a firefighter with Loveland Fire Rescue Authority, have been married for 27 years ... they have two sons: Marco, a pitcher for the Seattle Mariners who married his wife, Monica in 2015, and Alex, a sophomore at Scottsdale Community College, who is committed to play baseball his junior year at Cal State Bakersfield.



Fred Ocasio Manager

Fred Ocasio begins his 22nd season with the Rockies organization, his fourth as manager of High-A Lancaster/Modesto ... spent the previous two seasons (2013-14) as the manager of Low-A Asheville ... in 2014, guided the Tourists to an 89-49 record as the South Atlantic League Champions ... he spent the previous seven seasons as the manager for the Short-Season Tri-City Dust Devils (2006-12) ... in his seven seasons with the Dust Devils, Ocasio guided the club to a 264-268 (.496) overall record and took them to three Northwest League Championships, most recently in 2011, after the team went 44-32 in regular season play ... in 2009, he led the Dust

Devils to the Northwest League Championship Series, winning the East Division with a 47-29 record ... the 47-29 mark represents the best record in Tri-City history ... prior to his managerial stint, Ocasio spent five seasons as the hitting coach for the Dust Devils (2001-05) ... he joined the coaching ranks with the Rookie Level Tucson Rockies in 1998, a team that went 42-14 en route to a championship ... after two years, he moved to High-A Salem in 2000 before settling at Tri-City in 2001 ... the former infielder specializes in infield instruction for the young members of the farm system and, as a bilingual speaker, is a valuable teacher for Latin American players ... Ocasio played for the Rockies organization from 1994-95 at Low-A Asheville ... he hit 308 in 14 games during the 1995 season and .320 in 41 contests in 1994 ... is a 1996 graduate of Oklahoma State University with a degree in education ... he and his wife, Alba, have four sons: Leonardo, Angel, Lucas and Liam.



Dave Burba Pitching Coach

Dave Burba returns to High-A as pitching coach where he previously served two seasons as pitching coach for High-A Modesto from 2013-14 ... spent the last three seasons as pitching coach for Double-A Hartford/New Britain (2015-17) ... also served as the pitching coach for Short-Season Tri-City from 2011-12 ... made the transition to coaching with the Dust Devils in 2011 after 19 seasons as a pitcher in professional baseball, including 15 seasons in the Major Leagues with Seattle (1990-91), San Francisco (1992-95, 2004), Cincinnati (1995-97), Cleveland (1998-2001, 2002), Texas (2002) and Milwaukee (2003-04) ... Burba compiled a career record of 115-87 with a 4.49 ERA (1777.2 IP, 886 ER), 762 walks and 1,398 strikeouts in 511 Major League appearances

... Burba owned a career 3-0 record in the postseason with a 2.14 ERA (21.0 IP, 5 ER) ... he graduated from Ohio State University and was drafted with the first pick in the second round by the Seattle Mariners in the 1987 First-Year Player Draft ... Dave and his wife, Star, have a daughter, Madison, and two boys, Dylan and Dawson.



Tom Sutaris Hitting Coach

Tom Sutaris enters his first season as the hitting coach for High-A Lancaster, his first season in the Rockies organization ... was most recently the assistant baseball coach at the University of the Incarnate Word (2017) ... previously served as the special assistant for the University of Texas baseball team from 2014-17.

Sutaris played professionally in the Frontier Baseball League between 1993-96 for the Ohio Valley Redcoats ... he also served as the hitting coach in 1995 and earned two All-Star team appearances (1993, 1996).

A native of Toms River, NJ., Sutaris attended Lynn University where he received his Bachelor of Science in elementary education in 1993. He and his wife, Susan, have two children, Mackenzie and Cody.



Asheville Tourists (Low-A)



Marv Foley Supervisor of Development

Marv Foley begins his 16th year with the Rockies and his sixth as a supervisor of development ... spent the previous seven seasons as the roving catching coordinator (2006-12) ... the 64-year-old also managed the Rockies' Triple-A club for two seasons in 2004 and 2005 ... managed 16 seasons in the Minor Leagues, posting a 1,112-1,051 all-time record (.514) ... he earned his 1,000th victory on June 12, 2004 ... was a member of the Orioles organization for seven seasons (1995-2001), five of those as the manager of Triple-A Rochester ... in 1997, he led Rochester to the International League title, becoming the first and only manager to win

championships in each of the three Triple-A leagues, and, with only two leagues currently in existence, the feat may not be repeated ... was named International League Manager of the Year by The Sporting News and USA Today/Baseball Weekly in 1997 ... was Baltimore's Major League first base coach in 1999 and roving catching instructor in 2001 ... was the Cubs' bullpen coach in 1994 after managing seven years in the Minors ... began his coaching career as a player/coach in the White Sox organization for Buffalo in 1985-86 ... his first full-season managerial duties came with Single-A Peninsula in 1987 ... a former catcher, Foley played 12 seasons professionally, including stints in the Majors with the White Sox (1978-80, 1982) and Rangers (1984) ... he and his wife, Barbara, and daughters, Stasha and Brieana, reside in Sarasota, Fla.



Robinson Cancel Manager

Robinson Cancel enters his first season as manager of Low-A Asheville, his second season with the Rockies organization and fifth season as a professional coach/manager ... was a coach with Short-Season Boise in 2017, his first season with the Rockies ... spent two seasons in the Atlanta Braves organization as the manager of Rookie Level Danville (2016) and the manager of the Gulf Coast League Braves (2015) ... originally drafted by Milwaukee in 1994, the catcher played parts of four Major League seasons with Milwaukee (1999), New York-NL (2008-09) and Houston (2011).

The Puerto Rican native resides in Orlando, Fla. with his wife Lizvette and their three children, Natashka, Camila and Brianna.



Ryan Kibler Pitching Coach

Ryan Kibler enters his second season with Low-A Asheville after serving as the pitching coach for Rookie Level Grand Junction for the previous five seasons (2012-16) ... originally joined the Grand Junction Rockies in 2012 after the club moved from Casper, Wyo. ... guided the Rockies to the fewest walks in the Pioneer League in 2014 (199), becoming the first staff since 2009 to walk less than 200 batters ... Kibler, 36, was drafted by Colorado in the second round of the 1999 First-Year Player Draft and spent his entire four-year playing career in the Rockies organization ... the right-handed pitcher had a career Minor League record of 37-30 with a 3.64 ERA (566.2 IP, 229 ER) in 95 games from Rookie Level to Double-A.



Norberto "Paco" Martin Hitting Coach

Norberto Martin begins his second season with the Rockies organization as Asheville's hitting coach ... prior to joining the Rockies, he served as the hitting coach for Rookie Level Helena Brewers (2004, 2007-08) and was the infield coordinator in 2006 ... he was also a Grand Slam USA hitting and fielding instructor in 2006 ... was previously an instructor at the Academy of Pro-Players in Garfield, N.J. (2002-03) ... Paco and his wife, Judith, have two daughters, Nicolle and Michelle, and one son, Norberto Martin Jr.

Boise Hawks (Short Season-A)



John Pierson Supervisor of Development

John Pierson enters his first year in the Rockies organization ... he comes to the Rockies with over 40 years of experience in professional and collegiate baseball, most recently working for the Atlanta Braves for two seasons (2016-17) as their hitting coordinator ... previously spent 12 seasons with the Miami Marlins and eight years with the Chicago Cubs ... the 2017 season marked his 22nd season as a Major League coach ... worked the majority of his 12 seasons with the Marlins as their field coordinator (2004-13) ... was named the Marlins' Major League interim hitting coach on July 28, 2013 and later returned back to the position of field

coordinator for the 2014 and 2015 seasons ... spent 15 years as the coach at Grand Canyon University (1981-92) and Arizona State University (1992-95) ... from 2002-04, Pierson was the Athletic Director for Grand Canyon University ... originally drafted by the Kansas City Royals in the first round of the 1973 January Secondary Draft, Pierson played two seasons in the farm system ... attended Arizona State University where he earned his bachelor's degree in secondary education and later earned his master's degree in educational leadership from Northern Arizona University ... John resides in Chandler, Ariz. with his wife, Ann and their daughter, Jordan.



Scott Little Manager

Scott Little enters his second season as manager of Boise after serving as the club's hitting coach in 2016, his first season in the Rockies organization ... previously served as an amateur scout for the Los Angeles Dodgers for seven years (2009-15) ... prior to scouting, Little spent 17 years in player development as an outfield coordinator and Major and Minor League field coordinator, and managed for 12 seasons in the Minor Leagues for the Pittsburgh Pirates (1992-2001), Los Angeles Dodgers (2002-05), Washington Nationals (2006-07) and Texas Rangers (2008), where he earned Texas League Manager of the Year ... he also led the Phoenix Desert

Dogs to the Arizona Fall League Championship in 2005 ... played professionally for eight seasons in the New York Mets and Pittsburgh Pirates organizations, making his Major League debut on July 27, 1989 as a member of the Pirates ... was originally drafted by the New York Mets in the seventh round of the 1984 First-Year Player Draft out of the University of Missouri ... played both football and baseball at Missouri, including playing in the 1981 Tangerine Bowl ... Scott is married to Heidi and has two children, Jacob and Jenna.



Bob ApodacaPitching Coach

Bob Apodaca begins his second season as the Boise pitching coach, his 46th year overall in professional baseball ... was previously the Rockies assistant pitching coordinator for four seasons from 2013-16 ... prior to that role, he was the Rockies Major League pitching coach for 10 seasons (2003-12) ... in 2009, the Rockies had five 10-game winners, the only time that has happened in franchise history ... in 2008, Apodaca was a member of the National League All-Star coaching staff led by Clint Hurdle at Yankee Stadium ... Apodaca spent 30 seasons in the Mets system, including 29 as a player or coach, from 1971-1999 ... was New York's pitching

coach from 1996-99 before becoming the Milwaukee Brewers pitching coach in 2000 and 2001 ... returned to the Mets in 2002 as the pitching coach at Single-A St. Lucie of the Florida State League ... after injuries ended his playing career in 1981, Apodaca was hired that summer as a coach with Single-A Little Falls of the New York-Penn League ... spent his entire professional playing career with the Mets, starting at Single-A Visalia in 1971 ... made his Major League debut late in the 1973 season and went on to pitch four full seasons with the Mets ... appeared in 184 games (11 starts), going 16-25 with a 2.86 ERA and 26 saves.



Cesar Galvez Hitting Coach

Cesar Galvez transitions to a coaching role after spending seven years in the Rockies organization as a player ... was signed as an non-drafted international free agent on Feb. 23, 2010. The second baseman spent his final season as a player in 2016 ... across three levels of play that year, batted .339 (18-for-55) with 10 RBI ... Cesar resides in his hometown of San Pedro de Macoris, D.R. in the offseason.

Grand Junction Rockies (Rookie)



Andy Gonzalez Supervisor of Development

Andy Gonzalez enters his fourth season with the Rockies organization, his second as the supervisor of development for Grand Junction ... spent 2016 as the manager of Short-Season Boise and served as Boise's hitting coach in 2015, his first season of professional coaching ... was originally selected by the Chicago White Sox in the fifth round of the 2001 First-Year Player Draft out of Florida Air Academy High School and went on to play professionally for 13 seasons ... the Rio Piedras, P.R. native played in parts of three Major League seasons with the White Sox (2007), Indians (2008) and Marlins (2009) ... a former infielder, he last played

in affiliated ball with Double-A Reading (Philadelphia) in 2013 ... Andy is married to Damaris Rivera and they have two daughters, Danaelis and Abigail.



Jake Opitz Manager

Jake Opitz enters his second season with the Rockies organization, his first in a managerial position ... spent the 2017 season as a coach for Double-A Hartford ... he began his coaching career in 2016 as a coach for the independent Atlantic League South Maryland Bluecrabs ... Opitz attended Heritage High School in Littleton, Colo., where he graduated in 2004 ... went on to play baseball at the University of Nebraska and was drafted by the Cubs in the 12th round of the 2008 First-Year Player Draft ... played parts of five seasons in the Cubs and Phillies Minor League systems before continuing his playing career in the Venezuela Winter

League for the Magallanes and in the Atlantic League for the South Maryland Bluecrabs, where he was named the MVP in 2014 ... he resides in Centennial, Colo., during the offseason.



Doug JonesPitching Coach

Doug Jones begins his fourth season in the Rockies organization, his second as Grand Junction's pitching coach after spending the previous two seasons as the Boise pitching coach ... previously spent five years as the pitching coach at San Diego Christian College (2010-14), helping lead the Hawks to their first-ever championship season and regional championship, plus their first trip to the NAIA World Series in 2014 ... Jones also worked in professional baseball with the Arizona Diamondbacks for three seasons (2006-08) as a special assistant in the Minor Leagues ... played parts of 16 Major League seasons from 1982-2000 with the Milwaukee Brewers (1982, 1996-98), Cleveland Indians (1986-91, 1998), Houston Astros (1992-93),

Philadelphia Phillies (1994), Baltimore Orioles (1995), Chicago Cubs (1996) and Oakland Athletics (1999-2000) ... the Covina, Calif. native was named an All-Star five times (1988, 1989, 1990, 1992, 1994) and finished his career with 303 saves, which currently ranks 25th all-time ... went 69-79 with a 3.30 ERA (1128.1 IP, 414 ER) with 909 strikeouts in 846 career Major League appearances ... his 846 career games rank 39th all-time entering 2017 ... Doug and his wife, Debbie, reside in Tucson, Ariz., and have three sons, Dustin, Dylan and Dawson, and one grandson, Henry Reid.

Dominican Summer League Rockies Staff



Edison Lora Latin America Field Coordinator

Edison Lora enters his 20th season with the organization and his 11th season as the Latin America field coordinator ... previously worked as the DSL pitching coach from 1999-06 ... was also a Minor League pitcher with the Rockies organization from 1995-97 ... a recipient of the P.J. Carey Player Development Award in 2016 and has been heavily involved in the development of many former Rockies Major League players, including Ubaldo Jimenez, Jhoulys Chacin and Juan Nicasio, among others ... Edison currently resides in Santo Domingo and has been married to his wife Deyanira Garcia for the past 17 years ... together they have three children, Sofia Esperanza, Leonor Marie and Sergio Jesus.



Josh Rosenthal Supervisor - Cultural Development

Joshua Rosenthal is entering his seventh season with the Rockies and currently serves as the supervisor of cultural development for the Rockies ... hired in 2012 to build the Rockies' cultural development program and was promoted to his current position in 2016 ... duties include, but are not limited to, overseeing all educational programs in both Latin America and the United States, at all affiliates from Double-A to the Dominican Republic and oversees the Rockies' U.S. visa programs ... Rosenthal began his work as an educator in 2004 with the Peace Corps in Guatemala ... the Cal Poly graduate has a master's degree in education from Brandman University, where he is currently pursuing his education doctorate in organizational leadership.



Angel Amparo Cultural Development Coordinator

Angel Amparo enters his sixth season with the Rockies as the cultural development coordinator ... with Josh Rosenthal, Amparo oversees the educational curriculum and professional development of all Latin players at the Minor League level, which includes teaching work ethic, leadership, teamwork, problem solving, critical thinking and emotional intelligence as well as a high school equivalency program ... Amparo is a graduate of Boston University, where he earned his master's degree in systems engineering in 2002 ... prior to joining the Rockies, he worked as a university professor for a local college in the Dominican Republic ... currently resides in Santo Domingo with his wife, Oriana, and their son, Anario.



Ana Espinal Complex Administrator

Ana Espinal enters her 14th season with the Rockies, her fifth year as the Dominican complex coordinator ... previously, she served as the administrative assistant 2004-13 ... assists in all aspects of the department and is responsible for numerous administrative tasks such as budgets, visas, personnel and travel arrangements, among other things ... a 2002 graduate of the University O & M, where she earned her master's degree in business administration, Ana currently resides in Santo Domingo with her husband, Victor, and their son, Edwin.

ROCKIES HISTORY IN THE DSL

Years Location 1993-1996..... San Pedro de Macoris 1997. Sabana Perdida, Santo Domingo 1998-1999..... Cibao 2000-Present..... Boca Chica



Dominican Summer League 1 (Rookie)



Mauricio Gonzalez Manager

Mauricio Gonzalez enters his 19th season with the Rockies as the manager for the Rockies' Dominican Summer League Team ... in addition to being the manager, he also oversees all aspects of infield work and fundamentals ... Gonzalez originally signed with the Oakland Athletics in 1989, then played for the Rockies from 1992-95 before finishing his Minor League career with the Cleveland Indians ... his Minor League career spanned five years having reached Triple-A ... he also played professional international baseball in Taiwan and Italy 1996-97 ... currently resides in Santo Domingo with his wife, Deirdree, and his four children, Jacob, Magdaliz, Aknaysha and Abigal.



Eugenio Jose Hitting Coach

Eugenio Jose enters his 13th season with the Rockies as a hitting coach for the Dominican Summer League Rockies ... in addition to his hitting coach duties, he also works in various areas of player development ... a former professional player who originally signed with the Rockies in 1999, Jose played within the Rockies Minor League farm system for three years ... Eugenio is a Christian pastor for the Asambleas de Dios La Senda Antigua ... currently resides in San Pedro de Macoris with his wife, Dr. Kenia Liguisamon, and his three children, Genesis, Isaias and Nakyajocabed.



Florentino Nuñez Coach

2006

Florentino Nuñez enters his 11th season with the Rockies as a coach for the Dominican Summer League Rockies ... he works in all areas of defense, base running and hitting ... a former Colorado Rockies Minor League player 2001-06, Nuñez played every position in the infield and outfield having reached Class-A Short Season ... currently resides in Santo Domingo with his wife, Perseida, and his two children, Elvis Jr. and Yunniely.

YEAR	W	L	PCT	GAMES	FINISH
2017	36	35	.507	71	Third
2016	51	20	.718	71	First
2015	33	39	.458	72	Sixth
2014	35	35	.500	70	Sixth
2013	32	39	.451	71	Sixth
2012	42	28	.600	70	Second
2011	43	28	.606	71	Third
2010	37	35	.514	72	Fourth
2009	36	35	.507	71	Seventh
2008	32	38	.457	70	Seventh
2007	37	33	.529	70	Fifth

.500

72

Sixth

Dominican Summer League 2 (Rookie)



Julio Campos Manager/Area Scouting Supervisor - Puerto Rico

Julio Campos enters his seventh season with the Rockies, his first as manager for the Rockies' second Dominican Summer League affiliate ... also serves as an area scout in Puerto Rico and, in 2013, began assisting the Dominican player development staff in various areas ... prior to working for the Rockies, Campos worked for the MLB Puerto Rico Baseball Academy as an infield instructor from 2002-12 ... Campos also spent time working as a school teacher from 2008-11 ... Campos was drafted from Indian Hills Community College in Iowa in 2000 by the Philadelphia Phillies ... in 2007 he was elected for the Missouri Baptist University Hall of Fame ... Julio currently resides in Puerto Rico with his wife, Omayra, his son, Juliomar and his daughter, Camille.



Michael Ramirez Coach

A former Colorado Rockies Minor League catcher from 2007-14, Ramirez played in every Minor League Level all the way up to Triple-A ... from 2016-17, Ramirez worked as Albuquerque's bullpen catcher.

Michael currently resides in his hometown of San Felipe, Venezuela with his wife Arianny Ruiz and their daughter Ariangel Ramirez.



Helmis Rodriguez Pitching Coach

Helmis Rodriguez enters his first season as a pitching coach for the Colorado Rockies organization.

Prior to his current role, Helmis was a former professional pitcher who originally signed with the Rockies as an amateur free agent at the age of 16 ... his Minor League career spanned from 2011-17, having played in Grand Junction, Tri-City, Asheville, Modesto and ultimately High-A in Lancaster.

Helmis currently resides in his hometown of Colon, Venezuela where he lives with his wife, Genesis, and their daughter, Hellen.

MINOR LEAGUE AFFILIATES

AAA Colorado Springs (1993 - 2014), Albuquerque (2015 - present)
AA New Haven (1994 - 98), Carolina (1999 - 2002), Tulsa (2003 - 2014),

New Britain (2015), Hartford (2016 - present)

High-A Central Valley (1993 - 94), Salem (1995 - 2002), Visalia (2003 - 04),

Modesto (2005 - 16) Lancaster (2017 - present) **Low-A** Asheville (1994 - present)

Short Season Bend (1992* - 94), Portland (1995 - 2000), Tri-City (2001 - 14), Boise (2015 - present)

Rookie Mesa/Arizona League (1993), Chandler/Arizona League (1994 - 97),

Tucson/Arizona League (1998 - 2000), Casper (2001 - 11);

Grand Junction (2012 - present)

Academy DSL I (1997 - present), DSL 2 (2018 - present)

*In 1992, Bend was the only Minor League club made up entirely of Rockies' organizational players. Other Rockies played with the Cal League's Visalia (Minnesota) team, in the Arizona League with Mesa (Cubs) and in the Dominican Republic (Kansas City and Cubs)



2017 Colorado Rockies Minor League Review

Albuquerque Isotopes (AAA) - Pacific Coast League (Pacific Southern Division) • 68-73

The Albuquerque Isotopes finished with a 68-73 record, third place in the Pacific Southern Division 4.5 games back from the first-place El Paso Chihuahuas ... were 27-21 within their division and went 39-32 at Isotopes Park for their second consecutive (13th overall) winning home record.

PCL MID-SEASON ALL-STAR:

OF Noel Cuevas

PCL POST-SEASON ALL-STAR (Starter*):

LHP Ryan Carpenter*

SIRIUS-XM ALL-STAR FUTURES GAME:

INF Ryan McMahon

PCL WEEKLY WINNERS:

- LHP Ryan Carpenter July 26 to June 2 (1-0, 1.93 ERA, 14.0 IP, 18 SO, 2 BB) and Aug. 28 to Sept.4 (2-0, 1.93 ERA, 14.0 IP, 17 SO. 4 BB)
- INF Jordan Patterson June 19 to 25 (.423 AVG, 3 HR, 10 RBI) and July 19 to 16 (.471 AVG, 4 HR, 9 RBI)
- INF Ryan McMahon June 12-18 (.593 AVG, 5 HR, 14 RBI) and July 24-30 (.520 AVG, 2 HR, 8 RBI)

PCL PLAYER OF THE MONTH:

 INF Ryan McMahon - Named Player of the Month for June, recording a career-high 13-game hitting streak during the month ... recorded 50 hits, 21 extra-base hits and 85 total bases while posting a .429 batting average and 28 RBI.

TEAM NOTES: Seventeen members of the Isotopes roster appeared for Colorado this season, while Albuquerque hosted 12 Major League rehab stints ... the Isotopes compiled a .287 team batting average, which ranked fourth in the PCL ... drew 390 walks, the fewest in team history and the second-fewest in the league (behind Sacramento, 385) ... finished 11th in the league with 130 home runs ... led Minor League Baseball with 79 triples, establishing a single season team record ... were the first team with at least 70 triples since the 2013 Colorado Springs Sky Sox (which were also managed by Glenallen Hill).

Daniel Castro - Awarded a Minor League Gold Glove ... led the team defensively posting a .989 fielding percentage in 96 games at shortstop, which led all PCL shortstops ... recorded five errors in 435 total chances ... his 435 total chances, 298 assists and 63 double plays turned were the most for any shortstop in the league ... finished the season with the third-highest batting average on the team (.306) ... recorded a career-high 25 doubles.

Ryan Carpenter - Went 10-9 with a 4.15 ERA (156.0 IP, 72 ER), 39 walks and 169 strikeouts in 25 starts, tied for second-most in the PCL ... ranked first in the league in innings pitched (156.0), second in strikeouts (161), third in ERA (4.15) and WHIP (1.28), and tied for third in wins (10) ... led the team with 10 wins and 16 quality starts.

 His 161 strikeouts were the most by a left-hander in the PCL since Tim Conroy recorded 166 strikeouts in 1985.

Noel Cuevas - Recorded a team-leading 154 hits, which ranked third in the league ... his 12 triples were tied for the team lead, just one shy of tying the Isotopes single-season record, and were tied for second-most in the Pacific Coast League ... batted .312 (154-for-493).

- Became the first of four Minor League Baseball players in 2017 to record 10 or more doubles, triples and home runs.
- Became the seventh player in Isotopes history to record at least 150 hits in a single season.
- Hit safely in 33 consecutive home games from May 8-July 26, the longest home hitting streak in the PCL this decade.

Austin House - Made a team-high 49 appearances ... recorded three saves in six opportunities, posting a 1.85 ERA (68.0 IP, 14 ER) with 53 strikeouts ... his eight wins tied for second-most on the team.

Matt Flemer - One of 10 Isotopes used as a starter and reliever ... finished with eight wins, tied for second-most on the team ... in nine appearances, five starts, after the All-Star break, went 6-1 with a 3.32 ERA (38.0 IP, 13 ER).

Became the first Isotope pitcher to be used as a position player since 2011 ... in 28 at-bats went 6-for-28 with four RBI.

Ryan McMahon - Split his season between Hartford, Albuquerque and two stints with Colorado ... batted .374 (108-for-289) with the Isotopes ... became the first Isotope ever to record multiple five-hit games (June 16 and June 24).

- Recorded a career-high 13-game hitting streak from June 5-19, compiling a .526 batting average (30-for-57) with seven doubles, five home runs, 11 runs scored and 18 RBI during that span.
- Had two stints with Colorado ... got the call-up on Aug. I I - 18, making his Major League debut on Aug. I 2 ... recalled for his second stint on Sept. I.

Jordan Patterson - Led the team with 131 games played ... recorded a team-leading 261 total bases, 65 extra-base hits, 92 RBI, 26 home runs and 32 doubles ... his 216 total bases were ranked third in PCL ... was hit-by-pitch 15 times, compiling 28 total hit-by-pitches over his two seasons with the Isotopes, tied for the second-most all-time.

- Recalled by the Rockies for one day on June 7 but did not make an appearance.
- Recorded four multi-home run games, tied for the most in a single season in Isotopes history (four times, last: Dallas McPherson, 2008).

Mike Tauchman - Recorded a team-leading .331 (139-for-420) batting average ... achieved career highs in batting average, runs scored (82), doubles (30), triples (8), home runs (16) and RBI (80) ... walked a team-high 40 times.

 Recalled by Colorado on June 27 and made his Major League debut the same day ... was recalled on Sept. I for his second stint with the club.

Pat Valaika- Spent II games with the Isotopes before being promoted to Colorado on April 18 and spending the remainder of the season there ... in those II games with Albuquerque, he batted .267 (12-for-45) with six runs, two doubles. a triple, a home run and II RBI.

 Hit for the cycle on April 8, the second of his career (also: Aug. 22, 2016) ... is the only Isotopes player to accomplish the feat two times.



* !	BATTERS Adames, Cristhian		01																		
* !	Adames, Cristhian			. 4	AL	ou	ιq	ue	rq	ue	Is	oto	pe	es	St	ati	st	ic:	5		
* !			AVG	G	AB		R	н	2B	3B	HR	RBI	ТВ	ВВ	IBB	so	SB	cs	ОВР	SLG	OPS
* !			.263	89	323		47	85	19	6	Ш	52	149	29	0	68	3	4	.317	.461	.778
* [Bemboom, Anthony		.278 .304	45 48	133		20 23	37 48	8 10	2	4	20 21	61 71	24 8	1	30 23	0	0	.390 .327	.459 .449	.849 .777
* !	Brown, Domonic Cardullo, Stephen		.308	8	26		6	8	3	0	0	5	11	4	0	4	ı	ı	.419	.423	.842
* 1	Castro, Daniel		.306	115	395		43	121	25	1	3	45	157	24	3	43	- 1	3	.344	.397	.741
* !	Ciriaco, Juan		.278	12	18		0	5	0	0	0	0	5	0	0	4	2	- 1	.278	.278	.556
! !	Cuevas, Noel		.312	128	493		79	154	17	12	15	79	240	25	3	102	16	3	.353	.487	.840
* [Dahl, David		.243	17	70		12	17	2	2	2	14	29	3	0	17	I A	I	.274	.414	.688
*	Denorfia, Chris		.275	20 3	51 9		7 I	14 3	0 I	0	0	2 I	18 7	9 I	0	13 1	4 0	0	.383	.353 .778	.736 1.178
	Desmond, lan Ferguson, Collin		.314	12	35		7	II	i	0	i	7	15	5	0	6	ı	ı	.390	.429	.819
	Garneau, Dustin		.281	36	128	:	24	36	9	2	10	26	79	13	0	22	0	- 1	.347	.617	.964
	Gibson, Derrik		.242	108	376	. !	53	91	16	12	5	47	146	34	0	87	10	- 1	.306	.388	.695
1	Hanigan, Ryan		.264	17	53		9	14	3	0	0	8	17	10	0	16	0	0	.362	.321	.683
# *	Herrera, Rosell		.278	103	320		59	89	20	4	3	27	126	35	0	69	20	6	.351	.394	.745
*	Howard, Ryan		.192 .374	16 70	52 289		5 46	108	4 23	0 2	3 14	8 56	23 177	0 21	0	17 53	0 4	0	.185	.442 .612	.627 1.023
	McMahon, Ryan		.255	38	141		4 6 22	36	10	ı	4	19	60	9	0	56	0	0	.312	.426	.737
*	Murphy,Tom Parra, Gerardo		.200	3	10		0	2	0	0	0	0	2	í	0	3	0	0	.273	.200	.473
*	Patterson, Jordan		.283	131	484		78	137	32	7	26	92	261	36	2	128	3	5	.348	.539	.887
	Perkins, Robbie		.200	2	5		0	1	0	0	0	0	- 1	0	0	- 1	0	0	.200	.200	.400
* 5	Story, Trevor		.273	4	11		2	3	0	0	- 1	2	6	2	0	3	I	0	.385	.545	.930
*	Tapia, Raimel		.369	58	263		45	97	20	8	2	30	139	13	1	42	12	2	.397	.529	.926
*	Tauchman, Mike		.331	110	420 2		82 0	139 0	30 0	8	16 0	80 I	233	40 0	3	73 0	16 0	7 0	.386	.555 0.000	.941 0.000
	Thomas, Dillon Valaika, Pat		.267	11	45		6	12	2	ı	ı	ii.	19	4	0	11	0	0	.327	.422	.749
##	vararka, rat Vazquez, Jan		.316	6	19		2	6	1	1	1	1	12	0	0	3	0	0	.316	.632	.947
*	Wolters, Tony		.259	14	54		6	14	5	- 1	2	9	27	3	0	15	0	- 1	.310	.500	.810
	Ynoa, Rafael		.234	98	316		39	74	9	5	2	32	99	34	0	65	7	3	.311	.313	.624
-	Team Total		.287	141	488	8 7	730	1402	275	79	130	702	2225	390	17	1043	102	46	.341	.455	.796
_	PITCHERS Almonte, Yency	W	L I	ERA 4.89	G 8	GS 7	<u>cg</u>	SHO 0	SV 9	0	35.0	H 41	20	ER	HR 7	HB	BB I 21	BB		K WP	1.77
	Anderson, Tyler	0	2	4.38	4	2	0	0	0	0	12.1	14	6	6	0	0	4	0		0 0	1.46
	lalog, Alex	0	0	5.40	1	0	0	0		1											
В	Settis, Chad	0	2			•	•	U	0		1.2	2	1	ı	0	0	1	0	1 (0 0	1.80
* P	Brown, Domonic		3	4.82	4	4	0	0	0	0	1.2	2 22	13	1 10	2	0 I	6	0		0 0	1.80
_		0	I	*.**	4 I	4 0	0	0	0	0	18.2 0.0	22 4	13 5	10 5	0	0	6 I	0	0	0 0	1.50 0.00
В	Proyles, Shane	0	I 0	*.** 0.00	I I	4 0 0	0 0 0	0 0 0	0 0 0	0 0 0	18.2 0.0 1.0	22 4 0	13 5 0	10 5 0	2 0 0	1 0 0	6 I 0	0 0 0	0 0	0 0	0.00 0.00
В	Carasiti, Matt	0 I	I 0 I	*.** 0.00 2.37	I I 27	4 0 0 0	0 0 0	0 0 0	0 0 0 13	0 0 0 16	18.2 0.0 1.0 30.1	22 4 0 31	13 5 0 9	10 5 0 8	2 0 0 I	0 0 0	6 I 0 I3	0 0 0	0 0 43	0 0 0 0 0 0 0 0 0	1.50 0.00 0.00 1.45
B	Carasiti, Matt Carle, Shane	0 I 3	I 0 I 5	*.** 0.00 2.37 5.37	1 1 27 36	4 0 0 0 3	0 0 0 0	0 0 0 0	0 0 0 13	0 0 0 16 4	18.2 0.0 1.0 30.1 62.0	22 4 0 31 74	13 5 0 9 38	10 5 0 8 37	2 0 0 1 8	0 0 0 0	6 I 0 I3 22	0 0 0 0	0 0 43 50	0 0 0 0 0 0 0 0 0 0 0 0 0 3	1.50 0.00 0.00 1.45 1.55
8 C * C	Carasiti, Matt	0 I	I 0 I 5	*.** 0.00 2.37	I I 27	4 0 0 0	0 0 0	0 0 0	0 0 0 13	0 0 0 16	18.2 0.0 1.0 30.1	22 4 0 31	13 5 0 9	10 5 0 8	2 0 0 I	0 0 0	6 I 0 I3	0 0 0	0 0 43 50	0 0 0 0 0 0 0 0 0	1.50 0.00 0.00 1.45
* C	Carasiti, Matt Carle, Shane Carpenter, Ryan	0 I 3 I0	I 0 I 5	*.** 0.00 2.37 5.37 4.15	I I 27 36 27	4 0 0 0 3 25	0 0 0 0 0	0 0 0 0 0	0 0 0 13 1	0 0 0 16 4 0	18.2 0.0 1.0 30.1 62.0 156.0	22 4 0 31 74 161	13 5 0 9 38 74	10 5 0 8 37 72	2 0 0 1 8 19	1 0 0 0 0 0	6 I 0 I3 22 39	0 0 0 0 1	0 0 43 50 161	0 0 0 0 0 0 0 0 0 0 0 0 0 3 2 4	1.50 0.00 0.00 1.45 1.55 1.28
* C	Carasiti, Matt Carle, Shane Carpenter, Ryan Diaz, Jairo	0 I 3 IO 0 5 I	I 0 I 5 9 I 4 4	*.*** 0.00 2.37 5.37 4.15 5.00 6.96 1.34	1 27 36 27 20 12	4 0 0 0 3 25 0 12	0 0 0 0 0 1 0	0 0 0 0 0 0	0 0 0 13 1 0 3 0 4	0 0 16 4 0 4 0 7	18.2 0.0 1.0 30.1 62.0 156.0 18.0 63.1 33.2	22 4 0 31 74 161 16 80 23	13 5 0 9 38 74 10 50 6	10 5 0 8 37 72 10 49 5	2 0 0 1 8 19 1 14 2	I 0 0 0 0 0 12 0 0	6 1 0 13 22 39 7 13	0 0 0 0 1 0 0 0	0 43 50 161 17 47 47 34	0 0 0 0 0 0 0 0 0 0 3 2 4 0 0 0 2 0 1	1.50 0.00 0.00 1.45 1.55 1.28 1.28 1.47
* C E E	Carasiti, Matt Carle, Shane Carpenter, Ryan Diaz, Jairo inright, Barry istevez, Carlos arris, James	0 1 3 10 0 5 1	I 0 1 5 9 I 4 4 3	*.*** 0.00 2.37 5.37 4.15 5.00 6.96 1.34 4.62	1 27 36 27 20 12 33 31	4 0 0 0 3 25 0 12 0	0 0 0 0 0 1 0 0	0 0 0 0 0 0	0 0 0 13 1 0 3 0 4 2	0 0 16 4 0 4 0 7	18.2 0.0 1.0 30.1 62.0 156.0 18.0 63.1 33.2 39.0	22 4 0 31 74 161 16 80 23 37	13 5 0 9 38 74 10 50 6 22	10 5 0 8 37 72 10 49 5 20	2 0 0 1 8 19 1 14 2 8	I 0 0 0 0 0 12 0 0 1	6 1 0 13 22 39 7 13 10	0 0 0 1 0 0 0	11 0 0 0 0 0 0 0 0 0 0 0 0 0 0 0 0 0 0	0 0 0 0 0 0 0 0 0 0 0 0 3 2 4 0 0 0 0 0 2 0 1 0 0 2	1.50 0.00 0.00 1.45 1.55 1.28 1.28 1.47 0.98 1.33
* C E F	Carasiti, Matt Carle, Shane Carpenter, Ryan Diaz, Jairo inright, Barry istevez, Carlos arris, James Iemer, Matt	0 1 3 10 0 5 1	I 0 I 5 9 I 4 4 3 7	*.** 0.00 2.37 5.37 4.15 5.00 6.96 1.34 4.62 5.76	1 27 36 27 20 12 33 31 26	4 0 0 0 3 25 0 12 0 0	0 0 0 0 0 1 0 0 0	0 0 0 0 0 0 0 0 0 0 0 0 0 0	0 0 0 13 1 0 3 0 4 2	0 0 16 4 0 4 0 7 3	18.2 0.0 1.0 30.1 62.0 156.0 18.0 63.1 33.2 39.0 126.2	22 4 0 31 74 161 16 80 23 37 158	13 5 0 9 38 74 10 50 6 22 85	10 5 0 8 37 72 10 49 5 20 81	2 0 0 1 8 19 1 14 2 8 26	I 0 0 0 0 12 0 0 1 0 3	6 1 0 13 22 39 7 13 10 15 35	0 0 0 1 0 0 0 0	11 0 0 0 0 0 0 0 0 0 0 0 0 0 0 0 0 0 0	0 0 0 0 0 0 0 0 0 0 0 0 0 0 0 0 0 0 0	1.50 0.00 0.00 1.45 1.55 1.28 1.47 0.98 1.33 1.52
* C E F	Carasiti, Matt Carle, Shane Carpenter, Ryan Diaz, Jairo inright, Barry sistevez, Carlos arris, James Iemer, Matt Gonzalez, Nelson	0 1 3 10 0 5 1 1 8	I 0 I 5 9 I 4 4 3 7	*.** 0.00 2.37 5.37 4.15 5.00 6.96 1.34 4.62 5.76 4.18	1 27 36 27 20 12 33 31 26	4 0 0 0 3 25 0 12 0 0 21	0 0 0 0 0 1 0 0 0	0 0 0 0 0 0 0 0 0 0 0 0 0 0 0	0 0 0 13 1 0 3 0 4 2 0	0 0 16 4 0 4 0 7 3 0	18.2 0.0 1.0 30.1 62.0 156.0 18.0 63.1 33.2 39.0 126.2 32.1	22 4 0 31 74 161 16 80 23 37 158 26	13 5 0 9 38 74 10 50 6 22 85 16	10 5 0 8 37 72 10 49 5 20 81 15	2 0 0 1 8 19 1 14 2 8 26 4	1 0 0 0 0 12 0 0 1 0 3 1	6 1 0 13 22 39 7 13 10 15 35	0 0 0 1 0 0 0 0 1	11 0 43 143 150 161 17 47 47 481 81 24	0 0 0 0 0 0 0 0 0 0 0 0 0 0 0 0 0 0 0	1.50 0.00 0.00 1.45 1.55 1.28 1.28 1.47 0.98 1.33
* C E F C C C C C C C C C C C C C C C C C	Carasiti, Matt Carle, Shane Carpenter, Ryan Diaz, Jairo inright, Barry istevez, Carlos arris, James Iemer, Matt	0 1 3 10 0 5 1	I 0 I 5 9 I 4 4 3 7	*.** 0.00 2.37 5.37 4.15 5.00 6.96 1.34 4.62 5.76	1 27 36 27 20 12 33 31 26	4 0 0 0 3 25 0 12 0 0	0 0 0 0 0 1 0 0 0	0 0 0 0 0 0 0 0 0 0 0 0 0 0	0 0 0 13 1 0 3 0 4 2	0 0 16 4 0 4 0 7 3	18.2 0.0 1.0 30.1 62.0 156.0 18.0 63.1 33.2 39.0 126.2	22 4 0 31 74 161 16 80 23 37 158	13 5 0 9 38 74 10 50 6 22 85	10 5 0 8 37 72 10 49 5 20 81	2 0 0 1 8 19 1 14 2 8 26	I 0 0 0 0 12 0 0 1 0 3	6 1 0 13 22 39 7 13 10 15 35	0 0 0 1 0 0 0 0	11 0 0 0 0 0 0 0 0 0 0 0 0 0 0 0 0 0 0	0 0 0 0 0 0 0 0 0 0 0 0 0 0 0 0 0 0 0	1.50 0.00 0.00 1.45 1.55 1.28 1.47 0.98 1.33 1.52
* C E F G	Carasiti, Matt Carle, Shane Carpenter, Ryan Diaz, Jairo inright, Barry isstevez, Carlos arris, James Iemer, Matt Gonzalez, Nelson Gray, Jon	0 1 3 10 0 5 1 1 8 0	I 0 I 5 9 I 4 4 3 7 I	*.** 0.00 2.37 5.37 4.15 5.00 6.96 1.34 4.62 5.76 4.18 1.93	1 27 36 27 20 12 33 31 26 16 2	4 0 0 0 3 25 0 12 0 0 21 0 2	0 0 0 0 0 1 0 0 0 0	0 0 0 0 0 0 0 0 0 0 0 0 0 0 0 0	0 0 0 13 1 0 3 0 4 2 0 0	0 0 16 4 0 7 3 0 0	18.2 0.0 1.0 30.1 62.0 156.0 18.0 63.1 33.2 39.0 126.2 32.1 9.1	22 4 0 31 74 161 16 80 23 37 158 26 10	13 5 0 9 38 74 10 50 6 22 85 16 6	10 5 0 8 37 72 10 49 5 20 81 15 2	2 0 0 1 8 19 1 14 2 8 26 4 2	1 0 0 0 0 12 0 0 1 0 3 1	6 1 0 13 22 39 7 13 10 15 35 18	0 0 0 1 0 0 0 0 1	11 0 0 1 0 1 0 1 1 1 1 1 1 1 1 1 1 1 1	0 0 0 0 0 0 0 0 0 0 0 0 0 0 0 0 0 0 0	1.50 0.00 0.00 1.45 1.55 1.28 1.27 0.98 1.33 1.52 1.36
* C E F F C C C C C F F C C C C C C C C C	Carasiti, Matt Carle, Shane Carpenter, Ryan Diaz, Jairo Diaz, Jairo Diright, Barry Stevez, Carlos arris, James Jemer, Matt Gonzalez, Nelson Gray, Jon Herrera, Rosell	0 1 3 10 0 5 1 1 8 0 0	I 0 1 5 9 1 4 4 3 7 I 0	*.*** 0.00 2.37 5.37 4.15 5.00 6.96 1.34 4.62 5.76 4.18 1.93 9.00	1 27 36 27 20 12 33 31 26 16 2	4 0 0 0 3 25 0 12 0 0 21 0 2	0 0 0 0 0 0 0 0 0 0		0 0 0 13 1 0 3 0 4 2 0 0	0 0 16 4 0 7 3 0 0	18.2 0.0 1.0 30.1 62.0 156.0 18.0 63.1 33.2 39.0 126.2 32.1 9.1 1.0	22 4 0 31 74 161 16 80 23 37 158 26 10 2	13 5 0 9 38 74 10 50 6 22 85 16 6	10 5 0 8 37 72 10 49 5 20 81 15 2	2 0 0 1 8 19 1 14 2 8 26 4 2	1 0 0 0 0 12 0 0 1 0 3 1	6 1 0 13 22 39 7 13 10 15 35 18 5	0 0 0 1 0 0 0 0 1 0 0	11 0 0 1 43 1 50 1 17 47 1 47 1 48 1 24 1 13 0 47	0 0 0 0 0 0 0 0 0 0 0 0 0 0 0 0 0 0 0	1.50 0.00 0.00 1.45 1.55 1.28 1.47 0.98 1.33 1.52 1.36 1.61 2.00
* C C E E E F F C C C C + + + + + + + + + + + + + +	Carasiti, Matt Larle, Shane Carpenter, Ryan Diaz, Jairo inright, Barry stevez, Carlos arris, James lemer, Matt Gonzalez, Nelson Gray, Jon derrera, Rosell douse, Austin doward, Sam	0 1 3 10 0 5 1 1 8 0 0 0 3 8 4	I 0 I 5 9 I 4 4 4 3 7 I 0 0 0 3 2 2 4	*.*** 0.00 2.37 5.37 4.15 5.00 6.96 1.34 4.62 5.76 4.18 1.93 9.00 4.71 1.85 3.89	1 1 27 36 27 20 12 33 31 26 16 2 1 10 49	4 0 0 0 3 25 0 12 0 0 21 0 2 0 10 10 10 10 10 10 10 10 10 10 10 10 1	0 0 0 0 0 0 0 0 0 0 0 0 0 0 0 0 0 0 0	0 0 0 0 0 0 0 0 0 0 0 0	0 0 0 13 1 0 3 0 4 2 0 0 0 0 0 0	0 0 16 4 0 4 0 7 3 0 0 0 0	18.2 0.0 1.0 30.1 62.0 156.0 18.0 63.1 33.2 39.0 126.2 32.1 9.1 1.0 49.2 68.0 81.0	22 4 0 31 74 161 16 80 23 37 158 26 10 2 44 56	13 5 0 9 38 74 10 50 6 22 85 16 6 1 31 16 35	10 5 0 8 37 72 10 49 5 20 81 15 2 1 26 14 35	2 0 0 1 8 19 1 14 2 8 26 4 2 1 3 2 6	0 0 0 0 0 12 0 0 0 1 0 3 1 0 0 5 0 0 3 1 0 0 0 0 0 0 0 0 0 0 0 0 0 0 0 0	6 1 0 13 22 39 7 13 10 15 35 18 5 0 19 23 33	0 0 0 0 1 0 0 0 0 0 0 0 0 0 0 0 0 0 0 0	11 0 0 0 0 0 0 0 0 0 0 0 0 0 0 0 0 0 0	0 0 0 0 0 0 0 0 0 0 0 0 0 0 0 0 0 0 0	1.50 0.00 0.00 1.45 1.55 1.28 1.28 1.47 0.98 1.33 1.52 1.36 1.61 2.00 1.27 1.16
# C C C C C C C C C C C C C C C C C C C	Carasiti, Matt Carle, Shane Carpenter, Ryan Daz, Jairo Inright, Barry Sstevez, Carlos Arris, James Idemer, Matt Jonzalez, Nelson Gray, Jon Herrera, Rosell Hoffman, Jeff Howard, Sam emiola, Zach	0 1 3 10 0 5 1 1 8 0 0 0 3 8 4 5	I 0 I 5 9 I 4 4 4 3 7 I 0 0 0 3 2 2 4 5 5	*.** 0.00 2.37 5.37 4.15 5.00 6.96 1.34 4.62 5.76 4.18 1.93 9.00 4.71 1.85 3.89 6.83	1 1 27 36 27 20 12 33 31 26 16 2 1 10 49 15	4 0 0 0 3 25 0 0 12 0 0 21 0 2 0 0 10 10 10 10 10 10 10 10 10 10 10 10	0 0 0 0 0 0 0 0 0 0 0 0 0 0 0 0 0 0 0	0 0 0 0 0 0 0 0 0 0 0 0 0 0 0 0 0 0 0	0 0 0 13 1 0 3 0 4 2 0 0 0 0 0 0 3	0 0 0 116 4 0 0 7 3 0 0 0 0 0 0 0 0 0 0 0 0 0 0 0 0	18.2 0.0 1.0 30.1 62.0 156.0 18.0 63.1 33.2 39.0 126.2 32.1 9.1 1.0 49.2 68.0 81.0 81.2	22 4 0 31 74 161 16 80 23 37 158 26 10 2 44 56 82	13 5 0 9 38 74 10 50 6 22 85 16 6 1 31 16 35 65	10 5 0 8 37 72 10 49 5 20 81 15 2 1 26 14 35 62	2 0 0 1 8 19 1 14 2 8 26 4 2 1 3 2 6 13	1 0 0 0 0 1 1 0 0 0 1 0 0 0 0 0 1 0	6 I O O I I O O O O O O O O O O O O O O	0 0 0 0 1 0 0 0 0 0 0 0 0 0 0 0 0 0 0 0	11 0 0 0 0 0 0 0 0 0 0 0 0 0 0 0 0 0 0	0 0 0 0 0 0 0 0 0 0 0 0 0 0 0 0 0 0 0	1.50 0.00 0.00 1.45 1.55 1.28 1.28 1.47 0.98 1.33 1.52 1.36 1.61 2.00 1.27 1.16
# C C C C C C C C C C C C C C C C C C C	Carasiti, Matt Larle, Shane Carpenter, Ryan Diaz, Jairo Larght, Barry Stevez, Carlos Arris, James Hemer, Matt Sonzalez, Nelson Gray, Jon Herrera, Rosell Hoduse, Austin Hodward, Sam emiola, Zach minian, Johendi	0 1 3 10 0 5 1 1 8 0 0 0 3 8 4 5	I 0 I 5 9 I 4 4 3 3 7 I 0 0 0 3 2 2 4 5 5 2	**** 0.00 2.37 5.37 4.15 5.00 6.96 1.34 4.62 5.76 4.18 1.93 9.00 4.71 1.85 3.89 6.83 5.04	1 1 27 36 27 20 12 33 31 26 16 2 1 10 49 15 16 18	4 0 0 0 3 25 0 0 12 0 0 21 0 2 0 10 0 11 10 10 10 11 10 10 10 10 10 10	0 0 0 0 0 0 0 0 0 0 0 0 0 0 0 0 0 0 0	0 0 0 0 0 0 0 0 0 0 0 0 0 0 0 0 0 0 0	0 0 0 13 1 0 3 0 4 2 0 0 0 0 0 0 3 0 0	0 0 0 116 4 0 0 7 3 0 0 0 0 0 0 0 0 0 0 0 0 0 0 0 0	18.2 0.0 1.0 30.1 62.0 156.0 18.0 63.1 33.2 39.0 126.2 32.1 9.1 1.0 49.2 68.0 81.0 81.2 30.1	22 4 0 31 74 161 16 80 23 37 158 26 10 2 44 56 82 104 28	13 5 0 9 38 74 10 50 6 22 85 16 6 1 31 16 35 65 19	10 5 0 8 37 72 10 49 5 20 81 15 2 1 26 14 35 62 17	2 0 0 1 8 19 1 14 2 8 26 4 2 1 3 2 6 1 3 3 3	1 0 0 0 0 1 1 0 0 0 1 0 0 0 0 0 0 0 0 0	6 I O O I I O O O O O O O O O O O O O O	0 0 0 0 1 0 0 0 0 0 0 0 0 0 0 0 0 0 0 0	11 0 0 0 0 0 0 0 0 0 0 0 0 0 0 0 0 0 0	0 0 0 0 0 0 0 0 0 0 0 0 0 0 0 0 0 0 0	1.50 0.00 0.00 1.45 1.55 1.28 1.28 1.47 0.98 1.33 1.52 1.36 1.61 2.00 1.27 1.16 1.42 1.74
B B C C C C C C C C C C C C C C C C C C	Carasiti, Matt Larle, Shane Carpenter, Ryan Diaz, Jairo Largenter, Ryan Diaz, Jairo Largenter, Ryan Diaz, Jairo Larry La	0 1 3 10 0 5 1 1 8 0 0 0 3 8 4 5 1 2	I 0 I 5 9 I 4 4 4 3 7 I 0 0 0 3 2 2 4 5 5	*.** 0.00 2.37 5.37 4.15 5.00 6.96 1.34 4.62 5.76 4.18 1.93 9.00 4.71 1.85 3.89 6.83	1 1 27 36 27 20 12 33 31 26 16 2 1 10 49 15	4 0 0 0 3 25 0 0 12 0 0 21 0 2 0 0 10 10 10 10 10 10 10 10 10 10 10 10	0 0 0 0 0 0 0 0 0 0 0 0 0 0 0 0 0 0 0	0 0 0 0 0 0 0 0 0 0 0 0 0 0 0 0 0 0 0	0 0 0 13 1 0 3 0 4 2 0 0 0 0 0 0 3	0 0 0 116 4 0 0 7 3 0 0 0 0 0 0 0 0 0 0 0 0 0 0 0 0	18.2 0.0 1.0 30.1 62.0 156.0 18.0 63.1 33.2 39.0 126.2 32.1 9.1 1.0 49.2 68.0 81.0 81.2	22 4 0 31 74 161 16 80 23 37 158 26 10 2 44 56 82	13 5 0 9 38 74 10 50 6 22 85 16 6 1 31 16 35 65	10 5 0 8 37 72 10 49 5 20 81 15 2 1 26 14 35 62	2 0 0 1 8 19 1 14 2 8 26 4 2 1 3 2 6 13	1 0 0 0 0 1 1 0 0 0 1 0 0 0 0 0 1 0	6 I O O I I O O O O O O O O O O O O O O	0 0 0 0 1 0 0 0 0 0 0 0 0 0 0 0 0 0 0 0	111 0 43 43 45 50 161 17 47 47 47 47 41 18 81 24 41 13 30 47 53 64 40 17 53 64 40 17 53 664 67 53 664 67 53 664 67 53 664 67 53 664 67 53 664 67 53 664 67 53 664 67 53 664 67 53 664 67 53 664 67 53 664 67 53 664 67 53 664 67 53 664 67 53 664 67 53 67 57 57 57 57 57 57 57 57 57 57 57 57 57	0 0 0 0 0 0 0 0 0 0 0 0 0 0 0 0 0 0 0	1.50 0.00 0.00 1.45 1.55 1.28 1.28 1.47 0.98 1.33 1.52 1.36 1.61 2.00 1.27 1.16
# C C C C C C C C C C C C C C C C C C C	Carasiti, Matt Larle, Shane Carpenter, Ryan Diaz, Jairo Larght, Barry Stevez, Carlos Arris, James Hemer, Matt Sonzalez, Nelson Gray, Jon Herrera, Rosell Hoduse, Austin Hodward, Sam emiola, Zach minian, Johendi	0 1 3 10 0 5 1 1 8 0 0 0 3 8 4 5 1 2	I 0 I 5 9 I 4 4 3 3 7 I 0 0 0 3 2 4 4 5 5 2 2 2	**** 0.00 2.37 5.37 4.15 5.00 6.96 1.34 4.62 5.76 4.18 1.93 9.00 4.71 1.85 3.89 6.83 5.04 5.54	1 1 27 36 27 20 12 33 31 26 16 2 1 10 49 15 16 18 27	4 0 0 0 3 25 0 0 12 0 0 21 0 2 0 10 0 11 10 10 10 11 10 10 10 10 10 10	0 0 0 0 0 0 0 0 0 0 0 0 0 0 0 0 0 0 0	0 0 0 0 0 0 0 0 0 0 0 0 0 0 0 0 0 0 0	0 0 13 1 0 3 0 4 2 0 0 0 0 0 0 0 0 0 0 0 0 0 0 0 0 0	0 0 0 16 4 0 7 3 0 0 0 0 0 0 0 1 0 0 1 0 0 0 0 0 0 0 0	18.2 0.0 1.0 30.1 62.0 156.0 18.0 63.1 33.2 39.0 126.2 32.1 9.1 1.0 49.2 68.0 81.0 81.2 30.1 37.1	22 4 0 31 74 161 16 80 23 37 158 26 10 2 44 56 82 104 28 37	13 5 0 9 38 74 10 50 6 22 85 16 6 1 31 16 35 65 19 23	10 5 0 8 37 72 10 49 5 20 81 15 2 1 26 14 35 62 17 23	2 0 0 1 8 19 1 14 2 8 26 4 2 1 3 2 6 1 3 3 4	0	6 I O I I I O I I I I I I I I I I I I I	0 0 0 0 0 0 0 0 0 0 0 0 0 0 0 0 0 0 0	11 0 4 4 4 5 5 6 4 4 4 6 1 7 5 5 3 1 8 1 8 1 8 1 8 1 8 1 8 1 8 1 8 1 8 1	0 0 0 0 0 0 0 0 0 0 0 0 0 0 0 0 0 0 0	1.50 0.00 0.00 1.45 1.55 1.28 1.47 0.98 1.33 1.52 1.36 1.61 2.00 1.27 1.16 1.42
# C C C C C C C C C C C C C C C C C C C	Carasiti, Matt Larle, Shane Carpenter, Ryan Diaz, Jairo inright, Barry stevez, Carlos arris, James lemen, Matt Gonzalez, Nelson Gray, Jon derrera, Rosell doward, Sam emiola, Zach minian, Johendi ee, C.C. Arquez, German	0 1 3 10 0 5 1 1 8 0 0 0 3 8 4 5 1 1 2	I 0 I 5 9 I 4 4 3 7 I 0 0 3 2 4 5 5 2 2 0 0	**** 0.00 2.37 5.37 4.15 5.00 6.96 1.34 4.62 5.76 4.18 1.93 9.00 4.71 1.85 3.89 6.83 5.04 5.54 2.70	1	4 0 0 0 0 3 25 0 12 0 0 21 0 2 0 0 10 0 11 10 10 10 10 10 10 10 10 10	0 0 0 0 0 0 0 0 0 0 0 0 0 0 0 0 0 0 0	0 0 0 0 0 0 0 0 0 0 0 0 0 0 0 0 0 0 0	0 0 13 1 0 3 0 4 2 0 0 0 0 0 0 0 0 0 0 0 0 0 0 0 0 0	0 0 0 16 4 0 7 3 0 0 0 0 0 0 1 0 0 1 1 0 0 0 0 0 0 0 0	18.2 0.0 1.0 30.1 62.0 156.0 18.0 63.1 39.0 126.2 32.1 9.1 1.0 49.2 68.0 81.2 30.1 37.1 10.0	22 4 0 31 74 161 16 80 23 37 158 26 10 2 44 56 82 104 28 37 8	13 5 0 9 38 74 10 50 6 22 85 16 6 6 1 16 35 65 19 23 3	10 5 0 8 37 72 10 49 5 20 81 15 2 1 26 14 35 62 17 23 3	2 0 0 1 8 19 1 14 2 8 26 4 2 1 3 2 6 13 3 4 2	0	6 I O I I O I I I O I I O I I O I I O I I O I I O I I O I I O I I O I I O I I O I I O I I O I I O I I O I I O I I O I I O I I O I	0 0 0 0 0 0 0 0 0 0 0 0 0 0 0 0 0 0 0	111 0 4 4 4 5 5 6 4 4 6 4 6 4 6 6 4 6 4 6 6 6 6	0 0 0 0 0 0 0 0 0 0 0 0 0 0 0 0 0 0 0	1.50 0.00 0.00 1.45 1.55 1.28 1.47 0.98 1.33 1.52 1.36 1.61 2.00 1.27 1.16 1.42 1.74 1.65 1.42
* C C C E E E F F C C C H H H * H J I I L N N N N N	Carasiti, Matt Larle, Shane Carpenter, Ryan Diaz, Jairo Diaz, Jairo Diaz, Jairo Diaz, Jairo Diaz, Jairo Diaz, Jairo Diaz, Jairo Diaz, Jairo Diaz, Jairo Diaz, Jairo Diaz, Jairo Diaz, Matt Diaz, Matt Diaz, Matt Diaz, Joh Diaz, Matt D	0 1 3 10 0 5 1 1 8 0 0 0 3 3 8 4 5 1 2 0 3 1 1 2 0 3 1 1 2 1 2 1 2 1 2 1 2 3 3 3 3 3 3 3 3 3 3 3 3 3	I 0 I 5 9 I 4 4 4 3 7 I 0 0 3 2 2 4 5 5 2 2 0 0 2 I 0 0	*** 0.00 2.37 5.37 4.15 5.00 6.96 4.34 4.62 5.76 4.18 1.93 9.00 4.71 1.85 3.89 6.83 5.54 2.70 4.18 6.79 1.80	1	4 0 0 0 3 25 0 0 0 2 1 0 0 2 0 10 0 14 15 1 0 0 10 10 10 10 10 10 10 10 10 10 10	0 0 0 0 0 0 0 0 0 0 0 0 0 0 0 0 0 0 0	0 0 0 0 0 0 0 0 0 0 0 0 0 0 0 0 0 0 0	0 0 0 13 1 0 3 0 4 2 0 0 0 0 0 0 0 0 0 0 0 0 0 0 0 0 0	0 0 0 116 4 0 4 0 7 3 3 0 0 0 0 0 0 0 0 0 0 0 0 0 0 0 0	18.2 0.0 1.0 30.1 62.0 18.0 63.1 33.2 39.0 49.2 68.0 81.2 30.1 37.1 10.0 47.1 54.1 55.0	22 4 0 31 74 161 16 80 23 37 158 26 10 2 44 56 82 104 28 37 8 8 6 104 6 8 6 6 6 6 7 8 8 7 8 8 8 8 8 8 8 8 8 8	13 5 0 9 38 74 10 50 6 6 22 85 16 6 1 31 16 35 65 19 23 3 3 27 41 3	10 5 0 8 37 72 10 49 5 20 81 15 2 1 26 14 35 62 17 23 3 22 41	2 0 0 1 8 19 1 14 2 8 26 4 2 1 3 2 6 13 3 4 2 4 10 0 0 0	I 0 0 0 0 0 12 0 0 0 1 0 0 0 5 0 0 3 2 2 1 0 0 2 4 0 0	6	0 0 0 0 1 0 0 0 0 0 0 0 0 0 0 0 0 0 0 0	11 0 43 50 50 11 11 11 11 11 11 11 11 11 11 11 11 11	0 0 0 0 0 0 0 0 0 0 0 0 0 0 0 0 0 0 0	1.50 0.00 0.00 1.45 1.28 1.28 1.28 1.33 1.52 1.36 1.61 2.00 1.27 1.16 1.42 0.80 1.74 1.65 1.42 0.80
* C C E E E F F C C C H H H H M M M M M M M M M M M M M	Carasiti, Matt Larle, Shane Carpenter, Ryan Daiz, Jairo inright, Barry stevez, Carlos arris, James lemen, Matt Gonzalez, Nelson Gray, Jon derrera, Rosell doffman, Jeff douse, Austin doward, Sam emiola, Zach minian, Johendi ee, C.C. darquez, German foll, Sam fulsgrave, Harrison liebla, Luis Dberg, Scott	0 1 3 10 0 5 1 1 8 0 0 0 3 8 4 5 1 2 0 3 1 1 2 1 1 2 1 2 3 3 3 4 5 1 1 2 3 3 3 3 3 3 3 3 3 3 3 3 3	I 0 I 5 9 I 4 4 4 3 3 7 I 0 0 0 3 2 2 4 5 5 2 2 2 0 0 2 I 0 0 0	*** 0.00 2.37 5.37 4.15 5.00 6.96 1.34 4.62 5.76 4.18 1.93 9.00 4.71 1.85 3.89 6.83 5.04 5.54 2.70 4.18 6.79 1.80 2.08	1	4 0 0 0 3 25 0 0 12 0 0 21 0 2 0 0 14 15 1 0 2 0 0 15 15 15 15 15 16 16 16 16 16 16 16 16 16 16 16 16 16	0 0 0 0 0 0 0 0 0 0 0 0 0 0 0 0 0 0 0	0 0 0 0 0 0 0 0 0 0 0 0 0 0 0 0 0 0 0	0 0 0 13 1 0 3 0 4 2 0 0 0 0 0 0 0 0 0 0 0 0 0 0 0 0 0	0 0 0 16 4 0 7 3 0 0 0 0 0 0 0 0 1 0 0 0 0 0 0 0 0 0 0	18.2 0.0 1.0 30.1 62.0 18.0 63.1 33.2 39.0 49.2 68.0 81.2 30.1 37.1 10.0 47.1 54.1 5.0 4.1	22 4 0 31 74 161 16 80 23 37 158 26 10 2 44 56 82 104 28 37 8 8 104 28 6 6 6 6 6 6 6 6 6 6 6 7 8 8 7 8 8 8 6 6 6 6	13 5 0 9 38 74 10 50 6 22 85 16 6 1 35 65 19 23 3 3 27 41 3 1	10 5 0 8 37 72 10 49 5 20 81 15 2 1 26 14 35 62 17 23 3 22 41 1	2 0 0 1 8 19 1 14 2 8 226 4 2 1 3 2 6 13 3 4 2 4 10 0 0 0 0 0 0 0 0 0 0 0 0 0 0 0 0 0	I 0 0 0 0 0 12 0 0 0 1 0 0 0 5 0 0 3 2 2 1 0 0 2 4 0 0 0	6	0 0 0 0 1 0 0 0 0 0 0 0 0 0 0 0 0 0 0 0	11 0 44 43 44 41 41 13 44 15 53 44 40 17 53 18 81 81 81 81 81 81 81 81 81 81 81 81	0 0 0 0 0 0 0 0 0 0 0 0 0 0 0 0 0 0 0	1.50 0.00 0.00 1.45 1.28 1.28 1.28 1.36 1.52 1.36 1.61 1.42 1.74 1.42 0.80 1.56 1.66 1.66 1.66 0.69
* C C E E E F F C C C H H H M M M M M M M M M M M M M M	Carasiti, Matt Larle, Shane Carpenter, Ryan Diaz, Jairo inright, Barry stevez, Carlos arris, James Iemer, Matt Gonzalez, Nelson Gray, Jon derrera, Rosell Hoffman, Jeff Hodouse, Austin Howard, Sam emiola, Zach minian, Johendi ee, C.C. farquez, German foli, Sam fusgrave, Harrison Johen, Luis Deerg, Scott Qualls, Chad	0 1 3 10 0 5 1 1 8 0 0 0 3 8 4 5 1 2 0 3 1 1 2 1 1 2 1 2 3 3 3 3 4 5 1 1 1 2 1 2 3 3 3 3 3 3 3 3 3 3 3 3 3	I 0 I 5 9 I 4 4 3 7 I 0 0 3 2 4 5 2 2 0 2 I 0 0 0 0	*,** 0.00 2.37 5.37 4.15 5.00 6.96 1.34 4.62 5.76 4.18 1.93 9.00 4.71 1.85 3.89 6.83 5.04 5.54 2.70 4.18 6.79 1.80 2.08 1.80	1	4 0 0 0 3 25 0 0 21 0 2 0 0 10 0 14 15 1 0 2 0 12 0 0 15 15 15 15 16 16 16 17 17 18 18 18 18 18 18 18 18 18 18 18 18 18	0 0 0 0 0 0 0 0 0 0 0 0 0 0 0 0 0 0 0	0 0 0 0 0 0 0 0 0 0 0 0 0 0 0 0 0 0 0	0 0 0 13 1 0 3 0 4 2 0 0 0 0 0 0 0 0 0 0 0 0 0 0 0 0 0	0 0 0 16 4 0 7 3 0 0 0 0 0 0 0 1 0 0 0 0 0 0 0 0 0 0 0	18.2 0.0 1.0 30.1 62.0 156.0 18.0 63.1 1.0 49.2 68.0 81.0 81.0 47.1 10.0 47.1 54.1 5.0	22 4 0 31 74 161 16 80 23 37 158 26 10 2 44 56 82 104 28 37 8 8 6 64 6 6 6 6 6 6 6 6 6 6 6 6 6 6 6	13 5 0 9 38 74 10 50 6 22 85 16 6 1 31 16 55 19 23 3 27 41 3 1	10 5 0 8 37 72 10 49 5 20 81 11 26 12 12 12 13 23 3 22 41 1	2 0 0 1 8 19 1 14 2 8 226 4 2 1 3 2 6 13 3 4 2 4 10 0 0 0 0 0 0 0 0 0 0 0 0 0 0 0 0 0	I 0 0 0 0 0 12 0 0 0 1 0 0 0 0 1 0 0 0 0	6	0 0 0 0 1 0 0 0 0 0 0 0 0 0 0 0 0 0 0 0	11	0 0 0 0 0 0 0 0 0 0 0 0 0 0 0 0 0 0 0	1.50 0.00 0.00 1.45 1.28 1.28 1.47 0.98 1.52 1.36 1.61 1.42 1.74 1.65 1.42 0.80 1.56 1.66 1.66 0.69 1.20
* C C C E E E F F C C C H H H H * H M I I L M M M M M M M M M M M M M M M M	Carasiti, Matt Carle, Shane Carpenter, Ryan Diaz, Jairo Diaz, Jairo Diaz, Jairo Diaz, Jairo Diaz, Jairo Diaz, Jairo Diaz, Jairo Diaz, Jairo Diaz, Jairo Diaz, Jairo Diaz, Jairo Diaz, Lesson Gray, Jon Derrera, Rosell Hoffman, Jeff Hotouse, Austin Howard, Sam amiola, Zach minian, Johendi Diaz, Card Diaz, German Holl, Sam Husgrave, Harrison Diebla, Luis Dober, Scott Dualls, Chad Doose, Cact Loualls, Chad Doose, Zacct Dualls, Chad Doose, Zacct Dales, Cact Dualls, Chad Doose, Zacct Dales, Cact Dualls, Chad Doose, Cacct Dualls, Chad Doose, Zacct Dales, Cact Diaz, Cact Diaz, Cact Diaz, Dales, Cact Diaz, Ca	0	I 0 I 5 9 I 4 4 3 7 I 0 0 3 2 4 5 2 2 0 2 I 0 0 0 0 0	*.** 0.00 2.37 5.37 5.37 5.50 6.96 1.34 4.62 5.76 4.18 1.93 9.00 4.71 1.85 3.89 5.04 5.54 2.70 4.18 6.79 2.08 1.80 2.13		4 0 0 0 3 25 0 12 0 0 2 1 0 0 2 0 0 1 1 0 0 0 1 1 0 0 0 1 1 0 0 1 1 1 0 1 1 1 1 0 1 1 1 0	0 0 0 0 0 0 0 0 0 0 0 0 0 0 0 0 0 0 0	0 0 0 0 0 0 0 0 0 0 0 0 0 0 0 0 0 0 0	0 0 0 13 1 0 3 0 0 0 0 0 0 0 0 0 0 0 0 0	0 0 0 16 4 0 7 3 0 0 0 0 0 0 0 1 1 1 1 1 0 0 0 0 0 0 0	18.2 0.0 1.0 1.0 156.0 18.0 63.1 33.2 39.0 126.2 32.1 1.0 49.2 68.0 81.2 30.1 37.1 10.0 47.1 5.0 4.1 5.0 12.2	22 4 0 31 74 161 16 80 23 37 158 26 10 2 44 56 82 104 28 37 8 56 64 64 6 2 5 8	13 5 0 9 38 74 10 50 6 22 85 86 1 16 33 116 33 27 41 3 1 1 1 3	10 5 0 8 37 72 10 49 5 20 81 15 2 2 1 26 14 35 22 17 23 3 22 41 1 1	2 0 0 1 8 19 1 14 2 8 26 4 2 1 3 2 6 13 3 4 2 4 10 0 0 0 0 0 0 0 0 0 0 0 0 0 0 0 0 0	I 0 0 0 0 0 12 0 0 0 1 0 0 0 0 0 0 0 0 0	6	0 0 0 0 1 0 0 0 0 0 0 0 0 0 0 0 0 0 0 0	11	0 0 0 0 0 0 0 0 0 0 0 0 0 0 0 0 0 0 0	1.50 0.00 0.00 1.45 1.28 1.28 1.47 0.98 1.33 1.52 1.36 1.61 2.00 1.27 1.16 1.42 1.74 1.65 1.42 0.80 0.69 0.69 0.69 0.69 0.69 0.69 0.69 0.6
* C C C E E E F F C C C H H H H M M I I L M M M M C C R R R	Carasiti, Matt Larle, Shane Carpenter, Ryan Diaz, Jairo inright, Barry stevez, Carlos arris, James Iemer, Matt Gonzalez, Nelson Gray, Jon derrera, Rosell Hoffman, Jeff Hodouse, Austin Howard, Sam emiola, Zach minian, Johendi ee, C.C. farquez, German foli, Sam fusgrave, Harrison Johen, Luis Deerg, Scott Qualls, Chad	0 1 3 10 0 5 1 1 8 0 0 0 3 8 4 5 1 2 0 3 1 1 2 1 1 2 1 2 3 3 3 3 4 5 1 1 1 2 1 2 3 3 3 3 3 3 3 3 3 3 3 3 3	I 0 I 5 9 I 4 4 3 7 I 0 0 3 2 4 5 2 2 0 2 I 0 0 0 0	*,** 0.00 2.37 5.37 4.15 5.00 6.96 1.34 4.62 5.76 4.18 1.93 9.00 4.71 1.85 3.89 6.83 5.04 5.54 2.70 4.18 6.79 1.80 2.08 1.80	1	4 0 0 0 3 25 0 0 21 0 2 0 0 10 0 14 15 1 0 2 0 12 0 0 15 15 15 15 16 16 16 17 17 18 18 18 18 18 18 18 18 18 18 18 18 18	0 0 0 0 0 0 0 0 0 0 0 0 0 0 0 0 0 0 0	0 0 0 0 0 0 0 0 0 0 0 0 0 0 0 0 0 0 0	0 0 0 13 1 0 3 0 4 2 0 0 0 0 0 0 0 0 0 0 0 0 0 0 0 0 0	0 0 0 16 4 0 7 3 0 0 0 0 0 0 0 1 0 0 0 0 0 0 0 0 0 0 0	18.2 0.0 1.0 30.1 62.0 156.0 18.0 63.1 1.0 49.2 68.0 81.0 81.0 47.1 10.0 47.1 54.1 5.0	22 4 0 31 74 161 16 80 23 37 158 26 10 2 44 56 82 104 28 37 8 8 6 64 6 6 6 6 6 6 6 6 6 6 6 6 6 6 6	13 5 0 9 38 74 10 50 6 22 85 16 6 1 31 16 55 19 23 3 27 41 3 1	10 5 0 8 37 72 10 49 5 20 81 11 26 12 12 12 13 23 3 22 41 1	2 0 0 1 8 19 1 14 2 8 226 4 2 1 3 2 6 13 3 4 2 4 10 0 0 0 0 0 0 0 0 0 0 0 0 0 0 0 0 0	I 0 0 0 0 0 12 0 0 0 1 0 0 0 0 1 0 0 0 0	6	0 0 0 0 1 0 0 0 0 0 0 0 0 0 0 0 0 0 0 0	11	0 0 0 0 0 0 0 0 0 0 0 0 0 0 0 0 0 0 0	1.50 0.00 0.00 1.45 1.28 1.28 1.47 0.98 1.52 1.36 1.61 1.42 1.74 1.65 1.42 0.80 1.56 1.66 1.66 0.69 1.20
* C C C E E E F F C C C H H H H J J J L N N N N C C R R R R R	Carasiti, Matt Carale, Shane Carpenter, Ryan Daz, Jairo Daz, Jairo Daz, Jairo Daz, Jairo Daz, Jairo Darght, Barry Sistevez, Carlos Jarris, James Jemer, Matt Jonapher, Matt Jonapher, Matt Jonapher, Matt Jonapher, Matt Jonapher, Matt Jonapher, Matt Jonapher, Matt Jonapher, Matt Jonapher, Matt Jonapher, Matt Jonapher, Jen Jonapher, Jonapher Johan Jo	0 1 3 10 0 5 1 1 8 0 0 0 0 3 8 4 5 1 2 0 0 3 8 1 1 1 2 0 0 0 0 0 0 0 0 0 0 0 0 0 0 0 0	I 0 I 5 9 I 4 4 4 3 7 I 0 0 3 2 2 4 5 5 2 2 0 0 0 0 0 0 0 2	*,** 0.00 2.37 5.37 4.15 5.00 6.96 1.34 4.62 5.76 4.18 9.00 4.71 1.85 3.89 5.04 5.54 2.70 4.18 6.79 1.80 2.18 1.80 2.13 2.45	1	4 0 0 0 3 25 0 0 12 0 0 2 1 0 0 2 1 0 0 1 1 5 1 1 1 5 1 1 1 1 1 1 1 1 1 1	0 0 0 0 0 0 0 0 0 0 0 0 0 0 0 0 0 0 0	0 0 0 0 0 0 0 0 0 0 0 0 0 0 0 0 0 0 0	0 0 0 1 1 0 3 0 4 2 0 0 0 0 0 0 0 0 0 0 0 0 0 0 0 0 0	0 0 0 16 4 0 7 3 0 0 0 0 0 0 0 1 1 1 1 1 0 0 0 0 0 0 0	18.2 0.0 1.0 10.1 156.0 18.0 63.1 33.2 39.0 126.2 32.1 1.0 49.2 68.0 81.0 81.2 30.1 37.1 10.0 4.1 5.0 4.1 5.0 4.1 5.0 4.1 5.0 4.1 5.0 4.1 5.0 4.1 5.0 4.1 5.0 6.1 6.1 6.1 6.1 6.1 6.1 6.1 6.1	22 4 0 31 74 161 16 80 23 37 158 26 10 2 44 28 37 8 56 64 6 6 2 5 8 8 9 9 9 9 9 9 9 9 9 9 9 9 9 9 9 9 9	13 5 0 9 38 74 10 50 6 6 1 31 16 35 65 19 23 3 27 41 3 1 1	10 5 0 8 37 72 10 49 5 2 2 1 15 2 2 14 35 62 17 23 3 3 22 41 1 1 1 1 1 1 1 1 1 1 1 1 1 1 1 1 1	2 0 0 1 8 19 1 14 2 8 26 4 2 1 3 2 6 1 3 4 2 4 1 0 0 0 0 0 0 0 0 0 0 0 0 0 0 0 0 0 0	I 0 0 0 0 0 12 0 0 0 1 0 0 0 0 0 0 0 0 0	6	0 0 0 0 1 0 0 0 0 0 0 0 0 0 0 0 0 0 0 0	11	0 0 0 0 0 0 0 0 0 0 0 0 0 0 0 0 0 0 0	1.50 0.00 0.00 1.45 1.28 1.28 1.27 1.16 1.27 1.16 1.42 0.80 1.55 1.47 1.65 1.42 0.80 1.56 1.61 1.65 1.42 0.80 1.55
* C C C E E E F F C C C H H H H J J I L L M M M N C C R R R R R S	Carasiti, Matt Carle, Shane Carpenter, Ryan Diaz, Jairo Inright, Barry Stevez, Carlos arris, James Iemer, Matt Gonzalez, Nelson Gray, Jon Herrera, Rosell Hoffman, Jeff House, Austin Howard, Sam emiola, Zach minian, Johendi ee, C.C. Aarquez, German Holl, Sam Uusgrave, Harrison Heibala, Luis Dberg, Scott Luuslis, Chad Loosscup, Zac Loosscup, Zac Loosscup, Zac Lousin, Chris	0 1 3 10 0 5 1 1 8 0 0 0 3 8 4 5 1 2 0 3 3 1 1 1 2 1 1 1 2 1 1 1 1 1 1 1 1 1 1 1 1 1	I 0 I 5 9 I 4 4 3 7 I 0 0 3 2 2 4 5 5 2 2 0 0 0 0 0 0 0 2 0	*.** 0.00 2.37 5.17 5.00 6.96 1.34 4.62 4.18 1.93 9.00 4.71 3.89 6.83 5.04 5.54 2.70 4.18 6.79 1.80 2.08	1	4 0 0 0 3 25 0 0 2 10 0 2 0 10 0 14 15 1 0 2 0 10 0 11 0 10 10 10 10 10 10 10 10 10	0 0 0 0 0 0 0 0 0 0 0 0 0 0 0 0 0 0 0		0 0 0 1 1 0 3 0 4 2 2 0 0 0 0 0 0 0 0 0 0 0 0 0 0 0 0	0 0 0 16 4 0 7 3 0 0 0 0 0 0 0 0 0 0 0 0 0 0 0 0 0	18.2 0.0 1.0 30.1 62.0 156.0 18.0 63.1 33.2 39.0 126.2 32.1 9.1 1.0 49.2 68.0 81.0 47.1 10.0 47.1 5.0 4.1 5.0 6.0 6.0 6.0 6.0 6.0 6.0 6.0 6	22 4 0 31 74 161 16 80 22 3 37 158 26 10 2 44 56 82 104 28 37 8 6 6 6 6 6 6 6 6 6 6 6 6 6 6 6 6 6 6	13 5 0 9 38 74 10 50 6 16 6 1 31 16 35 65 19 23 3 27 41 3 1 1	10 5 0 8 37 72 10 49 5 20 81 115 2 1 26 14 35 62 17 23 3 22 41 1 1	2 0 0 1 8 19 1 14 2 8 26 4 2 1 3 2 6 1 3 3 4 2 4 1 0 0 0 0 0 0 0 0 0 0 0 0 0 0 0 0 0 0	I 0 0 0 0 0 12 0 0 0 1 0 0 0 0 0 0 0 0 0	6	0 0 0 0 0 0 0 0 0 0 0 0 0 0 0 0 0 0 0	11 0 0 1 1 1 1 1 1 1 1 1 1 1 1 1 1 1 1	0 0 0 0 0 0 0 0 0 0 0 0 0 0 0 0 0 0 0	1.50 0.00 0.00 1.45 1.28 1.28 1.28 1.33 1.52 1.36 1.61 1.61 1.42 0.80 1.56 1.42 0.80 0.69 1.60 0.69 1.60 0.69
* C C C F F C C C F F F C C C F F F C C C F F F C C C F F F C C C F F F F C C C F F F F C C C F F F F C C C F F F F C C C F F F F C C C F F F F C C C F F F F F C C C F F F F F C C C F F F F F F C C C F F F F F F C C C F F F F F C C C F F F F F C C C F F F F F C C C F F F F F C C C F F F F F C C C F F F F F C C C F F F F C C C F F F F F C C C F F F F F C C C F F F F F C C C F F F F F C C C F F F F F C C C F F F F F C C C F F F F F C C C F F F F F C C C F F F F F C C C F F F F F C C C F F F F F C C C F F F F F C C C F F F F F C C C F F F F F C C C F F F F F C C C F F F F F C C C F F F F F F C C C F F F F F F C C C F F F F F F F F F C C C F	Carasiti, Matt Carle, Shane Carpenter, Ryan Diaz, Jairo inright, Barry stevez, Carlos arris, James lemer, Matt Gonzalez, Nelson Gray, Jon derrera, Rosell doffman, Jeff douse, Austin doward, Sam emiola, Zach eminian, Johendi ee, C.C. darquez, German doll, Sam dusgrave, Harrison itebla, Luis Diberg, Scott Qualls, Chad dosscup, Zac tosscup, Zac tosscup, Zac tousin, Chris enzatela, Antonio	0 1 3 10 0 5 1 1 8 0 0 0 3 8 4 4 5 1 2 0 0 3 3 1 1 0 0 0 0 0 0 0 0 0 0 0 0 0 0	I 0 I 5 9 I 4 4 4 3 3 7 I 0 0 0 3 2 4 5 5 2 2 0 0 0 0 0 0 0 0 0 0 0 0 0 0 0 0	*,** 0.00 2.37 5.37 4.15 5.00 6.96 1.34 4.62 4.18 1.93 9.00 4.71 3.89 6.83 5.04 5.54 2.70 1.80 2.08 1.80 2.08 1.80 2.13 2.45 0.00 2.70	1	4 0 0 0 3 25 0 0 0 21 0 0 2 0 0 10 0 0 14 15 1 0 0 12 0 0 16 17 18 18 18 18 18 18 18 18 18 18 18 18 18	0 0 0 0 0 0 0 0 0 0 0 0 0 0 0 0 0 0 0		0 0 0 1 1 0 3 0 4 2 2 0 0 0 0 0 0 0 0 0 0 0 0 0 0 0 0	0 0 0 16 4 0 4 0 0 0 0 0 0 0 0 0 1 1 0 0 1 0 0 0 0	18.2 0.0 1.0 30.1 62.0 156.0 18.0 63.1 33.2 39.0 126.2 32.1 9.1 1.0 49.2 68.0 81.2 30.1 37.1 10.0 47.1 5.0 4.0 4.0 4.0 4.0 4.0 4.0 4.0 4	22 4 0 31 74 161 16 80 23 37 158 26 10 2 44 56 82 104 28 37 8 56 64 6 6 2 5 8 8 8 9 9 9 9 9 9 9 9 9 9 8 9 9 9 9 9	13 5 0 9 38 74 10 50 6 22 85 16 6 6 1 31 16 35 65 55 65 19 23 3 27 41 3 1 1 1 1 1 1 1 1 1 1 1 1 1 1 1 1 1	10 5 0 8 37 72 10 49 5 20 81 15 2 1 26 14 35 62 17 23 3 22 41 1 1 1 1 1 1 1 1 1 1 1 1 1 1 1 1 1	2 0 0 1 8 19 1 14 2 8 26 4 2 1 3 2 6 13 3 4 2 4 10 0 0 0 0 0 0 0 0 0 0 0 0 0 0 0 0 0	I 0 0 0 0 0 12 0 0 0 1 0 0 0 0 0 0 0 0 0	6	0 0 0 0 0 0 0 0 0 0 0 0 0 0 0 0 0 0 0	11 0 0 0 0 0 0 0 0 0 0 0 0 0 0 0 0 0 0	0 0 0 0 0 0 0 0 0 0 0 0 0 0 0 0 0 0 0	1.50 0.00 0.00 1.45 1.28 1.28 1.28 1.47 0.98 1.33 1.52 1.36 1.61 1.42 0.80 1.27 1.74 1.65 1.62 0.69 1.20 0.60 0.60 0.60 0.60 0.60 0.60 0.60 0



2017 Colorado Rockies Minor League Review

Hartford Yard Goats (AA) - Eastern League (Eastern Division) • 62-77

The Hartford Yard Goats went 62-77 overall, ranking fifth in the Eastern League Division, 29.5 games behind first place Trenton ... went 32-36 at home in their first season playing at Dunkin' Donuts Park ... welcomed 395,196 fans for the third-highest overall attendance in the league.

EASTERN LEAGUE MID-SEASON ALL-STAR:

· RHP Yency Almonte

EASTERN LEAGUE POSTSEASON ALL-STARS:

- INF losh Fuentes
- RHP Shane Broyles

EASTERN LEAGUE WEEKLY WINNERS:

- INF Josh Fuentes July 17 to 23 (.519 AVG, 3 2B, 2 HR, 10 RBI) and July 31 to Aug. 6 (.481 AVG, 4 2B, 6 RBI)
- RHPYency Almonte April 17 to 23 (1-0, 0.00 ERA, 7.0 IP, 10 SO, 0 BB)

EASTERN LEAGUE PLAYER OF THE MONTH:

 INF Josh Fuentes - Named Player of the Month for August, after batting .487 (38-for-78) with 10 doubles, three home runs, 16 RBI, 11 runs scored and a .500 on base percentage in 19 games throughout the month.

PLAYER NOTES:

Yency Almonte - Split the season between Hartford and Triple-A Albuquerque, promoted on June 25 ... in 14 games with Hartford, went 5-3 with a 2.00 ERA (76.1 IP, 17 ER), 31 walks and 71 strikeouts ... recorded a season-high 10 strikeouts on April 20.

Shane Broyles - Led the league with 21 saves and was tied for the lead in appearances (47) ... went 3-1 on the season with a 1.84 ERA (53.2 IP, 11 ER), 16 walks and 78 strikeouts, his second-most strikeouts in a single season (most: 103 SO, 2013).

 Promoted to Triple-A Albuquerque on Sept.1 ... pitched in one game (1.0 IP, 0 ER).

Ryan Castellani - Led the Eastern League in innings pitched (157.1), strikeouts (132) and was tied for the lead in starts (27) ... went 9-12 with a 4.81 ERA (157.1 IP, 84 ER), 47 walks and 132 strikeouts ... his nine wins were tied for the team lead and fifth-most in the Eastern League.

Omar Carrizales - Spent his first full season with the Yard Goats playing in a career-high 120 games ... also set single-season career highs in walks (48) and doubles (20) ... batted .248 (107-for-432) with a .328 OBP.

Parker French - Made his Double-A debut, spending the whole season with the Yard Goats ... made 24 starts, which were second-most on the team ... was third on the team with 128.2 innings pitched and tied for third with eight wins.

Josh Fuentes - Played in a career-high 122 games in his first season with Hartford ... his .307 (127-for-414) batting average led the team and was second-highest in the Eastern League ... was tied for the league lead with seven triples, third with a .517 slugging percentage and his 28 doubles were fifth.

- Recorded career highs in hits (127), RBI (27), triples (7), total bases (214) and stolen bases (8).
- Led all third basemen in the Eastern League with a .964 fielding percentage.

D.J. Johnson - Was signed during the 2016 offseason and assigned to the Yard Goats ... his 43 appearances were second-most on the team ... went 1-1 with a 2.80 ERA (64.1 IP, 20 ER), 24 walks and 51 strikeouts and four saves in five opportunities ... led all Yard Goat relievers with nine holds, which was fourth-most in the league.

Brian Mundell - Split the season between High-A Lancaster and Double-A Hartford ... was promoted on June 22 ... batted .302 (52-for-172) in 52 games with the Yard Goats ... led the team with a .394 on-base percentage, while his .302 batting average ranked third.

Correlle Prime - In his second full season with Hartford, batted .272 (74-for-272) with 31 runs, seven doubles, two triples, eight home runs and 29 RBI ... his .272 batting average ranked fifth on the team.

Brendan Rodgers - Began the season with Lancaster before being promoted to Hartford on June 22 ... in 38 games with Hartford, batted .260 (39-for-150) with six home runs and 17 RBI ... recorded a .417 slugging percentage.

Dillon Thomas - Split the season between three teams (Albuquerque, Lancaster, Hartford), spending most of his time with Hartford where he played in 83 games ... batted .229 (62-for-271) over that span ... his nine stolen bases were fourth-most on the team and his 37 RBI were ranked fifth.

Drew Weeks - In his first year with the Yard Goats, set career highs in runs scored (69) and home runs (17), leading the team in both categories ... batted .245 (115-for-470) in 128 games with 63 RBI, which were second-most on the

Max White - Batted .243 (90-for-371) with a .336 on-base percentage ... his 52 walks were second-most on the team ... led the team with 24 stolen bases, which ranked third in the Eastern League ... played in a career-high 122 games.

Jack Wynkoop - Spent his first season in Hartford ... his 150.0 innings pitched and 80 strikeouts were second-most on the team, while his 24 appearances were tied for second-most ... his innings pitched ranked third in the league ... his two complete games led the team and were tied for second-most in the Eastern League.



2017 Hartford Yard Goats Statistics

	BATTERS	AVG	G	АВ	R	н	2B	3B	HR	RBI	тв	вв	IBB	so	SB	cs	ОВР	SLG
	Cardullo, Stephen	.195	41	128	17	25	5	Т	4	17	44	22	2	22	Т	0	.318	.344
*	Carrizales, Omar	.248	120	432	47	107	20	5	5	41	152	48	- 1	96	12	12	.328	.352
	Ciriaco, Juan	.196	33	92	5	18	2	0	2	9	26	3	0	15	3	2	.219	.283
*	Ferguson, Collin	.179	24	67	5	12	2	2	2	7	24	7	0	22	0	0	.267	.358
	Fuentes, Josh	.307	122	414	48	127	28	7	15	72	214	24	- 1	92	8	5	.352	.517
	Graeter, Ashley	.247	95	348	42	86	17	- 1	10	38	135	23	4	70	7	4	.301	.388
	Jean, Luis	.213	61	136	13	29	3	- 1	0	11	34	6	- 1	20	6	3	.250	.250
#	Jimenez, Emerson	.127	23	55	4	7	0	- 1	0	0	9	6	0	20	5	0	.213	.164
*	McMahon, Ryan	.326	49	181	28	59	16	2	6	32	97	20	2	39	7	0	.390	.536
	Metzler, Ryan	.250	17	44	6	П	- 1	0	0	6	12	3	0	15	-1	2	.292	.273
	Mundell, Brian	.302	52	172	30	52	12	0	3	19	73	25	0	26	-1	- 1	.394	.424
*	Nunez, Dom	.202	95	297	37	60	10	- 1	-11	28	105	53	2	83	7	- 1	.335	.354
	Phillips, Anthony	.209	99	287	22	60	9	0	4	24	81	21	4	73	2	6	.265	.282
	Prime, Correlle	.272	91	272	31	74	7	2	8	29	109	22	3	90	2	9	.333	.401
	Rodgers, Brendan	.260	38	150	20	39	5	0	6	17	62	8	0	36	0	2	.323	.413
#	Soto, Elvin	.063	6	16	0	- 1	- 1	0	0	2	2	- 1	0	4	0	0	.118	.125
*	Thomas, Dillon	.229	83	271	33	62	14	- 1	6	37	96	23	- 1	101	9	5	.301	.354
#	Vazquez, Jan	.289	62	187	28	54	7	- 1	6	34	81	25	0	48	3	3	.393	.433
	Weeks, Drew	.245	128	470	69	115	22	2	17	63	192	41	- 1	114	13	14	.313	.409
*	White, Max	.243	113	371	55	90	22	4	7	24	141	52	0	118	24	13	.336	.380
	Team Total	.246	139	4506	549	1107	210	31	112	515	1715	439	22	1145	Ш	82	.319	.381

	PITCHERS	w	L	ERA	G	GS	CG	SHO	sv	svo	IP	н	R	ER	HR	нв	вв	IBB	so	вк	WP	WHIP
*	Additon, Nick	0	4	2.45	5	5	0	0	0	0	25.2	23	14	7	Т	Т	9	0	26	0	7	1.25
	Almonte, Yency	5	3	2.00	14	14	0	0	0	0	76. I	58	19	17	4	3	31	0	71	- 1	0	1.17
*	Ascher, Steve	0	0	4.91	9	0	0	0	0	0	7.1	6	4	4	0	3	7	0	2	0	0	1.77
	Bettis, Chad	0	0	1.93	2	- 1	0	0	0	0	4.2	3	2	- 1	- 1	0	- 1	0	6	0	0	0.86
	Brazoban, Huascar	2	I	6.29	24	0	0	0	0	0	24. I	28	17	17	0	- 1	13	- 1	16	0	2	1.68
	Broyles, Shane	3	I	1.84	47	0	0	0	21	23	53.2	36	15	11	7	0	16	2	78	0	6	0.97
	Castellani, Ryan	9	12	4.81	27	27	- 1	- 1	0	0	157.1	163	94	84	16	12	47	0	132	- 1	13	1.33
	Farris, James	0	0	1.45	17	0	0	0	9	10	18.2	14	4	3	- 1	- 1	2	- 1	28	0	0	0.86
	French, Parker	8	П	6.37	24	24	- 1	0	0	0	128.2	154	108	91	22	4	52	2	69	- 1	8	1.60
	Frias, Edison	3	4	3.94	31	0	0	0	- 1	2	45.2	44	22	20	- 1	3	18	4	34	0	5	1.36
	Holman, David	- 1	I	6.14	16	0	0	0	0	0	22	26	15	15	4	4	12	0	20	0	2	1.73
*	Howard, Sam	- 1	4	2.33	9	9	- 1	- 1	0	0	46. I	31	13	12	5	2	10	0	40	0	-1	0.88
	Jean, Luis	0	0	0.00	- 1	0	0	0	0	0	0.1	0	0	0	0	0	0	0	0	0	0	0.00
	Jiminian, Johendi	0	3	5.73	18	2	0	0	0	0	33	45	21	21	7	0	19	- 1	24	0	2	1.94
	Johnson, D.J.	- 1	1	2.80	43	0	0	0	4	5	64. I	53	24	20	4	7	24	2	51	0	5	1.20
*	Lamb,Will	- 1	1	3.50	10	0	0	0	0	- 1	18	18	9	7	3	0	12	0	22	- 1	0	1.67
	Neiman, Troy	4	2	3.66	35	0	0	0	0	- 1	64	60	31	26	7	3	25	4	62	- 1	4	1.33
	Niebla, Luis	- 1	5	6.31	15	10	0	0	0	0	45.2	55	35	32	5	0	27	2	30	- 1	3	1.80
	Pierpont, Matt	8	1	2.02	28	0	0	0	2	2	62. I	38	14	14	5	4	13	0	55	- 1	2	0.82
	Ramirez, Luis	0	2	20.25	4	0	0	0	0	0	4	9	9	9	- 1	0	6	2	4	0	3	3.75
	Schlitter, Craig	- 1	3	10.64	9	8	0	0	0	0	34.2	56	44	41	7	- 1	19	0	37	0	2	2.16
	Wade, Konner	9	7	4.28	33	15	0	0	0	0	109.1	118	55	52	15	3	21	0	79	- 1	2	1.27
*	Wright, Austin	0	0	5.40	7	0	0	0	0	0	6.2	6	5	4	- 1	0	7	- 1	5	0	0	1.95
*	Wynkoop, Jack	5	Ш	4.44	24	24	2	0	0	0	150	170	80	74	17	6	22	0	80	- 1	0	1.28
	Team Total	62	77	4.35	139	139	5	10	37	44	1203.0	1214	654	581	134	58	413	22	971	9	67	1.35

KEY: * - lefthanded hitter/pitcher, # - switch hitter



2017 Colorado Rockies Minor League Review

Lancaster JetHawks (A) - California League (Southern Division) • 79-61

The Lancaster JetHawks, in their first season as the Rockies affiliate, secured the South Division title and advanced to the Championship Series ... finished the regular season 79-61 (... went 50-34 in their division and their 46 home wins were the most in the California League.

CALIFORNIA LEAGUE MID-SEASON ALL-STARS:

- RHP Peter Lambert
- OF Wes Rogers
- INF Brendan Rodgers
- INF Garrett Hampson
- INF Mylz Jones
- RHP Craig Schlitter

CALIFORNIA LEAGUE POST-SEASON ALL-STARS:

- OF Wes Rogers
- INF Garrett Hampson

CALIFORNIA LEAGUE WEEKLY WINNERS:

- RHP Jesus Tinoco May 8 to 14 (1-0, 0.00 ERA, 7.0 IP, 0 BB, 4 SO) and Aug. 14 to 20 (2-0, 0.73 ERA, 12.1 IP, I ER, 6 BB, 15 SO)
- RHP Trey Killian July 24 to 30 (2-0, 0.00 ERA, 14.0 IP, 1 BB, 14 SO)
- OF Wes Rogers May 15 to 21 (.583 AVG, 1 HR, 6 RBI)
- INF Brendan Rodgers May 8 to 14 (.560 AVG, 2 HR, 9 RBI), May 22 to 28 (.500 AVG, 4 HR, 10 RBI) and June 5 to 11 (.448 AVG, 3 HR, 6 RBI)
- OF Sam Hilliard May 1 to 7 (.417 AVG, 2 HR, 10 RBI)
- INF Garrett Hampson Aug. 7 to 13 (.440 AVG, I HR, 4 RBI)

CALIFORNIA LEAGUE PLAYER OF THE MONTH:

• INF Brendan Rodgers - Named the Player of the Month for May ... led the league in batting average (.409), hits (47), extra-base hits (21), total bases (86), home runs (8), RBI (29), slugging (.748) and OPS (1.182) ... his extra-base hits and total bases led all of the Minors for the month ... recorded two double-digit hitting streaks during the month as well as 14 multi-hit games.

PLAYER NOTES:

Ty Culbreth - Promoted from Asheville on June 30 ... in 12 games went 7-1 with a 3.13 ERA (69.0 IP, 24 ER) with 16 walks and 51 strikeouts ... his seven wins and 51 strikeouts were a career high with a single team.

Yonathan Daza - Finished the season with a .341 (177-for-519) batting average which led the California League ... his career-high 177 hits led the team and the California League ... also recorded career highs in at-bats (519), runs (93), total bases (242), triples (11), RBI (87) and walks (30).

Alexander Guillen - In his first season playing for High-A Lancaster, recorded a team-high 12 saves in 18 opportunities, which were fifth-most in the league ... his career-high 46 appearances led the team, and were third in the California League.

Garrett Hampson - Drafted in the third round of the 2016 First-Year Player Draft and spent his entire second professional season with Lancaster ... led the California League in runs scored and triples, ranked second in batting average and stolen bases and third in on-base percentage.

Sam Hilliard - In his third professional season, first with High-A Lancaster, recorded career highs in games (133), at-bats (536), runs (95), hits (161), home runs (21), RBI (92) and stolen bases (37) ... led the team in games played, at-bats, home runs, RBI and total bases ... one of five Minor Leaguers to hit 20 home runs and 30 stolen bases.

Mylz Jones - Spent the entire season with Lancaster, batting .297 (132-for-445) ... recorded career highs in runs scored (65), doubles (23), home runs (9), RBI (63), walks (23) and stolen bases (34) ... his 34 stolen bases ranked fourth on the team.

Trey Killian - Led the team and league with 28 starts, which were also a career high ... tied for first in the league with 153.1 innings pitched and finished second on the team with 130 strikeouts ... went 11-9 with a 6.34 ERA (153.1 IP,108 ER) ... his 11 wins were tied for first on the team.

Peter Lambert - The 20-year-old from San Dimas, Calif., set career highs in wins, innings pitched and strikeouts ... his 26 starts and 142.1 innings pitched were second on the team, while his 131 strikeouts ranked fifth-most in the California League.

Marc Magliaro - Spent the entire season with Lancaster, going 4-2 with a 5.11 ERA (61.2 IP, 35 ER) in 41 games ... recorded a team-high 13 holds ... his 41 appearances, 61.2 innings pitched and 53 strikeouts were career highs.

Brendan Rodgers - Was promoted to Hartford on June 22 after 50 games with Lancaster ... batted .387 (86-for-222) with 44 runs, 21 doubles, three triples, 12 home runs, 47 RBI and a .407 on-base percentage ... hit .400 in the first half of the season, the first Lancaster player to do so since Jose Altuve in 2011.

 Became the first JetHawks player to earn three playerof-the-week honors since 2015.

Wes Rogers - Spent the entire season with Lancaster, batting .319 (147-for-461) in 123 games ... recorded career highs in runs scored (94), hits (147), total bases (225), doubles (37), home runs (9), RBI (82) and stolen bases (70) ... also tied his career-high seven triples ... led the team with 37 doubles, tied for first in the League.

 His 70 stolen bases were the most by a single player in all of Minor League Baseball, with only 12 caught stealing

Craig Schlitter - Went 10-1 in 15 games with Lancaster, posting a 2.50 ERA (90.0 IP, 25 ER) with 32 walks and 62 strikeouts ... his 10 wins were second-most on the team, tied for third in the California League.

 Promoted to Double-A Hartford on July 2 ... went I-3 with a 10.64 ERA (34.2 IP, 41 ER) in nine games, eight starts.

Jesus Tinoco - In his first full season at High-A, set career highs in innings pitched (140.2), strikeouts (107) and starts (24) ... his II wins, also a career high, tied for first on the team and second in the league ... went II-4 with a 4.67 ERA (140.2 IP, 73 ER) on the season.

2017 Lancaster JetHawks Goats Statistics

	BATTERS	AVG	G	AB	R	н	2B	3B	HR	RBI	ТВ	ВВ	IBB	so	SB	cs	ОВР	SLG
	Burcham, Scott	.251	70	235	33	59	14	0	3	26	82	14	0	48	9	5	.301	.349
*	Dahl, David	.429	2	7	2	3	0	0	- 1	2	6	- 1	0	- 1	0	0	.500	.857
	Daza, Yonathan	.341	125	519	93	177	34	-11	3	87	242	30	- 1	88	31	8	.376	.466
*	Ferguson, Collin	.444	18	63	10	28	6	- 1	3	21	45	4	0	13	3	2	.471	.714
	Hampson, Garrett	.326	127	533	113	174	24	12	8	70	246	56	- 1	77	51	14	.387	.462
*	Hilliard, Sam	.300	133	536	95	161	23	7	21	92	261	50	2	154	37	17	.360	.487
	Jones, Mylz	.297	115	445	65	132	23	4	9	63	190	23	0	86	34	16	.332	.427
	Marte, Hamlet	.309	64	243	48	75	20	2	9	43	126	21	0	63	2	0	.362	.519
	Mundell, Brian	.299	67	264	44	79	16	- 1	12	59	133	35	4	44	0	-1	.379	.504
	Perkins, Robbie	.271	22	70	13	19	6	0	- 1	6	28	7	0	20	- 1	0	.338	.400
	Rabago, Chris	.272	89	305	52	83	18	8	- 1	43	120	35	- 1	53	25	8	.350	.393
*	Ramos, Roberto	.297	122	478	72	142	29	- 1	13	68	212	41	- 1	124	3	2	.351	.444
	Rodgers, Brendan	.387	51	222	44	86	21	3	12	47	149	6	0	35	2	- 1	.407	.671
	Rogers, Wes	.319	123	461	94	147	37	7	9	82	225	45	0	85	70	12	.377	.488
	Romero, Avery	.271	44	155	31	42	6	0	6	23	66	18	0	23	4	- 1	.341	.426
	Soriano, Wilson	.281	76	263	34	74	14	3	- 1	37	97	11	0	32	30	7	.310	.369
*	Thomas, Dillon	.240	12	50	7	12	- 1	0	- 1	3	16	2	0	18	6	0	.283	.320
*	Wall, Forrest	.299	22	87	17	26	4	I	3	16	41	9	0	16	5	3	.361	.471
	Team Total	.308	140	4936	867	1519	296	6 I	116	788	2285	408	10	980	313	97	.360	.463

PITCHERS	w	L	ERA	G	GS	CG	SHO	sv	svo	IP	н	R	ER	HR	нв	ВВ	IBB	so	вк	WP	WHIP
Brazoban, Huascar	0	0	4.91	13	0	0	0	5	5	14.2	Ш	8	8	I	2	9	T	16	0	T	1.36
Cozart, Logan	4	3	4.48	44	0	0	0	I	5	60.I	76	33	30	5	2	23	0	61	0	3	1.64
* Culbreth, Ty	7	-	3.13	12	П	0	0	0	0	69.0	66	27	24	6	6	16	0	51	I	0	1.19
Diaz, Jairo	0	0	9.00	2	0	0	0	0	0	2.0	3	2	2	I	0	0	0	3	0	0	1.50
* Drozd, Jonny	0	0	6.94	10	0	0	0	0	0	11.2	19	13	9	2	0	2	0	7	0	2	1.80
Gold, Brandon	4	3	4.40	12	12	0	0	0	0	75.2	97	45	37	10	- 1	12	0	50	0	2	1.44
Gray, Jon	0	0	0.00	- 1	- 1	0	0	0	0	4.0	4	0	0	0	0	- 1	0	5	0	- 1	1.25
Griggs, Scott	0	3	12.60	10	0	0	0	3	5	10.0	9	15	14	0	0	15	0	П	0	2	2.40
Guillen, Alexander	0	6	6.26	46	0	0	0	12	18	54.2	73	39	38	8	2	26	0	72	0	16	1.81
Hammer, J.D.	0	-1	5.25	12	0	0	0	6	7	12.0	10	7	7	0	- 1	9	0	18	0	0	1.58
Holder, Heath	0	0	7.36	19	0	0	0	0	- 1	25.2	31	25	21	2	- 1	16	0	25	0	8	1.83
Justo, Salvador	2	4	9.89	25	0	0	0	3	7	23.2	28	27	26	6	3	20	0	14	0	6	2.03
Killian, Trey	П	9	6.34	28	28	0	0	0	0	153.1	191	116	108	27	7	46	0	130	0	9	1.55
Lambert, Peter	9	8	4.17	26	26	0	0	0	0	142.1	147	75	66	18	3	30	0	131	0	6	1.24
Magliaro, Marc	4	2	5.11	41	0	0	0	2	5	61.2	73	37	35	9	3	14	0	53	0	3	1.41
Polanco, Carlos	5	5	6.24	37	5	0	0	0	- 1	66. I	60	52	46	9	5	54	0	56	2	8	1.72
Quintin, Cristian	0	0	17.28	8	0	0	0	0	0	8.1	14	24	16	4	4	13	0	8	0	4	3.24
* Rodriguez, Helmis	4	2	4.21	24	5	0	0	- 1	3	57.2	54	31	27	7	3	27	0	36	0	3	1.40
Schlitter, Craig	10	-1	2.50	15	15	0	0	0	0	90.0	82	28	25	4	3	32	0	62	- 1	3	1.27
Schreiber, Brad	2	1	5.06	П	0	0	0	0	0	16.0	12	10	9	3	2	5	0	19	0	4	1.06
* Schuh, Max	2	5	5.21	39	0	0	0	- 1	3	48. I	54	33	28	8	5	27	0	57	0	10	1.68
Thoele, Sam	1	1	6.46	П	0	0	0	0	0	15.1	21	П	П	1	3	7	0	12	- 1	2	1.83
Tinoco, Jesus	П	4	4.67	24	24	0	0	0	0	140.2	157	78	73	19	4	50	0	107	0	17	1.47
Welmon, Colin	3	2	6.32	13	13	0	0	0	0	72.2	94	54	51	18	2	20	0	51	0	3	1.57
Team Total	79	61	5.18	140	140	0	9	34	60	1236.0	1386	790	711	168	62	474	I	1055	5	113	1.50

KEY: * - lefthanded hitter/pitcher, # - switch hitter



2017 Colorado Rockies Minor League Review

Asheville Tourists (Low-A) - South Atlantic League Southern • 68-70

The Asheville Tourists went 29-39 in the first half of the season, which ranked sixth in the SAL South ... completed the second-half of the season with a 39-31 record, which ranked second ... overall finished the season fourth in the South Atlantic League South ... recorded a season-high eight-game winning streak from Aug. 26 to Sept. 3 ... led the league in batting average (266), home runs (115), runs scored (660), doubles (292) and stolen bases (229) ... broke the regular-season attendance record which was set in 2016, by welcoming 184,019 fans to McCormick Field.

SOUTHATLANTIC LEAGUE MID-SEASONALL-STARS:

- INF Jose Gomez
- INF Colton Welker
- DH Max George
- OF Vince Fernandez
- · RHP Alejandro Requena
- RHP J.D. Hammer

SOUTH ATLANTIC LEAGUE POST-SEASON ALL-STARS:

- OF Willie Abreu
- INF Jose Gomez

SOUTHATLANTIC LEAGUE PLAYERS OF THEWEEK:

- **INF Colton Welker -** May 15 to 21 (.478 AVG, 2 HR, 9 RBI)
- OF Manuel Melendez May 29 to June 4 (.484 AVG, 2 HR. 8 RBI)
- INF Tyler Nevin Aug. 21 to 27 (.500 AVG, 6 2B, I 3B, 7 RBI)

SOUTH ATLANTIC LEAGUE PLAYER OF THE MONTH:

 INF Tyler Nevin - Awarded the Player of the Month award for August, becoming the first Tourist to receive the honor since Brian Mundell in May 2016 ... led the league in hits (44), total bases (63) and on-base percentage (.430) ... recorded 12 multi-hit games and had a nine-game hitting streak from Aug. 22 to 30 ... batted .379 (44-for-I16) with 10 doubles, three triples, one home run and 23 RBI in 29 games.

PLAYER NOTES:

Willie Abreu - Led the team in games played (119), hits (135), doubles (32), triples (6), RBI (78), total bases (221) and stolen bases (40) ... recorded his first career five-hit game on Aug. 24 ... finished the season batting .283 (135-for-477) with 26 walks and a .321 on-base percentage.

 Ranked seventh in the SAL in average, third in hits, fifth in doubles and fourth in RBI.

Matt Dennis - In his first season with Asheville, went 8-6 with a 3.35 ERA (96.2 IP, 36 ER), 18 walks and 85 strikeouts in 41 appearances, nine starts ... recorded his first career complete game ... his eight wins were second-most on the team while his 83 strikeouts ranked third ... his nine holds led the team and were tied for second-most in the South Atlantic League.

Vince Fernandez - Spent the entire season with Asheville, playing in a 100 games while recording a .269 (101-for-375) batting average ... his .464 slugging percentage and 174 total bases were fourth-best on the team ... his career-high 16 home runs were the most on the team and third-most in the league.

Max George - Spent his second full season with Asheville ... his 117 games played were a career high and second-most on the team ... finished the season with a .252 (105-for-416) batting average and a team-leading 46 walks ... recorded a career-high 27 doubles, which were second-most on team.

Brandon Gold - Spent most of the 2017 season with Asheville ... went 4-5 with a 4.33 ERA (70.2 IP, 34 ER) with nine walks and 62 strikeouts in 13 starts ... recorded his first career complete game.

- Was promoted to Lancaster on June 30 ... went 4-3 with a 4.40 ERA (75.2 IP, 37 ER) in 12 starts.
- J.D. Hammer Played in 24 games for Asheville ... went 4-1 with a 1.20 ERA (30.0 IP, 4 ER) with five walks and 47 strikeouts, holding opponents to a .163 batting average ... recorded seven saves in seven opportunities.
- Promoted to Lancaster on June 22, went 0-1 with a 5.25 ERA (12.0 IP, 7 ER), recording six saves in seven opportunities in 12 games.
- Later traded to the Philadelphia Phillies on July 26 with RHP Alejandro Requena and SS Jose Gomez in exchange for Pat Neshek ... completed the 2017 season with the Clearwater Threshers.

Reid Humphreys - Recorded a team-leading 13 saves in 14 opportunities, which tied for third-most in the league ... went 1-3 with a 2.56 ERA (45.2 IP, 13 ER) with six walks and 47 strikeouts in 43 appearances ... held opponents to a .194 batting average against.

Erick Julio - Went 7-11 with a 4.89 ERA (148.1 IP, 82 ER) with 42 walks and 106 strikeouts in 27 games, 26 starts ... his 26 starts were second-most on the team and his 106 strikeouts were tied for first ... his 148.1 innings pitched were the most on the team, fourth-most in the league.

Manuel Melendez - Played in a career-high 115 games with Asheville ... led the team with 488 at-bats, 78 runs and was second with 58 RBI, 32 stolen bases and four triples ... batted .306 (76-for-248) at home.

Tyler Nevin - In 76 games with Asheville, batted .305 (91-for-298) with 18 doubles, three triples, seven home runs and 47 RBI.

 Recorded a short rehab assignment with the Boise Hawks from June 27-July 6 ... batted .233 (7-for-30) in six games.

Alejandro Requena - In 19 games with Asheville, went 8-3 with a 2.85 ERA (117.0 IP, 37 ER) with 25 walks and 97 strikeouts.

Traded to the Philadelphia Phillies on July 26 with RHP J.D. Hammer and SS Jose Gomez in exchange for Pat Neshek ... completed the 2017 season as a member of the Lakewood BlueClaws.

Antonio Santos - Went 9-10 with a 5.39 ERA (147.0 IP, 88 ER) with 26 walks and 106 strikeouts in a team-leading 27 starts ... recorded his first career complete game ... led the team in wins, tied for the lead in strikeouts and ranked second on the club with 147.0 innings pitched.

Colton Welker - Led the club with a .350 (89-for-254) batting average, .401 on-base percentage and .500 slugging percentage ... appeared in a carer-high 67 games, and also recorded career highs in at-bats, hits, total bases doubles, home runs and walks.



2017 Asheville Tourists Statistics

	BATTERS	AVG	G	AB	R	н	2B	3B	HR	RBI	ТВ	вв	IBB	so	SB	cs	ОВР	SLG	OPS
*	Abreu, Willie	.283	119	477	73	135	32	6	14	78	221	26	0	93	40	9	.321	.463	.784
	Anderson, Cole	.207	18	58	8	12	4	0	- 1	4	19	6	0	32	5	2	.299	.328	.626
	Bosiokovic, Jacob	.246	95	341	48	84	24	3	15	54	159	12	- 1	145	16	8	.299	.466	.765
	Castro, Luis	.244	12	41	3	10	6	0	0	9	16	0	0	5	2	I	.279	.390	.669
	Diaz, Joel	.257	72	257	31	66	21	0	0	34	87	21	0	45	4	I	.313	.339	.652
*	Ferguson, Collin	.167	2	6	0	I	0	0	0	0	I	I	- 1	3	0	-1	.375	.167	.542
*	Fernandez,Vince	.269	100	375	57	101	23	I	16	59	174	44	2	122	12	8	.352	.464	.816
	George, Max	.252	117	416	65	105	27	3	13	47	177	46	0	82	30	10	.344	.425	.770
	Gomez, Jose	.324	81	318	54	103	20	2	4	33	139	18	0	57	18	П	.374	.437	.811
*	Herrera, Carlos	.223	69	256	27	57	7	3	4	23	82	14	0	46	17	6	.270	.320	.590
	Johnson, Ben	.190	38	126	12	24	2	0	2	7	32	8	0	55	П	I	.261	.254	.515
*	Melendez, Manuel	.266	115	488	78	130	21	4	П	59	192	10	0	84	32	П	.291	.393	.685
	Metzler, Ryan	.208	13	48	5	10	0	I	0	I	12	3	0	9	I	0	.269	.250	.519
	Nevin, Tyler	.305	76	298	45	91	18	3	7	47	136	27	0	56	10	5	.364	.456	.821
	Perkins, Robbie	.188	29	96	10	18	5	I	4	12	37	5	0	30	I	2	.243	.385	.628
*	Rodriguez, Jose G.	.286	5	14	- 1	4	0	0	0	I	4	0	0	2	0	0	.286	.286	.571
	Serven, Brian	.280	49	168	22	47	14	I	1	19	66	20	0	29	3	4	.372	.393	.765
	Snyder, Taylor	.229	98	349	39	80	21	- 1	11	37	136	16	- 1	106	17	9	.275	.390	.665
*	Toole, Eric	.224	19	58	6	13	4	0	I	6	20	5	0	15	- 1	2	.297	.345	.642
	Wear, Campbell	.111	6	18	2	2	0	0	0	0	2	3	0	7	I	0	.238	.111	.349
	Welker, Colton	.350	67	254	32	89	18	I	6	33	127	18	3	42	5	7	.401	.500	.901
	Wernes, Bobby	.290	66	252	42	73	25	0	5	34	113	30	0	43	3	2	.376	.448	.824
	Team Total	.266	138	4714	660	1255	292	30	115	597	1952	333	8	1108	229	100	.326	.414	.740

PITCHERS	w		ERA	_	GS		SHO	c.v	51/0	IP	н	R	ER	un	нв	вв	IBB		ВV	\A/D	NA/LUD
	0			G	0	0	0	0	0	2.2	7 7	K 5	EK	2 2	0 HB	3 BB	0 IRR	so	0	0	3.75
* Ascher, Steve Baker, Bryan	7	2	16.87 1.66	3 26	2	0	0	0	ı	54.I	7 41	5 16	10	3	3	13	0	2 57	0	ı	0.99
Bunal, Mike	0	0	16.20	2	0	0	0	0	0	1.2	5	3	3	0	0	2	0	4	0	2	4.2
* Culbreth,Ty	2	2	3.05	19	6	0	0	0	0	59.0	54	27	20	3	2	8	0	50	0	3	1.05
Dennis, Matt	8	6	3.35	41	9	ı	0	0	ı	96.2	86	42	36	4	5	18	0	85	ı	7	1.03
* Eusebio, Breiling	3	3	4.46	8	8	0	0	0	0	40.I	44	22	20	3	3	16	0	31	i	4	1.49
Fernandez, Julian	ı	2	3.26	51	0	0	0	3	6	58.0	54	28	21	2	3	18	0	57	0	П	1.24
Garcia, Rico	2	2	2.57	8	4	0	0	0	0	28.0	27	10	8	2	0	7	0	30	0	0	1.21
Gesell, Jared	0	0	7.98	12	0	0	0	0	0	14.2	21	13	13	3	ı	5	0	14	0	4	1.77
Gold, Brandon	4	5	4.33	13	13	ı	0	0	0	70.2	94	43	34	9		9	0	62	0	2	1.46
Hammer, J.D.	4	ı	1.20	24	0	0	0	7	7	30.0	17	4	4	0	2	5	0	47	0	2	0.73
Holder, Heath	0	- :	2.00	27	0	0	0	,	2	45.0	32	10	10	3	6	١١	0	46	0	4	0.73
Humphreys, Reid	1	3	2.56	43	0	0	0	13	14	45.2	32	14	13	3	2	6	0	47	0	2	0.83
Julio, Erick	7	J II	4.98	27	26	0	0	0	0	148.1	183	92	82	ر 18	15	42	0	106	1	II	1.52
•	,	- 11	2.25	16	0	0	0	0	ı	140.1	18	4	4	0	2	8	0	18	0	3	1.63
Justo, Salvador	1	1	1.65	16	-	0	-	-	•		18	4	3	0		-	-		-	-	
Lawrence, Justin	0	2			0	-	0	6	6	16.1			-		1	4	0	20	0	3	0.86
Longwith, Logan	2	0	0.98	4	1	0	0	0	0	18.1	22	10	2	1	2	4	0	13	0	1	1.42
Luna, Ryan	0	0	13.5	9	0	0	0	0	0	9.1	20	14	14	2	0	3	0	8	0	0	2.46
Moore, Austin	0	1	4.91	19	0	0	0	0	0	25.2	32	14	14	- 1	ı	9	0	23	0	-	1.6
Oakley, Kenny	5	3	3.86	45	1	0	0	1	3	67.2	72	35	29	4	3	17	0	76	-	5	1.32
Pena, Juan	2	ı	2.66	18	0	0	0	0	0	23.2	19	7	7	0	0	5	0	24	0	3	1.01
Pint, Riley	2	П	5.42	22	22	0	0	0	0	93.0	96	67	56	3	8	59	0	79	0	26	1.67
Requena, Alejandro	8	3	2.85	19	19	0	0	0	0	117.0	102	46	37	9	П	25	0	97	0	2	1.09
Santos, Antonio	9	10	5.39	27	27	- 1	0	0	0	147.0	200	101	88	17	10	26	0	106	5	7	1.54
Team Total	68	70	3.90	138	138	3	8	3 I	41	1229.0	1288	63 I	533	93	81	323	0	1102	9	104	1.31

KEY: * - lefthanded hitter/pitcher, # - switch hitter



2017 Colorado Rockies Minor League Review

Boise Hawks (A-Short Season) - Northwest League South • 37-39

The Boise Hawks celebrated their 30th anniversary of professional baseball ... finished the 2017 season third overall in the Northwest League South with a 37-39 record, four games behind the first place Hillsboro Hops ... went 22-16 at home ... recorded the fifth-best attendance in the Northwest League, welcoming 121,455 fans.

NORTHWEST LEAGUE MID-SEASON ALL-STARS:

- · OF Steven Linkous
- OF Daniel Jipping

NORTHWEST LEAGUE POST-SEASON ALL-STARS:

- INF Bret Boswell
- · INF Danny Edgeworth
- OF Steven Linkous

NORTHWEST LEAGUE PLAYERS OF THE WEEK:

- INF Danny Edgeworth August 14 to 20 (.469 AVG. 4 R. 8 RBI)
- INF Bret Boswell August 7 to 13 (.500 AVG, 4 HR, 9 RBI)
- INF Sean Bouchard July 10 to 16 (.444 AVG, 3 HR.7 RBI)

PLAYER NOTES:

Bret Boswell - Led the team in total bases (118) and triples (5) in his first professional season, while his 11 home runs were tied for first ... batted .293 (67-for-229) with a .339 on-base percentage and .515 slugging percentage, which was second-best on the team.

Sean Bouchard - Third on the team with 11 doubles and 25 walks ... in 39 games, batted .290 (45-for-155) with six home runs, 27 RBI and a .390 on-base percentage ... his .868 OPS was second-most on the team

Mike Bunal - Recorded a team-leading seven saves ... made 25 appearances, tied for the team lead, and went 1-3 with a 2.65 ERA (37.1 IP, 11 ER).

Alec Byrd - In 14 appearances, four starts, went 4-1 with a 3.00 ERA (36.0 IP 12 ER) with 19 walks and 33 strikeouts ... his four wins were tied for the team lead ... his two holds were third-most on team.

Kyle Cedotal - In his second full season with Boise, went 0-2 with a 3.20 ERA (39.1 IP, 14 ER) ... played in a career-high 22 games, which were third-most on the team ... recorded two saves in three opportunities which were tied for second-most.

Danny Edgeworth - In 61 games, batted .303 (71-for-234) with 14 doubles, three home runs, 47 RBI and six stolen bases ... his 14 doubles and 47 RBI led the team, while RBI were second-most in the league.

Breiling Eusebio - Went 3-0 with a 1.59 ERA (17.0 IP, 3 ER) with four walks and 22 strikeouts in three starts ... his three wins fied for second-most on the team

 Promoted to Asheville on June 30 ... started in eight games and went 3-3 with a 4.46 ERA (40.1 IP, 20 ER).

Daniel Jipping - Recorded II home runs in his first professional season, which tied for the team lead and were tied for second-most in the league ... in 51 games, batted .233 (45-for-193) with four doubles, two triples, II home runs and 31 RBI.

Steven Linkous - In his second year with Boise, batted a team-leading .308 (77-for-250) ... also led the team in games played (63), at-bats (250), runs (50), hits (77), walks (39) and stolen bases (37).

 Set a Boise Hawks single-season record with 37 stolen bases (previous: 36, two times, last: 2016).

Ryan Luna - Led the team with 50 strikeouts and tied for the team lead with four wins ... in 13 games, 10 starts, went 4-4 with a 4.41 ERA (69.1 IP, 34 ER) with 18 walks and 50 strikeouts ... his 69.1 innings pitched ranked first on the team, fifth-most in the league.

Matt McLaughlin - Recorded a .305 (61-for-200) batting average, third-best on the team ... was third on the team in runs scored (36) and second with 31 walks and 13 doubles ... his .402 on-base percentage ranked second in the Northwest League.

Ryan Metzler - Began the 2017 season with Boise, playing in 33 games ... batted .286 (34-for-119) with 15 RBI.

Was promoted to Asheville on July 28 and later, assigned to Double-A Hartford on Aug. 18.

J.B. Moss - Signed by the Rockies to a Minor League contract on June 6 ... played in 46 games with Boise, batting .255 (42-for-165) with one triple, seven home runs, 30 RBI and five stolen bases.

Keinter Olivares - Third professional season, first with Boise ... went 3-3 with a 5.11 ERA (56.1 IP, 32 ER) in a career-high 15 games and team-leading 12 starts ... recorded a career-high 37 strikeouts.

Sam Tidaback - Played in 19 games with Boise, batting .283 (17-for-60) ... recorded career highs in home runs (3) and walks (9).

John Valek - In his first season with Boise, went 3-6 with a 5.84 ERA (61.2 IP, 40 ER) with 21 walks and 32 strikeouts in 16 games, 10 starts ... his 10 starts tied for second-most on the team, while his 61.2 innings pitched ranked second.

Bobby Wernes - Played in four games for Boise, batting .385 (5-for-13) with two runs, one double, one home run and one RBI.

 Promoted to Low-A Asheville on June 22 ... batted .290 (73-for-292) with 25 doubles, five home runs and 34 RBI in 66 games.

Ethan Westphal - Went 4-3 with a 4.81 ERA (43.0 IP, 23 ER) with 10 walks and 48 strikeouts in a team and league-leading 25 games ... recorded career highs in games played, innings pitched and strikeouts ... his 48 strikeouts were second-most on the team.



2017 Boise Hawks Statistics

BATTERS	AVG	G	АВ	R	н	2B	31	B HR	RBI	ТВ	ВВ	IBB	sc	S	В	cs	ОВР	SLG	OPS
Anderson, Cole	.249	59	209	26	52	6	3	0	14	64	22	0	66	9		10	.329	.306	.635
# Bernard, Austin	.231	34	121	17	28	8	0	3	16	45	14	0	39	0		0	.312	.372	.683
^k Boswell, Bret	.293	54	229	46	67	8	5	П	42	118	15	0	55	3		3	.339	.515	.854
Bouchard, Sean	.290	39	155	31	45	П	0	6	27	74	25	0	41	6		2	.390	.477	.868
Cardullo, Stephen	.242	8	33	8	8	2	0	I	5	13	5	0	5	0		I	.342	.394	.736
Castro, Luis	.286	25	105	15	30	7	- 1	2	25	45	6	0	20	3		I	.327	.429	.756
Correa, Christian	.083	4	12	0	I	0	0	0	- 1	I	- 1	0	- 1	0		0	.154	.083	.237
* Edgeworth, Danny	.303	61	234	32	71	14	0	3	47	94	21	0	56	6		I	.363	.402	.765
Gonzalez, Hidekel	.272	28	114	19	31	6	- 1	4	17	51	- 1	0	37	- 1		I	.291	.447	.738
Hale, Conner	.224	14	49	3	- 11	2	0	0	- 1	13	5	0	15	- 1		2	.296	.265	.562
Hatch, LJ	.221	17	68	7	15	2	0	0	4	17	5	0	9	- 1		I	.284	.250	.534
Haynie,Will	.172	16	58	5	10	2	- 1	- 1	5	17	- 1	0	33	0		0	.186	.293	.480
Jipping, Daniel	.233	51	193	33	45	4	2	- 11	31	86	21	- 1	65	5		I	.326	.446	.771
* Linkous, Steven	.308	63	250	50	77	5	- 1	- 1	24	87	39	2	54	37	1	16	.409	.348	.757
# McCarty, Aubrey	.207	38	145	13	30	6	0	0	6	36	12	0	40	2		2	.275	.248	.523
McLaughlin, Matt	.305	51	200	36	61	13	0	- 1	20	77	31	0	43	7		4	.402	.385	.787
Metzler, Ryan	.286	33	119	19	34	4	- 1	3	15	49	12	0	29	5		3	.348	.412	.760
Moss, J.B.	.255	46	165	26	42	10	- 1	7	30	75	14	0	50	5		2	.319	.455	.773
Nevin, Tyler	.233	6	30	4	7	3	0	- 1	5	13	0	0	9	0		I	.233	.433	.667
* Piron, Jonathan	.235	9	34	5	8	0	0	3	7	17	4	0	7	- 1		0	.316	.500	.816
* Rodriguez, Jose G.	.179	14	39	5	7	0	0	0	5	7	4	0	10	- 1		0	.250	.179	.429
Romero, Avery	.136	6	22	3	3	1	0	- 1	4	7	2	0	- 1	- 1		0	.200	.318	.518
Tidaback, Sam	.283	19	60	8	17	- 1	0	3	8	27	9	0	15	- 1		3	.384	.450	.834
Wernes, Bobby	.385	4	13	2	5	1	0	I	1	9	1	0	-1	0		0	.429	.692	1.121
Team Total	.265	76	2657	413	705	116	16	63	360	1042	270	3	70 I	95	- 5	54	.338	.392	.731
PITCHERS	W L		ERA G	GS	CG S	но	sv	svo	IF	Н	R	ER	HR	НВ	ВВ	IBE	so	BK WE	WHIP
* Browning, Brian	I 2		.89 11	0		0	0	0	15.2	24	13	12	0	2	5	0	12	1 4	1.85
Bunal, Mike	I 3	2	.65 25	0	0	0	7	10	37.1	25	16	П	2	2	12	2	41	1 6	0.99
* Byrd,Alec	4 I	3.	.00 14	4	0	0	0	I	36.0	33	16	12	I	2	19	0	33	I 4	1.44
Calomeni, Justin	0 0	0.	.00 I	0	0	0	0	0	1.0	0	0	0	0	0	0	0	0	0 0	0.00
* Cedotal, Kyle	0 2	3	.20 22	0	0	0	2	3	39. I	40	18	14	4	1	19	2	23	0 4	1.50
Ceja, Moises	2 I	3.	.26 18	0	0	0	2	5	30.I	25	13	П	1	2	7	0	36	1 5	1.05
* Eusebio, Breiling	3 0	L.	.59 3	3	0	0	0	0	17.0	10	4	3	0	0	4	0	22	1 2	0.82
Garcia, Rico	0 4	3.	.95 8	8	0	0	0	0	41.0	50	28	18	2	3	П	0	35	0 4	1.49
Gesell lared	2 0	4	19 15	0	0	٥	٥	0	191	7	11	9	٥	4	15	٥	21	0 2	1 14

	Calomeni, Justin	0	0	0.00	1	0	0	0	0	0	1.0	0	0	0	0	0	0	0	0	0	0	0.00
*	Cedotal, Kyle	0	2	3.20	22	0	0	0	2	3	39.1	40	18	14	4	-1	19	2	23	0	4	1.50
	Ceja, Moises	2	- 1	3.26	18	0	0	0	2	5	30.1	25	13	-11	- 1	2	7	0	36	-1	5	1.05
*	Eusebio, Breiling	3	0	1.59	3	3	0	0	0	0	17.0	10	4	3	0	0	4	0	22	1	2	0.82
	Garcia, Rico	0	4	3.95	8	8	0	0	0	0	41.0	50	28	18	2	3	11	0	35	0	4	1.49
	Gesell, Jared	2	0	4.19	15	0	0	0	0	0	19.1	7	П	9	0	4	15	0	21	0	2	1.14
*	Guzman, Luis	0	ı	24.30	3	Ι	0	0	0	0	3.1	7	9	9	2	0	3	0	3	0	- 1	3.00
	Hanson, Tyler	0	0	4.50	10	0	0	0	0	0	20.0	28	13	10	2	2	3	0	12	0	0	1.55
	Harris, Nate	- 1	ı	4.60	12	0	0	0	0	- 1	15.2	17	9	8	- 1	- [7	0	21	1	2	1.53
	Jemiola, Zach	- 1	0	3.97	3	3	0	0	0	0	11.1	13	5	5	0	0	5	0	8	0	I	1.59
	Justo, Salvador	2	0	1.08	5	0	0	0	0	0	8.1	6	3	I	0	0	3	0	7	0	0	1.08
*	Kennedy, Nick	2	3	3.68	9	9	0	0	0	0	36.2	44	19	15	2	0	10	0	31	1	3	1.47
	Lepore, Jesse	2	0	6.75	17	0	0	0	0	0	25.1	23	19	19	3	0	12	0	22	2	3	1.38
	Luna, Ryan	4	4	4.41	13	10	0	0	0	0	69.1	82	46	34	4	3	18	0	50	3	9	1.44
	McMahan, Pearson	0	I	4.67	6	6	0	0	0	0	17.1	20	12	9	2	I	5	0	8	0	0	1.44
	Moore, Austin	0	0	5.06	5	0	0	0	0	0	10.2	12	9	6	2	0	3	0	10	0	2	1.41
*	Olivares, Keinter	3	3	5.11	15	12	0	0	0	0	56.1	80	42	32	4	2	20	0	37	I	10	1.78
	Pena, Juan	I	I	2.61	9	0	0	0	2	3	10.1	7	3	3	0	I	I	0	13	0	0	0.77
	Quintin, Cristian	0	0	9.64	4	0	0	0	0	0	4.2	8	7	5	- 1	I	3	0	- 1	0	0	2.36
	Schilling, Garrett	0	3	5.54	10	10	0	0	0	0	39.0	55	30	24	3	0	9	0	23	I	4	1.64
	Thanopoulos, George	I	0	3.00	8	0	0	0	0	0	9.0	8	4	3	0	I	6	0	6	0	I	1.56
	Thoele, Sam	0	0	17.18	5	0	0	0	0	- 1	3.2	9	10	7	0	0	3	0	2	0	0	3.27
	Valek, John	3	6	5.84	16	10	0	0	0	0	61.2	83	45	40	3	-1	21	0	32	1	7	1.69
	Westphal, Ethan	4	3	4.81	25	0	0	0	2	5	43.0	45	25	23	3	4	10	0	48	0	2	1.28
	Team Total	37	39	4.48	76	76	0	2	15	29	682.2	76 I	429	340	42	33	234	4	557	15	76	1.46

KEY: * - lefthanded hitter/pitcher, # - switch hitter



2017 Colorado Rockies Minor League Review

Grand Junction Rockies (Rookie) - Pioneer League South • 38-38

The Grand Junction Rockies finished the season 38-38, third in the Pioneer League South, 11.5 games behind the first-place Orem Owlz ... third overall in the Pioneer League and over .500 for the third time in franchise history ... recorded a franchise-record seven-game winning streak in July ... went 20-18 at home ... were fourth in the league in attendance with 79.547.

DRAFTEES: Five of the Rockies top-10 draft picks in the 2017 Draft spent the entire season with Grand Junction, including second-round pick Ryan Vilade and third-rounder Will Gaddis.

PLAYER NOTES:

Casey Golden - In his first professional season, led the team with 55 runs scored, 59 RBI and 20 home runs, which were also first in the league ... batted .288 (60-for-208) with a .372 on-base percentage.

 His 20 home runs set a new single-season record for Grand Junction (previous: 16 in 2012).

Ramon Marcelino - Played in a team-high 61 games, batting .318 (77-for-242) ... his six triples were a career high and tied for first on the team ... his 19 home runs were tied for second-most on the team and in the Pioneer League.

Shael Mendoza - Batted .364 (84-for-231), which ranked second-best in the Pioneer League ... his 84 hits and 25 stolen bases led the team.

Jeffri Ocando - Led the team with five wins, going 5-4 with a 7.12 ERA (60.2 IP, 48 ER) in 13 starts ... his starts were second-most on the team.

Chad Spanberger - Played in 60 games, the second-most on the team ... his 19 home runs were tied for second on the team and in the league ... recorded 15 doubles which were also second-most on the team.

Justin Valdespina - In his second season with Grand Junction, led the team with 15 starts ... went 3-6 with a 5.97 ERA (75.1 IP, 50 ER), 25 walks and 40 strikeouts ... his 75.1 innings were the most on the team, sixth-most in the Pioneer League.

Jefry Valdez - Appeared in a team-leading 27 games in his first full season with Grand Junction ... went 2-3 with a 4.20 ERA (30.0 IP, 14 ER) with eight walks and a team-leading and career-high 48 strikeouts ... recorded 10 saves in 13 opportunities, which were the most on the team and second-most in the Pioneer League.

Ryan Vilade - The Rockies' first pick in the 2017 First-Year Player Draft batted . 308 (36-for-117) with three doubles, two triples, five home runs, 21 RBI and a team-leading 27 walks.

BASEBALL AMERICA'S NO. I PROSPECTS, ROCKIES HISTORY

ı	<u>Year</u>	Player	Position Position	Year	Player	Position Position
	1993-94	David Neid	Right-Handed Pitcher	2005-06	lan Stewart	Third Baseman
	1994-95	John Burke	Right-Handed Pitcher	2006-07	Troy Tulowitzki	Shortstop
	1995-96	Doug Million	Left-Handed Pitcher	2007-08	Franklin Morales	Left-Handed Pitcher
	1996-97	Derrick Gibson	Outfielder	2008-09	Dexter Fowler	Outfielder
	1997-98	Todd Helton	First Baseman	2009-10	Tyler Matzek	Left-Handed Pitcher
	1998-99	Todd Helton	First Baseman	2010-11	Tyler Matzek	Left-Handed Pitcher
	1999-00	Choo Freeman	Outfielder	2011-12	Drew Pomeranz	Left-Handed Pitcher
	2000-01	Chin-hui Tsao	Right-Handed Pitcher	2012-13	Nolan Arenado	Third Baseman
	2001-02	Chin-hui Tsao	Right-Handed Pitcher	2013-14	Jon Gray	Right-Handed Pitcher
	2002-03	Aaron Cook	Right-Handed Pitcher	2014-15	David Dahl	Outfielder
	2003-04	Chin-hui Tsao	Right-Handed Pitcher	2015-16	Jon Gray	Right-Handed Pitcher
	2004-05	Ian Stewart	Third Baseman	2016-17	Brendan Rodgers	Shortstop
				2017-18	Brendan Rodgers	Shortstop

	Rank	Player	Pos.
2018	1	Brendan Rodgers	SS
2018	2	Ryan McMahon	3B/IB
BASEBALL	3	Riley Pint	RHP
AMERICA'S	4	Colton Welker	3B
	5	Peter Lambert	RHP
	6	Ryan Castellani	RHP
ROCKIES	7	Yency Almonte	RHP
	8	Garrett Hampson	2B/SS
PROSPECTS	9	Ryan Vilade	SS
	10	Tyler Nevin	3B

2017 Grand Junction Rockies Statistics

BATTERS	AVG	G	AB	R	н	2B	3B	HR	RBI	ТВ	ВВ	IBB	so	SB	cs	ОВР	SLG	OPS
Bartosic, Joey	.314	38	159	28	50	7	2	0	19	61	П	0	18	12	6	.366	.384	.750
Bates, Tyler	.268	32	112	19	30	3	0	1	-11	36	8	0	13	5	4	.341	.321	.663
# Bohling, Jeff	.273	9	33	4	9	- 1	0	I	2	13	2	0	10	1	3	.314	.394	.708
Coronado, Nathaniel	.450	5	20	9	9	0	- 1	3	7	20	ı	0	0	ı	0	.522	1.000	1.522
Cunningham, Kyle	.250	8	28	6	7	2	0	0	5	9	3	0	6	0	0	.344	.321	.665
Czinege, Todd	.304	52	191	36	58	13	-1	10	31	103	20	0	50	2	1	.374	.539	.913
Ebert, Jordan	.375	2	8	- 1	3	0	0	0	1	3	0	0	2	0	2	.444	.375	.819
Golden, Casey	.288	54	208	55	60	14	1	20	59	136	17	0	74	8	1	.372	.654	1.026
Gonzalez, Hidekel	.242	15	62	9	15	3	1	2	9	26	2	0	16	1	I	.262	.419	.681
Gonzalez, Pedro	.321	45	187	28	60	16	6	3	28	97	18	0	53	П	6	.388	.519	.906
Guevara, Javier	.268	47	198	23	53	8	3	0	14	67	8	0	47	2	I	.298	.338	.636
* Marcelino, Ramon	.318	61	242	45	77	13	6	19	55	159	9	0	62	1	4	.354	.657	1.011
McDowell, Kennard	.315	25	89	18	28	7	1	3	12	46	11	0	29	3	4	.386	.517	.903
* Mendoza, Shael	.364	55	231	54	84	13	4	5	35	120	20	0	38	25	9	.412	.519	.931
Moberg, Jeff	.199	43	141	24	28	4	1	10	24	64	19	0	52	1	3	.303	.454	.757
Motley, Nic	.198	36	121	23	24	7	2	5	14	50	23	0	51	0	I	.331	.413	.744
* Spanberger, Chad	.294	60	235	49	69	15	2	19	51	145	27	1	71	2	0	.368	.617	.985
* Stephens, Brett	.307	35	127	25	39	8	0	2	17	53	18	0	19	7	2	.399	.417	.816
Trejo, Alan	.347	46	173	30	60	13	2	7	32	98	9	0	28	7	4	.388	.566	.955
Vilade, Ryan	.308	33	117	23	36	3	2	5	21	58	27	0	31	5	5	.438	.496	.934
Team Total	.298	76	2682	509	799	150	35	115	447	1364	253	I	670	94	57	.366	.509	.875

	PITCHERS	W	L	ERA	G	GS	CG	SHO	sv	SVO	IP	Н	R	ER	HR	НВ	ВВ	IBB	so	вк	WHIP
	Agis, Michael	Т	2	3.55	19	0	0	0	0	3	25.1	28	17	10	4	ı	4	0	29	0	1.26
	Amarista, Anderson	4	3	8.20	12	12	0	0	0	0	56.0	73	55	51	12	10	24	0	38	0	1.73
*	Ascher, Steve	- 1	0	0.00	- 1	0	0	0	0	0	1.0	0	0	0	0	0	- 1	0	- 1	0	1.00
*	Biechler, Reagan	0	- 1	6.30	6	0	0	0	0	0	10.0	9	9	7	5	0	2	0	10	0	1.10
	Doyle, Tommy	3	3	5.14	20	0	0	0	3	5	21.0	29	13	12	2	1	10	0	18	-	1.86
	Duarte, Aneudy	0	0	15.63	6	0	0	0	0	0	6.1	13	11	-11	2	1	8	0	10	0	3.32
	Gaddis,Will	3	- 1	5.68	11	9	0	0	0	0	44.1	66	33	28	6	2	7	0	26	0	1.65
*	Gilbreath, Lucas	2	3	4.60	12	10	0	0	0	0	43.0	39	24	22	3	2	27	0	32	1	1.53
	Hathcock, Colton	2	4	3.82	23	0	0	0	0	3	33.0	24	19	14	0	3	16	0	39	0	1.21
	Lambright, Brandon	- 1	2	8.86	17	0	0	0	0	- 1	21.1	25	22	21	3	5	21	0	21	0	2.16
	Longwith, Logan	2	3	6.56	10	10	0	0	0	0	46.2	64	40	34	12	5	11	0	28	0	1.61
	Lopez, Jan Carlos	0	0	8.67	20	0	0	0	1	- 1	27.0	43	31	26	6	4	16	0	23	1	2.19
	Martinez, Alexander	0	0	3.41	18	0	0	0	0	- 1	29.0	30	16	11	2	2	13	0	33	1	1.48
	Ocando, Jeffri	5	4	7.12	13	13	0	0	0	0	60.2	87	57	48	5	5	17	0	36	2	1.71
*	Oviedo, Jorge	3	2	6.09	15	7	0	0	0	0	44.1	65	43	30	4	0	11	0	36	0	1.71
	Roberts, Hayden	3	0	4.93	21	0	0	0	0	0	34.2	46	23	19	1	2	13	0	45	0	1.70
	Smith, Shameko	0	0	6.00	9	0	0	0	1	- 1	12.0	17	11	8	1	2	2	0	7	1	1.58
	Valdespina, Justin	3	6	5.97	15	15	0	0	0	0	75.1	110	59	50	12	6	25	0	40	0	1.79
	Valdez, Jefry	2	3	4.20	27	0	0	0	10	13	30.0	27	18	14	4	3	8	0	48	1	1.17
	Watson, Derrik	- 1	- 1	8.15	14	0	0	0	0	0	17.2	20	19	16	0	3	9	0	14	0	1.64
*	Williams, Hunter	2	0	2.33	20	0	0	0	0	0	27.0	27	7	7	0	-1	П	0	30	-1	1.41
*	Zimmerman, Michael	0	0	3.86	- 1	0	0	0	0	0	2.1	3	- 1	- 1	0	0	0	0	3	0	1.29
	Team Total	38	38	5.90	76	76	0	$\overline{}$	15	28	668.0	845	528	438	84	58	256	0	567	9	1.65

KEY: * - lefthanded hitter/pitcher, # - switch hitter



2017 Dominican Summer League 1 Statistics

	BATTERS	AVG	G	AB	R	н	2B	3B	HR	RBI	ТВ	ВВ	IBB	so	SB	cs	ОВР	SLG	OPS
	Alaniz, Bernnie	.239	45	134	17	32	5	1	Т	17	42	16	0	35	Т	5	.364	.313	.678
*	Baptista, Jesus	.234	45	128	18	30	2	0	0	6	32	14	0	19	6	3	.338	.250	.588
*	Blandin, Yeikel	.245	55	184	25	45	4	4	0	8	57	19	-1	35	15	10	.314	.310	.624
	Cabrera, Walking	.235	23	81	7	19	4	1	0	9	25	6	0	18	4	3	.295	.309	.604
*	Chal, Welington	.242	10	33	3	8	2	0	0	3	10	- 1	0	8	2	0	.265	.303	.568
	Diaz, Eddy	.311	36	132	22	41	7	4	0	10	56	19	0	21	30	6	.403	.424	.827
	Fana, Steven	.236	43	157	19	37	9	1	0	-11	48	10	0	44	7	3	.293	.306	.599
	Garcia, Franklin	.259	63	232	29	60	11	2	0	24	75	9	0	37	6	5	.308	.323	.631
*	Grullart, Jose	.151	27	86	П	13	5	0	-1	7	21	5	0	30	1	1	.221	.244	.465
	Mezquita, Jonatan	.152	20	66	9	10	2	0	2	6	18	5	0	20	1	1	.263	.273	.536
*	Montano, Daniel	.270	52	189	32	51	14	3	3	39	80	24	3	39	9	7	.355	.423	.778
	Navarro, Cristopher	.280	59	214	33	60	10	1	0	28	72	23	2	29	5	10	.354	.336	.691
	Ortiz, Francisco	.224	58	192	26	43	14	0	0	17	57	22	0	28	3	3	.309	.297	.606
*	Pena, Yolki	.302	62	212	36	64	8	2	2	32	82	40	0	34	3	4	.411	.387	.798
	Quijada, Bryant	.322	21	59	11	19	7	0	0	12	26	14	0	19	0	1	.449	.441	.889
	Saldana, Enrique	.267	32	116	12	31	2	0	4	18	45	9	0	26	4	5	.320	.388	.708
	Santos, Adonis	.096	22	52	7	5	1	0	0	8	6	12	0	14	2	2	.299	.115	.414
	Team Total	.251	71	2267	317	568	107	19	13	255	752	248	6	456	99	69	.336	.332	.668

	PITCHERS	w	L	ERA	G	GS	CG	SHO	sv	svo	IP	Н	R	ER	HR	НВ	ВВ	IBB	so	вк	WHIP
	Alcantara, Jhosua	0	0	3.60	4	0	0	0	ı	2	5.0	4	3	2	0	0	0	0	7	0	0.80
	Amarista, Anderson	- 1	- 1	5.28	3	3	0	0	0	0	15.1	19	10	9	0	2	5	0	14	0	1.57
	Bido, Anderson	2	- 1	2.85	10	10	0	0	0	0	41.0	41	22	13	2	5	9	0	39	0	1.22
	Blanco, Diego	2	2	4.13	18	-1	0	0	0	- 1	28. I	28	15	13	2	6	5	0	32	-1	1.16
*	Cabrera, Wander	0	0		- 1	0	0	0	0	0	0.0	0	0	0	0	0	0	0	0	0	0.00
	Castillo, Enrique	0	- 1	6.94	-11	0	0	0	0	0	11.2	12	10	9	1	2	12	1	17	0	2.06
	Cespedes, Richard	0	- 1	1.59	3	0	0	0	0	0	5.2	4	- 1	- 1	0	0	0	0	6	0	0.71
	Duarte, Aneudy	- 1	0	0.79	21	0	0	0	10	П	22.2	13	3	2	0	2	6	0	29	0	0.84
	Encarnacion, Daniel	0	0	15.68	9	3	0	0	0	-1	10.1	9	19	18	1	3	29	0	14	0	3.68
	Filpo, Eris	4	2	2.86	12	12	0	0	0	0	56.2	46	27	18	-1	8	20	0	60	0	1.16
*	Garcia, Alfredo	2	3	2.12	9	6	0	0	-1	- 1	46.2	45	18	11	-1	2	8	0	41	-1	1.14
	Gonzalez, Carlos	4	5	3.12	18	2	0	0	0	0	57.2	63	27	20	3	5	7	-1	44	2	1.21
	Guevara, Eliecer	3	2	3.67	8	4	0	0	0	0	27.0	28	17	П	1	4	П	0	27	0	1.44
	Martinez, Jaiver	3	2	3.44	26	0	0	0	5	7	34.0	27	15	13	0	0	17	-1	29	-1	1.29
*	Mejia, Alejandro	4	0	1.42	13	8	0	0	0	- 1	44.I	36	12	7	1	6	20	0	36	-1	1.26
	Mejia, Juan	3	- 1	2.84	16	-1	0	0	0	- 1	31.2	24	19	10	3	-1	П	0	27	3	1.11
*	Moya, Ever	- 1	3	5.58	13	12	0	0	0	0	50.0	58	36	31	2	7	19	0	33	0	1.54
*	Noguera, Luis	- 1	3	5.79	9	2	0	0	0	0	9.1	10	-11	6	1	I	П	0	4	0	2.25
	Ocando, Jeffri	- 1	- 1	4.85	4	4	0	0	0	0	13.0	16	10	7	2	0	3	0	17	0	1.46
*	Olivarez, Helcris	0	- 1	3.55	18	-1	0	0	0	0	33.0	24	13	13	0	2	17	1	35	-1	1.24
*	Oviedo, Jorge	0	0	4.82	5	0	0	0	0	0	9.1	-11	5	5	2	0	0	0	10	0	1.18
	Pilar, Anderson	- 1	3	3.24	26	0	0	0	4	8	25.0	29	12	9	0	5	8	0	15	0	1.48
	Rosa, Raymells	3	3	4.50	18	2	0	0	0	- 1	32.0	35	19	16	I	5	22	-1	16	0	1.78
	Team Total	36	35	3.60	71	71	0	5	21	34	609.2	582	324	244	24	66	240	5	552	10	1.35

KEY: * - lefthanded hitter/pitcher, # - switch hitter



2018 Colorado Rockies Minor League Bios

Abreu, Willie Outfielder HT: 6-4 WT: 225 B/T: L/L Hometown: Hialeah, Fla.

Born: March 21, 1995 in Hialeah, Fla.

School: Miami

Obtained: Selected in the sixth round of the 2016 First-Year Player Draft.

2017: Named a Post-Season All-Star at Low-A Asheville ... finished third in the South Atlantic League with 135 hits, second with 40 stolen bases, tied for fourth with 73 runs, fourth with 78 RBI and fifth with 32 doubles ... 2016: Appeared in 56 games with Short-Season Boise in his first professional season, including 50 starts in right field ... 43 RBI were second-most on the club and tied for fourth-most in the Northwest League ... PERSONAL: Drafted out of the University of Miami where he earned All-ACC honors (third team) for the third consecutive season ... was named to the Coral Gables Regional All-Tournament Team in 2016 and 2015 ... was the team captain in 2016 and 2015 ... was originally drafted in the 14th round of the 2013 First-Year Player Draft by the Cincinnati Reds

Year	Team	AVG	G	AB	R	н	2B	3B	HR	RBI	SAC	SF	HBP	BB	IBB	SO	SB	CS	GIDP	OBP	SLG
2016	Boise	.235	56	213	36	50	12	2	6	43	- 1	4	3	25	2	59	8	3	2	.318	.394
2017	Asheville	.283	119	477	73	135	32	6	14	78	4	3	2	26	0	93	40	9	11	.321	.463
Minor	r League Totals	.268	175	690	109	185	44	8	20	121	5	7	5	51	2	152	48	12	13	.320	.442

Agis, Michael

Right-Handed Pitcher

WT: 190 Hometown: San Antonio, Texas

Born: Sept. 6, 1994 in San Antonio, Texas

School: Florida International

Obtained: Selected in the 36th round of the 2017 First-Year Player Draft.

2017: Made 19 relief appearances for Rookie Level Grand Junction in is first professional season ... was named a Pioneer League Mid-Season All-Star after going 1-1 with a 2.08 ERA (17.1 IP, 4 ER) in 13 first-half appearances.

Year	Team	W	L	ERA	G	GS	CG	SHO	GF	SV	IP	Н	R	ER	HR	НВ	ВВ	IBB	SO	WP	BK
2017	Grand Junction	- 1	2	3.55	19	0	0	0	7	0	25.1	28	17	10	4	- 1	4	0	29	3	0
Minor	League Totals		2	3.55	19	0	0	0	7	0	25.1	28	17	10	4		4	0	29	3	0

Alaniz, Bernnie

Catcher/Infielder

Hometown: Tuxpan, Mexico

Born: Oct. 20, 1999 in Tuxpan, Mexico

School: N/A

Obtained: Signed as a non-drafted international free agent, Oct. 11, 2016.

Obtained: Signed as a non-drafted international free agent, Jan. 29, 2016.

2017: Appeared in 45 games with the DSL Rockies in his first professional season ... made 27 starts at catcher and 14 starts at first base ... 2016: Signed for the 2017 season.

Year	Team	AVG	G	AB	R	н	2B	3B	HR	RBI	SAC	SF	HBP	BB	IBB	so	SB	CS	GIDP	OBP SLG	
2017	DSL Rockies	.239	45	134	17	32	5	- 1	- 1	17	3	- 1	- 11	16	0	35	- 1	5	I	.364 .313	
Minor	r League Totals	.239	45	134	17	32	5	- 1	- 1	17	3	П	- 11	16	0	35	- 1	5	ı	.364 .313	_

Alcantara, Jhosua

Right-Handed Pitcher

B/T: R/R Hometown: Santo Domingo, D.R.

Born: Sept. 30, 1997 in Santo Domingo, D.R.

School: N/A

2017: Made four relief appearances for the DSL Rockies, all coming from June 5-14 ... 2016: Made 21 relief appearances for the Dominican Summer League Rockies in his first professional season ... allowed a run in four of his 21 appearances, including multiple runs in all four ... held opponents to a .179 batting average.

Year	Team	w	L	ERA	G	GS	CG	SHO	GF	sv	IP	н	R	ER	HR	НВ	ВВ	IBB	so	WP	вк
2016	DSL Rockies	2	- 1	2.42	21	0	0	0	4	0	22.1	14	- 11	6	- 1	7	8	0	20	2	0
2017	DSL Rockies	0	0	3.60	4	0	0	0	3	- 1	5.0	4	3	2	0	0	0	0	7	4	0
Mino	r I eague Totals	2		2 63	25	0	0	0	7		27 I	18	14	8		7	8	0	27	6	0

<u>Amarista, Anderson</u>

Right-Handed Pitcher

B/T: R/R Hometown: Carupano, Ven. Born: Sept. 15, 1998 in Carupano, Ven.

Obtained: Signed as a non-drafted international free agent, July 19, 2015.

2017: Made three starts for the DSL Rockies before being promoted to Rookie Level Grand Junction in June ... went a combined 5-4 with a 7.57 ERA (71.1 IP, 60 ER), 29 walks and 52 strikeouts ... 2016: Made 10 starts and three relief appearances for the DSL Rockies in his first professional season ... was I-3 with a 3.32 ERA (38.0 IP, 14 ER) in 10 starts, 2-0 with a 4.50 ERA (8.0 IP, 4 ER) as a reliever ... 2015: Signed for the 2016 season.

rear	i eam	w	L	EKA	G	GS	CG	SHO	GF	24	IP	н	ĸ	EK	HK	нв	ВВ	IBB	30	WP	BK
2016	DSL Rockies	3	3	3.52	13	10	0	0	0	0	46.0	40	20	18	4	5	16	0	46	10	0
2017	DSL Rockies	- 1	- 1	5.28	3	3	0	0	0	0	15.1	19	10	9	0	2	5	0	14	2	0
	Grand Junction	4	3	8.20	12	12	0	0	0	0	56.0	73	55	51	12	10	24	0	38	- 1	0
Mino	r League Totals	8	7	5.98	28	25	0	0	0	0	117.1	132	85	78	16	17	45	0	98	13	0



Anderson, Cole

Born: Feb. 7, 1997 in Wellington, Colo.

B/T: R/R

Hometown: Wellington, Colo. School: Rocky Mountain HS

Obtained: Selected in the 10th round of the 2015 First-Year Player Draft.

2017: Appeared in 18 games with Low-A Asheville before being transferred to Short Season Boise for the remainder of the season ... batted .289 (33-for-II4) over his final 32 games with Boise ... 2016: Appeared in 52 games in his second consecutive season with Rookie Level Grand Junction ... made 44 starts in left field ... 2015: Started 34 games in left field for Rookie Level Grand Junction in his first professional season ... six home runs ranked tied for fourth on the club ... first hit was a home run in Grand Junction's home opener ... PERSONAL: Drafted out of Rocky Mountain High School in Fort Collins, Colo. ... is the first Fort Collins native to turn professional out of high school ... had signed to play with the University of New Mexico ... led Class 5A with seven home runs his senior season at Rocky Mountain, earning All-American and All-State honors ... hit .494 his junior season as Rocky Mountain won the 5A title.

Year	Team	AVG	G	AB	R	н	2B	3B	HR	RBI	SAC	SF	HBP	BB	IBB	so	SB	CS	GIDP	OBP	SLG
2015	Grand Junction	.248	43	149	27	37	5	2	6	14	- 1	0	3	-11	0	59	4	3	- 1	.313	.430
2016	Grand Junction	.222	52	185	30	41	7	2	3	12	- 1	0	2	20	- 1	90	9	4	2	.304	.330
2016	Asheville	.207	18	58	8	12	4	0	- 1	4	0	- 1	2	6	0	32	5	2	0	.299	.328
	Boise	.249	59	209	26	52	6	3	0	14	- 1	2	4	22	0	66	9	10	3	.329	.306
Minor	r League Totals	.236	172	601	91	142	22	7	10	44	3	3	- 11	59	T	247	27	19	6	.315	.346

Baker, Bryan

Right-Handed Pitcher

WT: 220 Born: Dec. 2, 1994 in Fort Walton Beach, Fla.

Hometown: Shalimar, Fla. B/T: R/R

School: North Florida

Obtained: Selected in the 11th round of the 2016 First-Year Player Draft.

2017: Transitioned to a reliever in his second professional season and went 7-2 with a 1.66 ERA (54.1 IP, 10 ER) in 24 relief appearances, two starts ... pitched two or more innings in 14 of his 24 relief appearances ... 2016: Made 11 starts for Rookie Level Grand Junction in his first professional season ... pitched a season-high six innings three times ... pitched six shutout innings with three hits, two walks and six strikeouts Aug. 22 vs. Idaho Falls ... PERSONAL: Was a unanimous Atlantic Sun First Team All-Conference selection in 2016 after going 6-4 with an Atlantic Sun-best 2.27 ERA ... drafted by the Pittsburgh Pirates in the 40th round of the 2013 First-Year Player Draft ... grandfather Ed Baker played football at Auburn.

Year	Team	W	L	ERA	G	GS	CG	SHO	GF	SV	IP	Н	R	ER	HR	HB	BB	IBB	SO	WP	BK
2016	Grand Junction	3	4	6.00	- 11	- 11	0	0	0	0	48.0	63	35	32	10	5	12	0	41	4	0
2017	Asheville	7	2	1.66	26	2	0	0	4	0	54.1	41	16	10	3	3	13	0	57	- 1	0
Mino	r League Totals	10	6	3.69	37	13	0	0	4	0	102.1	104	51	42	13	8	25	0	98	5	0

Baptista, lesus

Born: Jan. 12, 1999 in Los Teques, Ven.

B/T: L/R

Hometown: Los Teques, Ven.

School: N/A

Obtained: Signed as a non-drafted international free agent, Sept. 9, 2016.

2017: Appeared in 45 games with the DSL Rockies in his first professional season ... started 20 games at third base, 15 games at second base and one game at first base ... 2016: Signed for the 2017 season.

Year '	Team	AVG	G	AB	R	н	2B	3B	HR	RBI	SAC	SF	HBP	ВВ	IBB	so	SB	CS	GIDP	OBP 9	SLG
2017	DSL Rockies	.234	45	128	18	30	2	0	0	6	3	0	6	14	0	19	6	3	4	.338	.250
Minor I	League Totals	.234	45	128	18	30	2	0	0	6	3	0	6	14	0	19	6	3	4	.338 .	.250

Bartosic, Joey

Outfielder

HT: 6-0 WT: 190 **B/T:** R/R

Hometown: Oakton, Va. School: George Washington

Born: July 29, 1994 in Fairfax, Va.

Obtained: Selected in the 19th round of the 2017 First-Year Player Draft.

2017: Appeared in 38 games for Rookie Level Grand Junction in his first professional season ... his 12 stolen bases ranked second on the club and tied for eighth in the Pioneer League.

Year	Team	AVG	G	AB	R	н	2B	3B	HR	RBI	SAC	SF	НВР	ВВ	IBB	so	SB	cs	GIDP	OBP S	ŝLG
2017	Grand Junction	.314	38	159	28	50	7	2	0	19	- 1	0	2	-11	0	18	12	6	0	.366	.384
Mino	League Totals	.314	38	159	28	50	7	2	0	19		0	2	П	0	18	12	6	0	.366 .	.384

Bernard, Austin

Catcher

HT: 5-10

WT: 195 Born: March 14, 1996 in Anaheim, Calif. B/T: S/R

Hometown: Anaheim, Calif. School: Pepperdine

Obtained: Selected in the 10th round of the 2017 First-Year Player Draft.

2017: Started 29 games at catcher in his first professional season ... hit two of his three home runs in his final four games of the season ... recorded a 46% caught stealing percentage (24-for-52).

Year	Team	AVG	G	AB	R	н	2B	3B	HR	RBI	SAC	SF	НВР	вв	IBB	so	SB	cs	GIDP	OBP SL	.G
2017	Boise	.231	34	121	17	28	8	0	3	16	0	2	- 1	14	0	39	0	0	0	.312 .37	72
Mino	r I eague Totals	231	34	121	17	28	8	0	3	16	0	2		14	0	39	0	0	0	312 37	72



Bichette, Dante, Jr

Hometown: Orlando, Fla School: Orangewood Christian HS (Fla.)

Born: Sept. 26, 1992 in Orlando, Fla. Obtained: Signed as a Minor League free agent, Dec. 20, 2017.

2017: Appeared in 72 games with Double-A Trenton in the Yankees organization, splitting time between first and third base ... posted a .352 on-base percentage, his highest percentage since his first professional season in 2011 ... 2016: Spent the full season with Double-A Trenton ... tied a career high with four hits and recorded his first career multi-home run game on Aug. 29 at New Hampshire ... played in three games with Team Brazil in the World Baseball Classic qualifying games in Brooklyn, going 4-for-10 ... 2015: Split the season between High-A Tampa and Double-A Trenton, batting a combined .226 (93-for-411) with 18 doubles, four triples, a career-high four triples, three home runs and 47 RBI ... 2014: Spent a majority of the season with High-A Tampa, but also appeared in 18 games with Trenton ... combined to bat .264 (124-for-469) with a career-high 30 doubles and 56 RBI ... was named a Florida State League Mid-Season All-Star after leading Tampa in RBI and doubles ... was named the FSL Player of the Week from May 19-25 after batting .357 with three home runs and 13 RBI ... recorded a league-best 20-game hitting streak from June 25-July 18 ... 2013: Spent the season with Low-A Charleston where he hit .214 (93-for-435) ... 2012: Appeared in a career-high 122 games with Low-A Charleston ... 2011: Was named the Gulf Coast League MVP in his first professional season ... led the league in RBI and doubles, ranked second in batting average, OBP and total bases (99), tied for second in extra-base hits (23) and was third in walks ... played his final two games of the season with Short-Season Staten Island ... also named a MiLB.com Organization All-Star, a TOPPS

Short-Season/Rookie All-Star, a Baseball America Rookie All-Star and a GCL Post-Season All-Star ... PERSONAL: Originally selected by New York-AL in the Compensation A round of the 2011 First-Year Player Draft ... is the son of former Rockies player Dante

Year	Team	AVG	G	AB	R	н	2B	3B	HR	RBI	SAC	SF	HBP	ВВ	IBB	SO	SB	CS	GIDP	OBP	SLG
2011	GCL Yankees	.342	52	196	33	67	17	3	3	47	0	4	10	30	0	41	3	3	8	.446	.505
	Staten Island	.143	2	7	- 1	- 1	0	0	- 1	- 1	0	0	0	- 1	0	2	0	- 1	0	.250	.571
2012	Charleston	.248	122	471	67	117	24	3	3	46	0	0	7	44	- 1	94	3	4	20	.322	.331
2013	Charleston	.214	114	435	47	93	16	- 1	- 11	61	0	2	6	43	- 1	119	- 1	0	9	.292	.331
2014	Tampa	.271	109	402	56	109	27	- 1	9	64	0	5	3	50	0	90	- 1	3	16	.352	.410
	Trenton	.224	18	67	7	15	3	0	- 1	4	0	0	- 1	6	0	- 11	0	0	3	.297	.313
2015	Tampa	.223	45	157	12	35	7	- 1	- 1	15	0	0	2	12	0	31	2	- 1	2	.287	.299
	Trenton	.228	67	254	15	58	- 11	3	2	32	0	3	- 1	13	0	48	0	0	15	.266	.319
2016	Trenton	.243	114	367	45	89	19	- 1	9	49	0	3	4	53	0	81	4	- 1	- 11	.342	.373
2017	Trenton	.262	72	244	27	64	8	- 1	4	33	0	2	0	35	- 1	49	0	- 1	13	.352	.352
Minor	r League Totals	.249	715	2600	310	648	132	14	44	352	0	19	34	287	3	566	12	14	97	.330	362

Bido, Anderson

Right-Handed Pitcher

WT: 184 Born: May 7, 1999 in Las Matas de Farfan, D.R. Hometown: Los Matas de Farfan, D.R. School: N/A

Obtained: Signed as a non-drafted international free agent, April 25, 2017.

Bichette ... his brother, Bo, is an infielder in the Toronto organization.

2017: Started 10 games for the DSL Rockies in his first professional season, the third-most starts on the club.

Year	Team	W	L	ERA	G	GS	CG	SHO	GF	SV	IP	Н	R	ER	HR	HB	BB	IBB	SO	WP	BK
2017	DSL Rockies	2	-1	2.85	10	10	0	0	0	0	41.0	41	22	13	2	5	9	0	39	8	0
Mino	r League Totals	2	- 1	2.85	10	10	0	0	0	0	41.0	41	22	13	2	5	9	0	39	8	0

B/T: L/L

Biechler, Reagan HT: 6-1

Left-Handed Pitcher

WT: 195 Born: Nov. 9, 1994 in Colorado Springs, Colo. Hometown: Colorado Springs, Colo.

Obtained: Selected in the 31st round of the 2017 First-Year Player Draft.

School: Wichita State

2017: Appeared in six games out of the bullpen for Rookie Level Grand Junction in his first professional season.

Year	Team	W	L	ERA	G	GS	CG	SHO	GF	SV	IP	Н	R	ER	HR	HB	BB	IBB	SO	WP	BK
2017	Grand Junction	0	-1	6.30	6	0	0	0	2	0	10.0	9	9	7	5	0	2	0	10	2	0
Minor	League Totals	0	- 1	6.30	6	0	0	0	2	0	10.0	9	9	7	5	0	2	0	10	2	0

Blanco, Diego

Right-Handed Pitcher

Born: Sept. 14, 1999 in Caracas, Ven.

Hometown: Caracas, Ven.

Obtained: Signed as a non-drafted international free agent, July 2, 2016

School: N/A

2017: Made 17 relief appearances and one start for the DSL Rockies in his first season ... recorded 32 strikeouts and five walks in 28.1 innings pitched.

Year	Team	W	L	ERA	G	GS	CG S	SHO	GF	SV	IP	н	R	ER	HR	HB	BB	IBB	SO	WP	BK
2017	DSL Rockies	2	2	4.13	18	- 1	0	0	6	0	28.1	28	15	13	2	6	5	0	32	6	- 1
Mino	r League Totals	2	2	4.13	18	- 1	0	0	6	0	28.1	28	15	13	2	6	5	0	32	6	\top

Blandin, Yeikel Outfielder

Hometown: Caracas, Ven. Born: Jan. 9, 2000 in Caracas, Ven.

Obtained: Signed as a non-drafted international free agent, July 2, 2016.

School: N/A

2017: Made one error as the starting center fielder for the DSL Rockies in his first professional season ... 2016: Signed for the 2017 season.

Year	Team	AVG	G	AB	R	<u>H</u>	2B	3B	HR	RBI	SAC	SF	HBP	BB	IBB	so	SB	CS	GIDP	OBP SLG
2017	DSL Rockies	.245	55	184	25	45	4	4	0	8	8	- 1	0	19	- 1	35	15	10	6	.314 .310
Minor	League Totals	.245	55	184	25	45	4	4	0	8	8	-1	0	19	- 1	35	15	10	6	.314 .310

B/T: S/R Hometown: Bellevue, Wash. Born: May 4, 1994 in Bellevue, Wash. School: Gonzaga

Obtained: Selected in the 17th round of the 2017 First-Year Player Draft.

2017: Recorded at least one hit in six of nine games with Rookie Level Grand Junction in his first professional season.

Year	Team	AVG	G	AB	R	н	2B	3B	HR	RBI	SAC	SF	HBP	вв	IBB	so	SB	CS	GIDP	OBP SLG
2017	Grand Junction	.273	9	33	4	9	- 1	0	- 1	2	0	0	0	2	0	10	- 1	3	4	.314 .394
Minor	League Totals	.273	9	33	4	9	- 1	0	- 1	2	0	0	0	2	0	10	- 1	3	4	.314 .394

Bosiokovic, Jacob

Infielder/Outfielder

HT: 6-5 **WT**∙ 240 **B/T:** R/R

Hometown: Delaware, Ohio

School: Ohio State

Born: Dec. 21, 1993 in Delaware, Ohio

Obtained: Selected in the 19th round of the 2016 First-Year Player Draft.

2017: Hit 15 home runs in 95 games for Low-A Asheville ... batted .208 (22-for-106) with two home runs in the first half, .264 (62-for-235) with 13 home runs in the second half ... made 39 starts at first base, 30 starts in left field and eight starts in right field ... 2016: Played in 68 games with Short-Season Boise in his first professional season ... was named a Northwest League Mid-Season All-Star and Post-Season All-Star ... led the Northwest League in doubles, tied for first in games played, finished fifth in the league with a .799 OPS and tied for seventh in stolen bases ... started 42 games at first base and seven games in left field.

Year	Team	AVG	G	AB	R	н	2B	3B	HR	RBI	SAC	SF	HBP	BB	IBB	SO	SB	CS	GIDP	OBP SLG
2016	Boise	.274	68	248	36	68	20	2	4	27	- 1	-1	6	37	- 1	98	17	3	- 1	.380 .419
2017	Asheville	.246	95	341	48	84	24	3	15	54	- 1	3	15	12	- 1	145	16	8	2	.299 .466
Minor	League Totals	.258	163	589	84	152	44	5	19	81	2	4	21	49	2	243	33	- 11	3	.335 .447

Boswell, Bret

HT: 6-1 Born: Oct. 4, 1994 in Rockwall, Texas

Hometown: Rockwall, Texas

School: Texas

Obtained: Selected in the 10th round of the 2017 First-Year Player Draft.

2017: Was the starting second baseman for Short-Season Boise in his first professional season ... was named a Northwest League Post-Season All-Star ... tied for second in the league with 11 home runs and finished second with a .515 slugging percentage ... PERSONAL: Was previously selected by the Pittsburgh Pirates in the 40th round of the 2016 First-Year Player Draft, but did not

Year Team	AVG	G	AB	R	н	2B	3B	HR	RBI	SAC	SF	HBP	BB	IBB	so	SB	CS	GIDP	OBP SLG	<u>î</u>
2017 Boise	.293	54	229	46	67	8	5	-11	42	- 1	2	2	15	0	55	3	3	4	.339 .515	5
Minor League Totals	.293	54	229	46	67	8	5	- 11	42		2	2	15	0	55	3	3	4	.339 .515	5

Bouchard, Sean

Infielder

Hometown: San Diego, Calif. Born: May 16, 1996 in San Diego, Calif. School: UCLA

Obtained: Selected in the ninth round of the 2017 First-Year Player Draft.

2017: Started 27 games at first base and four games at third base for Short-Season Boise in his first professional season ... batted .337 (33-for-98) with five home runs and 20 RBI in July ... PERSONAL: Was named an All-Pac-12 selection in 2017 after batting .306 with nine home runs and 43 RBI for UCLA.

Year T	eam	AVG	G	AB	R	н	2B	3B	HR	RBI	SAC	SF	HBP	ВВ	IBB	SO	SB	CS	GIDP	OBP S	SLG
2017 Bo	oise	.290	39	155	31	45	-11	0	6	27	- 1	- 1	- 1	25	0	41	6	2	5	.390	.477
Minor L	eague Totals	.290	39	155	31	45	П	0	6	27	- 1	П	- 1	25	0	41	6	2	5	.390	.477

Bowden, Ben

Left-Handed Pitcher

Hometown: Lynn, Mass. School: Vanderbilt

Born: Oct. 21, 1994 in Lynn, Mass. Obtained: Selected in the second round of the 2016 First-Year Player Draft.

2017: Did not pitch due to injury ... 2016: Made 26 relief appearances for Low-A Asheville in his first professional season ... allowed at least one run in five of 26 outings ... recorded a 0.82 ERA (11.0 IP, 1 ER) in 11 appearances in August ... PERSONAL: Ranked as the 67th overall player in the 2016 First-Year Player Draft by MLB.com ... across five starts and 19 relief appearances with Vanderbilt in 2016, went 2-1 with 10 saves, a 3.51 ERA and 65 strikeouts in 48.2 innings in 2016 ... was named the co-MVP of the 2015 Cape Cod League playoffs after striking out 12 batters in 12.2 innings pitched ... was the 2013 Massachusetts Gatorade Player of the Year while playing at Lynn English High School ... captained the baseball team for three years and the basketball team for one year.

Year	Team	w	L	ERA	G	GS	CG	SHO	GF	SV	IP	н	R	ER	HR	НВ	ВВ	IBB	so	WP	вк
2016	Asheville	0	-1	3.04	26	0	0	0	2	0	23.2	23	8	8	- 1	0	15	- 1	29	4	0
2017	Did not pitch	-	-	-	-	-	-	-	-	-	-	-	-	-	-	-	-	-	-	-	-
Mino	r League Totals	0		3.04	26	0	0	0	2	0	23.2	23	8	8		0	15		29	4	0



Bugner, Tyler

Born: Oct. 29, 1994 in Andale, Kan.

B/T: L/R

Hometown: Andale, Kan School: Newman University

Obtained: Selected in the 21st round of the 2016 First-Year Player Draft.

2017: Did not play due to injury ... 2016: Batted .328 (41-for-125) in 34 games with Rookie Level Grand Junction in his first professional season ... started 19 games in left field and one game in right field ... batted .417 (25-for-60) in August, including a 5-for-5 game Aug. 26 at Ogden.

Year Team	AVG	G	AB	R	Н	2B	3B	HR	RBI	SAC	SF	HBP	BB	IBB	SO	SB	CS	GIDP	OBP	SLG
2016 Grand Junctio	on .328	34	125	24	41	7	- 1	- 1	21	0	3	- 1	15	0	24	9	6	- 1	.396	.424
Did not play	-	-	-	-	-	-	-	-	-	-	-	-	-	-	-	-	-	-	-	-
Minor League Tot	als .328	34	125	24	41	7	П		21	0	3		15	0	24	9	6		.396	.424

Bunal, Mike

Right-Handed Pitcher

WT: 205 Born: Nov. 18, 1993 in Rome, N.Y.

Hometown: Rome, N.Y. School: SUNY Binghamton

Obtained: Selected in the 17th round of the 2016 First-Year Player Draft.

2017: Made two relief appearances with Low-A Asheville before spending the rest of the season with Short-Season Boise ... in 10 appearances after the All-Star break, went I-I with a 0.61 ERA (14.2 IP, I ER) and five saves ... 2016: Made 17 relief appearances and two starts for Short-Season Boise in his first professional season ... went 0-1 with a 4.63 ERA (23.1 IP, 12 ER) as a reliever, 0-1 with a 5.40 ERA (6.2 IP, 4 ER) as a starter.

Year	Team	W	L	ERA	G	GS	CG	SHO	GF	SV	IP	Н	R	ER	HR	НВ	BB	IBB	SO	WP	BK
2016	Boise	0	2	4.80	19	2	0	0	3	0	30.0	28	22	16	2	3	18	0	24	3	0
2017	Asheville	0	0	16.20	2	0	0	0	- 1	0	1.2	5	3	3	0	0	2	0	4	2	0
	Boise	- 1	3	2.65	25	0	0	0	15	7	37.1	25	16	- 11	2	2	12	2	41	6	- 1
Minor	League Totals	- 1	5	3.91	46	2	0	0	19	7	69.0	58	41	30	4	5	32	2	69	- 11	T

Burcham, Scott

Infielder

HT: 5-11 WT: 185 B/T: R/R

Hometown: La Ouinta, Calif. School: Sacramento State

Born: June 17, 1993 in Phoenix, Ariz.

Obtained: Selected in the 25th round of the 2015 First-Year Player Draft.

2017: Appeared in a career-high 70 games for High-A Lancaster, splitting time between shortstop, second base and third base ... recorded a career high three home runs and 26 RBI ... 2016: Made 36 starts at third base, 12 starts at second base and 11 starts at shortstop for Low-A Asheville ... hit .192 (10-for-52) in the first half, .297 (46-for-155) in the second half ... 2015: Started 12 games at second base and 23 games at shortstop for Short-Season Boise in his first professional season ... PERSONAL: Played on Team Israel in the 2017 World Baseball Classic.

Year	Team	AVG	G	AB	R	Н	2B	3B	HR	RBI	SAC	SF	HBP	BB	IBB	SO	SB	CS	GIDP	OBP	SLG
2015	Boise	.235	35	136	20	32	4	- 1	2	- 11	3	0	0	10	0	38	7	2	3	.288	.324
2016	Asheville	.271	61	207	25	56	15	- 1	2	22	7	2	2	19	0	51	7	4	2	.335	.382
2017	Lancaster	.251	70	235	33	59	14	0	3	26	9	3	4	14	0	48	9	5	4	.301	.349
Minor	League Totals	.254	166	578	78	147	33	2	7	59	19	5	6	43	0	137	23	- 11	9	.310	355

Burke, Devin

Right-Handed Pitcher

HT: 6-1 WT: 205 Born: Feb. 20, 1991 in New York, N.Y. B/T: R/R

Hometown: Darien, Conn. School: Virginia Tech

Obtained: Signed as a non-drafted free agent, June 22, 2013.

2017: Did not pitch due to injury ... 2016: Spent a majority of the season with Low-A Asheville where he made 12 starts and five relief appearances ... went 3-5 with a 3.62 ERA (64.2 IP, 26 ER) as a starter ... pitched the first complete game of his career Aug. 8, allowing one run on two hits in seven innings pitched ... also recoded is first career saves, April 20 with Double-A Hartford and June 12 with Asheville ... 2015: Spent the majority of the season as a reliever for the first time ... overall between three levels went 2-3 with a 3.63 ERA (69.1 IP, 28 ER) ... 2014: Started the season with Low-A Asheville, appearing in three games, two starts, before being transferred to High-A Modesto in April... went 4-0 with a 0.95 ERA (28.1 IP, 3 ER) in the month of May ... 2013: Made 13 appearances with five starts in his first professional season with Grand Junction and went 5-2 with a 3.21 ERA (56.0 IP, 20 ER) ... was named a Pioneer League Post-Season All-Star.

Year	Team	W	L	ERA	G	GS	CG :	SHO	GF	SV	IP	Н	R	ER	HR	HB	BB	IBB	SO	WP	BK
2013	Grand Junction	5	2	3.21	13	5	0	0	2	0	56.0	52	21	20	4	4	12	0	54	5	0
2014	Asheville	0	- 1	3.09	3	2	0	0	0	0	11.2	9	6	4	2	- 1	- 1	0	8	0	0
	Modesto	6	12	5.94	23	23	0	0	0	0	119.2	143	91	79	21	8	43	0	103	10	- 1
2015	New Britain	0	- 1	6.75	6	3	0	0	- 1	0	16.0	15	14	12	0	- 1	8	- 1	10	- 1	0
	Modesto	2	2	2.93	20	0	0	0	8	0	46.0	44	17	15	4	- 1	10	- 1	29	3	0
	Albuquerque	0	0	1.23	4	0	0	0	- 1	0	7.1	2	- 1	- 1	0	0	2	0	8	0	0
2016	Asheville	4	6	3.77	17	12	- 1	0	4	- 1	71.2	68	32	30	8	6	12	0	54	4	- 1
	Hartford	- 1	0	2.35	5	- 1	0	0	2	- 1	15.1	15	6	4	2	- 1	3	0	- 11	0	0
	Albuquerque	0	0	0.00	- 1	0	0	0	0	0	1.0	3	2	0	0	0	0	0	2	0	0
2017	Did not pitch	-	-	-	-	-	-	-	-	-	-	-	-	-	-	-	-	-	-	-	-
Minor	League Totals	18	24	4.31	92	46	- 1	0	18	2	344.1	351	190	165	41	22	91	2	279	23	2

Left-Handed Pitcher

Born: March 31, 1995 in Miami Shores, Fla.

Hometown: Miami Shores, Fla. School: Florida State

Obtained: Selected in the 33rd round of the 2017 First-Year Player Draft.

2017: In his first professional season, went 4-1 with a 3.00 ERA (36.0 IP, 12 ER) in 14 appearances, four starts, with Short-Season Boise ... tied for the team lead in wins ... went 2-1 with a 1.89 ERA (19.0 IP, 4 ER) in four starts ... PERSONAL: Was originally selected by the Cincinnati Reds in the 37th round of the 2013 First-Year Player Draft, but did not sign.

Year	Team	w	L	ERA	G	GS	CG	SHO	GF	sv	IP	н	R	ER	HR	НВ	ВВ	IBB	so	WP	вк
2017	Boise	4	-1	3.00	14	4	0	0	- 1	0	36.0	33	16	12	- 1	2	19	0	33	4	- 1
Minor	League Totals	4	Т	3.00	14	4	0	0	- 1	0	36.0	33	16	12	- 1	2	19	0	33	4	

Cabrera, Walking

Outfielder

HT: 6-2 **B/T:** R/R Hometown: Santo Domingo, D.R.

Born: Aug. 26, 2000 in Santo Domingo, D.R.

School: N/A

Obtained: Signed as a non-drafted international free agent, May 22, 2017

2017: Started 17 games in left field and two games in right field for the DSL Rockies in his first professional season.

Year	Team	AVG	G	AB	R	н	2B	3B	HR	RBI	SAC	SF	HBP	ВВ	IBB	SO	SB	CS	GIDP	OBP SLG
2017	DSL Rockies	.235	23	81	7	19	4	- 1	0	9	0	0	- 1	6	0	18	4	3	3	.295 .309
Minor	League Totals	.235	23	81	7	19	4	- 1	0	9	0	0	- 1	6	0	18	4	3	3	.295 .309

B/T: L/L

Cabrera, Wander

Left-Handed Pitcher

HT: 6-1

Hometown: Santo Domingo, D.R.

Born: Nov. 7, 1997 in Santo Domingo, D.R.

School: N/A

Obtained: Acquired via trade from Chicago Cubs, Nov. 25, 2015.

2017: Made one appearance for the DSL Rockies but did not record an out ... 2016: Made 12 starts for the DSL Rockies in his first season with the Rockies organization ... led the DSL Rockies in starts and strikeouts and was second in wins ... 2015: Made seven starts and seven relief appearances for the DSL Cubs in his first professional season ... went 4-0 with a 1.16 ERA (23.2 IP, 3 ER) as a reliever ... PERSONAL: Originally signed by the Cubs as an international free agent on July 3, 2014.

Year	Team	W	L	ERA	G	GS	CG	SHO	GF	SV	IP	Н	R	ER	HR	HB	BB	IBB	SO	WP	BK
2015	DSL Cubs	4	3	2.34	14	7	0	0	0	0	42.1	30	18	- 11	0	0	23	0	47	- 11	0
2016	DSL Rockies	6	0	2.63	12	12	0	0	0	0	51.1	41	17	15	2	3	22	0	54	4	0
2017	DSL Rockies	0	0		- 1	0	0	0	0	0	0.0	0	0	0	0	0	0	0	0	0	0
Mino	League Totals	10	3	2.50	27	19	0	0	0	0	93.2	71	35	26	2	3	45	0	101	15	0

Calomeni, Justin

Right-Handed Pitcher

HT: 6-3 **B/T:** R/R Hometown: San Jose, Calif.

Born: Oct. 13, 1995 in San Jose, Calif.

School: Cal Poly San Luis Obispo

Obtained: Selected in the ninth round of the 2016 First-Year Player Draft. 2017: Made one relief appearance for Short-Season Boise, a scoreless inning on July 25 ... 2016: Made 15 relief appearances in his first professional season ... scored upon in three of 15 outings ... recorded a 11.6 strikeouts-per-nine-innings rate.

Year	Team	w	L	ERA	G	GS	CG	sно	GF	sv	IP	н	R	ER	HR	НВ	ВВ	IBB	so	WP	вк
2016	Boise	2	-1	2.33	15	0	0	0	4	0	19.1	17	5	5	0	2	7	0	25	- 1	- 1
2017	Boise	0	0	0.00	- 1	0	0	0	- 1	0	1.0	0	0	0	0	0	0	0	0	0	0
		_		2 2 1		_	_	_	-	_	20.1		-	-	_	-	-	_	2=		

Cardullo, Stephen

Infielder/Outfielder

HT: 6-0 **WT:** 215 **Born:** Aug. 31, 1987 in Hollywood, Fla.

215 **B/T:** R/R

Hometown: Hollywood, Fla. School: Florida State

Obtained: Signed as a Minor League free agent, Dec. 20, 2017.

2017: Made his first career Opening Day roster and appeared in 15 games with the Rockies before being optioned to Triple-A on April 25 ... was released on May 18 before signing a Minor League contract with Colorado on May 23 ... 2016: Made his Major League debut on Aug. 26 at Washington ... recorded his first Major League hit on Aug. 29, a single off J.P. Howell ... on his birthday, Aug. 31, hit his first Major League home run in the first game of a doubleheader and hit his first career grand slam in the second game ... played in 115 games with Triple-A Albuquerque and was named a MiLB.com Organization All-Star after leading the Isotopes in batting average, RBI and total bases ... 2015: Named the Canadian-American Association MVP after hitting .331 with nine home runs, 76 RBI and 23 stolen bases with the Rockland Boulders ... led the league with 34 doubles ... 2014: In his second season with Rockland, helped lead the club to the league championship ... ranked seventh in the league in batting average and seventh in RBI ... 2013: In his first year with Rockland, ranked fourth in the league in doubles and ninth in stolen bases ... 2012: In his first year in independent baseball, started the season with the London Road Warriors of the Frontier League before the team folded and he was traded to the Florence Freedom ... hit a combined .263 while playing third base ... was released by the Arizona Diamondbacks during Spring Training ... 2011: Appeared in 61 games for Rookie League Missoula in the Diamondbacks organization ... recorded his first career home run on June 25 at Great Falls ... 2010: In his first professional season, appeared in 20 games with Missoula ... PERSONAL: Walked on at Florida State where he played for four seasons (2007-10) ... was a member of the 2008 College World Series team ... as a junior in 2009, became the second FSU shortstop honored as a first team All-American (also: Dick Howser).

Year	Team	AVG	G	AB	R	Н	2B	3B	HR	RBI	SAC	SF	HBP	ВВ	IBB	SO	SB	CS	GIDP	OBP	SLG
2010	Missoula	.172	20	58	4	10	0	0	0	5	0	- 1	- 1	6	0	19	0	- 1	0	.258	.172
2011	Missoula	.288	61	219	38	63	14	4	10	38	- 1	3	7	24	0	52	3	7	4	.372	.525
2012	London (Ind.)	.268	59	224	35	60	15	3	2	26	- 1	3	4	26	0	34	10	- 1	-	.350	.388
	Florence (Ind.)	.250	28	88	- 11	22	5	0	- 1	9	0	2	- 1	14	0	16	5	2	-	.352	.341
2013	Rockland (Ind.)	.267	100	360	51	96	28	4	6	56	4	7	6	43	0	51	19	5	-	.349	.417
2014	Rockland (Ind.)	.298	92	352	43	105	20	3	6	51	6	- 1	6	16	0	46	8	4	-	.339	.423
2015	Rockland (Ind.)	.331	93	359	76	119	34	3	9	76	5	9	5	49	0	42	23	3	-	.410	.518
2016	Albuquerque	.308	115	406	71	125	26	5	17	72	0	5	4	37	2	58	6	3	9	.367	.522
	COLORADO	.214	27	56	5	12	3	- 1	2	6	0	0	0	3	0	12	0	0	2	.254	.411
2017	COLORADO	.143	15	28	2	4	0	0	0	3	0	0	- 1	3	0	7	0	0	0	.250	.143
	Albuquerque	.308	8	26	6	8	3	0	0	5	0	0	- 1	4	0	4	- 1	- 1	2	.419	.423
	Boise	.242	8	33	8	8	2	0	- 1	5	0	0	0	5	0	5	0	- 1	0	.342	.394
	Hartford	.195	41	128	17	25	5	- 1	4	17	0	0	- 1	22	2	22	- 1	0	4	.318	.344
Minor	League Totals	.275	253	870	144	239	50	10	32	142	ı	9	14	98	4	160	- 11	13	19	.354	.466
Indep	endent Totals	.291	372	1383	216	402	102	13	24	218	16	22	22	148	0	189	65	15	-	.363	.435
Major	League Totals	.190	42	84	7	16	3		2	9	0	0		6	0	19	0	0	2	.253	.321

Carrizales, Omar

Outfielder

 HT:
 6-0
 WT:
 175
 B/T:
 L/L
 Hometown:
 Maracay, Ven.

 Born:
 Jan.
 30,
 1995 in Maracay, Ven.
 School:
 N/A

Obtained: Signed as a non-drafted international free agent, Oct. 31, 2012.

2017: Played in a career-high 120 games for Double-A Hartford ... batted .315 (23-for-73) with two home runs in June ... 2016: Set career highs in games (117), runs (74), hits (134), total bases (188), doubles (16) and triples (10) with High-A Modesto and Double-A Hartford ... named a Mid-Season All-Star with Modesto where his .294 batting average led the club ... his 10 triples with Modesto were fourth in the California League ... 2015: Started 57 games in center field and 27 games in left field for Low-A Asheville ... finished second on the club in hits and third in total bases (159) ... was named a South Atlantic League Post-Season All-Star ... was named Offensive Player of the Week for the week ending May 31 after going 16-for-31 (.516), including a 5-for-6 performance on May 30 ... 2014: Was the primary center fielder for the Grand Junction Rockies in his first domestic season ... hit .346 (44-for-127) vs. right-handed pitchers, .115 (3-for-26) vs. lefties ... 2013: Played in 66 games for the DSL Rockies in his first professional season ... his .302 average (77-for-255) led the team, as did his 42 runs.

Year	Team	AVG	G	AB	R	н	2B	3B	HR	RBI	SAC	SF	НВР	ВВ	IBB	so	SB	CS	GIDP	OBP	SLG
2013	DSL Rockies	.302	66	255	42	77	9	2	0	20	6	2	4	18	0	27	30	12	3	.355	.353
2014	Grand Junction	.307	45	153	28	47	5	3	0	13	2	2	0	18	- 1	33	14	10	0	.376	.379
2015	Asheville	.286	96	388	64	111	13	7	7	46	10	7	0	31	0	74	23	16	- 1	.333	.410
2016	Modesto	.294	96	388	60	114	14	10	6	32	6	3	2	24	0	69	16	5	0	.336	.428
	Hartford	.250	21	80	14	20	2	0	0	4	0	0	0	4	0	17	5	2	- 1	.286	.275
2017	Hartford	.248	120	432	47	107	20	5	5	41	4	3	5	48	- 1	96	12	12	8	.328	.352
Mino	r I eague Totals	281	444	1696	255	476	63	27	18	156	28	17	- 11	143	2	316	100	57	13	337	381

Castillo, Enrique

Right-Handed Pitcher

HT: 6-1 WT: 170 B/T: R/R Hometown: Maracay, Ven. School: N/A School: N/A

Obtained: Signed as a non-drafted international free agent, Aug. 18, 2016.

2017: In his first professional season, made II relief appearances for the DSL Rockies ... 2016: Signed for the 2017 season.

Year	Team	W	L	ERA	G	GS	CG S	SHO	GF	SV	IP	Н	R	ER	HR	HB	BB	IBB	SO	WP	BK
2017	DSL Rockies	0	-1	6.94	-11	0	0	0	- 1	0	11.2	12	10	9	- 1	2	12	- 1	17	3	0
Mino	r League Totals	0		6.94	- 11	0	0	0	- 1	0	11.2	12	10	9	- 1	2	12	- 1	17	3	0



Castro, Luis Infielder HT: 6-1 **WT:** 187

Born: Sept. 19, 1995 in Caja Seca, Ven.

B/T: R/R

Hometown: Nueva Bolivia, Ven. School: N/A

Obtained: Signed as a non-drafted international free agent, Aug. 13, 2012.

2017: Played in 37 games, 12 with Low-A Asheville and 25 with Short-Season Boise ... recorded a career-high 27 RBI ... 2016: Set career highs in nearly every offensive category, including doubling his career home run total ... led Boise in runs, and tied for the team lead in home runs ... started 34 games at first base and four games at second base ... 2015: Started 26 games at second base after playing primarily third base in his first two seasons ... 2014: Spent his first full professional season in the United States with Rookie Level Grand Junction ... hit .273 (31-for-77) in the first half of the season, .348 (16-for-46) in the second half ... 2013: Played in 70 games for the DSL Rockies during his first professional season.

Year	Team	AVG	G	AB	R	Н	2B	3B	HR	RBI	SAC	SF	HBP	ВВ	IBB	so	SB	CS	GIDP	OBP	SLG
2013	DSL Rockies	.264	70	250	40	66	10	- 1	2	23	2	2	9	29	- 1	43	7	6	2	.359	.336
2014	Grand Junction	.301	34	123	28	37	3	0	2	16	- 1	2	2	15	0	25	6	3	- 1	.380	.374
2015	Boise	.219	43	151	18	33	7	- 1	2	13	2	2	6	10	0	43	3	3	4	.290	.318
2016	Boise	.255	58	220	47	56	14	2	6	27	2	0	5	32	0	66	- 11	- 1	2	.362	.418
2017	Asheville	.244	12	41	3	10	6	0	0	9	0	0	2	0	0	5	2	- 1	- 1	.279	.390
	Boise	.286	25	105	15	30	7	- 1	2	25	0	- 1	- 1	6	0	20	3	- 1	- 1	.327	.429
Minor	League Totals	.261	242	890	151	232	47	5	14	113	7	7	25	92	ı	202	32	15	- 11	.344	.372

Ceja, Moises Right-Handed Pitcher Hometown: Arleta, Calif. **B/T:** R/R

Born: Aug. 17, 1995 in Sylmar, Calif.

School: N/A

Obtained: Selected in the 32nd round of the 2017 First-Year Player Draft.

2017: Scored upon in six of 18 appearances with Short-Season Boise in his first professional season ... one of five Boise relievers to record at least two saves.

Year	Team	W	L	ERA	G	GS	CG S	SHO	GF	SV	IP	Н	R	ER	HR	HB	BB	IBB	SO	WP	BK
2017	Boise	2	-1	3.26	18	0	0	0	8	2	30.1	25	13	-11	I	2	7	0	36	5	- 1
Minor	League Totals	2	- 1	3.26	18	0	0	0	8	2	30.1	25	13	- 11	- 1	2	7	0	36	5	

Cespedes, Richard

Right-Handed Pitcher Hometown: Santiago, D.R.

HT: 6-0 WT: 185 **B/T:** R/R Born: Aug. 29, 1997 in Santiago, D.R.

School: N/A

Obtained: Signed as a non-drafted international free agent, July 3, 2015.

2017: Made three relief appearances, all in June, for the DSL Rockies ... 2016: Went I-0 with a 3.26 ERA (19.1 IP, 7 ER) in four starts, 2-0 with a 2.60 ERA (17.1 IP, 5 ER) in seven relief appearances in his second season with the DSL Rockies ... 2015: Appeared in three games for the DSL Rockies ... did not allow a base runner in his lone relief appearance.

Year	Team	w	L	ERA	G	GS	CG	SHO	GF	sv	IP	н	R	ER	HR	НВ	ВВ	IBB	SO	WP	BK
2015	DSL Rockies	0	- 1	4.91	3	2	0	0	0	0	3.2	3	3	2	0	0	4	0	0	0	0
2016	DSL Rockies	3	0	2.95	-11	4	0	0	0	0	36.2	30	19	12	3	3	- 11	0	- 11	2	0
2017	DSL Rockies	0	-1	1.59	3	0	0	0	0	0	5.2	4	- 1	- 1	0	0	0	0	6	- 1	0
Mino	r League Totals	3	2	2.93	17	6	0	0	0	0	46.0	37	23	15	3	3	15	0	17	3	0

Chal, Welington WT- 170

Outfielder

Born: Nov. 18, 1997 in San Pedro de Macoris, D.R.

B/T: L/R Hometown: San Pedro de Macoris, D.R.

Obtained: Signed as a non-drafted international free agent on Nov. 28, 2014.

2017: Appeared in 10 games for the DSL Rockies ... 2016: Appeared in 26 games for the DSL Rockies in his second professional season ... hit his first career home run on June 8 ... 2015: Drew 22 walks, second-most on the club, despite having the third fewest at-bats.

Year	Team	AVG	G	AB	R	н	2B	3B	HR	RBI	SAC	SF	НВР	вв	IBB	so	SB	cs	GIDP	ОВР	SLG
2015	DSL Rockies	.210	38	100	10	21	2	0	0	4	0	0	4	22	0	31	- 1	3	- 1	.373	.230
2016	DSL Rockies	.198	26	81	13	16	2	0	- 1	6	0	0	- 1	16	0	23	- 1	2	2	.337	.259
2017	DSL Rockies	.242	10	33	3	8	2	0	0	3	0	0	0	- 1	0	8	2	0	2	.265	.303
Mino	r League Totals	.210	74	214	26	45	6	0		13	0	0	5	39	0	62	4	5	5	.345	.252



Correa, Christian

Born: May 18, 1993 in Coconut Creek, Fla.

B/T: R/R

Hometown: Coconut Creek, Fla. School: Nicholls State

Obtained: Signed as a Minor League free agent, June 6, 2017.

2017: Appeared in 16 games with High-A Buies Creek prior to being release by the Houston Astros ... signed by the Colorado Rockies on June 6 and appeared in four games with Short-Season Boise ... 2016: Spent a majority of the season with Low-A Quad Cities ... also appeared in seven games with High-A Lancaster where he hit a career-high three home runs ... 2015: In his first professional season, appeared in 24 games between the Rookie Level Gulf Coast League Astros and Rookie Level Greeneville ... PERSONAL: Originally signed by the Astros as a non-drafted free agent on June 14, 2015.

Year	Team	AVG	G	AB	R	Н	2B	3B	HR	RBI	SAC	SF	HBP	BB	IBB	SO	SB	CS	GIDP	OBP	SLG
2015	GCL Astros	.059	- 11	17	0	- 1	0	0	0	2	- 1	0	2	2	0	3	0	0	- 1	.238	.059
	Greeneville	.167	13	24	- 1	4	2	0	0	0	2	0	- 1	5	0	4	0	0	- 1	.333	.250
2016	Quad Cities	.215	59	209	14	45	9	0	- 1	17	0	- 1	6	13	0	56	0	0	3	.279	.273
	Lancaster	.227	7	22	5	5	2	0	3	5	0	0	0	4	0	4	0	0	0	.346	.727
2017	Buies Creek	.208	16	48	4	10	5	0	- 1	4	0	0	2	4	0	9	0	0	2	.296	.375
	Boise	.083	4	12	0	- 1	0	0	0	- 1	0	0	0	- 1	0	- 1	0	0	0	.154	.083
Minor	League Totals	.199	110	332	24	66	18	0	5	29	3	- 1	- 11	29	0	77	0	0	7	.284	.298

Cozart, Logan

Right-Handed Pitcher

WT: 215 HT: 6-2 Born: Jan. 27, 1993 in New Philadelphia, Ohio Hometown: New Philadelphia, Ohio

Obtained: Selected in the 21st round of the 2015 First-Year Player Draft.

School: Ohio

2017: Appeared in 44 games out of the bullpen for High-A Lancaster, the second-most on the club and the tied for the seventhmost in the California League ... recorded 12 holds, the second-most in the CAL ... 2016: Made 45 relief appearances for High-A Modesto, tied for the most on the club and tied for the fifth-most in the California League ... his nine holds led Modesto and were tied for fourth-most in the league ... 2015: Appeared in 25 games for Short-Season Boise in his first professional season, tied for the second-most appearances on the club ... 30 strikeouts were third-most among Boise relievers.

B/T: R/R

Year	Team	W	L	ERA	G	GS	CG	SHO	GF	SV	IP	Н	R	ER	HR	HB	BB	IBB	SO	WP	BK
2015	Boise	3	0	3.96	25	0	0	0	7	0	36.1	31	19	16	3	2	14	0	30	4	- 1
2016	Modesto	2	6	4.69	45	0	0	0	20	3	55.2	57	36	29	2	2	28	2	51	3	- 1
2017	Lancaster	4	3	4.48	44	0	0	0	12	- 1	60.1	76	33	30	5	2	23	0	61	3	0
Minor	League Totals	9	9	4.43	114	0	0	0	39	4	152.1	164	88	75	10	6	65	2	142	10	2

Culbreth, Ty

Left-Handed Pitcher

WT: 175 HT: 5-11 Born: April 9, 1994 in Bryan, Texas

B/T: L/L

Hometown: Bryan, Texas

School: Texas

Obtained: Selected in the 21st round of the 2015 First-Year Player Draft.

2017: Split the season with Low-A Asheville and High-A Lancaster, going a combined 9-3 with a 3.09 ERA (128.0 IP, 44 ER), 24 walks and 101 strikeouts in 31 appearances, 17 starts ... recorded a quality start in each of his final eight starts of the season with Lancaster ... 2016: Made II starts for Rookie Level Grand Junction in his first professional season ... was 0-3 with a 7.36 ERA (18.1 IP, 15 ER) in five first-half starts, 3-1 with a 4.11 ERA (30.2 IP, 14 ER) in six starts in the second half.

Year	Team	W	L	ERA	G	GS	CG	SHO	GF	sv	IP	н	R	ER	HR	HB	BB	IBB	SO	WP	BK
2016	Grand Junction	3	4	5.33	-11	- 11	0	0	0	0	49.0	68	35	29	4	2	10	0	28	5	- 1
2017	Asheville	2	2	3.05	19	6	0	0	4	0	59.0	54	27	20	3	2	8	0	50	3	0
	Lancaster	7	-1	3.13	12	- 11	0	0	0	0	69.0	66	27	24	6	6	16	0	51	0	- 1
Mino	League Totals	12	7	3.71	42	28	0	0	4	0	177.0	188	89	73	13	10	34	0	129	8	2

Cunningham, Kyle

B/T: R/R

Catcher Hometown: West Palm Beach, Fla.

Born: Oct. 5, 1994 in West Palm Beach, Fla.

School: St. John's

Obtained: Signed as a non-drafted free agent, July 22, 2017.

2017: Appeared in eight games, including four starts at catcher, for Rookie Level Grand Junction ... at least one hit in six of eight

games played.

Year	Team	AVG	G	AB	R	<u>H</u>	2B	3B	HR	RBI	SAC	SF	HBP	BB	IBB	so	SB	CS	GIDP	OBP SLG
2017	Grand Junction	.250	8	28	6	7	2	0	0	5	0	0	1	3	0	6	0	0	0	.344 .321
Minor	r League Totals	.250	8	28	6	7	2	0	0	5	0	0	- 1	3	0	6	0	0	0	.344 .321

<u>Czinege, Todd</u>

Infielder Hometown: Overland Park, Kan.

Born: July 28, 1994 in Overland Park, Kan. Obtained: Selected in the 29th round of the 2017 First-Year Player Draft. School: Villanova

2017: Was Rookie Level Grand Junction's starting third baseman in his first professional season ... hit his first professional home run in his second career game, June 23 vs. Ogden.

Year	Team	AVG	G	AB	R	Н	2B	3B	HR	RBI	SAC	SF	HBP	BB	IBB	SO	SB	CS	GIDP	OBP	SLG
2017	Grand Junction	.304	52	191	36	58	13	- 1	10	31	0	- 1	2	20	0	50	2	- 1	6	.374	.539
Minor	r League Totals	.304	52	191	36	58	13		10	31	0	- 1	2	20	0	50	2		6	.374	.539



Dennis, Matt

Right-Handed Pitcher

Born: Jan. 3, 1995 in Arlington Heights, III.

T: 210 **B/T:** R/R

Hometown: Arlington Heights, Ill. School: Bradley

Obtained: Selected in the 14th round of the 2016 First-Year Player Draft.

2017: Made 32 relief appearances and nine starts for Low-A Asheville ... was 5-0 with a 2.28 ERA (51.0 IP, 16 ER) as a reliever, 3-6 with a 2.94 ERA (45.2 IP, 20 ER) as a starter ... tossed an eight-inning complete game on Sept. 2 vs. Greenville, allowing one run on seven hits with no walks and a career-high 10 strikeouts ... 2016: In his first professional season, tied for the Grand Junction team lead with five wins in 23 relief appearances ... pitched more than one inning in 14 of his 23 appearances.

Year	Team	W	L	ERA	G	GS	CG	SHO	GF	SV	IP	н	R	ER	HR	HB	BB	IBB	SO	WP	BK
2016	Grand Junction	5	2	3.27	23	0	0	0	10	2	33.0	39	16	12	2	- 1	4	0	37	5	0
2017	Asheville	8	6	3.35	41	9	- 1	0	5	0	96.2	86	42	36	4	5	18	0	85	7	- 1
Mino	r League Totals	13	8	3.33	64	9		0	15	2	129.2	125	58	48	6	6	22	0	122	12	$\overline{}$

Diaz, Eddy

Infielder

B/T: R/R

HT: 5-11 **WT:** 171 **Born:** Feb. 14, 2000 in Matanzas, Cuba

Hometown: Matanzas, Cuba School: N/A

Obtained: Signed as a non-drafted international free agent, July 2, 2017.

2017: Started 22 games at shortstop and 13 games at second base for the DSL Rockies ... 30 stolen bases ranked fourth in the league ... finished second on the club with a .311 batting average.

Year	Team	AVG	G	AB	R	н	2B	3B	HR	RBI	SAC	SF	HBP	BB	IBB	SO	SB	CS	GIDP	OBP	SLG
2017	DSL Rockies	.311	36	132	22	41	7	4	0	10	- 1	-1	2	19	0	21	30	6	- 1	.403	.424
Mino	r League Totals	.311	36	132	22	41	7	4	0	10	- 1	- 1	2	19	0	21	30	6	- 1	.403	.424

Diaz, Joel

Catcher/Infielder

HT: 6-1 **WT:** 19 **Born:** Sept.18, 1995 in Maracay, Ven.

B/T: R/R

Hometown: Maracay, Ven. School: N/A

Obtained: Signed as a non-drafted international free agent, Sept. 4, 2012.

2017: Played in a career-high 72 games and recorded a career-high 21 doubles for Low-A Asheville ... hit .298 (37-for-124) in the second half after batting .218 (29-for-133) in the first half of the season ... 2016: Appeared in 40 games for Rookie Level Grand Junction ... started 23 games at catcher and 15 games at first base ... 2015: Started 42 games at first base, 10 games at catcher and four games at third base in his third season with the DSL Rockies ... set career-highs in games, runs, hits, doubles, the latest the season with the post of the season with the season

and four games at third base in his third season with the DSL Rockies ... set career-highs in games, runs, hits, doubles, home runs, RBI and stolen bases ... led the club in doubles, total bases (107) and slugging percentage and was second on the club in hits, home runs and RBI ... 2014: Played in 45 games in his second consecutive season with the DSL Rockies ... transitioned from catcher to first base, where he started 40 games ... 2013: Played in 44 games in his first professional season with the DSL Rockies.

Year Team AVG G AΒ R н 2B 3B HR RBI SAC SF HBP BB IBB SO SB CS GIDP OBP SLG 2013 **DSL** Rockies .286 44 147 13 42 4 0 0 11 6 0 17 .338 .313 2014 **DSL** Rockies .224 45 170 15 38 0 0 7 0 22 2 .269 .253 5 16 2 2015 DSL Rockies .290 241 38 70 19 0 34 5 5 14 0 35 3 .336 .444 62 2016 Grand lunction .301 40 153 20 46 7 2 3 18 0 12 0 36 4 2 .355 .431 Asheville 257 72 257 31 21 0 0 34 21 0 45 313 .339 2017 66 3 Minor League Totals .271 968 117 56 113 17 0 .322 .361 263 262 60 155 14 10

B/T: R/R

Doyle, Tommy
HT: 6-6 WT: 235

Right-Handed Pitcher

Born: May I, 1996 in Vienna, Va.

School: Virginia

Hometown: Vienna, Va.

Obtained: Selected in the second competitive balance round of the 2017 First-Year Player Draft 2017: Made 20 relief appearances and recorded three saves in his first professional season ... scored upon in 11 of 20 appearances, including each of his last four of the season ... was 2-1 with a 3.12 ERA (8.2 IP, 3 ER) with two saves in two opportunities in seven appearances in August.

Year	Team	W	L	ERA	G	GS	CG S	SHO	GF	SV	IP	Н	R	ER	HR	HB	BB	IBB	SO	WP	BK
2017	Grand Junction	3	3	5.14	20	0	0	0	12	3	21.0	29	13	12	2	- 1	10	0	18	3	- 1
Minor	League Totals	3	3	5.14	20	0	0	0	12	3	21.0	29	13	12	2	- 1	10	0	18	3	T

B/T: R/R

Duarte, Aneudy

Right-Handed Pitcher

HT: 6-3 WT: 170

Born: Oct. 20, 1997 in San Francisco de Macoris, D.R.

Hometown: San Francisco de Macoris, D.R.

Obtained: Signed as a non-drafted international free agent, July 2, 2014.

School: N/A

2017: Recorded 10 saves and a 0.79 ERA (22.2 IP, 2 ER) in 21 appearances with the DSL Rockies before being promoted to Grand Junction ... allowed 11 runs in 6.1 innings across six appearances with Grand Junction ... 2016: Made six starts and six relief appearances in his first professional season ... was 1-0 with a 2.95 ERA (21.1 IP, 7 ER) as a starter, 1-0 with a 2.50 ERA (18.0 IP, 5 ER) as a reliever ... 2015: Signed for next season.

Year	Team	W	L	ERA	G	GS	CG	SHO	GF	SV	IP	Н	R	ER	HR	HB	BB	IBB	SO	WP	BK
2016	DSL Rockies	2	0	2.75	12	6	0	0	- 1	0	39.1	40	15	12	3	7	16	0	23	5	0
2017	DSL Rockies	- 1	0	0.79	21	0	0	0	16	10	22.2	13	3	2	0	2	6	0	29	2	0
	Grand Junction	0	0	15.63	6	0	0	0	0	0	6.1	13	- 11	- 11	2	- 1	8	0	10	0	0
Mino	r League Totals	3	0	3.29	39	6	0	0	17	10	68.1	66	29	25	5	10	30	0	62	7	0



Edgeworth, Danny

Infielder

HT: 6-3 WT: 210 B/T: L/R
Born: July 26, 1995 in Nashville, Tenn.

Hometown: Nashville, Tenn. School: Mercer

Obtained: Selected in the 23rd round of the 2017 First-Year Player Draft

2017: Named to the Northwest League Post-Season All-Star Team in his first professional season ... finished 10th in the league in batting average and eighth in hits ... started 50 games at third base, four games at second base and two games at first base ... batted .394 (43-for-109) over his final 30 games after the All-Star break.

Year Team	AVG	G	AB	R	н	2B	3B	HR	RBI	SAC	SF	HBP	вв	IBB	so	SB	CS	GIDP	OBP SI	LG
2017 Boise	.303	61	234	32	71	14	0	3	47	0	9	6	21	0	56	6	- 1	4	.363 .4	402
Minor League Totals	.303	61	234	32	71	14	0	3	47	0	9	6	21	0	56	6	- 1	4	.363 .4	102

Encarnacion, Daniel

Right-Handed Pitcher

Hometown: Santo Domingo, D.R.

Born: June 14, 1999 in Santo Domingo, D.R.

School: N/A

Obtained: Signed as a non-drafted international free agent, July 2, 2016.

2017: Made six relief appearances and three starts for the DSL Rockies in his first professional season ... allowed three runs in 6.2 innings as a starter while allowing 15 runs in 3.2 innings as a reliever ... 2016: Signed for 2017 season.

B/T: R/R

Year	Team	W	L	ERA	G	GS	CG S	SHO	GF	SV	IP	Н	R	ER	HR	HB	BB	IBB	SO	WP	BK
2017	DSL Rockies	0	0	15.68	9	3	0	0	0	0	10.1	9	19	18	I	3	29	0	14	13	0
Minor	League Totals	0	0	15.68	9	3	0	0	0	0	10.1	9	19	18	- 1	3	29	0	14	13	0

Estrada, Gabriel

Right-Handed Pitcher Hometown: Caracas, Ven.

HT: 6-2 **WT:** 180 **B/T:** R/R **Born:** May 28, 1999 in Caracas, Ven.

School: N/A

Obtained: Signed as a non-drafted international free agent, July 2, 2015.

2017: Did not pitch due to injury ... 2016: Made 10 starts and two relief appearances in his first professional season ... posted a 1.07 WHIP and a .199 opponents batting average ... 2015: Signed for next season.

Year	Team	W	L	ERA	G	GS	CG	SHO	GF	SV	IP	н	R	ER	HR	НВ	BB	IBB	SO	WP	BK
2016	DSL Rockies	3	-1	2.45	12	10	0	0	0	0	40.1	30	12	- 11	0	7	13	0	42	5	0
2017	Did not pitch de	ue to	injury	/																	
Mino	· League Totals	. 3		2.45	12	10	0	0	0	0	40.1	30	12	- 11	0	7	13	0	42	- 5	0

Eusebio, Breiling

Left-Handed Pitcher

HT: 6-1 WT: 175

B/T: L/L Hometown: San Pedro de Macoris, D.R.

School: N/A

Born: Oct. 21, 1996 in San Pedro de Macoris, D.R.

Obtained: Signed as a non-drafted international free agent, Nov. 18, 2013.

2017: Went a combined 6-3 with a 3.61 ERA (57.1 IP, 23 ER) across 11 starts between Short-Season Boise and Low-A Asheville ... went 3-0 with a 1.59 ERA with Boise prior to being promoted ... won Northwest League Pitcher of the Week ending June 25 after tossing seven scoreless innings with eight strikeouts on June 23 at Hillsboro ... made his last start with Asheville on Aug. 10, finishing the season on the disabled list ... 2016: Made 13 starts for Short-Season Boise, tied for the most on the club ... his 63.1 innings pitched were eighth-most in the Northwest League ... 2015: In his second year with the DSL Rockies, led the club and was 10th in the league with a 1.88 ERA (72.0 IP, 15 ER) ... tied for fifth in the DSL with 78 strikeouts ... 2014: Went 1-2 with a 3.72 ERA (29.0 IP, 12 ER) in his first professional season with the DSL Rockies ... held lefties to a .133 batting average.

Year	Team	W	L	ERA	G	GS	CG	SHO	GF	SV	IP	Н	R	ER	HR	HB	BB	IBB	SO	WP	BK
2014	DSL Rockies	- 1	2	3.72	-11	5	0	0	- 1	0	29.0	29	16	12	2	3	- 11	0	33	2	- 1
2015	DSL Rockies	4	4	1.88	14	14	0	0	0	0	72.0	59	30	15	- 1	6	16	0	76	10	3
2016	Boise	2	5	5.26	13	13	0	0	0	0	63.1	78	46	37	6	6	30	0	42	3	2
2017	Boise	3	0	1.59	3	3	0	0	0	0	17.0	10	4	3	0	0	4	0	22	2	- 1
	Asheville	3	3	4.46	8	8	0	0	0	0	40.1	44	22	20	3	3	16	0	31	4	0
Minor	League Totals	13	14	3.53	49	43	0	0		0	221.2	220	118	87	12	18	77	0	204	21	- 8

Fana, Steven

Outfielder

HT: 6-1 WT: 180 B/T: R/R Hometown: Santo Domingo, D.R.

Born: June 23, 1999 in Santo Domingo, D.R.

School: N/A

Obtained: Signed as a non-drafted international free agent, July 2, 2016.

2017: Started 22 games in right field and two games in left field in his first professional season ... 2016: Signed for the 2017 season.

Year Team	AVG	G	AB	R	Н	2B	3B	HR	RBI	SAC	SF	HBP	BB	IBB	SO	SB	CS	GIDP	OBP	SLG
2017 DSL Rockies	.236	43	157	19	37	9	- 1	0	- 11	2	3	4	10	0	44	7	3	0	.293	.306
Minor League Totals	.236	43	157	19	37	9		0	- 11	2	3	4	10	0	44	7	3	0	.293	.306



Ferguson, Collin

B/T: L/L

Hometown: Santa Cruz, Calif.

Born: Feb. 9, 1993 in Santa Cruz, Calif. Obtained: Selected in the 17th round of the 2015 First-Year Player Draft. School: St. Mary's

2017: Saw time at four different levels, batting .304 (52-for-171) in 56 combined games ... in 18 games with Lancaster to end the season, batted .444 (28-for-63) with at least one hit in 13 games ... 2016: Started 102 games at first base for High-A Modesto in is second professional season ... his 14 home runs were the most on the club ... 2015: Named MiLB.com Organization All-Star in his first professional season ... his 1.068 OPS with Grand Junction was first on the club (min. 50 at-bats) and second overall in the Pioneer League ... PERSONAL: Graduated from St. Mary's as the all-time leader in games played (214), at-bats (804) and doubles (71) ... his 24 doubles his senior season were the most in school history ... drafted by the Oakland Athletics in the 23rd round of

Year	Team	AVG	G	AB	R	н	2B	3B	HR	RBI	SAC	SF	НВР	вв	IBB	so	SB	cs	GIDP	ОВР	SLG
2015	Boise	.200	6	20	3	4	0	0	0	- 1	0	0	- 1	0	0	7	0	0	- 1	.238	.200
	Grand Junction	.346	51	185	42	64	17	2	9	38	2	2	7	35	0	32	7	4	2	.463	.605
2016	Modesto	.205	110	395	35	81	16	- 1	14	48	3	2	8	41	0	126	9	3	2	.291	.357
2017	Hartford	.179	24	67	5	12	2	2	2	7	0	0	- 1	7	0	22	0	0	2	.267	.358
	Albuquerque	.314	12	35	7	- 11	- 1	0	- 1	7	0	- 1	0	5	0	6	- 1	- 1	0	.390	.429
	Asheville	.167	2	6	0	- 1	0	0	0	0	0	0	- 1	- 1	- 1	3	0	- 1	0	.375	.167
	Lancaster	.444	18	63	10	28	6	- 1	3	21	0	2	- 1	4	0	13	3	2	- 1	.471	.714
Minor	League Totals	.261	223	771	102	20 I	42	6	29	122	5	7	19	93	- 1	209	20	Ш	8	.352	.444

Fernandez, Vince

Outfielder

Born: July 25, 1995 in Livermore, Calif.

B/T: 1/R

Hometown: Livermore, Calif. School: UC Riverside

Obtained: Selected in the 10th round of the 2016 First-Year Player Draft.

the 2014 First-Year Player Draft but returned to St. Mary's for his senior year.

2017: Was named a Mid-Season All-Star in the South Atlantic League ... hit .324 (71-for-219) with 11 home runs in the first half, .192 (30-for-156) with five home runs in the second half of the season ... his 16 home runs tied for fifth in the SAL ... 2016: Posted a .897 OPS with Rookie Level Grand Junction in his first professional season, the highest OPS among Grand Junction regulars ... recorded a 19-game hitting streak June 28-July 25, the third-longest streak in Grand Junction Rockies history.

Year	Team	AVG	G	AB	R	Н	2B	3B	HR	RBI	SAC	SF	HBP	BB	IBB	SO	SB	CS	GIDP	OBP	SLG
2016	Grand Junction	.310	51	203	36	63	17	6	5	31	- 1	3	- 1	20	0	61	6	2	3	.370	.527
2017	Asheville	.269	100	375	57	101	23	- 1	16	59	2	2	5	44	2	122	12	8	2	.352	.464
Minor	r League Totals	.284	151	578	93	164	40	7	21	90	3	5	6	64	2	183	18	10	5	.358	.486

Filpo, Eris

Right-Handed Pitcher

WT: 170

B/T: R/R

Hometown: Peralta, D.R.

School: NA

Born: May 3, 1998 in Peralta, D.R.

Obtained: Signed as a non-drafted international free agent, July 2, 2015.

2017: Made 12 starts for the DSL Rockies, tied for the most on the club ... led the club with 60 strikeouts while limiting opponenets to a .220 average ... 2016: Made 14 relief appearances for the DSL Rockies in his first professional season ... seven of his 14 relief appearances were two innings or greater ... 2015: Signed for next year.

Year	Team	W	L	ERA	G	GS	CG	SHO	GF	SV	IP	н	R	ER	HR	НВ	ВВ	IBB	so	WP	BK
2016	DSL Rockies	- 1	0	4.15	14	0	0	0	2	0	21.2	26	- 11	10	- 1	- 1	8	0	14	3	T
2017	DSL Rockies	4	2	2.86	12	12	0	0	0	0	56.2	46	27	18	- 1	8	20	0	60	- 11	0
Mino	r I eague Totals	- 5	2	3 22	26	12	0	0	2	0	78 I	72	38	28	2	9	28	0	74	14	

Flemer, Matt

Right-Handed Pitcher

Born: Nov. 22, 1990 in El Cerrito, Calif.

Hometown: El Cerrito, Calif. School: UC Berkeley

Obtained: Selected in the 27th round of the 2012 First-Year Player Draft.

2017: Went 2-6 with a 6.80 ERA (88.2 IP, 67 ER) in the first half, 6-1 with a 3.32 ERA (38.0 IP, 14 ER) in the second half ... was 3-0 with a 1.80 ERA (15.0 IP, 3 ER), one walk and 10 strikeouts as a reliever ... recorded a walk-off pinch-hit single in the 13th inning vs. Sacramento on June I ... 2016: Made one start for Double-A Hartford to begin the season before spending the rest of the season with Triple-A Albuquerque ... went 3-4 with a 3.48 ERA (62.0 IP, 24 ER) in 11 starts, 3-0 with a 4.19 ERA (34.1 IP, 16 ER) in 13 relief appearances ... hit his first career home run on July 14 vs. Memphis, the first homer by a Isotopes pitcher since 2013 ... 2015: Led the Double-A Eastern League with 169.2 innings pitched ... named the Eastern League Pitcher of the Week for the week ending June 21 after throwing 8.2 shutout innings and allowing only two hits with two walks and five strikeouts vs. Bowie ... 2014: Played at his third level in as many professional seasons, starting 27 games for High-A Modesto ... his 165.0 innings pitched and 130 strikeouts led the club and were third in the California League ... pitched a complete-game shutout in the Nuts' final game of the season (9.0 IP, 0 R, 4 H, 0 BB, 9 SO) to earn Pitcher of the Week in the California League ... 2013: Made 16 starts for Low-A Asheville and recorded a 5.9 K/BB ratio ... 2012: In his first professional season, finished six games with one save over 15 relief appearances ... PERSONAL: Originally drafted in the 19th round of the 2011 First-Year Player Draft by the Kansas City Royals after his junior season at UC Berkeley.

Year	Team	W	L	ERA	G	GS	CG	SHO	GF	SV	IP	н	R	ER	HR	HB	BB	IBB	SO	WP	BK
2012	Tri-City	3	3	2.12	15	0	0	0	6	- 1	29.2	18	8	7	2	3	7	I	23	- 1	0
2013	Asheville	4	4	3.64	16	16	- 1	0	0	0	84.0	91	39	34	7	- 1	14	0	83	0	0
2014	Modesto	13	10	4.53	28	27	- 1	- 1	0	0	165.0	178	93	83	18	6	36	0	130	2	0
2015	New Britain	7	П	3.87	28	27	- 1	0	0	0	169.2	179	81	73	12	5	39	- 1	83	4	0
2016	Hartford	- 1	0	1.50	- 1	- 1	0	0	0	0	6.0	5	- 1	- 1	- 1	0	- 1	0	0	0	0
	Albuquerque	6	4	3.74	24	- 11	0	0	- 1	0	96.1	96	41	40	12	3	24	0	63	- 1	0
2017	Albuquerque	8	7	5.76	26	21	0	0	3	0	126.2	158	85	81	26	3	35	0	81	3	1
Minor	League Totals	42	39	4.24	138	103	3	- 1	10	- 1	677.1	725	348	319	78	21	156	2	463	- 11	T

French, Parker

Right-Handed Pitcher

WT: 200 HT: 6-2 Born: March 19, 1993 in Austin, Texas

B/T: L/R

Hometown: Austin, Texas

School: Texas

Obtained: Selected in the fifth round of the 2015 First-Year Player Draft.

Obtained: Signed as a non-drafted free agent, June 11, 2014.

2017: Made 24 starts for Double-A Hartford, his fourth level in three seasons ... 24 starts tied for the second-most on the club ... allowed 108 runs, the most in the Eastern League ... 2016: Made four starts for Low-A Asheville before being promoted to High-A Modesto where he earned California League Post-Season All-Star honors ... his 2.85 ERA (154.2 IP, 49 ER) and 1.04 WHIP were the best the California League ... tossed a complete-game shutout June 29 vs. Stockton, earning Pitcher of the Week honors ... 2015: Started 10 games for Rookie Level Grand Junction in his first professional season ... walked only two batters and struck out 36 batters in 48.1 innings pitched ... was named the Pioneer League Pitcher of the Week for the week ending July 5 after pitching 6.2 shutout innings at Orem, allowing only three hits with no walks and two strikeouts ... PERSONAL: His 54 starts at the University of Texas is the fifth-most in school history ... earned Second Team All-Big 12 honors his senior season ... originally drafted in the 19th round of the 2014 First-Year Player Draft by the Detroit Tigers but returned to play his senior season at Texas.

Year	Team	W	L	ERA	G	GS	CG	SHO	GF	SV	IP	Н	R	ER	HR	HB	BB	IBB	SO	WP	BK
2015	Grand Junction	2	4	3.72	10	10	0	0	0	0	48.1	50	22	20	4	- 1	2	0	36	3	0
2016	Asheville	2	- 1	1.17	4	4	0	0	0	0	23.0	17	6	3	0	5	4	0	13	- 1	0
	Modesto	8	9	2.85	24	24	- 1	- 1	0	0	154.2	136	61	49	9	- 11	25	0	109	- 11	0
2017	Hartford	8	11	6.37	24	24	- 1	0	0	0	128.2	154	108	91	22	4	52	2	69	8	- 1
Mino	r I eague Totals	20	25	4 14	62	62	2	- 1	0	0	3542	357	197	163	35	21	83	2	227	23	

Fuentes, Josh Infielder

HT: 6-2 WT: 215 **B/T:** R/R Hometown: Rancho Santo Margarita, Calif. Born: Feb. 19, 1993 in Rancho Santa Margarita, Calif. School: Missouri Baptist

2017: Was named an Eastern League Post-Season All-Star after finishing third in the league in batting average (.307), third in slugging percentage (.517), tied for first in triples (seven) and eighth in total bases (214) ... named the Eastern League Player of the Month of August after batting .487 (38-for-78) with 10 doubles, three home runs and 16 RBI in 19 games ... was also a two-time Player of the Week for the weeks ending on July 23rd and Aug. 6 ... 2016: Batted .398 (37-for-93) in 28 games for Low-A Asheville before being promoted to High-A Modesto May 26 ... led the Nuts in OPS (.792) and finished second on the club in batting average ... garnered two Player of the Week Awards, May 22 while with Asheville and Sept. 4 while with Modesto ... 2015: Started 52 games at first base and 39 games at third base for Low-A Asheville ... 24 doubles tied for second-most on the club ... 2014: Appeared in 41 games for Short-Season Tri-City in his first professional season ... started 26 games at third base, eight games at first base and three games at shortstop ... hit .314 against left-handed pitchers ... PERSONAL: Cousin of Rockies third baseman Nolan Arenado.

Year	Team	AVG	G	AB	R	н	2B	3B	HR	RBI	SAC	SF	HBP	ВВ	IBB	SO	SB	CS	GIDP	OBP	SLG
2014	Tri-City	.260	41	150	20	39	7	0	- 1	16	2	2	5	13	0	39	6	2	2	.335	.327
2015	Asheville	.252	93	337	45	85	24	- 1	6	42	6	5	8	29	2	64	7	6	3	.322	.383
2016	Asheville	.398	28	93	18	37	14	0	4	20	4	2	5	4	0	22	2	4	- 1	.442	.677
	Modesto	.278	77	291	44	81	15	4	9	44	3	2	13	16	0	54	- 1	- 1	6	.342	.450
2017	Hartford	.307	122	414	48	127	28	7	15	72	4	2	6	24	- 1	92	8	5	4	.352	.517
Minor	r League Totals	.287	361	1285	175	369	88	12	35	194	19	13	37	86	3	27 I	24	18	16	.346	.456

Gaddis, Will

Right-Handed Pitcher

Born: March 12, 1996 in Merrimack, N.H.

B/T: R/R

Hometown: Brentwood, Tenn. School: Furman

Obtained: Selected in the third round of the 2017 First-Year Player Draft.

2017: Made nine starts and two relief appearances for Rookie Level Grand Junction in his first professional season ... made two relief appearances to start the season before finishing the season as a starter ... did not issue a walk in six of his 11 appearances ... PERSONAL: Earned First-Team All-Southern Conference honors in his junior and senior seasons at Furman University ... was previously drafted by the New York Yankees in the 36th round of the 2014 First-Year Player Draft, but did not sign.

Year	Team	W	L	ERA	G	GS	CG	SHO	GF	SV	IP	Н	R	ER	HR	HB	BB	IBB	SO	WP	BK
2017	Grand Junction	3	-1	5.68	-11	9	0	0	0	0	44.1	66	33	28	6	2	7	0	26	- 1	0
Mino	r League Totals	3		5.68	- 11	9	0	0	0	0	44.1	66	33	28	6	2	7	0	26		0

Garcia, Alfredo

Left-Handed Pitcher

Hometown: Puerto Ordaz, Ven.

School: N/A

Born: July 22, 1999 in Puerto Ordaz, Ven.

Obtained: Signed as a non-drafted international free agent, July 2, 2016

2017: Made six starts and three relief appearances in his first professional season ... pitched a season-high six innings in five of nine appearances ... named a Baseball America DSL All-Star ... 2016: Signed for 2017 season.

Year	Team	W	L	ERA	G	GS	CG	SHO	GF	SV	IP	Н	R	ER	HR	HB	BB	IBB	SO	WP	BK
2017	DSL Rockies	2	3	2.12	9	6	0	0	2	- 1	46.2	45	18	- 11	- 1	2	8	0	41	5	- 1
Mino	r League Totals	2	3	2.12	9	6	0	0	2	- 1	46.2	45	18	- 11	- 1	2	8	0	41	5	

Garcia. Franklin

B/T: R/R

Infielder

HT: 6-0 WT: 170

Hometown: Maracay, Ven. School: N/A

Born: March 3, 1998 in Maracay, Ven.

Obtained: Signed as a non-drafted international free agent, July 2, 2014.

2017: Appeared in a career-high 63 games in his third season with the DSL Rockies, the most games played on the club ... started 32 games at third base, 17 games at first base and 12 games at catcher ... 2016: Finished second on the DSL Rockies in batting average ... started seven games at catcher and two games in the outfield, his first experience at either position ... 2015: Started 26 games at second base, 14 games at shortstop and 13 games at third base in his first professional season ... hit .340 (16-for-47) vs. left-handed pitchers ... 2014: Signed for next year.

Year	Team	AVG	G	AB	R	Н	2B	3B	HR	RBI	SAC	SF	HBP	BB	IBB	SO	SB	CS	GIDP	OBP	SLG
2015	DSL Rockies	.282	56	188	31	53	9	- 1	0	22	6	- 1	3	12	0	28	7	5	2	.333	.340
2016	DSL Rockies	.280	47	161	19	45	6	- 1	0	- 11	6	0	3	-11	0	27	7	4	3	.337	.329
2017	DSL Rockies	.259	63	232	29	60	-11	2	0	24	5	- 1	8	9	0	37	6	5	5	.308	.323
Minor	r League Totals	.281	103	349	50	98	15	2	0	33	12	- 1	6	23	0	55	14	9	5	.335	.335

Garcia, Jason

WT: 185

B/T: R/R

Right-Handed Pitcher

Hometown: Land O' Lakes, Fla. School: Land O' Lakes HS

Born: Nov. 21, 1992 in Bronx, N.Y.

Obtained: Signed as a Minor League free agent, Dec. 15, 2017.

2017: Made a career-high 38 relief appearances with Double-A Bowie in the Baltimore organization ... was 5-2 with a 6.20 ERA (45.0 IP, 31 ER) in 20 first-half appearances, I-2 with a 3.86 ERA (30.1 IP, 13 ER) in 18 second-half appearances ... 2016: Made a career-high 24 starts, all with Double-A Bowie ... led the Baysox in wins, tied for the lead in games started and finished third in strikeouts ... was recalled by Baltimore on July 9 but did not make an appearance before being optioned July 10 ... tossed his first career complete game on May 24 at Hartford ... 2015: Made his Major League debut on April 8 at Tampa Bay, tossing a scoreless seventh inning ... struck out Edwin Encarnacion for his first Major League strikeout on April 10 ... first Major League win on Aug. 14 vs. Oakland ... spent time on the 15-day and 60-day disabled list with right shoulder tendinitis ... 2014: Went 3-2 with three saves and a 3.67 ERA (56.1 IP, 23 ER) in 14 combined games (seven starts) with Short-Season Lowell and Low-A Greenville ... following the season, was selected by Houston the Rule 5 Draft then traded by Houston to Baltimore for cash considerations .. 2013: Appeared in nine games with Greenville before being placed on the disabled list May 19 ... 2012: Led Greenville with 115.1 innings over 28 appearances, including a team-high tying 22 starts ... ranked third on the club in wins and second in strikeouts ... converted his first career save on April 8 vs. Lakewood, tossing four scoreless innings ... 2011: Spent the entire season with Short-Season Lowell ... was tied for second on the club in wins and ranked third in starts ... 2010: In his first professional season,

made nine appearances, eight starts, with the GCL Red Sox ... held opponents to two runs or fewer in all eight of his starts ...

PERSONAL: Originally selected by Boston in the 17th round of the 2010 First-Year Player Draft.

CG SHO **ERA** GS GF IP HB BB IBB SO WP вк Year Team GCL Red Sox 3.03 29.2 Lowell 3.88 55.2 ı Greenville 115.1 6.16 Greenville 4.21 36.1 ı n 2014 Lowell 3.48 20.2 n ı 3.79 35.2 Greenville -1 Bowie 4.20 15.0 BALTIMORE 4.25 29.2 Bowie 4.73 123.2 Rowie 5 26 75 I Minor League Totals 28 4.77 507.1 Major League Totals 4.25 29.2 Garcia, Rico

Right-Handed Pitcher

Hometown: Kapolei, Hawaii

T: 5-11 WT: 190 B/T: R/R

Born: Jan. 10, 1994 in Kapolei, Hawaii

School: Hawaii Pacific

Obtained: Selected in the 30th round of the 2016 First-Year Player Draft.

2017: Made eight starts with Short-Season Boise to start the season before being promoted to Low-A Asheville in late July ... allowed one run in seven innings across four outings as a reliever at Asheville ... was 2-2 with a 3.00 ERA (21.0 IP, 7 ER), three walks and 20 strikeouts in four starts with Asehville ... 2016: Made eight starts and eight relief appearances for Short-Season Boise in his first professional season ... went 0-3 with a 7.84 ERA (20.2 IP, 18 ER) as a starter, 0-1 with a 4.30 ERA (14.2 IP, 7 ER) as a reliever.

Year	Team	W	L	ERA	G	GS	CG	SHO	GF	SV	IP	н	R	ER	HR	HB	BB	IBB	SO	WP	BK
2016	Boise	0	4	6.37	16	8	0	0	- 1	0	35.1	50	35	25	- 1	3	17	0	35	- 1	0
2017	Boise	0	4	3.95	8	8	0	0	0	0	41.0	50	28	18	2	3	- 11	0	35	4	0
	Asheville	2	2	2.57	8	4	0	0	3	0	28.0	27	10	8	2	0	7	0	30	0	0
Minor	League Totals	2	10	4.40	32	20	0	0	4	0	104.1	127	73	51	5	6	35	0	100	5	0

George, Max Infielder

Born: April 7, 1996 in Parker, Colo.

B/T: R/R Hometown: Parker, Colo. School: Regis Jesuit HS (Colo.)

Obtained: Selected in the sixth round of the 2014 First-Year Player Draft.

2017: Named a Mid-Season All-Star in his second full season at Low-A Asheville ... set career-highs in games, runs hits, doubles, triples, home runs, RBI and stolen bases ... tied for seventh in the South Atlantic League with 30 stolen bases ... started 86 games at second base, eight games at third base and one game at shortstop ... 2016: Started 52 games at second base and 41 games at third base for Low-A Asheville ... his .372 on-base percentage was fifth in the South Atlantic League ... 2015: Started the season with Short-Season Boise before being assigned to Low-A Asheville where he finished the season ... saw time at second base for the first time in his career (13 starts) ... 2014: Began his professional career at Rookie Level Grand Junction where he started 44 games at shortstop ... led Grand Junction regulars with a .433 on-base percentage ... though his 136 at-bats fell just short of the qualifications, his on-base percentage would have been tied for third-best in the Pioneer League ... named an MiLB.com Organizational All-Star after the season ... PERSONAL: A native of Colorado, attended Regis Jesuit High School and was named the Gatorade Colorado Baseball Player of the Year in 2014 ... was committed to Oregon State University before signing with the Rockies.

Year	Team	AVG	G	AB	R	Н	2B	3B	HR	RBI	SAC	SF	HBP	BB	IBB	so	SB	CS	GIDP	OBP	SLG
2014	Grand Junction	.301	46	136	30	41	8	- 1	4	19	5	2	8	25	- 1	44	10	3	- 1	.433	.463
2015	Boise	.200	10	35	6	7	4	0	- 1	- 1	2	0	2	4	0	13	0	- 1	- 1	.317	.400
	Asheville	.158	36	114	18	18	5	- 1	- 1	- 11	3	- 1	4	20	0	39	8	0	0	.302	.246
2016	Asheville	.248	111	347	48	86	25	2	8	39	20	4	17	54	0	104	10	8	- 1	.372	.401
2017	Asheville	.252	117	416	65	105	27	3	13	47	13	3	14	46	0	83	30	10	- 1	.344	.425
Minor	League Totals	.245	320	1048	167	257	69	7	27	117	43	10	45	149	- 1	282	58	22	4	.360	.402

Gesell, Jared

WT: 185 B/T: R/R

Right-Handed Pitcher
Hometown: High Point, N.C.

School: UNC Wilmington

Born: March 20, 1994 in Charlotte, N.C. **Obtained:** Selected in the 23rd round of the 2016 First-Year Player Draft.

2017: Made a combined 27 relief appearances between Low-A Asheville and Short-Season Boise ... limited opponents to a .108 batting average in 15 appearances with Boise ... 2016: Made 23 relief appearances for Short-Season Boise, tied for the most on the club ... posted a 1.05 WHIP.

Year	Team	W	L	ERA	G	GS	CG	SHO	GF	SV	IP	Н	R	ER	HR	HB	BB	IBB	SO	WP	BK
2016	Boise	2	0	2.36	23	0	0	0	3	0	26.2	15	14	7	- 1	- 1	13	0	39	6	0
2017	Asheville	0	0	7.98	12	0	0	0	2	0	14.2	21	13	13	3	- 1	5	0	14	4	0
	Boise	2	0	4.19	15	0	0	0	4	0	19.1	7	- 11	9	0	4	15	0	21	2	0
Mino	League Totals	4	Λ	4 30	50	0	0	0	0	0	60.2	43	3.8	20	4	6	33	0	74	12	



Gibson, Derrik

Infielder/Outfielder
Hometown: Seaford, Del.

School: Seaford HS

HT: 6-1 **WT**: 195 **B/T**: R/R

Born: Dec. 5, 1989 in Seaford, Del.

Obtained: Signed as a Minor League free agent, Nov. 14, 2016.

second round of the First-Year Player Draft out of Seaford High School.

2017: Appeared in 108 games with Triple-A Albuquerque, including 85 as the starting third baseman ... was one of two players active for all 141 Isotopes games (also: Daniel Castro) ... recorded a career-high five home runs and 12 triples ... 12 triples tied for second in the Pacific Coast League ... 2016: Spent the entire season with Double-A Binghamton in the New York Mets organization ...his 110 hits were the second-most of his career, most since 2010 ... made 64 starts at third base, 26 starts at shortstop and five starts at second base ... 2015: Split the season between Double-A Bowie and Triple-A Norfolk in the Baltimore Orioles organization ... saw time at second base, shortstop and center field ... 2014: Was selected as an Eastern League All-Star while with Double-A Portland in his last season in the Boston Red Sox organization ... 2013: Spent the entire season with Double-A Portland ... batted .342 (27-for-79) vs. left-handed pitchers ... 2012: Appeared in 115 games for Double-A Portland as the club's primary shortstop ... 2011: Led all Carolina League shortstops with a .966 fielding percentage ... appeared in a career-high 128 games ... 2010: Led all South Atlantic League shortstops with a .960 fielding percentage ... recorded a career-high 39 stolen bases ... 2009: Named a New York-Penn League Mid-Season All-Star with Greenville ... recorded a career-high 112 hits and 22 doubles ... 2008: Split his first

professional season between Short-Season Lowell and the GCL Red Sox ... PERSONAL: Originally drafted by the Red Sox in the

Year	Team	AVG	G	AB	R	H	2B	3B	HR	RBI	SAC	SF	HBP	BB	IBB	SO	SB	CS	GIDP	OBP	SLG
2008	GCL Red Sox	.309	27	94	15	29	6	- 1	0	9	- 1	- 1	3	14	0	18	14	0	0	.411	.394
	Lowell	.086	14	35	4	3	0	0	0	3	0	- 1	- 1	6	- 1	- 11	2	0	- 1	.233	.086
2009	Lowell	.290	67	255	54	74	15	4	0	25	2	- 1	6	39	- 1	42	28	5	3	.395	.380
2010	Greenville	.230	122	487	77	112	22	3	2	40	7	4	6	61	0	101	39	7	11	.321	.300
2011	Salem	.240	128	445	56	107	20	3	- 1	30	9	2	6	48	0	86	24	9	7	.321	.306
2012	Portland	.225	115	405	43	91	13	3	0	26	- 1	2	3	44	0	93	14	5	7	.304	.272
2013	Portland	.250	88	260	40	65	16	- 1	2	22	6	2	3	37	- 1	61	12	5	7	.348	.342
2014	Portland	.302	85	291	49	88	15	3	2	26	4	2	5	38	0	54	8	7	4	.390	.395
	Pawtucket	.244	21	78	9	19	2	2	2	9	0	2	- 1	4	0	15	2	0	3	.282	.397
2015	Bowie	.245	31	98	14	24	3	0	- 1	8	2	- 1	2	17	0	17	0	0	4	.364	.306
	Norfolk	.234	48	128	15	30	2	2	0	5	2	0	- 1	19	0	31	3	3	5	.338	.281
2016	Binghamton	.281	107	392	65	110	18	4	2	35	2	- 1	7	44	0	70	14	4	2	.363	.362
2017	Albuquerque	.242	108	376	53	91	16	12	5	47	4	5	3	34	0	87	10	- 1	11	.306	.388
Minor	League Totals	.252	961	3344	494	843	148	38	17	285	40	24	47	405	3	686	170	46	65	.339	.334

Gilbreath, Lucas

Left-Handed Pitcher

T: 6-1 WT: 185 B/T: L/L Hometown: Westminster, Colo.

Born: March 5, 1996 in Westminster, Colo.

School: Minnesota

Obtained: Selected in the seventh round of the 2017 First-Year Player Draft.

2017: Made 10 starts and two relief appearances for Rookie Level Grand Junction in his first season ... his 4.60 ERA was the lowest among Grand Junction starters ... named the Pioneer League Pitcher of the Week for July 17-23 after tossing five shutout innings and allowing one hit July 22 vs. Billings ... PERSONAL: Colorado native attended Legacy High School in Broomfield where he led Colorado Class 5A in strikeouts as a junior and as a senior ... was previously selected by the Rockies in the 36th round of the 2014 First-Year Player Draft, but did not sign.

Year	Team	W	L	ERA	G	GS	CG	SHO	GF	SV	IP	Н	R	ER	HR	HB	BB	IBB	SO	WP	BK
2017	Grand Junction	2	3	4.60	12	10	0	0	0	0	43.0	39	24	22	3	2	27	0	32	3	- 1
Mino	r League Totals	2	3	4.60	12	10	0	0	0	0	43.0	39	24	22	3	2	27	0	32	3	

Gold, Brandon

Right-Handed Pitcher

HT: 6-3 WT: 203

B/T: R/R

Hometown: Johns Creek, Ga. School: Georgia Tech

Born: Sept. 16, 1994 in Atlanta, Ga.

Obtained: Selected in the 12th round of the 2016 First-Year Player Draft.

2017: Split the season between Low-A Asheville and High-A Lancaster, going a combined 8-8 with a 4.37 ERA (146.1 IP, 71 ER), 21 walks and 112 strikeouts ... made two starts in the postseason with Lancaster, going 1-0 with a 2.13 ERA (12.2 IP, 3 ER) ... 2016: Made 15 relief appearances for Short-Season Boise in his first professional season ... pitched two or more innings in seven appearances.

Year	Team	W	L	ERA	G	GS	CG	SHO	GF	SV	IP	н	R	ER	HR	НВ	BB	IBB	SO	WP	BK
2016	Boise	- 1	2	4.01	15	0	0	0	4	0	24.2	30	15	- 11	3	- 1	2	0	23	3	0
2017	Asheville	4	5	4.33	13	13	- 1	0	0	0	70.2	94	43	34	9	- 1	9	0	62	2	0
	Lancaster	4	3	4.40	12	12	0	0	0	0	75.2	97	45	37	10	- 1	12	0	50	2	0
Mino	r League Totals	9	10	4.32	40	25	- 1	0	4	0	171.0	221	103	82	22	3	23	0	135	7	0

Golden, Casey Outfielder

Born: Sept. I, 1994 in Greensboro, N.C.

B/T: R/R

Hometown: Greenshoro, N.C. School: UNC Wilmington

Obtained: Selected in the 20th round of the 2017 First-Year Player Draft.

2017: Named a Post-Season All-Star for Rookie Level Grand Junction in his first professional season ... his 20 home runs were the most in the Pioneer League and the most in Grand Junction Rockies history ... hit 11 home runs in August, including two multi-home run games Aug. 15 and Aug. 17 at Missoula.

Year	Team	AVG	G	AB	R	Н	2B	3B	HR	RBI	SAC	SF	HBP	BB	IBB	SO	SB	CS	GIDP	OBP	SLG
2017	Grand Junction	.288	54	208	55	60	14	- 1	20	59	- 1	2	12	17	0	74	8	- 1	- 1	.372	.654
Minor	r League Totals	.288	54	208	55	60	14	- 1	20	59	- 1	2	12	17	0	74	8	- 1	ı	.372	.654

Gonzalez, Carlos

Right-Handed Pitcher

HT: 6-2 **B/T:** R/R Hometown: Maracaibo, Ven.

Born: Dec. 11, 1998 in Maracaibo, Ven.

School: N/A

Obtained: Signed as a non-drafted international free agent, July 2, 2015.

2017: Tossed a team-high 57.2 innings in his second season with the DSL Rockies ... 2016: Went 0-I with a 6.23 ERA (8.2 IP, 6 ER) in three starts, 4-2 with a 3.86 ERA (21.0 IP, 9 ER) in 10 relief appearances in his first professional season ... 2015: Signed for next year.

Year	Team	W	L	ERA	G	GS	CG	SHO	GF	SV	IP	н	R	ER	HR	HB	BB	IBB	SO	WP	BK
2016	DSL Rockies	4	3	4.55	13	3	0	0	- 1	0	29.2	47	23	15	- 1	3	4	0	15	2	0
2017	DSL Rockies	4	5	3.12	18	2	0	0	4	0	57.2	63	27	20	3	5	7	- 1	44	- 11	2
Mino	League Totals	8	8	3.61	31	5	0	0	5	0	87.1	110	50	35	4	8	- 11	- 1	59	13	2

Gonzalez, Hidekel

Catcher

HT: 6-0 Born: Oct. 7, 1996 in New York, N.Y. **B/T:** R/R

Hometown: Santo Domingo, D.R.

School: N/A

Obtained: Signed as a non-drafted international free agent, July 2, 2013.

2017: Split time between Rookie Level Grand Junction and Short-Season Boise, batting a combined .261 (46-for-176) in 42 games ... 2016: Led the DSL Rockies in batting average, on-base percentage and slugging percentage ... hit two home runs Aug. 2 vs. the DSL Tigers ... started 36 games at catcher and 20 games at first base ... 2015: Started 25 games at catcher and 23 games at first base in his second season with the DSL Rockies ... tied for the highest on-base percentage on the club (.386) while his .802 OPS led all DSL Rockies ... 2014: Appeared in 17 games with the DSL Rockies, 12 as the starting catcher ... recorded a 39.2% (11-for-28) caught stealing percentage

Year	Team	AVG	G	AB	R	н	2B	3B	HR	RBI	SAC	SF	HBP	BB	IBB	SO	SB	CS	GIDP	OBP	SLG
2014	DSL Rockies	.250	17	52	3	13	6	0	0	7	0	- 1	2	3	0	14	- 1	- 1	- 1	.310	.365
2015	DSL Rockies	.326	51	178	21	58	8	- 1	2	27	- 1	4	4	16	0	27	6	4	2	.386	.416
2016	DSL Rockies	.325	59	212	41	69	13	4	4	31	- 1	5	9	17	- 1	31	7	3	8	.391	.481
2017	Grand Junction	.242	15	62	9	15	3	- 1	2	9	0	- 1	0	2	0	16	- 1	- 1	0	.262	.419
	Boise	.272	28	114	19	31	6	- 1	4	17	0	0	2	- 1	0	37	- 1	- 1	- 1	.291	.447
Minor	League Totals	.301	170	618	93	186	36	7	12	91	2	- 11	17	39	- 1	125	16	10	12	.353	.440

Gonzalez, Nelson

Right-Handed Pitcher

HT: 6-1 WT: 215 B/T: R/R Hometown: Barahona, D.R. Born: Feb. 15, 1990 in Barahona, D.R.

Obtained: Signed as a non-drafted international free agent, Jan. 2, 2007.

2017: Made 16 relief appearances for Triple-A Albuquerque ... his five innings pitched on Aug. 19 his longest outing since 2011 ... recorded three or more innings pitched five times ... 2016: Made 28 relief appearances for Triple-A Albuquerque ... 35.1 innings pitched was his fewest since 2010 as a member of Rookie Level Casper ... 2015: Pitched 12 games for Double-A New Britain before being promoted to Triple-A ... in 14 relief appearances with Albuquerque before the All-Star break, went 3-2 with a 2.52 ERA (25.0 IP, 7 ER) ... 2014: Made his Double-A debut, appearing in 47 games out of the bullpen for Double-A Tulsa ... 2013: Spent the entire season with High-A Modesto and appeared in a career-high 55 games ... 2012: Appeared in 51 games for Low-A Asheville and recorded a career-high four saves ... 2011: Spent the entire season with Short-Season Tri-City where he led the Northwest League with seven wins ... was named the Northwest League Pitcher of the Week, July 4-10 ... 2010: Made 20 relief appearances for Rookie Level Casper, the second-most appearances on the club ... 2009: Spent his third professional season with the DSL Rockies finishing second on the club with 27 appearances ... 2008: Spent the season with the DSL Rockies and finished second on the club in innings pitched and strikeouts ... 2007: Went 3-1 with a 3.21 ERA (47.1 IP, 17 ER) in his first professional season.

Year	Team	W	L	ERA	G	GS	CG	SHO	GF	SV	IP	н	R	ER	HR	HB	BB	IBB	SO	WP	BK
2007	DSL Rockies	3	- 1	3.23	15	7	0	0	- 1	0	47.1	40	23	17	- 1	8	19	0	22	7	2
2008	DSL Rockies	4	6	3.05	16	7	0	0	2	0	62.0	51	27	21	3	8	9	0	54	6	0
2009	DSL Rockies	5	5	3.18	27	2	0	0	5	0	51.0	60	29	18	0	7	17	3	50	5	0
2010	Casper	2	2	4.18	20	0	0	0	10	0	32.1	33	18	15	5	3	10	0	34	4	0
2011	Tri-City	7	0	1.71	20	4	0	0	-11	3	58.0	48	16	- 11	0	6	10	0	49	7	3
2012	Asheville	8	4	4.12	51	0	0	0	32	4	63.1	66	38	29	3	6	25	0	63	6	- 1
2013	Modesto	5	6	5.00	55	0	0	0	13	0	77.1	76	46	43	10	2	16	0	82	6	3
2014	Tulsa	6	3	4.16	47	0	0	0	15	0	67.0	63	39	31	3	2	26	0	54	8	2
2015	New Britain	- 1	- 1	1.50	12	0	0	0	- 1	0	18.0	14	6	3	0	0	3	0	- 11	- 1	0
	Albuquerque	4	3	3.53	30	0	0	0	5	0	51.0	46	28	20	5	0	17	0	51	5	0
2016	Albuquerque	3	3	5.09	28	0	0	0	-11	0	35.1	39	21	20	7	0	15	2	32	4	0
2017	Albuquerque	0	- 1	4.18	16	0	0	0	6	0	32.1	26	16	15	4	- 1	18	0	24	- 1	0
Mino	r League Totals	48	35	3.67	337	20	0	0	112	7	595.I	562	307	243	41	43	185	5	526	60	H



Graeter, Steven

Catcher/Infield

B/T: R/R

Born: Oct. 3, 1989 in Poplarville, Miss.

Obtained: Signed as a non-drafted Minor League free agent, July 3, 2012.

Hometown: Poplarville, Miss. School: Southern Mississippi

2017: Named an Eastern League Mid-Season All-Star with Double-A Hartford, his first all-star nod ... batted .341 (29-for-85) prior to the All-Star break, .290 (40-for-138) in the second half ... set career highs in games, runs, doubles, home runs and RBI ... was primarily a second baseman but also saw time at first base, third base and the outfield ... 2016: Started 27 games at second base, 24 games at catcher, six games at first base and one game at third base ... 2015: Started 19 games at catcher, 12 at first base, 10 at second base and two at third base ... first time playing second base in his career ... 2014: Saw more time at catcher (21 games, 20 starts) than any other position for the first time in his career ... his .525 slugging percentage was the third-highest on the club with Low-A Asheville ... 2013: Played in 46 games for Short-Season Tri-City during his second professional season ... 2012: In his first professional season, spent 38 of 40 games at third base for Rookie Level Grand Junction.

Year	Team	AVG	G	AB	R	Н	2B	3B	HR	RBI	SAC	SF	HBP	ВВ	IBB	SO	SB	CS	GIDP	OBP	SLG
2012	Grand Junction	.294	40	163	27	48	12	0	- 1	28	2	2	2	10	0	35	3	2	7	.339	.387
2013	Tri-City	.220	46	164	17	36	7	2	3	22	- 1	3	2	17	0	34	5	- 1	6	.296	.341
2014	Asheville	.309	60	223	36	69	19	- 1	9	40	- 1	4	6	15	- 1	49	8	3	7	.363	.525
2015	Modesto	.242	82	306	26	74	14	2	- 1	25	- 1	- 1	4	15	0	64	7	5	4	.285	.310
2016	Hartford	.276	85	250	31	69	12	- 1	6	33	5	3	3	26	0	54	5	4	4	.348	.404
2017	Hartford	.247	95	348	42	86	17	- 1	10	38	4	- 1	4	23	4	70	7	4	9	.301	.388
Mino	r League Totals	.263	408	1454	179	382	81	7	30	186	14	14	21	106	5	306	35	19	37	.319	.390

Griggs, Scott

Right-Handed Pitcher

WT: 215 Born: May 13, 1991 in La Iolla, Calif.

B/T: R/R

Hometown: La Jolla, Calif.

School: UCLA

Obtained: Signed as a Minor League free agent, July 17, 2017.

2017: Signed with the Rockies in July after being released by the Dodgers on March 31 ... scored upon in five of 10 outings, including four runs once and five runs once ... 2016: Allowed one run in 12.1 innings with High-A Rancho Cucamonga before being promoted to Double-A Tulsa in late May where he logged five saves in six opportunities ... 2015: Allowed at least one run in seven of 21 outings with Low-A Great Lakes, more than one run just one time ... 2014: Did not pitch ... 2013: Made a career-high 34 relief appearances for Low-A Great Lakes, third-most on the club ... 2013: Split time between Rookie Level Ogden and Low-A Great Lakes in his first season ... PERSONAL: Originally selected by Los Angeles-NL in the eighth round of the 2012 First-Year Player Draft.

Year	Team	w	L	ERA	G	GS	CG	SHO	GF	SV	IP	н	R	ER	HR	HB	BB	IBB	SO	WP	BK
2012	Ogden	0	0	4.09	- 11	0	0	0	10	5	11.0	5	7	5	0	- 1	8	0	18	5	0
	Great Lakes	-1	0	3.86	8	0	0	0	2	0	11.2	7	5	5	0	- 1	13	0	14	3	0
2013	Great Lakes	2	7	2.56	34	0	0	0	18	4	45.2	28	18	13	- 1	5	33	- 1	74	7	0
2014	Did not pitch																				
2015	Great Lakes	3	- 1	2.08	21	0	0	0	8	0	30.1	22	10	7	0	4	18	0	44	5	0
	Tulsa	0	0	4.50	- 1	0	0	0	0	0	2.0	2	- 1	- 1	0	0	0	0	3	0	0
2016	Rancho Cucamonga	ı I	- 1	0.73	12	0	0	0	12	7	12.1	3	- 1	- 1	- 1	- 1	2	0	10	0	0
	Tulsa	0	2	4.54	31	0	0	0	15	5	33.2	33	20	17	3	- 1	20	2	21	2	0
2017	Lancaster	0	3	12.60	10	0	0	0	6	3	10.0	9	15	14	0	0	15	0	- 11	2	0
Minor	League Totals	7	14	3.62	128	0	0	0	71	24	156.2	109	77	63	5	13	109	3	195	24	0

Grills, Evan

HT: 6-4

WT: 210 B/T: L/L Left-Handed Pitcher

Hometown: Whitby, ON, Canada School: Sinclair Secondary

Born: June 13, 1992 in Whitby, ON, Canada

Obtained: Signed as a Minor League free agent, Nov. 15, 2016.

2017: Did not pitch ... 2016: Pitched at three levels, including his first career stint at Triple-A ... was named MiLB.com Organization All-Star with Houston as well as a Double-A Texas League Mid-Season All-Star while with Corpus Christi ... 2015: Spent the season with High-A Lancaster where he made nine starts and four relief appearances ... 2014: Split the season between Low-A Quad Cities and High-A Lancaster ... was named the Quad Cities Pitcher of the Month in June after recording a 0.95 ERA (19.0 IP, 2 ER) in four appearances, two starts ... 2013: Spent the season with Short-Season Tri-City and ranked tied for first in the New York-Penn League in wins ... allowed more than three runs in just one of his 16 outings ... 2012: Made 37 relief appearances for Low-A Lexington, third-most on the club ... 2011: Spent his second consecutive season with the GCL Astros and was named the club's Pitcher of the Month in June ... 2010: Made four starts and two relief appearances for the GCL Astros in his first professional season ... PERSONAL: Originally selected by Houston in the 10th round of the 2010 First-Year Player Draf.

Year	Team	W	L	ERA	G	GS	CG	SHO	GF	SV	IP	н	R	ER	HR	НВ	ВВ	IBB	so	WP	ВК
2010	GCL Astros	0	2	8.76	6	4	0	0	0	0	12.1	20	14	12	0	4	7	0	15	0	0
2011	GCL Astros	3	- 1	3.00	13	2	0	0	4	0	33.0	33	13	- 11	- 1	2	7	0	29	3	0
2012	Lexington	4	- 1	4.92	37	0	0	0	-11	0	71.1	81	40	39	- 11	4	23	0	42	8	0
2013	Tri-City	7	- 1	3.34	16	8	0	0	3	0	62.0	66	28	23	4	6	12	0	54	- 1	0
2014	Quad Cities	3	3	2.70	16	10	2	0	- 1	- 1	76.2	84	28	23	4	2	- 11	0	47	- 1	- 1
	Lancaster	2	3	4.70	10	6	0	0	2	2	44.0	58	33	23	6	6	4	0	26	2	- 1
2015	Lancaster	3	5	7.20	13	9	0	0	2	0	45.0	59	40	36	7	3	16	0	36	- 1	0
2016	Lancaster	3	- 1	3.47	5	3	0	0	2	0	23.1	16	10	9	4	- 1	6	- 1	21	0	- 1
	Corpus Christi	5	5	3.99	16	13	- 1	- 1	- 1	- 1	94.2	94	47	42	13	- 1	16	- 1	69	2	- 1
	Fresno	- 1	2	2.55	3	3	0	0	0	0	17.2	21	8	5	3	- 1	- 1	0	10	0	- 1
2017	Did not pitch																				
Minor	League Totals	31	24	4.10	135	58	3	- 1	4	8	480.0	532	261	223	53	30	103	2	349	18	5

Grullart, Jose Outfielder

HT: 6-1 **WT:** 175 **B/T:** L/L **Hometown:** Pimentel, D.R. **Born:** June 21, 1999 in Pimentel, D.R. **School:** N/A

Obtained: Signed as a non-drafted international free agent, April 30, 2016.

2017: Appeared in 27 games in his second season with the DSL Rockies ... 2016: Started 49 games in left field, five games in center field and one game in right field for the DSL Rockies ... led the club with five triples.

Year	Team	AVG	G	AB	R	н	2B	3B	HR	RBI	SAC	SF	НВР	вв	IBB	so	SB	cs	GIDP	ОВР	SLG
2016	DSL Rockies	.245	57	192	24	47	12	5	- 1	22	2	- 1	3	22	0	54	4	- 1	3	.330	.375
2017	DSL Rockies	.151	27	86	11	13	5	0	- 1	7	2	1	3	5	0	30	- 1	- 1	0	.221	.244
Mino	League Totals	.216	84	278	35	60	17	5	2	29	4	2	6	27	0	84	5	2	3	.297	.335

Guevara, Eliecer Right-Handed Pitcher
HT: 6-2 WT: 190 B/T: R/R Hometown: Caracas, Ven.

Hometown: Caracas, Ven.

Born: April 5, 1999 in Caracas, Ven.

By 1: R/R

By 1: R/R

Hometown: Caracas, Ven.

School: N/A

Obtained: Signed as a non-drafted international free agent, April 5, 2017.

2017: Went I-2 with a 3.60 ERA (15.0 IP, 6 ER) in four starts, 2-0 with a 3.75 ERA (12.0 IP, 5 ER) in four relief appearances in his first professional season.

Year Team GS CG SHO GF sv ΙP HB BB 27.0 28 17 2017 DSL Rockies 3.67 0 0 0 0 11 27 0 3 2 8 11 Minor League Totals 2 28 11 0

Guevara, Javier

HT: 5-11 WT: 165 B/T: R/R Hometown: Valencia. Ven.

Born: Sept. 25, 1997 in Valencia, Ven.

Obtained: Signed as a non-drafted international free agent, July 2, 2014.
2017: Started 38 games at catcher for Rookie Level Grand Junction ... recorded a career-high three triples ... 2016: Split time

2017: Started 38 games at catcher for Rookie Level Grand Junction ... recorded a career-high three triples ... 2016: Split time between catcher and first base in his second season with the DSL Rockies ... his .348 on-base percentage was second-highest on the club ... 2015: Started 37 games at catcher and appeared in one game at third base in his first professional season ... 2014: Signed for next year.

Year	Team	AVG	G	AB	R	Н.	2B	3B	HR	RBI	SAC	SF	HBP	BB	IBB	SO	SB	CS	GIDP	OBP	SLG
2015	DSL Rockies	.246	41	142	24	35	8	- 1	2	15	2	- 1	3	15	0	40	0	- 1	- 1	.329	.359
2016	DSL Rockies	.258	56	198	19	51	9	0	3	15	0	- 1	6	22	0	47	6	4	2	.348	.348
2017	Grand Junction	.268	47	198	23	53	8	3	0	14	0	- 1	- 1	8	0	47	2	- 1	4	.298	.338
Minor	League Totals	.258	144	538	66	139	25	4	5	44	2	3	10	45	0	134	8	6	8	.326	.348

Guillen, Alexander

Right-Handed Pitcher

School: N/A

HT: 6-2 WT: 175 B/T: R/R Hometown: Hatillo, D.R.

Born: Nov. 23, 1995 in San Cristobal, D.R.

School: N/A

Obtained: Signed as a non-drafted international free agent, Jan. 28, 2013.

2017: Led the High-A Lancaster club with 46 relief appearances, the fourth-most appearances in the California League ... ranked fifth in the CAL with 12 saves ... 2016: Recorded 17 saves for Low-A Asheville, tied for the third-most in the South Atlantic League ... 2015: Went 3-5 with a 2.18 ERA (57.2 IP, 14 ER) and three saves in 18 appearances, five starts, for the DSL Rockies ... was assined to Rookie Level Grand Junction Aug. 26 where he appeared in four games to finish the season ... 2014: Appeared in 27 games with two starts for the DSL Rockies in his second professional season ... 2013: Pitched one inning for the DSL Rockies in his first professional season.

Year	Team	W	L	ERA	G	GS	CG S	SHO	GF	SV	IP	Н	R	ER	HR	НВ	BB	IBB	SO	WP	BK
2013	DSL Rockies	0	- 1	9.00	- 1	- 1	0	0	0	0	1.0	2	2	- 1	0	0	- 1	0	- 1	0	0
2014	DSL Rockies	5	6	2.72	27	2	0	0	20	8	36.1	33	24	- 11	2	2	16	0	34	7	0
2015	DSL Rockies	3	5	2.18	18	5	0	0	4	3	57.2	42	25	14	0	- 1	22	0	66	8	0
	Grand Junction	0	- 1	17.18	4	0	0	0	- 1	0	3.2	8	8	7	- 1	0	- 1	0	7	- 1	0
2016	Asheville	3	2	3.40	35	0	0	0	25	17	39.2	39	15	15	6	0	15	0	46	7	0
2017	Lancaster	0	6	6.26	46	0	0	0	32	12	54.2	73	39	38	8	2	26	0	72	16	0
Minor	League Totals	Ш	21	4.01	131	8	0	0	82	40	193.0	197	113	86	17	5	81	0	226	39	0



Gunter, Cody

Right-Handed Pitcher

Born: April 18, 1994 in Flower Mound, Texas

WT: 195

B/T: L/R

Hometown: Flower Mound, Texas School: Grayson CC

Obtained: Signed as a Minor League free agent, Sept. 20, 2017

2017: Did not pitch while recovering from Tommy John surgery ... was released by the Nationals in June and signed by the Rockies to a Minor League contract, Sept. 20 ... 2016: Appeared in one game before undergoing Tommy John surgery in July ... 2015: Transitioned to pitcher after two seasons as an outfielder ... 2014: Appeared in 54 games, 49 as the starting third baseman, for Rookie Level Auburn in the Nationals system ... 2013: Was the starting third baseman for Auburn in his first professional season ... PERSONAL: Originally selected by Washington in the sixth round of the 2013 First-Year Player Draft ... also selected by Miami in the 19th round of the 2012 First-Year Player Draft out of Flower Mound High School.

Year	Team	AVG	G	AB	R	Н	2B	3B	HR	RBI	SAC	SF	HBP	ВВ	IBB	so	SB	CS	GIDP	OBP	SLG
2013	Auburn	.224	62	223	21	50	5	2	3	19	- 1	- 1	0	20	0	64	0	2	0	.287	.305
2014	Auburn	.233	54	172	19	40	9	2	4	28	2	3	- 1	23	- 1	51	0	- 1	0	.322	.378
Minor	League Totals	.228	116	395	40	90	14	4	7	47	3	4	- 1	43	- 1	115	0	3	0	.302	.337

Year	Team	W	L	ERA	G	GS	CG	SHO	GF	SV	IP	Н	R	ER	HR	HB	BB	IBB	SO	WP	BK
2015	Auburn	- 1	0	4.15	13	0	0	0	5	0	21.2	17	12	10	2	- 1	8	0	23	6	0
2016	GGL Nationals	0	0	0.00	- 1	0	0	0	0	0	0.2	0	0	0	0	0	0	0	0	0	0
Minor	League Totals		0	4 03	14	0	0	0	- 5	0	22 I	17	12	10	2		8	0	23	6	0

Guzman, Luis

Left-Handed Pitcher

B/T: L/L

B/ I: L/I

Hometown: Caracas, Ven.

School: N/A

Born: Feb. 27, 1996 in Caracas, Ven.

Obtained: Signed as a non-drafted international free agent, July 2, 2012.

2017: Made three appearances, including one start, for Short-Season Boise ... allowed seven runs in his lone start, his first appearance of the season ... 2016: Went 5-2 with a 3.92 ERA (43.2 IP, 19 ER) in nine starts, 0-0 with a 4.11 ERA (15.1 IP, 7 ER) in nine relief appearances for Rookie Level Grand Junction ... placed second on the club in both innings pitched and strikeouts ... 2015: One of four pitchers on the DSL Rockies to start at least 10 games ... 28 walks were the most on the club ... 2014: Spent his second season with the DSL Rockies, appearing in 13 games with three starts ... had he qualified, his 0.72 WHIP would have led the DSL ... 2013: Played for the DSL Rockies in his first professional season.

Year	Team	W	L	ERA	G	GS	CG	SHO	GF	SV	IP	н	R	ER	HR	НВ	ВВ	IBB	SO	WP	BK
2013	DSL Rockies	0	0	23.14	3	0	0	0	- 1	0	2.1	5	6	6	0	2	3	0	- 1	0	0
2014	DSL Rockies	3	- 1	1.54	13	3	0	0	2	0	41.0	20	7	7	0	7	10	0	21	4	0
2015	DSL Rockies	3	3	4.29	14	10	0	0	0	0	56.2	57	31	27	3	4	28	0	43	7	0
2016	Grand Junction	5	2	3.97	18	9	0	0	0	0	59.0	66	32	26	6	- 1	12	0	55	- 1	- 1
2017	Boise	0	- 1	24.30	3	- 1	0	0	0	0	3.1	7	9	9	2	0	3	0	3	- 1	0
Minor	League Totals	Ш	7	4.16	51	23	0	0	3	0	162.1	155	85	75	Ш	14	56	0	123	13	T

Harris, Nate

B/T: R/R

<u>Right-Handed Pitcher</u>

Hometown: San Antonio, Texas School: Minnesota

Born: Sept. 7, 1994 in San Antonio, Texas

Obtained: Selected in the 21st round of the 2017 First-Year Player Draft.

WT: 190

2017: Scored upon in five of 12 relief appearances for Short-Season Boise in his first season ... allowed five runs in one outing, one run in each of the other four.

Year	Team	w	L	ERA	G	GS	CG	SHO	GF	sv	IP	н	R	ER	HR	НВ	ВВ	IBB	so	WP	вк
2017	Boise	- 1	-1	4.60	12	0	0	0	3	0	15.2	17	9	8	- 1	- 1	7	0	21	2	- 1
Minor	League Totals	- 1	П	4.60	12	0	0	0	3	0	15.2	17	9	8	- 1	I	7	0	21	2	

Hatch, LI

Infielder

HT: 5-11

WT: 175

B/T: R/R

Hometown: Shawnee, Kan.

School: New Mexico State

Born: May 18, 1994 in Shawnee, Kan.

Obtained: Signed as a non-drafted free agent, July 25, 2017.

2017: Started II games at shortstop, four games at second base and two games at third base for Short-Season Boise.

Year	Team	AVG	G	AB	R	н	2B	3B	HR	RBI	SAC	SF	HBP	ВВ	IBB	so	SB	CS	GIDP	OBP	SLG
2017	Boise	.221	17	68	7	15	2	0	0	4	2	0	- 1	5	0	9	- 1	- 1	2	.284	.250
Minor	League Totals	.221	17	68	7	15	2	0	0	4	2	0	- 1	5	0	9	- 1	- 1	2	.284	.250

Hathcock, Colton

IT: 6-2 WT: 1

B/T: R/R

Right-Handed Pitcher
Hometown: Atoka, Tenn.

School: Memphis

Born: Nov. 2, 1995 in Atoka, Tenn.

Obtained: Selected in the 15th round of the 2017 First-Year Player Draft.

2017: Made 23 relief appearances for Rookie Level Grand Junction in is first season ... led the club with five holds ... was 2-0 with a 2.04 ERA (17.2 IP, 4 ER) in 12 appearances in the second half.

Year	Team	W	L	ERA	G	GS	CG :	SHO	GF	SV	IP	Н	R	ER	HR	HB	BB	IBB	SO	WP	BK
2017	Grand Junction	2	4	3.82	23	0	0	0	5	0	33.0	24	19	14	0	3	16	0	39	- 1	0
Minor	r League Totals	2	4	3.82	23	0	0	0	5	0	33.0	24	19	14	0	3	16	0	39	-	0



Herrera, Carlos

B/T: L/R Hometown: Caracas, Ven Born: Sept. 23, 1996 in Caracas, Ven. School: N/A

Obtained: Signed as a non-drafted international free agent, July 2, 2013.

2017: Hit .261 (35-for-134) in the second half after batting .180 (22-for-122) in the first half of the season ... 2016: Started 70 games at shortstop and 36 games at second base for Low-A Asheville ... seven triples were most on the club and tied for eighth in the South Atlantic League ... 2015: Led the DSL Rockies with a .340 batting average in 12 games before being assigned to Short-Season Boise ... was Boise's starting shortstop ... ranked third on the club with 59 hits ... 2014: Appeared in 36 games for the DSL Rockies in his first professional season ... started at shortstop in 31 of those games.

Year	Team	AVG	G	AB	R	Н	2B	3B	HR	RBI	SAC	SF	HBP	BB	IBB	SO	SB	CS	GIDP	OBP	SLG
2014	DSL Rockies	.230	36	139	18	32	7	0	0	- 11	8	- 1	- 1	-11	0	25	6	4	- 1	.289	.281
2015	DSL Rockies	.340	12	53	12	18	2	0	0	5	0	0	2	2	0	- 11	10	2	0	.386	.377
	Boise	.267	53	221	35	59	8	- 1	2	21	6	0	2	14	0	47	28	5	2	.316	.339
2016	Asheville	.238	127	504	70	120	25	7	7	41	19	2	2	21	0	115	10	-11	4	.270	.357
2017	Asheville	.223	69	256	27	57	7	3	4	23	8	- 1	3	14	0	46	17	6	4	.270	.320
Minor	League Totals	.244	297	1173	162	286	49	- 11	13	101	41	4	10	62	0	244	71	28	- 11	.287	.338

Hessler, Keith

Left-Handed Pitcher

B/T: L/L

Hometown: Spokane, Wash. School: Coastal Carolina

Born: March 15, 1989 in Washington, D.C. Obtained: Signed as a Minor League free agent, Jan. 8, 2018.

2017: Made 41 relief appearances for Triple-A El Paso in the San Diego organization ... last appearance of the season came on July 30 and was released by the Padres on Aug. 3 ... 2016: Made 17 combined Major League appearances between Arizona and San Diego, going I-0 with a 4.15 ERA (21.2 IP, I0 ER) ... was claimed off waivers by San Diego on May I0 and made four stints with the Padres ... did not allow a run over his final 13 outings from July 29 through the end of the season ... 2015: Appeared in 18 games over two stints with Arizona ... made his Major League debut on Aug. 8 vs. Cincinnati ... combined to go 5-2 with one save and a 2.14 ERA (59.0 IP, 14 ER) between Triple-A Reno, Double-A Mobile and High-A Visalia ... 2014: Split the season between Visalia and Reno, going 4-2 with one save and a 4.33 ERA (62.1 IP, 30 ER) in 45 combined appearances ... 2013: Spent the entire season with Visalia and made 26 starts, going 8-7 with a 5.85 ERA (137.0 IP, 89 ER) ... 2012: Made 39 appearances with Low-A South Bend, including seven starts, going 2-5 with a 3.20 ERA (90.0 IP, 32 ER) ... 2011: In his first professional season, went 4-0 with a 2.89 ERA (43.2 IP, 14 ER) in 23 appearances, one start, with Rookie Level Missoula ... PERSONAL: Originally selected by Arizona in the 28th round of the 2010 First-Year Player Draft.

Year	Team	W	L	ERA	G	GS	CG	SHO	GF	sv	IP	Н	R	ER	HR	НВ	BB	IBB	so	WP	BK
2011	Missoula	4	0	2.89	23	- 1	0	0	2	0	43.2	32	17	14	3	2	20	0	62	7	0
2012	South Bend	2	5	3.20	39	7	0	0	5	- 1	90.0	86	40	32	3	5	44	0	75	9	- 1
2013	Visalia	8	7	5.85	26	26	0	0	0	0	137.0	161	97	89	24	10	64	- 1	126	7	0
2014	Reno	0	0	3.00	- 1	- 1	0	0	0	0	3.0	4	- 1	- 1	- 1	0	2	0	4	0	0
	Visalia	4	2	4.40	44	0	0	0	12	- 1	59.1	79	31	29	3	5	18	0	78	4	0
2015	Visalia	- 1	0	0.00	10	0	0	0	2	0	14.2	- 11	0	0	0	0	2	0	20	- 1	0
	Mobile	3	- 1	0.71	24	0	0	0	7	- 1	25.1	17	2	2	- 1	0	5	3	32	- 1	0
	Reno	- 1	- 1	5.68	17	0	0	0	2	0	19.0	14	12	12	3	0	8	0	13	- 1	0
	ARIZONA	0	- 1	8.03	18	0	0	0	- 1	0	12.1	16	- 11	- 11	4	0	4	- 1	12	- 1	0
2016	Mobile	0	0	5.06	7	0	0	0	2	- 1	5.1	7	3	3	0	- 1	3	0	5	2	0
	ARIZONA	0	0	9.00	2	0	0	0	- 1	0	3.0	5	3	3	0	- 1	2	0	2	0	0
	El Paso	- 1	- 1	2.95	28	0	0	0	5	2	36.2	32	13	12	- 1	- 1	12	0	42	2	0
	SAN DIEGO	- 1	0	3.38	15	0	0	0	4	0	18.2	19	7	7	2	0	- 11	2	9	0	0
2017	El Paso	2	2	4.57	41	0	0	0	8	- 1	45.1	52	25	23	7	- 1	23	0	36	- 1	0
Minor	League Totals	26	19	4.07	260	35	0	0	45	7	479.1	495	241	217	46	25	201	4	493	35	T
Major	League Totals	- 1	- 1	5.56	35	0	0	0	6	0	34.0	40	21	21	6	- 1	17	3	23	- 1	0
major	League I otals			5.56	35	0	0	- 0	- 6	0	34.0	40		21	- 6		17	_	3	3 23	3 23 i

Hill, David

Right-Handed Pitcher

WT- 180

Hometown: Orange, Calif. School: San Diego

Born: May 27, 1994 in Whittier, Calif. Obtained: Selected in the fourth round of the 2015 First-Year Player Draft.

2017: Did not pitch due to injury ... 2016: Made 14 starts for Low-A Asheville before missing the rest of the season with an injury ... was I-I with a 3.19 ERA (31.0 IP, II ER) in five starts in May ... 2015: Made eight appearances, seven starts, for Short-Season Boise in his first professional season ... in six second-half starts, went 0-0 with a 1.40 ERA (19.1 IP, 3 ER) ... PERSONAL: Was the WCC Pitcher of the Year in his only season with the University of San Diego in 2015, going 9-3 with a 2.33 ERA ... was originally drafted in the 17th round of the 2012 First-Year Player Draft by the Philadelphia Phillies out of El Modena High School.

Year	Team	W	L	ERA	G	GS	CG	SHO	GF	SV	IP	Н	R	ER	HR	HB	BB	IBB	SO	WP	ВК
2015	Boise	0	0	3.09	8	7	0	0	0	0	23.1	20	8	8	- 1	2	9	0	23	- 1	0
2016	Asheville	4	4	4.48	14	14	0	0	0	0	82.1	95	42	41	8	- 1	14	0	82	2	0
2017	Did not pitch du	e to	injury	,																	
Minor	League Totals	4	4	4.17	22	21	0	0	0	0	105.2	115	50	49	9	3	23	0	105	3	0



Holder, Heath

Right-Handed Pitcher

Born: Aug. 23, 1992 in Loganville, Ga.

Γ: 210 **B/T**:

Hometown: Loganville, Ga. School: Georgia

Obtained: Selected in the 25th round of the 2016 First-Year Player Draft.

2017: Split time between Low-A Asheville and High-A Lancaster, going a combined 0-1 with a 3.95 ERA (70.2 IP, 31 ER) ... scored upon eight times in 27 appearances with Asheville, recording a 0.96 ERA ... 2016: Made 22 relief appearances for Rookie Level Grand Junction in his first professional season ... his 2.83 ERA and 1.14 WHIP were the lowest among all Grand Junction regulars ... PERSONAL: Was originally drafted in the 50th round of the 2011 First-Year Player Draft by the Rockies out of Loganville High School.

Year	Team	W	L	ERA	G	GS	CG	SHO	GF	SV	IP	Н	R	ER	HR	HB	BB	IBB	SO	WP	BK
2016	Grand Junction	2	0	2.83	22	0	0	0	2	0	35.0	28	13	- 11	3	5	12	0	46	2	0
2017	Lancaster	0	0	7.36	19	0	0	0	4	0	25.2	31	25	21	2	- 1	16	0	25	8	0
	Asheville	0	-1	2.00	27	0	0	0	6	- 1	45.0	32	10	10	3	6	- 11	0	46	4	0
Minor	r League Totals	2	Т	3.58	68	0	0	0	12	- 1	105.2	91	48	42	8	12	39	0	117	14	0

Holman, David

Right-Handed Pitcher

Born: May 31, 1990 in Wichita, Kan.

B/T: R/R

Hometown: Spring Hill, Kan. School: Emporia State (Kan.)

Obtained: Signed as a Minor League free agent, Dec. 14, 2016.

2017: Made 16 relief appearances with Double-A Hartford in his first season in affiliated baseball since 2014 ... 2016: Went 4-5 with a 4.37 ERA (78.1 IP, 38 ER) for the Kansas City T-Bones in the Independent American Association ... 2015: Did not pitch ... 2014: Made 11 relief appearances and five starts for High-A High Desert in the Mariners organization ... 2013: Made 31 relief appearances and seven starts for Low-A Clinton ... 2012: Recorded eight saves for Rookie Level Pulaski, the third-most saves in the league ... 2011: Made 15 relief appearances and one start for the Arizona League Mariners in his first professional season ... PERSONAL: Originally drafted by the Seattle Mariners in the 50th round of the 2010 First-Year Player draft out of Emporia State University.

Year	Team	W	L	ERA	G	GS	CG :	SHO	GF	SV	IP	Н	R	ER	HR	НВ	BB	IBB	SO	WP	BK
2011	AZL Mariners	2	- 1	5.04	16	- 1	0	0	2	0	30.1	36	29	17	4	6	7	0	19	3	0
2012	Pulaski	3	3	3.27	18	0	0	0	13	8	33.0	36	15	12	3	0	6	- 1	33	4	0
	Everett	0	0	6.00	- 1	0	0	0	- 1	- 1	3.0	3	2	2	- 1	0	- 1	0	2	0	0
2013	Clinton	4	8	3.25	38	7	- 1	0	8	3	110.2	104	52	40	6	5	20	0	53	10	0
2014	High Desert	3	- 1	4.07	16	5	0	0	3	0	55.1	59	29	25	8	0	12	0	25	7	- 1
2015	Did not pitch	-	-	-	-	-	-	-	-	-	-	-	-	-	-	-	-	-	-	-	-
2016	Kansas City (Ind) 4	5	4.37	23	- 11	0	0	5	0	78. I	105	49	38	6	7	30	0	35	7	0
2017	Hartford	- 1	- 1	6.14	16	0	0	0	8	0	22.0	26	15	15	4	4	12	0	20	2	0
Indep	endent Totals	13	14	3.93	105	13	- 1	0	35	12	254.1	264	142	111	26	15	58	- 1	152	26	
Minor	League Totals	13	14	3.93	105	13	- 1	0	35	12	254.1	264	142	111	26	15	58	- 1	152	26	- 1

Horacek, Mitch

Left-Handed Pitcher

HT: 6-5 **WT:** 185 **Born:** Dec. 3, 1991 in Littleton, Colo.

B/T: L/L

Hometown: Littleton, Colo. School: Dartmouth

Obtained: Selected in the Minor League phase of the Rule 5 Draft, Dec. 14 2017.

2017: Made 32 relief appearances for High-A Frederick, his first season as a reliever ... was 2-2 with a 3.09 ERA (23.1 IP, 8 ER) over his final 14 appearances after the All-Star break ... pitched two or more innings in 14 of his appearances, three or more innings in five appearances ... 2016: Led Frederick in innings pitched, starts and complete games and finished second in strikeouts ... his career-high three complete games led the Carolina League and his 27 starts tied for the league-lead ... had seven starts in which he did not allow an earned run ... 2015: Spent the season with Frederick and led the Carolina League in starts and strikeouts ... also led all pitchers in the Orioles farm system in strikeouts ... tossed his first professional complete game shutout on April 15 vs. Lynchburg ... recorded double-digit strikeouts in two starts, May 6 vs. Winston Salem (11 strikeouts) ad May 22 at Lynchburg (10 strikeouts) ... 2014: Led the South Atlantic League with 151 strikeouts, the most by a Delmarva player since 2006 ... recorded 12 quality starts ... was 3-3 with a 1.60 ERA (33.2 IP, 6 ER) in six May starts and 4-6 with a 2.57 ERA (70.0 IP, 20 ER) in the first half ... 2013: In his first professional season, finished with the best WHIP (0.94) and the 10th-lowest ERA in the New York-Penn League ... PERSONAL: Selected by Baltimore in the ninth round of the 2013 First-Year Player Draft, but did not sign ... attended ThunderRidge High School in Highlands Ranch, Colo.

Year	Team	W	L	ERA	G	GS	CG	SHO	GF	sv	IP	н	R	ER	HR	НВ	ВВ	IBB	so	WP	вк
2013	Aberdeen	5	4	2.78	12	- 11	0	0	- 1	0	64.2	54	24	20	- 1	- 1	7	- 1	45	4	0
2014	Delmarva	6	10	3.80	24	24	0	0	0	0	137.1	139	73	58	8	5	35	0	151	14	- 1
	Frederick	0	- 1	7.50	- 1	- 1	0	0	0	0	6.0	7	5	5	0	- 1	3	0	3	- 1	0
2015	Frederick	7	17	4.90	28	28	- 1	- 1	0	0	154.1	156	95	84	22	7	52	0	146	15	0
2016	Frederick	5	11	4.59	27	27	3	- 1	0	0	133.1	172	83	68	13	6	45	2	110	13	0
2017	Frederick	5	3	3.88	32	0	0	0	7	0	53.1	58	26	23	8	2	24	3	68	4	0
Mino	· League Totals	28	46	4 23	124	91	4	2	Я	0	549 0	586	306	258	52	22	166	6	523	51	$\overline{}$

Humphreys, Reid

Right-Handed Pitcher

Born: Nov. 21, 1994 in Brandon, Miss.

B/T: R/R

Hometown: Brandon, Miss. School: Mississippi State

Obtained: Selected in the seventh round of the 2016 First-Year Player Draft.

2017: Recorded a team-high 13 saves for Low-A Asheville, tied for the fourth-most in the South Atlantic League ... limited opponents to a .194 batting average while striking out 47 with six walks, a 0.83 WHIP ... 2016: Made nine relief appearances for Rookie Level Grand Junction in his first professional season ... recorded his first win after pitching 1.2 scoreless, hitless innings Aug. 30 vs. Orem ... PERSONAL: Was a position player for Mississippi State until his senior season when he became the team's primary closer ... brother Tyler Moore plays in the Miami Marlins organization ... was named the 2013 Gatorade Player of the Year for Mississippi ... originally drafted in the 36th round of the 2013 First-Year Player Draft by the Washington Nationals out of Northwest Rankin High School.

Year	Team	W	L	ERA	G	GS	CG	SHO	GF	SV	IP	Н	R	ER	HR	HB	ВВ	IBB	SO	WP	BK
2016	Grand Junction	- 1	0	3.48	9	0	0	0	2	0	10.1	-11	6	4	0	2	5	0	9	- 1	0
2017	Asheville	- 1	3	2.56	43	0	0	0	31	13	45.2	32	14	13	3	2	6	0	47	2	0
Minor	League Totals	2	3	2.73	52	0	0	0	33	13	56.0	43	20	17	3	4	- 11	0	56	3	0

Jean, Luis Infielder **WT:** 150 HT: 6-1 **B/T:** R/R

Born: Aug. 17, 1994 in San Pedro de Macoris, D.R.

Obtained: Signed as a non-drafted international free agent, Sept. 21, 2011.

Hometown: San Pedro de Macoris, D.R. School: N/A

2017: Appeared in 61 games with Double-A Hartford ... batted .302 (13-for-43) in May, his only month above .250 ... 2016: Spent the season with High-A Modesto, splitting time between shortstop, second base and third base ... 2015: Started 47 games at shortstop, 24 games at second base and 14 games at third base for Low-A Asheville ... 27 stolen bases were third-most on the club ... 2014: Played the full season with Rookie Level Grand Junction, his first professional season in the United States ... started 31 games at shortstop and six games at both second and third base ... struck out 19 times in 158 at-bats ... 2013: Spent his second professional season with the DSL Rockies ... had more walks (14) than strikeouts (12) for the second consecutive year ... 2012: In his first professional season, was one of five DSL Rockies regulars to hit over .300 (49-for-162) ... played 22 games at third base.

Year	Team	AVG	G	AB	R	H	2B	3B	HR	RBI	SAC	SF	HBP	BB	IBB	so	SB	CS	GIDP	OBP	SLG
2012	DSL Rockies	.302	52	162	38	49	3	2	0	17	5	0	7	25	0	12	6	5	4	.418	.346
2013	DSL Rockies	.293	49	164	26	48	8	0	- 1	17	9	0	5	14	- 1	12	19	4	4	.366	.360
2014	Grand Junction	.285	44	158	22	45	5	4	- 1	25	3	3	2	10	0	19	13	8	2	.329	.386
2015	Asheville	.267	89	303	32	81	12	2	0	31	19	6	4	25	0	45	27	-11	3	.325	.320
2016	Modesto	.235	82	268	32	63	10	- 1	0	24	13	0	5	20	0	37	17	9	9	.300	.280
2017	Hartford.	213	61	136	13	29	3	- 1	0	- 11	2	- 1	- 1	6	- 1	20	6	3	3	.250	.250
Minor	· League Totals	.264	377	1191	163	315	41	10	2	125	51	10	24	100	2	145	88	40	25	.331	.321

<u>Jensen, Chris</u>

Right-Handed Pitcher

Hometown: Gilbert, Ari. HT: 6-4 **B/T:** R/R Born: Sept. 30, 1990 in Gilbert, Ari. School: San Diego

Obtained: Signed as a Minor League free agent, Dec. 1, 2017.

2017: Went 5-1 with a 5.95 ERA (84.2 IP, 56 ER) in 30 appearances, seven starts, with Triple-A Nashville ... also made two relief appearances with High-A Stockton ... was I-I with a 6.49 ERA (34.2 IP, 25 ER) in seven starts, 4-0 with a 5.58 ERA (50.0 IP, 31 ER) in 23 relief appearances with Nashville ... 2016: Split the season between Double-A Midland and Triple-A Nashville, going a combined 9-10 with a 4.58 ERA (147.1 IP, 75 ER) in 26 starts and one relief appearance ... ranked fifth among A's Minor League players with nine wins and 10th with 103 strikeouts ... 2015: Spent the season with Double-A Midland where he set career high a career high in innings pitched ... finished second among A's Minor Leaguers in innings pitched and tied for fifth in wins ... 2014: Was named a Texas League Post-Season All-Star after finishing sixth in the league in ERA ... finished second in the A's system in ERA and wins, third in innings pitched and ninth in strikeouts ... 2013: Started 28 games for High-A Modesto in the Rockies system and set a career high with 136 strikeouts ... was named a California League Mid-Season All-Star ... ranked fifth in the league in strikeouts ... on Dec. 10, was traded by Colorado along with LHP Drew Pomeranz to Oakland in exchange for LHP Brett Anderson ... 2012: Made 25 starts for Low-A Asheville ... his 12 wins tied for fourth in the South Atlantic League and ranked third among Rockies farmhands ... 2011: In his first professional season, went 2-1 with a 2.65 ERA (37.1 IP, 11 ER) across eight starts with Short-Season Tri-City ... PERSONAL: Originally selected by Colorado in the sixth round of the 2011 First-Year Player Draft.

Year	Team	W	L	ERA	G	GS	CG	SHO	GF	SV	IP	Н	R	ER	HR	HB	BB	IBB	SO	WP	BK
2011	Tri-City	2	- 1	2.65	8	8	0	0	0	0	37.1	27	15	- 11	- 1	0	10	0	28	4	0
2012	Asheville	12	3	4.28	25	25	0	0	0	0	145.0	148	81	69	14	7	50	0	95	10	0
2013	Modesto	5	8	4.55	28	28	0	0	0	0	152.1	161	86	77	15	5	39	0	136	5	0
2014	Midland	12	8	3.14	26	26	0	0	0	0	160.1	147	65	56	3	13	62	0	94	10	0
2015	Midland	9	10	4.87	28	28	0	0	0	0	166.1	183	100	90	18	7	63	0	91	10	0
2016	Nashville	2	6	4.53	- 11	10	0	0	0	0	59.2	59	36	30	8	4	22	- 1	31	6	- 1
	Midland	7	4	4.62	16	16	0	0	0	0	87.2	82	52	45	- 11	8	23	0	72	4	0
2017	Stockton	0	0	1.69	2	0	0	0	2	- 1	5.1	- 1	- 1	- 1	- 1	0	0	0	6	0	0
	Nashville	5	- 1	5.95	30	7	0	0	4	- 1	84.2	102	59	56	8	4	29	0	56	- 1	0
Minor	League Totals	54	41	4.36	174	148	0	0	6	2	898.2	910	495	435	79	48	298	- 1	609	50	-



ipping, Daniel
T: 6-2
WT: 232
B/T: R/R
Hometown: Canto

Born: April 10, 1996 in Canton, Mich.

Mich

Hometown: Canton, Mich. School: Central Michigan

Obtained: Selected in the 22nd round of the 2017 First-Year Player Draft.

2017: Was named a Northwest League Mid-Season All-Star in his first professional with Short-Season Boise ... finished third in the league with 11 home runs, nine of which came in the first half of the season ... hit a home run in four consecutive games June 28-July 2.

Year	Team	AVG	G	AB	R	н	2B	3B	HR	RBI	SAC	SF	HBP	ВВ	IBB	so	SB	CS	GIDP	OBP	SLG
2017	Boise	.233	51	193	33	45	4	2	- 11	31	0	- 1	6	21	- 1	65	5	- 1	3	.326	.446
Minor	League Totals	.233	51	193	33	45	4	2	- 11	31	0	- 1	6	21	- 1	65	5	- 1	3	.326	.446

 Johnson, Ben
 Outfielder

 HT: 6-0
 WT: 185
 B/T: R/R
 Hometown: Austin, Texas

Born: May 4, 1994 in Austin, Texas

School: Texas

Obtained: Signed as a Minor League contract, April 13, 2017.

2017: Signed by the Rockies to a Minor League contract on April 13 after he was released by Kansas City on March 28 ... appeared in 38 games for Low-A Asheville, 20 as the starting left fielder and 16 as the starting center fielder ... 2016: Played in 112 games with Low-A Lexington in the Royals organization, the second-most games played on the club ... led Lexington with 27 doubles ... 2015: Tied for third in the Appalachian League with six triples in his first season ... ranked in the top 20 in the league in both total bases (90) and slugging percentage ... PERSONAL: Originally selected by Kansas City in the 11th round of the 2015 First-Year Player Draft ... also selected by Atlanta in the 34th round of the 2012 First-Year Player draft out of Westwood High School, but did not sign.

Year	Team	AVG	G	AB	R	н	2B	3B	HR	RBI	SAC	SF	HBP	BB	IBB	SO	SB	CS	GIDP	OBP	SLG
2015	Burlington	.282	53	188	22	53	9	5	6	28	0	2	7	17	0	36	- 1	2	2	.360	.479
2016	Lexington	.213	112	381	49	81	27	2	6	45	2	2	6	36	0	162	7	6	- 1	.289	.341
2017	Asheville	.190	38	126	12	24	2	0	2	7	3	0	4	8	0	55	- 11	- 1	0	.261	.254
Minor	League Totals	.227	203	695	83	158	38	7	14	80	5	4	17	61	0	253	19	9	3	.304	.363

<u>Johnson, D.J.</u>

Right-Handed Pitcher

HT: 6-4 **WT**: 235 **B/T**: L/R

Hometown: Portsmouth, Ohio

Born: Aug. 30, 1989 in Beaverton, Ore. **Obtained:** Signed as a Minor League free agent, Nov. 18, 2016.

School: Western Oregon

2017: Made 43 relief appearances for Double-A Hartford, the second-most on the club ... led the club with nine holds and finished second with four saves ... posted a 1.99 ERA (22.2 IP, 5 ER) in 15 appearances after the All-Star break ... 2016: Made 47 relief appearances for Double-A Arkansas in the Angels organization, the most appearances in the Texas League ... 2015: Spent a majority of the season with Double-A Chattanooga in the Twins organization ... 38 relief appearances were the most on the club ... 2014: Made 12 relief appearances for High-A Fort Myers ... 2013: Did not pitch ... 2012: Went a combined 4-7 with a 4.66 ERA (48.1 IP, 25 ER) between Low-A South Bend and High-A Visalia in the Diamondbacks organization ... 2011: Recorded 10 saves for Rookie Level Missoula, tied for the most saves in the Pioneer League ... 2010: Appeared in 14 games and registered two saves for the Gulf Coast League Rays in his first professional season ... PERSONAL: Originally signed by the Tampa Rays as a non-drafted free agent, June 24, 2010.

Year	Team	w	L_	ERA	G	GS	CG	SHO	GF	SV	IP	н	R	ER	HR	НВ	BB	IBB	SO	WP	BK
2010	GCL Rays	0	0	2.05	14	0	0	0	4	2	22.0	24	7	5	0	- 1	3	- 1	16	3	- 1
2011	Missoula	- 1	0	2.08	20	0	0	0	13	10	26.0	16	6	6	0	4	7	0	32	3	- 1
2012	South Bend	2	4	3.08	21	0	0	0	18	4	26.1	25	12	9	- 1	- 1	7	2	32	8	0
	Visalia	2	3	6.55	21	0	0	0	16	3	22.0	26	16	16	6	- 1	12	- 1	28	2	2
2013	Did not Pitch	-	-	-	-	-	-	-	-	-	-	-	-	-	-	-	-	-	-	-	-
2014	Fort Myers	2	0	2.84	12	0	0	0	6	0	12.2	14	6	4	0	- 1	4	0	12	- 1	0
2015	Fort Myers	- 1	0	0.00	7	0	0	0	5	3	10.0	4	0	0	0	0	2	0	12	- 1	0
	Chattanooga	- 1	2	4.86	38	0	0	0	19	4	50.0	54	29	27	2	4	26	0	41	3	0
2016	Arkansas	4	4	4.02	47	- 1	0	0	25	6	69.1	78	36	31	- 1	5	32	3	67	12	- 1
2017	Hartford	- 1	- 1	2.80	43	0	0	0	16	4	64.1	53	24	20	4	7	24	2	51	5	0
Minor	League Totals	14	14	3.51	223	- 1	0	0	122	36	302.2	294	136	118	14	24	117	9	291	37	4

Jones, Mylz

Infielder/Outfielder

HT: 6-1 **WT:** 185 **Born:** April 13, 1994 in Palmdale, Calif.

B/T: R/R

Hometown: Palmdale, Calif. School: Cal. State Bakersfield

Obtained: Selected in the 13th round of the 2015 First-Year Player Draft.

2017: Name a Mid-Season All-Star in the California League after batting .308 (70-for-227) with four home runs and 18 stolen bases in the first half ... started 80 games at third base and 32 games in left field ... hit walk-off home run on Aug. 13 vs. Lake Elsinore ... 2016: Transitioned to the outfield where he started 70 games in center field, 37 games in left field and four games in right field ... also saw time at third base and shortstop ... 28 stolen bases were second on the club ... 2015: Saw a majority of his starts at shortstop but also saw time in the outfield ... hit .337 (30-for-89) in the first half.

Year	Team	AVG	G	AB	R	Н	2B	3B	HR	RBI	SAC	SF	HBP	BB	IBB	SO	SB	CS	GIDP	OBP	SLG
2015	Grand Junction	.300	52	207	42	62	9	3	2	27	6	- 1	2	18	0	34	12	6	4	.360	.401
2016	Asheville	.270	124	511	64	138	22	5	8	49	10	3	6	22	- 1	106	28	14	2	.306	.380
2017	Lancaster	.297	115	445	65	132	23	4	9	63	8	3	2	23	0	86	34	16	7	.332	.427
Minor	League Totals	.285	291	1163	171	332	54	12	19	139	24	7	10	63	Т	226	74	36	13	.326	.402

Iones, Wesley

Born: Aug. 12, 1995 in Lithonia, Ga.

B/T: R/R

Hometown: Lithonia, Ga. School: Redan HS (Ga.)

Obtained: Selected in the 31st round of the 2013 First-Year Player Draft.

2017: Did not play ... 2016: Finished seventh in the Northwest League in batting average ... started 52 games at third base ... batted .343 (34-for-99) in 27 home games ... 2015: Started 23 games at second base in his third professional season ... hit his first career home run July II vs. Everett ... 2014: Played in 42 games for Rookie Level Grand Junction, mostly as a second baseman (31 games, 30 starts) ... had a strong second half of the season, hitting .307 (23-for-75) in 20 games ... 2013: Spent his first professional season with the Rookie Level Grand Junction Rockies.

Year	Team	AVG	G	AB	R	Н	2B	3B	HR	RBI	SAC	SF	HBP	BB	IBB	SO	SB	CS	GIDP	OBP	SLG
2013	Grand Junction	.182	23	77	8	14	2	0	0	4	0	0	2	3	0	20	3	2	- 1	.232	.208
2014	Grand Junction	.263	42	156	15	41	5	0	0	16	- 1	- 1	3	5	0	24	2	2	8	.297	.295
2015	Boise	.190	40	142	9	27	3	0	- 1	5	- 1	- 1	4	7	0	19	4	3	5	.247	.232
2016	Boise	.302	59	222	23	67	-11	- 1	- 1	30	0	3	2	19	0	36	2	3	8	.358	.374
2017	Did not play	-	-	-	-	-	-	-	-	-	-	-	-	-	-	-	-	-	-	-	-
Minor	League Totals	.250	164	597	55	149	21	- 1	2	55	2	5	- 11	34	0	99	- 11	10	22	.300	.598

Julio, Erick

Right-Handed Pitcher

Hometown: Cartagena, Colombia School: N/A

Born: Sept. 22, 1996 in Cartagena, Colombia

Obtained: Signed as a non-drafted international free agent, July 2, 2013

2017: Finished third in the South Atlantic League with 148.1 innings pitched ... his 106 strikeouts were tied for the most on the club ... 2016: Finished second in the Northwest League in innings pitched and second in WHIP (1.27) ... 2015: Did not pitch due to a shoulder injury ... 2014: Started 13 games for the DSL Rockies in his first professional season which tied for the team lead ... held all opposing hitters to a .211 batting average, .192 vs. lefties.

Year	Team	W	L	ERA	G	GS	CG	SHO	GF	SV	IP	Н	R	ER	HR	НВ	BB	IBB	so	WP	BK
2014	DSL Rockies	2	5	2.45	13	13	0	0	0	0	66.0	51	26	18	2	2	- 11	0	45	6	- 1
2015	Did not pitch	-	-	-	-	-	-	-	-	-	-	-	-	-	-	-	-	-	-	-	-
2016	DSL Rockies	0	- 1	5.00	2	2	0	0	0	0	9.0	10	5	5	0	0	2	0	6	4	0
	Boise	4	6	4.05	13	13	0	0	0	0	73.1	80	36	33	3	3	13	0	47	7	4
2017	Asheville	7	11	4.98	27	26	0	0	0	0	148.1	183	92	82	18	15	42	0	106	- 11	- 1
Mino	r League Totals	13	23	4.19	55	54	0	0	0	0	296.2	324	159	138	23	20	68	0	204	28	6

Justo, Salvadar

Right-Handed Pitcher

WT: 210 Born: Oct. 14, 1994 in Boca Chica, D.R. **B/T:** R/R

Hometown: Santo Domingo, D.R.

School: N/A

Obtained: Signed as a non-drafted international free agent, March 12, 2013.

2017: Went a combined 5-5 with a 5.81 ERA (48.0 IP, 31 ER) in a career-high 46 appearance between three stops ... 2016: His 2.14 ERA was the lowest among Asheville regulars while his 1.23 WHIP was the lowest among Asheville relievers ... 38 relief appearances were third on the club ... 2015: Appeared in 25 games out of the bullpen for Short-Season Boise, the second-most relief appearances on the club ... five holds were the second-most in the Northwest League ... 2014: Appeared in 16 games out of the bullpen for the DSL Rockies in his second professional season ... notched four saves in six opportunities ... 2013: Spent his first professional season with the Rockies' Dominican Summer League club ... did not allow a home run in 22.2 innings of work.

Year	Team	W	L	ERA	G	GS	CG	SHO	GF	SV	IP	н	R	ER	HR	HB	BB	IBB	SO	WP	BK
2013	DSL Rockies	0	2	4.37	18	0	0	0	7	0	22.2	20	14	- 11	0	- 1	17	0	18	8	0
2014	DSL Rockies	- 1	3	7.50	16	0	0	0	9	4	12.0	13	- 11	10	- 1	5	9	- 1	13	4	0
2015	Boise	2	0	3.22	25	0	0	0	- 1	0	22.1	21	13	8	- 1	- 1	15	0	13	5	0
2016	Asheville	3	- 1	2.14	38	0	0	0	10	2	46.1	36	14	- 11	3	2	21	0	34	- 1	0
2017	Lancaster	2	4	9.89	25	0	0	0	13	3	23.2	28	27	26	6	3	20	0	14	6	0
	Boise	2	0	1.08	5	0	0	0	0	0	8.1	6	3	- 1	0	0	3	0	7	0	0
	Asheville	- 1	- 1	2.25	16	0	0	0	7	0	16.0	18	4	4	0	2	8	0	18	3	0
Mino	r League Totale	- 11	11	4 22	143	0	0	0	47	0	1511	142	04	71	- 11	14	02		117	27	_



Keller, Jon

Right-Handed Pitcher

Born: Aug. 8, 1992 in Cedar Rapids, Iowa

B/T: R/R

Hometown: Cedar Rapids, Iowa School: Tampa

Obtained: Acquired as the player to be named later in a trade with Baltimore, Sept. 7, 2017.

2017: Went a combined 2-2 with a 5.80 ERA (35.2 IP, 23 ER) in 24 appearances between three levels in the Baltimore organization ... 2016: Pitched in a combined 31 games, including seven starts, between High-A Frederick and Double-A Bowie ... his seven starts with Frederick his first starts since 2013, his first season as a professional ... 2015: Made a career-high 37 relief appearances, 30 with High-A Frederick ... made two appearances for Peoria in the Arizona Fall League, posting a 3.00 ERA (3.0 IP, I ER) ... 2014: Named a MiLB.com Organization All-Star after going a combined 3-0 with a 2.07 ERA (61.0 IP, 14 ER) in 26 appearances, 24 with Low-A Delmarva ... his 10.48 strikeout per nine inning ratio ranked fifth in the South Atlantic League192 batting average against ranked fourth in the SAL ... 2013: Started all but one of his six games with the GCL Orioles ... earned a win in one appearance with Short-Season Aberdeen ... PERSONAL: Originally selected by Baltimore in the 22nd round of the 2013 First-Year Player Draft ... also selected by Seattle in the 11th round of the 2010 First-Year Player Draft, but did not sign.

Year	Team	W	L	ERA	G	GS	CG	SHO	GF	SV	IP	Н	R	ER	HR	HB	BB	IBB	SO	WP	BK
2013	GCL Orioles	- 1	2	4.11	6	5	0	0	0	0	15.1	17	9	7	0	- 1	2	0	18	0	0
	Aberdeen	- 1	0	3.00	- 1	0	0	0	0	0	3.0	- 1	- 1	- 1	0	0	- 1	0	2	- 1	0
2014	Delmarva	3	0	1.59	24	0	0	0	- 11	5	56.2	39	- 11	10	- 1	2	14	0	66	4	0
	Frederick	0	0	8.31	2	0	0	0	0	0	4.1	8	5	4	0	0	7	0	5	0	0
2015	Frederick	3	4	3.82	30	0	0	0	13	4	63.2	65	32	27	- 1	7	27	0	50	10	- 1
	Bowie	0	0	3.55	7	0	0	0	- 1	0	12.2	6	5	5	0	- 1	8	0	8	5	0
2016	Bowie	0	3	6.69	24	0	0	0	6	- 1	36.1	38	27	27	4	3	32	0	31	4	0
	Frederick	0	3	2.93	7	7	0	0	0	0	27.2	15	15	9	- 1	2	24	0	27	8	0
2017	Bowie	0	- 1	22.50	5	0	0	0	- 1	0	4.0	8	10	10	- 1	- 1	- 11	0	2	- 1	0
	Aberdeen	2	0	0.55	10	0	0	0	5	- 1	16.1	5	- 1	- 1	0	0	4	0	17	2	0
	Frederick	0	-1	7.04	9	0	0	0	3	- 1	15.1	22	16	12	0	2	9	- 1	9	- 1	0
Minor	League Totals	10	14	3.98	125	12	0	0	40	12	255.1	224	132	113	8	19	139	ı	235	36	$\overline{}$

Kennedy, Nick

Left-Handed Pitcher

HT: 6-1 WT: 200 Born: June 20, 1996 in Tampa, Fla.

B/T: R/L

Hometown: Tampa, Fla.

School: Texas

Obtained: Selected in the fifth round of the 2017 First-Year Player Draft.

Obtained: Selected in the ninth round of the 2015 First-Year Player Draft.

2017: Made nine starts for Short-Season Boise in his first professional season ... his 3.68 ERA was the lowest among Boise starters with five or more starts ... struck out a season-high eight batters in 4.2 innings July 24 at Everett ... PERSONAL: His father, Dave, is a strength and conditioning coach for the Tampa Bay Buccaneers.

Year	Team	W	L	ERA	G	GS	CG S	но	GF	SV	IP	Н	R	ER	HR	HB	BB	IBB	SO	WP	BK
2017	Boise	2	3	3.68	9	9	0	0	0	0	36.2	44	19	15	2	0	10	0	31	3	- 1
Mino	r League Totals	2	3	3.68	9	9	0	0	0	0	36.2	44	19	15	2	0	10	0	31	3	$\overline{}$

Killian, Trey

his first career start

Right-Handed Pitcher

HT: 6-3 Born: March 24, 1994 in Norfork, Ark.

WT: 185 B/T: R/R Hometown: Norfork, Ark. School: Arkansas

2017: Made 28 starts for High-A Lancaster, the most starts in the California League ... his II wins tied for the second-most in the league while his 130 strikeouts ranks sixth in the league ... named CAL Pitcher of the Week July 24-30 after going 2-0 without allowing a run in consecutive starts with one walk and 14 strikeouts ... 2016: Finished second in the South Atlantic League in wins, fourth in innings pitched and fourth in strikeouts ... went 7-3 with a 2.92 ERA (74.0 IP, 24 ER) in 13 second-half starts ... 2015: Made nine starts for Rookie Level Grand Junction in his first professional season ... pitched five shutout innings vs. Idaho Falls in

FRΔ GS CG SHO GE sv ΙP HR IRR SO WP ВK Year Team G н R FR HR **BB** Grand Junction 2015 9.09 9 0 0 0 0 33.2 55 38 34 10 11 0 22 0 0 2016 Asheville 12 6 3.87 26 26 ٥ Λ Λ Λ 146.1 144 69 63 14 3 36 Λ 136 g Λ 2017 Lancaster П 9 6.34 28 28 0 0 0 0 153.1 191 116 108 27 46 0 130 9 0 Minor League Totals 24 19 63 63 0 0 0 333.3 390 223 205 51 11 93 0 288 17 0

Lambright, Brandon

Right-Handed Pitcher

HT: 6-3 WT: 205 B/T: L/R

Hometown: Friday Harbor, Wash. School: Abilene Christian

Born: Aug. 26, 1994 in Friday Harbor, Wash.

Obtained: Selected in the 27th round of the 2017 First-Year Player Draft.

2017: Made 17 relief appearances for Rookie Level Grand Junction in his first professional season.

Year	Team	W	L	ERA	G	GS	CG S	SHO	GF	SV	IP	Н	R	ER	HR	НВ	ВВ	IBB	SO	WP	BK
2017	Grand Junction	- 1	2	8.86	17	0	0	0	3	0	21.1	25	22	21	3	5	21	0	21	- 1	0
Mino	r League Totals	- 1	2	8.86	17	0	0	0	3	0	21.1	25	22	21	3	5	21	0	21	- 1	0

Lawrence, Justin

Right-Handed Pitcher

Born: Nov. 25, 1994 in Tampa, Fla.

Hometown: Jacksonville, Fla. School: Daytona State

Obtained: Selected in the 12th round of the 2015 First-Year Player Draft.

2017: Recorded six saves in 16 appearances in April and May before missing the remainder of the season ... scored upon three times in 16 appearances ... 2016: Recorded eight saves with Short-Season Boise, tied for second-most in the Northwest League behind teammate Julian Fernandez ... 23 relief appearances were tied for the most on the club ... 2015: Appeared in 16 games for Short-Season Boise before being assigned to Rookie Level Grand Junction, Aug. 23 ... tallied four holds for Boise, tied for the second-most on the club.

Year	Team	W	L	ERA	G	GS	CG :	SHO	GF	SV	IP	Н	R	ER	HR	HB	BB	IBB	SO	WP	BK
2015	Boise	0	3	8.05	16	0	0	0	2	0	19.0	21	22	17	3	2	15	0	15	0	0
	Grand Junction	0	0	9.53	6	0	0	0	2	0	5.2	10	6	6	- 1	0	- 1	0	3	2	0
2016	Asheville	2	5	7.18	26	0	0	0	8	0	36.1	48	32	29	4	4	14	0	23	3	- 1
	Boise	2	- 1	2.20	23	0	0	0	17	8	28.2	27	8	7	0	- 1	6	0	40	4	- 1
2017	Asheville	0	2	1.65	16	0	0	0	-11	6	16.1	10	4	3	- 1	- 1	4	0	20	3	0
Minor	r League Totals	4	П	5.26	87	0	0	0	40	14	106.0	116	72	62	9	8	49	9	101	12	$\overline{}$

Lepore, Jesse

Right-Handed Pitcher

WT: 210 Born: June 15, 1996 in Beverly Hills, Fla. B/T: R/R

Hometown: Beverly Hills, Fla.

School: Miami

Obtained: Selected in the 24th round of the 2017 First-Year Player Draft.

2017: Made 17 relief appearances for Short-Season Boise in his first professional season ... was 1-0 with a 1.17 ERA (15.1 IP, 2 ER) in seven appearances in August.

Year	Team	W	L	ERA	G	GS	CG S	OH	GF	SV	IP	н	R	ER	HR	HB	BB	IBB	SO	WP	BK
2017	Boise	2	0	6.75	17	0	0	0	2	0	25.1	23	19	19	3	0	12	0	22	3	2
Mino	r League Totals	2	0	6.75	17	0	0	0	2	0	25.1	23	19	19	3	0	12	0	22	3	2

Linkous, Steven

B/T: 1/R

Outfielder

Born: Sept. 28, 1994 in Wilmington, N.C.

Hometown: Leeland, N.C. School: UNC Wilmington

Obtained: Selected in the 22nd round of the 2016 First-Year Player Draft.

2017: Named a Northwest League Mid-Season and Post-Season All-Star in his second consecutive season at Short-Season Boise ... finished first in the league in on-base percentage and stolen bases, second in runs and sixth in batting average ... 2016: Started 36 games in left field and 16 games in center field for Rookie Level Grand Junction in his first professional season ... his 30 stolen bases were second in the Northwest League behind teammate Garrett Hampson.

Year	Team	AVG	G	AB	R	Н	2B	3B	HR	RBI	SAC	SF	HBP	BB	IBB	so	SB	CS	GIDP	OBP	SLG
2016	Boise	.253	56	225	39	57	5	3	2	23	0	2	- 1	37	0	60	30	7	3	.358	.329
2017	Boise	.308	63	250	50	77	5	- 1	- 1	24	4	2	5	39	2	54	37	16	3	.409	.348
Minor	League Totals	.282	119	475	89	134	10	4	3	47	4	4	6	76	2	114	67	23	6	.385	.339

Longwith, Logan

Right-Handed Pitcher

HT: 6-3

WT: 170

B/T: R/R

Hometown: East Ridge, Tenn. School: Tennessee Wesleyan

Born: March 30, 1994 in East Ridge, Tenn. Obtained: Signed as a Minor League free agent, June 6, 2017.

2017: In his first season in the Rockies, made a combined II starts and three relief appearances between Rookie Level Grand Junction and Low-A Asheville ... made 10 starts with Grand Junction, the first professional starts of his career ... allowed no earned runs in three of his four appearances with Asheville ... 2016: Spent a majority of his season with Low-A West Michigan, while also making one appearance with High-A Lakeland and four appearances with Short-Season Connecticut ... his combined 24 appearances were a career-high ... 2015: Pitched 17 games between the GCL Tigers, Short-Season Connecticut and High-A Lakeland and went 3-1 with five saves and a 2.79 ERA (29.0 IP, 9 ER) and 29 strikeouts ... ranked second among GCL relievers with 0.35 walks allowed per nine innings ... PERSONAL: Originally selected by Detroit in the 20th round of the 2015 First-Year Player Draft.

Year	Team	W	L	ERA	G	GS	CG	SHO	GF	SV	IP	н	R	ER	HR	HB	BB	IBB	SO	WP	BK
2015	GCL Tigers	2	-1	2.42	15	0	0	0	- 11	5	26.0	22	8	7	- 1	- 1	- 1	0	24	- 1	0
	Connecticut	- 1	0	0.00	- 1	0	0	0	- 1	0	1.0	0	0	0	0	0	0	0	3	0	0
	Lakeland	0	0	9.00	- 1	0	0	0	- 1	0	2.0	4	2	2	0	0	0	0	2	0	0
2016	Lakeland	0	0	3.38	- 1	0	0	0	0	0	2.2	- 1	- 1	- 1	0	0	- 1	0	- 1	0	0
	West Michigan	0	3	5.01	19	0	0	0	7	0	41.1	47	27	23	7	2	7	0	32	- 1	0
	Connecticut	0	0	5.06	4	0	0	0	0	0	5.1	5	3	3	0	0	2	0	4	2	0
2017	Grand Junction	2	3	6.56	10	10	0	0	0	0	46.2	64	40	34	12	5	- 11	0	28	5	0
	Asheville	2	0	0.98	4	- 1	0	0	0	0	18.1	22	10	2	- 1	2	4	0	13	- 1	0
Minor	League Totals	7	7	4.52	55	- 11	0	0	20	5	143.1	165	91	72	21	10	26	0	107	10	0

Lopez, Jan Carlos

Right-Handed Pitcher

Born: April 24, 1996 in Puerto Plata, D.R.

T: 185 B/7

Hometown: Puerto Plata, D.R. School: N/A

Obtained: Signed as a non-drafted international free agent, Feb. 19, 2014.

2017: Pitched in 20 games for Rookie Level Grand Junction for the second consecutive season ... recorded his second career save in his first appearance of the season, a two-inning save ... 2016: Recorded six holds for Rookie Level Grand Junction, tied for the most in the Pioneer League ... 2015: Made 21 appearances, two starts, for the DSL Rockies, the second-most appearances on the club ... 2014: Appeared in nine games as a reliever for the DSL Rockies ... notched one save in his lone opportunity.

Year	Team	W	L	ERA	G	GS	CG	SHO	GF	SV	IP	Н	R	ER	HR	HB	BB	IBB	SO	WP	BK
2014	DSL Rockies	0	0	7.04	9	0	0	0	4	- 1	7.2	9	7	6	0	- 1	6	0	9	13	0
2015	DSL Rockies	2	5	4.85	21	2	0	0	7	0	42.2	49	33	23	0	10	16	- 1	36	7	0
2016	Grand Junction	0	0	6.31	20	0	0	0	3	0	25.2	35	21	18	3	3	17	0	22	- 11	0
2017	Grand Junction	0	0	8.67	20	0	0	0	8	- 1	27.0	43	31	26	6	4	16	0	23	6	- 1
Minor	League Totals	2	5	6.38	70	2	0	0	22	2	103.0	136	92	73	9	18	55	- 1	90	37	- 1

Magliaro, Marc

Right-Handed Pitcher

HT: 5-11 **WT:** 175

Hometown: Toms River, N.J. School: Rowan University (N.J.)

Born: Feb. 17, 1990 in Monroe Township, N.J.

Tri-City in his first professional season.

Obtained: Signed as a non-drafted free agent, Jan. 23, 2013.
2017: Appeared in a career-high 41 games out of the bullpen for High-A Lancaster, the third-most on the club ... his 61.2 innings were the most on the club among relievers ... 13 holds led the California League ... 2016: Began the season with Short-Season Boise where he allowed one run in his first outing and none in his next 10 before finishing the season with High-A Modesto ... 2015: Did not pitch due to Tommy John surgery ... 2014: Made stops at three levels in his second professional season ... spent a majority of the season with Rookie Level Grand Junction where he made 19 relief appearances ... 2013: Pitched in 27 games for Short-Season

B/T: R/R

ERA GS CG SHO GF IBB Year Team w s۷ ΙP HR HB BB SO WP BK 30.0 Tri-City 3 90 n Asheville 6.00 3.0 Tri-City 16.20 n n -1 Grand Junction 28.1 Did not pitch Boise 0.71 12.2 Modesto 6.91 14.1 ı Lancaster 61.2 Minor League Totals 4.93 151.2

<u>Marcelino, Ramon</u>

<u>Outfielder</u>

HI: 6-1 **WI:** 1/5 **B/I:** 1 **Born:** Dec. 23, 1996 in La Romana, D.R.

Hometown: La Romana, D.R.

School: N/A

Obtained: Signed as a non-drafted international free agent, Nov. 18, 2013.

2017: Appeared in 61 games with Rookie Level Grand Junction, 42 as the starting right fielder ... led the Pioneer League in slugging percentage, tied for second in triples and home runs and finished fourth in OPS (1.011) ... batted .347 (41-for-118) with 13 home runs in 29 games in the second half ... 2016: Led the DSL Rockies in RBI for the third consecutive season ... seven home runs were second on the club and tied for fifth in the Dominican Summer League ... 2015: Led the DSL Rockies in RBI (35) and was second in doubles (17) for the second consecutive season ... hit .303 (23-for-76) with RISP ... 2014: Was the DSL Rockies' starting right fielder in his first professional season ... led the club in RBI (24) and tied for second on the team with 13 doubles.

Year	Team	AVG	G	AB	R	н	2B	3B	HR	RBI	SAC	SF	HBP	ВВ	IBB	so	SB	cs	GIDP	ОВР	SLG
2014	DSL Rockies	.235	59	226	23	53	13	3	- 1	24	0	4	9	14	- 1	46	8	8	- 1	.300	.332
2015	DSL Rockies	.290	54	214	30	62	17	0	- 1	35	- 1	5	8	-11	0	40	7	5	2	.340	.383
2016	DSL Rockies	.261	62	238	30	62	19	- 1	7	37	- 1	0	6	5	0	51	2	5	2	.293	.437
2017	Grand Junction	.318	61	242	45	77	13	6	19	55	- 1	- 1	5	9	0	62	- 1	4	3	.354	.657
Mino	· League Totals	.261	175	678	83	177	49	4	9	96	2	9	23	30		137	17	18	- 5	.311	385

Martinez, Alexander

Right-Handed Pitcher

Hometown: San Pedro de Macoris, D.R.

Born: Dec. 28, 1996 in San Pedro de Macoris, D.R.

School: N/A

Obtained: Signed as a non-drafted international free agent, June 5, 2015.

2017: Made 18 relief appearances for Rookie Level Grand Junction and logged a 3.41 ERA (29.0 IP, 11 ER), the second-lowest on the club ... tossed two or more innings in six outings ... 2016: His 22 saves and 34 relief appearances led the Dominican Summer League ... 22 saves were the most in the DSL since 2006 ... 2015: Appeared in 11 games out of the bullpen in his first professional season ... pitched two or more innings in four outings.

B/T: R/R

Year	Team	W	L	ERA	G	GS	CG S	SHO	GF	SV	IP	Н	R	ER	HR	НВ	BB	IBB	SO	WP	ВК
2015	DSL Rockies	- 1	-1	5.09	-11	0	0	0	- 1	0	17.2	27	12	10	- 1	0	3	0	18	6	0
2016	DSL Rockies	4	0	2.02	34	0	0	0	30	22	35.2	27	10	8	0	0	- 11	- 1	29	6	0
2017	Grand Junction	0	0	3.41	18	0	0	0	2	0	29.0	30	16	- 11	2	2	13	0	33	5	- 1
Minor	League Totals	5	Т	3.17	63	0	0	0	33	22	82.1	84	38	29	3	2	27	- 1	79	17	\top

Martinez, Jaiver

Right-Handed Pitcher

HT: 6-1 WT: 175 B/T: L/L Hometown: San Felipe, Ven. School: N/A School: N/A

Obtained: Signed as a non-drafted international free agent, Aug. 2, 2016

2017: Appeared in 26 games out of the bullpen for the DSL Rockies, tied for the most relief appearances on the club ... 2016: Signed for next year.

Year	Team	W	L	ERA	G	GS	CG	SHO	GF	SV	IP	н	R	ER	HR	НВ	ВВ	IBB	so	WP	вк
2017	DSL Rockies	3	2	3.44	26	0	0	0	13	5	34.0	27	15	13	0	0	17	- 1	29	9	- 1
Mino	r League Totals	3	2	3.44	26	0	0	0	13	5	34.0	27	15	13	0	0	17		29	9	\neg

<u> Martinez, Robert</u>

Right-Handed Pitcher

HT: 6-2 WT: 165

Hometown: Santo Domingo, D.R. School: N/A

Born: Nov. 27, 1999 in Santo Domingo, D.R.

Obtained: Signed as a non-drafted international free agent, May 26, 2017.

2017: Signed for next year.

McCarty, Aubrey

HT: 6-3

WT: 205

B/T: S/S

Hometown: Moultrie, Ga.

B/T: R/R

Born: Jan. 24, 1995 in Moultrie, Ga.

Hometown: Moultrie, Ga. School: Florida A&M

Obtained: Selected in the 26th round of the 2017 First-Year Player Draft.

2017: Appeared in 38 games with Short-Season Boise in his first professional season ... started 18 games in left field and six games in right field

Year	Team	AVG	G	AB	R	Н	2B	3B	HR	RBI	SAC	SF	HBP	BB	IBB	SO	SB	CS	GIDP	OBP	SLG
2017	Boise	.207	38	145	13	30	6	0	0	6	0	-1	2	12	0	40	2	2	2	.275	.248
Minor	League Totals	.207	38	145	13	30	6	0	0	6	0	- 1	2	12	0	40	2	2	2	.275	.248

McDowell, Kennard

<u>Infielder</u>

 HT: 6-3
 WT: 195
 B/T: R/R
 Hometown: Darlington, S.C.

 Born: Sept. 15, 1993 in Darlington, S.C.
 School: UNC Wilmington

Obtained: Signed as a non-drafted Minor League free agent, July 26, 2017.

2017: Started 23 games at shortstop for Rookie Level Grand Junction in his first season ... hit a home run in each of his last two games of the season.

Year	Team	AVG	G	AB	R	Н	2B	3B	HR	RBI	SAC	SF	HBP	BB	IBB	SO	SB	CS	GIDP	OBP	SLG
2017	Grand Junction	.315	25	89	18	28	7	- 1	3	12	0	- 1	0	-11	0	29	3	4	- 1	.386	.517
Mino	r League Totals	.315	25	89	18	28	7	T	3	12	0		0	- 11	0	29	3	4		.386	.517

B/T: R/R

McGough, Scott

Right-Handed Pitcher

HT: 5-11 WT: 190

Born: Oct. 31, 1989 in Monroeville, Pa.

Obtained: Signed as a Minor League free agent, Nov. 16, 2017.

Hometown: Las Vegas, Nev. School: Oregon

2017: Split time between Triple-Ä Norfolk and Double-A Bowie in the Baltimore organization, going a combined 3-4 with a 2.75 ERA (55.2 IP, 17 ER) across 40 appearances ... 2016: Began the season with Triple-A New Orleans in the Miami organization before being claimed off waivers by Baltimore on April 15 and assigned to Triple-A Norfolk ... in 43 combined appearances between three stops, pitched a career-high 75.2 innings with a 5.35 ERA ... 2015: Made his Major League debut with the Marlins on Aug. 20 against Philadelphia ... appeared in six games with Miami across two stints, allowing seven runs in 6.2 innings ... in 27 Minor League appearances across three levels, went 0-1 with a 1.93 ERA (37.1 IP, 8 ER) ... 2014: Did not pitch after undergoing Tommy John surgery in May ... 2013: Was selected as a Southern League Mid-Season All-star after going 4-0 with one save and a 2.17 ERA (45.2 IP, 11 ER) prior to the All-Star break with Double-A Jacksonville ... 2012: Began the season with High-A Rancho Cucamonga in the Dodgers organization ... acquired by Miami along with RHP Nathan Eovaldi from the Dodgers in exchange for LHP Randy Choate and INF Hanley Ramirez ... 2011: Made his professional debut with Rookie Level Ogden on June 22 and did not surrender an earned run in his first nine games with Low-A Great Lakes ... PERSONAL: Originally selected by Pittsburgh in the 46th round of the 2011 First-Year Player Draft, but did not sign and by Los Angeles-NL in the fifth round of the 2011 First-Year Player Draft.

Year	Team	W	L	ERA	G	GS	CG	SHO	GF	SV	IP	Н.	R	ER	HR	HB	BB	IBB	SO	WP	BK
2011	Ogden	- 1	- 1	4.76	6	0	0	0	5	2	5.2	8	4	3	0	0	0	0	8	- 1	0
	Great Lakes	0	4	2.21	20	0	0	0	19	8	20.1	18	6	5	- 1	- 1	6	- 1	25	2	- 1
2012	Rancho Cucamong	a 3	5	3.99	35	0	0	0	17	5	47.1	45	23	21	3	2	26	4	48	3	3
	Jupiter	2	- 1	3.24	15	0	0	0	9	- 1	16.2	19	7	6	0	0	4	- 1	8	0	- 1
2013	New Orleans	0	- 1	5.06	2	- 1	0	0	0	0	5.1	8	3	3	- 1	0	2	0	3	0	0
	Jacksonville	4	3	2.63	36	0	0	0	- 11	- 1	61.2	48	21	18	4	0	18	3	56	0	- 1
2014	Did not pitch	-	-	-	-	-	-	-	-	-	-	-	-	-	-	-	-	-	-	-	-
2015	Jupiter	0	0	0.00	4	0	0	0	- 1	0	7.0	4	0	0	0	0	- 1	0	6	0	0
	Jacksonville	0	0	2.70	10	0	0	0	4	0	13.1	14	5	4	- 1	0	6	0	4	- 1	- 1
	New Orleans	0	- 1	2.12	13	0	0	0	5	- 1	17.0	9	5	4	- 1	0	9	0	12	2	0
	MIAMI	0	0	9.45	6	0	0	0	3	0	6.2	12	7	7	0	0	4	0	4	0	0
2016	New Orleans	0	- 1	13.50	2	0	0	0	0	0	2.2	6	4	4	0	- 1	3	0	- 1	0	0
	Norfolk	2	3	4.72	26	2	0	0	7	0	47.2	50	27	25	5	2	19	0	36	2	- 1
	Bowie	2	2	5.68	15	- 1	0	0	0	0	25.1	37	16	16	3	2	4	0	21	- 1	0
2017	Norfolk	2	- 1	3.86	13	0	0	0	3	0	23.1	28	14	10	2	0	13	- 1	25	- 1	0
	Bowie	- 1	3	1.95	27	0	0	0	21	13	32.1	34	14	7	2	- 1	8	0	36	- 1	0
Minor	League Totals	17	26	3.48	224	4	0	0	102	31	325.2	328	149	126	23	9	119	10	289	14	8
Major	League Totals	0	0	9.45	6	0	0	0	3	0	6.2	12	7	7	0	0	4	0	4	0	0



McLaughlin, Matt

Born: Feb. 2, 1996 in Mountain View, Calif.

B/T: R/R

Hometown: Mountain View, Calif.

Obtained: Selected in the 12th round of the 2017 First-Year Player Draft.

School: Kansas

2017: Started 51 games at shortstop for Short-Season Boise in his first professional season ... ranked second in the Northwest League with a .402 on-base percentage.

Year	Team	AVG	G	AB	R	н	2B	3B	HR	RBI	SAC	SF	HBP	ВВ	IBB	so	SB	CS	GIDP	OBP	SLG
2017	Boise	.305	51	200	36	61	13	0	- 1	20	3	5	5	31	0	43	7	4	5	.402	.385
Minor	League Totals	.305	51	200	36	61	13	0	- 1	20	3	5	5	31	0	43	7	4	5	.402	.385

McMahan, Pearson

Right-Handed Pitcher

B/T: L/R

Hometown: Middleburg, Fla. School: St. Johns River State College

Born: July 1, 1996 in Middleburg, Fla.

Obtained: Selected in the fourth round of the 2017 First-Year Player Draft.

2017: Started six games for Short-Season Boise in his first professional season ... pitched a season-high 3.2 innings two times, including in his last start of the season ... PERSONAL: Previously selected by Pittsburgh in the 19th round of the 2016 First-Year Player Draft, but did not sign.

Year	Team	W	L	ERA	G	GS	CG	SHO	GF	SV	IP	Н	R	ER	HR	HB	BB	IBB	SO	WP	BK
2017	Boise	0	-1	4.67	6	6	0	0	0	0	17.1	20	12	9	2	- 1	5	0	8	0	0
Minor	League Totals	0	1	4.67	6	6	0	0	0	0	17.1	20	12	9	2	- 1	5	0	8	0	0

Medina, Javier

Right-Handed Pitcher

B/T: R/R

Hometown: Tucson, Ariz.

Born: Aug. 9, 1996 in Hermosillo, Mexico

School: Sahuaro HS (Ariz.)

Obtained: Selected in the third round of the 2015 First-Year Player Draft.

2017: Did not pitch ... 2016: Recorded five wins for Short-Season Boise, second-most on the club ... named a Northwest League Mid-Season All-Star ... 2015: Started nine games for Rookie Level Grand Junction in his first professional season ... did not allow a run in his first two starts ... pitched four or more innings six times and five innings twice.

Year	Team	W	L	ERA	G	GS	CG	SHO	GF	SV	IP	Н	R	ER	HR	HB	BB	IBB	so	WP	BK
2015	Grand Junction	- 1	3	6.82	9	9	0	0	0	0	34.1	51	30	26	7	- 1	10	0	30	0	0
2016	Boise	5	-1	5.72	9	9	0	0	0	0	39.1	49	26	25	2	2	17	0	35	5	- 1
2017	Did not pitch	-	-	-	-	-	-	-	-	-	-	-	-	-	-	-	-	-	-	-	-
Minor	League Totals	6	4	6.23	18	18	0	0	0	0	73.2	100	56	51	9	3	27	0	65	5	

Mejia, Alejandro

Left-Handed Pitcher

HT: 6-1 **WT:** 170 Born: July 2, 1998 in Santo Domingo, D.R. Hometown: Santo Domingo, D.R.

School: N/A

Obtained: Signed as a non-drafted international free agent, Sept. 6, 2016

2017: Went 4-0 with a 1.42 ERA (44.1 IP, 7 ER) in eight starts, five relief appearances, for the DSL Rockies in his first season ... tied for the team lead in wins and led all DSL Rockies starters in ERA ... was 3-0 with a 1.21 ERA (29.2 IP, 4 ER) in eight starts ... 2016: Signed for next year.

B/T: L/L

Year	Team	W	L	ERA	G	GS	CG S	СНО	GF	SV	IP	Н	R	ER	HR	HB	BB	IBB	SO	WP	BK
2017	DSL Rockies	4	0	1.42	13	8	0	0	0	0	44.1	36	12	7	- 1	6	20	0	36	4	- 1
Mino	r League Totals	4	0	1.42	13	8	0	0	0	0	44.1	36	12	7	- 1	6	20	0	36	4	T

Mejia, luan

Right-Handed Pitcher

WT: 180

B/T: R/R

Hometown: Santo Domingo, D.R.

School: N/A

Born: July 4, 2000 in Santo Domingo, D.R.

Obtained: Signed as a non-drafted international free agent, May 5, 2017.

2017: Made 15 relief appearances and one start with the DSL Rockies in his first professional season ... start came in his last appearance of the season, allowing one run in a season-high five innings pitched.

Year	Team	w	L	ERA	G	GS	CG	SHO	GF	sv	IP	н	R	ER	HR	НВ	ВВ	IBB	so	WP	вк
2017	DSL Rockies	3	-1	2.84	16	- 1	0	0	4	0	31.2	24	19	10	3	- 1	- 11	0	27	9	3
Mino	League Totals	3		2 84	16		Λ	0	4	Λ	312	24	10	10	3		- 11	0	27	0	- 3

Melendez, Manuel

Hometown: Carora, Ven Born: Jan. 10, 1997 in Barquisimeto, Ven.

Obtained: Signed as a non-drafted international free agent, Jan. 6, 2014.

2017: Was the starting center fielder for Low-A Asheville ... ranked third in the South Atlantic League with 78 runs scored, tied for fourth with 32 stolen bases and tied for seventh in the league with 130 hits ... was named the SAL Player of the Week May 29-June 4 after batting .484 with two home runs and seven RBI in seven games ... 2016: Appeared in 60 games for Rookie Level Grand Junction, the second-most games played on the club ... 24 stolen bases led the club and were tied for third-most in the Pioneer League ... 2015: Led the DSL Rockies in hits (71), triples (seven) and stolen bases (15) ... 2014: Was a starting outfielder for the DSL Rockies in his first professional season ... started 38 games in center field, 23 in left field ... his 18 walks were second-most on the club.

Year	Team	AVG	G	AB	R	н	2B	3B	HR	RBI	SAC	SF	HBP	ВВ	IBB	so	SB	cs	GIDP	ОВР	SLG
2014	DSL Rockies	.227	64	233	25	53	9	2	- 1	16	5	2	5	18	0	33	-11	7	2	.295	.296
2015	DSL Rockies	.267	65	266	37	71	12	7	- 1	31	4	2	9	23	3	32	15	13	4	.343	.376
2016	Grand Junction	.294	60	265	53	78	10	3	7	33	4	2	7	-11	0	42	24	6	5	.337	.434
2017	Asheville	.266	115	488	78	130	21	4	- 11	59	7	2	8	10	0	84	32	-11	3	.291	.393
Minor	League Totals	.265	304	1252	193	332	52	16	20	139	20	8	29	62	3	191	82	37	14	.313	.380

Mendoza, Shael WT: 165

Infielder

Born: Oct. 15, 1996 in San Pedro de Macoris, D.R.

Hometown: San Pedro de Macoris, D.R. School: Texas A&M

Obtained: Signed as a non-drafted international free agent, Feb. 27, 2016.

2017: In his first season with Rookie Level Grand Junction, was named a Mid-Season and Post-Season All-Star in the Pioneer League ... finished second in the league in batting average and stolen bases and third in hits ... recorded back-to-back five hit games June 20-22 vs. Idaho Falls ... named Pioneer League Player of the Week July 10-16 after batting .407 with four doubles in six games ... 2016: Recorded 25 stolen bases in his first professional season, the most on the club and tied for the seventh-most in the DSL.

Year	Team	AVG	G	AB	R	н	2B	3B	HR	RBI	SAC	SF	HBP	ВВ	IBB	SO	SB	CS	GIDP	OBP	SLG
2016	DSL Rockies	.272	58	224	30	61	4	4	- 1	19	2	3	2	8	0	36	25	10	3	.300	.339
2017	Grand Junction	.364	55	231	54	84	13	4	5	35	4	3	- 1	20	0	38	25	9	- 1	.412	.519
Minor	League Totals	.319	113	455	84	145	17	8	6	54	6	6	3	28	0	74	50	19	4	358	.431

Metzler, Ryan

Infielder

Born: March 20, 1993 in Glen Burnie, Md.

B/T: R/R

Hometown: Bowling Green, Ky.

School: South Carolina, Aiken

Obtained: Signed as a Minor League free agent, April 10, 2017.

2017: Appeared in a career-high 63 combined games between Short-Season Boise, Low-A Asheville and Double-A Hartford in his first season with the Rockies, batting .261 (55-for-211) with a career high three home runs ... 2016: Spent a majority of the season with Low-A Lansing in the Toronto organization, starting 38 games at shortstop ... 2015: In his second season with Short-Season Vancouver, hit a career-high .283 (45-for-159) ... 2014: In his first professional season, started 20 games at third base and 13 games at second base ... PERSONAL: Originally drafted by Toronto in the ninth round of the 2014 First-Year Player Draft.

Year	Team	AVG	G	AB	R	Н	2B	3B	HR	RBI	SAC	SF	HBP	ВВ	IBB	SO	SB	CS	GIDP	OBP	SLG
2014	Vancouver	.239	35	113	14	27	3	0	0	9	0	- 1	2	18	0	27	2	2	0	.351	.265
2015	Vancouver	.283	46	159	29	45	7	0	2	14	- 1	0	2	12	0	24	5	3	3	.341	.365
2016	Dunedin	.182	3	- 11	- 1	2	0	0	0	0	0	0	0	2	0	3	0	0	- 1	.308	.182
	Lansing	.163	58	184	17	30	7	3	- 1	16	2	2	4	20	0	78	10	2	0	.257	.250
2017	Boise	.286	33	119	19	34	4	- 1	3	15	- 1	- 1	0	12	0	29	5	3	3	.348	.412
	Asheville	.208	13	48	5	10	0	- 1	0	- 1	0	0	- 1	3	0	9	- 1	0	- 1	.269	.250
	Hartford	.250	17	44	6	- 11	- 1	0	0	6	0	- 1	0	3	0	15	- 1	2	- 1	.292	.273
Minor	League Totals	.235	205	678	91	159	22	5	6	61	4	5	9	70	0	185	24	12	9	.312	.308

Mezquita, Jonatan

Infielder

Hometown: Santiago, D.R. Born: Jan. 11, 1999 in Santiago, D.R.

School: N/A

Obtained: Signed as a non-drafted international free agent, May 4, 2016.

2017: Appeared in 20 games for the DSL Rockies, 16 as the starting third baseman ... hit both of his home runs in his first two games of the season ... 2016: Started 26 games at third base for the DSL Rockies in his first professional season.

Year	Team	AVG	G	AB	R	н	2B	3B	HR	RBI	SAC	SF	HBP	BB	IBB	SO	SB	CS	GIDP	OBP	SLG
2016	DSL Rockies	.217	32	115	-11	25	10	- 1	- 1	7	0	- 1	- 1	4	0	40	2	- 1	3	.248	.348
2017	DSL Rockies	.152	20	66	9	10	2	0	2	6	- 1	0	5	5	0	20	- 1	- 1	- 1	.263	.273
Minor	League Totals	.193	52	181	20	35	12	- 1	3	13	ı	- 1	6	9	0	60	3	2	4	.254	.320

Moberg, Jeff Infielder HT: 5-9 WT: 170 B/T: R/R Hometown: Murrieta, Calif.

Born: July 18, 1994 in Murrieta, Calif.

School: Tennessee

Obtained: Selected in the 30th round of the 2017 First-Year Player Draft.

2017: Played in 43 games with Rookie Level Grand Junction in his first season ... hit 10 home runs, seven in his last 12 games of the season ... named the Pioneer League Player of the Week, Aug. 28-Sept. 4 after hitting .333 with five home runs and nine RBI in eight games.

Year	Team	AVG	G	AB	R	Н.	2B	3B	HR	RBI	SAC	SF	HBP	BB	IBB	SO	SB	CS	GIDP	OBP S	SLG
2017	Grand Junction	.199	43	141	24	28	4	- 1	10	24	- 1	2	3	19	0	52	- 1	3	4	.303	.454
Minor	League Totals	.199	43	141	24	28	4		10	24		2	3	19	0	52		3	4	.303 .	.454



Montano, Daniel

B/T: L/R

Hometown: Maracay, Ven. School: N/A

Born: March 31, 1999 in Maracay, Ven.

Obtained: Signed as a non-drafted international free agent, July 2, 2015.

2017: Named a Baseball America DSL All-Star in his second season with the DSL Rockies ... led the club in RBI and tied for the lead in doubles ... 2016: Recorded nine home runs in his first professional season, tied for the second-most in the Dominican Summer League ... 2015: Signed for next season.

Year	Team	AVG	G	AB	R	Н	2B	3B	HR	RBI	SAC	SF	HBP	ВВ	IBB	SO	SB	CS	GIDP	OBP	SLG
2016	DSL Rockies	.228	65	241	41	55	17	2	9	32	0	3	5	31	0	65	8	3	- 1	.325	.427
2017	DSL Rockies	.270	52	189	32	51	14	3	3	39	3	0	- 1	24	3	39	9	7	- 1	.355	.423
Mino	r League Totals	.247	117	430	73	106	31	5	12	71	3	3	6	55	3	104	17	10	2	.338	.426

Moore, Austin

Right-Handed Pitcher

Hometown: Tucson, Ariz. School: West Texas A&M

Born: June 21, 1994 in Tucson, Ariz.

Obtained: Selected in the 26th round of the 2016 First-Year Player Draft.

2017: Made 24 combined relief appearances between Short-Season Boise and Low-A Asheville, going 0-1 with a 4.95 ERA (36.1 IP, 20 ER) ... 2016: Made 14 relief appearances, including six appearances of more than one inning, in his first professional season.

Year	Team	w	L	ERA	G	GS	CG	SHO	GF	sv	IP	н	R	ER	HR	НВ	ВВ	IBB	so	WP	вк
2016	Boise	0	0	6.53	14	0	0	0	5	0	20.2	18	16	15	3	2	6	0	13	4	0
2017	Boise	0	0	5.06	5	0	0	0	- 1	0	10.2	12	9	6	2	0	3	0	10	2	0
	Asheville	0	- 1	4.91	19	0	0	0	3	0	25.2	32	14	14	- 1	- 1	9	0	23	- 1	0
Mino	League Totals	0	1	5.53	38	0	0	0	9	0	57.0	62	39	35	6	3	18	0	46	7	0

Moss, J.B. HT: 6-0

WT: 185

B/T: R/R

Outfielder Hometown: Tyler, Texas

School: Texas A&M

Born: June 21, 1993 in Tyler, Texas

Obtained: Signed as a Minor League free agent, June 6, 2017.

2017: Played in 12 games with High-A Florida in the Atlanta organization prior to being released ... after being released by Atlanta, appeared in 46 games with Short-Season Boise in the Rockies organization ... hit six of his seven home runs in July, including an insidethe-park home run in the 20th inning at Eugene on July 4 ... 2016: Split time between Rookie Level Danville and High-A Carolina, batting a combined .271 (46-for-170) in 49 games ... hit .333 (31-for-93) in 24 games with Danville ... PERSONAL: Originally selected by Atlanta in the seventh round of the 2016 First-Year Player Draft.

Year	Team	AVG	G	AB	R	н	2B	3B	HR	RBI	SAC	SF	HBP	ВВ	IBB	so	SB	CS	GIDP	OBP	SLG
2016	Danville	.333	24	93	18	31	7	0	- 1	12	3	0	0	7	0	19	2	2	- 1	.380	.441
	Carolina	.195	25	77	8	15	4	0	0	7	2	2	0	8	0	18	0	0	0	.264	.247
2017	Florida	.133	12	30	0	4	0	0	0	0	0	0	0	0	0	8	0	0	- 1	.133	.133
	Boise	.255	46	165	26	42	10	- 1	7	30	- 1	- 1	2	14	0	50	5	2	0	.319	.455
Mino	· League Totals	.252	107	365	52	92	21	- 1	8	49	6	3	2	29	0	95	7	4	2	.308	.381

Motley, Nic

WT: 210

B/T: R/R

Catcher

Hometown: Southlake, Texas

Born: Aug. 1, 1996 in Southlake, Texas

Obtained: Selected in the 14th round of the 2017 First-Year Player Draft.

School: McLennan CC

2017: Appeared in 36 games for Rookie Level Grand Junction, including 28 as the starting catcher, in his first professional season ... homered in three consecutive games Aug. 19-22 ... recorded seven RBI on Aug. 19 vs. Idaho Falls.

Year	Team	AVG	G	AB	R	н	2B	3B	HR	RBI	SAC	SF	HBP	ВВ	IBB	so	SB	CS	GIDP	OBP	SLG
2017	Grand Junction	.198	36	121	23	24	7	2	5	14	0	0	- 1	23	0	51	0	- 1	0	.331	.413
Minor	League Totals	.198	36	121	23	24	7	2	5	14	0	0	- 1	23	0	51	0	- 1	0	.331	.413

Moya, Ever

B/T: L/L

Left-Handed Pitcher

Hometown: Panama City, Panama School: N/A

Born: May 25, 1999 in Panama City, Panama

Obtained: Signed as a non-drafted international free agent, July 2, 2015.

2017: Made 12 starts and one relief appearance for the DSL Rockies, the second-most starts on the club ... tossed seven shutout innings in his third start of the season, June 20 vs. the DSL Phillies ... 2016: Made II starts for the DSL Rockies in his first professional season, the second-most on the club.

Year	Team	w	L	ERA	G	GS	CG	SHO	GF	sv	IP	н	R	ER	HR	НВ	ВВ	IBB	so	WP	вк
2016	DSL Rockies	0	2	3.58	- 11	- 11	0	0	0	0	32.2	35	19	13	- 1	2	15	0	27	9	- 1
2017	DSL Rockies	- 1	3	5.58	13	12	0	0	0	0	50.0	58	36	31	2	7	19	0	33	- 11	0
Minor	League Totals		5	4.79	24	23	0	0	0	0	82.2	93	55	44	3	9	34	0	60	20	\neg

Navarro, Cristopher

B/T: R/R Hometown: San Pedro de Macoris, D.R. Born: June 14, 1999 in San Pedro de Macoris, D.R. School: N/A

Obtained: Signed as a non-drafted international free agent, July 3, 2015.

2017: Split time between shortstop and second base in his second season with the DSL Rockies ... his 60 hits tied for the secondmost on the club ... 2016: Started 40 games at shortstop, two games at third base and two games at second base for the DSL Rockies in his first professional season ... 2015: Signed for next season.

Year	Team	AVG	G	AB	R	Н	2B	3B	HR	RBI	SAC	SF	HBP	BB	IBB	SO	SB	CS	GIDP	OBP	SLG
2016	DSL Rockies	.253	47	154	19	39	4	0	0	15	3	2	2	13	0	34	4	4	2	.316	.279
2017	DSL Rockies	.280	59	214	33	60	10	- 1	0	28	9	- 1	2	23	2	29	5	10	- 1	.354	.336
Minor	League Totals	.269	106	368	52	99	14	- 1	0	43	12	3	4	36	2	63	9	14	3	.338	.313

Nevin, Tyler Infielder B/T: R/R Hometown: Poway, Calif.

WT: 200 Born: May 29, 1997 in Poway, Calif.

School: Poway HS

Obtained: Selected in Competitive Balance Round A (38th overall) of the 2015 First-Year Player Draft.

2017: Spent much of the season with Low-A Asheville other than a short rehab stint with Short-Season Boise ... was named the South Atlantic League Player of the Month of August after batting .379 with 10 doubles, three triples, one home run and 23 RBI in 29 games ... also named the SAL Player of the Week, Aug. 21-27, after batting .500 with six doubles in eight games ... 2016: Missed a majority of the season with a hamstring injury ... 2015: Was Rookie Level Grand Junction's starting third baseman in his first professional season ... 15 doubles were second on the club ... PERSONAL: Dad, Phil Nevin was a 12-year MLB veteran and is currently the third-base coach for the San Francisco Giants.

Year	Team	AVG	G	AB	R	Н	2B	3B	HR	RBI	SAC	SF	HBP	BB	IBB	SO	SB	CS	GIDP	OBP SLG
2015	Grand Junction	.265	53	189	29	50	15	- 1	2	18	0	2	3	29	0	42	3	7	8	.368 .386
2016	Boise	1.000	- 1	- 1	- 1	- 1	- 1	0	0	0	0	0	0	0	0	0	0	0	0	1.000 2.000
2017	Boise	.233	6	30	4	7	3	0	- 1	5	0	0	0	0	0	9	0	- 1	0	.233 .433
	Asheville	.305	76	298	45	91	18	3	7	47	0	6	4	27	0	56	10	5	9	.364 .456
Minor	League Totals	.288	136	518	79	149	37	4	10	70	0	8	7	56	0	107	13	13	17	.360 .432

Nikorak, Mike

Right-Handed Pitcher

WT- 205 B/T· R/R

Hometown: Stroudsburg, Pa. School: Stroudsburg HS

Born: Sept. 16, 1996 in Stroudsburg, Pa.

Obtained: Selected in the first round (27th overall) of the 2015 First-Year Player Draft.

2017: Did not pitch due to injury ... 2016: Recorded his first professional win June 25 vs. Idaho Falls ... went I-0 with a 1.17 ERA (15.1 IP, 2 ER) in three starts at home ... 2015: Made eight starts for Rookie Level Grand Junction in his first professional season ... pitched a season-high three innings on two different occasions ... PERSONAL: Allowed 10 hits and recorded 50 strikeouts in 29.2 innings pitched his senior season ... was committed to the University of Alabama prior to signing with the Rockies.

Year	Team	w	L	ERA	G	GS	CG	SHO	GF	sv	IP	н	R	ER	HR	НВ	BB	IBB	so	WP	BK
2015	Grand Junction	0	4	11.72	8	8	0	0	0	0	17.2	26	28	23	- 1	2	32	0	14	7	0
2016	Grand Junction	- 1	0	3.68	7	7	0	0	0	0	29.1	33	16	12	2	- 1	19	0	20	5	0
2017	Did not pitch du	e to i	injury	-	-	-	-	-	-	-		-	-	-	-	-	-	-	-	-	-
Mino	· League Totals		4	6.70	15	15	0	0	0	0	47.0	59	44	35	3	3	51	0	34	12	0

Noguera, Luis

Left-Handed Pitcher B/T: L/L

HT: 6-2 WT: 160 Born: March 20, 2000 in Valencia, Ven.

Hometown: Valencia, Ven. School: N/A

Obtained: Signed as a non-drafted international free agent, July 2, 2016.

2017: Started two games and made seven relief appearances in his first season with the DSL Rockies ... 2016: Signed for 2017 season

Year	Team	W	L	ERA	G	GS	CG	SHO	GF	SV	IP	Н	R	ER	HR	HB	BB	IBB	SO	WP	BK
2017	DSL Rockies	- 1	3	5.79	9	2	0	0	0	0	9.1	10	- 11	6	- 1	- 1	- 11	0	4	5	0
Mino	League Totals	- 1	3	5.79	9	2	0	0	0	0	9.1	10	- 11	6	- 1	- 1	- 11	0	4	5	0

Oakley, Kenny

Right-Handed Pitcher

B/T: R/R Hometown: Henderson, Nev. School: UNLV Born: Aug. 30, 1993 in Henderson, Nev.

Obtained: Selected in the 31st round of the 2016 First-Year Player Draft.

2017: Made 45 relief appearances for Low-A Asheville, the second-most on the club and the second-most in the South Atlantic League (most: Julian Fernandez, 51) ... in 22 second-half appearances, went 3-2 with a 3.03 ERA (38.2 IP, 13 ER), six walks and 40 strikeouts ... 2016: Named a Pioneer League Mid-Season All-Star in his first professional season ... finished second in the Pioneer League with seven saves and first in the league with 20 games finished.

Year	Team	W	L	ERA	G	GS	CG S	SHO	GF	SV	IP	н	R	ER	HR	HB	BB	IBB	so	WP	BK
2016	Grand Junction	4	5	4.13	22	0	0	0	20	7	28.1	26	14	13	2	3	9	0	43	- 1	0
2017	Asheville	5	3	3.86	45	- 1	0	0	18	- 1	67.2	72	35	29	4	3	17	0	76	5	- 1
Minor	League Totals	9	8	3.94	67	- 1	0	0	38	8	96.0	98	49	42	6	6	26	0	119	6	T

Ocando, Jeffri

Right-Handed Pitcher

Born: May 14, 1999 in Lagunillas, Ven.

WI: 180

B/T: R/R

Hometown: Lagunillas, Ven. School: N/A

Obtained: Signed as a non-drafted international free agent, May 25, 2016.

2017: Made four starts with the DSL Rockies before joining Rookie Level Grand Junction ... made 13 starts with Grand Junction, second-most on the club ... went 4-0 with a 4.14 ERA (37.0 IP, 17 ER) in his first seven starts, 1-4 with a 11.79 ERA (23.2 IP, 31 ER) in his last six starts ... 2016: Recorded the lowest ERA and the lowest WHIP (0.65) on the DSL Rockies in his first professional season ... in his four starts, recorded 23 strikeouts with no walks.

Year	Team	W	L	ERA	G	GS	CG	SHO	GF	SV	IP	Н	R	ER	HR	HB	ВВ	IBB	SO	WP	BK
2016	DSL Rockies	3	0	0.39	6	4	0	0	0	0	23.0	14	2	- 1	0	- 1	- 1	0	29	- 1	T
2017	DSL Rockies	- 1	1	4.85	4	4	0	0	0	0	13.0	16	10	7	2	0	3	0	17	- 1	0
	Grand Junction	5	4	7.12	13	13	0	0	0	0	60.2	87	57	48	5	5	17	0	36	7	2
Mino	r League Totals	9	5	5.21	21	21	0	0	0	0	96.2	117	69	56	7	6	21	0	82	9	3

Olivares, Keinter

Left-Handed Pitcher

HT: 6-0 WT: 170 B/T: L/L Born: Dec. 1, 1997 in Bani, D.R. Hometown: Bani, D.R.
School: N/A

Obtained: Signed as a non-drafted international free agent, July 2, 2015.

.

2017: Made a team-high 12 starts for Short-Season Boise ... allowed five runs in 5.1 innings over three relief appearances ... 2016: Led the DSL Rockies with 52.1 innings pitched while posting a 0.86 WHIP ... was 3-0 with a 1.33 ERA (27.0 IP, 4 ER), two walks and 21 strikeouts in five starts ... 2015: Made five appearances, two starts, with the DSL Rockies in his first professional season.

Year	Team	W	L	ERA	G	GS	CG	SHO	GF	SV	IP	Н	R	ER	HR	HB	BB	IBB	SO	WP	BK
2015	DSL Rockies	- 1	0	1.64	5	2	0	0	0	0	11.0	10	6	2	0	0	- 1	0	7	4	0
2016	DSL Rockies	5	2	1.55	15	5	0	0	4	- 1	52.1	39	14	9	- 1	0	6	- 1	34	6	- 1
2017	Boise	3	3	5.11	15	12	0	0	0	0	56.1	80	42	32	4	2	20	0	37	10	- 1
Minor	League Totals	9	5	3.23	35	19	0	0	4	- 1	119.2	129	62	43	5	2	27	- 1	78	20	2

Olivarez, Helcris

Left-Handed Pitcher

B/T: L/L

Hometown: San Francisco de Macoris, D.R.

School: N/A

Born: Aug. 8, 2000 in San Francisco de Macoris, D.R.

Obtained: Signed as a non-drafted international free agent, Aug. 12, 2016.

2017: Started two games and made seven relief appearances in his first season with the DSL Rockies ... 2016: Signed for 2017 season.

Year	Team	W	L	ERA	G	GS	CG S	НО	GF	SV	IP	н	R	ER	HR	HB	BB	IBB	SO	WP	BK
2017	DSL Rockies	0	-1	3.55	18	- 1	0	0	2	0	33.0	24	13	13	0	2	17	- 1	35	- 11	- 1
Minor	League Totals	0	- 1	3.55	18	- 1	0	0	2	0	33.0	24	13	13	0	2	17	- 1	35	- 11	$\overline{}$

Ortiz, Francisco

Catcher/Infielder

B/T: R/R

Born: Sept. 15, 1999 in Caracas, Ven.

Hometown: Caracas, Ven.

School: N/A

Obtained: Signed as a non-drafted international free agent, March 15, 2017.

2017: Started 27 games at first base and 24 games at catcher in his first professional season ... 14 doubles tied for the most on the club.

Year	Team	AVG	G	AB	R	н	2B	3B	HR	RBI	SAC	SF	HBP	ВВ	IBB	so	SB	CS	GIDP	OBP	SLG
2017	DSL Rockies	.224	58	192	26	43	14	0	0	17	2	3	3	22	0	28	3	3	5	.309	.297
Mino	r League Totals	.224	58	192	26	43	14	0	0	17	2	3	3	22	0	28	3	3	5	.309	.297

Pena, Juan

Right-Handed Pitcher

HT: 6-2 **WT:** 175 **Born:** Aug. 25, 1995 in San Pedro de Macoris, DR

B/T: R/R Hometown: San Pedro de Macoris, DR

School: N/A

Obtained: Signed as a non-drafted international free agent on Aug. 30, 2013.

2017: Made 27 combined relief appearances between Short-Season Boise and Low-A Asheville, going 3-2 with a 2.65 ERA (34.0 IP, 10 ER) ... scored upon six times between both levels ... 2016: Made 21 relief appearances for Asheville and recorded his first two professional saves ... 2015: Pitched 42.0 innings for Rookie Level Grand Junction, the third-highest innings total on the team ... 2014: In his first professional season, led all DSL Rockies pitchers in ERA (1.16), innings pitched (70.0) and WHIP (0.86) and was second on the club in strikeouts (54) ... was named a DSL Mid-Season All-Star

Year	Team	W	L	ERA	G	GS	CG	SHO	GF	sv	IP	н	R	ER	HR	НВ	ВВ	IBB	so	WP	вк
2014	DSL Rockies	4	2	1.16	13	10	0	0	- 1	0	70.0	50	18	9	2	7	10	0	54	4	- 1
2015	Grand Junction	- 1	2	9.00	24	- 1	0	0	2	0	42.0	64	43	42	6	3	17	0	36	6	0
2016	Asheville	2	3	5.76	21	0	0	0	10	2	25.0	41	19	16	2	3	13	2	20	- 1	- 1
	Grand Junction	0	0	3.86	2	0	0	0	0	0	2.1	5	2	- 1	0	- 1	0	0	2	0	- 1
2017	Boise	- 1	-1	2.61	9	0	0	0	6	2	10.1	7	3	3	0	- 1	- 1	0	13	0	0
	Asheville	2	- 1	2.66	18	0	0	0	7	0	23.2	19	7	7	0	0	5	0	24	3	0
Mino	r League Totals	10	9	4.05	87	- 11	0	0	26	4	173.1	186	92	78	10	15	46	2	149	14	3



Pena, Yolki B/T: L/L Hometown: San Pedro De Macoris, D.R.

Born: March 30, 2000 in San Pedro De Macoris, D.R.

302

Obtained: Signed as a non-drafted international free agent, July 2, 2016.

2017: Played in 62 games for the DSL Rockies, second-most on the club ... led the club in hits, runs scored and total bases (82) ... 2016: Signed for 2017 season.

Year Team н 2B 3B HR RBI SAC SF HBP BB IBB SO GIDP OBP SLG 2017 DSL Rockies .302 212 36 64 8 32 2 40 0 .411 .387 62 212 411 .387

Perkins, Robbie Catcher

Born: May 29, 1994 in Canberra, Australia

Minor League Totals

WT: 175 **B/T:** R/R

36 64

Hometown: Macquarie, Australia School: N/A Obtained: Signed as a non-drafted international free agent, Feb. 6, 2012.

40 O

2017: Played in a career-high 53 games between Low-A Asheville, High-A Lancaster and Triple-A Albuquerque ... combined to throw out 19 of 36 base stealers (52%) ... recorded a career-highs in doubles, home runs and RBI ... 2016: Appeared in a career-low 15 games for High-A Modesto ... 2015: Started 40 games at catcher for Low-A Asheville, his third stop in three professional seasons ... 2014: Appeared in 38 games, 37 starts, at catcher for Short-Season Tri-City ... threw out 18 of 52 potential base stealers (35%) ... 2013: Played in 35 games for Rookie Level Grand Junction in his first professional season ... 21 of those games came as the starting catcher ... PERSONAL: Played on Team Australia in the 2017 World Baseball Classic.

Year	Team	AVG	G	AB	R	Н	2B	3B	HR	RBI	SAC	SF	HBP	BB	IBB	SO	SB	CS	GIDP	OBP	SLG
2013	Grand Junction	.162	35	117	16	19	3	0	3	12	0	0	3	8	0	38	0	0	3	.234	.265
2014	Tri-City	.202	38	129	17	26	7	- 1	- 1	7	0	0	0	14	0	42	3	0	3	.280	.295
2015	Asheville	.200	41	135	-11	27	9	- 1	- 1	14	5	- 1	0	-11	0	47	3	- 1	5	.259	.304
2016	Modesto	.238	15	42	4	10	- 1	- 1	0	- 1	0	0	0	-11	0	23	0	- 1	0	.396	.310
2017	Asheville	.188	29	96	10	18	5	- 1	4	12	- 1	0	2	5	0	30	- 1	2	2	.243	.385
	Lancaster	.271	22	70	13	19	6	0	- 1	6	2	0	0	7	0	20	- 1	0	2	.338	.400
	Albuquerque	.200	2	5	0	- 1	0	0	0	0	0	0	0	0	0	- 1	0	0	0	.200	.200
Minor	League Totals	.202	182	594	71	120	31	4	10	52	8		5	56	0	201	8	4	15	.276	.318

Phillips, Anthony

Born: April 11, 1990 in Bellville, South Africa

B/T: R/R

Infielder

School: N/A

Hometown: Durbanville, South Africa School: N/A

Obtained: Signed as a Minor League free agent, Jan. 10, 2017.

2017: Started 61 games at shortstop and 26 games at second base for Double-A Hartford in his first season in the Rockies organization ... 2016: Appeared in 114 games for Double-A Arkansas in the Angels organization ... started 98 games at shortstop ... 2015: Appeared in 91 games for St. Paul in the independent American Association, batting .269 (87-for-323) ... 2014: Played a majority of his games with High-A Clearwater and Low-A Lakewood in the Phillies organization ... split time between second base, third base, shortstop and left field ... 2013: Spent the season with High-A High Desert in the Mariners organization ... recorded career-highs in nearly every offensive category ... 2012: Appeared in 118 games with Low-A Clinton ... 2011: Played a majority of the season with Clinton as well as seeing time with High-A High Desert ... recorded a career-high 26 stolen bases between the two stops ... 2010: Spent a majority of the season with Short-Season Everett ... also appeared in four games with Triple-A Tacoma, his only experience at the Triple-A level ... 2009: Was the starting shortstop for Short-Season Everett ... 2008: Saw time at three levels but spent a majority of his time in Everett ... recorded his first two career home runs ... 2007: Appeared in 45 games with the Arizona League Mariners ... PERSONAL: Originally signed by the Mariners as a non-drafted international free agent on July 2, 2006.

Year	Team	AVG	G	AB	R	н	2B	3B	HR	RBI	SAC	SF	НВР	ВВ	IBB	so	SB	CS	GIDP	ОВР	SLG
2007	AZL Mariners	.279	45	122	24	34	- 1	0	0	9	2	- 1	0	19	0	43	5	7	1	.373	.287
2008	Pulaski	.196	14	56	7	- 11	- 1	0	0	4	- 1	- 1	- 1	7	0	13	4	2	0	.292	.214
	Everett	.187	51	150	23	28	5	- 1	2	17	11	- 1	- 1	21	0	42	5	4	- 1	.289	.273
	High Desert	.111	3	9	0	- 1	0	0	0	- 1	- 1	0	0	0	0	3	0	0	0	.111	.111
2009	Everett	.247	68	239	29	59	8	3	7	28	3	2	3	14	0	65	3	8	2	.295	.393
2010	Everett	.204	55	167	21	34	- 1	0	2	12	8	0	5	24	0	49	5	- 1	2	.321	.305
	Tacoma	.250	4	4	0	- 1	0	0	0	- 1	0	- 1	0	0	0	- 1	0	0	0	.200	.250
2011	Clinton	.199	100	316	36	63	9	0	4	25	14	2	8	28	0	77	23	- 11	- 1	.280	.266
	High Desert	.229	14	35	7	8	- 1	2	- 1	3	2	0	0	10	0	12	3	0	0	.400	.457
2012	Clinton	.214	118	370	44	79	15	2	5	24	22	3	7	40	0	87	-11	8	5	.300	.305
	Jackson	.000	3	2	0	0	0	0	0	0	0	0	- 1	0	0	0	0	0	0	.333	.000
2013	High Desert	.259	124	413	70	107	23	4	9	43	6	5	12	49	0	92	5	7	6	.351	.400
2014	Lakewood	.167	2	6	- 1	- 1	0	0	0	0	0	0	0	0	0	3	0	0	0	.167	.167
	Clearwater	.229	57	153	17	35	4	- 1	2	12	4	0	- 1	20	0	36	4	3	2	.322	.307
	Reading	.237	31	97	9	23	6	- 1	0	12	3	- 1	- 1	12	- 1	21	0	0	3	.324	.320
2015	St. Paul (Ind.)	.269	91	323	45	87	- 11	3	2	35	11	4	5	19	0	60	4	2	0	.316	.341
2016	Arkansas	.259	114	347	43	90	- 11	3	- 1	37	-11	6	4	37	0	79	9	- 11	6	.332	.317
2017	Hartford	.209	99	287	22	60	9	0	4	24	5	0	- 1	21	4	73	2	6	11	.265	.282
Indep	endent Totals	.269	91	323	45	87	- 11	3	2	35	Ш	4	5	19	0	60	4	2	0	.316	.341
Minor	League Totals	.229	902	2773	353	634	104	17	37	252	93	23	45	302	5	696	79	68	40	.312	.318

Pierpont, Matt

Right-Handed Pitcher

Born: Jan. 25, 1991 in Winter Springs, Fla.

Hometown: Winter Springs, Fla.

School: Winthrop (S.C)

Obtained: Selected in the 26th round of the 2013 First-Year Player Draft.

2017: Recorded eight wins in his second season with Double-A Hartford, the most among relievers in the Eastern League ... limited opponents to a .176 batting average and logged a 0.82 WHIP2016: Set career highs in innings pitched, wins and strikeouts for Double-A Hartford ... was 4-1 with a 0.65 ERA (27.2 IP, 2 ER) in 15 appearances after the All-Star break ... 2015: Made 42 relief appearances for High-A Modesto ... 2014: Limited opposing hitters to a .225 batting average across 25 relief appearances with Rookie Level Grand Junction and Low-A Asheville ... 2013: Made eight appearances for Short-Season Tri-City in his first professional season.

Year	Team	W	L	ERA	G	GS	CG	SHO	GF	SV	IP	н	R	ER	HR	HB	BB	IBB	SO	WP	BK
2013	Tri-City	- 1	- 1	3.14	8	0	0	0	2	0	14.1	12	8	5	- 1	- 1	6	0	16	2	0
2014	Grand Junction	- 1	0	2.79	8	0	0	0	7	3	9.2	8	5	3	- 1	- 1	- 1	0	9	- 1	0
	Asheville	3	0	2.96	17	0	0	0	6	- 1	27.1	24	9	9	5	- 1	7	0	27	4	0
2015	Modesto	5	4	4.50	42	0	0	0	12	0	56.0	54	34	28	5	6	15	0	56	9	- 1
2016	Hartford	7	2	2.94	39	0	0	0	13	0	67.I	59	24	22	5	0	23	- 1	72	4	0
2017	Hartford	8	2	2.02	28	0	0	0	10	2	62.1	38	14	14	5	4	13	0	55	2	- 1
Minor	r League Totals	25	8	3.08	142	0	0	0	50	6	237.0	195	94	81	22	13	65	- 1	235	22	2

Pilar, Anderson

Right-Handed Pitcher

HT: 6-2 WT: 175 B/T: R/R

Hometown: Villa Isabela, D.R. School: N/A

Born: March 2, 1998 in Villa Isabela, D.R. Obtained: Signed as a non-drafted international free agent, Nov. 4, 2015.

2017: Made 28 relief appearances for the DSL Rockies, the most on the club and tied for the third-most in the league ... allowed one run over his last 16 appearances ... 2016: Started two games to begin the year before transitioning to relief ... went 2-1 with a 1.48 ERA (24.1 IP, 4 ER) as a reliever.

Year	Team	w	L	ERA	G	GS	CG	SHO	GF	sv	IP	н	R	ER	HR	НВ	ВВ	IBB	so	WP	вк
2016	DSL Rockies	2	2	2.97	13	2	0	0	- 1	0	30.1	28	10	10	0	- 1	9	0	22	2	0
2017	DSL Rockies	- 1	3	3.24	26	0	0	0	13	4	25.0	29	12	9	0	5	8	0	15	7	0
Mino	r League Totals	3	5	3.09	39	2	0	0	14	4	55.1	57	22	19	0	6	17	0	37	9	0

Pint, Riley

Right-Handed Pitcher

HT: 6-4 Born: Nov. 6, 1997 in Lenexa, Kan.

Hometown: Lenexa, Kan. R/T· R/R

School: St. Thomas Aguinas HS

Obtained: Selected in the first round (fourth overall) of the 2016 First-Year Player Draft.

2017: Made 22 starts for Low-A Asheville in his second season ... was I-2 with a 3.28 ERA (24.2 IP, 9 ER) in five starts in July ... pitched a season-high six shutout innings July 15 vs. Augusta ... 2016: Made II starts for Rookie Level Grand Junction in his first professional season ... earned his first professional win Sept. I, tossing five shutout innings at Orem ... PERSONAL: Went 6-I with a 0.50 ERA for St. Thomas Aquinas as a senior in 2016 ... was named the Gatorade Player of the Year in Kansas his junior and senior seasons ... was the first high school pitcher selected in the first round out of Kansas since Brian Holman in 1983.

Year	Team	w	L	ERA	G	GS	CG	SHO	GF	sv	IP	н	R	ER	HR	НВ	ВВ	IBB	so	WP	ВК
2016	Grand Junction	- 1	5	5.35	- 11	- 11	0	0	0	0	37.0	43	28	22	2	6	23	0	36	8	0
2017	Asheville	2	11	5.42	22	22	0	0	0	0	93.0	96	67	56	3	8	59	0	79	26	0
Mino	· League Totals	3	16	5.40	33	33	0	0	0	0	130.0	139	95	78	- 5	14	82	0	115	34	0

B/T: R/R

Polanco, Carlos

Right-Handed Pitcher

WT: 175

Hometown: San Pedro de Macoris, D.R.

School: N/A

Born: Feb. 18, 1994 in San Pedro de Macoris, D.R.

Obtained: Signed as a non-drafted international free agent, Sept. 19, 2012.

2017: Began the season in High-A Lancaster's starting rotation before moving to the bullpen at the end of April, his first experience as a full-time reliever ... was 4-3 with a 6.24 ERA (49.0 IP, 34 ER) as a reliever ... went 4-1 with a 3.27 ERA (41.1 IP, 15 ER) at home ... 2016: Made 18 appearances, 15 starts, for High-A Modesto ... was placed on the disabled list July 16 and did not make another appearance ... 2015: Was third in the South Atlantic League with 115 strikeouts ... won Pitcher of the Week honors in the SAL on two separate occasions, the week ending May 3 and the week ending June 28 ... allowed no hits and no walks, with one hit-by-pitch and 10 strikeouts in his start vs. Lexington May 1 ... 2014: Started 15 games for Rookie Level Grand Junction, tied for the most on the club ... led the team with 66 strikeouts ... 2013: Made 13 starts for the DSL Rockies with one relief appearance ... 2012: Pitched in four games for the DSL Rockies, his first professional season.

Year	Team	W	L	ERA	G	GS	CG	SHO	GF	SV	IP	Н	R	ER	HR	HB	BB	IBB	SO	WP	BK
2012	DSL Rockies	0	- 1	6.35	4	0	0	0	0	0	5.2	6	4	4	0	- 1	3	0	3	- 1	0
2013	DSL Rockies	4	6	3.14	14	13	0	0	- 1	0	71.2	57	41	25	2	10	17	0	38	- 11	- 1
2014	Grand Junction	6	5	5.62	15	15	0	0	0	0	75.1	99	58	47	- 11	2	27	0	66	4	0
2015	Asheville	9	10	3.90	25	25	- 1	0	0	0	140.2	154	70	61	9	9	36	0	115	- 11	- 1
2016	Modesto	2	7	4.57	18	15	0	0	3	0	69.0	68	51	35	2	14	50	0	61	3	- 1
2017	Lancaster	5	5	6.24	37	5	0	0	8	0	66.1	60	52	46	9	5	54	0	56	8	2
Minor	League Totals	26	34	4.58	113	73	- 1	0	12	0	428.2	444	276	218	33	41	187	0	339	38	5

Prime, Correlle Infielder

HT: 6-5 WT: 225 B/T: R/R Hometown: Bradenton, Fla.

Born: Feb. 18, 1994 in Bradenton, Fla.

School: Manatee HS (Fla.)

Obtained: Selected in the 12th round of the 2012 First-Year Player Draft.

2017: Appeared in 91 games with Double-A Hartford and hit .272, his highest batting average since 2014 ... hit .281 (41-for-146) in 45 games after the All-Star break ... 2016: Appeared in 111 games, including 70 starts at first base, for Double-A Hartford ... 109 strikeouts his fewest in a full season league ... 2015: Played in a career-high 132 games for High-A Modesto ... 2014: Led Low-A Asheville in games (127), at-bats (508), doubles (47), home runs (21), RBI (102) and total bases (264) ... his 47 doubles also led the South Atlantic League and his 21 home runs were third in the SAL ... earned SAL Player of the Week honors Aug. 17 after going 12-for-17 with four home runs, two doubles and 11 RBI over a four-game stretch ... named a SAL Mid-Season All-Star and MiLB. com Organization All-Star ... also named the Rockies' Doug Million Minor League Player of the Year ... 2013: Made 54 starts at first base for Rookie Level Grand Junction ... batted .311 (33-for-106) with runners on base and .356 (26-for-73) with RISP ... 2012: Played his first professional season with Grand Junction ... batted .319 (23-for-72) in 20 home games.

Year	Team	AVG	G	AB	R	н	2B	3B	HR	RBI	SAC	SF	HBP	BB	IBB	SO	SB	CS	GIDP	OBP	SLG
2012	Grand Junction	.283	36	127	17	36	7	0	- 1	- 11	- 1	0	- 1	18	0	34	0	0	3	.377	.362
2013	Grand Junction	.281	59	224	30	63	12	2	7	39	0	2	2	-11	- 1	55	- 11	2	6	.318	.446
2014	Asheville	.291	127	508	84	148	47	3	21	102	2	5	- 1	36	- 1	131	8	2	13	.336	.520
2015	Modesto	.239	132	518	64	124	32	- 1	12	72	- 1	2	3	23	0	156	8	4	6	.275	.375
2016	Hartford	.235	111	324	20	76	19	- 1	2	24	- 1	2	2	23	0	104	3	5	5	.288	.318
2017	Hartford	.272	91	272	31	74	7	2	8	29	0	0	3	22	3	90	2	9	2	.333	.401
Minor	League Totals	.264	556	1973	246	521	124	9	51	277	5	П	12	133	5	570	32	22	35	.313	.414

Quijada, Bryant

Catcher/Infielder

 HT: 5-10
 WT: 165
 B/T: R/R
 Hometown: Carabobo, Ven.

 Sorn: July 2, 1999 in Carabobo, Ven.
 School: N/A

Born: July 2, 1999 in Carabobo, Ven. **Obtained:** Signed as a non-drafted international free agent, May 17, 2017.

2017: Started eight games at catcher and 10 games at first base in his first professional season ... led the club with a .322 batting average.

Year	Team	AVG	G	AB	R	н	2B	3B	HR	RBI	SAC	SF	HBP	BB	IBB	so	SB	CS	GIDP	OBP	SLG
2017	DSL Rockies	.322	21	59	11	19	7	0	0	12	1	3	2	14	0	19	0	- 1	0	.449	.441
Minor	League Totals	.322	21	59	Ш	19	7	0	0	12	ı	3	2	14	0	19	0		0	.449	.441

Ramos, Roberto Infielder
HT: 6-5 WT: 220 B/T: L/R Hometown: Agoura Hills, Calif.

Born: Dec. 28, 1994 in Hermosillo, Mexico

School: College of the Canyons (Calif.)

Obtained: Selected in the 16th round of the 2014 First-Year Player Draft.

2017: Played in 122 games for High-A Lancaster, setting career-highs in nearly every offensive category ... 13 home runs secondmost on Lancaster ... ended the regular season on a 12-game hitting streak ... 2016: Began the season with High-A Modesto before being placed on the disabled list May 4 ... was reinstated Aug. 20 and finished the season with Rookie Level Grand Junction ... recorded at least one hit in each of his 13 games with Grand Junction, including five home runs ... 2015: Began the season with Rookie Level Grand Junction where he posted a .992 OPS before being promoted to Low-A Asheville ... posted an even better 1.022 OPS and finished third on the club with 10 home runs despite playing in a third of Asheville's total games ... hit .424 (25-for-59) in August with five home runs and 20 RBI ... 2014: Split time between Rookie Level Grand Junction and Short-Season Tri-City in his first professional season ... hit a home run in his third and fourth games as a professional.

Year	Team	AVG	G	AB	R	Н	2B	3B	HR	RBI	SAC	SF	HBP	BB	IBB	SO	SB	CS	GIDP	OBP	SLG
2014	Tri-City	.220	15	50	5	- 11	2	0	2	7	0	0	0	4	0	16	0	0	- 1	.278	.380
	Grand Junction	.208	24	72	6	15	3	0	- 1	10	0	- 1	3	6	0	23	- 1	- 1	2	.293	.292
2015	Grand Junction	.289	9	38	- 11	- 11	3	0	3	10	0	0	2	4	0	12	0	0	3	.386	.605
	Asheville	.341	46	164	33	56	14	0	10	40	- 1	3	4	18	0	39	4	0	3	.413	.610
2016	Modesto	.231	19	78	7	18	7	0	2	9	0	- 1	0	10	- 1	26	0	0	2	.315	.397
	Grand Junction	.404	13	57	12	23	5	- 1	5	23	0	0	0	2	0	13	3	- 1	4	.424	.789
2017	Lancaster	.297	122	478	72	142	29	- 1	13	68	0	4	- 1	41	- 1	124	3	2	9	.351	.444
Minor	League Totals	.295	248	937	146	276	63	2	36	167		9	10	85	2	253	- 11	4	23	.356	.481

Roberts, Hayden

Right-Handed Pitcher

HT: 6-0 WT: 185 B/T: R/R Hometown: Irvington, Ala.

Born: Aug. 22, 1995 in Irvington, Ala.

School: Southern Mississippi

Obtained: Selected in the 34th round of the 2017 First-Year Player Draft.

2017: Made 21 relief appearances for Rookie Level Grand Junction in his first professional season ... finished second on the club with 45 strikeouts.

Year	Team	W	L	ERA	G	GS	CG :	SHO	GF	SV	IP	н	R	ER	HR	HB	BB	IBB	SO	WP	BK
2017	Grand Junction	3	0	4.93	21	0	0	0	2	0	34.2	46	23	19	- 1	2	13	0	45	3	0
Mino	r League Totals	3	0	4.93	21	0	0	0	2	0	34.2	46	23	19	- 1	2	13	0	45	3	0



Rogers, Wes **B/T:** R/R

Born: March 7, 1994 in Greenville, S.C.

Hometown: Greenville, S.C. School: Spartanburg Methodist College

Obtained: Selected in the fourth round of the 2014 First-Year Player Draft.

2017: Named a California League Mid-Season and Post-Season All-Star ... led the Minor Leagues with 70 stolen bases, a Lancaster franchise record, 18 more than the next closest Minor Leaguer ... tied for the California League-lead with 37 doubles and ranked second with a .865 OPS ... 2016: Led the California League in stolen bases as High-A Modesto's starting center fielder ... led the Nuts in runs, hits and walks while finishing second in doubles, triples and total bases (175) ... 2015: Stole 46 bases for Low-A Asheville, tied for the fourth-most in the South Atlantic League ... 2014: Saw time at all three outfield positions in his first professional season, playing predominately center field (20 games, 19 starts) ... stole 15 bases with only one caught stealing ... PERSONAL: Helped guide Spartanburg Methodist to the Junior College World Series in 2014 ... was the highest draft pick in the school's history ... was originally drafted by the Boston Red Sox in the 28th round of the 2012 First-Year Player Draft out of J.L. Mann High School in Greenville, S.C.

Year	Team	AVG	G	AB	R	н	2B	3B	HR	RBI	SAC	SF	HBP	ВВ	IBB	so	SB	CS	GIDP	OBP	SLG
2014	Grand Junction	.283	30	113	25	32	3	2	3	16	4	0	- 1	13	0	25	15	- 1	- 1	.362	.425
2015	Grand Junction	.414	10	29	7	12	2	0	0	0	0	0	0	8	0	4	7	0	- 1	.541	.483
	Asheville	.273	77	278	43	76	14	5	3	27	5	- 1	8	29	2	61	46	4	3	.358	.392
2016	Modesto	.255	125	487	77	124	22	7	5	48	9	3	7	57	0	99	43	9	3	.339	.359
2017	Lancaster	.319	123	461	94	147	37	7	9	82	4	8	3	45	0	85	70	12	7	.377	.488
Minor	League Totals	.286	365	1368	246	391	78	21	20	173	22	12	19	152	2	274	181	26	15	.362	.417

Romero, Avery

Infielder

HT: 5-11

B/T: R/R

Hometown: St. Augustine, Fla. School: Pedro Menendez HS (Fla.)

Born: May 11, 1993 in St. Augustine, Fla.

Obtained: Signed as a Minor League free agent, May 9, 2017.

2017: Played in six games with Short-Season Boise to begin the season before finishing with High-A Lancaster, where he started 37 games at third base ... hit a career high six home runs while with Lancaster ... 2016: Played in ITI combined games between High-A Jupiter and Double-A Jacksonville, batting .236 (87-for-369) ... 2015: Spent the entire season with High-A Jupiter as the club's starting second baseman ... 2014: Named a MiLB.com Organization All-Star after batting .320 (149-for-466) with a career-high 31 doubles in 115 games between Low-A Greensboro and High-A Jupiter ... 2013: Named a New York-Penn League Mid-Season All-Star at second base, finishing seventh in the league in batting average ... 2012: Spent a majority of the season with the Rookie Level Gulf Marlins ... batted .381 in a short seven-game stint with Short-Season Jamestown ... PERSONAL: Originally selected by Miami in the third round of the 2012 First-Year Player Draft.

Year	Team	AVG	G	AB	R	Н	2B	3B	HR	RBI	SAC	SF	HBP	BB	IBB	SO	SB	CS	GIDP	OBP	SLG
2012	GCL Marlins	.223	33	121	8	27	6	0	3	15	0	2	6	10	0	21	0	- 1	8	.308	.347
	Jamestown	.381	7	21	3	8	0	0	0	4	- 1	0	0	3	0	0	- 1	0	- 1	.458	.381
2013	Batavia	.297	56	209	27	62	18	0	2	30	0	4	7	15	- 1	34	3	4	5	.357	.411
	Greensboro	.147	9	34	5	5	- 1	0	- 1	5	2	0	0	4	0	5	0	0	- 1	.237	.265
2014	Jupiter	.320	26	100	12	32	8	0	0	10	0	0	- 1	7	0	13	4	- 1	4	.370	.400
	Greensboro	.320	92	366	51	117	23	- 1	5	46	3	2	3	25	0	47	6	4	12	.366	.429
2015	Jupiter	.259	123	455	47	118	14	- 1	3	42	4	6	2	38	0	71	3	4	12	.315	.314
2016	Jacksonville	.190	36	100	13	19	3	2	- 1	10	0	- 1	- 1	15	0	17	2	0	2	.299	.290
	Jupiter	.253	75	269	28	68	13	0	3	27	0	3	4	20	0	39	- 1	0	5	.311	.335
2017	Boise	.136	6	22	3	3	- 1	0	- 1	4	0	- 1	- 1	2	0	- 1	- 1	0	0	.200	.318
	Lancaster	.271	44	155	31	42	6	0	6	23	- 1	3	0	18	0	23	4	- 1	4	.341	.426
Minor	r League Totals	.271	507	1852	228	50 I	93	4	25	216	- 11	22	24	157		271	25	15	54	.332	.366

Rosa, Raymells

Right-Handed Pitcher Hometown: San Pedro De Macoris, D.R.

WT: 180 Born: Dec. 6, 1998 in San Pedro De Macoris, D.R. B/T: R/R

School: N/A

Obtained: Signed as a non-drafted international free agent, Sept. 9, 2016.

2017: Made two starts to begin his professional career before finishing out the season in the bullpen ... 2016: Signed for 2017 season.

Year	Team	w	L	ERA	G	GS	CG S	но	GF	sv	IP	н	R	ER	HR	НВ	ВВ	IBB	so	WP	ВК
2017	DSL Rockies	3	3	4.50	18	2	0	0	5	0	32.0	35	19	16	- 1	5	22	- 1	16	18	0
Minor	League Totals	3	3	4.50	18	2	0	0	5	0	32.0	35	19	16	- 1	5	22	- 1	16	18	0

Rosario, Yeremi Infielder

Born: Feb. 4, 1998 in Palenque, D.R.

Hometown: Palengue, D.R.

Obtained: Signed as a non-drafted international free agent, July 2, 2014.

School: N/A

2017: Did not pitch ... 2016: Split time between shortstop, second base and third base for the DSL Rockies ... 2015: Started 32 games at second base and three games at shortstop in his first professional season ... hit .300 (15-for-50) in the second half.

Year	Team	AVG	G	AB	R	Н	2B	3B	HR	RBI	SAC	SF	HBP	BB	IBB	SO	SB	CS	GIDP	OBP	SLG
2015	DSL Rockies	.181	43	138	17	25	6	0	0	12	2	- 1	- 1	16	0	52	9	4	- 1	.269	.225
2016	DSL Rockies	.233	39	116	18	27	7	0	0	9	5	0	2	7	0	33	2	7	- 1	.288	.293
2017	Did not pitch	-	-	-	-	-	-	-	-	-	-	-	-	-	-	-	-	-	-	-	-
Minor	r League Totals	.205	82	254	35	52	13	0	0	21	7	Т	3	23	0	85	П	Ш	2	.278	.256

Saldana, Enrique

B/T: R/R Hometown: Panama City, Panama School: N/A

Born: June 26, 1999 in Panama City, Panama

Obtained: Signed as a non-drafted international free agent, July 2, 2015.

2017: Led the DSL Rockies with four home runs in his second season with the club ... 2016: Started a majority of his games at shortstop for the DSL Rockies while also splitting time between second base and third base ... batted .301 (34-for-113) in the second half after hitting .200 (13-for-65) in the first half ... 2015: Signed for the 2016 season.

Year	Team	AVG	G	AB	R	н	2B	3B	HR	RBI	SAC	SF	HBP	ВВ	IBB	SO	SB	CS	GIDP	OBP	SLG
2016	DSL Rockies	.264	53	178	28	47	13	4	3	26	2	4	3	15	- 1	46	4	5	- 1	.325	.433
2017	DSL Rockies	.267	32	116	12	31	2	0	4	18	2	2	- 1	9	0	26	4	5	2	.320	.388
Mino	r League Totals	.265	85	294	40	78	15	4	7	44	4	6	4	24	- 1	72	8	10	3	.323	.415

Santos, Adonis Infielder

Hometown: Santiago, D.R. Born: Sept. 11, 1999 in Santiago, D.R. School: N/A

Obtained: Signed as a non-drafted international free agent, Aug. 12, 2016.

2017: Appeared in 22 games for the DSL Rockies in his first season, 14 as the starting second baseman ... 2016: Signed for 2017

Year	Team	AVG	G	AB	R	н	2B	3B	HR	RBI	SAC	SF	HBP	BB	IBB	SO	SB	CS	GIDP	OBP	SLG
2017	DSL Rockies	.096	22	52	7	5	- 1	0	0	8	2	0	3	12	0	14	2	2	3	.299	.115
Minor	League Totals	.096	22	52	7	5	- 1	0	0	8	2	0	3	12	0	14	2	2	3	.299	.115

<u>Santos, Antonio</u>

Right-Handed Pitcher

HT: 6-3 **NT:** 180 **B/T:** R/R Hometown: Villa Gonzalez, D.R. Born: Oct. 6, 1996 in Villa Gonzalez, D.R. School: N/A

Obtained: Signed as an non-drafted international free agent, July 2, 2015.

2017: Started 27 games for Low-A Asheville, tied for the most in the South Atlantic League ... recorded a career-high 11 strikeouts with no walks on April 28, one of two double-digit strikeout games ... 2016: Made two starts with the DSL Rockies before being promoted to Short-Season Boise where he led the club in wins and strikeouts ... six wins tied for the second-most in the Northwest League ... in six second-half starts, went 5-0 with a 2.61 ERA (38.0 IP, 11 ER) ... 2015: Began his professional career by throwing 17 scoreless innings before giving up a run in the third inning of his fifth appearance.

Year	Team	W	L	ERA	G	GS	CG	SHO	GF	SV	IP	Н	R	ER	HR	HB	BB	IBB	SO	WP	BK
2015	DSL Rockies	- 1	2	0.75	6	5	0	0	0	0	24.0	23	7	2	0	0	5	0	17	- 1	- 1
2016	DSL Rockies	0	0	1.80	2	2	0	0	0	0	10.0	9	2	2	0	0	0	0	7	- 1	0
	Boise	6	4	4.16	13	13	0	0	0	0	71.1	85	42	33	5	6	14	0	53	3	3
2017	Asheville	9	10	5.39	27	27	- 1	0	0	0	147.0	200	101	88	17	10	26	0	106	7	5
Minor	League Totals	16	16	4.46	48	47	- 1	0	0	0	252.1	317	152	125	22	16	45	0	183	12	9

Schilling, Garrett

Right-Handed Pitcher

HT: 6-2 B/T: R/R Hometown: Madison Heights, Mich. Born: Oct. 25, 1995 in Clawson, Mich. School: Xavier

Obtained: Selected in the 18th round of the 2017 First-Year Player Draft.

2017: Started 10 games for Short-Season Boise in his first professional season, tied for the second-most starts on the club ... pitched four shutout innings in each of the first two starts of his career.

Year	Team	w	L	ERA	G	GS	CG	SHO	GF	sv	IP	н	R	ER	HR	НВ	ВВ	IBB	so	WP	вк
2017	Boise	0	3	5.54	10	10	0	0	0	0	39.0	55	30	24	3	0	9	0	23	4	- 1
Mino	Loague Totale	_	2	E E4	10	10	_		_	0	20.0	EE	20	24	2		0	_	22	- 4	$\overline{}$

Schlitter,

Right-Handed Pitcher

WT: 195 Hometown: Guilford, Conn. Born: May 16, 1992 in Guilford, Conn. School: Bryant University (R.I.)

Obtained: Selected in the 27th round of the 2014 First-Year Player Draft.

2017: Was a starter for the first time since his first season in 2014 ... went 11-4 with a 4.76 ERA (124.2 IP, 66 ER) in 24 combined appearances, 23 starts, between High-A Lancaster and Double-A Hartford ... was named a California League Mid-Season All-Star after going 9-1 with a 2.40 ERA (78.2 IP, 21 ER) in 13 starts prior to the All-Star break ... 2016: Made 38 relief appearances for High-A Modesto ... went 0-1 with a 2.73 ERA (26.1 IP, 8 ER) in 18 appearances in the second half ... 2015: Appeared in 10 games across two levels ... pitched a scoreless outing in nine of the 10 games ... 2014: Appeared in 20 games with four starts for Rookie Level Grand Junction in his first professional season ... went 0-1 with a 3.55 ERA (12.2 IP, 5 ER) as a starter, 3-0 with a 1.91 ERA (28.1 IP, 6 ER) out of the bullpen, striking out 33 and walking four.

i ear	i eaiii	**		ENA	G	G3	CG	3110	GF	3 4	IF		n	En	пп	пв	ВВ	IDD	30	** -	DI
2014	Grand Junction	3	- 1	2.41	20	4	0	0	- 1	- 1	41.0	38	18	- 11	5	2	- 11	0	41	3	0
2015	Boise	2	0	2.25	9	0	0	0	3	- 1	12.0	8	3	3	0	0	2	0	17	0	0
	Modesto	0	0	0.00	- 1	0	0	0	- 1	0	1.0	- 1	- 1	0	0	0	0	0	3	0	0
2016	Modesto	2	2	4.26	38	0	0	0	17	- 1	50.2	41	31	24	4	- 1	30	0	66	4	0
2017	Lancaster	10	-1	2.50	15	15	0	0	0	0	90.0	82	28	25	4	3	32	0	62	3	- 1
	Hartford	- 1	3	10.64	9	8	0	0	0	0	34.2	56	44	41	7	- 1	19	0	37	2	0
Mino	r League Totals	18	7	4.08	92	27	0	0	22	3	229.1	226	125	104	20	7	94	0	226	12	



Vear Team

G GS CG SHO GE SV

Schreiber, Brad

Right-Handed Pitcher

Born: Feb. 13, 1991 in Appleton, Wisc.

WT: 225

B/T: R/R

Hometown: Menasha, Wisc.

School: Purdue

Obtained: Signed as a Minor League free agent on July 25, 2017.

2017: Made 30 relief appearances and one start with Double-A Montgomery in the Tampa Bay organization prior to being released in July ... made 11 relief appearances for High-A Lancaster after he was signed by the Rockies ... 2016: Made 40 relief appearances and one start across three levels in the Tampa Bay organization, going 1-4 with a 4.72 ERA (55.1 IP, 29 ER) ... 2015: Named a MiLB. com Organization All-Star as well as a Florida State League Mid-Season and Post-Season All-Star ... split the season between High-A Charlotte and Double-A Montgomery, going 2-5 with a 2.60 ERA (62.1 IP, 18 ER) with 30 saves in 35 opportunities in 54 games ... 2014: Pitched a career-high 68.0 innings in 35 appearances with Low-A Bowling Green ... 2013: Made four relief appearances for Short-Season Hudson Valley in his first professional season ... PERSONAL: Originally signed by Tampa Bay as a non-drafted free agent, Aug. 13, 2013 ... previously selected by Minnesota in the 40th round of the 2012 First-Year Player Draft, but did not sign ... also selected by Milwaukee in the 42nd round of the 2009 First-Year Player Draft, but did not sign.

Year	Team	W	L	ERA	G	GS	CG	SHO	GF	SV	IP	Н	R	ER	HR	HB	BB	IBB	SO	WP	BK
2013	Hudson Valley	0	0	1.50	4	0	0	0	- 1	0	6.0	3	- 1	- 1	0	0	4	0	7	0	0
2014	Bowling Green	2	7	3.57	35	0	0	0	13	- 1	68.0	55	33	27	2	- 11	24	- 1	82	17	0
2015	Charlotte	0	3	1.83	30	0	0	0	25	18	34.1	17	9	7	- 1	4	- 11	0	29	4	0
	Montgomery	2	2	3.54	24	0	0	0	21	12	28.0	21	- 11	- 11	2	0	13	0	28	2	0
2016	Montgomery	- 1	2	6.06	28	0	0	0	13	7	32.2	43	24	22	4	3	12	2	26	- 1	0
	Charlotte	0	2	2.45	- 11	- 1	0	0	6	2	18.1	10	8	5	- 1	2	6	0	21	3	0
	Durham	0	0	4.15	2	0	0	0	- 1	0	4.1	6	2	2	- 1	0	- 1	0	4	0	0
2017	Montgomery	2	0	6.31	31	- 1	0	0	10	0	41.1	46	30	29	2	5	25	0	38	8	0
	Lancaster	2	- 1	5.06	- 11	0	0	0	4	0	16.0	12	10	9	3	2	5	0	19	4	0
Minor	League Totals	9	17	4.08	176	2	0	0	94	40	249.0	213	128	113	16	27	101	3	254	39	0

Schuh, Max

Left-Handed Pitcher

WT: 210 B/T: L/L

Hometown: Fresno, Calif.

Born: March 13, 1992 in Fresno, Calif. **Obtained:** Signed as a Minor League free agent on Aug. 7, 2016.

School: UCLA

2017: Made 39 relief appearances for High-A Lancaster, the fourth-most on the club ... was 1-4 with a 7.52 ERA (20.1 IP, 17 ER) in 18 first-half appearances, I-1 with a 3.54 ERA (28.0 IP, 11 ER) in 21 appearances in the second half ... 2016: Made 12 relief appearances and two starts for High-A Frederick in the Baltimore Orioles organization before being released June 23 ... was signed by the Rockies on Aug. 7 and assigned to High-A Modesto where he made eight relief appearances ... 2015: Made 24 relief appearances for Low-A Delmarva ... recorded his first professional save on Aug. 16 vs. Lakewood ... tossed at least two innings in 13 of his 24 appearances ... 2014: Made nine relief appearances for Short-Season Aberdeen in his first season ... earned his first professional win in his first outing, July 23 ... PERSONAL: Originally drafted by Baltimore in the seventh round of the 2014 First-Year Player Draft ... was a quarterback at UCLA for his first two seasons (2010-11) and did not join the baseball team until 2012.

Year	Team	W	L	ERA	G	GS	CG S	SHO	GF	SV	IP	Н	R	ER	HR	HB	BB	IBB	SO	WP	BK
2014	Aberdeen	2	0	5.25	9	0	0	0	4	0	12.0	15	7	7	0	0	4	0	12	2	- 1
2015	Delmarva	0	-1	1.79	24	0	0	0	15	3	40.1	39	14	8	0	- 1	15	0	36	8	0
2016	Frederick	0	3	9.95	14	2	0	0	- 1	0	19.0	28	26	21	2	4	17	0	21	6	- 1
	Modesto	0	0	2.70	8	0	0	0	0	0	10.0	- 11	3	3	2	0	6	0	10	- 1	0
2017	Lancaster	2	5	5.21	39	0	0	0	20	- 1	48.1	54	33	28	8	5	27	0	57	10	0
Minor	r League Totals	4	9	4.65	94	2	0	0	40	4	129.2	147	83	67	12	10	69	0	136	27	2

Serven, Brian

<u>Catcher</u>

HT: 6-0 **WT**: 195

B/T: R/R

Hometown: Palm Desert, Calif.
School: Arizona State

Born: May 5, 1995 in Palm Desert, Calif.

Obtained: Selected in the fifth round of the 2016 First-Year Player Draft.

2017: Started 49 games at catcher for Low-A Asheville ... recorded a 46% caught stealing percentage (31-for-67) ... batted .305 (39-for-128) in the second half ... 2016: Started 32 games at catcher for Rookie Level Grand Junction in his first professional season ... batted .293 (12-for-41) vs. left-handed pitchers.

Year	Team	AVG	G	AB	R	Н	2B	3B	HR	RBI	SAC	SF	HBP	BB	IBB	SO	SB	CS	GIDP	OBP SL	LG
2016	Grand Junction	.203	34	133	11	27	7	0	- 1	16	1	- 1	- 1	7	0	22	0	3	3	.246 .2	278
2017	Asheville	.280	49	168	22	47	14	- 1	- 1	19	3	2	6	20	0	29	3	4	2	.372 .3	193
Mino	League Totals	.246	83	30 I	33	74	21	- 1	2	35	4	3	7	27	0	51	3	7	5	.320 .34	42

Smith, Shameko

Right-Handed Pitcher

HT: 6-1 **WT:** 190 **Born:** June 4, 1997 in Abaco, Bahamas

B/T: R/R

Hometown: Freeport, Bahamas School: Polk State CC

Obtained: Selected in the 13th round of the 2017 First-Year Player Draft.

2017: Appeared in nine games out of the bullpen for Rookie Level Grand Junction in his first season ... recorded a save in his first appearance.

Year	Team	W	L	ERA	G	GS	CG S	SHO	GF	SV	IP	Н	R	ER	HR	НВ	ВВ	IBB	SO	WP	BK
2017	Grand Junction	0	0	6.00	9	0	0	0	3	- 1	12.0	17	- 11	8	- 1	2	2	0	7	- 1	- 1
Mino	r League Totals	0	0	6.00	9	0	0	0	3	- 1	12.0	17	- 11	8	- 1	2	2	0	7	- 1	T

Snyder, Taylor B/T: R/R

Hometown: Elk Ridge, Utah Born: Sept. 28, 1994 in Elk Ridge, Utah School: Colorado State-Pueblo

Obtained: Selected in the 13th round of the 2016 First-Year Player Draft.

2017: Started at all four infield positions, primarily playing shortstop ... batted .194 (30-for-155) with two home runs in the first half, .258 (50-for-194) with nine home runs in the second half ... 2016: Hit seven home runs for Rookie Level Grand Junction, tied for the most on the club ... hit .369 (24-for-65) with three home runs and 14 RBI in August ... saw time at all four infield positions but played third base and shortstop predominantly ... PERSONAL: Led the Rocky Mountain Athletic Conference in RBI and tied for the league lead in home runs for Colorado State-Pueblo in 2016 ... his father, Cory Snyder, played nine seasons for the Cleveland Indians (1986-1990), Chicago White Sox (1991), Toronto Blue Jays (1991), San Francisco Giants (1992) and Los Angeles Dodgers (1993-94).

AVG G RBI SAC SF HBP BB IBB SO SB GIDP OBP SLG Year Team HR 2016 Grand Junction .287 171 32 49 15 27 19 50 .372 .520 2017 Asheville 229 98 349 37 7 9 275 390 39 80 21 11 3 2 16 1 106 17 .309 .433 Minor League Totals .248 520 24

Infielder Spanberger,

HT: 6-3 B/T: L/R Hometown: Granite City, III. Born: Nov. 1, 1995 in Granite City, III. School: Arkansas

Obtained: Selected in the sixth round of the 2017 First-Year Player Draft.

2017: Hit 19 home runs for Rookie Level Grand Junction, tied for the second-most in the Pioneer League ... ranked fifth in the league in slugging percentage ... hit 10 home runs in 23 games in August, hitting a home run in three consecutive games on two separate occasions ... from Aug. 23-25, hit four home runs in a three game series at Orem.

Year Team 2017 Grand I SF HBP BB IBB SB AVG 2B 3B HR RBI SAC so GIDP OBP SLG G AB R н Grand Junction 294 235 15 19 51 27 .368 .617 60 49 69 2 0 71 235 368 .617 Minor League Totals .294 49 19 51 60 15

Stephens, Brett

Outfielder HT: 6-0 WT: 190 B/T: L/R Hometown: Moraga, Calif. School: Arkansas

Born: March 18, 1995 in Pasadena, Calif.

Obtained: Selected in the 28th round of the 2017 First-Year Player Draft.

2017: Hit .307 (39-for-127) in 35 games with Rookie Level Grand Junction in his first season.

AVG 2B 3B HR RBI SAC SF HBP BB IBB SO Year Team R н SB 2017 Grand lunction 127 25 39 0 17 Minor League Totals .307 127 0 .399 .417

Thanopoulos, George Right-Handed Pitcher

School: North Georgia

B/T: R/R Hometown: Highland, Calif. Born: Jan. 18, 1993 in Highland, Calif. School: Columbia

Obtained: Selected in the 27th of the 2016 First-Year Player Draft.

2017: Appeared in eight games out of the bullpen for Short-Season Boise ... 2016: Made 18 relief appearances for Rookie Level Grand Junction ... recorded five holds, the most on the club ... PERSONAL: Originally drafted by the New York Mets in the 35th round of the 2015 First-Year Player draft out of Columbia, but did not sign.

Year	Team	W	L	ERA	G	GS	CG	SHO	GF	SV	IP	н	R	ER	HR	НВ	BB	IBB	SO	WP	BK
2016	Boise	- 1	- 1	4.30	18	0	0	0	6	0	23.0	20	14	- 11	0	3	15	0	21	6	0
2017	Boise	- 1	0	3.00	8	0	0	0	3	0	9.0	8	4	3	0	- 1	6	0	6	- 1	0
Minor	League Totals	2	Т	3.94	26	0	0	0	9	0	32.0	28	18	14	0	4	21	0	27	7	0

Tidaback, Sam Catcher WT: 210 **B/T:** R/R Hometown: Plainfield, Ill.

Born: Oct. 6, 1993 in Plainfield, III.

Obtained: Signed as a Minor League free agent, May 24, 2017.

2017: Played in 19 games for Short-Season Boise, 17 as the starting catcher, after signing with the Rockies organization as a Minor League free agent ... hit a home run in consecutive games, July 8-10 ... 2016: Appeared at three levels in his first professional season, batting a combined .219 (16-for-73) in 20 games ... PERSONAL: Originally drafted by Chicago-CL in the 21st round of the 2016 First-Year Player Draft.

Year	Team	AVG	G	AB	R	Н	2B	3B	HR	RBI	SAC	SF	HBP	BB	IBB	so	SB	CS	GIDP	OBP	SLG
2016	AZL Cubs	.300	3	10	3	3	2	0	0	0	0	0	0	- 1	0	2	0	0	0	.364	.500
	South Bend	.333	3	12	0	4	- 1	0	0	2	0	0	0	0	0	5	0	0	0	.333	.417
	Eugene	.176	14	51	5	9	3	- 1	- 1	7	0	3	- 1	4	0	18	0	0	0	.237	.333
2017	Boise	.283	19	60	8	17	- 1	0	3	8	0	2	2	9	0	15	- 1	3	- 1	.384	.450
Minor	League Totals	.248	39	133	16	33	7		4	17	0	5	3	14	0	40	- 1	3	- 1	.323	.406



B/T: R/R

Hometown: Springfield, III. Born: July 18, 1995 in Springfield, Ill. School: Sacred Heart-Griffin HS (III.)

Obtained: Signed as a Minor League free agent, Dec. 8, 2017.

2017: Played in 26 combined games between Rookie Level Billings, Low-A Dayton and High-A Daytona, batting a career-high .202 (19-for-94) ... 2016: Appeared in a career-high 76 games between Rookie Level Billings and Low-A Dayton, batting .171 (43-for-251) with a career-high five home runs ... 2015: Spent the season with Rookie Level Billings, starting 29 games at catcher ... recorded 14 caught stealings in 38 stolen base attempts (36%) ... 2014: Appeared in 14 games with the Arizona League Reds in his first professional season ... PERSONAL: Originally selected by Cincinnati in the 11th round of the 2014 First-Year Player draft.

Year	Team	AVG	G	AB	R	н	2B	3B	HR	RBI	SAC	SF	HBP	BB	IBB	so	SB	CS	GIDP	OBP	SLG
2014	AZL Reds	.057	14	35	2	2	0	0	0	4	0	2	- 1	4	0	21	0	0	0	.167	.057
2015	Billings	.179	34	106	-11	19	3	- 1	2	8	2	0	3	5	0	53	- 1	0	0	.237	.283
2016	Dayton	.158	49	158	10	25	6	- 1	- 1	10	- 1	0	0	10	0	67	0	0	2	.208	.228
	Billings	.194	27	93	12	18	- 1	- 1	4	13	0	0	- 1	7	0	37	4	- 1	- 1	.257	.355
2017	Billings	.300	- 11	40	4	12	4	0	3	9	0	0	- 1	- 1	0	13	0	0	- 1	.333	.625
	Dayton	.109	13	46	2	5	- 1	0	0	3	0	0	- 1	- 1	0	26	0	0	0	.146	.130
	Daytona	.250	2	8	0	2	0	0	0	0	0	0	0	0	0	3	0	0	- 1	.250	.250
Minor	r League Totals	.171	150	486	41	83	15	3	10	47	3	2	7	28	0	220	5	T	5	.226	.276

WT: 185

B/T: R/R

Hometown: Los Angeles, Calif.

School: San Diego State

Born: May 30, 1996 in Los Angeles, Calif.

Obtained: Selected in the 16th round of the 2017 First-Year Player Draft.

WT: 225

2017: Named a Pioneer League Post-Season All-Star after batting .347 (60-for-173) for Rookie Level Grand Junction ... started 20 games at shortstop, 17 games at third base and eight games at second base.

Year	Team	AVG	G	AB	R	н	2B	3B	HR	RBI	SAC	SF	HBP	ВВ	IBB	so	SB	CS	GIDP	OBP	SLG
2017	Grand Junction	.347	46	173	30	60	13	2	7	32	2	2	4	9	0	28	7	4	- 1	.388	.566
Mino	r League Totals	.347	46	173	30	60	13	2	7	32	2	2	4	9	0	28	7	4	ı	.388	.566

B/T: R/R

<u>Tyler, Robert</u>

Right-Handed Pitcher Hometown: Cordele, Ga.

School: Georgia

Born: June 18, 1995 in Cordele, Ga. Obtained: Selected in Competitive Balance Round A (38th overall) of the 2016 First-Year Player Draft.

2017: Did not pitch ... 2016: Made five starts for Short-Season Boise in his first professional season ... pitched less than two innings in four of his five starts ... PERSONAL: Was ranked the 25th overall prospect by MLB.com prior to the 2016 First-Year Player Draft ... was originally drafted by the Baltimore Orioles in the 28th round of the 2013 MLB First-Year Player Draft out of Crisp County High School in Cordele, Ga.

Year	Team	W	L	ERA	G	GS	CG :	SHO	GF	SV	IP	Н	R	ER	HR	HB	BB	IBB	SO	WP	BK
2016	Boise	0	2	6.43	5	5	0	0	0	0	7.0	2	- 11	5	0	- 1	16	0	5	9	0
2017	Did not pitch	-	-	-	-	-	-	-	-	-	-	-	-	-	-	-	-	-	-	-	-
Mino	League Totals	0	2	6.43	5	5	0	0	0	0	7.0	2	- 11	5	0		16	0	5	9	0

Valdespina, Justin

Right-Handed Pitcher

B/T: R/R Hometown: Garfield, N.J. Born: March 20, 1995 in Garfield, N.J. School: Southern New Hampshire

Obtained: Selected in the 15th round of the 2016 First-Year Player Draft.

2017: Started 15 games for Rookie Level Grand Junction, the most on the club and tied for the most starts in the Pioneer League ... 2016: Made three scoreless relief appearances for Rookie Level Grand Junction in his first professional season.

Year	Team	w	L	ERA	G	GS	CG	SHO	GF	sv	IP	н	R	ER	HR	НВ	ВВ	IBB	so	WP	вк
2016	Grand Junction	0	0	0.00	3	0	0	0	0	0	3.0	3	0	0	0	0	0	0	2	0	0
2017	Grand Junction	3	6	5.97	15	15	0	0	0	0	75.I	110	59	50	12	6	25	0	40	7	0
N41	L. C. C. C. T. C. C. L.	-	,	F 74	10	1.5	^	^	^	^	70.1	113		FA	12	-	25	_	43	7	_

Valdez, Jef

Right-Handed Pitcher

HT: 6-1 B/T: R/R Hometown: Hato Mayor, D.R. Born: Aug. 20, 1995 in Hato Mayor, D.R. School: N/A

Obtained: Signed as a non-drafted international free agent, May 8, 2015.

2017: Recorded 10 saves for Rookie Level Grand Junction, second-most in the Pioneer League ... scoreless in each of his last six appearances to end the season ... 2016: Recorded six saves and 11 holds for the DSL Rockies before being promoted to Rookie Level Grand Junction at the end of the season ... his 10 holds were the most in the Dominican Summer League ... 2015: Made two appearances for the DSL Rockies in his first professional season.

Year	Team	W	L	ERA	G	GS	CG	SHO	GF	SV	IP	Н	R	ER	HR	НВ	ВВ	IBB	SO	WP	ВК
2015	DSL Rockies	0	-1	15.00	2	- 1	0	0	0	0	3.0	4	5	5	0	- 1	4	0	- 1	0	0
2016	DSL Rockies	- 1	2	2.43	29	0	0	0	-11	6	33.1	23	- 11	9	- 1	2	9	0	32	7	0
	Grand Junction	0	0	18.00	2	0	0	0	0	0	2.0	4	4	4	2	0	- 1	0	- 1	- 1	0
2017	Grand Junction	2	3	4.20	27	0	0	0	25	10	30.0	27	18	14	4	3	8	0	48	4	- 1
Minor	r League Totals	3	6	4.21	60	- 1	0	0	36	16	68.I	58	38	32	7	6	22	0	82	12	



Vilade, Ryan

HT: 6-2

WT: 195

B/T: R/R

Hometown: Stillwater, Okla.

Born: Feb. 18, 1999 in Frisco, Texas School: Stillwater HS

Obtained: Selected in the second round (48th overall) of the 2017 First-Year Player Draft.

2017: Named a Pioneer League Mid-Season All-Star in his first professional season ... at the midway point, led the league with a .455 on-base percentage and ranked fourth with a 1.000 OPS ... went 2-for-4 with a home run in his first game, June 26 at Idaho Falls ... started 30 games at shortstop ... played his last game on Aug. 12 ... PERSONAL: Selected with the Rockies first pick in the 2017 First-Year Player Draft ... was named the Gatorade Player of the Year in Oklahoma his senior season at Stillwater High School after batting .410 with seven home runs and 34 RBI ... father, James, is an assistant baseball coach at Oklahoma State University where Ryan was committed to play had he not signed.

Year	Team	AVG	G	AB	R	н	2B	3B	HR	RBI	SAC	SF	HBP	вв	IBB	so	SB	cs	GIDP	OBP SL	.G
2017	Grand Junction	.308	33	117	23	36	3	2	5	21	0	- 1	- 1	27	0	31	5	5	4	.438 .49	96
Minor	r League Totals	.308	3	117	23	36	3	2	5	21	0	- 1	ı	27	0	31	5	5	4	.438 .49	96

Wall, Forrest Infielder
HT: 6-0 WT: 175 B/T: L/R Hometown: Winter Park. Fla.

HT: 6-0 WT: 175 B/T: L/R Hometown: Winter Park, Fla.

Born: Nov. 20, 1995 in Orlando, Fla.

School: Orangewood Christian HS (Fla.)

Obtained: Selected in the first round (35th overall) of the 2014 First-Year Player Draft.

2017: Played in 22 games with High-A Lancaster prior to XXX and missing the remainder of the season ... started 17 games in center field and two games in left field, his first experience in the outfield ... 2016: Recorded a career-high 121 hits and 56 RBI for High-A Modesto ... went 5-for-8 with eight total bases April 15 vs. Stockton, setting career-highs in hits and total bases ... 2015: Played a majority of the season with Low-A Asheville with the exception of a four-game rehab stint with Short-Season Boise ... was named MiLB.com Organization All-Star ... also named South Atlantic League Player of the Week June 29 ... 2014: Started 30 games at second base for Rookie Level Grand Junction in his first professional season ... led the team in runs (48), tied for the team lead in triples (six) and was tied for second in walks (27) ... was named MiLB.com Organization All-Star after the season ... ranked the seventh-best prospect in the Rockies system by Baseball America ... PERSONAL: Was committed to North Carolina prior to signing with the Rockies ... was rated the #34 overall prospect in the 2014 draft by Baseball America.

Year	Team	AVG	G	AB	R	н	2B	3B	HR	RBI	SAC	SF	HBP	BB	IBB	SO	SB	CS	GIDP	OBP	SLG
2014	Grand Junction	.318	41	157	48	50	6	6	3	24	3	- 1	0	27	0	32	18	5	3	.416	.490
2015	Boise	.500	4	10	4	5	0	0	0	- 1	0	- 1	0	6	0	2	2	2	0	.647	.500
	Asheville	.280	99	361	57	101	16	10	7	46	7	4	3	41	0	72	23	9	3	.355	.438
2016	Modesto	.264	120	459	57	121	16	4	6	56	10	5	6	41	0	97	22	- 11	4	.329	.355
2017	Lancaster	.299	22	87	17	26	4	- 1	3	16	- 1	- 1	0	9	0	16	5	3	0	.361	.471
Minor	League Totals	.282	286	1074	183	303	42	21	19	143	21	12	9	124	0	219	70	30	10	.358	.413

Watson, Derrik

Right-Handed Pitcher

HT: 6-2 **WT**: 175 **B/T**: R/R

Hometown: St. Louis, Mo. School: Murray State

Born: Aug. 21, 1994 in St. Louis, Mo.

Obtained: Selected in the 25th round of the 2017 First-Year Player Draft.

2017: Appeared in 14 games out of the bullpen for Rookie Level Grand Junction in his first season ... earned his first professional win Aug. 23 at Orem after tossing a scoreless eighth inning.

Year	Team	W	L	ERA	G	GS	CG	SHO	GF	SV	IP	н	R	ER	HR	HB	BB	IBB	SO	WP	BK
2017	Grand Junction	- 1	-1	8.15	14	0	0	0	2	0	17.2	20	19	16	0	3	9	0	14	2	0
Mino	r League Totals	- 1	- 1	8.15	14	0	0	0	2	0	17.2	20	19	16	0	3	9	0	14	2	0

Weeks, Drew
HT: 6-1 WT: 180 B/T: R/R Hometown: Green Cove Springs, Fla.

Born: June 9, 1993 in Orange Park, Fla.

School: University of North Florida

Obtained: Selected in the seventh round of the 2014 First-Year Player Draft.

2017: Named an Eastern League Mid-Season All-Star in right field ... led the club with 17 home runs and 69 runs scored, both career highs ... 69 runs scored ranked seventh in the league ... hit seven home runs in July, including two multi-home run games within a five game span ... 2016: Was the starting right fielder for High-A Modesto ... hit a career-high eight home runs ... hit .260 (58-for-223) with 11 doubles and six home runs in the second half ... 2015: Hit a combined .283 (137-for-484) with 29 doubles, five triples, seven home runs, 70 RBI and 29 stolen bases between Low-A Asheville and High-A Modesto ... 2014: Appeared in a team-high 56 games for Short-Season Tri-City ... led the Dust Devils in at-bats (217) and triples (four), tied for the team lead in total bases (90),

was second in runs (33) and hits (61) and was third in doubles (15) and RBI (26).

Year	Team	AVG	G	AB	R	Н	2B	3B	HR	RBI	SAC	SF	HBP	BB	IBB	SO	SB	CS	GIDP	OBP	SLG
2014	Tri-City	.281	56	217	33	61	15	4	2	26	2	- 1	2	19	0	47	9	6	3	.343	.415
2015	Asheville	.290	88	335	46	97	24	5	6	55	- 1	6	5	34	- 1	48	26	6	5	.358	.445
	Modesto	.268	41	149	16	40	5	0	- 1	15	3	2	2	-11	- 1	26	3	2	4	.323	.322
2016	Modesto	.233	111	424	52	99	16	4	8	57	6	7	0	35	3	101	- 11	10	8	.288	.347
2017	Hartford	.245	128	470	69	115	22	2	17	63	2	3	7	41	- 1	114	13	14	8	.313	.409
Minor	r League Totals	.258	424	1595	216	412	82	15	34	216	14	19	16	140	6	336	62	38	28	.321	.392



Welker, Colton B/T: R/R Hometown: Coral Springs, Fla.

Born: Oct. 9, 1997 in Coral Springs, Fla.

School: Stoneman Douglas HS

Obtained: Selected in the fourth round of the 2016 First-Year Player Draft.

2017: Batted .350 (89-for-254) in 67 games with Low-A Asheville ... batted .408 (40-for-98) with four home runs in 25 games in May ... named the South Atlantic League Player of the Week May 15-21 after batting .478 (11-for-23) with five doubles and two home runs in six games ... 2016: Appeared in 51 games, including 48 starts at third base, for Rookie Level Grand Junction in his first professional season ... was named a Pioneer League Mid-Season All-Star and MiLB.com Organization All-Star ... batted .373 (38-for-102) in the second half and .380 (19-for-50) off left-handed pitchers ... PERSONAL: Was committed to the University of Miami prior to signing with the Rockies ... was named the Sun Sentinel 2016 Player of the Year in Florida his senior season with Stoneman Douglas High School.

Year	Team	AVG	G	AB	R	Н	2B	3B	HR	RBI	SAC	SF	HBP	BB	IBB	SO	SB	CS	GIDP	OBP	SLG
2016	Grand Junction	.329	51	210	38	69	15	2	5	36	0	3	- 1	13	0	28	6	4	3	.366	.490
2017	Asheville	.350	67	254	32	89	18	- 1	6	33	0	2	5	18	3	42	5	7	6	.401	.500
Minor	League Totals	.341	118	464	70	158	33	3	- 11	69	0	5	6	31	3	70	- 11	- 11	9	.385	.496

Welmon, Colin

Right-Handed Pitcher

B/T: L/R

Hometown: Santa Ana, Calif. School: Loyola Marymount

Born: Aug. 7, 1992 in Santa Ana, Calif.

Obtained: Selected in the eighth round of the 2015 First-Year Player Draft.

2017: Started 13 games for High-A Lancaster, going 3-2 with a 6.32 ERA (72.2 IP, 51 ER) ... made his last start of the season on June 10 ... 2016: Made 32 relief appearances and four starts for High-A Modesto ... was 1-2 with a 3.10 ERA (40.2 IP, 14 ER) in 18 appearances, three starts, at home and 0-3 with an 8.07 ERA (29.0 IP, 26 ER) in 18 appearances, one start, on the road ... his last four appearances of the season were all starts, finishing 0-3 with a 4.57 ERA (21.2 IP, 11 ER) ... 2015: Made a team-high 12 starts for Short-Season Boise in his first professional season ... did not allow an earned run over his last two starts, a span of 10 innings pitched.

Year	Team	W	L	ERA	G	GS	CG	SHO	GF	SV	IP	н	R	ER	HR	НВ	BB	IBB	SO	WP	BK
2015	Boise	2	5	4.20	12	12	0	0	0	0	49.1	56	31	23	2	- 1	15	0	37	6	0
2016	Modesto	- 1	5	5.17	36	4	0	0	12	0	69.2	85	45	40	10	3	28	2	56	4	- 1
2017	Lancaster	3	2	6.32	13	13	0	0	0	0	72.2	94	54	51	18	2	20	0	51	3	0
Minor	League Totals	6	12	E 3E	61	20	0	0	12	Λ.	1012	235	130	114	3.0	6	63	2	144	13	

Wernes, Bobby

Infielder

Hometown: Overland Park, Kan. **HT:** 6-3 WT: 200 **B/T:** R/R Born: July 4, 1994 in Overland Park, Kan. School: Arkansas

Obtained: Signed as a Minor League free agent, May 9, 2017.

2017: Was released by the Houston Astros at the end of Spring Training and signed by the Rockies in May ... played four games with Short-Season Boise before being promoted to Low-A Asheville ... started 32 games at third base for the Tourists ... hit four of his five home runs in July ... 2016: Appeared in 94 games with Low-A Quad Cities in the Houston organization ... started a majority of his games at third base but also saw 15 starts at second base ... 2015: Was named a New York-Penn League Mid-Season All-Star with Short-Season Tri-City ... led the league with a .346 batting average, 20 points higher than the second-best average ... PERSONAL: Originally selected by Houston in the 30th round of the 2015 First-Year Player Draft.

Year	Team	AVG	G	AB	R	н	2B	3B	HR	RBI	SAC	SF	НВР	ВВ	IBB	so	SB	cs	GIDP	ОВР	SLG
2015	Tri-City	.346	53	188	32	65	8	0	0	29	3	- 1	3	27	0	27	3	2	2	.434	.388
2016	Quad Cities	.215	94	317	30	68	17	- 1	0	16	3	2	2	36	0	61	4	2	13	.297	.274
2017	Boise	.385	4	13	2	5	- 1	0	- 1	- 1	0	0	0	- 1	0	- 1	0	0	0	.429	.692
	Asheville	.290	66	252	42	73	25	0	5	34	3	2	6	30	0	43	3	2	4	.376	.448
Mino	r League Totals	.274	217	770	106	211	51	- 1	6	80	9	5	- 11	94	0	132	10	6	19	.359	.366

White, Max Outfielder

HT: 6-2 **WT:** 175 B/T: L/L

Hometown: Williston, Fla. Born: Oct. 10, 1993 in Williston, Fla. School: Williston HS (Fla.)

Obtained: Selected in the second round of the 2012 First-Year Player Draft. 2017: Appeared in a career-high 113 games with Double-A Hartford ... recorded a career-high 22 doubles and 52 walks ... 2016:

Started 71 games in left field, 15 games in center field and one game in right field for High-A Modesto ... set career highs in hits, total bases (155), doubles and stolen bases ... his 36 stolen bases were second-most in the California League behind teammate Wes Rogers ... 2015: Spent a majority of the season with Low-A Asheville with the exception of a three game rehab assignment with Short-Season Boise ... was named a Baseball America Low Class A All-Star ... 34 stolen bases were tied for eighth-most in the South Atlantic League ... had he reached the minimum number of at-bats, his .425 on-base percentage would have been best in the SAL ... 2014: Played in 103 games for Low-A Asheville in his third professional season ... his five triples were tied for third-most on the club ... 2013: Spent the entire year with Low-A Asheville, making 67 starts in center field ... 2012: In his first professional season, made 35 starts in the outfield at Rookie Level Grand Junction ... rated as the 25th-best prospect in the Rockies organization by Baseball America.

Year	Team	AVG	G	AB	R	н	2B	3B	HR	RBI	SAC	SF	HBP	BB	IBB	SO	SB	CS	GIDP	OBP	SLG
2012	Grand Junction	.200	50	170	30	34	5	3	4	18	- 1	- 1	2	29	0	72	6	5	3	.322	.335
2013	Asheville	.226	72	243	25	55	16	- 1	3	21	2	2	2	20	0	79	- 11	8	3	.288	.337
2014	Asheville	.229	103	350	56	80	19	5	6	39	5	2	6	37	0	153	22	2	2	.311	.363
2015	Boise	.375	3	8	4	3	0	2	0	- 1	0	0	0	3	0	2	- 1	0	0	.545	.875
	Asheville	.306	71	248	58	76	13	7	9	36	3	- 1	5	47	- 1	84	34	15	5	.425	.524
2016	Modesto	.238	109	407	43	97	20	7	8	39	2	2	6	38	2	139	36	7	4	.311	.381
2017	Hartford	.243	113	371	55	90	22	4	7	24	4	2	- 1	52	0	118	24	13	5	.336	.380
Minor	League Totals	.242	521	1797	271	435	95	29	37	178	17	10	22	226	3	647	134	50	22	.332	.389



Williams, Hunter

Left-Handed Pitcher

B/T: L/L Hometown: Mosley, Va. Born: Feb. 7, 1996 in Mosley, Va. School: Cosby HS (Va.)

Obtained: Selected in the 11th round of the 2017 First-Year Player Draft.

2017: Made 20 relief appearances for Rookie Level Grand Junction in his first professional season ... led all Grand Junction regulars with a 2.33 ERA (27.0 IP, 7 ER) ... allowed at least one run in five of his 20 appearances.

Year	Team	W	L	ERA	G	GS	CG	SHO	GF	SV	IP	н	R	ER	HR	НВ	BB	IBB	so	WP	BK
2017	Grand Junction	2	0	2.33	20	0	0	0	5	0	27.0	27	7	7	0	- 1	- 11	0	30	0	- 1
Mino	r League Totals	2	0	2.33	20	0	0	0	5	0	27.0	27	7	7	0	I	- 11	0	30	0	

B/T: L/L

Wynkoop, Jack

Left-Handed Pitcher

Hometown: Virginia Beach, Va. School: South Carolina

Born: Nov. 2, 1993 in Virginia Beach, Va.

Obtained: Selected in the sixth round of the 2015 First-Year Player Draft.

2017: Started 24 games for Double-A Hartford, going 5-11 with a 4.44 ERA (150.0 IP, 74 ER) ... tossed the first two complete games of his career, the most on the club ... was I-5 with a 5.40 ERA (60.0 IP, 36 ER) at home, 4-6 with a 3.80 ERA (90.0 IP, 38 ER) on the road ... 2016: Split the season between Low-A Asheville and High-A Modesto, going a combined 13-5 with a 3.11 ERA (170.2 IP, 59 ER), 12 walks an 144 strikeouts ... was named the South Atlantic League Pitcher of the Week Aug. 14 after going 2-0 with a 0.00 ERA in 12 innings pitched ... overall in August, went 4-0 with a 1.03 ERA (35.0 IP, 4 ER), one walk and 32 strikeouts ... 2015: Made II total appearances, nine starts, for Short-Season Boise in his first professional season ... surrendered three or fewer runs in 10 of 11 outings.

Year	Team	W	L	ERA	G	GS	CG	SHO	GF	SV	IP	н	R	ER	HR	HB	BB	IBB	SO	WP	BK
2015	Boise	2	4	4.25	- 11	9	0	0	- 1	0	48.2	52	28	23	6	2	8	0	34	- 1	0
2016	Asheville	6	3	3.47	14	14	0	0	0	0	93.1	107	49	36	12	- 1	7	0	73	- 1	0
	Modesto	7	2	2.68	14	14	0	0	0	0	77.1	80	27	23	5	3	5	0	71	2	- 1
2017	Hartford	5	П	4.44	24	24	2	0	0	0	150.0	170	80	74	17	2	66	0	80	0	- 1
Minor	League Totals	20	20	3.80	63	61	2	0	0	0	369.1	409	184	156	40	12	42	0	258	4	2

Zimmerman, Michael

0 0

3.86

Left-Handed Pitcher

B/T: L/L HT: 6-2 Hometown: Naples, Fla. School: Gulf Coast HS (Fla.)

Born: Aug. 13, 1996 in Naples, Fla.

2017 Grand Junction

Minor League Totals

Obtained: Selected in the 11th round of the 2015 First-Year Player Draft.

0

14

2017: Made one appearance for Rookie Level Grand Junction on July 28, his only appearance of the season ... 2016: Made nine starts for Short-Season Boise, allowing at least one run in each of them ... 2015: Made II total appearances, five starts, for Rookie Level Grand Junction in his first professional season ... went 0-0 with a 4.02 ERA (15.2 IP, 7 ER) in five starts, 2-0 with a 6.10 ERA

(10.1	IP, / EK) IN SIX	relie	т ар	pearanc	es.																	
Year	Team	w	L	ERA	G	GS	CG	SHO	GF	SV	IP	н	R	ER	HR	НВ	ВВ	IBB	so	WP	вк	
2015	Grand Junction	2	0	4.85	-11	5	0	0	- 1	0	26.0	35	14	14	- 1	3	7	0	16	- 1	0	
2016	Boise	- 1	8	6.52	9	9	0	0	0	0	38.2	54	48	28	4	4	29	0	29	6	0	

67.0 92 63



R

Media Information

Communications & Marketing Department

Email addresses: (First name).(Last name)@Rockies.com



Jill Campbell
Vice President Communications & Marketing
(303) 312-2223



Warren Miller Senior Director -Communications (303) 312-2326



Cory Little Supervisor -Communications (303) 312-2232



Nick Parson Coordinator -Communications (303) 312-2327



Abby Sanders
Assistant- Spanish Translator
Communications
(303) 312-2229



Julian Valentin
Director Digital Media & Publications
(303) 312-2291



Lauren Jacaruso
Assistant Digital Media & Publications
(303) 312-2254



Sarah Topf Editor/Designer -Communications & Marketing (303) 312-2201



Erin Shneider
Coordinator Communications & Marketing
(303) 312-2274



Matt Dirksen Team Photographer (303) 312-2292

2018 MEDIA POLICIES

Please work with us to provide an environment that operates efficiently for everyone involved, including the players and fans. We respectfully remind you that you are a guest in our park and ask that you have the courtesy to work within the guidelines of MLB and Colorado Rockies policies. In order to sustain precedent, any violation of these guidelines will result in immediate revocation of your credential and future access to Coors Field. While within the park, members of the media, their agents and personnel, shall at all times be subject to the direction and/or supervision of the Colorado Rockies.

WORKING PRESS CREDENTIALS

Season and daily press credentials are issued with the intention that they will be utilized for the <u>working press</u> in order to provide coverage of the Rockies at Coors Field. Requests for daily credentials must come directly from the affiliation's editor, producer or director. It is the responsibility of the requesting affiliation to confirm story assignment and subsequent approval/denial of access to the game in question.

Media affiliates wishing to apply for credentials for the 2018 season must do so through MLB's online credentialing system at credentials.mlb.com. Please contact Nick Parson (nick.parson@rockies.com) with any credential issues and/or questions.

PHOTO CREDENTIALS

Season and daily photo credentials are issued only to photographers on assignment for legitimate news-gathering organizations and representatives of companies licensed by Major League Baseball. Requests must follow the procedure outlined above. The Colorado Rockies do not credential freelance photographers. All flash photography is prohibited at Coors Field. Please be advised that priority in all photo bays will be granted to news organizations on nightly deadlines. All mono and tripods are permitted pregame or postgame on the field but not during the game. Any use of photographs taken other than for news-gathering purposes or MLB officially licensed products will be considered a

violation of existing trademark and copyright restrictions. As an opportunity to change locations mid-game, photographers are permitted to move along the warning track behind home plate between the first and third-base photo bays at the conclusion of the second, fourth and sixth inning; photographers are prohibited from stopping and photographing while changing photo bays. Permission to shoot behind home plate, via the Infinity Club, in the first inning will be granted based on available space and priority. Still photographers wishing to gain access to the clubhouse must receive advance clearance from the Rockies Communications Department.

INTERNET MEDIA

Only licensees of Major League Baseball Enterprises have exclusive rights to simulate accounts, descriptions or pitchby-pitch reproductions of Major League Baseball games on the Internet. No transmission by any other media, specifically including the Internet and any other online network, of any information about the game, including (but not limited to) any account, description, picture, video, audio, reproduction or other information concerning any MLB game will be permitted to originate from inside the ballpark (including from a camera feed already positioned within the ballpark). Reproduction of such accounts without a license from Major League Baseball Enterprises is a violation of the policies of MLB and the Colorado Rockies. A breach in such policy will result in revocation of credentials, and may be subject to litigation. The Colorado Rockies credential websites on a case-by-case basis.

PRESS DINING

A press dining room is located adjacent to the working press box on the "Lower Press" level of Coors Field, and is available to credentialed members of the media who have access to the working press box. Press meals are \$12.

LIVE TRANSMISSIONS

Affiliations not licensed by MLB, and non-rightsholders of the Colorado Rockies and MLB (television, radio and Internet sites) are prohibited from providing live telecasts, radio broadcasts, game simulations, pitch-by-pitch accounts, as



(Media Information, continued)

well as from using live or taped material originating from inside the ballpark during a period commencing with the conclusion of batting practice and ending with the conclusion of the game. Live transmissions will not be permitted until the conclusion of the club's rightsholder's (radio or television) postgame programming. Radio stations and assigned correspondents for out-of-town reports are permitted to give inning or half-inning score updates; however at no time can they file reports while play is in progress.

ROVING CAMERAS

Any camera light in the seating area of the ballpark is strictly prohibited. If a photo light comes on during the game, umpires will stop play. Still photographers must shoot from either one of the photo bays (first and third base lines). With prior approval from the Rockies Communications Department, still photographers may shoot from the TV camera wells located in the outfield along the baselines and along the upper deck, space permitting. Interviews are not permitted in the ballpark during the game unless approved by the Rockies Communications Department. If approved, interviews may only be conducted on the concourse between innings, not in the stands while the game is in progress.

WORKING PRESS BOX

Seating in the lower press box is prioritized by daily print media, visiting media relations departments, visiting beat writers and area radio, and television representatives not on the air during games. The upper press box consists of two television booths and four radio booths for live broadcasts. Keeping with MLB and club policy, no person under 18 is permitted into the press box on game days. Alcoholic beverages are prohibited from the working press box (upper and lower) prior to and during the game. The press box is equipped with wireless Internet capabilities.

FIELD ACCESS

All members of the media with credentials allowing them access onto the field may conduct interviews at specific times prior to the start of the game. The field must be cleared 50 minutes before the beginning of the game. At no time are media permitted in fair territory or anywhere outside of the first or third base bags. Alcoholic beverages are prohibited from the field at all times. There is no access from behind home plate; please use the tunnels from dugout to clubhouse. Members of the media are prohibited from standing, photographing or conducting interviews from the circle of dirt surrounding the cage while batting practice is in progress.

RADIO INTERVIEWS / CELLULAR PHONES

The use of cellular phones for radio interviews while on the field and in the clubhouse is strictly prohibited. Any and all telephone interviews must be arranged in advance with the Rockies Communications Department. The use of cellular phones for personal calls is strictly prohibited from the clubhouse and dugout.

AUTOGRAPHS

Credentialed members of the media are strictly prohibited from requesting autographs or equipment on the field, in the dugout or in the clubhouse. Officials will revoke credentials from violators immediately with no exceptions.

DRESS CODE

The media should dress in an appropriate and professional manner proper for a business casual work environment when in clubhouses, dugouts, press boxes and on the field. In accordance with the MLB/MLBPA CBA, and passed by the BBWAA, media is prohibited from wearing flip-flops, short skirts, tank tops or anything with a team logo. The dress code will be enforced by Rockies Communications staff, and

any questions on the dress code should be directed to any Rockies Communications staff member.

CLUBHOUSE ACCESS

Members of the media must have a specific working purpose to gain admittance to the clubhouse. The Rockies clubhouse opens 3-1/2 hours prior to game time and closes at the start of batting practice for Manager Bud Black's pregame availabity. Following that, the clubhouse will re-open approximately 10 minutes after the game. Access to the visiting Coors Field clubhouse will be determined by the visiting club's policies.

Clubhouse times are as follows (subject to change):

First Pitch	Clubhouse Times
1:10 p.m.	Opens at 9:40 a.m. until start of BP
2:10 p.m.	Opens at 10:40 a.m. until start of BP
6:10 p.m.	Opens at 2:40 p.m. until start of BP
6:40 p.m.	Opens at 3:10 p.m. until start of BP
7:10 p.m.	Opens at 3:40 p.m. until start of BP

MANAGER BUD BLACK AVAILABILITY

Rockies Manager Bud Black will be available to the media before and after each game, in addition to special requests. His pregame briefing is held in the dugout at the start of stretch, prior to batting practice, both on the road and at home. At home, Black's postgame press conference is held in the new interview room on the Lower Level, down the first-base line from the Rockies home clubhouse entrance, approximately 10 minutes after the game. On the road, Black is available in the visiting manager's office inside the visiting clubhouse.

SOCIAL MEDIA

In accordance with Major League Baseball, media are not permitted to use cellular phones, laptops, texting devices or similar portable equipment in the clubhouse at any time. This includes the use of social media such as Twitter, Facebook, etc. Additionally, under club rules, the use of social media in the dugout, interview room or in the clubhouse while conducting media interviews or during scheduled interview sessions is strictly prohibited. Social media use is permitted only if the interview is being broadcast live.

PREGAME BATTING PRACTICE & INFIELD SCHEDULE AT COORS FIELD

& INFIELD SCHEDULE AT COOKS FIELD
(subject to change)

	(subject t	o change)	
1:10 PM GAME		Rockies Infield	5:15-5:25
Starter Hits	10:20-10:30	Visitors Infield	5:25-5:35
Rockies Hit	10:30-11:30	Grounds Crew	5:45-6:10
Visitors Hit	11:40-12:15		
Rockies Infield	12:15-12:25	6:40 PM GAME	
Visitors Infield	12:25-12:35	Pitchers Hit	3:35-3:55
Grounds Crew	12:45-1:10	Starter Hits	3:55-4:00
		Rockies Hit	4:00-5:00
2:10 PM GAME		Visitors Hit	5:05-5:45
Starter Hits	11:20-11:30	Rockies Infield	5:45-5:55
Rockies Hit	11:30-12:30	Visitors Infield	5:55-6:05
Visitors Hit	12:35-1:15	Grounds Crew	6:15-6:40
Rockies Infield	1:15-1:25		
Visitors Infield	1:25-1:35	7:10 PM GAME	
Grounds Crew	1:45-2:10	Pitchers Hit	4:05-4:25
		Starter Hits	4:25-4:30
6:10 PM GAME		Rockies Hit	4:30-5:30
Pitchers Hit	3:05-3:25	Visitors Hit	5:35-6:15
Starter Hits	3:25-3:30	Rockies Infield	6:15-6:25
Rockies Hit	3:30-4:30	Visitors Infield	6:25-6:35
Visitors Hit	4:35-5:15	Grounds Crew	6:45-7:10



Rockies Radio Network

(See page 375 for a radio affiliate list.)



Jack Corrigan Radio Announcer - KOA

lack Corrigan celebrates his 33rd season broadcasting Major League Baseball and his 16th campaign with the Rockies Radio Network. Corrigan came to Colorado after 17 years in the Cleveland Indians television booth. In addition to his work in baseball, Corrigan was involved with play-by-play and color commentary for the Cleveland Cavaliers telecasts in the NBA for seven seasons and spent more than 15 years as the voice for college football and basketball games for the Atlantic Coast Conference, Ivy League, Mid-American Conference and Patriot League, among others.

In the summer of 2005, Jack published his first novel, Warning Track, a book about an aging baseball player dealing with the lure and repercussions of illegal supplement use. His second novel is titled Night of Destiny: 24 December 1944. It is a fictionalized account of his

late father's involvement in World War II. Hit and Run, a sequel to Warning Track, is awaiting publication.

A native Clevelander, Jack is a graduate of St. Ignatius High School and Cornell University, where he played football for four seasons while earning a B.A. in history. He received a master's degree in communications from Kent State University. He is involved with his own video company that has produced more than 100 projects for sports entities and other commercial and non-profit organizations.

lack and his wife, Lisa, have been married 41 years and they have two children. Megan, a graduate of Mercyhurst College, and her husband, John, live in Colorado with their sons, James and Daniel. Michael, a Loyola Marymount University graduate, is married to Eric and works in Chicago as the senior publicist for TheTiebar.com, an online clothing and fashion

lack, a prostate cancer survivor, is active with the Prostate Cancer Foundation and other local groups in increasing awareness and raising funds for research. Jack is on the Board of Directors for Boys Hope/Girls Hope, a privately funded, non-profit, organization that helps at-risk children. He and Lisa are also active with Seeds of Hope, a scholarship program that benefits inner city schools, Jack serves as a volunteer assistant football coach at Regis Jesuit High School in Denver after filling a similar position at St. Ignatius High School in Cleveland for more than 20 years.



Jerry Schemmel Radio Announcer - KOA

Jerry Schemmel will begin his ninth season as one of the radio voices of the Colorado Rockies.

Schemmel's voice has been heard in the Denver market prominently over the past two decades. He served as the radio play-by-play voice of the Denver Nuggets for 18 seasons, as well the radio voice of Colorado State football and basketball during the 2009-10 season. His sportscasting career spans nearly 30 years and includes radio and television play-by-play of several professional and major college sports. He also spent one year as deputy commissioner and legal counsel for the Continental Basketball Association.

Schemmel is a survivor of the crash of United Flight 232 in Sioux City, Iowa on July 19, 1989. The crash killed 112 of the 296 on board. He is the author of the book, Chosen

To Live, which chronicles the crash of flight 232 and its subsequent effects on his life. The book has been featured in such publications as Reader's Digest, Hoop Migazine, Sports Spectrum and Guideposts. In 2009, he published a second book, The Extravagant Gift. Schemmel has been a guest on several national television programs, including "Regis & Kathy Lee," "48 Hours," "CBS This Morning," "Turning Point," "Biography Channel," "National Geographic TV," "The Today Show," "The Hour of Power," "Good Morning America" and "The Oprah Winfrey Show." His story has also been aired as an extended feature on ESPN and ESPN SportsCenter.

In June of 2015, Schemmel completed the Race Across America bicycle race as part of a two-person relay team. He and partner Brad Cooper won the overall Two-Person Relay Division, covering 3,000 miles in just over seven days. The effort was a fundraiser for the construction of an orphanage in Haiti. In 2016, he was part of four-person relay that set a record for the Colorado Crossing, a 468-mile race that covers the state of Colorado from west to east. Last summer, Schemmel set the 50-plus age group record in the same race as a solo rider, finishing in 33 hours and five minutes. The effort was also a fundraiser for a veterans charity, Paws For Purple Hearts.

Schemmel spent 2009 as the head baseball coach at Metro State College of Denver, after being a volunteer assistant at the school for two years. He also served as the radio voice of the Billings Mustangs, a Minor League affiliate of the Cincinnati Reds, and as a TV play-by-play announcer for the Colorado Springs Sky Sox.

Schemmel earned a law degree in 1985 from Washburn University, after receiving his undergraduate degree from the school in 1982. He also played baseball at Washburn and later was an assistant coach at the school for three years. Schemmel grew up in Madison, S.D., and now resides in Littleton, Colo., with his wife Diane, daughter Maggie and son Ryan.

AT&T SportsNet Rocky Mountain



Drew GoodmanPlay-by-Play Announcer - AT&T SportsNet

Drew Goodman, one of the most versatile broadcasters in sports, is in his 17th year calling Colorado Rockies games.

For ten years (1994-2004), Goodman was the TV play-by-play announcer for Denver Nuggets telecasts and from 2002-04 was one of a few broadcasters to regularly call action for telecasts of two professional teams in the same year, annually logging more than 190 games between the Rockies and Nuggets. Prior to becoming the Rockies TV PXP voice in 2002, he worked select MLB national games for FSN and FX, and hosted the "Rockies Pregame Report" and "Rockies Weekly."

His work in football has been extensive, including stints calling the NFL for both NBC and FOX. He has called college football and basketball for FOX Sports NET, FX, ESPN, PAC 12

Network and AT&T SportsNet over the last thirty years and continues those chores at the conclusion of the baseball season. His work has not been limited to just the major sports as he has covered everything from the ATP Tour to track and field to World Cup skiing. Between 2012 and 2014, he co-hosted one of the top-rated radio shows in Denver for 104.3 The Fan, and currently hosts the "Charlie Blackmon Show" for the station. In January 2017, he was voted by his peers the winner of his 13th Colorado sportscaster of the year honor from the National Sportscasters and Sportscaster association.

A native of New York, Goodman received his bachelor's degree in communications from Ithaca College in 1985. He and his wife Kristi's most important endeavor is raising their three baseball players, Jacob, Zachary and Gabriel.



Jeff Huson Color Analyst - AT&T SportsNet

In 2006, Jeff Huson embarked on a new career in baseball, serving as analyst for the Colorado Rockies. When not working in the booth, Huson's insights to the game are a welcome contribution during the Rockies pregame and postgame shows on the network.

The former University of Wyoming baseball star played 15 years in professional baseball, 12 years as a utility player with the Montreal Expos, Texas Rangers, Baltimore Orioles, Milwaukee Brewers, Seattle Mariners, Anaheim Angels and Chicago Cubs. He also served as a roving infield instructor with the Chicago Cubs organization, working with Major League prospects from the Triple-A level to the Dominican Republic League from 2001 to 2005.

He played shortstop at Wyoming in 1984 and '85 after transferring from Glendale (Ariz.) Community College. In 2015, Huson was officially inducted into the University of Wyoming

Intercollegiate Athletics Hall of Fame. In 2017, Jeff was also inducted into the Glendale Community College Hall of Fame.

A native of Sedona, Ariz., Huson and his family have resided in Parker, Colo., for the past 21 years. Jeff and his wife, Wendy, are both graduates of the University of Wyoming and have three children: Lindsay, Kyle and Cody. They welcomed their first grandchild in March of 2016, a granddaughter named Tatum.



Ryan Spilborghs Color Analyst - AT&T SportsNet

Ryan Spilborghs joined the ROOT SPORTS team in 2014. As a former National League Champion with the Rockies in 2007, Spilborghs provides a unique perspective on the broadcasts. He will see additional time in the booth this season, serving as game analyst alongside play-by-play man Drew Goodman for select games.

Spilborghs also serves as a part-time co-host on MLB Network Radio, and has served as emcee at numerous charity events in the Denver area.

A Santa Barbara, Calif. native, Spilborghs was recruited to play baseball at the University of California, Santa Barbara, where he was a two-time Big West selection. After being selected in the seventh round of the 2002 MLB First-Year Player Draft by the Colorado Rockies, he spent six seasons as an outfielder for the team. Spilborghs also did his part to advance the

2007 and 2009 Rockies teams to the postseason. One of his most notable achievements came against the Giants in late August of 2009 when he hit the first walk-off grand slam in Rockies team history. Spilborghs lives in Denver with his wife, Stacey, and their children Kierra and Tatum.



Jenny Cavnar HOST/REPORTER



Conor McGahey HOST/REPORTER



Cory Sullivan HOST



Rockies Spanish Radio



Salvador Hernandez Play-by-Play Announcer - 1150 AM/96.1 FM

Salvador Hernandez was born in Parral, Chihuahua, Mexico. He has 32 years of experience working in media, mostly broadcasting baseball and basketball games. In 2005, he broadcast the Caribbean Series for 25 radio stations in Chihuahua, Mexico. Salvador has been doing the play-by-play for the Colorado Rockies for the past six seasons, and in 2015, he earned the Award of Excellence in sports coverage. In 2016, Salvador received a Certificate of Merit, an award given by the Colorado Broadcasters Association.

Salvador started playing baseball at the age of five, mainly as a pitcher and first baseman. Later, he combined the practice of the sport with the broadcasting.

Currently, Salvador is the general manager of KNRV 1150 AM/96.1 FM in Denver, a post he has held for the last seven years. He is also a sports columnist for several newspapers in the Denver metro area. Salvador has a son, Sebastian, who is now a baseball player for his high school team.



Carlos Valdez Play by Play - 1150 AM/96.1 FM

Carlos Valdez was born and raised in Mexico City and moved to the United States when he was 22 years old. Upon moving to the United States, Carlos began working in the restaurant industry, and by 1989, he had opened his own bakery in the San Fernando Valley, Calif.

Carlos played baseball for two years and then decided to be a spectator of the sport, while earning some income. He was hired by a local newspaper in California to take notes on local teams.

He left California and came to Colorado in 2000. For more than seven years, Carlos has been co-host of "Jueves Deportivo," a weekly sports show broadcast on KNRV. He continued with his bakery business here in Colorado, and today, he and his family enjoy serving the Aurora community with fresh Mexican bread.



Hector Salazar Color Analyst - 1150AM/96.1 FM

Hector Salazar was born in Morelos, Mexico, and has lived in Colorado since 2008. He attended the Carlos Septien School of Journalism in Mexico and graduated in 1991.

Hector worked for several newspapers, magazines and for some Mexican government agencies prior to moving to Colorado. In 2008, he started the talk-show "Palabras" for KNRV, which has become one of the best afternoon shows in the Denver-Boulder market. In 2016, "Palabras" earned the Certificate of Merit, given by the Colorado Broadcasters Association.

Salazar is also the co-host of "Jueves Deportivo," which is a radio sports show that has been on air every Thursday afternoon for the last eight years.

Rockies Traveling Beat Writers



Thomas Harding MLB.com



Patrick Saunders Denver Post



Nick Groke Denver Post

2018 BASEBALL WRITERS' ASSOCIATION OF AMERICA - COLORADO

Chairman & Treasurer: Jack Etkin (AP)

2018 Active Members:

Patrick Saunders (Denver Post), Nick Groke (Denver Post), Mark Kiszla (Denver Post), Scott Monserud (Denver Post), Dale Bublitz (Associated Press), Jack Etkin (Associated Press), Pat Graham (Associated Press), Dennis Georgatos (Associated Press), Arnie Stapleton (Associated Press), Jonah Keri (CBSSports.com), Tracy Ringolsby (InsideTheSeams) and Thomas Harding (MLB.com)

Honorary Members:

Barney Hutchinson, Mike Klis, Dave Krieger, Irv Moss, Woody Paige, Troy Renck



Media Outlets

NEWSPAPERS

DENVER POST

Phone: 303-954-1294

Website: www.denverpost.com E-mail: sports@denverpost.com Sports Editor: Scott Monserud Beat Writers: Patrick Saunders, Nick

Groke

Columnists: Mark Kiszla

COLORADO SPRINGS GAZETTE

Phone: 719-636-0250 Website: www.gazette.com $\hbox{E-mail: sports@gazette.com}$ Sports Editors: Matt Wiley, Jim

O'Connell

Columnist: Paul Klee, David Ramsey

WIRE SERVICE

THE ASSOCIATED PRESS

Phone: 303-825-0123 Fax: 303-892-5927 Website: www.ap.org E-mail: apdenver@ap.org Photographers: Dave Zalubowski Writers: Pat Graham, Arnie Stapleton, Dale Bublitz, Dennis Georgatos, Mike Kelly, Monica Costello

RADIO

KOA, 850 AM, 94.1 FM

Phone: 303-713-8158/8159 Website: www.koanewsradio.com E-mail: sports@koanewsradio.com Producers: Dan Lewis, Dragon Redbeard, Brandon Krisztal

Talk Show Hosts: Rick Lewis, Dave Logan, Marty Lenz, April Zesbaugh, Cory Lopez, Mandy Connell

Rockies Baseball Producer: Jesse Thomas Rockies Announcers: Jack Corrigan, Jerry Schemmel

Reporters: Cory Lopez, Dan Lewis, Mike Rice Baseball Analyst: Ed Henderson

ALTITUDE SPORTS RADIO, 950 AM. KIMN

Phone: 303-753-0950.

Website: www.altitudesports950.com Program Director: James Merilatt Talk Show Producers: Josh Dover, Will Petersen, Mark Springer, Dan Tanner, lesse Trujillo

Talk Show Hosts: Julie Brownman, Scott Hastings, Ryan Harris, Nate Kreckman, Marc Moser, Vic Lombardi

MILE HIGH SPORTS RADIO, 1340 AM, 104.7 FM, KDCO

Phone: 303-831-1340, 303-650-1795 Website: www.milehighsports.com General Manager: Casey Light Program Director: Ronnie Kohrt Producers: Kyle Berry Talk Show Hosts: David Hurlbut, Shawn Drotar, Nate Lundy, TJ Carpenter, Benny Bash, Benjamin Allbright, Danny Williams, Gil Whiteley, Irv Brown, Joe Williams, Kent Erickson, Sean Walsh, Eric Goodman, Les Shapiro, Dan Jacobs, Renaud Notaro

THE FAN, 104.3 FM, KKFN

Phone: 303-385-1100 Website: www 1043thefan.com Program Director: Armen Williams Exutive Producer: Raj Sharan Talk Show Producers: Bryan Beard, Jeff Brantley, Scott DeHuff Talk Show Hosts: Mike Evans, Mark Schlereth, Mike Pritchard, Cecil Lammey, Brandon Stokley, Zach Bye, Darren McKee, Alfred Williams, Sandy Clough, Chad Brown

TELEVISION

KCNC-TV - CHANNEL 4 (CBS)

Phone: 303-861-4444 Website: www.cbsdenver.com Senior Producer: Eric Christensen Sports Anchors/Reporters: Romi Bean, Michael Spencer

KMGH-TV - CHANNEL 7 (ABC)

Phone: 303-832-7777 Website: www.thedenverchannel.com Sports Director/Anchor: Lionel Bienvenu Sports Anchors/Reporters: Alison Mastrangelo, Troy E. Renck Sports Producer/Photographer: Jeff Howe

KUSA-TV - CHANNEL 9 (NBC)

Phone: 303-871-1490 Website: www.9news.com Executive Producer: Brian Olson Sports Producers: Jeremy Chavez, Jeff Dressel, Nick Hehemann Anchors/Reporters: Rod Mackey, Cealey Godwin, Mike Klis, Aaron Matas, Taylor

KDVR-TV - CHANNEL 31 (FOX)/ CW2

Phone: 303-566-7600 Website: www.kdvr.com Sports Director: Nick Griffith Sports Reporter: Drew Engelbart, Bruce

AT&T SPORTSNET

Phone: 720-898-2700 Vice President/GM: David Woodman

Executive Producer: Brian Mitchell Game Producers; Tavis Strand, Alison Vigil

Chief Engineer: Mytch Barnes Engineers: Jon Allison, Brandon Connelly Directors: Erica Ferrero, Mike Fox Operations Manager & Crewing Coordinator: Mike Schanno

Production Manager: Mallory Kneller Pregame and Postgame Producers: Mariah Baker, Mike Coniglio, Nicole Gates, Matthew Shapiro

Coordinating Producer: Clay Pahlau Play-by-Play: Drew Goodman Analysts: Jeff Huson, Ryan Spilborghs, Hosts/Reporters: Jenny Cavnar, Conor McGahey, Cory Sullivan


OFFICIAL TEAM PHOTOGRAPHER

MATT DIRKSEN Colorado Rockies

(303) 312-2292 matt.dirksen@rockies.com

ROCKIES RADIO FLAGSHIP & AFFILIATES

COLOR	ADO	1	KSPK	102.3 FM	Walsenburg	UTAH		
KOA	850 AM	Denver	KRDZ	1440 AM	Wray	KFNZ	1320 AM	Salt Lake City
KOA	94.1 FM	Denver			•			•
KNRV	1150 AM	Denver	KANSA	<u>S</u>		WYOM	ING	
KNRV	96.1 FM	Denver	KLOE	730 AM	Goodland	KFBC	1240 AM	Cheyenne
KNFO	106.1 FM	Aspen				KKTY	1470 AM	Douglas
KIUP	930 AM	Durango	NEBRA	SKA		KOWB	1290 AM	Laramie
KSIR	1010 AM	Ft. Morgan	KCSR	610 AM	Chadron	KVOW	1450 AM	Lost Cabin
KRKY	930 AM	Granby				KPOW	1260 AM	Powell
KTMM	1340 AM	Grand Junction	NEVAD	<u>A</u>		KSHW	87.7 FM	Sheridan
KCCY	1350 AM	Pueblo	KEAU	1240 AM	Elko	KYDT	103.1 FM	Sundance
KQZR	95.5/107.3 FM	Steamboat Springs						
KRFD	94.5 FM	Sterling		DAKOTA				
KSKE	101 7 FM	Vail	KBFS	1450 AM	Belle Fourche			



NATIONAL BASEBALL HALL OF FAME AND MUSEUM

25 Main Street, Cooperstown, New York 13326 Phone: (607) 547-7200 Fax: (607) 547-2044 Public Relations: (607) 547-0215

E-mail address: info@baseballhall.org
Website: baseballhall.org

Summer Hours: Memorial Day Weekend - Labor Day Weekend: 9 a.m. to 9 p.m. Regular Hours: 9 a.m. to 5 p.m.

Holiday Closings: Thanksgiving Day, Christmas Day, and New Year's Day.

DIRECTORY: Jane Forbes Clark (Chairman), Joe Morgan (Vice Chairman), Jeff Idelson (President), Jeff Jones (Senior Vice President of Finance and Administration), Sean Gahagan (Vice President, Retail Merchandising & Licensing), Erik Strohl (Vice President, Exhibitions and Collections), Ken Meifert (Vice President, Sponsorship & Development)

RESEARCH AND LIBRARY CONTACTS: Jim Gates (Librarian)

PR CONTACTS: Jon Shestakofsky (Vice President, Communications & Education) and Craig Muder (Communications Director)

HALL OF FAME WEEKEND 2018: July 27-30

Class of 2018: Vladimir Guerrero, Trevor Hoffman, Chipper Jones, Jack Morris, Jim Thome, Alan Trammell Awards: Sat. July 28, 4:30 p.m. ET, Doubleday Field Induction: Sun. July 29, 1:30 p.m. ET, Clark Sports Center

HALL OF FAME CLASSIC 2018: May 25-27 Legends Game and Special Events Game: Sat. May 26, Doubleday Field For more information, visit <u>baseballhall.org</u>

2007 ROCKIES WORLD SERIES ARTIFACTS IN THE HALL OF FAME

- Bat used by Matt Holliday in Games 3 and 4; Holliday finished second in the 2007 NL Most Valuable Player voting.
- Road jersey worn by first baseman Todd Helton during Game 1, the first World Series appearance of Helton's career.
- Dirt from the pitching mound at Coors Field, site of the first World Series game in Colorado.
- Baseball from the humidor used at Coors Field.

OTHER NOTABLE ROCKIES ARTIFACTS IN COOPERSTOWN

- Stars and stripes socks won by Charlie Blackmon on July 4, 2017.
- Batting gloves and batting helmet used April 4-6, 2016 by Trevor Story when he set a new record with four home runs in his first three big league games.
- Glove worn by Carlos Gonzalez in 2014, featuring new synthetic "Cargo Net" webbing.
- Bat used by Todd Helton to hit final big league home run on Sept. 25, 2013.
- Cap worn by Jamie Moyer on April 17, 2012 when he became the oldest pitcher to win a big league ballgame.
- Cap worn by Ubaldo Jimenez during his no-hitter on April 17, 2010, the first no-hitter in Rockies' history, along with a ball and 2005 J.G. Taylor Spink Award winner Tracy Ringolsby's scorecard from the game.
- Cap worn by Ubaldo Jimenez for Team Dominican Republic when he set the World Baseball Classic single-game strikeout record, fanning 10 of 13 batters he faced on March 10, 2009
- Batting gloves worn by Troy Tulowitzki when he hit for the cycle, Aug. 10, one of the recordtying eight cycles in Major League Baseball during the 2009 season.
- Cap worn by manager Jim Tracy during the 2009 season when he took over a sub-.500 team in May and guided them to the NL Wild Card.
- Bat used by Todd Helton during the 2009 season when he became the 50th player to hit 500 doubles.
- Jersey and ball from Troy Tulowitzki, who turned an unassisted triple play on April 29, 2007 against the Atlanta Braves; it was
 only the 13th in major league history.
- Jersey worn by first baseman Todd Helton in 2004.
- Ripped uniform pants worn by Eric Young on June 30, 1996 when he stole six bases, tying a major league record.
- Bat used by Larry Walker in 1997 when he totaled more than 400 total bases.
- Ball used for the first pitch in the Rockies' first home game, April 9, 1993.

A LOOK AHEAD TO 2019

Ballots for the 2019 Hall of Fame/BBWAA election will be distributed following the 2018 season with results from the voting scheduled to be announced in January 2019. A partial list of first-year candidates for election includes: Roy Halladay, Todd Helton, Andy Pettitte and Mariano Rivera. Historical information on past BBWAA elections and the election process can be accessed at www.baseballhall.org or by contacting the Hall of Fame Communications department.

CONNECT TO COOPERSTOWN

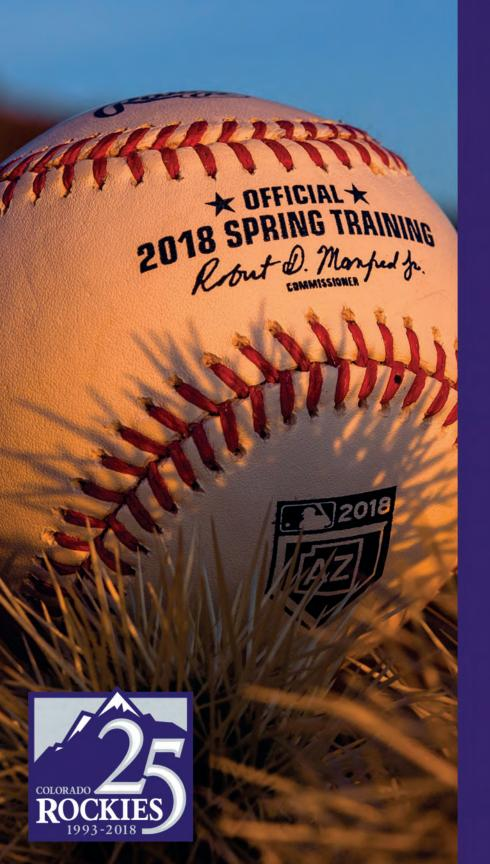
- For up-to-the-minute news from Cooperstown, visit at www.baseballhall.org. Stay up-to-date on all the activity at the Hall of Fame's official site and through social networking on Facebook, Instagram, Twitter and YouTube.
- If you would like to receive interesting stories and timely news items direct from the Hall of Fame and get the inside track on the
 latest happenings in Cooperstown, sign up for *Inside Pitch*. There's no cost to receive our weekly electronic newsletter in your email box at home or work and it's easy to enroll: Just log on to www.baseballhall.org/support.
- If you have an interest in receiving Around The Horn, the Hall's monthly media newsletter, please send an e-mail to info@baseballhall.org. Be sure to include your name, name of organization and e-mail address. Or visit www.baseballhall.org/media-info.

RESEARCH ASSISTANCE

The Hall of Fame is pleased to provide assistance in baseball research and members of the media are encouraged to utilize this valuable baseball resource whenever necessary by calling the Public Relations department at (607) 547-0215, or the Library Reference desk at (607) 547-0330.



Stars and stripes socks worn by Charlie Blackmon on July 4, 2017



2018 Colorado Rockies Spring Training



Salt River Fields at Talking Stick

7555 North Pima Road Scottsdale, Arizona 85258 (480) 362-2800; Fax: (480) 362-2876

ROCKIES.com/spring

FE	BK	UA	KY	M	AKC	JH
SUN	MON	TUE	WED	THU	FRI	SAT
					Feb. 23	24
					ARI 1:10	CIN 1:05
25	26	27	28	March I	2	3
TEX 1:05	ARI 1:10	LAA 1:10	ARI 1:10	CHC 1:05	ARI 1:10	MIL 1:10
4	5	6	7	8	9	10
LAA 1:10	CHC 1:10	SEA 6:40	TEX 1:10	CIN 1:10	CLE 1:10	MIL 1:05
П	12	13	14	15	16	17
LAD 1:10	ARI 1:10	SEA 1:10	LAD 7:05	LAA 1:10	LAA 1:10	MIL 1:05
18	19	20	21	22	23	24
SF 1:10	TEX 6:05	MIL 1:10		OAK 1:05	CIN 1:10	CHC 7:05
25	26	27				
ARI 1:10		SEA 1:10				

HOME GAME

AWAY GAME ALL GAMETIMES ARE LOCAL

(Daylight Savings begins on March 11, which Arizona does not observe, so after March II "local time" will be Pacific Time) GAME DATES, TIMES AND OPPONENTS SUBJECT TO CHANGE WITHOUT NOTICE.

Dates

Wednesday, Feb. 14 First Workout for Pitchers and Catchers

Important

Monday, Feb. 19 First Full-Squad Workout

Thursday, Feb. 22 Media / Photo Day

Friday, Feb. 23 First Spring Training Game vs. Arizona at Salt River Fields Sunday, March 4

First Full-Squad Minor League Workout

Thursday, March 15 Minor League Exhibition Season

Salt River Fields at Talking Stick - Fast Facts

- First professional sports training facility built solely on Native American land
- General Manager of the Facility at Salt River Fields at Talking Stick: Dave Dunne
- First Game: February 26, 2011
- First Rockies Home Game: March 1, 2011 vs.
- Largest Rockies attendance: 13,565, March 25, 2017 vs. Chicago-NL
- 120 sellouts since 2011
- Only MLB complex to ever record total attendance over 300,000 (2011-2017)
- Dimensions (LF, CF, RF): 366', 392', 348'
- Capacity: 11,000 (7,000 reserved; 4,000 general admission lawn seats)
- Directions: Off the 101 Loop take Talking Stick Way west to Pima Road. Go north on Pima Road and enter the complex on the right
- Ticket Prices: Lawn seating: \$13-\$19; Reserved seats in seating bowl: \$24-\$40 (prices subject to change)

- Four luxury suites: Call for prices, (888) 490-0383
- Three different party decks
- 24' x 48' video board
- Eight permanent concession stands
- Separate 85,000-sq. foot facilities for each club
- 12 practice fields, six for each club
- Two Coors Field replica fields
- One football field-sized agility training field
- 3,726 parking spaces for fans, 203 parking spaces for Rockies players, staff and families
- Over two million man hours spent to construct facility (14 months, Nov. 2009- Feb. 2011)
- United States Green Building Council (USGBC) Leadership in Energy and Environment (LEED) Certified Gold
- In 2017, named the "Best Spring Training Facility" by Arizona Foothills magazine forth the sixth consecutive season, "Best Cactus League Ballpark" by Baseball Digest (2016 & 2017) and "Best Spring Training Food" by Phoenix Magazine.



Salt River Fields at Talking Stick



At Right: This panoramic photo of the Rockies clubhouse features the Rockies CR logo on the ceiling.

<u>At Left:</u> Aerial rendering of the entire Salt River Fields at Talking Stick complex. The Rockies complex is beyond right field. The fields on the south side (bottom of rendering) are entirely the Rockies' training fields. Arizona's training facility and fields are beyond left field. In the southwest portion of the rendering is a lake that provides water to maintain Salt River Fields at Talking Stick.





At Left: The Keli S. McGregor Training Center is state of the art with two levels of equipment and a wall of windows that open up to the outside.

At Right: This upper-deck view of the main stadium field faces east, with the Superstition Mountains in clear view beyond the outfield wall.



INAUGURAL SALT RIVER FIELDS ATTENDANCE RECORDS

The Colorado Rockies, Arizona Diamondbacks and Salt River Pima-Maricopa Indian Community set the all-time Major League Baseball Spring Training attendance record by drawing 359,308 fans to Salt River Fields at Talking Stick in its inaugural season in 2011. Peoria Sports Complex held the previous MLB record for a two-team facility when the Seattle Mariners and San Diego Padres drew 230,146 fans in 2008.

Overall, the D-backs and Rockies sold out 21 of 33 games at Salt River Fields in 2011, including a stretch of 10 consecutive sellouts from March 12-20. The D-backs and Rockies also had the top two attendance averages in the Cactus League in 2011.

Following the 2011 season, Ballpark Digest.com named Salt River Fields at Talking Stick its Ballpark of the Year.



2018 Spring Training Information

MEDIA INFORMATION

All credential requests must come directly from the affiliation's editor, producer or director and must be done through MLB's online credentialing application system at credentials.mlb.com. THE COLORADO ROCKIES DO NOT CREDENTIAL FREELANCE WRITERS OR PHOTOGRAPHERS. Spring season passes are distributed only to those who will be covering the Rockies both at Salt River Fields and on the road for the majority of the exhibition season. All others will be handled on a daily-credential basis. For instructions on how to apply for daily credentials, please contact Nick Parson. Any member of the Rockies Communications Department can be reached at the numbers listed below.

ROCKIES COMMUNICATIONS CONTACTS

Warren Miller (480)	362-2831
Cory Little	362-2830
Nick Parson	
Abby Thayer	
Fax	362-2836
Press Roy (480)	270-5123

TEAM HOTEL

Scottsdale Plaza Resort, 7200 North Scottsdale Road Scottsdale, Ariz. 85253 - (480) 948-5000

SPRING RECORD & HOME ATTENDANCE

Year	Record	Dates	Atten.	Avg.
1993	18-14-1	17	113,072	6,651
1994	16-18	16	112,045	7,003
1995	*24-15-2	18	62,730	3,485
1996	19-15	15	94,232	6,282
1997	15-17	15	103,513	6,901
1998	14-19	16	80,824	5,052
1999	14-15	15	72,153	4,810
2000	12-18	15	63,603	4,240
2001	11-18	15	65,436	4,362
2002	17-13-1	15	70,139	4,676
2003	16-13-1	15	65,115	4,341
2004	13-14-3	15	67,676	4,512
2005	17-14	15	67,089	4,473
2006	17-12-2	16	56,715	3,545
2007	13-12	15	60,359	4,024
2008	14-12	14	68,897	4,921
2009	17-17	16	75,597	4,725
2010	17-13-3	15	78,638	5,246
2011	20-11-1	16	169,569	10,598
2012	17-15-1	18	182,295	10,128
2013	16-15	15	148,651	9,910
2014	15-14-3	14	157,046	11,217
2015	16-16-2	14	154,099	11,007
2016	15-13-4	16	147,878	9,242
2017	16-15-2	16	152,989	9,562
Totals	399-368-25	387	2,423,271	6,262

a strike-shortened year so record includes replacement player tot (1993-2010 was played at Hi Corbett Field in Tucson, Ariz.)

ROCKIES SPRING TRAINING RECORDS
Batting Average (min. 40 PA) Nolan Arenado, 2016 .542 Todd Helton, 2009 .525 Garrett Atkins, 2003 .525 Greg Norton, 2002 .489 Nelson Liriano, 1998 .479
Home Runs 10 Andres Galarraga, 1996 9 Oante Bichette, 1998 9 Yinny Castilla, 1998 7 Five Players, last: Nolan Arenado and Trevor Story, 2016 6
Hits 33 Vinny Castilla, 1999 32 Dante Bichette, 1998 32 Nolan Arenado, 2016 32 Todd Helton, 2000 31
Runs Batted In Andres Galarraga, 1996 27 Dante Bichette, 1998 24 Andres Galarraga, 1994 21 Ryan Spilborghs, 2009. 21
Hitting Streak 16 Todd Helton, 2000 16 Nolan Arenado, 2016 14
Earned Run Average (min. 20 IP) Jorge De La Rosa, 2010 1.50 Shawn Chacon, 2003 1.64 Jordan Lyles, 2015 2.01 Franklin Morales, 2014 2.10 Aaron Cook, 2007 2.13 John Thomson, 1998 2.22
Wins Shawn Estes, 2004 4 Shawn Chacon, 2003 4 Aaron Cook, 2007 4
Strikeouts 30 Pedro Astacio, 1998. 28 Franklin Morales, 2014. 28 Jorge De La Rosa, 2010. 24 Juan Nicasio, 2012. 24
Saves Jose Jimenez, 2002 4 Jerry Dipoto, 1998 4

322 333 152 94 102 239 221 273

4060 2713 4643

CLUB EXHIBITION STATS, 1993-2017

Battin	g							P	itchi	ng						
YEAR	AVG	AB	R	н	HR	RBI	SB	Y	EAR	w	L	ERA	G	sv	IP	
1993	.284	1146	177	325	13	155	52	T	993	18	14	4.52	33	7	295.0	
1994	.267	1167	163	312	25	149	21	- 13	994	16	18	4.69	34	5	293.0	
1995	.321	361	58	116	10	58	8	- 11	995	4	6	7.45	- 11	4	93.0	
1996	.277	1145	196	317	30	184	23	- 11	996	19	15	5.56	34	8	296.0	
1997	.312	1143	201	357	34	184	30		997	15	17	6.26	32	5	280.1	
1998	.296	1197	196	354	33	186	15		998	14	19	7.16	34	- 11	299.0	
1999	.306	1175	209	359	24	197	17	- 13	999	14	15	6.55	32	5	287.1	
2000	.298	1051	159	313	17	150	24	20	000	12	18	5.00	30	4	262.2	
2001	.304	1098	163	334	20	146	40		00 I	11	18	5.55	31	6	269.0	
2002	.312	1095	205	342	34	188	38	20	002	17	13	5.55	31	10	271.0	
2003	.295	1063	189	314	24	180	23	20	003	16	13	4.63	30	4	264.1	
2004	.275	1032	155	284	29	144	17	20	004	13	14	4.84	30	5	268.0	
2005	.301	1089	181	328	27	171	25		005	17	14	5.99	31	4	270.2	
2006	.306	1073	194	328	25	179	28		006	17	12	5.45	31	7	276.0	
2007	.301	999	175	301	23	163	33		007	13	12	5.41	28	8	248.0	
2008	.284	995	176	283	35	162	33		800	14	12	5.60	29	9	257.1	
2009	.295	1218	219	359	37	206	44	20	009	17	17	5.67	35	7	308.0	
2010	.315	1150	203	362	27	191	25		010	17	13	5.02	33	9	283.1	
2011	.291	1109	177	323	22	159	34		110	20	- 11	4.79	32	- 11	285.2	
2012	.275	1133	176	312	27	165	25		012	17	15	4.61	33	6	289.0	
2013	.289	1082	180	313	36	169	14	20	013	16	15	4.57	31	6	272.0	
2014	.296	1147	164	340	31	149	27		014	15	14	3.86	33	3	291.2	
2015	.259	1159	152	300	31	142	15		015	16	16	4.61	34	10	297.0	
2016	.272	1107	174	301	34	161	16		016	15	13	5.07	32	10	284.0	
2017	.287	1147	177	329	38	165	25)17	16	15	4.44	33	6	290.0	
Totals	292	27081	4410	7906	686	4103	552	· Ŧ	otale	370	320	2.32	777	170	4831 I	7



BASEBALL... IT'S IN OUR DNA

LIVE LOOK-INS AND ANALYSIS ON MLB TONIGHT™ PLUS 5 LIVE GAMES EACH WEEK



OUR NATIONAL PASTIME ALL THE TIME®





NOTES





Rockies in the Community

Rockies Charities

Since the organization's inception in 1993, the Colorado Rockies have demonstrated a passionate commitment to their philanthropic mission of making an impact in the community through significant corporate investment, involvement in community projects and improvement in quality of life. Previously, the Colorado Rockies operated two charities: the Colorado Rockies Baseball Club Foundation and the Colorado Rockies Charity Fund, a McCormick Foundation fund. Since their inception in 1993, these charitable arms of the organization granted over \$26 million to agencies that support their mission of assisting youth in education, child abuse prevention and health.

In 2018, the Colorado Rockies will continue to focus their charitable contributions solely through the Colorado Rockies Foundation. The Foundation will continue to support agencies that benefit the youth of our community.

In addition, the Rockies take pride in hosting members of the community at Coors Field, having donated close to two million tickets to numerous non-profit organizations throughout the region since the club's first year in 1993.

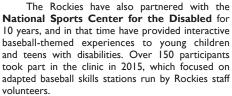


Rockies Youth Baseball Initiatives

The Colorado Rockies Youth Baseball Initiative encompasses a wide range of programs designed to inspire and cultivate a love of baseball among local youth. These programs place an emphasis on health and activity through baseball, and provide opportunities for children to work with and learn from professional Rockies coaches and players. Programs that are under the initiative cater to a wide range of ages, socioeconomic circumstances and physical abilities.

In 2007, the Rockies adopted the **Boys & Girls Clubs**Owen Branch, and have since played host to club members at
annual baseball skills clinics. In 2016, over 120 participants ages

8-13 from Boys & Girls clubs attended the basic skills clinics, where they engaged with Rockies players and coaches at skills stations.



And since 2001, the Rockies have hosted **high** school games at Coors Field in March and April. These games provide a fundraising opportunity for participating schools, which average \$25,000-\$35,000 in fundraising dollars. In 2016, Coors Field hosted 14 games, along with the annual **Futures Game**.



Colorado Rockies "Make an Impact" Program

The "Make an Impact" program is a character education initiative that complements preexisting PBS (Positive Behavior Support) programs by holding an on-site "Rockies School Rally." This school-wide assembly is designed to entertain students while teaching them the importance of staying in school, refusing drugs and getting involved within their own communities. The 45-minute interactive program that features recorded player messages as well as a visit from Dinger is designed for grades K-6.

Since 2006, the Make an Impact assembly has been presented at over 320 schools and has reached close to 145.000 students.

Coors Field Tours

The Rockies offer year-round guided tours of Coors Field, giving fans the chance to see what occurs behind the scenes at one of the premier venues in all of American sports. Over 16,000 people took a tour of Coors Field in 2017, raising over \$141,000 for the Colorado Rockies Baseball Club Foundation.



(Rockies in the Community, cont.)

RBI Program

The Rockies are proud participants in Major League Baseball's RBI (Reviving Baseball in Inner Cities) Program. Established in 1989, RBI's mission is to assist financially disadvantaged families and communities in engaging youth in physical and mental activity by offering them an opportunity to play in summer baseball and softball leagues at no cost to their families.

The Rockies run a total of 39 teams within three divisions: seniors (ages 16-18) and juniors (ages 13-15) baseball, and softball (18 and under). In 2015, the program touched 19 area schools in Aurora, Commerce City, Denver, Lakewood and Thornton. The season runs from late May through mid-July and culminates with a final tournament. The Greater Denver RBI Program has over 600 participants each year.



Kindness Initiatives

The Rockies have partnered with the Random Acts of Kindness Foundation over the past two years, hosting a Random Acts of Kindness Dinner at Coors Field each season and incorporating players in school visits. The initiative is meant to encourage kindness in everyday life and aims to reduce violence in schools by promoting and awarding simple acts of kindness. The Rockies also hosted ROX Box Kindness assemblies in 2016. Thirteen players and coaches visited eight middle schools to tell their own stories of positivity and respecting others.



The Care & Share Program

The Care & Share program is an initiative that gives children living with serious illnesses the opportunity to be special guests at Coors Field prior to and during a Rockies home game. Participants in the program are invited to spend time on the field during batting practice, where they are able to meet and receive autographs from Rockies players. Participants are selected through a collaboration with the Make-A-Wish Foundation and Children's Hospital Colorado.

Rockies Wives

Each season, many wives of Rockies players get involved in fundraising in a myriad of ways by supporting and participating in charity endeavors as proud representatives of the Rockies organization. In 2017, the wives raised over \$42,000 for local charities through annual charity events. Through their efforts, they also collected school supplies for a local charities.



Field of Dreams Program

One of the first Rockies community involvement initiatives was the Field of Dreams Program. Established in 1995 in partnership with the Robert R. McCormick Foundation and other organizations, the program built 55 baseball fields in Colorado, Wyoming and Arizona that have been used for all levels of baseball, from T-ball to professional. The model set forth by the Rockies with the Field of Dreams Program was later followed by several other Major League clubs who established field construction programs of their own.

(Rockies in the Community, cont.)

Coors Field Hall of History

Located on the Club Level behind home plate at Coors Field, the Hall of History examines moments and milestones in the history of the Colorado Rockies through a series of artifacts on display for fans to peruse during their visit to the ballpark. The Hall of History is accessible on game days to fans with Club or Suite Level tickets, and to patrons of Coors Field tours.

New to the archival collection in 2017 were items like a bat signed by Bud Black on the day he was named Rockies manager, the jersey Nolan Arenado wore when he hit the walk-off home run to complete the cycle on Father's Day, the jerseys Jeff Hoffman and Ryan McMahon each wore in their Major League debuts, a base and ball from the Rockies' 1000th win at Coors Field, the Baylor jerseys the Rockies hung in the dugout after Don Baylor's passing, and a collection of media guides and *Rockies Magazines* from the year. Each season provides moments to commemorate and add to the collection.

Rockies Honor and Serve the Salt River Pima-Maricopa Indian Community

The Colorado Rockies organization—the owners, management, players and coaches—is committed to bringing the very best Major League Baseball entertainment to the Rocky Mountain Region during the summer months, and to Arizona, the Rockies' home away from home, during the spring. In support of that commitment, the club's philanthropic mission is to provide a caring, sustainable presence both in Colorado and Arizona.

With the move to the spectacular Salt River Fields at Talking Stick complex in 2011, the Rockies have the unique opportunity to collaborate with the Salt River Pima-Maricopa Indian Community on several projects with organizations that directly contribute to the quality of life for all people in the community.

Of particular interest to the Rockies are projects that allow baseball to positively impact the lives of children who are at risk. Efforts to prevent substance abuse, increase literacy and educational achievement and promote good citizenship among community youth are crucial to the Rockies' charitable mission.

With that interest as a guide, the Rockies have hosted and participated in several Salt River Pima-Maricopa Indian Community events. Each year since they relocated to Scottsdale, the Rockies have brought their "Make an Impact" school program to Salt River Elementary School. This character education program is designed to teach the students that staying in school, refusing drugs, getting involved and being respectful are traits that will lead to a positively impactful life. In addition, Rockies players have attended a Community Senior Breakfast, where they have signed autographs, taken photos and enjoyed conversations with many of the senior members of the community. The club has also sponsored an equipment drive during Spring Training to bring baseball equipment to those in need within the community.

The Colorado Rockies are proud to share in the cultural diversity and the rich history, culture and artistic values of the Pima and Maricopa tribes. The organization looks forward to many years of shared experiences

and events that can make a difference in the Salt River Pima-Maricopa Indian Community.



In 2018, the Rockies Caravan went on the road to three states (Colorado, New Mexico and Wyoming) and 10 cities, participating in 25 events over the course of eight days, Jan. 13-20. With the participation of Owner/ Chairman & CEO Dick Monfort, General Manager Jeff Bridich, Manager Bud Black along with over 19 players and former players, the 2018 Winter Caravan found the Rockies visiting hospitals, schools and universities, stopping by Fort Carson Army Base, visiting some Minor League affiliate

cities, hosting question-and-answer and autograph sessions, clinics and more. Fans throughout the Rocky Mountain Region had the opportunity to meet and hear from the Rockies manager along with Rockies players Nolan Arenado, Charlie Blackmon, Mike Dunn, Kyle Freeland, Jon Gray, Jeff Hoffman, Jake McGee, Ryan McMahon, Tom Murphy, Scott Oberg, Chris Rusin, Bryan Shaw, Trevor Story, Mike Tauchman, Pat Valaika and Tony Wolters, along with former Rockies players Vinny Castilla, Clint Barmes and Cory Sullivan, and of course, Rockies mascot Dinger.





Coors Field

FACTS & FIGURES

Seating Capacity: 46,897
Ballpark Capacity: 50,144
Total cost: \$215 million

• The ballpark sits on 76 acres (playing field: 3 acres)

Groundbreaking: October 16, 1992
Architects: HOK Sport of Kansas City, Mo.

• General Contractor: Mortenson/Barton Malow

• Made up of 1.4 million bricks and 8,975 tons of steel

Field lights: 528 main bulbs, each generating 2,000 watts of electricity

 The seats on row 20 of the upper deck are colored purple, signifying exactly one mile above sea level

• 56 luxury suites

• 74 restrooms (35 women's, 31 men's, 8 family)

• 43 permanent full-service concessions stands

 Sod: 120,000 square feet, grown at Graff Turf Farms in Fort Morgan, Colo.

 Drainage system: 10,000 feet of pipes, 3,000 tons of pea gravel and 6,000 tons of sand, a drainage rate of five inches of precipitation per hour

 Heating system: Coors Field has an underground field heating system

DIMENSIONS

Left-field line	347 feet
Power alley, left-center	390 feet
Straightaway center field	415 feet
Power alley, right-center	375 feet
Right-field line	350 feet
Distance from grandstand to hom	ne plate 49' 4'

GROUND RULES

Dugouts: Everything IN PLAY unless ball goes into the dugout. Photographers' areas are considered part of dugout.

Foul Poles: Ball hitting any part of foul pole screen down left or right-field lines is a HOME RUN.

Canvas (Tarp): Ball remaining behind or underneath canvas is given ONE BASE on pitch, TWO BASES on throw by fielder, TWO BASES on batted ball, otherwise in play. Fielder can catch a ball while standing on canvas.

Right-Field Manual Scoreboard: Ball going into the scoreboard, either on the bounce or the fly is given TWO BASES



2018 Promotional Information

2018 Regular Season Promotional Schedule

(As of Feb. 5, 2018. Promotional dates subject to change. Updated schedule available at Rockies.com/promotions.)

April 6	Arrow Electronics GO ROCKIES Rally Towel	July 3	Lockheed Martin Fireworks & Handheld Flag
April 7	Colorado Lottery 25th Anniversary Magnet Schedule	July 4 July 10	Coca Cola & King Soopers Fireworks Xcel Energy LED Bulb Exit Giveaway
April 8	Shane Co. Charlie Blackmon NL Batting		
	Champion Bobblehead	July 14	King Soopers Nolan Arenado Walk-Off
April 22	MLB Network 25 th Anniversary Reusable		Cycle Bobblehead
	Earth Day Tote Bag	July 15	Military Appreciation Hat
May 13	Mother's Day Bracelet	July 27	AT&T SportsNet 25th Anniversary Blake
May 26	25th Anniversary "All-Time 25" Roster	-	Street T-Shirt
-	T-shirt	July 28	Star Wars Night
June 2	King Soopers 25th Anniversary Beach	July 29	Chick-fil-A Faith Day featuring Passion
	Towel	Aug. I I	Topps Colorado Rockies Baseball Card
June 9	MLB Play Ball Weekend Kid's		Pack
	Wristbands	Aug. 12	Newmont Mining 25th Anniversary T-shirt
June 10	The Hartford Jr. Fire Marshal Purple Fire	Aug. 22	AvoDerm and Nylabone Bark at the
	Helmet		Park
June 23	King Soopers 25th Anniversary Throwback	Aug. 24	Beard Beanie
-	Replica Jersey & Photo Day	Aug. 25	King Soopers Cooler Bag
June 24	Coca-Cola 25th Anniversary Blake Street Bombers T-shirt	Sept. 28	Fan Appreciation Fireworks and 2019 Magnet Schedule

For Rockies information about...

- Tickets
- Premium and party area rentals
- Promotions
- Special events
- Dinger appearance booking
- Community outreach and more

...visit Rockies.com or call (303) ROCKIES.

DINGER

THE ROCKIES' OFFICIAL MASCOT

Born April 16, 1994 at Mile High Stadium, Dinger begins his 25th season as the official mascot of the Rockies. For information and special appearance bookings, email Dinger@rockies.com.



TOGETHER



WWW. ATTSPORTSNET.COM

f AT&T SPORTSNET - ROCKY MOUNTAIN



(a) @ATTSPORTSNETRM





COLORADO ROCKIES 2018 SCHEDULE



















